

SCORE BY QUARTERS

Team	1st	2nd	3rd	4th	Total
Rice	0	0	0	0	0
Texas	16	28	14	0	58

SCORING SUMMARY

Qtr	Time	Scoring Play	V-H
1st	10:21	TEX - #5 B.Robinson 6 yd rush (#17 C.Dicker kick), 9-69, 04:39	0-7
1st	01:33	TEX - #2 R.Johnson 72 yd rush (#17 C.Dicker kick), 3-80, 01:23	0-14
1st	00:00	TEX - SAFETY, 01:33	0-16
2nd	12:04	TEX - #5 B.Robinson 7 yd rush (#17 C.Dicker kick), 6-65, 02:56	0-23
2nd	03:45	TEX - #5 B.Robinson 62 yd rush (#17 C.Dicker kick), 5-89, 02:14	0-30
2nd	01:38	TEX - #18 J.Wiley 20 yd pass from #11 C.Thompson (#17 C.Dicker kick), 5-62, 01:16	0-37
2nd	00:14	TEX - #8 X.Worthy 13 yd pass from #11 C.Thompson (#45 B.Auburn kick), 5-44, 01:16	0-44
3rd	09:57	TEX - #7 K.Robinson 65 yd rush (#45 B.Auburn kick), 3-84, 01:13	0-51
3rd	01:08	TEX - #24 J.Brooks 17 yd rush (#45 B.Auburn kick), 13-76, 06:06	0-58

TIME DETAILS

Kickoff time: 07:15 PM End of Game: 10:18 PM Total elapsed: 03:03

OFFICIALS

Referee: Kevin Mar Umpire: Marlow Fitzgerald Linesman: Bradford Edwards Line judge: Scott Reilly Back judge: Daniel Young Field judge: Randy Smith Side judge: Jim Murphy Center judge: Darren Winkly Replay Official: Dee Anderson

WEATHER

Weather: Sunny 91 F Wind: East 8 mph





FULL GAME	RIC	TEX
FIRST DOWNS	14	26
Rushing	8	16
Passing	6	8
Penalty	0	2
NET YARDS RUSHING	156	427
Rushing Attempts	32	41
Average Per Rush	4.9	10.4
Rushing Touchdowns	0	6
Yards Gained Rushing	165	428
Yards Lost Rushing	9	1
NET YARDS PASSING	128	193
Completions-Attempts-Int	19-24-0	17-21-1
Average Per Attempt	5.3	9.2
Average Per Completion	6.7	11.4
Passing Touchdowns	0	2
TOTAL OFFENSE YARDS	284	620
Total offense plays	56	62
Average Gain Per Play	5.1	10.0
Fumbles: Number-Lost	2-1	0-0
Penalties: Number-Yards	6-40	2-12
PUNTS-YARDS	7-245	0-0
Average Yards Per Punt	35.0	0.0
Net Yards Per Punt	26.1	0
Inside 20	2	0
50+ Yards	- 2	0
Touchbacks	0	0
Fair catch	3	0
KICKOFF-YARDS	2-79	9-583
Average Yards Per Kickoff	39.5	64.8
Net Yards Per Kickoff	39.5	40.6
Touchbacks	0	6
Fair Catch Yards	0	0
Punt returns: Number-Yards-TD	0-0-0	3-34-0
Average Per Return	0.0	11.3
Kickoff returns: Number-Yds-TD	3-68-0	0-0-0
Average Per Return	22.7	0.0
Interceptions: Number-Yds-TD	1-0-0	0-0-0
Fumble Returns: Number-Yds-TD	0-0-0	0-0-0
Miscellaneous Yards	0	0
Possession Time	30:34	29:26
1st Quarter	08:49	06:11
2nd Quarter	07:18	07:42
3rd Quarter	07:41	07:19
4th Quarter	06:46	08:14
Third-Down Conversions	5-13	7-10
Fourth-Down Conversions	0-0	2-3
Red-Zone Scores-Chances	0-2	5-6
Touchdowns	0-2	5-6
Field goals	0-2	0-6
Sacks By: Number-Yards	0-0	3-8
PAT Kicks	0-0	8-8
Field Goals	0-1	0-0
Points off Turnover	0	7
	U U	i i





FULL GAME

RUSHING			No.	G	ain	Loss	N	et	TD) Lạ	3	Avg
Khalan Griffin			7	ł	52	0	5	52	0	3	1	7.4
Jordan Myers			7	4	41	0	4	1	0	2	3	5.9
Ari Broussard			5	2	24	0	2	24	0	12	2	4.8
Cameron Montgomery			2	-	12	0	1	2	0	9	1	6.0
Shea Baker			0	-	12	0	1	2	0	12	2	0.0
Wiley Green			4		9	1	1	8	0	6	;	2.0
Luke McCaffrey			1		5	0		5	0	5	;	5.0
Juma Otoviano			1		4	0		4	0	4		4.0
TEAM			1		1	0		1	0	1		1.0
TJ McMahon			1		0	1	-	1	0	0		-1.0
Jake Constantine			3		5	7	-	2	0	5		-0.7
	Tota	ls:	32	1	65	9	1	56	0	3	1	4.9
PASSING			С	;-A	-1	Yds	Т	D	Lo	ong	S	Back
Jake Constantine			12	-15	5-0	80	(0	2	21		2
Wiley Green			5	-6-	0	28		0		9		1
Luke McCaffrey			2	2-3-	0	20	(0	-	11		0
	Tot	als:	19	-24	1-0	128	(0	2	21		3
RECEIVING			ТА	R	No.	Yard	ls	YA	C	TD	L	.ong
Jake Bailey			4		4	22		2	3	0		9
Jordan Myers			5		4	19		1	8	0		7
Jack Bradley			3		3	25		1	6	0		11
Cameron Montgomery			3		3	9		C)	0		5
Kobie Campbell			2		2	15		3	3	0		9
Cedric Patterson III			3		1	21		6	6	0		21
Robert French			1		1	13		8	3	0		13
Jaeger Bull			1		1	4		C)	0		4
Khalan Griffin			1		0	0		C)	0		0
Andrew Mason			1		0	0		0)	0		0
	Tot	als:	24	ł	19	128		7	4	0		21
PUNTING			No	•	Yds	Avg		Lor	ng	In2)	ТВ
Charlie Mendes			6		245	40.8	3	56	6	2		0
TEAM			1		0	0.0		0	1	0		0
	Tot	als:	7		245	35.0)	56	6	2		0
RETURNS		Pun	t			Kicko	ff			Inter	ce	pt
	No	Yds	s L	g	No	Yds		.g	No	Yo	ls	Lg
Sean Fresch	0	0		0	3	68		24	0	(0
Gabe Taylor	0	0	()	0	0	-	0	1	()	0
Totals:	0	0	0	0	3	68	2	24	1	0		0
FIELD GOALS			Q	tr	T	ime	C)ist		Re	su	lt
Collin Riccitelli			15	st	02	2:56		0		MIS	S	ED
KICKOFFS			No).	Ya	ards		٩vg		тв	-	OB
Collin Riccitelli			1			34		34.0		0		0
Charlie Mendes			1		Į.	45		5.0		0	l	0
ALL-PURPOSE			Ru	sh	R	ev K	R	PF	R	IR	Т	otal
Sean Fresch			() 6	8	0)	0		68
Jordan Myers			4		1	9 0)	0	1	0		60
Khalan Griffin				2	0) ()	0)	0		52
Jack Bradley FUMBLES	_		()	2	5 0)	0)	0		25

Date: Sep 18, 2021 Site: Austin, Texas Stadium: Darrell K Royal-Texas Memorial Stadium Attendance: 91978

TEXAS

RUSHING	No.	Gain	Loss	Net	TD	Lg	Avg
Bijan Robinson	13	128	1	127	3	62	9.8
Roschon Johnson	3	112	0	112	1	72	37.3
Keilan Robinson	5	83	0	83	1	65	16.6
Jonathon Brooks	9	63	0	63	1	25	7.0
Gabe Watson	8	33	0	33	0	11	4.1
Casey Thompson	2	7	0	7	0	4	3.5
Hudson Card	1	2	0	2	0	2	2.0
Totals	41	428	1	427	6	72	10.4

PASSING	C-A	\-I	Yds	TD	Long	Sack
Casey Thompson	15-1	8-1	164	2	31	0
Hudson Card	2-3	-0	29	0	22	0
Total	s: 17-2	1-1	193	2	31	0
RECEIVING	TAR	No.	Yards	s YA	C TD	Long
Xavier Worthy	8	7	88	74	4 1	31
Jared Wiley	3	3	26	7	1	20
Kelvontay Dixon	2	1	22	5	0	22
Joshua Moore	2	1	22	17	7 0	22

	Totals:	20	17	193	139	2	31
Marcus Washington		1	1	1	4	0	1
Cade Brewer		1	1	6	8	0	6
Kai Money		1	1	7	8	0	7
Jordan Whittington		1	1	7	1	0	7
Bijan Robinson		1	1	14	15	0	14

PUNTING Totals: 0 0

No. Yds Avg Long In20 TB 0.0 0

0

0

RETURNS		Punt		ł	Cicko	ff	Intercept		
	No	Yds	Lg	No	Yds	Lg	No	Yds	Lg
D'Shawn Jamison	1	5	5	0	0	0	0	0	0
Xavier Worthy	2	29	20	0	0	0	0	0	0
Totals:	3	34	20	0	0	0	0	0	0
FIELD GOALS			Qtr	Ti	ime	Di	st	Res	sult
KICKOFFS			No.	Ya	rds	Avg	I I	в	OB
Cameron Dicker			5	325		65.0)	5	0
Bert Auburn			4	2	58	64.5	5	1	0
ALL-PURPOSE		-	Rush	Rc	v K	R P	RI	R	Γotal
Bijan Robinson			127	14	0	()	0	141
Xavier Worthy			0	88	0	2	9	0	117
Roschon Johnson			112	0	0	()	0	112
Keilan Robinson			83	0	0	()	0	83

Rice - Khalan Griffin 1-1, Ari Broussard 1-0

Texas - None

POWERED BY genius sports



FULL GAME

#	Name		Solo	Ast	Total	Sacks-Yds	TFL-Yds	FF	FR-Yds	Int-Yds	BrUp	Blks	QBH
3	Naeem Smith		5	3	8	0.0-0	0.0-0	0	0-0	0-0	0	0	0
92	Elijah Garcia		2	6	8	0.0-0	0.0-0	0	0-0	0-0	0	0	0
26	Gabe Taylor		7	0	7	0.0-0	0.0-0	0	0-0	1-0	0	0	0
1	Antonio Montero		1	5	6	0.0-0	0.5-0	0	0-0	0-0	0	0	0
10	Kenneth Orji		2	3	5	0.0-0	0.0-0	0	0-0	0-0	0	0	0
24	Miles McCord		1	4	5	0.0-0	0.5-1	0	0-0	0-0	0	0	0
34	Terreance Ellis		1	3	4	0.0-0	0.0-0	0	0-0	0-0	0	0	0
12	Josh Pearcy		1	3	4	0.0-0	0.0-0	0	0-0	0-0	0	0	0
29	Sean Fresch		2	1	3	0.0-0	0.0-0	0	0-0	0-0	0	0	0
91	Ikenna Enechukwu		2	1	3	0.0-0	0.0-0	0	0-0	0-0	0	0	1
20	George Nyakwol		2	1	3	0.0-0	0.0-0	0	0-0	0-0	1	0	0
50	Izeya Floyd		0	3	3	0.0-0	0.0-0	0	0-0	0-0	0	0	0
0	Adrian Bickham		2	0	2	0.0-0	0.0-0	0	0-0	0-0	0	0	0
4	Prudy Calderon		1	1	2	0.0-0	0.0-0	0	0-0	0-0	0	0	0
9	Kirk Lockhart		0	2	2	0.0-0	0.0-0	0	0-0	0-0	0	0	0
95	Caleb James		0	2	2	0.0-0	0.0-0	0	0-0	0-0	0	0	0
98	Van Heitmann		1	0	1	0.0-0	0.0-0	0	0-0	0-0	0	0	0
23	Isaiah Richardson		1	0	1	0.0-0	0.0-0	0	0-0	0-0	0	0	0
25	Jordan Dunbar		0	0	0	0.0-0	0.0-0	0	0-0	0-0	1	0	0
		Totals	31	38	69	0.0-0	1.0-1	0	0-0	1-0	2	0	1

TEXAS

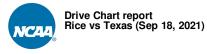
#	Name	Solo	Ast	Total	Sacks-Yds	TFL-Yds	FF	FR-Yds	Int-Yds	BrUp	Blks	QBH
47	Luke Brockermeyer	0	6	6	0.0-0	0.0-0	0	0-0	0-0	0	0	1
5	D'Shawn Jamison	3	2	5	0.0-0	0.0-0	0	0-0	0-0	0	0	0
18	Ovie Oghoufo	2	3	5	1.0-1	1.5-2	0	0-0	0-0	1	0	0
0	DeMarvion Overshown	2	2	4	0.0-0	0.0-0	0	0-0	0-0	0	0	0
3	Jacoby Jones	1	3	4	0.0-0	0.5-0	0	0-0	0-0	0	0	0
28	Jerrin Thompson	2	1	3	0.0-0	0.0-0	1	0-0	0-0	0	0	0
32	Prince Dorbah	1	2	3	0.0-0	0.0-0	0	0-0	0-0	0	0	0
40	Ayodele Adeoye	1	2	3	0.0-0	0.0-0	0	0-0	0-0	0	0	0
92	Myron Warren	1	2	3	0.0-0	0.0-0	0	0-0	0-0	0	0	0
6	Ben Davis	2	0	2	0.0-0	0.0-0	0	0-0	0-0	0	0	0
14	Brenden Schooler	2	0	2	0.0-0	0.0-0	1	0-0	0-0	0	0	0
42	D.J. Harris Jr.	2	0	2	1.0-2	1.0-2	0	0-0	0-0	0	0	0
93	T'Vondre Sweat	1	1	2	0.0-0	0.0-0	0	0-0	0-0	0	0	0
95	Alfred Collins	1	1	2	0.0-0	0.0-0	0	0-0	0-0	0	0	0
4	Darion Dunn	1	1	2	0.0-0	0.0-0	0	0-0	0-0	0	0	0
90	Byron Murphy II	1	1	2	1.0-5	1.0-5	0	0-0	0-0	0	0	0
98	Moro Ojomo	0	2	2	0.0-0	0.0-0	0	0-0	0-0	0	0	0
11	Anthony Cook	0	2	2	0.0-0	0.0-0	0	0-0	0-0	0	0	0
41	Jaylan Ford	0	2	2	0.0-0	0.0-0	0	0-0	0-0	0	0	0
97	Patrick Bayouth	0	2	2	0.0-0	0.0-0	0	0-0	0-0	0	0	0
25	B.J. Foster	1	0	1	0.0-0	0.0-0	0	0-0	0-0	0	0	0
9	Josh Thompson	1	0	1	0.0-0	0.0-0	0	1-0	0-0	0	0	0
44	Tyler Owens	1	0	1	0.0-0	0.0-0	0	0-0	0-0	0	0	0
99	Keondre Coburn	0	1	1	0.0-0	0.0-0	0	0-0	0-0	0	0	0
46	Ray Thornton	0	1	1	0.0-0	0.0-0	0	0-0	0-0	0	0	0
33	David Gbenda	0	1	1	0.0-0	0.0-0	0	0-0	0-0	0	0	0
88	Barryn Sorrell	0	1	1	0.0-0	0.0-0	0	0-0	0-0	0	0	0
1	Chris Adimora	0	1	1	0.0-0	0.0-0	0	0-0	0-0	1	0	0
2	Roschon Johnson	0	1	1	0.0-0	0.0-0	0	0-0	0-0	0	0	0
27	JD Coffey III	0	1	1	0.0-0	0.0-0	0	0-0	0-0	0	0	0





30 Devin Richardson	0	1	1	0.0-0	0.0-0	0	0-0	0-0	0	0	0
91 Sawyer Goram-Welch	0	1	1	0.0-0	0.0-0	0	0-0	0-0	0	0	0
7 Keilan Robinson	0	0	0	0.0-0	0.0-0	0	0-0	0-0	0	1	0
Totals	26	44	70	3.0-8	4.0-9	2	1-0	0-0	2	1	1





RICE

			Drive S	tarted		Drive Ende	Consu	med	
Team	Qtr	Spot	Time	Obtained	Spot	Time	How lost	PI - Yds	TOP
RIC	1st	RIC25	10:21	Kickoff	RIC32	08:14	Punt	3 - 7	02:07
RIC		RIC32	08:05	Interception	TEX12	02:56	Missed FG	9 - 56	05:09
RIC		RIC25	01:33	Kickoff	RIC28	00:00	Punt	3 - 3	01:33
RIC	2nd	RIC25	12:04	Kickoff	TEX47	05:59	Punt	10 - 28	06:05
RIC		RIC25	03:45	Kickoff	RIC27	02:54	Punt	3 - 2	00:51
RIC		RIC30	01:38	Kickoff	RIC44	01:30	Fumble	1 - 14	00:08
RIC		RIC22	00:07	Kickoff	RIC31	00:00	End of half	1 - 9	00:07
RIC	3rd	RIC25	15:00	Kickoff	TEX47	11:10	Punt	6 - 28	03:50
RIC		RIC24	09:50	Kickoff	RIC43	07:14	Punt	4 - 31	02:36
RIC		RIC24	01:02	Kickoff	RIC28	14:12	Punt	3 - 4	01:50
RIC	4th	RIC06	05:58	Downs	TEX07	00:00	End of half	14 - 87	05:58
Rice				Q1	Q2 Q3	Q4	H1	H2	Total

THEE		Q2	60	44		112	Total
Time of possession	08:49	07:18	07:41	06:46	16:07	14:27	30:34
3rd down conversions	1-4	1-3	0-3	3-3	2-7	3-6	5-13
Average field position	RIC27	RIC26	RIC24	RIC06	RIC26	RIC20	RIC24
4th down conversions	0-0	0-0	0-0	0-0	0-0	0-0	0-0

TEXAS

			Driv	e Started			Drive En	ded	Cons	umed
Team	Qtr	Spot	Time	Obt	ained	Spot	Time	How lost	PI - Yds	TOP
TEX	1st	TEX31	15:00	Kic	ckoff	RIC00	10:21	*TOUCHDOWN	9 - 69	04:39
TEX		TEX39	08:14	Р	Punt		08:05	Interception	1 - 0	00:09
TEX		TEX20	02:56	FieldGo	FieldGoalMissed		01:33	*TOUCHDOWN	3 - 80	01:23
TEX	2nd	TEX35	15:00	Kic	Kickoff		12:04	*TOUCHDOWN	6 - 65	02:56
TEX		TEX11	05:59	Р	Punt		03:45	*TOUCHDOWN	5 - 89	02:14
TEX		TEX38	02:54	Р	Punt		01:38	*TOUCHDOWN	5 - 62	01:16
TEX		RIC44	01:30	Fu	mble	RIC00	00:14	*TOUCHDOWN	5 - 44	01:16
TEX	3rd	TEX16	11:10	Р	unt	RIC00	09:57	*TOUCHDOWN	3 - 84	01:13
TEX		TEX24	07:14	Р	unt	RIC00	01:08	*TOUCHDOWN	13 - 76	06:06
TEX	4th	TEX25	14:12	Р	unt	RIC06	05:58	Downs	12 - 69	08:14
Texas				Q1	Q2	Q3	Q4	H1	H2	Total
Time of p	ossession			06:11	07:42	07:19	08:14	13:53	15:33	29:26
3rd down	conversion	IS		2-3	3-3	1-2	1-2	5-6	2-4	7-10
Average f	ield positio	n		TEX30	TEX35	TEX20	TEX25	TEX33	TEX22	TEX30
4th down conversions			1-1	0-0	1-1	0-1	1-1	1-2	2-3	





			Drive	Started		Drive	Ended	Consu	ned
Team	Qtr	Spot	Time	Obtained	Spot	Time	How lost	PI - Yds	TOP
TEX	1st	TEX31	15:00	Kickoff	RIC00	10:21	*TOUCHDOWN	9 - 69	04:39
RIC		RIC25	10:21	Kickoff	RIC32	08:14	Punt	3 - 7	02:07
TEX		TEX39	08:14	Punt	TEX39	08:05	Interception	1 - 0	00:09
RIC		RIC32	08:05	Interception	TEX12	02:56	Missed FG	9 - 56	05:09
TEX		TEX20	02:56	FieldGoalMissed	RIC00	01:33	*TOUCHDOWN	3 - 80	01:23
RIC		RIC25	01:33	Kickoff	RIC28	00:00	Punt	3 - 3	01:33
TEX	2nd	TEX35	15:00	Kickoff	RIC00	12:04	*TOUCHDOWN	6 - 65	02:56
RIC		RIC25	12:04	Kickoff	TEX47	05:59	Punt	10 - 28	06:05
TEX		TEX11	05:59	Punt	RIC00	03:45	*TOUCHDOWN	5 - 89	02:14
RIC		RIC25	03:45	Kickoff	RIC27	02:54	Punt	3 - 2	00:51
TEX		TEX38	02:54	Punt	RIC00	01:38	*TOUCHDOWN	5 - 62	01:16
RIC		RIC30	01:38	Kickoff	RIC44	01:30	Fumble	1 - 14	80:00
TEX		RIC44	01:30	Fumble	RIC00	00:14	*TOUCHDOWN	5 - 44	01:16
RIC		RIC22	00:07	Kickoff	RIC31	00:00	End of half	1 - 9	00:07
RIC	3rd	RIC25	15:00	Kickoff	TEX47	11:10	Punt	6 - 28	03:50
TEX		TEX16	11:10	Punt	RIC00	09:57	*TOUCHDOWN	3 - 84	01:13
RIC		RIC24	09:50	Kickoff	RIC43	07:14	Punt	4 - 31	02:36
TEX		TEX24	07:14	Punt	RIC00	01:08	*TOUCHDOWN	13 - 76	06:06
RIC		RIC24	01:02	Kickoff	RIC28	14:12	Punt	3 - 4	01:50
TEX	4th	TEX25	14:12	Punt	RIC06	05:58	Downs	12 - 69	08:14
RIC		RIC06	05:58	Downs	TEX07	00:00	End of half	14 - 87	05:58





RICE			TEXAS	6	
Pos	##	OFFENSE	Pos	##	OFFENSE
WR	4	Patterson III, Cedric	RB	5	Robinson, Bijan
TE	7	Myers, Jordan	WR	8	Worthy, Xavier
WR	11	Bailey, Jake	QB	11	Thompson, Casey
QB	12	McCaffrey, Luke	WR	15	Washington, Marcus
FB	32	Johnson III, Jerry	TE	18	Wiley, Jared
OL	54	Klarkowski, Issac	OL	65	Majors, Jake
OL	58	Baker, Shea	OL	68	Kerstetter, Derek
OL	70	Woolford, Jovaun	OL	70	Jones, Christian
OL	71	Servin, Clay	OL	75	Angilau, Junior
OL	73	Garcia, Cole	OL	78	Okafor, Denzel
TE	87	Bradley, Jack	TE	80	Brewer, Cade
Pos	##	DEFENSE	Pos	##	DEFENSE
LB	1	Montero, Antonio	LB	0	Overshown, DeMarvion
				•	01010111, 20114, 1011
S	3	Smith, Naeem	DL	3	Jones, Jacoby
S DE	3 7	,	DL DB		
		Smith, Naeem		3	Jones, Jacoby
DE	7	Smith, Naeem Schuman, Trey	DB	3 5	Jones, Jacoby Jamison, D'Shawn
DE DL	7 10	Smith, Naeem Schuman, Trey Orji, Kenneth	DB DB	3 5 9	Jones, Jacoby Jamison, D'Shawn Thompson, Josh
DE DL DB	7 10 20	Smith, Naeem Schuman, Trey Orji, Kenneth Nyakwol, George	DB DB LB	3 5 9 18	Jones, Jacoby Jamison, D'Shawn Thompson, Josh Oghoufo, Ovie
DE DL DB DB	7 10 20 24	Smith, Naeem Schuman, Trey Orji, Kenneth Nyakwol, George McCord, Miles	DB DB LB DB	3 5 9 18 25	Jones, Jacoby Jamison, D'Shawn Thompson, Josh Oghoufo, Ovie Foster, B.J.
DE DL DB DB DB	7 10 20 24 26	Smith, Naeem Schuman, Trey Orji, Kenneth Nyakwol, George McCord, Miles Taylor, Gabe	DB DB LB DB DB	3 5 9 18 25 28	Jones, Jacoby Jamison, D'Shawn Thompson, Josh Oghoufo, Ovie Foster, B.J. Thompson, Jerrin
DE DL DB DB DB CB	7 10 20 24 26 29	Smith, Naeem Schuman, Trey Orji, Kenneth Nyakwol, George McCord, Miles Taylor, Gabe Fresch, Sean	DB DB LB DB DB LB	3 5 9 18 25 28 46	Jones, Jacoby Jamison, D'Shawn Thompson, Josh Oghoufo, Ovie Foster, B.J. Thompson, Jerrin Thornton, Ray

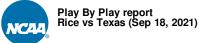
Rice

0-Bickham, Adrian, 1-Montgomery, Cameron, 2-Riccitelli, Collin, 4-Calderon, Prudy, 5-Green, Wiley, 5-Anigbogu, Chike, 6-Griffin, Khalan, 8-Page, Kebreyun, 8-Otoviano, Juma, 9-McMahon, TJ, 9-Lockhart, Kirk, 10-Constantine, Jake, 12-Pearcy, Josh, 13-Knipe, Zane, 15-Bird, Andrew, 16-Mason, Andrew, 17-Campbell, Kobie, 18-French, Robert, 18-Adams, Miles, 20-McCord II, Keith CJ, 23-Richardson, Isaiah, 25-Dunbar, Jordan, 30-Broussard, Ari, 34-Riddle, Campbell, 34-Ellis, Terreance, 35-Siano, Aidan, 41-Wyatt, Plae, 50-Floyd, Izeya, 52-Nutter, Braedon, 75-Boenisch, Blake, 77-Sheriff, Adam, 82-Bull, Jaeger, 95-James, Caleb, 98-Heitmann, Van, 99-Mendes, Charlie

Texas

1-Card, Hudson, 1-Adimora, Chris, 2-Johnson, Roschon, 3-Sanders, Ja'Tavion, 4-Whittington, Jordan, 4-Dunn, Darion, 6-Moore, Joshua, 6-Davis, Ben, 7-Robinson, Keilan, 9-Woodard, Al'Vonte, 11-Cook, Anthony, 14-Schooler, Brenden, 16-Dixon, Kelvontay, 17-Dicker, Cameron, 19-Ibraheem, Ishmael, 21-Crawford, Kitan, 24-Brooks, Jonathon, 27-Coffey III, JD, 30-Richardson, Devin, 31-Johnson, Jamier, 32-Dorbah, Prince, 33-Watson, Gabe, 33-Gbenda, David, 35-Cooks II, Terrence, 37-Blackwell Jr., Morice, 39-Estell, Montrell, 40-Adeoye, Ayodele, 41-Ford, Jaylan, 42-Harris Jr., D.J., 43-Bush, Jett, 44-Owens, Tyler, 45-Broughton, Vernon, 45-Auburn, Bert, 54-Mader, Justin, 57-Rizzi, Christian, 67-Imade, Tope, 69-Karic, Andrej, 71-Parr, Logan, 73-Hookfin, Isaiah, 76-Conner, Hayden, 77-Garth, Jaylen, 81-Davis, Juan, 82-Akkihal, Kartik, 83-Money, Kai, 85-Helm, Gunnar, 86-Anderson, Paxton, 88-Sorrell, Barryn, 90-Murphy II, Byron, 91-Goram-Welch, Sawyer, 92-Warren, Myron, 93-Sweat, T'Vondre, 95-Collins, Alfred, 97-Bayouth, Patrick





1st Quarter

	i st Quarter	
Rice	wins toss and defers; TEX will receive; RIC will defend South end-zone.	
	#2 C.Riccitelli kickoff 34 yards to the TEX31 fair catch by #21 K.Crawford at TEX31.	
	s drive starts at 15:00	
	TEX31 #11 C.Thompson pass complete to #8 X.Worthy for 4 yards to the TEX35 (#10 K.Orji; #29 S.Fresch).	
	TEX35 #5 B.Robinson rush for 17 yards gain to the RIC48 (#3 N.Smith), 1ST DOWN.	R1
1-10	RIC48 #11 C.Thompson rush for 4 yards gain to the RIC44 (#10 K.Orji).	
2-6	RIC44 #11 C.Thompson pass complete to #8 X.Worthy for 2 yards to the RIC42 ().	
3-4	RIC42 #11 C.Thompson pass complete to #15 M.Washington for 1 yard to the RIC41 (#26 G.Taylor).	
4-3	RIC41 #11 C.Thompson pass complete to #8 X.Worthy for 31 yards to the RIC10 (#29 S.Fresch), 1ST DOWN.	P2
1-G	RIC10 #5 B.Robinson rush for 0 yards to the RIC10 (#3 N.Smith).	
2-G	RIC10 #5 B.Robinson rush for 4 yards gain to the RIC06 (#26 G.Taylor).	
3-G	RIC06 #5 B.Robinson rush for 6 yards gain to the RIC00 TOUCHDOWN, clock 10:21.	
	RIC03 #17 C.Dicker kick attempt good.	
	Rice 0, Texas 7.	
	9 plays, 69 yards, 04:39	
	#17 C.Dicker kickoff 65 yards to the RIC00, Touchback.	
	drive starts at 10:21	
	RIC25 #6 K.Griffin rush for 2 yards gain to the RIC27 (#47 L.Brockermeyer; #0 D.Overshown).	
2-8	RIC27 #6 K.Griffin rush for 0 yards to the RIC27 (#99 K.Coburn; #18 O.Oghoufo).	
3-8	RIC27 #12 L.McCaffrey rush for 5 yards gain to the RIC32 (#0 D.Overshown).	
4-3	RIC32 #99 C.Mendes punt 34 yards to the TEX34 #5 D.Jamison return 5 yards to the TEX39 (#0 A.Bickham).	
_	3 plays, 7 yards, 02:07	
	s drive starts at 08:14	
1-10	TEX39 #11 C.Thompson pass intercepted by #26 G.Taylor at RIC32 QB hurried by #91 I.Enechukwu, End Of Play.	
	1 plays, 0 yards, 00:09	
	drive starts at 08:05	
1-10	RIC32 #6 K.Griffin rush for 3 yards gain to the RIC35 (#3 J.Jones; #46 R.Thornton).	
	RIC35 #6 K.Griffin rush for 2 yards gain to the RIC37 (#98 M.Ojomo; #11 A.Cook).	
3-5	RIC37 #12 L.McCaffrey pass complete to #11 J.Bailey for 9 yards to the RIC46 (#0 D.Overshown; #47 L.Brockermeyer), 1ST DOWN.	P1
1-10	RIC46 #12 L.McCaffrey pass complete to #87 J.Bradley for 11 yards to the TEX43 (#5 D.Jamison), 1ST DOWN.	P2
1-10	TEX43 #6 K.Griffin rush for 31 yards gain to the TEX12 (#5 D.Jamison), 1ST DOWN.	R3
1-10	TEX12 #6 K.Griffin rush for 0 yards to the TEX12 (#93 T.Sweat).	-
	TEX12 #30 A.Broussard rush for 2 yards gain to the TEX10 (#93 T.Sweat; #47 L.Brockermeyer).	
	TEX10 #5 W.Green pass complete to #7 J.Myers for 3 yards to the TEX07 (#0 D.Overshown).	
	TEX07 PENALTY RIC Delay Of Game 5 yards from TEX07 to TEX12. NO PLAY.	
	TEX12 #2 C.Riccitelli field goal attempt from 10 yards NO GOOD, clock 02:56.	
	9 plays, 56 yards, 05:09	
Теха	s drive starts at 02:56	
1-10	TEX20 #5 B.Robinson rush for 2 yards gain to the TEX22 (#91 I.Enechukwu).	
	TEX22 #5 B.Robinson rush for 6 yards gain to the TEX28 (#26 G.Taylor).	
	TEX28 #2 R.Johnson rush for 72 yards gain to the RIC00 TOUCHDOWN, clock 01:33, 1ST DOWN.	R3
	RIC03 #17 C.Dicker kick attempt good.	
	Rice 0, Texas 14.	
	3 plays, 80 yards, 01:23	
	#17 C.Dicker kickoff 65 yards to the RIC00, Touchback.	
	drive starts at 01:33	
1-10	RIC25 #12 L.McCaffrey pass incomplete to #6 K.Griffin.	

1-10 RIC25 #12 L.McCaffrey pass incomplete to #6 K.Griffin.
2-10 RIC25 #5 W.Green rush for 2 yards gain to the RIC27 (#6 B.Davis).
3-8 RIC27 #5 W.Green rush for 1 yard gain to the RIC28 (#95 A.Collins).
4-7 RIC28 #99 C.Mendes punt 0 yards to the RIC28 blocked by #7 K.Robinson, out of bounds. Texas SAFETY, clock 00:00.

	Rice 0, Texas 16.												
	3 plays, 3 yards, 01:33												
	Time 1st Downs Conversions												
Summary	Score	Poss	R	Р	Х	Т	3rd	4td	Rushing	Passing	Penalties		
Rice	0	08:49	1	2	0	3	1-4	0-0	10-48	3-4-0-23	1-5		
Texas	16	06:11	2	1	0	3	2-3	1-1	8-111	4-5-1-38	0-0		





FIRST QUARTER									RIC				TEX		
Score									0				16		
FIRST DOWNS									3				3		
RUSHES-YARDS (N	ET)								10-48				8-111		
PASSING YDS (NET)								23				38		
Passes Cmp-Att-Int									3-4-0				4-5-1		
TOTAL OFFENSE P	LAYS-YA	ARDS							14-71				13-149)	
Fumble Returns-Yard	ls								0-0				0-0		
Punt Returns-Yards									0-0				1-5		
Kickoff Returns-Yard	s								0-0				0-0		
Interception Returns-	Yards								1-0				0-0		
Punts (Number-Avg)									2-17.0				0-0.0		
Fumbles-Lost									0-0				0-0		
Penalties-Yards									1-5				0-0		
Possession Time									08:49				06:11		
Third-Down Conversion	ons								1 of 4				2 of 3		
Fourth-Down Convers	sions								0 of 0				1 of 1		
Red-Zone Scores-Ch	ances								0-1				1-1		
		RIC	E							TEX	AS				
Rushing	No.	Gain	Loss	Net	TD	Lg	Avg	Rushing	No.	Gain	Loss	Net	TD	Lg	Avg
Khalan Griffin	6	38	0	38	0	31	6.3	Roschon Johnson	1	72	0	72	1	72	72.0
Luke McCaffrey	1	5	0	5	0	5	5.0	Bijan Robinson	6	35	0	35	1	17	5.8
Wiley Green	2	3	0	3	0	2	1.5	Casey Thompson	1	4	0	4	0	4	4.0
Ari Broussard	1	2	0	2	0	2	2.0								
Description of	~ •						• •	- ·	• •			-			• •

Ari Broussard	1	2	0	2	0	2	2.0	
Passing	C-A-I	1	Yds	TD	Lo	ng	Sack	
Luke McCaffrey	2-3-0		20	0	1	1	0	
Wiley Green	1-1-0		3	0	3	3	0	
Receiving	TAR	No.	Yard	ls `	YAC	TD	Long	
Jack Bradley	1	1	11		6	0	11	
Jake Bailey	1	1	9		4	0	9	
Jordan Myers	1	1	3		8	0	3	
Khalan Griffin	1	0	0		0	0	0	
Punting	No.	Yds	Avg	L	ong	In20	тв	
Charlie Mendes	1	34	34.0		34	0	0	-
TEAM	1	0	0.0		0	0	0	
Punt Returns	No.		Yards		TD	L	ong	

Kick Returns	No.	Yards	TD	Long
Tackles	UA-A	Total	Sacks	TFL
Gabe Taylor	3-0	3	0.0	0.0
Kenneth Orji	1-1	2	0.0	0.0
Naeem Smith	2-0	2	0.0	0.0
Sean Fresch	1-1	2	0.0	0.0
Qtr Time Scoring F	Play			

1st	10:21	TEX - #5 B.Robinson 6 yd rush (#17 C.Dicker kick), 9-69, 04:39
1et	01.33	TEX - #2 R Johnson 72 vd rush (#17 C Dicker kick) 3-80 01:23

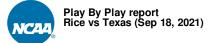
1st 01:33 TEX - #2 R.Johnson 72 yd rush (#17 C.Dicker kick), 3-80, 01:23

1st	00:00	TEX - SAFETY, 01:33
-----	-------	---------------------

Passing	C-A-I	Y	ds TI) Lo	ng	Sack
Casey Thompson	4-5-1	3	38 0	3	1	0
Receiving	TAR	No.	Yards	YAC	TD	Long
Xavier Worthy	3	3	37	29	0	31
Marcus Washington	1	1	1	4	0	1
Punting	No.	Yds	Avg	Long	In20	ТВ
Punt Returns	No.		Yards	TD	L	.ong
D'Shawn Jamison	1		5	0		5
Kick Returns	No.		Yards	TD	L	.ong
Tackles	UA-A	1	Total	Sack	s	TFL
DeMarvion Overshown	2-2		4	0.0		0.0
Luke Brockermeyer	0-3		3	0.0		0.0
D'Shawn Jamison	2-0		2	0.0		0.0
T'Vondre Sweat	1-1		2	0.0		0.0
						V-H
						0-7
						0-14

0-16

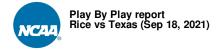




0 h o ret. 2

2nd Quarter	
#99 C.Mendes kickoff 45 yards to the TEX35 fair catch by #85 G.Helm at TEX35. Texas drive starts at 15:00	
1-10 TEX35 #11 C.Thompson pass incomplete to #6 J.Moore PENALTY RIC Pass Interference (#26 G.Taylor) 15 yards from TEX35 to TEX50, 1ST DOWN. NO PLAY.	X4
1-10 TEX50 #5 B.Robinson rush for 2 yards gain to the RIC48 (#26 G.Taylor).	
 2-8 RIC48 #11 C.Thompson pass complete to #18 J.Wiley for 2 yards to the RIC46, out of bounds. 3-6 RIC46 #2 R.Johnson rush for 13 yards gain to the RIC33 (#3 N.Smith), 1ST DOWN. 	R5
1-10 RIC33 #11 C.Thompson pass complete to #8 X.Worthy for 7 yards to the RIC26 (#26 G.Taylor).	
2-3 RIC26 PENALTY RIC Offside (#10 K.Orji) 5 yards from RIC26 to RIC21, 1ST DOWN. NO PLAY. 1-10 RIC21 #11 C.Thompson pass complete to #8 X.Worthy for 14 yards to the RIC07 (#29 S.Fresch), 1ST DOWN.	X6 P7
1-G RIC07 #5 B.Robinson rush for 7 yards gain to the RIC00 TOUCHDOWN, clock 12:04. RIC03 #17 C.Dicker kick attempt good.	17
Rice 0, Texas 23.	
6 plays, 65 yards, 02:56	
#17 C.Dicker kickoff 65 yards to the RIC00, Touchback. Rice drive starts at 12:04	
1-10 RIC25 #5 W.Green pass complete to #7 J.Myers for 6 yards to the RIC31 ().	
2-4 RIC31 #5 W.Green pass complete to #11 J.Bailey for 3 yards to the RIC34 (#4 D.Dunn; #41 J.Ford). (10:55) Timeout by RIC.	
3-1 RIC34 #7 J.Myers rush for 2 yards gain to the RIC36 (#18 O.Oghoufo), 1ST DOWN.	R4
 1-10 RIC36 #5 W.Green pass complete to #11 J.Bailey for 7 yards to the RIC43 (#14 B.Schooler). 2-3 RIC43 #5 W.Green rush for 6 yards gain to the RIC49 (#6 B.Davis), 1ST DOWN. 	R5
1-10 RIC49 rush for 1 yard gain to the RIC50 (#98 M.Ojomo; #33 D.Gbenda).	
2-9 RIC50 #5 W.Green pass complete to #87 J.Bradley for 9 yards to the TEX41 (#25 B.Foster), 1ST DOWN. 1-10 TEX41 #30 A.Broussard rush for 0 yards to the TEX41 (#5 D.Jamison; #3 J.Jones).	P6
2-10 TEX41 #5 W.Green pass incomplete to #16 A.Mason QB hurried by #47 L.Brockermeyer.	
3-10 TEX41 #5 W.Green sacked for loss of 1 yard to the TEX42 (#18 O.Oghoufo).	
4-11 TEX42 PENALTY RIC Delay Of Game 5 yards from TEX42 to TEX47. NO PLAY.4-16 TEX47 #99 C.Mendes punt 36 yards to the TEX11 fair catch by #5 D.Jamison at TEX11.	
10 plays, 28 yards, 06:05	
Texas drive starts at 05:59 1-10 TEX11 #5 B.Robinson rush for 1 yard loss to the TEX10 (#24 M.McCord; #1 A.Montero).	
2-11 TEX10 #11 C.Thompson pass complete to #18 J.Wiley for 4 yards to the TEX14 (#24 M.McCord).	
3-7 TEX14 #11 C.Thompson pass complete to #4 J.Whittington for 0 yards to the TEX14 (#1 A.Montero) PENALTY TEX Holding (#70 C.Jones) 7 yards from TEX14 to TEX07. NO PLAY.	
3-14 TEX07 #11 C.Thompson pass complete to #16 K.Dixon for 22 yards to the TEX29 (#1 A.Montero), 1ST DOWN.	P8
 1-10 TEX29 #5 B.Robinson rush for 9 yards gain to the TEX38 (#20 G.Nyakwol). 2-1 TEX38 #5 B.Robinson rush for 62 yards gain to the RIC00 TOUCHDOWN, clock 03:45, 1ST DOWN. 	R9
RIC03 #17 C.Dicker kick attempt good.	I
Rice 0, Texas 30. 5 plays, 89 yards, 02:14	
#17 C.Dicker kickoff 65 yards to the RIC00, Touchback.	
Rice drive starts at 03:45 1-10 RIC25 #10 J.Constantine pass incomplete to #7 J.Myers.	
2-10 RIC25 #10 J.Constantine pass incomplete to #4 C.Patterson III broken up by #18 O.Oghoufo.	
3-10 RIC25 PENALTY RIC Delay Of Game 5 yards from RIC25 to RIC20. NO PLAY.	
 3-15 RIC20 #10 J.Constantine pass complete to #7 J.Myers for 7 yards to the RIC27 (#47 L.Brockermeyer; #28 J.Thompson). 4-8 RIC27 #99 C.Mendes punt 35 yards to the TEX38 fair catch by #5 D.Jamison at TEX38. 	
3 plays, 2 yards, 00:51	
Texas drive starts at 02:54 1-10 TEX38 #11 C.Thompson pass complete to #4 J.Whittington for 7 yards to the TEX45 (#26 G.Taylor).	
2-3 TEX45 #11 C.Thompson pass incomplete to #8 X.Worthy.	
3-3 TEX45 #11 C.Thompson rush for 3 yards gain to the TEX48 (), 1ST DOWN. 1-10 TEX48 #2 R.Johnson rush for 27 yards gain to the RIC25 (#4 P.Calderon), 1ST DOWN.	R10 R11
1-10 RIC25 PENALTY RIC Offside (#10 K.Orji) 5 yards from RIC25 to RIC20. NO PLAY.	
1-5 RIC20 #11 C.Thompson pass complete to #18 J.Wiley for 20 yards to the RIC00 TOUCHDOWN, clock 01:38, 1ST DOWN. RIC03 #17 C.Dicker kick attempt good.	P12
Rice 0, Texas 37.	
5 plays, 62 yards, 01:16	
#17 C.Dicker kickoff 65 yards to the RIC00, Touchback PENALTY TEX Offside 5 yards from RIC25 to RIC30. Rice drive starts at 01:38	
1-10 RIC30 #6 K.Griffin rush for 14 yards gain to the RIC44 fumbled by #6 K.Griffin at RIC41 forced by #28 J.Thompson recovered by TEX #9 J.Thompson at RIC44, End Of Play.	
1 plays, 14 yards, 00:08	
Texas drive starts at 01:30 1-10 RIC44 #11 C.Thompson pass complete to #80 C.Brewer for 6 yards to the RIC38 (#91 I.Enechukwu).	
2-4 RIC38 #5 B.Robinson rush for 8 yards gain to the RIC30 (#98 V.Heitmann), 1ST DOWN.	R13
1-10 RIC30 #11 C.Thompson pass incomplete to #6 J.Moore broken up by #25 J.Dunbar.	
2-10 RIC30 #11 C.Thompson pass complete to #8 X.Worthy for 17 yards to the RIC13 (#10 K.Orji), 1ST DOWN. 1-10 RIC13 #11 C.Thompson pass complete to #8 X.Worthy for 13 yards to the RIC00 TOUCHDOWN, clock 00:14, 1ST DOWN.	P14 P15
RIC03 #45 B.Auburn kick attempt good.	
Rice 0, Texas 44. 5 plays, 44 yards, 01:16	
5 plays, 44 yalus, 01.10	

POWERED BY **Sequences**



#45 B.Auburn kickoff 63 yards to the RIC02 #29 S.Fresch return 20 yards to the RIC22 (#28 J.Thompson). **Rice drive starts at 00:07**

1-10 RIC22 #1 C.Montgomery rush for 9 yards gain to the RIC31 (#5 D.Jamison). 1 plays, 9 yards, 00:07

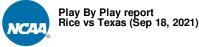
	Time 1st Downs						Conve	rsions			
Summary	Score	Poss	R	Р	Х	Т	3rd	4td	Rushing	Passing	Penalties
Rice	0	07:18	2	1	0	3	1-3	0-0	7-31	5-8-0-32	5-35
Texas	28	07:42	5	5	2	12	3-3	0-0	9-130	10-12-0-112	2-12





SECOND QUARTER								RIC				TEX		
Score								0				28		
FIRST DOWNS								3				12		
RUSHES-YARDS (NET)							7-31				9-130)	
PASSING YDS (NET)								32				112		
Passes Cmp-Att-Int								5-8-0				10-12-	0	
TOTAL OFFENSE PLA	YS-YAF	RDS						15-63				21-24	2	
Fumble Returns-Yards								0-0				0-0		
Punt Returns-Yards								0-0				0-0		
Kickoff Returns-Yards								1-20				0-0		
Interception Returns-Ya	ırds							0-0				0-0		
Punts (Number-Avg)								2-35.5				0-0.0)	
Fumbles-Lost								1-1				0-0		
Penalties-Yards								5-35				2-12		
Possession Time								07:18				07:42		
Third-Down Conversion	S							1 of 3				3 of 3	3	
Fourth-Down Conversio	-							0 of 0				0 of 0)	
Red-Zone Scores-Chan	ces							0-0				3-3		
		RIC	CE .						TEX	AS				
Rushing	No.	Gain	Loss	Net T	D Lg	Avg	Rushing	No.	Gain	Loss	Net	TD	Lg	Av
Khalan Griffin	1	14	0	14	0 14	14.0	Bijan Robinson	6	88	1	87	2	62	14
Cameron Montgomery	1	9	0	9	09	9.0	Roschon Johnson	2	40	0	40	0	27	20
Wiley Green	2	6	1	5	06	2.5	Casey Thompson	1	3	0	3	0	3	3.
Jordan Myers	1	2	0	2	0 2	2.0								
Passing	C-A-I	<u>۱</u>	/ds T	D Lo	ong	Sack	Passing	C-/	A-I	Yds	TD	Lon	g	Sack
Wiley Green	4-5-0		-	2	9	1	Casey Thompson	10-1	2-0	112	2	22		0
Jake Constantine	1-3-0		7 (0	7	0								
Receiving	TAR	No.	Yards	YAC	TD	Long	Receiving	TAR	No.	Yards	YA	с [.]	TD	Long
Jordan Myers	3	2	13	10	0	7	Xavier Worthy	5	4	51	45	5	1	17
Jake Bailey	2	2	10	14	0	7	Jared Wiley	3	3	26	7		1	20
Jack Bradley	1	1	9	7	0	9	Kelvontay Dixon	1	1	22	5		0	22
Andrew Mason	1	0	0	0	0	0	Jordan Whittington	1	1	7	1		0	7
Punting	No.	Yds	Avg	Long	In20	тв	Punting	No.	Yds	Avg	Lon	g	In20	TE
Charlie Mendes	2	71	35.5	36	1	0								
Punt Returns	No.		Yards	TD		Long	Punt Returns	No.		Yards	Т	D	L	ong
Kick Returns	No.		Yards	TD	I	Long	Kick Returns	No.		Yards	Т	D	L	ong
Sean Fresch	1		20	0		20								
Tackles	UA-A	A	Total	Sac	ks	TFL	Tackles	UA	-A	Total	S	acks		TFL
Gabe Taylor	3-0		3	0.	0	0.0	Jerrin Thompson	2-	1	3		0.0		0.0
Antonio Montero	1-1		2	0.	0	0.5	D'Shawn Jamison	1-1	1	2		0.0		0.0
Miles McCord	1-1		2	0.	0	0.5	Ovie Oghoufo	2-	0	2		1.0		1.0
George Nyakwol	1-0		1	0.	0	0.0	B.J. Foster	1-(0	1		0.0		0.0
Qtr Time Scoring P	lay													V-I
2nd 12:04 TEX - #5 E	.Robins	on 7 yo	d rush (#17	7 C.Dicke	r kick), 6	-65, 02:56								0-7
2nd 03:45 TEX - #5 E														0-1
														0-2
2nd 01:38 TEX - #18	J. Wiley	20 ya j	Jass IIUIII	#110.11	ompson	(#17 C.DICK	er KICK), 5-62, 01:16							02





P8

3rd Quarter

#45 B.Auburn kickoff 65 yards to the RIC00, Touchback.

Rice drive starts at 15:00

- 1-10 RIC25 #30 A.Broussard rush for 8 yards gain to the RIC33 (#18 O.Oghoufo; #5 D.Jamison).
- 2-2 RIC33 #10 J.Constantine pass complete to #11 J.Bailey for 3 yards to the RIC36 (#47 L.Brockermeyer; #11 A.Cook), 1ST DOWN. P7
- 1-10 RIC36 #10 J.Constantine pass complete to #18 R.French for 13 yards to the RIC49 (#3 J.Jones), 1ST DOWN.
- 1-10 RIC49 #10 J.Constantine pass complete to #1 C.Montgomery for 3 yards to the TEX48 (#9 J.Thompson).
- 2-7 TEX48 #30 A.Broussard rush for 2 yards gain to the TEX46 (#47 L.Brockermeyer; #88 B.Sorrell).
- 3-5 TEX46 #9 T.McMahon rush for 1 yard loss to the TEX47 (#18 O.Oghoufo; #3 J.Jones)
- 4-6 TEX47 #99 C.Mendes punt 31 yards to the TEX16 fair catch by #5 D.Jamison at TEX16.

6 plays, 28 yards, 03:50

Texas drive starts at 11:10

1-10 TEX16 #5 B.Robinson rush for 5 yards gain to the TEX21 (#92 E.Garcia).

2-5	TFX21	#11 C.Thompson pass complete to #5 B.Robinson for 14 yards to the TEX35 (#3 N.Smith), 1ST DOWN.	P16
1-10	TEX35	#7 K.Robinson rush for 65 yards gain to the RIC00 TOUCHDOWN, clock 09:57, 1ST DOWN.	R17

RIC03 #45 B.Auburn kick attempt good.

Rice 0, Texas 51. 3 plays, 84 yards, 01:13

#45 B.Auburn kickoff 65 yards to the RIC00 #29 S.Fresch return 24 yards to the RIC24 (#1 C.Adimora; #2 R.Johnson).

Rice drive starts at 09:50 1-10 RIC24 #30 A.Broussard rush for 12 yards gain to the RIC36 fumbled by #30 A.Broussard at forced by #14 B.Schooler recovered by R9 RIC #58 S.Baker at RIC36, End Of Play, 1ST DOWN. #10 J.Constantine pass complete to #1 C.Montgomery for 1 yard to the RIC37, End Of Play. 1-10 RIC36 2-9 RIC37 #1 C.Montgomery rush for 3 yards gain to the RIC40 (#41 J.Ford; #32 P.Dorbah). RIC40 #10 J.Constantine pass complete to #7 J.Myers for 3 yards to the RIC43 (#32 P.Dorbah). 3-6 4-3 RIC43 #99 C.Mendes punt 53 yards to the TEX04 #8 X.Worthy return 20 yards to the TEX24 (#23 I.Richardson). 4 plays, 31 yards, 02:36 Texas drive starts at 07:14 1-10 TEX24 #7 K.Robinson rush for 2 yards gain to the TEX26 (#1 A.Montero; #10 K.Orji). TEX26 #1 H.Card pass complete to #6 J.Moore for 22 yards to the TEX48 (#26 G.Taylor), 1ST DOWN. P18 2-8 1-10 TEX48 #7 K.Robinson rush for 2 yards gain to the TEX50 (#24 M.McCord; #92 E.Garcia). TEX50 #7 K.Robinson rush for 12 yards gain to the RIC38 (#34 T.Ellis; #9 K.Lockhart), 1ST DOWN. 2-8 R19 1-10 RIC38 #7 K.Robinson rush for 2 yards gain to the RIC36 (#92 E.Garcia; #91 I.Enechukwu). #1 H.Card pass complete to #83 K.Money for 7 yards to the RIC29 (#3 N.Smith). #24 J.Brooks rush for 1 yard gain to the RIC28 (#50 I.Floyd; #10 K.Orji), 1ST DOWN. 2-8 RIC36 RIC29 R20 3-1 1-10 RIC28 #24 J.Brooks rush for 0 yards to the RIC28 (#50 I.Floyd; #1 A.Montero) #1 H.Card pass incomplete to #16 K.Dixon broken up by #20 G.Nyakwol. 2-10 RIC28 #24 J.Brooks rush for 9 yards gain to the RIC19 (#20 G.Nyakwol) 3-10 RIC28 #1 H.Card rush for 2 yards gain to the RIC17 (#1 A.Montero; #92 E.Garcia), 1ST DOWN. #24 J.Brooks rush for 0 yards to the RIC17 (#50 I.Floyd; #20 G.Nyakwol). 4-1 RIC19 R21 1-10 RIC17 2-10 RIC17 #24 J.Brooks rush for 17 yards gain to the RIC00 TOUCHDOWN, clock 01:08, 1ST DOWN. R22 RIC03 #45 B.Auburn kick attempt good.

Rice 0, Texas 58.

13 plays, 76 yards, 06:06

#45 B.Auburn kickoff 65 yards to the RIC00 #29 S.Fresch return 24 yards to the RIC24 (#4 D.Dunn).

Rice drive starts at 01:02

1-10 RIC24 #7 J.Myers rush for 4 yards gain to the RIC28 (#90 B.Murphy II; #95 A.Collins).

2-6 RIC28 #10 J.Constantine sacked for loss of 5 yards to the RIC23 (#90 B.Murphy II).

			1st D	owns		Conve	ersions					
Summary	Score	Poss	R	Р	Х	т	3rd	4td	Rushing	Passing	Penalties	
Rice	0	07:41	1	2	0	3	0-2	0-0	7-35	5-5-0-23	0-0	
Texas	14	07:19	5	2	0	7	1-2	1-1	12-117	3-4-0-43	0-0	





THIRD QUARTER									RIC				TEX		
Score									0				14		
FIRST DOWNS									3				7		
RUSHES-YARDS (NET)								7-35				12-11	7	
PASSING YDS (NET)									23				43		
Passes Cmp-Att-Int									5-5-0				3-4-0		
TOTAL OFFENSE PLA	AYS-YA	RDS							12-58				16-16	0	
Fumble Returns-Yards									0-0				0-0		
Punt Returns-Yards									0-0				1-20		
Kickoff Returns-Yards									2-48				0-0		
Interception Returns-Ya	ards								0-0				0-0		
Punts (Number-Avg)									2-42.0				0-0.0		
Fumbles-Lost									1-0				0-0		
Penalties-Yards									0-0				0-0		
Possession Time									07:41				07:19)	
Third-Down Conversion	s								0 of 2				1 of 2	2	
Fourth-Down Conversio	ns								0 of 0				1 of 1		
Red-Zone Scores-Chan	ces								0-0				1-1		
		RIC	E							TEX	AS				
Rushing	No.	Gain	Loss	Net	TD	Lg	Avg	Rushing	No.	Gain	Loss	Net	TD	Lg	Av
Ari Broussard	3	22	0	22	0	12	7.3	Keilan Robinson	5	83	0	83	1	65	16
Shea Baker	0	12	0	12	0	12	0.0	Jonathon Brooks	5	27	0	27	1	17	5.
Jordan Myers	1	4	0	4	0	4	4.0	Bijan Robinson	1	5	0	5	0	5	5.0
Cameron Montgomery	1	3	0	3	0	3	3.0	Hudson Card	1	2	0	2	0	2	2.0
Passing	C-A-I	- Y	/ds 1	D	Long	-	Sack	Passing	C-A-	I Y	′ds ¯	TD	Long	1	Sack
Jake Constantine	5-5-0			0	13		1	Hudson Card	2-3-0)	29	0	22		0
	000			•			•	Casey Thompson	1-1-0		14	0	14		0
Receiving	TAR	No.	Yards	YA	с т	D	Long	Receiving	TAR	No.	Yards	-		TD	Long
Cameron Montgomery	2	2	4	0	-	0	3	Joshua Moore	1	1	22	, 1, 1	-	0	22
Robert French	1	1	13	8		0	13	Bijan Robinson	1	1	14	1		0	14
Jake Bailey	1	1	3	5		0	3	Kai Money	1	1	7	1	-	0	7
Jordan Myers	1	1	3	0		0	3	Kelvontay Dixon	1	0	0	(0	0
	No.	Yds				n20	тв		No.	Yds				In20	ТЕ
Punting Charlie Mendes	2	84	Avg 42.0	Lon 53	y i	1	0	Punting	NO.	rus	Avg	Lor	ig	11120	10
		84	-		-n		•	Devis I De la versa	NI -		Manual a		TD		
Punt Returns	No.		Yards		D	L	ong	Punt Returns	No.		Yards		TD		ong
				_				Xavier Worthy	1		20		0		20
Kick Returns	No.		Yards		D		ong	Kick Returns	No.		Yards		TD	L	ong
Sean Fresch	2		48		0		24								
Tackles	UA-	Α	Total		acks		TFL	Tackles	UA-	Α	Total	:	Sacks		TFL
Elijah Garcia	1-3		4		0.0		0.0	Byron Murphy II	1-1		2		1.0		1.0
Antonio Montero	0-3	;	3		0.0		0.0	Jacoby Jones	1-1		2		0.0		0.5
Izeya Floyd	0-3		3		0.0		0.0	Luke Brockermeyer	0-2	2	2		0.0		0.0
George Nyakwol	1-1		2		0.0		0.0	Ovie Oghoufo	0-2	2	2		0.0		0.5
Qtr Time Scoring P	lay														V-ł
3rd 09:57 TEX - #7 K	-	on 65 v	/d rush (#	45 B.A.	ıburn k	ick)	3-84, 01.1	3							0-7
		J				/,	, •	-							• • •





4th Quarter

3-11	RIC23	#10 J.Constantine pass complete to #1 C.Montgomery for 5 yards to the RIC28, out of bounds.	

4-6 RIC28 #99 C.Mendes punt 56 yards to the TEX16 #8 X.Worthy return 9 yards to the TEX25 (#0 A.Bickham). 3 plays, 4 yards, 01:50

			3 plays, 4 yaro	ls, 01:50	
Texas	s drive s	arts at 14:12			
1-10	TEX25	#24 J.Brooks rush for 0 yards to the			
2-10	TEX25	#24 J.Brooks rush for 25 yards gain	n to the TEX50 (#3 N.Sm	ith; #4 P.Calderon), 1ST DOWN.	R23
1-10	TEX50	#24 J.Brooks rush for 6 yards gain			
2-4	RIC44	#24 J.Brooks rush for 5 yards gain	to the RIC39 (#92 E.Gard	cia), 1ST DOWN.	R24
1-10	RIC39	#33 G.Watson rush for 11 yards ga	in to the RIC28 (#3 N.Sm	nith; #34 T.Ellis), 1ST DOWN.	R25
1-10	RIC28	#33 G.Watson rush for 4 yards gain	1 to the RIC24 (#24 M.Mc	cCord; #3 N.Smith).	
2-6	RIC24	#33 G.Watson rush for 5 yards gain	1 to the RIC19 (#34 T.Elli	s; #24 M.McCord).	
		(09:04) Timeout by TEX.			
3-1	RIC19	#33 G.Watson rush for 6 yards gain	1 to the RIC13 (#1 A.Mon	tero; #9 K.Lockhart), 1ST DOWN.	R26
1-10	RIC13	#33 G.Watson rush for 1 yard gain	to the RIC12 (#12 J.Pear	rcy).	
2-9	RIC12	#33 G.Watson rush for 4 yards gain	1 to the RIC08 (#12 J.Pea	arcy; #95 C.James).	
3-5	RIC08	#33 G.Watson rush for 1 yard gain	to the RIC07 (#92 E.Gar	cia; #95 C.James).	
4-4	RIC07	#33 G.Watson rush for 1 yard gain	to the RIC06 (#12 J.Pear	rcy; #92 E.Garcia).	
			12 plays, 69 yar	rds, 08:14	
Rice	drive sta	rts at 05:58			
1-10	RIC06	#7 J.Myers rush for 1 yard gain to t	he RIC07 (#32 P.Dorbah)	; #40 A.Adeoye).	
2-9	RIC07			ds to the RIC12 (#27 J.Coffey III; #30 D.Richardson).	
3-4	RIC12	#7 J.Myers rush for 6 yards gain to	the RIC18 (#92 M.Warre	en), 1ST DOWN.	R10
1-10	RIC18	#10 J.Constantine rush for 5 yards	gain to the RIC23 (#92 M	1.Warren; #97 P.Bayouth).	
2-5	RIC23	#8 J.Otoviano rush for 4 yards gair	i to the RIC27 (#97 P.Bay	outh; #91 S.Goram-Welch).	
3-1	RIC27	#7 J.Myers rush for 3 yards gain to			R11
1-10	RIC30			I yards to the TEX49 (#40 A.Adeoye), 1ST DOWN.	P12
1-10	TEX49	#10 J.Constantine pass incomplete			
2-10	TEX49	#10 J.Constantine pass complete to			
3-4	TEX43	#7 J.Myers rush for 23 yards gain t	o the TEX20 (#44 T.Owe	ns), 1ST DOWN.	R13
1-10	TEX20	#10 J.Constantine pass complete t			
2-1	TEX11	#7 J.Myers rush for 2 yards gain to			R14
1-G	TEX09	#10 J.Constantine pass complete t			
2-G	TEX05	#10 J.Constantine sacked for loss			
			14 plays, 87 yar	rds, 05:58	
		Time	1st Downs	Conversions	

		lime		1st D	owns		Conve	rsions			
Summary	Score	Poss	R	Р	Х	Т	3rd	4td	Rushing	Passing	Penalties
Rice	0	06:46	4	1	0	5	3-4	0-0	8-42	6-7-0-50	0-0
Texas	0	08:14	4	0	0	4	1-2	0-1	12-69	0-0-0-0	0-0





FOURTH QUARTE	R								RIC				TEX		
Score									0				0		
FIRST DOWNS									5				4		
RUSHES-YARDS (NET)								8-42				12-69		
PASSING YDS (NE	ET)								50				0		
Passes Cmp-Att-In	t								6-7-0				0-0-0		
TOTAL OFFENSE	PLAYS-Y	ARDS							15-92				12-69		
Fumble Returns-Ya	ırds								0-0				0-0		
Punt Returns-Yards	6								0-0				1-9		
Kickoff Returns-Yai	rds								0-0				0-0		
Interception Returns	s-Yards								0-0				0-0		
Punts (Number-Avg	g)								1-56.0				0-0.0		
Fumbles-Lost									0-0				0-0		
Penalties-Yards									0-0				0-0		
Possession Time									06:46				08:14		
Third-Down Convers	sions								3 of 4				1 of 2	2	
Fourth-Down Conve	ersions								0 of 0				0 of 1		
Red-Zone Scores-C	Chances								0-1				0-1		
		RIC	E							TEX	AS				
Rushing	No.	Gain	Loss	Net	TD	Lg	Avg	Rushing	No.	Gain	Loss	Net	TD	Lg	Avg
Jordan Myers	5	35	0	35	0	23	7.0	Jonathon Brooks	4	36	0	36	0	25	9.0

Gabe Watson

Jordan Myers	5	35	0	35	0	23	7.0
Juma Otoviano	1	4	0	4	0	4	4.0
Jake Constantine	2	5	2	3	0	5	1.5
Passing	C-A-I	Y	Yds TD) Long		Sack
Jake Constantine	6-7-0	5	50	0	21		1
Receiving	TAR	No.	Yards	YA	C	TD	Long
Kobie Campbell	2	2	15	3		0	9
Cedric Patterson III	2	1	21	6	i	0	21
Cameron Montgomery	1	1	5	C)	0	5
Jack Bradley	1	1	5	3	1	0	5
Punting	No.	Yds	Avg	Lor	g	In20	тв
Punting Charlie Mendes	No. 1	Yds 56	Avg 56.0	Lor 56	•	In20	ТВ 0
Ŭ				56	•	0	
Charlie Mendes	1		56.0	56	;	0	0
Charlie Mendes	1		56.0	56	;	0 L	0
Charlie Mendes Punt Returns	1 No.	56	56.0 Yards	56	rD	0 L	0 .ong
Charlie Mendes Punt Returns Kick Returns	1 No. No.	56	56.0 Yards Yards	56	rD rD	0 L	0 .ong .ong
Charlie Mendes Punt Returns Kick Returns Tackles	1 No. No.	56	56.0 Yards Yards Total	56	rD rD Sacks	0 L	0 .ong .ong TFL
Charlie Mendes Punt Returns Kick Returns Tackles Elijah Garcia	1 No. No. UA-A 1-3	56	56.0 Yards Yards Total 4	56	FD FD Sacks	0 L	0 .ong .ong TFL 0.0

Qtr Time Scoring Play

Passing	C-A-I	Yc	ls TD	Lo	ng	Sack
Receiving	TAR	No.	Yards	YAC	TD	Long
Punting	No.	Yds	Avg	Long	In20	ТВ

33

0

33

0

11

4.1

8

Punt Returns	No.	Yards	TD	Long
Xavier Worthy	1	9	0	9
Kick Returns	No.	Yards	TD	Long
Tackles	UA-A	Total	Sacks	TFL
Ayodele Adeoye	1-2	3	0.0	0.0
Myron Warren	1-2	3	0.0	0.0
D.J. Harris Jr.	2-0	2	1.0	1.0
Patrick Bayouth	0-2	2	0.0	0.0
				V-H

