

### SCORE BY QUARTERS

Team	1st	2nd	3rd	4th	Total
Utah St.	7	6	21	15	49
Air Force	10	14	14	7	45

#### SCORING SUMMARY

Qtr	Time	Scoring Play	V-H
1st	11:46	AF - #0 M.Davis 5 yd rush (#43 M.Dapore kick), 6-75, 03:14	0-7
1st	05:34	AF - #43 M.Dapore 15 yd FG, 9-75, 04:11	0-10
1st	01:17	USU - #4 C.Tyler Jr. 1 yd rush (#59 C.Coles kick), 13-71, 04:12	7-10
2nd	10:16	USU - #16 B.Bowling 6 yd pass from #1 L.Bonner (#59 C.Coles kick blocked), 11-92, 03:45	13-10
2nd	08:19	AF - #0 M.Davis 56 yd pass from #4 H.Daniels (#43 M.Dapore kick), 5-71, 01:55	13-17
2nd	00:56	AF - #23 D.Kinamon 3 yd rush (#43 M.Dapore kick), 16-75, 06:52	13-24
3rd	13:26	USU - #10 J.McGriff 24 yd pass from #1 L.Bonner (#59 C.Coles kick), 7-69, 01:28	20-24
3rd	11:17	AF - #28 E.Michel 51 yd rush (#43 M.Dapore kick), 5-75, 02:09	20-31
3rd	07:48	USU - #88 C.Terrell 5 yd pass from #6 A.Peasley (#59 C.Coles kick), 10-75, 03:29	27-31
3rd	03:18	USU - #16 B.Bowling 37 yd pass from #6 A.Peasley (#59 C.Coles kick), 6-56, 01:39	34-31
3rd	00:52	AF - #28 E.Michel 55 yd rush (#43 M.Dapore kick), 5-75, 02:26	34-38
4th	10:37	AF - #4 H.Daniels 39 yd rush (#43 M.Dapore kick), 4-50, 01:49	34-45
4th	09:51	USU - #13 D.Thompkins 72 yd pass from #6 A.Peasley (#6 A.Peasley rush), 3-75, 00:38	42-45
4th	03:54	USU - #4 C.Tyler Jr. 61 yd rush (#59 C.Coles kick), 6-85, 02:02	49-45

#### TIME DETAILS

Kickoff time: 05:35 PM End of Game: 09:11 PM Total elapsed: 03:35

#### OFFICIALS

Referee: Cal McNeill Umpire: David Williams Linesman: George Shoup Line judge: Steve Hoslett Back judge: Alvin Moore Field judge: Brian Wirfel Side judge: Tom Bessant Center judge: Charlie Hurd

#### WEATHER

Weather: Sunny





Runking716Penalty12Penalty12NET YARDS RUSHING180437Raking Alcohang3963Average Per Rush4.66.9Rushing Alcohang198446Yards Calmed Rushing198446Yards Calmed Rushing189NET YARDS PASSING448182Completions-Attemptishing3.50-16.2Average Per Attemptishing3.015.2Average Per Attemptishing3.05.2Average Per Attemptishing3.015.2Average Per Attemptishing3.015.2Total Offere YARDS6.28619Total Offere YARDS6.28619Total Offere Part Pily7.18.3Penalties: Number-Yards7.455.30Purtiss' WARDS3.1372.40Average Yards Per Punt3.93.4Touchdoking3.93.137Average Yards Per Punt3.93.6Inside 2001.1Touchdoking3.94Average Per Rush3.93.9Average Per Rush3.94Navage Per Rush0.00.0Navage Per Rush0.00.0Average Per Rush0.00.0Average Per Rush0.00.0Average Per Rush0.00.0Average Per Rush0.00.0Average Per Rush0.00.0Average Per Rush0.0 </th <th>FULL GAME</th> <th>USU</th> <th>AF</th>	FULL GAME	USU	AF
Passing185Pearly12NET YARDS RUSHING180467Rushing Attempts3963Average Per Rushing25Yards Galord Rushing189Yards Galord Rushing189Yards Galord Rushing189Yards Galord Rushing189Yards Galord Rushing189Compelions Attempts int3150-16-12.1Average Per Compelion14.530.3Passing Tourdowns51Total defrese Palys6869Total defrese Palys7.183.2Average Per Compelion2.450Purterse VARDS31.372.90Average Per Parly7.45.0Purterse VARDS3.1372.90Average Ser Compelion3.94.5Inside 2002Nords Per Purt3.94.5Inside 2002Nords Per Purt3.94.6Inside 2000Nords Per Purt3.84.0Purterse Parlys Per Kickoli3.84.0Newage Yards Per Kickoli3.84.0Newage Per Kickoli3.84.0Purt Hums: NumberYards Per Kickoli3.84.0Newage Per Kickoli3.84.0Newage Per Kickoli3.84.0Purt Hums: NumberYards Per Kickoli3.84.0Newage Per Kickoli3.84.0Purt Hums: NumberYards	FIRST DOWNS	26	23
Panaly12Paraly180437Rushing Atlempts3963Average Per Push4.66.3Rushing Tockholowin25Yards Galand Rushing198446Yards Lost Rushing198448Vards Lost Rushing189Net Y ANDS PASSING448182Completions-Attempts-Int9.015.2Average Per Attempts-Int9.015.2Average Per Attempts-Int9.015.2Average Per Attempts-Int9.015.2Average Galan Per Pixt51Total defense pixt51Average Galan Per Pixt7.48.3Paratiss: Number Varits7.45.30Purtiss' ANDS3.1372.90Average Varits Per Pixt7.455.30Purtiss' ANDS3.1372.90Average Varits Per Pixt3.97.5Inable Si1.01.1Paratiss: Number Yards7.422.9Varits Qalands01.1Touchadaris1.01.1Paratiss: Number Yards7.4238.509Inable Si7.4238.509Average Varits Per Pixt3.93.9Incolabaris3.41.9Parit Catch Yards3.93.9Incolabaris3.43.9Incolabaris3.43.9Incolabaris3.43.9Incolabaris3.93.9Average Per Pixt3.9 <td>Rushing</td> <td>7</td> <td>16</td>	Rushing	7	16
NEY ARDS RUSHING180437Rushing Attompts3663Rushing Touchdowns25Rushing Touchdowns25Yands Gaind Rushing1889Yands Gaind Rushing1889Completions-Attempts-Int3150-1612-1Average Par Attempt9.015.2Average Par Attempt9.015.2Average Par Attempt9.015.2Average Par Attempt9.015.2Average Par Attempt9.015.2Average Par Attempt6.28619Total OFTEKE YARDS6.28619Total OFTEKE YARDS6.28619Total Attempts9.01Parsing Touchdowns7.455.30Average Cain Per Pay7.18.3Vardas Par Punt9.945Newage Vardas Per Punt9.945Newage Vardas Per Punt9.945Newage Vardas Per Punt9.945Newage Vardas Per Punt9.945So Yards7.428.609Newage Vardas Per Kickoff7.428.609Newage Vardas Per Kickoff9.49.0Newage Vardas Per Kickoff9.01.0Pari Catch Per Vardos9.00.0Newage Vardas Per Kickoff9.00.0Newage Vardas Per Kickoff9.00.0Newage Vardas Per Kickoff9.00.0Newage Vardas Per Kickoff9.00.0Newage Vardas Per Kickoff9.00	Passing	18	5
Pushing temps3963Average Par Rush4.66.9Average Par Rush4.66.9Yards Galmed Rushing1984.6Yards Lost Rushing189NET VARDS PASSING448182Comptetions Attempts Im31.60-16.12-1Average Par Attempt9.015.2Average Par Attempt9.015.2Average Par Attempt9.015.2Average Par Attempt9.015.2Average Par Attempt9.015.2Average Gain Por Play7.18.3Total differes plays8975Average Gain Por Play7.18.3PuntS-VARDS3.1372.90Average Vards Por Punt45.745.0Average Vards Por Punt3.945Isolds 2001Fair catch22Average Vards7.428.50Average Vards01Touchbacks10Fair catch22Average Vards Por Kickoff66.468.6Net Yards Por Kickoff0.400.0Average Vards Por Attem Number Yards-TD0.40.00.0Average Par Return0.00.0Par catch yards00Average Par Return0.0.00.0Net Yards Por Kickoff0.40.00.0Average Par Return0.0.00.0Par catch yards0.61.10.40.0Average Par Return0.0.00.0 <td>Penalty</td> <td>1</td> <td>2</td>	Penalty	1	2
Average Per Rinsh4.66.9Packing Touchows25Yards Gained Rushing198446Yards Gained Rushing189INT VARDS PASSING448182Completions Attempts Int31.60.161.21Average Per Attempt9.015.2Average Per Attempt9.015.2Average Per Attempt30.31Dessing Touchows51Total offense plays897.5Average Gain Per Play7.18.3Total offense plays7.455.30Panilies: Number Lot0.01.1Penilies: Number Lot9.01.1Penilies: Number Lot3.945Penilies: Number Lot3.945Penilies: Number Lot9.01Penilies: Number Lot01Penilies: Number Lot9.93.13Penilies: Number Lot3.945Penilies: Number Yands1.01Ner Yands Per Punt3.945Inside 2002So-Yands1.01Touchbacks34Fair catch22Varage Per Nickoff9.8439.9Varads Per Nickoff9.49.014.40Vavage Varads Per Nickoff<	NET YARDS RUSHING	180	437
Average Per Rush4.66.9Parking Touchlows25Yards Gained Rushing198448Yards Cained Rushing188Parking Touchlows448182Completions Attempts Int31.90.1612.1Average Per Attempt9.0015.2Average Per Attempt9.0015.2Average Per Attempt0.0011Passing Touchlows51TOTAL OFFENSE YARDS628619Total offense plays8975Average Gain Per Play7.18.3Fumbles: Number Lot0.01.1Purts YARDS3-1372.90Average Gain Per Play7.455.0Average Vain Per Plat3.945Inside 2002Soft Yards01Touchbacks10Fair catch22Soft Yards3.945Soft Yards6.01Touchbacks34Fair catch Yards9.43.9Yards Per Klooff6.46.6Net Yards Per Klooff6.46.6Net Yards Per Klooff9.43.6Average Park Parkt6.66.6Net Yards Per Klooff6.66.6Yards Per Klooff6.66.6Net Yards Per Klooff6.66.6Net Yards Per Klooff6.66.6Yards Per Klooff6.66.6Yards Per Klooff6.66.6<	Rushing Attempts	39	63
Bushing25Yards Gained Rushing198446Yards Lost Rushing189Nett Yards Dars Suiko448182Completions Attempt-Int9.015.2Average Per Attempt9.015.2Average Per Completion14.530.3Passing Touchdowns51Total OFENSE YARDS628619Total offense plays7.18.3Average Ref Completion7.18.3Purbles Number Lost0.01.1Penalties: Number Lost0.01.1Penalties: Number Lost0.01.1Penalties: Number Lost0.01.1Penalties: Number Lost0.01.1Penalties: Number Lost0.02.0Net Yards Per Punt45.745.0Net Yards Per Punt3.945Touchbacks10Touchbacks10Net Yards Per Kickoff60.463.6Net Yards Per Kickoff60.463.6Net Yards Per Kickoff60.463.6Net Yards Per Kickoff0.00.0Net Yards Per Kickoff0.00.0Net Yards Per Kickoff65.140.0Net System Suber Yards74.245.0Average Per Retin65.140.0 <trr<< td=""><td></td><td>4.6</td><td>6.9</td></trr<<>		4.6	6.9
Yards Lasi Rushing189NET YARDS PASSING448182Completions Attempts Int31-50-1612-1Average Per Completion14.530.3Passing Touchdowns51TOTAL OFFENE YARDS628619Total offense plays7.18.3Average Per Completion7.18.3Fumbles : Number-Yards7.455.00PUNTS-YARDS3.1372.900Average Varis Per Punt3.94.5Nerdage Par Completion0.01.1Ponatis: Number-Yards7.455.00PUNTS-YARDS3.1372.900Average Varis Per Punt3.94.5Inside 200250 - Yards7.4238.509Average Yards Per Punt3.10Touchbacks10Fair catch2.22KICKOF-YARDS7.4238.509Average Yards Per Kickoff3.43.9Touchbacks34Fair Catch Yards0.00.0Punt teuris: Number Yards-TD0.000.0Average Yards Per Relum0.00.0Kickof Truums: Number Yards-TD0.400.0Average Yards00Paris Catch Yards00Paris Catch Yards00Paris Catch Yards00Average Per Retum0.00Ner Vards Per Kickoff0.00Paris Catch Yards00Paris	-	2	5
Yards Lasi Rushing189NET YARDS PASSING448182Completions Attempts Int31-50-1612-1Average Per Completion14.530.3Passing Touchdowns51TOTAL OFFENE YARDS628619Total offense plays7.18.3Average Per Completion7.18.3Fumbles : Number-Yards7.455.00PUNTS-YARDS3.1372.900Average Varis Per Punt3.94.5Nerdage Par Completion0.01.1Ponatis: Number-Yards7.455.00PUNTS-YARDS3.1372.900Average Varis Per Punt3.94.5Inside 200250 - Yards7.4238.509Average Yards Per Punt3.10Touchbacks10Fair catch2.22KICKOF-YARDS7.4238.509Average Yards Per Kickoff3.43.9Touchbacks34Fair Catch Yards0.00.0Punt teuris: Number Yards-TD0.000.0Average Yards Per Relum0.00.0Kickof Truums: Number Yards-TD0.400.0Average Yards00Paris Catch Yards00Paris Catch Yards00Paris Catch Yards00Average Per Retum0.00Ner Vards Per Kickoff0.00Paris Catch Yards00Paris	Yards Gained Rushing	198	446
NET VARDS PASSING444192Completions-Attempt3150-1612-1Average Per Attempt9.015.2Average Per Attempt9.015.2Passing Touchdowns5.01TOTAL OFFENSE VARDS628619Total offense plays8975Average Oan Per Play7.18.3Fundese: Number-Lost0-01.1Panalise: Number-Lost0-01.1Panalise: Number-Lost745500Purter-SvARDS3.4372490Average Yards Per Punt3.945Inside 2001Sol-Yards74238600Inside 2022KICKOFF-VARDS74238600Average Yards Per Nather3.04Touchbacks3.43.9Touchbacks3.43.9Vards Per Kickoff60.463.6Net Yards Per Kickoff60.46.0Net Yards Per Kickoff60.46.0Net Yards Per Kickoff60.46.0Net Yards Per Kickoff60.46.0Net Yards Per Kickoff60.00Average Per Return2.64.0Interestions: Number-Yards-TD64.06.0Interestions: Number-Yards-TD64.06.0Average Per Return2.84.0Interestions: Number-Yards-TD65.16.0Interestions: Number-Yards-TD64.06.0Average Per Return6.00Interestions: N	-	18	9
Average Per Attempt9.015.2Average Per Completion14.530.3Passing Touchdowns51TOTAL OFFENSE YARDS628619Total offense plays628619Average Gain Per Play7.18.3Fumbles: Number-Lost0-01-1Penaltis: Number Yards7.18.3Punts: Symber Yards3.1372.90Average Gain Per Play3.1372.90Average Yards Per Punt3.945Nu Yards Per Punt3.945Touchbacks10Touchbacks10Fair catch22Average Yards Per Klotfi60.463.6Net Yards Per Klotfi60.460.4Average Per Return0.00.0Average Per Return0.00.0Average Per Return0.00.0Ner Gape Per Return7.343.941st Outhacks001st Outhacks001st Outhacks001st Outhacks001st Outhacks001st Outhacks001st Outhacks001st Outhacks001st Outhace7.343.94 <td>NET YARDS PASSING</td> <td></td> <td></td>	NET YARDS PASSING		
Average Per Attempt9.015.2Average Per Completion14.530.3Passing Touchdowns51TOTAL OFFENSE YARDS628619Total offense plays628619Average Gain Per Play7.18.3Fumbles: Number-Lost0-01-1Penaltis: Number Yards7.18.3Punts: Symber Yards3.1372.90Average Gain Per Play3.1372.90Average Yards Per Punt3.945Nu Yards Per Punt3.945Touchbacks10Touchbacks10Fair catch22Average Yards Per Klotfi60.463.6Net Yards Per Klotfi60.460.4Average Per Return0.00.0Average Per Return0.00.0Average Per Return0.00.0Ner Gape Per Return7.343.941st Outhacks001st Outhacks001st Outhacks001st Outhacks001st Outhacks001st Outhacks001st Outhacks001st Outhacks001st Outhace7.343.94 <td>Completions-Attempts-Int</td> <td>31-50-1</td> <td>6-12-1</td>	Completions-Attempts-Int	31-50-1	6-12-1
Average Per Completion14.530.3Passing Touchdowns51Passing Touchdowns62619Total OferBes VARDS8975Average Gan Per Pay7,183Fumbles: Number-Lost0-01-1Penalties: Number Yards7.455-30PUNTS-YARDS31372-90Average Vards Per Punt45,745.0Insido 200250- Yards01Touchbacks01Touchbacks01Fair catch22KICKOFF VARDS7.4238-509Average Yards Per Kickoff60.463.6Vards Per Kickoff60.463.6Vards Per Kickoff60.463.6Net Yards Per Kickoff60.463.6Vards Per Kickoff0.00.0Vards Per Kickoff0.00.0Punt returns: Number-Yards D0.00.0Vards Per Kickoff680Punt returns: Number-Yds-TD1-8-01-8-0Vards Per Retur0.00.0Kickoff Parter25.04.0Interceptions: Number-Yds-TD1-8-01-8-0Vards Par Kickoff0.00.0Postession Time26.0133.591st Quarter0.00.0Postession Time26.0133.591st Quarter0.50.50.9552rd Quarter0.33.4Par Quarter3.33.4Par Cone Scores-Chances<			
Passing Touchdowns         5         1           TOTAL OFFENSE YARDS         628         619           Total offense plays         89         75           Average Gain Per Play         7.1         8.3           Funbles: Number-Lost         0-0         1-1           Penatitie: Number-Yards         7.45         5.30           PUNTS-YARDS         3.137         2.90           Average Yards Per Punt         39         45           Newrage Yards Per Punt         39         45           Touchbacks         1         0           Fair catch         2         2           KCKOFF-YARDS         7.423         8.509           Touchbacks         3         4           Fair catch         2         2           KCKOFF-YARDS         7.423         8.509           Touchbacks         3         4           Fair catch         6.0         0           Net Yards Per Kickoff         6.0         0           Touchbacks         3         4           Fair catch Yards         0         0           Net Yards Per Returm         0.0         0           Net Yards Per Returm         0.0         0			30.3
TOTAL OFFENSE YARDS628619Total offense plays8975Average Cain Per Play7.18.3Fumbles: Number-Lost0-01-1Penalties: Number-Yards7455.300PUNTS-YARDS31372.900Average Yards Per Punt45.745.00Inside 200250- Yards01Touchbacks10Fair catch22KICKOFF-YARDS7.4238.509Average Yards Per Kickoff39.439.9Touchbacks10Fair catch22KICKOFF-YARDS7.4238.509Average Yards Per Kickoff39.439.9Touchbacks34Punt returns: Number-Yards-TD0-00.0Average Yards Per Kickoff39.439.9Touchbacks34Punt returns: Number-Ydis-TD0-000.0Average Per Return22.54.0Interceptions: Number-Ydis-TD0-000.0Average Per Return22.54.0Interceptions: Number-Ydis-TD0-000.0Miscellancous Yards00Possession Time23.03.591st Quarter06.1808.422nd Quarter05.0509.553rd Quarter0.31.4Post-Sources3.33.4Touchdowns1.428.13Fiel Qoals0.31.4Sack By: Number-Yards1.2 <td></td> <td></td> <td></td>			
Total offense plays8975Average Gain Per Play7.18.3Pundbes : Number-Lot0.01.1Penalties : Number-Lot7.455.30PUNTS-YARDS3.1372.90Average Vards Per Punt3.945Net Yards Per Punt3.945Inside 200250+ Yards01Touchbacks10Fair catch22KICKOFF-VARDS7.4238.509Average Yards Per Kickoff60.463.6Nut Yards Per Kickoff3.94Average Yards Per Kickoff3.94Average Yards Per Kickoff0.00.0Nut Yards Per Kickoff0.00.0Punt eturns : Number-Yards-TD0.00.0Average Per Return22.54.0Average Per Return22.54.0Interceptions : Number-Yards-TD0.00.0Average Per Return22.54.0Interceptions : Number-Yards-TD0.00.0Average Per Return26.0135.9Ist Quarter0.00.0Stockard Turner28.0135.9Ist Quarter0.00.756Audor7.340.728Autor3.33.4Autor0.7340.728Autor0.00.756Ist Quarter0.33.4Autor0.7340.728Autor0.33.4Autor3.33.4Au	TOTAL OFFENSE YARDS	628	619
Average Gain Per Play         7.1         8.3           Fundies: Number-Yads         0.0         1-1           Penalties: Number-Yads         5-30         50           PUNTS-YARDS         3-137         2-90           Average Yards Per Punt         39         45           Inside 20         0         2           50+ Yards         0         1           Touchbacks         1         0           Fair catch         2         2           Average Yards Per Kickoff         60.4         63.6           Net Yards Per Kickoff         39.9         45           Average Yards Per Kickoff         30.4         60.4           Average Yards Per Kickoff         68.4         0           Average Yards Per Kickoff         0.0         0.0           Vards Per Keth         2.5         4.0           Punt returns: Number-Yards-TD         0.0         0.0           Kickoff returns: Number-Yards-TD         0.40         0.0           Furdiescins: Number-Yds-TD         14.0         14.0           Furdiescins: Number-Yds-TD         0.0         0           Furdiescins: Number-Yds-TD         0.0         0           Possession Time         26.01	Total offense plays		
Funbles: Number-Yards0.01.1Penaltis: Number-Yards7.455.30PUNTS-YARDS3.1372.90Average Yards Per Punt3.945Inside 200250+ Yards01Touchbacks10Fair catch22KICKOFF-YARDS7.4238.609Average Yards Per Kickoff6.046.36Net Yards Per Kickoff39.439.9Touchbacks34Fair catch6.046.36Net Yards Per Kickoff0.00.0Net Yards Per Kickoff0.00.0Net Yards Per Rickoff0.00.0Net Yards Per Rickoff0.00.0Net Yards Per Rickoff0.00.0Average Per Return0.00.0Average Per Return0.00.0Nerege Per Return0.00.0Nerege Per Return0.00Number-Yds-TD148.014.0Lourafer0.00Possession Time26.0133:591st Quarter0.00Possession Time0.73407:263rd Quarter0.334uh Quarter0.33Fourth-Down Conversions2.31.2Red Zone Scores Chances3.32.4Touchdowns3.32.4Field goals0.31.4Sack By: Number-Yards1.22.12PAT Kicks5.66.6Field Goals <td></td> <td></td> <td></td>			
Penalties: Number-Yards         7-45         5-30           PUNTS-YARDS         3-137         2-90           Average Yards Per Punt         39         45           Inside 20         0         2           50+ Yards         0         1           Touchbacks         1         0           Fair catch         2         2           KICKOFF-YARDS         7-423         8-509           Average Yards Per Kickoff         60.4         63.6           Net Yards Per Kickoff         39.4         39.9           Touchbacks         3         4           Fair Catch Yards         68         0           Punt returns: Number-Yards-TD         0-0-0         0-0-0           Average Per Return         0.0         0           Kickoff Fruns: Number-Yards-TD         490.0         14-0           Average Per Return         0         0           Rotards Yards         0         0         0           Rotards Yards         0         0         0           Average Per Return         0.0         0         0           Average Per Return         0.0         0         0           Stoutarer         0         0	Fumbles: Number-Lost		
PURTS-YARDS3-1372-90Average Yards Per Punt9.945.0Inside 200250- Yards01Touchbacks10Fair catch22KICKOFF-YARDS7-4238-509Average Yards Per Kickoff39.439.9Touchbacks34Average Yards Per Kickoff39.439.9Touchbacks34Punt returns: Number-Yards-TD0-0.00-0-0Average Per Return0.00.0Average Per Return0.00.0Kickoff returns: Number-Yds-TD1-801-80Average Per Return0.00.0Kickoff returns: Number-Yds-TD1-800.0Miscellaneous Yards00.0Possession Time25.54.0Instoquer Ser Side37.51-80Jard Quarter0.00.5Jard Quarter0.00.726Jard Quarter0.031-2Furture Since Sones Chances3-33-4Furture Sones Chances3-33-	Penalties: Number-Yards		5-30
Average Yards Per Punt         45.7         45.0           Net Yards Per Punt         39         45           Inside 20         0         2           50+ Yards         0         1           Touchbacks         1         0           Fair catch         2         2           KCKOFF-YARDS         7-423         8-509           Average Yards Per Kickoff         60.4         63.6           Net Yards Fer Kickoff         60.4         63.6           Net Yards Per Kickoff         69.4         63.6           Net Yards Per Kickoff         0.0         0.0           Touchbacks         3         4           Fair Catch Yards         68         0           Punt returms: Number-Yards-TD         0.0         0.0           Kickoff returms: Number-Yds-TD         4.90-0         1.4.0           Average Per Return         0.0         0           Kickoff returms: Number-Yds-TD         0.00         0.0           Miscellaneous Yards         0         0         0           Postession Time         0.618         0.842         2           1st Quarter         05.05         0.955         37           2nd Quarter         05.05			
Net Yards Per Punt3945Inside 200250+ Yards01Touchbacks10Fair catch22KICKOFF-YARDS74238-509Average Yards Per Kickoff60.463.6Net Yards Per Kickoff39.439.9Touchbacks34Fair Catch Yards6.80Punt returns: Number-Yards-TD0-00-00Average Per Return0.00.0Kickoff returns: Number-Yds-TD4.90-01.4-0Interceptions: Number-Yds-TD1.8-01.8-0Funble Returns: Number-Yds-TD0-0-00.0Nordsey Per Return22.54.0Interceptions: Number-Yds-TD0-0-00.0Miscellaneous Yards00Possession Time0.6180.8422nd Quarter05.0509.553rd Quarter07.0407.56Third-Down Conversions14.218.13Fourth-Down Conversions3.33.4Fourth-Down Conversions3.33.4Fourd-Down Sonces3.33.4Fourd-Down Sonces3.33.4Fourd-Down Conversions3.33.4Field goals0.31.4Sack By: Number-Yards0.31.4Sack By: Number-Yards0.31.4Sack By: Number-Yards0.31.4Sack By: Number-Yards0.41.4Sack By: Number-Yards0.66.6Field goals <t< td=""><td></td><td></td><td></td></t<>			
Inside 20         0         2           50+ Yards         0         1           Touchbacks         1         0           Fair catch         2         2           KICKOFF-YARDS         7-423         8-509           Average Yards Per Kickoff         39.4         39.9           Touchbacks         3         4           Fair Catch Yards         68         0           Punt returns: Number-Yards-TD         0-0-0         0-0-0           Average Per Return         0.0         0.0           Kickoff returns: Number-Yds-TD         490-0         1-4-0           Average Per Return         0.0         0.0           Kickoff returns: Number-Yds-TD         9-0-0         0-0-0           Miscellaneous Yards         0         0         0           Furble Returns: Number-Yds-TD         0-0-0         0         0           Fusble Returns: Number-Yds-TD         0-0-0         0         0         0           Fusble Returns: Number-Yds-TD         0-0-0         0         0         0         0         0         0         0         0         0         0         0         0         0         0         0         0         0			
50+ Yards01Touchbacks10Fair catch22KCKOFF-YARDS7-4238-509Average Yards Per Kickoff60.463.6Net Yards Per Kickoff39.439.9Touchbacks34Fair Catch Yards680Punt returns: Number-Yards-TD0-0-00-0-0Average Per Return0.00.0Average Per Return22.54.0Interceptions: Number-Yds-TD18-018-0Miscellaneous Yards00Posseession Time26.0133.591 st Quarter06:1808:422nd Quarter07:3699.553rd Quarter07:3699.55Third-Down Conversions14.218-13Fourth-Down Conversions3.32.4Field Qaals0.31.4Sacks By: Number-Ydrs3.32.4Field Qaals0.31.4Sacks By: Number-Yds3.66.6Field Qaals0.01.1	Inside 20		
Touchbacks         1         0           Fair catch         2         2           KICKOFF-YARDS         7-423         8-509           Average Yards Per Kickoff         60.4         63.6           Net Yards Per Kickoff         39.4         39.9           Touchbacks         3         4           Fair Catch Yards         68         0           Punt returns: Number-Yards-TD         0-0-0         0-0-0           Average Per Return         0.0         0.0           Kickoff returns: Number-Yds-TD         490-0         14-0           Average Per Return         0.0         0.0           Kickoff returns: Number-Yds-TD         18-0         18-0           Interceptions: Number-Yds-TD         18-0         18-0           Fumble Returns: Number-Yds-TD         0-0-0         0           Possession Time         26:01         3:59           1st Quarter         06:18         08:42           2nd Quarter         07:04         07:26           Third-Down Conversions         14-21         8-13           Fourth-Down Conversions         3         3-4           Touchdowns         33         2-4           Field Gaals         0-3 <td< td=""><td></td><td></td><td></td></td<>			
Fair catch         2         2           KICKOFF-VARDS         7423         8-509           Average Yards Per Kickoff         60.4         63.6           Net Yards Per Kickoff         39.4         39.9           Touchbacks         3         4           Fair Catch Yards         68         0           Punt returms: Number-Yards-TD         0.0         0.0           Average Per Return         0.0         0.0           Kickoff returns: Number-Yds-TD         490.0         14-0           Average Per Return         22.5         4.0           Interceptions: Number-Yds-TD         0-0.0         0           Miscellaneous Yards         0         0         0           Portseet Starts         0         0         0           Miscellaneous Yards         0         0         0           Possession Time         26:01         33:59         355           1st Quarter         07:34         07:26         14:0           Vand Quarter         07:04         07:26         14:0           Hu Quarter         07:04         07:26         14:0           Yand Quarter         03.3         34         34           Fourth-Down Conversions			
KICKOFF-YARDS         7423         8-509           Average Yards Per Kickoff         60.4         63.6           Net Yards Per Kickoff         39.4         38.9           Touchbacks         3         4           Fair Catch Yards         68         0           Punt returms: Number-Yards-TD         0.0         0.0           Average Per Return         0.0         0.0           Kickoff returns: Number-Yds-TD         490-0         14-40           Average Per Return         22.5         4.0           Interceptions: Number-Yds-TD         0-0-0         0           Kickoff returns: Number-Yds-TD         0-0-0         0           Fumble Returns: Number-Yds-TD         0-0-0         0           Fundle Returns: Number-Yds-TD         0-0-0         0           Fundle Returns: Number-Yds-TD         0         0         0           Possession Time         26:01         33:59         15           1st Quarter         05:05         09:55         37d Quarter         07:26           4th Quarter         07:04         07:26         14         12           Red-Zone Scores-Chances         3:3         3:4         12           Fouchdowns         3:3         2:4	Fair catch	2	2
Average Yards Per Kickoff         60.4         63.6           Net Yards Per Kickoff         39.4         39.9           Touchbacks         3         4           Fair Catch Yards         68         0           Punt returns: Number-Yards-TD         0-0-0         0-0-0           Average Per Return         0.0         0.0           Kickoff returns: Number-Yds-TD         4.90-0         14-0           Average Per Return         22.5         4.0           Interceptions: Number-Yds-TD         0-0-0         0           Funble Returns: Number-Yds-TD         0-0-0         0           Funble Returns: Number-Yds-TD         0-0-0         0           Fuscelaneous Yards         0         0         0           Possession Time         26:01         33:59         15           1st Quarter         05:05         09:55         373         07:26           Ath Quarter         07:34         07:26         14           Hourter         07:34         07:26         12           Red-Zone Scores-Chances         3:3         3:4         12           Red-Zone Scores-Chances         3:3         2:4         12           Field goals         0:4         2:12	KICKOFF-YARDS	7-423	8-509
Net Yards Per Kickoff         39.4         39.9           Touchbacks         3         4           Fair Catch Yards         68         0           Punt returms: Number-Yads-TD         0-0-0         0-00           Average Per Returm         0.0         0.0           Kickoff returms: Number-Yds-TD         4-90-0         1-4-0           Average Per Returm         22.5         4.0           Interceptions: Number-Yds-TD         1-8-0         1-8-0           Fumble Returms: Number-Yds-TD         0         0           Possession Time         0         0         0           Possession Time         26:01         33:59         1           1st Quarter         05:05         09:55         3rd Quarter           1dQuarter         07:04         07:26         1           Fluid Quarter         07:34         07:26         1           Fluid Quarter         3:3         3:4         3           Fourth-Down Conversions         14:21         8:13         1           Fourth-Down Conversions         3:3         3:4         3           Fuel Qoals         3:3         3:4         1           Fourd Qoals         3:3         2:4	Average Yards Per Kickoff	60.4	
Touchbacks         3         4           Fair Catch Yards         68         0           Punt returms: Number-Yards-TD         0-0-0         0-00           Average Per Return         0.0         0.0           Kickoff returns: Number-Yds-TD         490-0         14-0           Average Per Return         22.5         4.0           Interceptions: Number-Yds-TD         1-8-0         1-8-0           Fumble Returns: Number-Yds-TD         0-0-0         0-0-0           Miscellaneous Yards         0         0           Possession Time         26:01         33:59           1st Quarter         05:05         06:55           2nd Quarter         07:34         07:26           4th Quarter         07:04         07:56           Third-Down Conversions         14-21         8-13           Fourth-Down Conversions         2-3         1-2           Red-Zone Scores-Chances         3-3         3-4           Touchdowns         3-3         2-4           Field goals         0-3         1-4           Sacks By: Number-Yards         1-2         2-12           PAT Kicks         5-6         6-6           Field Goals         0-0         1-1<	-	39.4	
Fair Catch Yards         68         0           Punt returms: Number-Yards-TD         0-0-0         0-0-0           Average Per Return         0.0         0.0           Kickoff returns: Number-Yds-TD         4-90-0         1-4-0           Average Per Return         22.5         4.0           Interceptions: Number-Yds-TD         1-8-0         1-8-0           Fumble Returns: Number-Yds-TD         0-0-0         0-00           Miscellaneous Yards         0         0         0           Possession Time         26:01         33:59         1           1st Quarter         06:18         08:42         0           2nd Quarter         05:05         09:55         37:3           3rd Quarter         07:34         07:26         4th Quarter           Fourth-Down Conversions         14-21         8-13           Fourth-Down Conversions         2-3         1-2           Red-Zone Scores-Chances         3-3         3-4           Touchdowns         3-3         2-4           Field goals         0-3         1-4           Sacks By: Number-Yards         1-2         2-12           PAT Kicks         5-6         6-6           Field Goals <td< td=""><td>Touchbacks</td><td></td><td></td></td<>	Touchbacks		
Punt returns: Number-Yards-TD         0-0-0         0-0-0           Average Per Return         0.0         0.0           Kickoff returns: Number-Yds-TD         4-90-0         1-4-0           Average Per Return         22.5         4.0           Interceptions: Number-Yds-TD         1-8-0         1-8-0           Fumble Returns: Number-Yds-TD         0-0-0         0-0-0           Miscellaneous Yards         0         0           Possession Time         26:01         3:59           1st Quarter         06:18         08:42           2nd Quarter         07:34         07:26           4th Quarter         07:04         07:56           Third-Down Conversions         1-2         8-13           Fourth-Down Conversions         2-3         1-2           Red-Zone Scores-Chances         3-3         3-4           Touchdowns         3-3         2-4           Field goals         0-3         1-4           Sacks By: Number-Yards         1-2         2-12           PAT Kicks         5-6         6-6	Fair Catch Yards		0
Average Per Return         0.0         0.0           Kickoff returns: Number-Yds-TD         4.90-0         1.4-0           Average Per Return         22.5         4.0           Interceptions: Number-Yds-TD         1.8-0         1.8-0           Fumble Returns: Number-Yds-TD         0.0-0         0.0-0           Miscellaneous Yards         0         0         0           Possession Time         26:01         33:59         34           1st Quarter         06:18         08:42         0           2nd Quarter         05:05         09:55         0           3rd Quarter         07:04         07:26         0           Third-Down Conversions         14-21         8-13         0           Fourth-Down Conversions         2-3         1-2         2           Field Qoals         0-3         3-4         1           Sacks By: Number-Yards         0-3         1-4         3           Field Goals         0-0         1-1         1         1	Punt returns: Number-Yards-TD		0-0-0
Kickoff returns: Number-Yds-TD         4-90-0         1-4-0           Average Per Return         22.5         4.0           Interceptions: Number-Yds-TD         1-8-0         1-8-0           Fumble Returns: Number-Yds-TD         0-0-0         0           Miscellaneous Yards         0         0           Possession Time         26:01         33:59           1st Quarter         06:18         08:42           2nd Quarter         05:05         09:55           3rd Quarter         07:34         07:26           4th Quarter         07:04         07:56           Third-Down Conversions         2-3         1-2           Red-Zone Scores-Chances         3-3         3-4           Touchdowns         3-3         2-4           Field goals         0-3         1-4           Sacks By: Number-Yards         1-2         2-12           PAT Kicks         5-6         6-6           Field Goals         0-0         1-1	Average Per Return		0.0
Average Per Return         22.5         4.0           Interceptions: Number-Yds-TD         1-8-0         1-8-0           Fumble Returns: Number-Yds-TD         0-0-0         0-0-0           Miscellaneous Yards         0         0         0           Possession Time         26:01         33:59         3150           1st Quarter         06:18         08:42         0           2nd Quarter         05:05         09:55         0           3rd Quarter         07:04         07:26         0           4th Quarter         07:04         07:56         0           Third-Down Conversions         14-21         8-13         0           Fourth-Down Conversions         2-3         1-2         2           Red-Zone Scores-Chances         3-3         3-4         3         3           Touchdowns         3-3         2-4         3	Kickoff returns: Number-Yds-TD		
Interceptions: Number-Yds-TD         1-8-0         1-8-0           Fumble Returns: Number-Yds-TD         0-0-0         0-0-0           Miscellaneous Yards         0         0         0           Possession Time         26:01         33:59         3150           1 st Quarter         06:18         08:42         0           2nd Quarter         05:05         09:55         0           3rd Quarter         07:04         07:26         0           4th Quarter         07:04         07:56         0           Third-Down Conversions         14-21         8-13         0           Fourth-Down Conversions         2-3         1-2         0           Fourth-Down Conversions         3-3         3-4         0           Fourth-Down Conversions         3-3         3-4         0         0           Fourth-Down Conversions         3-3         3-4         0         0         0         0         0         0         0         0         1         0         0         0         0         0         0         0         0         0         0         0         0         0         0         0         0         0         0         0	Average Per Return		4.0
Fumble Returns: Number-Yds-TD         0-0-0         0-0-0           Miscellaneous Yards         0         0         0           Possession Time         26:01         33:59         33:59           1 st Quarter         06:18         08:42         0           2nd Quarter         05:05         09:55         09:55           3rd Quarter         07:04         07:26         0           4th Quarter         07:04         07:56         0           Third-Down Conversions         14-21         8-13         0           Fourth-Down Conversions         2-3         1-2         0           Fourth-Down Conversions         3-3         3-4         0	-		
Possession Time         26:01         33:59           1st Quarter         06:18         08:42           2nd Quarter         05:05         09:55           3rd Quarter         07:34         07:26           4th Quarter         07:04         07:56           Third-Down Conversions         14-21         8-13           Fourth-Down Conversions         2-3         1-2           Red-Zone Scores-Chances         3-3         3-4           Touchdowns         3-3         2-4           Field goals         0-3         1-4           Sacks By: Number-Yards         1-2         2-12           PAT Kicks         5-6         6-6           Field Goals         0-0         1-1	Fumble Returns: Number-Yds-TD	0-0-0	0-0-0
1st Quarter       06:18       08:42         2nd Quarter       05:05       09:55         3rd Quarter       07:34       07:26         4th Quarter       07:04       07:56         Third-Down Conversions       14-21       8-13         Fourth-Down Conversions       2-3       1-2         Red-Zone Scores-Chances       3-3       3-4         Touchdowns       3-3       2-4         Field goals       0-3       1-4         Sacks By: Number-Yards       1-2       2-12         PAT Kicks       5-6       6-6         Field Goals       0-0       1-1	Miscellaneous Yards	0	0
1st Quarter       06:18       08:42         2nd Quarter       05:05       09:55         3rd Quarter       07:34       07:26         4th Quarter       07:04       07:56         Third-Down Conversions       14-21       8-13         Fourth-Down Conversions       2-3       1-2         Red-Zone Scores-Chances       3-3       3-4         Touchdowns       3-3       2-4         Field goals       0-3       1-4         Sacks By: Number-Yards       1-2       2-12         PAT Kicks       5-6       6-6         Field Goals       0-0       1-1	Possession Time		33:59
3rd Quarter       07:34       07:26         4th Quarter       07:04       07:56         Third-Down Conversions       14-21       8-13         Fourth-Down Conversions       2-3       1-2         Red-Zone Scores-Chances       3-3       3-4         Touchdowns       3-3       2-4         Field goals       0-3       1-4         Sacks By: Number-Yards       1-2       2-12         Field Goals       0-0       1-1	1st Quarter		
3rd Quarter       07:34       07:26         4th Quarter       07:04       07:56         Third-Down Conversions       14-21       8-13         Fourth-Down Conversions       2-3       1-2         Red-Zone Scores-Chances       3-3       3-4         Touchdowns       3-3       2-4         Field goals       0-3       1-4         Sacks By: Number-Yards       1-2       2-12         Field Goals       0-0       1-1	2nd Quarter	05:05	09:55
4th Quarter     07:04     07:56       Third-Down Conversions     14-21     8-13       Fourth-Down Conversions     2-3     1-2       Red-Zone Scores-Chances     3-3     3-4       Touchdowns     3-3     2-4       Field goals     0-3     1-4       Sacks By: Number-Yards     1-2     2-12       Field Goals     0-0     1-1			
Third-Down Conversions14-218-13Fourth-Down Conversions2-31-2Red-Zone Scores-Chances3-33-4Touchdowns3-32-4Field goals0-31-4Sacks By: Number-Yards1-22-12PAT Kicks5-66-6Field Goals0-01-1			
Fourth-Down Conversions2-31-2Red-Zone Scores-Chances3-33-4Touchdowns3-32-4Field goals0-31-4Sacks By: Number-Yards1-22-12PAT Kicks5-66-6Field Goals0-01-1	Third-Down Conversions		
Red-Zone Scores-Chances3-33-4Touchdowns3-32-4Field goals0-31-4Sacks By: Number-Yards1-22-12PAT Kicks5-66-6Field Goals0-01-1	Fourth-Down Conversions		
Touchdowns3-32-4Field goals0-31-4Sacks By: Number-Yards1-22-12PAT Kicks5-66-6Field Goals0-01-1	Red-Zone Scores-Chances		
Field goals         0-3         1-4           Sacks By: Number-Yards         1-2         2-12           PAT Kicks         5-6         6-6           Field Goals         0-0         1-1	Touchdowns		
Sacks By: Number-Yards         1-2         2-12           PAT Kicks         5-6         6-6           Field Goals         0-0         1-1			
PAT Kicks         5-6         6-6           Field Goals         0-0         1-1	-		
Field Goals 0-0 1-1	PAT Kicks		
	Field Goals		
Points of Lurnover 6 0	Points off Turnover	6	0





# FULL GAME

Logan Bonner

PASSING

## UTAH ST.

RUSHING	No.	Gain	Loss	Net	TD	Lg	Avg
Calvin Tyler Jr.	19	132	0	132	2	61	6.9
Andrew Peasley	5	34	5	29	0	17	5.8
John Gentry	6	22	3	19	0	8	3.2
Pailate Makakona	3	5	0	5	0	3	1.7
Logan Bonner	4	5	7	-2	0	3	-0.5
TEAM	2	0	3	-3	0	0	-1.5
Totals:	39	198	18	180	2	61	4.6

C-A-I

21-34-1 253

Yds

TD

2

Long

45

Sack

1 

RUSHING	No.	Gain	Loss	Net	TD	Lg	Avg	
Emmanuel Michel		11	134	1	133	2	55	12.1
Brad Roberts		21	113	0	113	0	33	5.4
Haaziq Daniels		13	97	2	95	1	39	7.3
Brandon Lewis		1	33	0	33	0	33	33.0
Micah Davis		7	36	4	32	1	9	4.6
DeAndre Hughes		5	16	0	16	0	5	3.2
Dane Kinamon		2	10	0	10	1	7	5.0
Jordan Gidrey		2	7	1	6	0	7	3.0
TEAM		1	0	1	-1	0	0	-1.0
	Totals:	63	446	9	437	5	55	6.9
PASSING		С	-A-I	Yds	TD	Lon	g	Sack
Haaziq Daniels		6-12-1		182	1	59		1
	Totals	: 6-	12-1	182	1	59		1

- 3			-					-	
Andrew Peasley			10-1	5-0	195	3	7	2	1
Derek Wright			0-1-	-0	0	0	(	C	0
	Tot	als:	31-5	0-1	448	5	7	2	2
RECEIVING		-	TAR	No.	Yard	s Y/	AC	TD	Long
Deven Thompkins			16	9	188	3	9	1	72
Brandon Bowling			13	9	136	2	1	2	45
Justin McGriff			8	6	60	2	9	1	24
Josh Sterzer			4	3	21	2	2	0	18
Carson Terrell			2	2	22	9	Э	1	17
Derek Wright			3	1	16	;	3	0	16
John Gentry			2	1	5		1	0	5
Kyle Van Leeuwen			1	0	0	(	0	0	0
Elelyon Noa			1	0	0	(	0	0	0
	Tot	als:	50	31	448	12	24	5	72
PUNTING		-	No.	Yds	Avg	Lo	ng	In20	) TB
Stephen Kotsanlee			3	137	45.7	4	8	0	1
	Tot	als:	3	137	45.7	4	8	0	1
RETURNS		Pun	t		Kicko	ff	I	nter	cept
	No	Yds	Lg	No	Yds	Lg	No	Yd	s Lg
Savon Scarver	0	0	0	4	90	29	0	0	0
Justin Rice	0	0	0	0	0	0	1	8	8
Totals:	0	0	0	4	90	29	1	8	8
FIELD GOALS	-		Qtr	T	ïme	Di	st	R	esult

FIELD GOALS	QU		e	Dist	п	esuit
KICKOFFS	No.	Yard	s	Avg	ΤВ	OB
Elliott Nimrod	7	423		60.4	3	0
ALL-PURPOSE	Rush	Rcv	KR	PR	IR	Total
Deven Thompkins	0	188	0	0	0	188
Brandon Bowling	0	136	0	0	0	136
Calvin Tyler Jr.	132	0	0	0	0	132
Savon Scarver	0	0	90	0	0	90

FU	M	BLE	S	
		-		

Utah St. - None

Air Force - Haaziq Daniels 1-1

RECEIVING	TAR	No.	Yards	YAC	TD	Long
Micah Davis	6	4	110	57	1	56
Kyle Patterson	4	1	59	30	0	59
David Cormier	2	1	13	0	0	13
Totals:	12	6	182	87	1	59

PUNTING	No.	Yds	Avg	Lo	ng	In20	ТВ		
Charles Bein			2	90	45.0	5	0	2	0
	als:	2	90	45.0	5	0	2	0	
RETURNS		Pun	t	ł	Kickof	f		Inter	cept
	No	Yds	: Lg	No	Yds	Lg	No	b Yd	s Lg
Owen Burk	0	0	0	1	4	4	0	0	0
Corvan Taylor	0	0	0	0	0	0	1	8	8
Totals:	0	0	0	1	4	4	1	8	8
FIELD GOALS		-	Qtr	T	ime	Di	st	Re	esult
Matthew Dapore			1st	0	5:34	1	5	G	DOD
KICKOFFS		-	No.	Ya	rds	Avg	I	тв	OB
Matthew Dapore			8	50	09	63.6	6	4	0
ALL-PURPOSE		-	Rush	Rc	v KF	P	R	IR	Total
Micah Davis			32	11(	0 0	0	)	0	142
Emmanuel Michel			133	0	0	0	)	0	133
Brad Roberts			113	0	0	0	)	0	113
Haaziq Daniels			95	0	0	0	)	0	95





#### Date: Sep 18, 2021 Site: U.S. Air Force Academy, Stadium: Falcon Stadium Attendance: 20264

# FULL GAME **UTAH ST.**

#	Name		Solo	Ast	Total	Sacks-Yds	TFL-Yds	FF	FR-Yds	Int-Yds	BrUp	Blks	QBH
3	Justin Rice		9	5	14	0.0-0	2.0-5	1	0-0	1-8	0	0	0
42	Nick Heninger		4	4	8	1.0-2	1.0-2	0	0-0	0-0	0	0	0
23	Dominic Tatum		2	6	8	0.0-0	0.0-0	0	0-0	0-0	0	0	0
10	AJ Vongphachanh		3	4	7	0.0-0	0.0-0	0	0-0	0-0	0	0	0
6	Cam Lampkin		1	5	6	0.0-0	0.0-0	0	0-0	0-0	1	0	0
5	Cash Gilliam		2	3	5	0.0-0	0.0-0	0	0-0	0-0	0	0	0
4	Shaq Bond		3	1	4	0.0-0	0.0-0	0	0-0	0-0	0	0	0
0	Patrick Joyner Jr.		2	2	4	0.0-0	0.0-0	0	0-0	0-0	0	0	0
90	Phillip Paea		1	3	4	0.0-0	0.0-0	0	0-0	0-0	0	0	0
27	Hunter Reynolds		2	1	3	0.0-0	0.0-0	0	0-0	0-0	0	0	0
21	Andre Grayson		2	1	3	0.0-0	0.0-0	0	0-0	0-0	0	0	0
95	Marcus Moore		0	3	3	0.0-0	0.0-0	0	0-0	0-0	0	0	0
22	Michael Anyanwu		2	0	2	0.0-0	0.0-0	0	0-0	0-0	0	0	0
14	Zahodri Jackson		2	0	2	0.0-0	0.0-0	0	0-0	0-0	0	0	0
11	Byron Vaughns		1	1	2	0.0-0	0.0-0	0	0-0	0-0	1	0	0
33	Kevin Meitzenheimer		1	1	2	0.0-0	0.0-0	0	0-0	0-0	0	0	0
92	Hale Motu'apuaka		0	2	2	0.0-0	0.0-0	0	0-0	0-0	0	0	0
26	Monte McGary		1	0	1	0.0-0	0.0-0	0	1-0	0-0	0	0	0
96	Poukesi Vakauta		1	0	1	0.0-0	1.0-1	0	0-0	0-0	0	0	0
13	Deven Thompkins		1	0	1	0.0-0	0.0-0	0	0-0	0-0	0	0	0
		otals	40	42	82	1.0-2	4.0-8	1	1-0	1-8	2	0	0

# **AIR FORCE**

#	Name		Solo	Ast	Total	Sacks-Yds	TFL-Yds	FF	FR-Yds	Int-Yds	BrUp	Blks	QBH
26	Vince Sanford		8	1	9	2.0-12	2.0-12	0	0-0	0-0	0	0	0
14	Ethan Erickson		4	3	7	0.0-0	0.0-0	0	0-0	0-0	1	0	0
3	Tre Bugg III		6	0	6	0.0-0	0.0-0	0	0-0	0-0	0	0	0
21	Corvan Taylor		3	3	6	0.0-0	0.0-0	0	0-0	1-8	2	0	0
16	Jayden Goodwin		4	1	5	0.0-0	0.0-0	0	0-0	0-0	1	0	0
49	Christopher Herrera		3	2	5	0.0-0	1.0-1	0	0-0	0-0	0	0	0
17	Zion Kelly		3	1	4	0.0-0	1.0-1	0	0-0	0-0	0	0	0
94	Jordan Jackson		3	1	4	0.0-0	0.0-0	0	0-0	0-0	0	1	0
27	TD Blackmon		2	2	4	0.0-0	0.0-0	0	0-0	0-0	0	0	0
35	Johnathan Youngblood		2	2	4	0.0-0	0.0-0	0	0-0	0-0	0	0	0
38	Demonte Meeks		2	0	2	0.0-0	0.0-0	0	0-0	0-0	0	0	0
4	James Jones		1	1	2	0.0-0	0.0-0	0	0-0	0-0	0	0	0
40	Alec Mock		0	2	2	0.0-0	0.0-0	0	0-0	0-0	0	0	0
	TEAM		1	0	1	0.0-0	0.0-0	0	0-0	0-0	0	0	0
31	Bo Richter		1	0	1	0.0-0	0.0-0	0	0-0	0-0	0	0	0
88	Kyle Patterson		1	0	1	0.0-0	0.0-0	0	0-0	0-0	0	0	0
2	Eian Castonguay		1	0	1	0.0-0	0.0-0	0	0-0	0-0	0	0	0
18	Jace Waters		0	1	1	0.0-0	0.0-0	0	0-0	0-0	0	0	0
92	Elijah Brockman		0	1	1	0.0-0	0.5-1	0	0-0	0-0	0	0	1
36	Caleb Humphrey		0	1	1	0.0-0	0.5-1	0	0-0	0-0	0	0	0
98	Kalawai'a Pescaia		0	0	0	0.0-0	0.0-0	0	0-0	0-0	0	0	2
	Te	otals	45	22	67	2.0-12	5.0-16	0	0-0	1-8	4	1	3





## UTAH ST.

			Drive S	Started			Driv	ve Ende	d	Consu	umed
Team	Qtr	Spot	Time	Obta	ained	Spot	Time		How lost	PI - Yds	TOP
USU	1st	USU16	11:41	Kic	koff	AF 44	09:45		Punt	8 - 40	01:56
USU		USU29	05:29	Kic	koff	AF 00	01:17		*TOUCHDOWN	13 - 71	04:12
USU	2nd	USU08	14:01	Interc	eption	AF 00	10:16		*TOUCHDOWN	11 - 92	03:45
USU		USU25	08:19	Kic	koff	USU27	07:48		Punt	3 - 2	00:31
USU		USU25	00:56	Kic	koff	AF 49	00:07		Downs	8 - 26	00:49
USU	3rd	USU31	14:54	Kic	koff	AF 00	13:26		*TOUCHDOWN	7 - 69	01:28
USU		USU25	11:17	Kic	koff	AF 00	07:48		*TOUCHDOWN	10 - 75	03:29
JSU		USU44	04:57	Do	wns	AF 00	03:18		*TOUCHDOWN	6 - 56	01:39
USU		USU25	00:52	Kic	koff	USU45	13:53		Interception	6 - 20	01:59
USU	4th	USU06	13:05	Р	unt	USU05	12:26		Punt	31	00:39
USU		USU25	10:29	Kic	koff	AF 00	09:51		*TOUCHDOWN	3 - 75	00:38
USU		USU15	05:56	Р	unt	AF 00	03:54		*TOUCHDOWN	6 - 85	02:02
USU		USU25	02:30	Fur	nble	USU43	00:00		End of half	5 - 18	02:30
Utah St.				Q1	Q2	Q3		Q4	H1	H2	Total
Time of pos	ssession			06:18	05:05	07:34		07:04	11:23	14:38	26:01
3rd down c	onversions	;		4-6	3-5	5-6		2-4	7-11	7-10	14-21
Average fie	d position			USU23	USU19	USU31		USU18	USU21	USU25	USU23
4th down c	onversions	5		1-1	0-1	0-0		1-1	1-2	1-1	2-3

## **AIR FORCE**

			Drive Sta	rted		Drive E	Ended	Consumed		
Team	Qtr	Spot	Time	Obtained	Spot	Time	How lost	PI - Yds	TOP	
AF	1st	AF 25	15:00	Kickoff	USU00	11:46	*TOUCHDOWN	6 - 75	03:14	
AF		AF 20	09:45	Punt	USU05	05:34	*FIELD GOAL	9 - 75	04:11	
AF		USU40	01:16	Kickoff	USU05	14:01	Interception	6 - 35	02:15	
AF	2nd	AF 29	10:14	Kickoff	USU00	08:19	<b>*TOUCHDOWN</b>	5 - 71	01:55	
AF		AF 25	07:48	Punt	USU00	00:56	<b>*TOUCHDOWN</b>	16 - 75	06:52	
AF		AF 49	00:07	Downs	AF 48	00:00	End of half	11	00:07	
AF	3rd	AF 25	13:26	Kickoff	USU00	11:17	<b>*TOUCHDOWN</b>	5 - 75	02:09	
AF		AF 25	07:48	Kickoff	USU44	04:57	Downs	6 - 31	02:51	
AF		AF 25	03:18	Kickoff	USU00	00:52	<b>*TOUCHDOWN</b>	5 - 75	02:26	
AF	4th	AF 41	13:53	Interception	AF 44	13:05	Punt	3 - 3	00:48	
AF		AF 50	12:26	Punt	USU00	10:37	<b>*TOUCHDOWN</b>	4 - 50	01:49	
AF		AF 25	09:51	Kickoff	AF 45	05:56	Punt	6 - 20	03:55	
AF		AF 25	03:54	Kickoff	USU25	02:30	Fumble	4 - 50	01:24	

Air Force	Q1	Q2	Q3	Q4	H1	H2	Total
Time of possession	08:42	09:55	07:26	07:56	18:37	15:22	33:59
3rd down conversions	1-2	4-5	1-2	2-4	5-7	3-6	8-13
Average field position	AF 35	AF 34	AF 25	AF 35	AF 35	AF 31	AF 33
4th down conversions	0-0	1-1	0-1	0-0	1-1	0-1	1-2





			Drive Sta	rted	1	Drive I	Ended	Consumed		
Team	Qtr	Spot	Time	Obtained	Spot	Time	How lost	PI - Yds	TOP	
AF	1st	AF 25	15:00	Kickoff	USU00	11:46	*TOUCHDOWN	6 - 75	03:14	
USU		USU16	11:41	Kickoff	AF 44	09:45	Punt	8 - 40	01:56	
AF		AF 20	09:45	Punt	USU05	05:34	*FIELD GOAL	9 - 75	04:11	
USU		USU29	05:29	Kickoff	AF 00	01:17	<b>*TOUCHDOWN</b>	13 - 71	04:12	
AF		USU40	01:16	Kickoff	USU05	14:01	Interception	6 - 35	02:15	
USU	2nd	USU08	14:01	Interception	AF 00	10:16	<b>*TOUCHDOWN</b>	11 - 92	03:45	
AF		AF 29	10:14	Kickoff	USU00	08:19	<b>*TOUCHDOWN</b>	5 - 71	01:55	
USU		USU25	08:19	Kickoff	USU27	07:48	Punt	3 - 2	00:31	
AF		AF 25	07:48	Punt	USU00	00:56	<b>*TOUCHDOWN</b>	16 - 75	06:52	
USU		USU25	00:56	Kickoff	AF 49	00:07	Downs	8 - 26	00:49	
AF		AF 49	00:07	Downs	AF 48	00:00	End of half	11	00:07	
USU	3rd	USU31	14:54	Kickoff	AF 00	13:26	<b>*TOUCHDOWN</b>	7 - 69	01:28	
AF		AF 25	13:26	Kickoff	USU00	11:17	<b>*TOUCHDOWN</b>	5 - 75	02:09	
USU		USU25	11:17	Kickoff	AF 00	07:48	<b>*TOUCHDOWN</b>	10 - 75	03:29	
AF		AF 25	07:48	Kickoff	USU44	04:57	Downs	6 - 31	02:51	
USU		USU44	04:57	Downs	AF 00	03:18	<b>*TOUCHDOWN</b>	6 - 56	01:39	
AF		AF 25	03:18	Kickoff	USU00	00:52	<b>*TOUCHDOWN</b>	5 - 75	02:26	
USU		USU25	00:52	Kickoff	USU45	13:53	Interception	6 - 20	01:59	
AF	4th	AF 41	13:53	Interception	AF 44	13:05	Punt	3 - 3	00:48	
USU		USU06	13:05	Punt	USU05	12:26	Punt	31	00:39	
AF		AF 50	12:26	Punt	USU00	10:37	<b>*TOUCHDOWN</b>	4 - 50	01:49	
USU		USU25	10:29	Kickoff	AF 00	09:51	<b>*TOUCHDOWN</b>	3 - 75	00:38	
AF		AF 25	09:51	Kickoff	AF 45	05:56	Punt	6 - 20	03:55	
USU		USU15	05:56	Punt	AF 00	03:54	<b>*TOUCHDOWN</b>	6 - 85	02:02	
AF		AF 25	03:54	Kickoff	USU25	02:30	Fumble	4 - 50	01:24	
USU		USU25	02:30	Fumble	USU43	00:00	End of half	5 - 18	02:30	



### UTAH ST.

UTAH S	ST.		AIR FO	RCE	
Pos	##	OFFENSE	Pos	##	OFFENSE
QB	1	Bonner, Logan	WR	0	Davis, Micah
RB	4	Tyler Jr., Calvin	QB	4	Daniels, Haaziq
WR	10	McGriff, Justin	WR	7	Cormier, David
WR	11	Scarver, Savon	RB	8	Hughes, DeAndre
WR	13	Thompkins, Deven	RB	20	Roberts, Brad
WR	16	Bowling, Brandon	OL	62	Wimmer, Hawk
OL	51	White, Quazzel	OL	63	Smalley, Everett
OL	58	Ali'ifua, Demytrick	OL	68	Paglialong, Thor
OL	69	Alo, Falepule	OL	73	Cochran, Isaac
OL	72	Edwards, Alfred	OL	79	Booth, Ryan
OL	78	South, Jacob	TE	88	Patterson, Kyle
Pos	##	DEFENSE	Pos	##	DEFENSE
DE	0	Joyner Jr., Patrick	DB	3	Bugg III, Tre
LB	3	Rice, Justin	DB	16	Goodwin, Jayden
CB	6	Lampkin, Cam	DB	17	Kelly, Zion
LB	10	Vongphachanh, AJ	DB	21	Taylor, Corvan
CB	14	Jackson, Zahodri	LB	26	Sanford, Vince
S	23	Tatum, Dominic	LB	27	Blackmon, TD
S	27	Reynolds, Hunter	LB	35	Youngblood, Johnathan
LB	33	Meitzenheimer, Kevin	LB	45	Gooding, Brandon
LB	42	Heninger, Nick	DL	49	Herrera, Christopher
ΤK	92	Motu'apuaka, Hale	DL	94	Jackson, Jordan
ТК	95	Moore, Marcus	DL	98	Pescaia, Kalawai'a

### Utah St.

0-Nathan, Jordan, 1-Mayberry, Kyle, 2-Gentry, John, 4-Bond, Shaq, 5-Gilliam, Cash, 6-Peasley, Andrew, 8-Wright, Derek, 9-Van Leeuwen, Kyle, 11-Vaughns, Byron, 17-Nance, Jamie, 20-Wakley, Crew, 21-Grayson, Andre, 22-Anyanwu, Michael, 26-McGary, Monte, 29-Makakona, Pailate, 30-Maddox, Patrick, 34-Noa, Elelyon, 46-Trupp, Addison, 49-Garcia, Jacob, 52-Willingham, Jaymason, 53-Maile, Kina, 59-Coles, Connor, 63-Kotsanlee, Stephen, 77-Knapp, Calvin, 79-Meacham, Wade, 83-Sterzer, Josh, 88-Terrell, Carson, 89-Nimrod, Elliott, 90-Paea, Phillip, 96-Vakauta, Poukesi

#### Air Force

2-Castonguay, Eian, 4-Jones, James, 6-Malloy, Matthew, 7-Taylor, Trey, 9-Mack II, Michael, 10-Mergerson, Jalen, 11-Spiewak, Jake, 11-Goff, Camby, 13-Lewis, Brandon, 14-Erickson, Ethan, 15-Gidrey, Jordan, 18-Waters, Jace, 23-Kinamon, Dane, 26-Burk, Owen, 27-Jefferson, Ben, 28-Michel, Emmanuel, 31-Robinson, Elijah, 31-Richter, Bo, 33-Eure, David, 36-Humphrey, Caleb, 38-Meeks, Demonte, 39-Bentley, Brendan, 40-Mock, Alec, 43-Dapore, Matthew, 44-Fattah, Omar, 66-McCollough, Ayden, 72-Ndago, Wesley, 81-King, Dalton, 87-Blum, Caden, 92-Brockman, Elijah, 99-Bein, Charles





R6

1st Quarter

1st Quarter	
Utah St. wins toss and defers; AF will receive; USU will defend South end-zone.	
#89 E.Nimrod kickoff 65 yards to the AF 00, Touchback.	
Air Force drive starts at 15:00	
1-10 AF 25 #20 B.Roberts rush for 1 yard gain to the AF 26 (#3 J.Rice).	_
2-9 AF 26 #0 M.Davis rush for 9 yards gain to the AF 35 (#27 H.Reynolds; #3 J.Rice), 1ST DOWN.	R1
1-10 AF 35 #20 B.Roberts rush for 0 yards to the AF 35 (#3 J.Rice).	
2-10 AF 35 #4 H.Daniels rush for 1 yard gain to the AF 36 (#92 H.Motu'apuaka; #23 D.Tatum).	
3-9 AF 36 #4 H.Daniels pass complete to #88 K.Patterson for 59 yards to the USU05 (#27 H.Reynolds), 1ST DOWN.	P2
1-G USU05 #0 M.Davis rush for 5 yards gain to the USU00 TOUCHDOWN, clock 11:46.	
USU03 #43 M.Dapore kick attempt good.	
Utah St. 0, Air Force 7.	
6 plays, 75 yards, 03:14	
#43 M.Dapore kickoff 62 yards to the USU03 #11 S.Scarver return 13 yards to the USU16 (#18 J.Waters; #4 J.Jones).	
Utah St. drive starts at 11:41	
1-10 USU16 #4 C.Tyler Jr. rush for 0 yards to the USU16 (#26 V.Sanford).	
2-10 USU16 #1 L.Bonner pass complete to #16 B.Bowling for 0 yards to the USU16, out of bounds.	P1
3-10 USU16 #1 L.Bonner pass complete to #16 B.Bowling for 10 yards to the USU26 (#17 Z.Kelly), out of bounds, 1ST DOWN. 1-10 USU26 #4 C.Tyler Jr. rush for 16 yards gain to the USU42 (Air Force), 1ST DOWN.	R2
1-10 USU42 #1 L.Bonner pass complete to #16 B.Bowling for 10 yards to the AF 48, out of bounds, 1ST DOWN.	P3
1-10 AF 48 #4 C.Tyler Jr. rush for 4 yards gain to the AF 44 (#27 T.Blackmon).	гJ
2-6 AF 44 #1 L.Bonner pass incomplete to #9 K.Van Leeuwen broken up by #14 E.Erickson.	
3-6 AF 44 #1 L.Bonner pass incomplete to #34 E.Noa.	
4-6 AF 44 #63 S.Kotsanlee punt 44 yards to the AF 00, Touchback.	
8 plays, 40 yards, 01:56	
Air Force drive starts at 09:45	
1-10 AF 20 #4 H.Daniels rush for 2 yards gain to the AF 22 (#10 A.Vongphachanh).	
2-8 AF 22 #0 M.Davis rush for 9 yards gain to the AF 31 (#21 A.Grayson; #4 S.Bond), 1ST DOWN.	R3
1-10 AF 31 #20 B.Roberts rush for 8 yards gain to the AF 39 (#23 D.Tatum).	
2-2 AF 39 PENALTY USU Personal Foul (#95 M.Moore) 15 yards from AF 39 to USU46, 1ST DOWN. NO PLAY.	X4
1-10 USU46 #28 E.Michel rush for 2 yards gain to the USU44 (#11 B.Vaughns).	
2-8 USU44 #13 B.Lewis rush for 33 yards gain to the USU11 (#23 D.Tatum; #6 C.Lampkin), out of bounds, 1ST DOWN.	R5
1-10 USU11 #4 H.Daniels rush for 3 yards gain to the USU08 (#3 J.Rice; #11 B.Vaughns).	
2-7 USU08 #20 B.Roberts rush for 3 yards gain to the USU05 (#6 C.Lampkin).	
3-4 USU05 #4 H.Daniels pass incomplete to #0 M.Davis.	
4-4 USU05 #43 M.Dapore field goal attempt from 15 yards GOOD, clock 05:34.	
Utah St. 0, Air Force 10.	
9 plays, 75 yards, 04:11	
#43 M.Dapore kickoff 59 yards to the USU06 #11 S.Scarver return 23 yards to the USU29 (#31 B.Richter).	
Utah St. drive starts at 05:29	
1-10 USU29 PENALTY USU False Start (#13 D.Thompkins) 5 yards from USU29 to USU24. NO PLAY.	
1-15 USU24 #1 L.Bonner pass complete to #13 D.Thompkins for 10 yards to the USU34 (#14 E.Erickson; #40 A.Mock).	
2-5 USU34 #4 C.Tyler Jr. rush for 2 yards gain to the USU36 (#26 V.Sanford).	5.
3-3 USU36 #1 L.Bonner pass complete to #13 D.Thompkins for 35 yards to the AF 29, End Of Play, 1ST DOWN.	P4
1-10 AF 29 #4 C.Tyler Jr. rush for 2 yards gain to the AF 27 (#35 J.Youngblood; #49 C.Herrera).	
2-8 AF 27 #1 L.Bonner pass incomplete to #16 B.Bowling QB hurried by #92 E.Brockman.	
3-8 AF 27 #1 L.Bonner pass complete to #16 B.Bowling for 10 yards to the AF 17 (#21 C.Taylor), 1ST DOWN.	P5
1-10 AF 17 #1 L.Bonner rush for 2 yards gain to the AF 15 (#16 J.Goodwin).	
2-8 AF 15 #1 L.Bonner pass incomplete to #16 B.Bowling.	Ba
3-8 AF 15 #1 L.Bonner pass complete to #16 B.Bowling for 8 yards to the AF 07 (#21 C.Taylor), 1ST DOWN.	P6
1-G AF 07 #1 L.Bonner rush for 0 yards to the AF 07 (#49 C.Herrera).	
2-G AF 07 #4 C.Tyler Jr. rush for 0 yards to the AF 07 (#94 J.Jackson; #21 C.Taylor).	
3-G AF 07 #4 C.Tyler Jr. rush for 6 yards gain to the AF 01 (#21 C.Taylor; #14 E.Erickson).	
4-G AF 01 #4 C.Tyler Jr. rush for 1 yard gain to the AF 00 TOUCHDOWN, clock 01:17.	
AF 03 #59 C.Coles kick attempt good.	
Utah St. 7, Air Force 10.	
13 plays, 71 yards, 04:12 #00 E Nimred enside kieleff 10 words to the USUAE End Of Dev DENALTY USU Officials 5 words from USUAE to USUA	<b>`</b>
#89 E.Nimrod onside kickoff 10 yards to the USU45, End Of Play PENALTY USU Offside 5 yards from USU45 to USU40 Air Force drive starts at 01:16	1.
1-10 USU40 #0 M.Davis rush for 4 vards loss to the USU44 (#3 J.Rice).	

1-10 USU40 #0 M.Davis rush for 4 yards loss to the USU44 (#3 J.Rice).
2-14 USU44 #4 H.Daniels rush for 24 yards gain to the USU20 (#22 M.Anyanwu), 1ST DOWN.
1-10 USU20 #8 D.Hughes rush for 5 yards gain to the USU15 (#4 S.Bond).

			1st D	owns		Conve	rsions				
Summary	Score	Poss	R	Р	Х	т	3rd	4td	Rushing	Passing	Penalties
Utah St.	7	06:18	1	5	0	6	4-6	1-1	10-33	7-11-0-83	3-25
Air Force	10	08:42	4	1	1	6	1-2	0-0	15-101	1-2-0-59	0-0



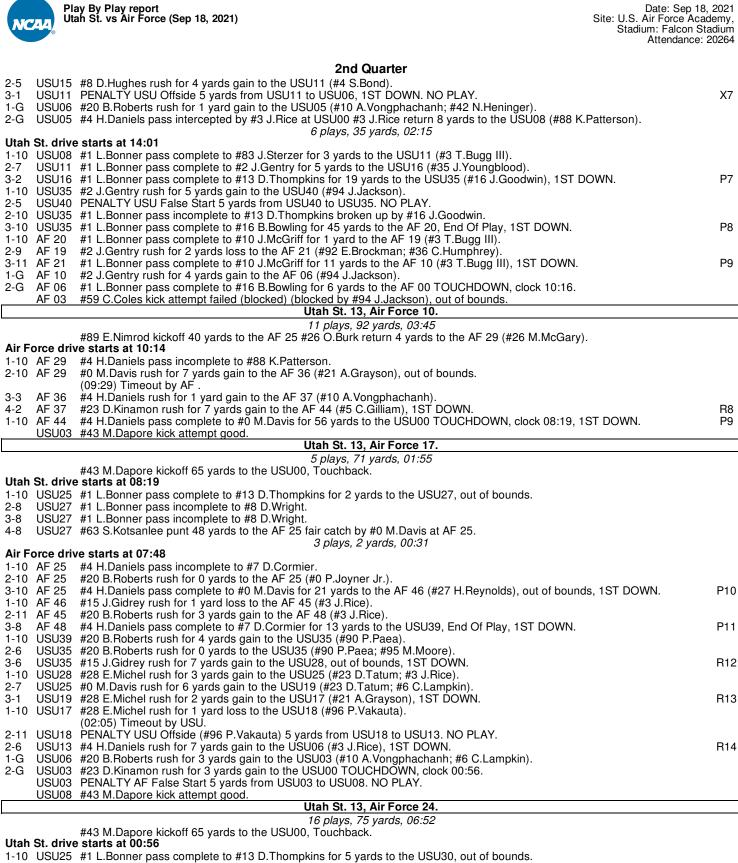


7-10

FIRST QUARTER								USU				AF		
Score								7				10		
FIRST DOWNS								6				6		
RUSHES-YARDS (NE	г)							10-33				15-10	)1	
PASSING YDS (NET)	.,							83				59		
Passes Cmp-Att-Int								7-11-0				1-2-(	)	
TOTAL OFFENSE PL	AYS-YA	RDS						21-116				17-16		
Fumble Returns-Yards								0-0				0-0	-	
Punt Returns-Yards								0-0				0-0		
Kickoff Returns-Yards								2-36				0-0		
nterception Returns-Y	ards							0-0				0-0		
Punts (Number-Avg)								1-44.0				0-0.0	)	
Fumbles-Lost								0-0				0-0		
Penalties-Yards								3-25				0-0		
Possession Time								06:18				08:4	2	
Third-Down Conversior	IS							4 of 6				1 of	2	
Fourth-Down Conversion	ons							1 of 1				0 of	0	
Red-Zone Scores-Char	nces							1-1				2-3		
		UTAH	I ST.					A	AIR FC	RCE				
Rushing	No.	Gain	Loss	Net	TD Lo	g Avg	Rushing	No.	Gain	Loss	Net	TD	Lg	A
Calvin Tyler Jr.	8	31	0	31	1 16		Brandon Lewis	1	33	0	33	0	33	33
_ogan Bonner	2	2	0	2	0 2	1.0	Haaziq Daniels	4	30	0	30	0	24	7
-							Micah Davis	4	23	4	19	1	9	4
							Brad Roberts	4	12	0	12	0	8	3.
Passing	C-A-	I	Yds	TD I	Long	Sack	Passing	C-A-I	Y	ds 1	D	Long	g	Sacl
Logan Bonner	7-11-	0	83	0	35	0	Haaziq Daniels	1-2-0	ł	59	0	59		0
Receiving	TAR	No.	Yards	S YAC	TD	Long	Receiving	TAR	No.	Yards	YA	C	TD	Lon
Brandon Bowling	7	5	38	10	0	10	Kyle Patterson	1	1	59	3	0	0	59
Deven Thompkins	2	2	45	3	0	35	Micah Davis	1	0	0	C	)	0	0
Kyle Van Leeuwen	1	0	0	0	0	0								
Elelyon Noa	1	0	0	0	0	0								
Punting	No.	Yds	Avg	Long	In20	) TB	Punting	No.	Yds	Avg	Lor	ng	In20	т
Stephen Kotsanlee	1	44	44.0	44	0	1								
Punt Returns	No.		Yards	TD	)	Long	Punt Returns	No.		Yards	-	TD	L	.ong
Kick Returns	No.		Yards	TD	)	Long	Kick Returns	No.		Yards	-	TD	L	.ong
Savon Scarver	2		36	0		23								
Tackles	UA-	Α	Total	Sa	cks	TFL	Tackles	UA-	A	Total	9	Sacks		TFL
Justin Rice	3-2		5	0	.0	1.0	Corvan Taylor	2-2		4		0.0		0.0
Dominic Tatum	1-2		3	0	.0	0.0	Christopher Herrera	1-1		2		0.0		0.0
Byron Vaughns	1-1		2	0	.0	0.0	Ethan Erickson	0-2		2		0.0		0.0
Cam Lampkin	1-1		2	0	.0	0.0	Vince Sanford	2-0		2		0.0		0.0
Qtr Time Scoring P	lav													v-
at this oconig i														
1st 11:46 AF - #0 M	-	yd rus	h (#43 M.	Dapore ki	ck), 6-75	, 03:14								0-

1st 01:17 USU - #4 C.Tyler Jr. 1 yd rush (#59 C.Coles kick), 13-71, 04:12





Date: Sep 18, 2021

P11

USU30 #1 L.Bonner pass incomplete to #13 D.Thompkins broken up by #21 C.Taylor. 2 - 5

3-5 USU30 #1 L.Bonner pass incomplete to #16 B.Bowling broken up by #16 J.Goodwin PENALTY AF Offside (#94 J.Jackson) 5 yards X10 from USU30 to USU35, 1ST DOWN. NO PLAY.

1-10 USU35 #1 L.Bonner rush for 3 yards gain to the USU38, out of bounds.

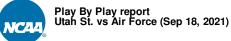
2-7 USU38 #1 L.Bonner pass complete to #16 B.Bowling for 10 yards to the USU48 (#14 E.Erickson), 1ST DOWN.

1-10 USU48 #1 L.Bonner pass incomplete to #13 D.Thompkins.

2-10 USU48 #2 J.Gentry rush for 8 yards gain to the AF 44, out of bounds.

(00:15) Timeout by AF.





- 3-2 3-7
- AF 44 PENALTY USU False Start (#2 J.Gentry) 5 yards from AF 44 to AF 49. NO PLAY. AF 49 #1 L.Bonner pass incomplete to #13 D.Thompkins broken up by #21 C.Taylor QB hurried by #98 K.Pescaia.
- 4-7 AF 49 #1 L.Bonner pass incomplete to #10 J.McGriff.

## 8 plays, 26 yards, 00:49

### Air Force drive starts at 00:07

1-10 AF 49 Kneel down by #4 H.Daniels at AF 48 for loss of 1 yard. 1 plays, -1 yards, 00:07

		Time		1st D	owns		Conve	rsions			
Summary	Score	Poss	R	Р	Х	Т	3rd	4td	Rushing	Passing	Penalties
Utah St.	6	05:05	0	4	1	5	3-5	0-1	5-18	10-17-0-107	4-20
Air Force	14	09:55	4	3	1	8	4-5	1-1	19-55	3-6-1-90	2-10





								USU				AF		
Score								6				14		
FIRST DOWNS								5				8		
RUSHES-YARDS (NE	ET)							5-18				19-55	5	
PASSING YDS (NET	)							107				90		
Passes Cmp-Att-Int							1	0-17-0				3-6-1		
TOTAL OFFENSE PI	AYS-YA	RDS					2	2-125				25-14	5	
Fumble Returns-Yards	S							0-0				0-0		
Punt Returns-Yards								0-0				0-0		
Kickoff Returns-Yards	5							0-0				1-4		
Interception Returns-	/ards							1-8				0-0		
Punts (Number-Avg)							1	1-48.0				0-0.0	)	
Fumbles-Lost								0-0				0-0		
Penalties-Yards								4-20				2-10		
Possession Time								05:05				09:55	5	
Third-Down Conversio	ons						(	3 of 5				4 of 5	5	
Fourth-Down Convers	ions						(	0 of 1				1 of <sup>-</sup>	1	
Red-Zone Scores-Cha	ances							1-1				1-1		
		UTAH	IST.						AIR FO	RCE				
Rushing	No.	Gain	Loss	Net	TD Lg	Avg	Rushing	No.	Gain	Loss	Net	TD	Lg	Avç
John Gentry	4	17	2	15	0 8	3.8	Micah Davis	2	13	0	13	0	7	6.5
Logan Bonner	1	3	0	3	0 3	3.0	Brad Roberts	6	11	0	11	0	4	1.8
5							Dane Kinamon	2	10	0	10	1	7	5.0
							Haazig Daniels	2	8	0	8	0	7	4.0
Passing	C-A	-1	Yds	TD	Long	Sack	Haaziq Daniels <b>Passing</b>		-	-	8 <b>D</b>	0 Long		4.0 <b>Sack</b>
3	<b>C-A</b> 10-17		<b>Yds</b> 107	<b>TD</b>	Long 45	Sack 0	•	2	I Y	ds T	-	-		
Logan Bonner	-				45		Passing	2 <b>C-A</b> -	I Y	ds T	D.	Long 56		Sack
Logan Bonner Receiving	10-17	7-0	107	1	45	0	Passing Haaziq Daniels	2 <b>C-A-</b> 3-6-	<b>I Y</b> 1 9	<b>ds T</b> 90	р. 1	Long 56	)	Sack 0
Logan Bonner Receiving Brandon Bowling	10-17 TAR	7-0 <b>No.</b>	107 Yards	1 YA	45 C TD	0 Long	Passing Haaziq Daniels Receiving	2 C-A- 3-6- <sup>-</sup> TAR	I Y 1 S No.	ds T 90 Yards	р 1 Т	Long 56 IC	) TD	Sack 0 Long
Logan Bonner Receiving Brandon Bowling Deven Thompkins	10-17 <b>TAR</b> 3	7-0 <b>No.</b> 3	107 <b>Yards</b> 61	1 <b>YA</b>	45 C TD 1	0 <b>Long</b> 45	PassingHaaziq DanielsReceivingMicah DavisDavid Cormier	2 <b>C-A-</b> 3-6- <b>TAR</b> 2	I Y 1 S No. 2	ds T 90 Yards 77	р Т Т Т Т Т Т Т Т Т Т Т Т Т Т Т Т Т Т Т	<b>Long</b> 56 <b>C</b>	<b>TD</b>	Sack 0 Long 56
Logan Bonner Receiving Brandon Bowling Deven Thompkins Justin McGriff	10-17 <b>TAR</b> 3 7	7-0 <b>No.</b> 3 3	107 <b>Yards</b> 61 26	1 <b>YA</b> 2 4	45 <b>C TD</b> 1 0	0 <b>Long</b> 45 19	PassingHaaziq DanielsReceivingMicah Davis	2 <b>C-A-</b> 3-6- <sup>-</sup> <b>TAR</b> 2 2	I Y 1 S No. 2 1	<b>ds T</b> 90 <b>Yards</b> 77 13	р Т Т Т Т Т Т Т Т Т Т Т Т Т Т Т Т Т Т Т	<b>Long</b> 56 <b>C</b>	<b>TD</b> 1 0	<b>Sack</b> 0 <b>Long</b> 56 13
Logan Bonner Receiving Brandon Bowling Deven Thompkins Justin McGriff John Gentry	10-17 <b>TAR</b> 3 7 3	7-0 <b>No.</b> 3 3 2	107 <b>Yards</b> 61 26 12 5	1 2 4 2 1	45 <b>C TD</b> 1 0 0 0 0	0 <b>Long</b> 45 19 11 5	PassingHaaziq DanielsReceivingMicah DavisDavid Cormier	2 <b>C-A-</b> 3-6- <sup>-</sup> <b>TAR</b> 2 2	I Y 1 S No. 2 1	ds T 30 Yards 77 13 0	т <mark>р</mark> 1 4 С	Long 56 IC	<b>TD</b> 1 0	Sack           0           Long           56           13           0
Logan Bonner Receiving Brandon Bowling Deven Thompkins Justin McGriff John Gentry Punting	10-17 <b>TAR</b> 3 7 3 1	7-0 <b>No.</b> 3 3 2 1	107 <b>Yards</b> 61 26 12	1 <b>YA</b> 2 4 2	45 <b>C TD</b> 1 0 0 0 0	0 <b>Long</b> 45 19 11 5	PassingHaaziq DanielsReceivingMicah DavisDavid CormierKyle Patterson	2 <b>C-A-</b> 3-6- <sup>-</sup> <b>TAR</b> 2 2 2 2	I Y 1 S No. 2 1 0	<b>ds T</b> 90 <b>Yards</b> 77 13	р Т Т Т Т Т Т Т Т Т Т Т Т Т Т Т Т Т Т Т	Long 56 IC	<b>TD</b> 1 0 0	Sack           0           Long           56           13           0
Logan Bonner Receiving Brandon Bowling Deven Thompkins Justin McGriff John Gentry Punting Stephen Kotsanlee	10-17 <b>TAR</b> 3 7 3 1 <b>No.</b>	7-0 No. 3 3 2 1 Yds	107 Yards 61 26 12 5 <b>Avg</b>	1 2 4 2 1 2 1 <b>Long</b>	45 C TD 1 0 0 0 0 0 0 0 0 0 0 0 0 0	0 Long 45 19 11 5 TB	PassingHaaziq DanielsReceivingMicah DavisDavid CormierKyle Patterson	2 <b>C-A-</b> 3-6- <sup>-</sup> <b>TAR</b> 2 2 2 2	I Y 1 S No. 2 1 0	ds T 30 Yards 77 13 0	тр 1 4 0 0 Сол	Long 56 IC	<b>TD</b> 1 0 0 <b>In20</b>	0 <b>Long</b> 56 13
Passing Logan Bonner Receiving Brandon Bowling Deven Thompkins Justin McGriff John Gentry Punting Stephen Kotsanlee Punt Returns Kick Returns	10-17 <b>TAR</b> 3 7 3 1 <b>No.</b> 1	7-0 No. 3 3 2 1 Yds	107 Yards 61 26 12 5 <b>Avg</b> 48.0	1 <b>YA</b> 2 4 2 1 <b>Long</b> 48 <b>T</b>	45 C TD 1 0 0 0 0 0 0 0 0 0 0 0 0 0	0 Long 45 19 11 5 TB 0	PassingHaaziq DanielsReceivingMicah DavisDavid CormierKyle PattersonPunting	2 C-A- 3-6- TAR 2 2 2 2 2 No.	I Y 1 S No. 2 1 0	ds T 30 Yards 77 13 0 Avg	р Т Т Т Т Т Т С С С С С С С С С С С С С	Long 56 C	<b>TD</b> 1 0 0 <b>In20</b>	Sack           0           Long           56           13           0           TB
Logan Bonner Receiving Brandon Bowling Deven Thompkins Justin McGriff John Gentry Punting Stephen Kotsanlee Punt Returns	10-17 <b>TAR</b> 3 7 3 1 <b>No.</b> 1 <b>No.</b>	7-0 No. 3 3 2 1 Yds	107 <b>Yards</b> 61 26 12 5 <b>Avg</b> 48.0 <b>Yards</b>	1 <b>YA</b> 2 4 2 1 <b>Long</b> 48 <b>T</b>	45 C TD 1 0 0 0 0 g In20 0 D	0 Long 45 19 11 5 TB 0 Long	PassingHaaziq DanielsReceivingMicah DavisDavid CormierKyle PattersonPuntingPunt Returns	2 C-A- 3-6- TAR 2 2 2 2 No.	I Y 1 S No. 2 1 0	ds T 70 Yards 77 13 0 Avg Yards	тр 1 4 0 Сол	Long 56 1 1 1 1 1 1 1 1 1 1 1 1 1 1 1 1 1 1	<b>TD</b> 1 0 0 <b>In20</b>	Sack           0           Long           56           13           0           TB           cong
Logan Bonner Receiving Brandon Bowling Deven Thompkins Justin McGriff John Gentry Punting Stephen Kotsanlee Punt Returns Kick Returns	10-17 <b>TAR</b> 3 7 3 1 <b>No.</b> 1 <b>No.</b>	7-0 No. 3 3 2 1 Yds 48	107 <b>Yards</b> 61 26 12 5 <b>Avg</b> 48.0 <b>Yards</b>	1 2 4 2 1 <b>Long</b> 48 <b>T</b>	45 C TD 1 0 0 0 0 g In20 0 D	0 Long 45 19 11 5 TB 0 Long	PassingHaaziq DanielsReceivingMicah DavisDavid CormierKyle PattersonPuntingPunt ReturnsKick Returns	2 C-A- 3-6- 7 AR 2 2 2 2 No. No. No.	I Y 1 S No. 2 1 0 Yds	ds T PO Yards 77 13 0 Avg Yards Yards	тр 1 4 0 0 0 Соп	Long 56 C 1 rD rD	7D 1 0 0 In20	Sack           0           Long           56           13           0           TB           .ong           .ong
Logan Bonner Receiving Brandon Bowling Deven Thompkins Justin McGriff John Gentry Punting Stephen Kotsanlee Punt Returns Kick Returns Tackles	10-17 <b>TAR</b> 3 7 3 1 <b>No.</b> 1 <b>No.</b> <b>No.</b> <b>No.</b>	7-0 No. 3 2 1 Yds 48 A	107 Yards 61 26 12 5 <b>Avg</b> 48.0 Yards Yards	1 <b>YA</b> 2 4 2 1 <b>Long</b> 48 <b>T</b> <b>S</b>	45 C TD 1 0 0 0 0 1 0 0 D D	0 Long 45 19 11 5 TB 0 Long Long	PassingHaaziq DanielsReceivingMicah DavisDavid CormierKyle PattersonPuntingPunt ReturnsKick ReturnsOwen Burk	2 <b>C-A-</b> 3-6- <sup>-</sup> <b>TAR</b> 2 2 2 <b>No.</b> <b>No.</b> <b>No.</b> 1	I Y 1 S No. 2 1 0 Yds	ds T 20 Yards 77 13 0 Avg Yards Yards 4	тр 1 4 0 0 0 Соп	Long 56 C 1 1 56 T C T C T D 0	7D 1 0 0 In20	Sack           0           Long           56           13           0           TB           .ong           .ong           4
Logan Bonner Receiving Brandon Bowling Deven Thompkins Justin McGriff John Gentry Punting Stephen Kotsanlee Punt Returns Kick Returns Tackles Justin Rice	10-17 TAR 3 7 3 1 No. 1 No. 1 No. UA-	7-0 No. 3 3 2 1 Yds 48 A	107 Yards 61 26 12 5 <b>Avg</b> 48.0 Yards Yards Yards	1 <b>YA</b> 2 4 2 1 <b>Long</b> 48 <b>T</b> <b>S</b>	45 C TD 1 0 0 0 0 0 0 D D acks	0 Long 45 19 11 5 TB 0 Long Long TFL	PassingHaaziq DanielsReceivingMicah DavisDavid CormierKyle PattersonPuntingPunt ReturnsKick ReturnsOwen BurkTackles	2 C-A- 3-6- TAR 2 2 2 No. No. No. 1 UA-	I         Y           1         §           No.         2           1         0           Yds	ds T 30 Yards 77 13 0 Avg Yards Yards 4 Total	тр 1 4 0 0 0 Соп	Long 56 C 1 f g f D 0 Sacks	7D 1 0 0 In20	Sack           0           Long           56           13           0           TB           .ong           .ong           4           TFL
Logan Bonner Receiving Brandon Bowling Deven Thompkins Justin McGriff John Gentry Punting Stephen Kotsanlee Punt Returns Kick Returns Tackles Justin Rice AJ Vongphachanh	10-17 TAR 3 7 3 1 No. 1 No. 1 No. UA-4 3-1	7-0 No. 3 2 1 Yds 48	107 Yards 61 26 12 5 Avg 48.0 Yards Yards Yards 48.0	1 2 4 2 1 <b>Long</b> 48 <b>T</b> <b>T</b>	45 C TD 1 0 0 0 0 0 0 0 D D 2 0 0 0 0 0 0 0 0 0 0 0 0 0	0 Long 45 19 11 5 TB 0 Long Long TFL 1.0	PassingHaaziq DanielsReceivingMicah DavisDavid CormierKyle PattersonPuntingPunt ReturnsKick ReturnsOwen BurkTacklesTre Bugg III	2 C-A- 3-6- TAR 2 2 2 No. No. No. 1 UA- 3-0	I         Y           1         §           No.         2           1         0           Yds	ds         T           00         Yards           77         13           13         0           Avg           Yards           Yards           Yards           3	тр 1 4 0 0 0 Соп	Long 56 C 1 57 7 7 7 7 7 7 7 7 7 7 7 7 7 7 7 7 7	7D 1 0 0 In20	Sack 0 Long 56 13 0 TB
Logan Bonner Receiving Brandon Bowling Deven Thompkins Justin McGriff John Gentry Punting Stephen Kotsanlee Punt Returns Kick Returns Tackles Justin Rice AJ Vongphachanh Andre Grayson	10-17 TAR 3 7 3 1 No. 1 No. 1 No. UA- 3-1 1-2	7-0 No. 3 2 1 Yds 48 A	107 Yards 61 26 12 5 <b>Avg</b> 48.0 Yards Yards Yards Yards	1 2 4 2 1 <b>Long</b> 48 <b>T</b> <b>T</b>	45 C TD 1 0 0 0 0 0 0 0 0 0 0 0 0 0	0 Long 45 19 11 5 TB 0 Long Long Long TFL 1.0 0.0	PassingHaaziq DanielsReceivingMicah DavisDavid CormierKyle PattersonPuntingPunt ReturnsKick ReturnsOwen BurkTacklesTre Bugg IIIJordan Jackson	2 C-A- 3-6- TAR 2 2 2 No. No. No. 1 UA- 3-( 2-()	I         Y           1         §           No.         2           1         0           Yds	ds         T           30         Yards           77         13           13         0           Avg         Yards           Yards         Yards           Yards         3           2         2	тр 1 4 0 0 0 Соп	Long 56 C 1 57 7 7 7 7 7 7 7 7 7 7 7 7 7 7 7 7 7	7D 1 0 0 In20	Sack 0 Long 56 13 0 TB
Logan Bonner Receiving Brandon Bowling Deven Thompkins Justin McGriff John Gentry Punting Stephen Kotsanlee Punt Returns Kick Returns Tackles Justin Rice AJ Vongphachanh Andre Grayson Cam Lampkin	10-17 TAR 3 7 3 1 No. 1 No. 1 No. UA-J 3-1 1-2 2-0 0-2	7-0 No. 3 2 1 Yds 48 A	107 Yards 61 26 12 5 <b>Avg</b> 48.0 Yards Yards Yards 4 3 4 3 2	1 2 4 2 1 <b>Long</b> 48 <b>T</b> <b>T</b>	45 C TD 1 0 0 0 0 0 0 0 0 0 0 0 0 0	0 Long 45 19 11 5 TB 0 Long Long Long Long 1.0 0.0 0.0	PassingHaaziq DanielsReceivingMicah DavisDavid CormierKyle PattersonPuntingPunt ReturnsKick ReturnsOwen BurkTacklesTre Bugg IIIJordan JacksonCaleb Humphrey	2 C-A- 3-6- TAR 2 2 2 No. No. No. 1 UA- 3-( 2-( 0-	I         Y           1         §           No.         2           1         0           Yds	ds         T           30         Yards           77         13           13         0           Avg           Yards           Yards           Yards           Yards           2           1           3           2           1	тр 1 4 0 0 0 Соп	Long 56 C 1 57 7 7 7 7 7 7 7 7 7 7 7 7 7 7 7 7 7	7D 1 0 0 In20	Sack 0 Long 56 13 0 TB
Logan Bonner Receiving Brandon Bowling Deven Thompkins Justin McGriff John Gentry Punting Stephen Kotsanlee Punt Returns Kick Returns Tackles Justin Rice AJ Vongphachanh Andre Grayson Cam Lampkin Qtr Time Scoring	10-17 TAR 3 7 3 1 No. 1 No. 1 No. UA-J 3-1 1-2 2-0 0-2 Play	7-0 No. 3 2 1 Yds 48	107 Yards 61 26 12 5 <b>Avg</b> 48.0 Yards Yards Yards 4 3 2 2 2	1 <b>YA</b> 2 4 2 1 <b>Long</b> 48 <b>T</b> <b>S</b>	45 C TD 1 0 0 0 0 0 0 0 0 0 0 0 0 0	0 Long 45 19 11 5 TB 0 Long Long TFL 1.0 0.0 0.0 0.0	PassingHaaziq DanielsReceivingMicah DavisDavid CormierKyle PattersonPuntingPunt ReturnsKick ReturnsOwen BurkTacklesTre Bugg IIIJordan JacksonCaleb HumphreyElijah Brockman	2 C-A- 3-6- TAR 2 2 2 No. No. No. 1 UA- 3-( 2-( 0-	I         Y           1         §           No.         2           1         0           Yds	ds         T           30         Yards           77         13           13         0           Avg           Yards           Yards           Yards           Yards           2           1           3           2           1	тр 1 4 0 0 0 Соп	Long 56 C 1 57 7 7 7 7 7 7 7 7 7 7 7 7 7 7 7 7 7	7D 1 0 0 In20	Sack 0 Long 56 13 0 TB
Logan Bonner Receiving Brandon Bowling Deven Thompkins Justin McGriff John Gentry Punting Stephen Kotsanlee Punt Returns Kick Returns Tackles Justin Rice AJ Vongphachanh Andre Grayson Cam Lampkin Qtr Time Scoring	10-17 TAR 3 7 3 1 No. 1 No. 1 No. 1 No. 2 0-2 Play 6 B.Bowlin	7-0 No. 3 2 1 Yds 48 A	107 Yards 61 26 12 5 <b>Avg</b> 48.0 Yards Yards Yards 4 2 2 2	1 <b>YA</b> 2 4 2 1 <b>Long</b> 48 <b>T</b> <b>S</b>	45 C TD 1 0 0 0 0 0 0 0 0 0 0 0 0 0	0 Long 45 19 11 5 TB 0 Long Long TFL 1.0 0.0 0.0 0.0 9 C.Coles	PassingHaaziq DanielsReceivingMicah DavisDavid CormierKyle PattersonPuntingPunt ReturnsKick ReturnsOwen BurkTacklesTre Bugg IIIJordan JacksonCaleb HumphreyElijah Brockmankick blocked), 11-92, 03:45	2 C-A- 3-6- TAR 2 2 2 No. No. No. 1 UA- 3-( 2-( 0-	I         Y           1         §           No.         2           1         0           Yds	ds         T           30         Yards           77         13           13         0           Avg           Yards           Yards           Yards           Yards           2           1           3           2           1	тр 1 4 0 0 0 Соп	Long 56 C 1 57 7 7 7 7 7 7 7 7 7 7 7 7 7 7 7 7 7	7D 1 0 0 In20	Sack 0 Long 56 13 0 TB





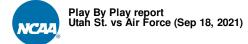
# **3rd Quarter**

3rd Quarter	
#43 M.Dapore kickoff 63 yards to the USU02 #11 S.Scarver return 29 yards to the USU31 (#4 J.Jones).	
Utah St. drive starts at 14:54 1-10 USU31 #4 C.Tyler Jr. rush for 4 yards gain to the USU35 (#16 J.Goodwin; #35 J.Youngblood).	
2-6 USU35 #4 C.Tyler Jr. rush for 8 yards gain to the USU43 (#27 T.Blackmon; #21 C.Taylor), 1ST DOWN.	R12
1-10 USU43 #1 L.Bonner pass complete to #83 J.Sterzer for 18 yards to the AF 39, out of bounds, 1ST DOWN.	P13
1-10 AF 39 #1 L.Bonner pass incomplete to #83 J.Sterzer.	
2-10 AF 39 #4 C.Tyler Jr. rush for 10 yards gain to the AF 29 (#26 V.Sanford), 1ST DOWN.	R14
1-10 AF 29 #1 L.Bonner pass complete to #10 J.McGriff for 5 yards to the AF 24, out of bounds. 2-5 AF 24 #1 L.Bonner pass complete to #10 J.McGriff for 24 yards to the AF 00 TOUCHDOWN, clock 13:26, 1ST DOWN.	P15
AF 03 #59 C.Coles kick attempt good.	115
Utah St. 20, Air Force 24.	
7 plays, 69 yards, 01:28	
#89 E.Nimrod kickoff 63 yards to the AF 02 fair catch by #0 M.Davis at AF 02. Air Force drive starts at 13:26	
1-10 AF 25 #4 H.Daniels rush for 1 yard gain to the AF 26 (#10 A.Vongphachanh).	
2-9 AF 26 #8 D.Hughes rush for 2 yards gain to the AF 28 (#14 Z.Jackson) PENALTY AF Illegal Block in Back (#7 T.Taylor) 10 yards	
from AF 28 to AF 18.	_
2-17 AF 18 #20 B.Roberts rush for 33 yards gain to the USU49 (#14 Z.Jackson), 1ST DOWN.	R15
<ul> <li>1-10 USU49 #4 H.Daniels sacked for loss of 2 yards to the AF 49 (#42 N.Heninger).</li> <li>2-12 AF 49 #28 E.Michel rush for 51 yards gain to the USU00 TOUCHDOWN, clock 11:17, 1ST DOWN.</li> </ul>	R16
USU03 #43 M.Dapore kick attempt good.	1110
Utah St. 20, Air Force 31.	
5 plays, 75 yards, 02:09	
#43 M.Dapore kickoff 65 yards to the USU00, Touchback. Utah St. drive starts at 11:17	
1-10 USU25 #6 A.Peasley pass complete to #10 J.McGriff for 13 yards to the USU38 (#3 T.Bugg III), 1ST DOWN.	P16
1-10 USU38 #29 P.Makakona rush for 2 yards gain to the USU40 (#27 T.Blackmon).	110
2-8 USU40 #29 P.Makakona rush for 3 yards gain to the USU43 (#14 E.Erickson; #26 V.Sanford).	
3-5 USU43 #6 A.Peasley pass complete to #10 J.McGriff for 6 yards to the USU49 (#3 T.Bugg III), out of bounds, 1ST DOWN.	P17
1-10 USU49 #29 P.Makakona rush for 0 yards to the USU49 (#49 C.Herrera).	
2-10 USU49 #6 A.Peasley pass complete to #83 J.Sterzer for 0 yards to the USU49 (#3 T.Bugg III). 3-10 USU49 #6 A.Peasley rush for 10 yards gain to the AF 41 (#35 J.Youngblood), 1ST DOWN.	R18
1-10 AF 41 #6 A.Peasley pass complete to #13 D.Thompkins for 35 yards to the AF 06 (#17 Z.Kelly), 1ST DOWN, PENALTY AF Pass	P19
Interference declined.	
1-G AF 06 #6 A.Peasley rush for 1 yard gain to the AF 05 (#26 V.Sanford).	
2-G AF 05 #6 A.Peasley pass complete to #88 C.Terrell for 5 yards to the AF 00 TOUCHDOWN, clock 07:48. AF 03 #59 C.Coles kick attempt good.	
Utah St. 27, Air Force 31.	
10 plays, 75 yards, 03:29	•
#89 E.Nimrod kickoff 62 yards to the AF 03 fair catch by #0 M.Davis at AF 03.	
Air Force drive starts at 07:48	
<ul> <li>1-10 AF 25 #20 B.Roberts rush for 5 yards gain to the AF 30 (#5 C.Gilliam).</li> <li>2-5 AF 30 #20 B.Roberts rush for 17 yards gain to the AF 47 (#23 D.Tatum), 1ST DOWN.</li> </ul>	R17
1-10 AF 47 #28 E.Michel rush for 5 yards gain to the USU48 (#5 C.Gilliam; #6 C.Lampkin).	1117
2-5 USU48 #28 E.Michel rush for 2 yards gain to the USU46 (#3 J.Rice).	
3-3 USU46 #20 B.Roberts rush for 1 yard gain to the USU45 (#10 A.Vongphachanh; #42 N.Heninger).	
4-2 USU45 #4 H.Daniels rush for 1 yard gain to the USU44 (#42 N.Heninger; #5 C.Gilliam). The previous play is under review. The	
ruling on the field is confirmed. 6 plays, 31 yards, 02:51	
Utah St. drive starts at 04:57	
(04:57) Timeout by AF.	
1-10 USU44 #4 C.Tyler Jr. rush for 3 yards gain to the USU47 (#14 E.Erickson).	
2-7 USU47 #6 A.Peasley pass incomplete to #10 J.McGriff.	Dee
<ul> <li>3-7 USU47 #6 A.Peasley rush for 17 yards gain to the AF 36 (#16 J.Goodwin), 1ST DOWN.</li> <li>1-10 AF 36 #6 A.Peasley pass complete to #13 D.Thompkins for 1 yard loss to the AF 37 (#17 Z.Kelly).</li> </ul>	R20
2-11 AF 37 #4 C.Tyler Jr. rush for 0 yards to the AF 37 (#94 J.Jackson).	
3-11 AF 37 #6 A.Peasley pass complete to #16 B.Bowling for 37 yards to the AF 00 TOUCHDOWN, clock 03:18, 1ST DOWN.	P21
AF 03 #59 C.Coles kick attempt good.	,
Utah St. 34, Air Force 31.	
<i>6 plays, 56 yards, 01:39</i> #89 E.Nimrod kickoff 65 yards to the AF 00, Touchback.	
Air Force drive starts at 03:18	
1-10 AF 25 #20 B.Roberts rush for 9 yards gain to the AF 34 (#5 C.Gilliam; #95 M.Moore).	
2-1 AF 34 #20 B.Roberts rush for 4 yards gain to the AF 38 (#0 P.Joyner Jr.), 1ST DOWN.	R18
1-10 AF 38 #20 B.Roberts rush for 7 yards gain to the AF 45 (#0 P.Joyner Jr.; #23 D.Tatum).	
2-3 AF 45 #8 D.Hughes rush for 0 yards to the AF 45 (#3 J.Rice).	D10
3-3 AF 45 #28 E.Michel rush for 55 yards gain to the USU00 TOUCHDOWN, clock 00:52, 1ST DOWN. USU03 #43 M.Dapore kick attempt good.	R19
Utah St. 34, Air Force 38.	
5 plays, 75 yards, 02:26	I

#43 M.Dapore kickoff 65 yards to the USU00, Touchback. Utah St. drive starts at 00:52

(00:52) Timeout by USU.

POWERED BY genius sports



P22

1-10 USU25 #8 D.Wright pass incomplete to #2 J.Gentry.
2-10 USU25 #2 J.Gentry rush for 5 yards gain to the USU30 (#17 Z.Kelly; #40 A.Mock).
3-5 USU30 #1 L.Bonner pass complete to #8 D.Wright for 16 yards to the USU46 (#21 C.Taylor), 1ST DOWN.

		Time		1st D	owns		Conve	rsions			
Summary	Score	Poss	R	Р	Х	Т	3rd	4td	Rushing	Passing	Penalties
Utah St.	21	07:34	4	7	0	11	5-5	0-0	12-63	11-14-0-158	0-0
Air Force	14	07:26	5	0	0	5	1-2	0-1	16-191	0-0-0-0	1-10





THIRD QUARTER	USU	AF
Score	21	14
FIRST DOWNS	11	5
RUSHES-YARDS (NET)	12-63	16-191
PASSING YDS (NET)	158	0
Passes Cmp-Att-Int	11-14-0	0-0-0
TOTAL OFFENSE PLAYS-YARDS	26-221	16-191
Fumble Returns-Yards	0-0	0-0
Punt Returns-Yards	0-0	0-0
Kickoff Returns-Yards	1-29	0-0
Interception Returns-Yards	0-0	0-0
Punts (Number-Avg)	0-0.0	0-0.0
Fumbles-Lost	0-0	0-0
Penalties-Yards	0-0	1-10
Possession Time	07:34	07:26
Third-Down Conversions	5 of 5	1 of 2
Fourth-Down Conversions	0 of 0	0 of 1
Red-Zone Scores-Chances	1-1	0-0
UTAH ST.	AIR FORCE	
Pushing No Gain Loss Not TD La Ava	Puching No Gain Loss	Not TD La Ava

Rushing	No.	Gain	Loss	Net	TD	Lg	Avg
Andrew Peasley	3	28	0	28	0	17	9.3
Calvin Tyler Jr.	5	25	0	25	0	10	5.0
Pailate Makakona	3	5	0	5	0	3	1.7
John Gentry	1	5	0	5	0	5	5.0
Passing	C-A-I		Yds	TD	Long	3	Sack
Andrew Peasley	7-8-0		95	2	37		0
Logan Bonner	4-5-0		63	1	24		0
Receiving	TAR	No.	Yard	s Y	AC	TD	Long
Justin McGriff	5	4	48	2	?7	1	24
Deven Thompkins	2	2	34	(	C	0	35
Josh Sterzer	3	2	18	1	8	0	18
Brandon Bowling	1	1	37	9	Э	1	37
		Yds	Avg	Lo	na	In20	тв
Punting	No.	rus			3	-	
Punting Punt Returns	No. No.	rus	Yards		TD	L	ong
		Tus	Ŭ		•		ong ong
Punt Returns	No.	rus	Yards		TD		•
Punt Returns Kick Returns	No. No.		Yards Yards		TD TD TD	L	ong
Punt Returns           Kick Returns           Savon Scarver	<b>No.</b> <b>No.</b> 1	4	Yards Yards 29		<b>TD</b> <b>TD</b> 0	L	<b>ong</b> 29
Punt Returns       Kick Returns       Savon Scarver       Tackles	No. No. 1 UA-/	4	Yards Yards 29 Total		TD TD 0 Sacks	L	ong 29 TFL
Punt Returns         Kick Returns         Savon Scarver         Tackles         Cash Gilliam	No. No. 1 UA-/ 1-3	4	Yards Yards 29 Total 4		<b>TD</b> <b>TD</b> 0 <b>Sacks</b> 0.0	L	ong 29 TFL 0.0
Punt Returns         Kick Returns         Savon Scarver         Tackles         Cash Gilliam         Nick Heninger	No. No. 1 UA- <i>I</i> 1-3 1-2	4	Yards Yards 29 Total 4 3		<b>TD</b> <b>TD</b> 0 <b>Sacks</b> 0.0 1.0	L	ong 29 TFL 0.0 1.0
Punt Returns         Kick Returns         Savon Scarver         Tackles         Cash Gilliam         Nick Heninger         AJ Vongphachanh	No. No. 1 UA- <i>I</i> 1-3 1-2 1-1 1-1	4	Yards Yards 29 Total 4 3 2		TD TD 0 Sacks 0.0 1.0 0.0	L	ong 29 TFL 0.0 1.0 0.0

	AIR FORCE													
Rushing	No.	Gain	Loss	Net	TD	Lg	Avg							
Emmanuel Michel	4	113	0	113	2	55	28.2							
Brad Roberts	7	76	0	76	0	33	10.9							
DeAndre Hughes	2	2	0	2	0	2	1.0							
Haaziq Daniels	3	2	2	0	0	1	0.0							
Passing	C-A-	-1	Yds	TD	Long		Sack							
Haaziq Daniels	0-0-	0	0	0	0		1							
Receiving	TAR	No.	Yard	ls Y/	AC T	D	Long							

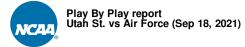
Punting	No. Y	'ds Avg	Long	In20 TB	Punting	No. Y	'ds Avg	Long	In20 TB		
Punt Returns	rns No. Yards TD Long		Punt Returns	No.	Yards	TD	Long				
Kick Returns	No.	Yards	TD	Long	Kick Returns	No.	Yards	TD	Long		
Savon Scarver	1	29	0	29							
Tackles	UA-A	Total	Sacks	TFL	Tackles	UA-A	Total	Sacks	TFL		
Cash Gilliam	1-3	4	0.0	0.0	Tre Bugg III	3-0	3	0.0	0.0		
Nick Heninger	1-2 3		ninger 1-2 3 1.0 1.0 Vince Sanford						3	0.0	0.0
AJ Vongphachanh	1-1	2	0.0	0.0	Zion Kelly	2-1	3	0.0	1.0		
Dominic Tatum	1-1	2	0.0	0.0	Corvan Taylor	1-1	2	0.0	0.0		
Qtr Time Scoring F	Play								V-H		
3rd 13:26 USU - #10	J.McGriff 2	4 yd pass froi	m #1 L.Bonn	er (#59 C.Cole	s kick), 7-69, 01:28				7-0		
3rd 11:17 AF - #28 E	.Michel 51	yd rush (#43 M	M.Dapore kic	k), 5-75, 02:09	l				7-7		
3rd 07:48 USU - #88	C.Terrell 5	yd pass from	#6 A.Peasle	y (#59 C.Coles	s kick), 10-75, 03:29				14-7		
3rd 03:18 USU - #16	B.Bowling 3	37 yd pass fro	m #6 A.Pea	sley (#59 C.Co	les kick), 6-56, 01:39				21-7		
3rd 00:52 AF - #28 E	.Michel 55	yd rush (#43 M	M.Dapore kic	k), 5-75, 02:26	;				21-14		





### 4th Quarter

4th Quarter	
(00:52) Timeout by USU. 1-10 USU46 #1 L.Bonner sacked for loss of 7 yards to the USU39 (#26 V.Sanford). 2-17 USU39 #4 C.Tyler Jr. rush for 6 yards gain to the USU45 (#38 D.Meeks). 3-11 USU45 #1 L.Bonner pass intercepted by #21 C.Taylor at AF 33 #21 C.Taylor return 8 yards to the AF 41 (#13 D.Thompkins). 6 plays, 20 yards, 01:59	
<ul> <li>Air Force drive starts at 13:53</li> <li>1-10 AF 41 #20 B.Roberts rush for 3 yards gain to the AF 44 (#42 N.Heninger).</li> <li>2-7 AF 44 #4 H.Daniels pass incomplete to #88 K.Patterson broken up by #6 C.Lampkin.</li> <li>3-7 AF 44 #4 H.Daniels pass incomplete to #0 M.Davis broken up by #11 B.Vaughns.</li> <li>4-7 AF 44 #99 C.Bein punt 50 yards to the USU06 fair catch by #0 J.Nathan at USU06.</li> <li>3 plays, 3 yards, 00:48</li> </ul>	
Utah St. drive starts at 13:051-10USU06 #2 J.Gentry rush for 1 yard loss to the USU05 (#49 C.Herrera).2-11USU05 #6 A.Peasley pass incomplete to #16 B.Bowling.3-11USU05 #6 A.Peasley pass incomplete to #13 D.Thompkins.4-11USU05 #63 S.Kotsanlee punt 45 yards to the USU50 fair catch by #0 M.Davis at AF 50.33 plays, -1 yards, 00:39	
<ul> <li>Air Force drive starts at 12:26</li> <li>1-10 AF 50 #4 H.Daniels rush for 1 yard gain to the USU49 (#92 H.Motu'apuaka; #95 M.Moore).</li> <li>2-9 USU49 #28 E.Michel rush for 4 yards gain to the USU45 (#42 N.Heninger).</li> <li>3-5 USU45 #28 E.Michel rush for 6 yards gain to the USU39 (#42 N.Heninger; #3 J.Rice), 1ST DOWN.</li> <li>1-10 USU39 #4 H.Daniels rush for 39 yards gain to the USU00 TOUCHDOWN, clock 10:37, 1ST DOWN.</li> <li>USU03 #43 M.Dapore kick attempt good.</li> </ul>	R20 R21
Utah St. 34, Air Force 45.	
<i>4 plays, 50 yards, 01:49</i> #43 M.Dapore kickoff 65 yards to the USU00 #11 S.Scarver return 25 yards to the USU25 (#2 E.Castonguay). Utah St. drive starts at 10:29	
<ul> <li>1-10 USU25 #4 C.Tyler Jr. rush for 3 yards gain to the USU28 (#26 V.Sanford).</li> <li>2-7 USU28 #6 A.Peasley pass incomplete to #16 B.Bowling QB hurried by #98 K.Pescaia.</li> <li>3-7 USU28 #6 A.Peasley pass complete to #13 D.Thompkins for 72 yards to the AF 00 TOUCHDOWN, clock 09:51, 1ST DOWN. (09:51) Timeout by USU.</li> </ul>	P23
AF 03 #6 A.Peasley rush attempt Successful.	
Utah St. 42, Air Force 45.	
<i>3 plays, 75 yards, 00:38</i> #89 E.Nimrod kickoff 65 yards to the AF 00, Touchback. <b>Air Force drive starts at 09:51</b>	
<ul> <li>1-10 AF 25 #20 B.Roberts rush for 3 yards gain to the AF 28 (#33 K.Meitzenheimer).</li> <li>2-7 AF 28 #20 B.Roberts rush for 4 yards gain to the AF 32 (#0 P.Joyner Jr.; #33 K.Meitzenheimer).</li> <li>3-3 AF 32 #8 D.Hughes rush for 5 yards gain to the AF 37 (#10 A.Vongphachanh; #23 D.Tatum), 1ST DOWN.</li> <li>1-10 AF 37 #4 H.Daniels rush for 4 yards gain to the AF 41 (#6 C.Lampkin; #90 P.Paea).</li> <li>2-6 AF 41 #20 B.Roberts rush for 4 yards gain to the AF 45 (#3 J.Rice; #90 P.Paea).</li> <li>3-2 AF 45 #0 M.Davis rush for 0 yards to the AF 45 (#22 M.Anyanwu).</li> <li>4-2 AF 45 #99 C.Bein punt 40 yards to the USU15 fair catch by #0 J.Nathan at USU15.</li> </ul>	R22
6 plays, 20 yards, 03:55	
Utah St. drive starts at 05:56 1-10 USU15 #4 C.Tyler Jr. rush for 1 yard gain to the USU16 (#27 T.Blackmon; #49 C.Herrera). 2-9 USU16 #6 A.Peasley sacked for loss of 5 yards to the USU11 (#26 V.Sanford).	
<ul> <li>3-14 USU11 #6 A.Peasley pass complete to #13 D.Thompkins for 11 yards to the USU22 (#16 J.Goodwin).</li> <li>4-3 USU22 #6 A.Peasley pass complete to #88 C.Terrell for 17 yards to the USU39 (#14 E.Erickson), 1ST DOWN.</li> </ul>	P24
1-10 USU39 #6 A.Peasley pass incomplete to #13 D.Thompkins. 2-10 USU39 #4 C.Tyler Jr. rush for 61 yards gain to the AF 00 TOUCHDOWN, clock 03:54, 1ST DOWN.	R25
AF 03 #59 C.Coles kick attempt good.	
Utah St. 49, Air Force 45. 6 plays, 85 yards, 02:02	
#89 E.Nimrod kickoff 63 yards to the AF 02 fair catch by #0 M.Davis at AF 02. Air Force drive starts at 03:54	
<ul> <li>1-10 AF 25 #28 E.Michel rush for 4 yards gain to the AF 29 (#42 N.Heninger).</li> <li>2-6 AF 29 #4 H.Daniels pass complete to #0 M.Davis for 26 yards to the USU45 (#4 S.Bond), 1ST DOWN.</li> <li>1-10 USU45 #4 H.Daniels pass complete to #0 M.Davis for 7 yards to the USU38, out of bounds.</li> <li>2-3 USU38 #4 H.Daniels rush for 13 yards gain to the USU25 fumbled by #4 H.Daniels at USU27 forced by #3 J.Rice recovered by USU</li> </ul>	P23
#26 M.McGary at USU25, End Of Play. 4 plays, 50 yards, 01:24	
Utah St. drive starts at 02:30 1-10 USU25 #4 C.Tyler Jr. rush for 3 yards gain to the USU28 (#26 V.Sanford).	
<ul> <li>(02:25) Timeout by AF.</li> <li>2-7 USU28 #6 A.Peasley rush for 6 yards gain to the USU34 (#14 E.Erickson).</li> <li>3-1 USU34 #4 C.Tyler Jr. rush for 2 yards gain to the USU36 (#38 D.Meeks), 1ST DOWN.</li> <li>1-10 USU36 PENALTY AF Offside (#98 K.Pescaia) 5 yards from USU36 to USU41. NO PLAY.</li> <li>1-5 USU41 Kneel down by #6 A.Peasley at USU39 for loss of 2 yards. (00:58) Timeout by AF.</li> </ul>	R26
<ul> <li>2-7 USU39 Kneel down by #6 A.Peasley at USU38 for loss of 1 yard.</li> <li>3-8 USU38 PENALTY AF Offside (#98 K.Pescaia) 5 yards from USU38 to USU43. NO PLAY.</li> <li>5 plays, 18 yards, 02:30</li> </ul>	
POWERED BY genius sports	



		Time		1st D	owns		Conve	ersions			
Summary	Score	Poss	R	Р	Х	Т	3rd	4td	Rushing	Passing	Penalties
Utah St.	15	07:04	2	2	0	4	2-5	1-1	12-66	3-8-1-100	0-0
Air Force	7	07:56	3	1	0	4	2-4	0-0	13-90	2-4-0-33	2-10





FOURTH QUARTER									USU				AF		
Score									15				7		
FIRST DOWNS									4				4		
RUSHES-YARDS (NET	<b>[</b> )								12-66				13-9	0	
PASSING YDS (NET)									100				33		
Passes Cmp-Att-Int									3-8-1				2-4-(	)	
TOTAL OFFENSE PL	AYS-YAF	RDS						2	20-166				17-12	23	
Fumble Returns-Yards									0-0				0-0		
Punt Returns-Yards									0-0				0-0		
Kickoff Returns-Yards									1-25				0-0		
Interception Returns-Ya	ards								0-0				1-8		
Punts (Number-Avg)									1-45.0				2-45.	0	
Fumbles-Lost									0-0				1-1		
Penalties-Yards									0-0				2-10	)	
Possession Time									07:04				07:5	6	
Third-Down Conversion	s							:	2 of 5				2 of	4	
Fourth-Down Conversio	ns								1 of 1				0 of	0	
Red-Zone Scores-Chan	ces								0-0				0-0		
		υтан	ST.							AIR FC	BCF				
Rushing		Gain	Loss	Net	TD	Lg	Avg	Rushing	No.	Gain	Loss	Net	TD	Lg	Avg
Calvin Tyler Jr.	6	76	0	76	1	61	12.7	Haazig Daniels	4	57	0	57	1	39	14.2
Andrew Peasley	2	6	5	1	0	6	0.5	Brad Roberts	4	14	0	14	0	4	3.5
John Gentry	1	0	1	-1	0	0	-1.0	Emmanuel Michel	3	14	0	14	0	6	4.7
TEAM	2	0	3	-3	0	0	-1.5	DeAndre Hughes	1	5	0	5	0	5	5.0
Passing	C-A-I	Y	′ds ·	TD	Long	1	Sack	Passing	C-A	-I Y	′ds 1	D	Lon	a	Sack
Andrew Peasley	3-7-0	1	00	1	72		1	Haazig Daniels	2-4-	0	33	0	26	0	0
Logan Bonner	0-1-1		0	0	0		1	·							
Receiving	TAR	No.	Yards	S YA	S .	TD	Long	Receiving	TAR	No.	Yards	YA	C	TD	Long
Deven Thompkins	5	2	83	3	2	1	72	Micah Davis	3	2	33	16	3	0	26
Carson Terrell	1	1	17	ç	)	0	17	Kyle Patterson	1	0	0	0		0	0
Brandon Bowling	2	0	0	C		0	0			-	-	-			
Punting	No.	Yds	Avg	Lor		In20	TB	Punting	No.	Yds	Avg	Lon	a	In20	тв
Stephen Kotsanlee	1	45	45.0	45	•	0	0	Charles Bein	2	90	45.0	50	•	2	0
Punt Returns	No.		Yards	-	TD	L	ong	Punt Returns	No.	ı.	Yards	٦	ГD	L	ong
Kick Returns	No.		Yards	-	TD	L	ong	Kick Returns	No.		Yards	1	ГD	L	ong
Savon Scarver	1		25		0		25								•
Tackles	UA-A	4	Total	9	Sacks		TFL	Tackles	UA	-A	Total	5	Sacks	;	TFL
Nick Heninger	3-1		4		0.0		0.0	Vince Sanford	4-	0	4		2.0		2.0
Justin Rice	1-2		3		0.0		0.0	Christopher Herrera	1-	1	2		0.0		1.0
Kevin Meitzenheimer	1-1		2		0.0		0.0	Demonte Meeks	2-		2		0.0		0.0
Phillip Paea	0-2		2		0.0		0.0	Ethan Erickson	2-		2		0.0		0.0
Qtr Time Scoring P															V-H
4th 10:37 AF - #4 H.I		9 vd ri	ish (#43	M.Dapo	ore kicl	<) 4-5	0.01:49								0-7
$\pi - \pi -$						·,, + U	5, 51.45								07
4th 09:51 USU - #13	D Thom	- hins 7	2 vd nae	s from	#6 A P	Peasle	(#6 A Po	asley rush), 3-75, 00:38							8-7

