

## SCORE BY QUARTERS

| Team        | 1st | 2nd | 3rd | 4th | Total |
|-------------|-----|-----|-----|-----|-------|
| Arizona St. | 3   | 21  | 8   | 10  | 42    |
| UCLA        | 3   | 20  | 0   | 0   | 23    |

## SCORING SUMMARY

| Qtr | Time  | Scoring Play   | V-H   |
|-----|-------|--|-------|
| 1st | 10:40 | UCL - #2 N.Barr-Mira 48 yd FG, 10-45, 04:20  | 0-3   |
| 1st | 04:11 | ASU - #8 C.Zendejas 25 yd FG, 6-20, 02:20  | 3-3   |
| 2nd | 14:57 | UCL - #2 K.Philips 3 yd pass from #1 D.Thompson-Robinson (#2 N.Barr-Mira kick), 12-75, 04:14 | 3-10  |
| 2nd | 11:59 | ASU - #1 D.Trayanum 6 yd rush (#8 C.Zendejas kick), 7-75, 02:58                              | 10-10 |
| 2nd | 10:03 | UCL - #28 B.Brown 1 yd rush (#2 N.Barr-Mira kick), 6-73, 01:48                               | 10-17 |
| 2nd | 08:26 | ASU - #19 R.Pearsall 65 yd pass from #5 J.Daniels (#8 C.Zendejas kick), 4-83, 01:32          | 17-17 |
| 2nd | 03:51 | UCL - #2 N.Barr-Mira 21 yd FG, 12-72, 04:35  | 17-20 |
| 2nd | 02:44 | ASU - #19 R.Pearsall 54 yd pass from #5 J.Daniels (#8 C.Zendejas kick), 3-75, 01:07          | 24-20 |
| 2nd | 00:00 | UCL - #2 N.Barr-Mira 26 yd FG, 1-0, 00:04  | 24-23 |
| 3rd | 13:32 | ASU - #3 R.White 49 yd rush (#1 D.Trayanum rush), 5-75, 01:28                                | 32-23 |
| 4th | 06:43 | ASU - #3 R.White 1 yd rush (#8 C.Zendejas kick), 11-96, 06:52                                | 39-23 |
| 4th | 02:41 | ASU - #8 C.Zendejas 32 yd FG, 6-11, 01:54  | 42-23 |

## TIME DETAILS

Kickoff time: 07:40 PM End of Game: 11:12 PM Total elapsed: 03:32

#### OFFICIALS

Referee: Michael Mothershed Umpire: Roscoe Meisenheimer Linesman: Kirk Mattson Line judge: Bob Day Back judge: Bob Day Back judge: Steve Hudson Field judge: Todd Migchelbrink Side judge: Hector Arias Center judge: Justin Elliott Replay Official: Judson Howard

## WEATHER

Weather: Sunny 80 F Wind: North West 2 mph





| FULL GAME                      | ASU     | UCL     |
|--------------------------------|---------|---------|
| FIRST DOWNS                    | 17      | 23      |
| Rushing                        | 7       | 9       |
| Passing                        | 8       | 12      |
| Penalty                        | 2       | 2       |
| NET YARDS RUSHING              | 177     | 200     |
| Rushing Attempts               | 33      | 52      |
| Average Per Rush               | 5.4     | 3.8     |
| Rushing Touchdowns             | 3       | 1       |
| Yards Gained Rushing           | 187     | 244     |
| Yards Lost Rushing             | 10      | 44      |
| NET YARDS PASSING              | 286     | 235     |
| Completions-Attempts-Int       | 13-19-0 | 21-32-0 |
| Average Per Attempt            | 15.1    | 7.3     |
| Average Per Completion         | 22.0    | 11.2    |
| Passing Touchdowns             | 2       | 1       |
| TOTAL OFFENSE YARDS            | 463     | 435     |
| Total offense plays            | 52      | 84      |
| Average Gain Per Play          | 8.9     | 5.2     |
| Fumbles: Number-Lost           | 1-1     | 1-1     |
| Penalties: Number-Yards        | 6-51    | 8-89    |
| PUNTS-YARDS                    | 3-95    | 2-72    |
| Average Yards Per Punt         | 31.7    | 36.0    |
| Net Yards Per Punt             | 31.3    | 37      |
| Inside 20                      | 0       | 1       |
| 50+ Yards                      | 0       | 0       |
| Touchbacks                     | 0       | 0       |
| Fair catch                     | 1       | 0       |
| KICKOFF-YARDS                  | 8-519   | 5-325   |
| Average Yards Per Kickoff      | 64.9    | 65.0    |
| Net Yards Per Kickoff          | 39.8    | 44.2    |
| Touchbacks                     | 5       | 2       |
| Fair Catch Yards               | 25      | 25      |
| Punt returns: Number-Yards-TD  | 12-0    | 1-1-0   |
| Average Per Return             | -2.0    | 1.0     |
| Kickoff returns: Number-Yds-TD | 2-29-0  | 2-51-0  |
| Average Per Return             | 14.5    | 25.5    |
| Interceptions: Number-Yds-TD   | 0-0-0   | 0-0-0   |
| Fumble Returns: Number-Yds-TD  | 0-0-0   | 0-0-0   |
| Miscellaneous Yards            | 0       | 0       |
| Possession Time                | 24:09   | 34:42   |
| 1st Quarter                    | 04:43   | 10:17   |
| 2nd Quarter                    | 05:42   | 09:18   |
| 3rd Quarter                    | 04:58   | 10:02   |
| 4th Quarter                    | 08:46   | 05:05   |
| Third-Down Conversions         | 5-10    | 9-20    |
| Fourth-Down Conversions        | 0-0     | 2-5     |
| Red-Zone Scores-Chances        | 4-4     | 4-5     |
| Touchdowns                     | 2-4     | 2-5     |
| Field goals                    | 2-4     | 2-5     |
| Sacks By: Number-Yards         | 4-20    | 0-0     |
| PAT Kicks                      | 4-4     | 2-2     |
| Field Goals                    | 2-2     | 3-4     |
| Points off Turnover            | 3       | 0       |





# ARIZONA ST.

| RUSHING            |      |      | No.  | Gai  | n   | Loss  | Net  | TD | Lg   | J Avg |
|--------------------|------|------|------|------|-----|-------|------|----|------|-------|
| Rachaad White      |      |      | 9    | 70   | 1   | 1     | 69   | 2  | 49   | 7.7   |
| DeaMonte Trayanum  |      |      | 16   | 72   |     | 5     | 67   | 1  | 13   | 3 4.2 |
| Jayden Daniels     |      |      | 6    | 45   |     | 0     | 45   | 0  | 11   | 7.5   |
| TEAM               |      |      | 2    | 0    |     | 4     | -4   | 0  | 0    | -2.0  |
|                    | Tota | ls:  | 33   | 187  | 7   | 10    | 177  | 3  | 49   | 5.4   |
| PASSING            |      |      | С    | -A-I |     | Yds   | TD   | Lo | ng   | Sack  |
| Jayden Daniels     |      |      | 13-  | 19-0 | )   | 286   | 2    | 6  | 5    | 0     |
|                    | Tot  | als: | 13-  | 19-0 | )   | 286   | 2    | 6  | 5    | 0     |
| RECEIVING          |      |      | TAF  | RN   | lo. | Yard  | s Y/ | AC | TD   | Long  |
| Ricky Pearsall     |      |      | 5    |      | 4   | 132   | 1    | 6  | 2    | 65    |
| Curtis Hodges      |      |      | 3    |      | 3   | 57    | 2    | 8  | 0    | 48    |
| Rachaad White      |      |      | 3    |      | 3   | 38    | 2    | 4  | 0    | 19    |
| Geordon Porter     |      |      | 1    |      | 1   | 47    | (    | 0  | 0    | 47    |
| LV Bunkley-Shelton |      |      | 2    |      | 1   | 11    | (    | 0  | 0    | 11    |
| DeaMonte Trayanum  |      |      | 2    |      | 1   | 1     | (    | 0  | 0    | 1     |
| Bryan Thompson     |      |      | 2    |      | 0   | 0     | (    | 0  | 0    | 0     |
|                    | Tot  | als: | 18   | 1    | 3   | 286   | 6    | 8  | 2    | 65    |
| PUNTING            |      |      | No.  | Y    | ds  | Avg   | Lo   | ng | In20 | ) ТВ  |
| Eddie Czaplicki    |      |      | 3    | 9    | 95  | 31.7  | 3    | 8  | 0    | 0     |
|                    | Tot  | als: | 3    | 9    | 95  | 31.7  | 3    | 8  | 0    | 0     |
| RETURNS            |      | Pur  | nt   |      |     | Kicko | ff   | L. | nter | cept  |
|                    | No   | Yds  | s Lo | g M  | ٩   | Yds   | Lg   | No | Yd   | s Lg  |
| D.J. Taylor        | 1    | -2   | 0    |      | 2   | 29    | 17   | 0  | 0    | 0     |
| Totals: 1          |      | -2   | 0    |      | 2   | 29    | 17   | 0  | 0    | 0     |
|                    |      |      |      |      |     |       |      |    |      |       |
| FIELD GOALS        |      |      | Qt   | r    | Т   | ime   | Di   | st | Re   | esult |

| FIELD GOALS       | Qtr | Time  | Dist | Result |
|-------------------|-----|-------|------|--------|
| Cristian Zendejas | 1st | 04:11 | 25   | GOOD   |
| Cristian Zendejas | 4th | 02:41 | 32   | GOOD   |

| KICKOFFS          | No.  | Yard | s  | Avg  | тв | OB    |
|-------------------|------|------|----|------|----|-------|
| Logan Tyler       | 8    | 519  |    | 64.9 | 5  | 0     |
| ALL-PURPOSE       | Rush | Rcv  | KR | PR   | IR | Total |
| Ricky Pearsall    | 0    | 132  | 0  | 0    | 0  | 132   |
| Rachaad White     | 69   | 38   | 0  | 0    | 0  | 107   |
| DeaMonte Trayanum | 67   | 1    | 0  | 0    | 0  | 68    |
| Curtis Hodges     | 0    | 57   | 0  | 0    | 0  | 57    |

FUMBLES

Arizona St. - D.J. Taylor 1-1

UCLA - TEAM 1-1

## UCLA

| RUSHING                 |               | N   | o.  | Ga         | ain | L     | oss  | Ne  | et   | TD | Lç   | I   | Avg   |
|-------------------------|---------------|-----|-----|------------|-----|-------|------|-----|------|----|------|-----|-------|
| Dorian Thompson-Robinso | n             | 1   | 9   | 1          | 17  |       | 21   | 96  | 3    | 0  | 35   | 5   | 5.1   |
| Zach Charbonnet         |               | 2   | 21  | 9          | 3   |       | 4    | 89  | 9    | 0  | 21   |     | 4.2   |
| Brittain Brown          |               | 1   | 1   | 3          | 4   |       | 1    | 33  | 3    | 1  | 8    |     | 3.0   |
| TEAM                    |               |     | 1   | (          | C   | 18    |      | -18 | 8    | 0  | 0    |     | -18.0 |
| 1                       | <b>Fotals</b> | : 5 | 52  | 24         | 44  |       | 44   | 20  | 0    | 1  | 35   | ;   | 3.8   |
| PASSING                 |               |     | (   | C-A        | -1  |       | Yds  | Т   | D    | Lo | ong  | S   | ack   |
| Dorian Thompson-Robinso |               | 2   | 1-3 | 2-0        |     | 235   |      | 1   | ;    | 31 |      | 4   |       |
|                         | Tota          | ls: | 2   | 1-3        | 2-0 |       | 235  | •   | 1    | 4  | 31   |     | 4     |
| RECEIVING               |               |     | TA  | ١R         | No  | -     | Yard | ls  | YA   | ١C | TD   | L   | .ong  |
| Greg Dulcich            |               |     | 1   | 0          | 9   |       | 136  | 6   | 1    | 8  | 0    |     | 31    |
| Kyle Philips            |               |     | 9   | 9          | 6   |       | 58   |     | 2    | 3  | 1    |     | 24    |
| Chase Cota              |               |     | 5   | 5          | 4   |       | 36   |     | 5    |    | 0    |     | 14    |
| Zach Charbonnet         |               |     |     | 3          | 2   |       | 5    |     | 10   |    | 0    |     | 5     |
| Michael Ezeike          |               |     | 1   | 1          | 0   |       | 0    |     | (    | )  | 0    |     | 0     |
| Kam Brown               |               |     | 4   | 1          | 0   |       | 0    |     | (    | )  | 0    |     | 0     |
|                         | Tota          | ls: | 3   | 2          | 21  |       | 23   | 5   | 5    | 6  | 1    |     | 31    |
| PUNTING                 |               |     | No  | <b>)</b> . | Yds | s     | Avç  | J   | Lo   | ng | In2  | 0   | тв    |
| Luke Akers              |               |     | 2   | 2          | 72  | 2     | 36.0 | )   | 4    | 9  | 1    |     | 0     |
|                         | Tota          | ls: | 2   | 2          | 72  | 2     | 36.0 | )   | 4    | 9  | 1    |     | 0     |
| RETURNS                 | I             | Pun | t   |            |     | Kicko |      | off |      |    | Inte | rce | pt    |
|                         | No            | Yds | 3 L | _g         | No  | 2     | Yds  | L   | g    | No | ) Y  | ds  | Lg    |
| Kyle Philips            | 1             | 1   |     | 1          | 0   |       | 0    |     | 0    | 0  |      | 0   | 0     |
| Kazmeir Allen           | 0             | 0   |     | 0          | 2   |       | 51   | 27  |      | 0  |      | 0   | 0     |
| Totals:                 | 1             | 1   |     | 1          | 2   |       | 51   | 2   | 27   | 0  | Τ    | 0   | 0     |
| FIELD GOALS             |               |     | G   | )tr        | 1   | Ti    | me   | C   | Dist |    | R    | esu | lt    |

| Kyle Philips            | 1 | 1 | 1    | 0  | 0   | 0    | 0   | 0    | 0     |  |
|-------------------------|---|---|------|----|-----|------|-----|------|-------|--|
| Kazmeir Allen           | 0 | 0 | 0    | 2  | 51  | 27   | 0   | 0    | 0     |  |
| Totals:                 | 1 | 1 | 1    | 2  | 51  | 27   | 0   | 0    | 0     |  |
| FIELD GOALS             |   |   | Qtr  | Ti | me  | Dist |     | Res  | ult   |  |
| Nicholas Barr-Mira      |   |   | 1st  | 10 | :40 | 48   |     | GO   | OD    |  |
| Nicholas Barr-Mira      |   |   | 2nd  | 03 | :51 | 21   |     | GO   | OD    |  |
| Nicholas Barr-Mira      |   |   | 2nd  | 00 | :00 | 26   |     | GO   | OD    |  |
| Nicholas Barr-Mira      |   |   | 3rd  | 07 | :09 | 47   |     | MISS | SED   |  |
| KICKOFFS                |   |   | No.  | Ya | rds | Avg  | ר ו | В    | OB    |  |
| RJ Lopez                |   |   | 5    | 32 | 25  | 65.0 | )   | 2    | 0     |  |
| ALL-PURPOSE             |   | Ī | Rush | Rc | v K | R P  | RI  | R    | Total |  |
| Greg Dulcich            |   |   | 0    | 13 | 6 0 | C    | )   | 0    | 136   |  |
| Dorian Thompson-Robinso | n |   | 96   | 0  | 0   | C    | )   | 0 96 |       |  |
| Zach Charbonnet         |   |   | 89   | 5  | 0   | C    | )   | 0 94 |       |  |
| Kyle Philips            |   |   | 0    | 58 | 0   | 1    |     | 0    | 59    |  |





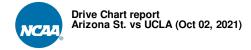
# FULL GAME ARIZONA ST.

| # Name                | Solo     | Ast | Total | Sacks-Yds | TFL-Yds | FF | FR-Yds | Int-Yds | BrUp | Blks | QBH |
|-----------------------|----------|-----|-------|-----------|---------|----|--------|---------|------|------|-----|
| 34 Kyle Soelle        | 5        | 7   | 12    | 0.0-0     | 0.0-0   | 0  | 0-0    | 0-0     | 0    | 0    | 0   |
| 2 Deandre Pierce      | 7        | 2   | 9     | 0.0-0     | 0.0-0   | 0  | 0-0    | 0-0     | 0    | 0    | 0   |
| 20 Darien Butler      | 4        | 5   | 9     | 0.0-0     | 2.0-5   | 0  | 0-0    | 0-0     | 1    | 0    | 0   |
| 0 Jack Jones          | 7        | 1   | 8     | 0.0-0     | 0.0-0   | 0  | 0-0    | 0-0     | 0    | 0    | 0   |
| 98 D.J. Davidson      | 2        | 5   | 7     | 0.0-0     | 0.0-0   | 0  | 0-0    | 0-0     | 0    | 0    | 0   |
| 9 Eric Gentry         | 5        | 0   | 5     | 0.0-0     | 1.0-1   | 0  | 0-0    | 0-0     | 0    | 0    | 0   |
| 55 Omarr Norman-Lott  | 2        | 3   | 5     | 0.0-0     | 0.0-0   | 0  | 0-0    | 0-0     | 0    | 0    | 0   |
| 97 Shannon Forman     | 0        | 5   | 5     | 0.0-0     | 0.0-0   | 0  | 0-0    | 0-0     | 0    | 0    | 0   |
| 24 Chase Lucas        | 4        | 0   | 4     | 0.0-0     | 0.0-0   | 0  | 0-0    | 0-0     | 0    | 0    | 0   |
| 12 Kejuan Markham     | 2        | 2   | 4     | 0.0-0     | 0.0-0   | 0  | 0-0    | 0-0     | 0    | 0    | 0   |
| 96 Anthonie Cooper    | 2        | 2   | 4     | 2.0-8     | 2.0-8   | 0  | 0-0    | 0-0     | 0    | 0    | 0   |
| 8 Merlin Robertson    | 1        | 3   | 4     | 0.0-0     | 0.0-0   | 0  | 0-0    | 0-0     | 0    | 0    | 0   |
| 7 Timarcus Davis      | 2        | 0   | 2     | 0.0-0     | 0.0-0   | 0  | 0-0    | 0-0     | 0    | 0    | 0   |
| 41 Tyler Johnson      | 1        | 1   | 2     | 0.0-0     | 0.0-0   | 0  | 0-0    | 0-0     | 0    | 0    | 0   |
| 26 T Lee              | 1        | 1   | 2     | 0.0-0     | 0.0-0   | 0  | 0-0    | 0-0     | 0    | 0    | 0   |
| 1 Jordan Clark        | 1        | 1   | 2     | 0.0-0     | 0.0-0   | 0  | 0-0    | 0-0     | 0    | 0    | 0   |
| 14 Stanley Lambert    | 1        | 1   | 2     | 1.0-9     | 1.0-9   | 0  | 0-0    | 0-0     | 0    | 0    | 0   |
| 58 Joe Moore          | 0        | 2   | 2     | 0.0-0     | 0.0-0   | 0  | 0-0    | 0-0     | 0    | 0    | 0   |
| 35 B.J. Green         | 1        | 0   | 1     | 1.0-3     | 1.0-3   | 0  | 0-0    | 0-0     | 0    | 0    | 0   |
| 48 Vincent Granatelli | 0        | 1   | 1     | 0.0-0     | 0.0-0   | 0  | 0-0    | 0-0     | 0    | 0    | 0   |
| 32 Ed Woods           | 0        | 1   | 1     | 0.0-0     | 0.0-0   | 0  | 0-0    | 0-0     | 0    | 0    | 0   |
| 44 T.J. Pesefea       | 0        | 1   | 1     | 0.0-0     | 0.0-0   | 0  | 0-0    | 0-0     | 1    | 0    | 0   |
| 25 Macen Williams     | 0        | 0   | 0     | 0.0-0     | 0.0-0   | 0  | 0-0    | 0-0     | 1    | 0    | 0   |
| 91 Michael Matus      | 0        | 0   | 0     | 0.0-0     | 0.0-0   | 0  | 1-0    | 0-0     | 0    | 0    | 0   |
| T                     | otals 48 | 44  | 92    | 4.0-20    | 7.0-26  | 0  | 1-0    | 0-0     | 3    | 0    | 0   |

# UCLA

| # Name                |        | Solo | Ast | Total | Sacks-Yds | TFL-Yds | FF | FR-Yds | Int-Yds | BrUp | Blks | QBH |
|-----------------------|--------|------|-----|-------|-----------|---------|----|--------|---------|------|------|-----|
| 15 Jordan Genmark Hea | ath    | 3    | 2   | 5     | 0.0-0     | 0.0-0   | 0  | 0-0    | 0-0     | 1    | 0    | 0   |
| 24 Qwuantrezz Knight  |        | 2    | 3   | 5     | 0.0-0     | 1.0-1   | 0  | 0-0    | 0-0     | 0    | 0    | 0   |
| 33 Bo Calvert         |        | 2    | 3   | 5     | 0.0-0     | 1.0-4   | 0  | 0-0    | 0-0     | 0    | 0    | 0   |
| 12 Martell Irby       |        | 4    | 0   | 4     | 0.0-0     | 0.0-0   | 0  | 0-0    | 0-0     | 0    | 0    | 0   |
| 91 Otito Ogbonnia     |        | 3    | 1   | 4     | 0.0-0     | 0.0-0   | 0  | 0-0    | 0-0     | 0    | 0    | 0   |
| 45 Mitchell Agude     |        | 1    | 3   | 4     | 0.0-0     | 0.5-0   | 0  | 0-0    | 0-0     | 1    | 0    | 0   |
| 19 Alex Johnson       |        | 3    | 0   | 3     | 0.0-0     | 0.0-0   | 0  | 0-0    | 0-0     | 0    | 0    | 0   |
| 20 Kain Medrano       |        | 2    | 1   | 3     | 0.0-0     | 0.0-0   | 0  | 1-0    | 0-0     | 0    | 0    | 0   |
| 3 Cameron Johnson     |        | 1    | 2   | 3     | 0.0-0     | 0.0-0   | 0  | 0-0    | 0-0     | 0    | 0    | 0   |
| 4 Stephan Blaylock    |        | 2    | 0   | 2     | 0.0-0     | 0.0-0   | 0  | 0-0    | 0-0     | 0    | 0    | 0   |
| 10 Ale Kaho           |        | 0    | 2   | 2     | 0.0-0     | 0.5-1   | 0  | 0-0    | 0-0     | 0    | 0    | 0   |
| 58 Datona Jackson     |        | 1    | 0   | 1     | 0.0-0     | 0.0-0   | 0  | 0-0    | 0-0     | 0    | 0    | 0   |
| 7 Mo Osling III       |        | 1    | 0   | 1     | 0.0-0     | 0.0-0   | 0  | 0-0    | 0-0     | 0    | 0    | 0   |
| 21 JonJon Vaughns     |        | 1    | 0   | 1     | 0.0-0     | 0.0-0   | 0  | 0-0    | 0-0     | 0    | 0    | 0   |
| 22 Obi Eboh           |        | 1    | 0   | 1     | 0.0-0     | 0.0-0   | 0  | 0-0    | 0-0     | 0    | 0    | 0   |
| 14 DJ Warnell         |        | 1    | 0   | 1     | 0.0-0     | 0.0-0   | 0  | 0-0    | 0-0     | 0    | 0    | 0   |
| 40 Caleb Johnson      |        | 0    | 1   | 1     | 0.0-0     | 0.0-0   | 0  | 0-0    | 0-0     | 0    | 0    | 0   |
| 35 Carl Jones, Jr.    |        | 0    | 1   | 1     | 0.0-0     | 0.0-0   | 0  | 0-0    | 0-0     | 0    | 0    | 0   |
| 26 Devin Kirkwood     |        | 0    | 1   | 1     | 0.0-0     | 0.0-0   | 0  | 0-0    | 0-0     | 0    | 0    | 0   |
|                       | Totals | 28   | 20  | 48    | 0.0-0     | 3.0-6   | 0  | 1-0    | 0-0     | 2    | 0    | 0   |





# ARIZONA ST.

|            |              |       | Driv  | ve Started |   |       | Drive En | ded         | Cons     | umed  |
|------------|--------------|-------|-------|------------|---|-------|----------|-------------|----------|-------|
| Team       | Qtr          | Spot  | Time  | Ob         | tained  | Spot  | Time     | How lost    | PI - Yds | TOP   |
| ASU        | 1st          | ASU12 | 10:34 | K          | ickoff  | ASU37 | 08:17    | Punt        | 4 - 25   | 02:17 |
| ASU        |              | UCL27 | 06:31 | Fu         | umble   | UCL07 | 04:11    | *FIELD GOAL | 6 - 20   | 02:20 |
| ASU        | 2nd          | ASU25 | 14:57 | K          | ickoff  | UCL00 | 11:59    | *TOUCHDOWN  | 7 - 75   | 02:58 |
| ASU        |              | ASU17 | 09:58 | K          | ickoff  | UCL00 | 08:26    | *TOUCHDOWN  | 4 - 83   | 01:32 |
| ASU        |              | ASU25 | 03:51 | K          | ickoff  | UCL00 | 02:44    | *TOUCHDOWN  | 3 - 75   | 01:07 |
| ASU        | 3rd          | ASU25 | 15:00 | K          | ickoff  | UCL00 | 13:32    | *TOUCHDOWN  | 5 - 75   | 01:28 |
| ASU        |              | ASU45 | 12:02 | F          | Punt  | UCL48 | 10:38    | Punt        | 3 - 7    | 01:24 |
| ASU        |              | ASU29 | 07:09 | FieldG     | oalMissed                                       | ASU33 | 05:03    | Punt        | 3 - 4    | 02:06 |
| ASU        | 4th          | ASU04 | 13:35 | D          | owns  | UCL00 | 06:43    | *TOUCHDOWN  | 11 - 96  | 06:52 |
| ASU        |              | UCL25 | 04:35 | D          | owns  | UCL14 | 02:41    | *FIELD GOAL | 6 - 11   | 01:54 |
| ASU        |              | UCL26 | 01:09 | D          | owns  |       |          |             | 24       | 00:00 |
| Arizona S  | St.          |       |       | Q1         | Q2  | Q3    | Q4       | H1          | H2       | Total |
| Time of po | ossession    |       |       | 04:43      | 05:42   | 04:58 | 08:46    | 10:25       | 13:44    | 24:09 |
| 3rd down   | conversion   | S     |       | 0-2        | 3-3   | 0-2   | 2-3      | 3-5         | 2-5      | 5-10  |
| Average fi | ield positio | n     |       | ASU43      | position ASU43 ASU22 ASU33 UCL49 ASU30 ASU42 AS |       | ASU37    |             |          |       |

0-0

0-0

0-0

0-0

0-0

0-0

0-0

# UCLA

4th down conversions

|            |          |       | Drive Sta | arted    |       | Drive Ended |       |       |             | Consu    | med   |
|------------|----------|-------|-----------|----------|-------|-------------|-------|-------|-------------|----------|-------|
| Team       | Qtr      | Spot  | Time      | Obtained | S     | pot         | Time  |       | How lost    | PI - Yds | TOP   |
| UCL        | 1st      | UCL25 | 15:00     | Kickoff  | AS    | SU30        | 10:40 |       | *FIELD GOAL | 10 - 45  | 04:20 |
| UCL        |          | UCL25 | 08:17     | Punt     | UC    | CL27        | 06:31 |       | Fumble      | 4 - 2    | 01:46 |
| UCL        |          | UCL25 | 04:11     | Kickoff  | AS    | SU00        | 14:57 | ,     | TOUCHDOWN   | 12 - 75  | 04:14 |
| UCL        | 2nd      | UCL27 | 11:51     | Kickoff  | AS    | SU00        | 10:03 | ,     | TOUCHDOWN   | 6 - 73   | 01:48 |
| UCL        |          | UCL25 | 08:26     | Kickoff  | AS    | SU03        | 03:51 |       | *FIELD GOAL | 12 - 72  | 04:35 |
| UCL        |          | UCL25 | 02:38     | Kickoff  | UC    | CL41        | 00:04 |       | Punt        | 6 - 16   | 02:34 |
| UCL        |          | ASU08 | 00:04     | Punt     | AS    | SU08        | 00:00 |       | *FIELD GOAL | 1 - 0    | 00:04 |
| UCL        | 3rd      | UCL25 | 13:32     | Kickoff  | UC    | CL32        | 12:02 |       | Punt        | 3 - 7    | 01:30 |
| UCL        |          | UCL25 | 10:38     | Punt     | AS    | SU28        | 07:09 |       | Missed FG   | 9 - 47   | 03:29 |
| UCL        |          | UCL24 | 05:03     | Punt     | AS    | SU03        | 13:35 |       | Downs       | 13 - 73  | 06:28 |
| UCL        | 4th      | UCL25 | 06:43     | Kickoff  | UC    | CL25        | 04:35 |       | Downs       | 7 - 0    | 02:08 |
| UCL        |          | UCL25 | 02:41     | Kickoff  | UC    | CL26        | 01:09 |       | Downs       | 5 - 1    | 01:32 |
| UCLA       |          |       |           | Q1       | Q2    | Q           | 3     | Q4    | H1          | H2       | Total |
| Time of po | ssession |       |           | 10:17    | 09:18 | 10:         | 02    | 05:05 | 19:35       | 15:07    | 34:42 |

| Time of possession     | 10:17 | 09:18 | 10:02 | 05:05 | 19:35 | 15:07 | 34:42 |  |
|------------------------|-------|-------|-------|-------|-------|-------|-------|--|
| 3rd down conversions   | 3-6   | 2-5   | 3-6   | 1-3   | 5-11  | 4-9   | 9-20  |  |
| Average field position | UCL25 | UCL42 | UCL25 | UCL25 | UCL35 | UCL25 | UCL31 |  |
| 4th down conversions   | 1-1   | 1-1   | 0-1   | 0-2   | 2-2   | 0-3   | 2-5   |  |
|                        |       |       |       |       |       |       |       |  |





|      |     |       | Drive | Started         |       | Drive I | Consumed          |          |       |
|------|-----|-------|-------|-----------------|-------|---------|-------------------|----------|-------|
| Team | Qtr | Spot  | Time  | Obtained        | Spot  | Time    | How lost          | PI - Yds | TOP   |
| UCL  | 1st | UCL25 | 15:00 | Kickoff         | ASU30 | 10:40   | *FIELD GOAL       | 10 - 45  | 04:20 |
| ASU  |     | ASU12 | 10:34 | Kickoff         | ASU37 | 08:17   | Punt              | 4 - 25   | 02:17 |
| UCL  |     | UCL25 | 08:17 | Punt            | UCL27 | 06:31   | Fumble            | 4 - 2    | 01:46 |
| ASU  |     | UCL27 | 06:31 | Fumble          | UCL07 | 04:11   | *FIELD GOAL       | 6 - 20   | 02:20 |
| UCL  |     | UCL25 | 04:11 | Kickoff         | ASU00 | 14:57   | <b>*TOUCHDOWN</b> | 12 - 75  | 04:14 |
| ASU  | 2nd | ASU25 | 14:57 | Kickoff         | UCL00 | 11:59   | <b>*TOUCHDOWN</b> | 7 - 75   | 02:58 |
| UCL  |     | UCL27 | 11:51 | Kickoff         | ASU00 | 10:03   | <b>*TOUCHDOWN</b> | 6 - 73   | 01:48 |
| ASU  |     | ASU17 | 09:58 | Kickoff         | UCL00 | 08:26   | <b>*TOUCHDOWN</b> | 4 - 83   | 01:32 |
| UCL  |     | UCL25 | 08:26 | Kickoff         | ASU03 | 03:51   | *FIELD GOAL       | 12 - 72  | 04:35 |
| ASU  |     | ASU25 | 03:51 | Kickoff         | UCL00 | 02:44   | <b>*TOUCHDOWN</b> | 3 - 75   | 01:07 |
| UCL  |     | UCL25 | 02:38 | Kickoff         | UCL41 | 00:04   | Punt              | 6 - 16   | 02:34 |
| UCL  |     | ASU08 | 00:04 | Punt            | ASU08 | 00:00   | *FIELD GOAL       | 1 - 0    | 00:04 |
| ASU  | 3rd | ASU25 | 15:00 | Kickoff         | UCL00 | 13:32   | <b>*TOUCHDOWN</b> | 5 - 75   | 01:28 |
| UCL  |     | UCL25 | 13:32 | Kickoff         | UCL32 | 12:02   | Punt              | 3 - 7    | 01:30 |
| ASU  |     | ASU45 | 12:02 | Punt            | UCL48 | 10:38   | Punt              | 3 - 7    | 01:24 |
| UCL  |     | UCL25 | 10:38 | Punt            | ASU28 | 07:09   | Missed FG         | 9 - 47   | 03:29 |
| ASU  |     | ASU29 | 07:09 | FieldGoalMissed | ASU33 | 05:03   | Punt              | 3 - 4    | 02:06 |
| UCL  |     | UCL24 | 05:03 | Punt            | ASU03 | 13:35   | Downs             | 13 - 73  | 06:28 |
| ASU  | 4th | ASU04 | 13:35 | Downs           | UCL00 | 06:43   | <b>*TOUCHDOWN</b> | 11 - 96  | 06:52 |
| UCL  |     | UCL25 | 06:43 | Kickoff         | UCL25 | 04:35   | Downs             | 7 - 0    | 02:08 |
| ASU  |     | UCL25 | 04:35 | Downs           | UCL14 | 02:41   | *FIELD GOAL       | 6 - 11   | 01:54 |
| UCL  |     | UCL25 | 02:41 | Kickoff         | UCL26 | 01:09   | Downs             | 5 - 1    | 01:32 |
| ASU  |     | UCL26 | 01:09 | Downs           |       |         |                   | 24       | 00:00 |





# Participation report Arizona St. vs UCLA (Oct 02, 2021)

## ARIZONA ST.

|     |    |                     | •••= |    |                           |
|-----|----|---------------------|------|----|---------------------------|
| Pos | ## | OFFENSE             | Pos  | ## | OFFENSE                   |
| RB  | 3  | White, Rachaad      | WR   | 0  | Brown, Kam                |
| QB  | 5  | Daniels, Jayden     | QB   | 1  | Thompson-Robinson, Dorian |
| WR  | 6  | Bunkley-Shelton, LV | WR   | 2  | Philips, Kyle             |
| WR  | 19 | Pearsall, Ricky     | WR   | 23 | Cota, Chase               |
| WR  | 21 | Badger, Elijhah     | RB   | 24 | Charbonnet, Zach          |
| OL  | 61 | West, Dohnovan      | OL   | 57 | Gaines II, Jon            |
| OL  | 66 | Scott, Ben          | OL   | 62 | Clemens, Duke             |
| OL  | 70 | Hattis, Henry       | OL   | 65 | Grattan, Jr., Paul        |
| OL  | 74 | Diesch, Kellen      | OL   | 70 | Anderson, Alec            |
| OL  | 77 | Henderson, LaDarius | OL   | 74 | Rhyan, Sean               |
| TE  | 86 | Hodges, Curtis      | TE   | 85 | Dulcich, Greg             |
| Pos | ## | DEFENSE             | Pos  | ## | DEFENSE                   |
| DB  | 0  | Jones, Jack         | DB   | 3  | Johnson, Cameron          |
| DB  | 2  | Pierce, Deandre     | DB   | 4  | Blaylock, Stephan         |
| LB  | 8  | Robertson, Merlin   | LB   | 15 | Genmark Heath, Jordan     |
| DB  | 12 | Markham, Kejuan     | DB   | 22 | Eboh, Obi                 |
| LB  | 20 | Butler, Darien      | DB   | 24 | Knight, Qwuantrezz        |
| DB  | 24 | Lucas, Chase        | LB   | 33 | Calvert, Bo               |
| LB  | 34 | Soelle, Kyle        | DB   | 37 | Lake, Quentin             |
| DL  | 91 | Matus, Michael      | LB   | 40 | Johnson, Caleb            |
| DL  | 96 | Cooper, Anthonie    | LB   | 45 | Agude, Mitchell           |
| DL  | 97 | Forman, Shannon     | DL   | 58 | Jackson, Datona           |
| DL  | 98 | Davidson, D.J.      | DL   | 91 | Ogbonnia, Otito           |
|     |    |                     |      |    |                           |

UCLA

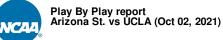
### Arizona St.

1-Trayanum, DeaMonte, 1-Clark, Jordan, 2-Porter, Geordon, 4-Ngata, Daniyel, 6-Hill, Tommi, 7-Long, Ethan, 7-Davis, Timarcus, 8-Zendejas, Cristian, 9-Gentry, Eric, 12-Conyers, Jaylin, 14-Lambert, Stanley, 17-Tyler, Logan, 18-Soelle, Connor, 19-Harts, Willie, 21-Regan, R.J., 22-Thompson, Bryan, 23-Banks, Jordan, 25-Williams, Macen, 26-Lee, T, 28-Shaffer, Will, 29-Taylor, D.J., 31-Boyd III, Jean, 32-Woods, Ed, 35-Green, B.J., 38-Czaplicki, Eddie, 39-Hart, George, 41-Johnson, Tyler, 44-Pesefea, T.J., 44-Hatch, Case, 48-Granatelli, Vincent, 55-Norman-Lott, Omarr, 58-Moore, Joe, 76-Lovell, Spencer, 82-Johnson, Andre, 87-Stivers, John, 93-Dickerson, Erik, 94-Stephens, Corey, 99-Stansbury, Gharin

#### UCLA

0-Sellers, Damian, 1-Shaw, Jay, 2-Barr-Mira, Nicholas, 4-Garbers, Ethan, 7-Yankoff, Colson, 7-Osling III, Mo, 10-Kaho, Ale, 12-Sykes, Matt, 12-Irby, Martell, 14-Warnell, DJ, 14-Norwood, Josiah, 17-Loya, Logan, 17-Hogan, Parker, 18-Lewis, Keontez, 19-Johnson, Alex, 19-Allen, Kazmeir, 20-Medrano, Kain, 20-Justice, DJ, 21-Vaughns, JonJon, 26-Kirkwood, Devin, 28-Churchwell III, Kenny, 28-Brown, Brittain, 30-Guidry, Elisha, 35-Jones, Jr., Carl, 47-Pitts, Shea, 48-Price, Joquarri, 50-Manoa, Tyler, 51-Landherr IV, Jack, 52-Trojan, Jeremiah, 54-Carlin, Josh, 56-Mafi, Atonio, 78-Gramlick, Lucas, 83-Priebe, David, 86-Ezeike, Michael, 93-Toia, Jay, 93-Lopez, RJ, 97-Isibor, Odua, 98-Savea, Tiaoalii, 99-Akers, Luke





Summary

Arizona St. UCLA Score

3 3 Poss

04:43 10:17 R

0 4 Ρ

1 3 Х

1 0 Т

2 7

POWERED BY genius sports

3rd

0-2 2-5 4td

0-0 1-1 Rushing

5-20 18-60 Passing

2-4-0-26

4-6-0-59

Penalties

2-10 1-9

# 1st Quarter

|               | 1st Quarter   |    |
|---------------|---|----|
| Arizona St. w | vins toss and defers; UCL will receive; ASU will defend North end-zone.   |    |
|               | #17 L.Tyler kickoff 65 yards to the UCL00, Touchback.   |    |
|               | starts at 15:00   |    |
| 2-3 UCL32     | 2 #24 Z.Charbonnet rush for 2 yards gain to the UCL34 (#97 S.Forman; #34 K.Soelle).   |    |
| 3-1 UCL34     | # #1 D.Thompson-Robinson rush for 3 yards gain to the UCL37 (#2 D.Pierce), 1ST DOWN.  | R1 |
| 1-10 UCL37    | <sup>2</sup> / <sup>2</sup> #1 D.Thompson-Robinson rush for 7 yards gain to the UCL44 (#34 K.Soelle).   |    |
| 2-3 UCL44     | #24 Z.Charbonnet rush for 4 yards gain to the UCL48 (#98 D.Davidson; #12 K.Markham), 1ST DOWN.  | R2 |
|               | (12:34) Timeout by UCL.<br>#1 D.Thompson-Robinson pass complete to #85 G.Dulcich for 15 yards to the ASU37 (#12 K.Markham), 1ST DOWN.                               | P3 |
| 1-10 00L40    | <sup>7</sup> #24 Z.Charbonnet rush for 5 yards gain to the ASU32 (#96 A.Cooper; #98 D.Davidson).  | гэ |
| 2-5 ASU32     | 2 #1 D.Thompson-Robinson rush for 2 yards gain to the ASU30 (#55 O.Norman-Lott).  |    |
| 3-3 ASU30     | <ul> <li>#1 D.Thompson-Robinson pass incomplete to #2 K.Philips.</li> </ul>   |    |
|               | #2 N.Barr-Mira field goal attempt from 48 yards GOOD, clock 10:40.  |    |
|               | Arizona St. 0, UCLA 3.  |    |
|               | 10 plays, 45 yards, 04:20   |    |
| Arizona St    | #93 R.Lopez kickoff 65 yards to the ASU00 #29 D.Taylor return 12 yards to the ASU12 (#12 M.Irby).   |    |
|               | drive starts at 10:34<br>2 #5 J.Daniels pass complete to #3 R.White for 19 yards to the ASU31 (#3 C.Johnson; #24 Q.Knight), 1ST DOWN.                               | P1 |
|               | #5 J.Daniels pass incomplete.   | ΓI |
| 2-10 ASU31    | #3 R.White rush for 4 yards gain to the ASU35 (#40 C.Johnson; #24 Q.Knight).  |    |
|               | PENALTY ASU Illegal Substitution 5 yards from ASU35 to ASU30. NO PLAY.  |    |
| 3-11 ASU30    | #5 J.Daniels pass complete to #86 C.Hodges for 7 yards to the ASU37 (#3 C.Johnson; #15 J.Genmark Heath).  |    |
| 4-4 ASU37     | ' #38 E.Czaplicki punt 38 yards to the UCL25 fair catch by #2 K.Philips at UCL25.   |    |
| LICI A drive  | 4 plays, 25 yards, 02:17<br>starts at 08:17   |    |
|               | i #1 D.Thompson-Robinson pass complete to #2 K.Philips for 11 yards to the UCL36 (#2 D.Pierce), 1ST DOWN.   | P4 |
| 1-10 UCL36    | #1 D.Thompson-Robinson rush for 2 yards gain to the UCL38 (#8 M.Robertson).   |    |
|               | #1 D.Thompson-Robinson rush for 7 yards gain to the UCL45 (#98 D.Davidson).   |    |
| 3-1 UCL45     | UCLA rush for 18 yards loss to the UCL27 fumbled by UCLA at UCL27 recovered by ASU #91 M.Matus at UCL27, End Of   |    |
|               | Play.   |    |
| Arizona St    | drive starts at 06:31   |    |
|               | <sup>7</sup> #1 D.Trayanum rush for 4 yards gain to the UCL23 (#58 D.Jackson).  |    |
|               | #1 D.Trayanum rush for 5 yards gain to the UCL18 (#4 S.Blaylock), out of bounds PENALTY UCL Personal Foul (#15  | X2 |
|               | J.Genmark Heath) 9 yards from UCL18 to UCL09, 1ST DOWN.   |    |
| 1-G UCL09     | #1 D.Trayanum rush for 8 yards gain to the UCL01 (#33 B.Calvert).   |    |
| 2-G UCL01     | #1 D.Trayanum rush for 1 yard loss to the UCL02 (#24 Q.Knight).   |    |
|               | PENALTY ASU False Start (#70 H.Hattis) 5 yards from UCL02 to UCL07. NO PLAY.  |    |
|               | / #5 J.Daniels pass incomplete to #22 B.Thompson broken up by #15 J.Genmark Heath.  |    |
| 4-G UCL0/     | / #8 C.Zendejas field goal attempt from 25 yards GOOD, clock 04:11.   | i  |
|               | Arizona St. 3, UCLA 3.  |    |
|               | <i>6 plays, 20 yards, 02:20</i><br>#17 L.Tyler kickoff 65 yards to the UCL00, Touchback.  |    |
| UCLA drive    | starts at 04:11   |    |
|               | i #28 B.Brown rush for 4 yards gain to the UCL29 (#41 T.Johnson).   |    |
|               | #1 D.Thompson-Robinson pass complete to #85 G.Dulcich for 26 yards to the ASU45 (#0 J.Jones), out of bounds, 1ST  | P5 |
|               | DOWN.   |    |
| 1-10 ASU45    | #28 B.Brown rush for 3 yards gain to the ASU42 (#97 S.Forman; #34 K.Soelle).  |    |
|               | 2 #28 B.Brown rush for 3 yards gain to the ASU39 (#0 J.Jones), out of bounds.   |    |
|               | #1 D.Thompson-Robinson pass incomplete to #85 G.Dulcich broken up by #20 D.Butler. #1 D.Thompson Robinson rule for 8 words gain to the ASU21 (#0.1 Japan). 1ST DOWN | De |
|               | #1 D.Thompson-Robinson rush for 8 yards gain to the ASU31 (#0 J.Jones), 1ST DOWN.<br>#24 Z.Charbonnet rush for 0 yards to the ASU31 (#20 D.Butler).                 | R6 |
|               | #24 Z.Charbonnet rush for 6 yards gain to the ASU25 (#98 D.Davidson).   |    |
|               | <sup>2</sup> #24 Z.Charbonnet rush for 21 yards gain to the ASU04 (#2 D.Pierce), 1ST DOWN, PENALTY ASU Illegal Substitution   | R7 |
|               | declined ASU Offside declined.  |    |
| 1-G ASU04     | #24 Z.Charbonnet rush for 1 yard gain to the ASU03 (#20 D.Butler; #58 J.Moore).   |    |
| 2-G ASU03     | #24 Z.Charbonnet rush for 0 yards to the ASU03 (#20 D.Butler; #34 K.Soelle).  |    |
|               |   |    |
| Summory       | Time 1st Downs Conversions  | ~~ |

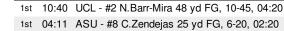


| FIRST QUARTER              | ASU    | UCL    |
|----------------------------|--------|--------|
| Score                      | 3      | 3      |
| FIRST DOWNS                | 2      | 7      |
| RUSHES-YARDS (NET)         | 5-20   | 18-60  |
| PASSING YDS (NET)          | 26     | 59     |
| Passes Cmp-Att-Int         | 2-4-0  | 4-6-0  |
| TOTAL OFFENSE PLAYS-YARDS  | 9-46   | 24-119 |
| Fumble Returns-Yards       | 0-0    | 0-0    |
| Punt Returns-Yards         | 0-0    | 0-0    |
| Kickoff Returns-Yards      | 1-12   | 0-0    |
| Interception Returns-Yards | 0-0    | 0-0    |
| Punts (Number-Avg)         | 1-38.0 | 0-0.0  |
| Fumbles-Lost               | 0-0    | 1-1    |
| Penalties-Yards            | 2-10   | 1-9    |
| Possession Time            | 04:43  | 10:17  |
| Third-Down Conversions     | 0 of 2 | 2 of 5 |
| Fourth-Down Conversions    | 0 of 0 | 1 of 1 |
| Red-Zone Scores-Chances    | 1-1    | 1-1    |
| ARIZONA ST.                | UCLA   |        |
|                            |        |        |

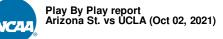
| Rushing           | No. | Gain | Loss | Net | TD | Lg | Avg |
|-------------------|-----|------|------|-----|----|----|-----|
| DeaMonte Trayanum | 4   | 17   | 1    | 16  | 0  | 8  | 4.0 |
| Rachaad White     | 1   | 4    | 0    | 4   | 0  | 4  | 4.0 |

| Passing             | C-A-I | Y       | ds T  | D Lo | ng   | Sack |  |
|---------------------|-------|---------|-------|------|------|------|--|
| Jayden Daniels      | 2-4-0 | 2       | 26 C  | ) 1  | 9    | 0    |  |
| Receiving           | TAR   | No.     | Yards | YAC  | TD   | Long |  |
| Rachaad White       | 1     | 1       | 19    | 24   | 0    | 19   |  |
| Curtis Hodges       | 1     | 1       | 7     | 1    | 0    | 7    |  |
| Bryan Thompson      | 1     | 0       | 0     | 0    | 0    | 0    |  |
| Punting             | No.   | Yds     | Avg   | Long | In20 | ТВ   |  |
| Eddie Czaplicki     | 1     | 38 38.0 |       | 38   | 0    | 0    |  |
| Punt Returns        | No.   |         | Yards | TD   | L    | Long |  |
| Kick Returns        | No.   |         | Yards | TD   | L    | Long |  |
| D.J. Taylor         | 1     |         | 12    | 0    |      | 12   |  |
| Tackles             | UA-A  |         | Total | Sack | s    | TFL  |  |
| Kyle Soelle         | 1-4   |         | 5     | 0.0  |      | 0.0  |  |
| D.J. Davidson       | 2-2   |         | 4     | 0.0  |      | 0.0  |  |
| Jack Jones          | 3-1   |         | 4     | 0.0  |      | 0.0  |  |
| Darien Butler       | 1-2   |         | 3     | 0.0  | 0.0  |      |  |
| Qtr Time Scoring Pl | ay    |         |       |      |      |      |  |

| 0                   | 010   |            |            |       |      | 011  |     |       |  |
|---------------------|-------|------------|------------|-------|------|------|-----|-------|--|
|                     |       |            |            |       | 1-1  |      |     |       |  |
|                     |       | I          | UCLA       |       |      |      |     |       |  |
| Rushing             |       | No.        | Gain       | Loss  | Net  | TD   | Lg  | Avg   |  |
| Zach Charbonnet     |       | 8          | 39         | 0     | 39   | 0    | 21  | 4.9   |  |
| Dorian Thompson-Rob | inson | 6          | 29         | 0     | 29   | 0    | 8   | 4.8   |  |
| Brittain Brown      |       | 3          | 10         | 0     | 10   | 0    | 4   | 3.3   |  |
| TEAM                |       | 1          | 0          | 18    | -18  | 0    | 0   | -18.0 |  |
| Passing             |       | C-A        | <b>\-I</b> | Yds   | TD   | Lon  | g   | Sack  |  |
| Dorian Thompson-Rob | inson | 4-6        | -0         | 59    | 0    | 26   |     | 0     |  |
| Receiving           | TAF   | 1          | No.        | Yards | YAC  | Т    | D   | Long  |  |
| Greg Dulcich        | 4     |            | 3          | 48    | 12   |      | 0   | 26    |  |
| Kyle Philips        | 2     |            | 1          | 11    | 8    |      | 0   | 11    |  |
|                     |       |            |            |       |      |      |     |       |  |
| Punting             | No.   | ١          | /ds        | Avg   | Long | I    | n20 | тв    |  |
|                     |       |            |            |       |      |      |     |       |  |
| Punt Returns        | No    | ).         | Y          | ards  | TC   | )    | L   | ong   |  |
| Kick Returns        | No    | ).         | Y          | ards  | TD   |      | L   | Long  |  |
|                     |       |            |            |       |      |      |     |       |  |
| Tackles             | U     | <b>A-A</b> | -          | Fotal | Sa   | icks |     | TFL   |  |
| Qwuantrezz Knight   | 1     | -2         |            | 3     | C    | 0.0  |     | 1.0   |  |
| Cameron Johnson     | 0     | -2         |            | 2     | C    | 0.0  |     | 0.0   |  |
| Bo Calvert          | 1     | -0         |            | 1     | C    | 0.0  |     | 0.0   |  |
| Caleb Johnson       | 0     | -1         |            | 1     | C    | 0.0  |     | 0.0   |  |
|                     |       |            |            |       |      |      |     | V-H   |  |
|                     |       |            |            |       |      |      |     | 0-3   |  |
|                     |       |            |            |       |      |      |     |       |  |
|                     |       |            |            |       |      |      |     | 3-3   |  |







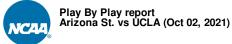
2nd Quarter

3-G ASU03 #1 D.Thompson-Robinson pass complete to #2 K.Philips for 3 yards to the ASU00 TOUCHDOWN, clock 14:57.

| 3-G ASU03 #1 D.Thompson-Robinson pass complete to #2 K.Philips for 3 yards to the ASU00 TOUCHDOWN, clock 14:57.<br>ASU03 #2 N.Barr-Mira kick attempt good.  |          |
|---|----------|
| ASO03 #2 N.Dari-Mira Rick attempt good.<br>Arizona St. 3, UCLA 10.  |          |
| 12 plays, 75 yards, 04:14   | <b>I</b> |
| #93 R.Lopez kickoff 65 yards to the ASU00 fair catch by #29 D.Taylor at ASU00.  |          |
| Arizona St. drive starts at 14:57<br>1-10 ASU25 #5 J.Daniels pass complete to #2 G.Porter for 47 yards to the UCL28, End Of Play, 1ST DOWN.   | P3       |
| 1-10 UCL28 #5 J.Daniels pass incomplete to #19 R.Pearsall.  | FJ       |
| 2-10 UCL28 #5 J.Daniels pass complete to #86 C.Hodges for 2 yards to the UCL26 (#12 M.Irby).  |          |
| 3-8 UCL26 #5 J.Daniels pass complete to #6 L.Bunkley-Shelton for 11 yards to the UCL15 (), out of bounds, 1ST DOWN.   | P4       |
| 1-10 UCL15 #5 J.Daniels pass complete to #19 R.Pearsall for 5 yards to the UCL10 (#15 J.Genmark Heath).   |          |
| <ul> <li>2-5 UCL10 #1 D.Trayanum rush for 4 yards gain to the UCL06 (#35 C.Jones, Jr.; #15 J.Genmark Heath).</li> <li>3-1 UCL06 #1 D.Trayanum rush for 6 yards gain to the UCL00 TOUCHDOWN, clock 11:59, 1ST DOWN.</li> </ul>                     | R5       |
| UCL03 #8 C.Zendejas kick attempt good.  |          |
| Arizona St. 10, UCLA 10.  |          |
| <i>7 plays, 75 yards, 02:58</i><br>#17 L.Tyler kickoff 65 yards to the UCL00 #19 K.Allen return 27 yards to the UCL27 (#12 K.Markham).  |          |
| UCLA drive starts at 11:51  |          |
| 1-10 UCL27 #1 D.Thompson-Robinson pass complete to #2 K.Philips for 24 yards to the ASU49 (#24 C.Lucas), 1ST DOWN.  | P8       |
| 1-10 ASU49 #1 D.Thompson-Robinson rush for 35 yards gain to the ASU14 (#0 J.Jones), 1ST DOWN.   | R9       |
| <ul> <li>1-10 ASU14 #28 B.Brown rush for 8 yards gain to the ASU06 (#7 T.Davis).</li> <li>2-2 ASU06 #28 B.Brown rush for 1 yard gain to the ASU05 (#8 M.Robertson; #97 S.Forman).</li> </ul>  |          |
| 3-1 ASU05 #1 D.Thompson-Robinson pass complete to #2 K.Philips for 4 yards to the ASU01, End Of Play, 1ST DOWN.   | P10      |
| 1-G ASU01 #28 B.Brown rush for 1 yard gain to the ASU00 TOUCHDOWN, clock 10:03.   | 1.10     |
| ASU03 #2 N.Barr-Mira kick attempt good.   |          |
| Arizona St. 10, UCLA 17.  |          |
| <i>6 plays, 73 yards, 01:48</i><br>#93 R.Lopez kickoff 65 yards to the ASU00 #29 D.Taylor return 17 yards to the ASU17 (#7 M.Osling III).   |          |
| Arizona St. drive starts at 09:58   |          |
| 1-10 ASU17 #5 J.Daniels rush for 7 yards gain to the ASU24 (#20 K.Medrano).   |          |
| <ul> <li>2-3 ASU24 #3 R.White rush for 2 yards gain to the ASU26 (#20 K.Medrano).</li> <li>3-1 ASU26 #3 R.White rush for 9 yards gain to the ASU35 (#24 Q.Knight), 1ST DOWN.</li> </ul>   | R6       |
| 1-10 ASU35 #5 J.Daniels pass complete to #19 R.Pearsall for 65 yards to the UCL00 TOUCHDOWN, clock 08:26, 1ST DOWN.   | P7       |
| UCL03 #8 C.Zendejas kick attempt good.  |          |
| Arizona St. 17, UCLA 17.  |          |
| <i>4 plays, 83 yards, 01:32</i><br>#17 L.Tyler kickoff 65 yards to the UCL00, Touchback.  |          |
| UCLA drive starts at 08:26  |          |
| 1-10 UCL25 #24 Z.Charbonnet rush for 2 yards gain to the UCL27 (#2 D.Pierce).   |          |
| <ul> <li>2-8 UCL27 PENALTY UCL False Start (#62 D.Clemens) 5 yards from UCL27 to UCL22. NO PLAY.</li> <li>2-13 UCL22 #24 Z.Charbonnet rush for 5 yards gain to the UCL27 (#12 K.Markham; #55 O.Norman-Lott), out of bounds.</li> </ul>            |          |
| 3-8 UCL27 #1 D.Thompson-Robinson pass incomplete to #0 K.Brown PENALTY ASU Pass Interference (#24 C.Lucas) 15 yards from  | X11      |
| UCL27 to UCL42, 1ST DOWN. NO PLAY.  |          |
| 1-10 UCL42 #1 D.Thompson-Robinson pass incomplete to #86 M.Ezeike.  |          |
| <ul> <li>2-10 UCL42 #1 D.Thompson-Robinson pass complete to #24 Z.Charbonnet for 5 yards to the UCL47 (#58 J.Moore; #20 D.Butler).</li> <li>3-5 UCL47 #1 D.Thompson-Robinson pass incomplete to #0 K.Brown broken up by #44 T.Pesefea.</li> </ul> |          |
| 4-5 UCL47 #99 L.Akers punt 39 yards to the ASU14 fair catch by #29 D.Taylor at ASU14 PENALTY ASU Illegal Substitution 4 yards   |          |
| from UCL47 to ASU49. NO PLAY.   |          |
| 4-1 ASU49 #24 Z.Charbonnet rush for 3 yards gain to the ASU46 (#34 K.Soelle), 1ST DOWN.   | R12      |
| 1-10 ASU46 #1 D.Thompson-Robinson pass complete to #23 C.Cota for 11 yards to the ASU35 (#7 T.Davis), 1ST DOWN.<br>(05:32) Timeout by ASU.  | P13      |
| 1-10 ASU35 #1 D.Thompson-Robinson pass complete to #85 G.Dulcich for 31 yards to the ASU04 (#2 D.Pierce), 1ST DOWN.   | P14      |
| 1-G ASU04 #24 Z.Charbonnet rush for 4 yards loss to the ASU08 (#20 D.Butler).   |          |
| 2-G ASU08 #1 D.Thompson-Robinson pass complete to #2 K.Philips for 5 yards to the ASU03 (#24 C.Lucas).  |          |
| <ul> <li>3-G ASU03 #1 D.Thompson-Robinson pass incomplete to #2 K.Philips.</li> <li>4-G ASU03 #2 N.Barr-Mira field goal attempt from 21 yards GOOD, clock 03:51.</li> </ul>   |          |
| Arizona St. 17, UCLA 20.  |          |
| 12 plays, 72 yards, 04:35   |          |
| #93 R.Lopez kickoff 65 yards to the ASU00, Touchback.<br>Arizona St. drive starts at 03:51  |          |
| 1-10 ASU25 #1 D.Trayanum rush for 8 yards gain to the ASU33 (#4 S.Blaylock).  |          |
| 2-2 ASU33 #1 D.Trayanum rush for 13 yards gain to the ASU46 (#15 J.Genmark Heath), 1ST DOWN.  | R8       |
| 1-10 ASU46 #5 J.Daniels pass complete to #19 R.Pearsall for 54 yards to the UCL00 TOUCHDOWN, clock 02:44, 1ST DOWN.   | P9       |
| UCL03 #8 C.Zendejas kick attempt good.<br>Arizona St. 24, UCLA 20.  |          |
| 3 plays, 75 yards, 01:07  |          |
| #17 L.Tyler kickoff 64 yards to the UCL01 #19 K.Allen return 24 yards to the UCL25 (#48 V.Granatelli; #32 E.Woods).   |          |
| UCLA drive starts at 02:38  |          |
| 1-10 UCL25 #1 D.Thompson-Robinson pass incomplete to #23 C.Cota broken up by #25 M.Williams.<br>2-10 UCL25 #28 B.Brown rush for 6 yards gain to the UCL31 (#20 D.Butler; #8 M.Robertson).   |          |
| 3-4 UCL31 #1 D.Thompson-Robinson pass complete to #85 G.Dulcich for 6 yards to the UCL37 (#24 C.Lucas), 1ST DOWN.   | P15      |
| 1-10 UCL37 #28 B.Brown rush for 3 yards gain to the UCL40 (#20 D.Butler).   |          |

1-10 UCL37 #28 B.Brown rush for 3 yards gain to the UCL40 (#20 D.Butler).
2-7 UCL40 #1 D.Thompson-Robinson rush for 19 yards gain to the ASU41, End Of Play PENALTY UCL Holding (#74 S.Rhyan) 11 yard

# POWERED BY genius sports



|      |       | from UCL40 to UCL29. NO PLAY.   |
|------|-------|---|
| 2-18 | UCL29 | #24 Z.Charbonnet rush for 1 yard gain to the UCL30 (#97 S.Forman; #34 K.Soelle).                                |
|      |       | (00:57) Timeout by ASU.   |
| 3-17 | UCL30 | #1 D.Thompson-Robinson pass complete to #2 K.Philips for 11 yards to the UCL41 (#34 K.Soelle).                  |
|      |       | (00:14) Timeout by UCL.   |
| 4-6  | UCL41 | #99 L.Akers punt 49 yards to the ASU10 muffed by #29 D.Taylor at ASU10 recovered by UCL #20 K.Medrano at ASU08, |
|      |       | End Of Play.  |

6 plays, 16 yards, 02:34

UCLA drive starts at 00:04

| 1-G | ASU08 #2 N.Barr-Mira field goal attempt from 26 yards GOOD, clock 00:00. |
|-----|--|
|     | Arizona St. 24, UCLA 23.   |
|     | 1 plays, 0 yards, 00:04  |

|             |       | Time  |   | 1st D | owns |   | Conve | ersions |         |            |           |
|-------------|-------|-------|---|-------|------|---|-------|---------|---------|------------|-----------|
| Summary     | Score | Poss  | R | Р     | Х    | Т | 3rd   | 4td     | Rushing | Passing    | Penalties |
| Arizona St. | 21    | 05:42 | 3 | 4     | 0    | 7 | 3-3   | 0-0     | 7-49    | 6-7-0-184  | 2-19      |
| UCLA        | 20    | 09:18 | 2 | 5     | 1    | 8 | 3-6   | 1-1     | 11-61   | 9-13-0-100 | 2-16      |





| SECOND QUARTER             | ASU    | UCL    |
|----------------------------|--------|--------|
| Score                      | 21     | 20     |
| FIRST DOWNS                | 7      | 8      |
| RUSHES-YARDS (NET)         | 7-49   | 11-61  |
| PASSING YDS (NET)          | 184    | 100    |
| Passes Cmp-Att-Int         | 6-7-0  | 9-13-0 |
| TOTAL OFFENSE PLAYS-YARDS  | 14-233 | 24-161 |
| Fumble Returns-Yards       | 0-0    | 0-0    |
| Punt Returns-Yards         | 12     | 0-0    |
| Kickoff Returns-Yards      | 1-17   | 2-51   |
| Interception Returns-Yards | 0-0    | 0-0    |
| Punts (Number-Avg)         | 0-0.0  | 1-49.0 |
| Fumbles-Lost               | 1-1    | 0-0    |
| Penalties-Yards            | 2-19   | 2-16   |
| Possession Time            | 05:42  | 09:18  |
| Third-Down Conversions     | 3 of 3 | 3 of 6 |
| Fourth-Down Conversions    | 0 of 0 | 1 of 1 |
| Red-Zone Scores-Chances    | 1-1    | 3-3    |
| ARIZONA ST.                | UCLA   |        |

#### ARIZONA ST.

| Rushing            | No.   | Gain | Loss  | Net  | TD   | Lg  | Avg  |
|--------------------|-------|------|-------|------|------|-----|------|
| DeaMonte Trayanum  | 4     | 31   | 0     | 31   | 1    | 13  | 7.8  |
| Rachaad White      | 2     | 11   | 0     | 11   | 0    | 9   | 5.5  |
| Jayden Daniels     | 1     | 7    | 0     | 7    | 0    | 7   | 7.0  |
| Passing            | C-A-I | Y    | ds    | TD   | Long |     | Sack |
| Jayden Daniels     | 6-7-0 | ) 1  | 84    | 2    | 65   |     | 0    |
| Receiving          | TAR   | No.  | Yards | s YA | К Т  | D   | Long |
| Ricky Pearsall     | 4     | 3    | 124   | ç    | )    | 2   | 65   |
| Geordon Porter     | 1     | 1    | 47    | C    | )    | 0   | 47   |
| LV Bunkley-Shelton | 1     | 1    | 11    | C    | )    | 0   | 11   |
| Curtis Hodges      | 1     | 1    | 2     | 4    | ŀ    | 0   | 2    |
| Punting            | No.   | Yds  | Ava   | Lor  | na l | n20 | тв   |

| Punt Returns   | No.  | Yards | TD    | Long |
|----------------|------|-------|-------|------|
| D.J. Taylor    | 1    | -2    | 0     | 0    |
| Kick Returns   | No.  | Yards | TD    | Long |
| D.J. Taylor    | 1    | 17    | 0     | 17   |
| Tackles        | UA-A | Total | Sacks | TFL  |
| Darien Butler  | 2-2  | 4     | 0.0   | 1.0  |
| Chase Lucas    | 3-0  | 3     | 0.0   | 0.0  |
| Kyle Soelle    | 2-1  | 3     | 0.0   | 0.0  |
| Deandre Pierce | 2-0  | 2     | 0.0   | 0.0  |

| Rushing                  | No. | Gain | Loss  | Net  | TD   | Lg | Avg  |
|--------------------------|-----|------|-------|------|------|----|------|
| Dorian Thompson-Robinson | 1   | 35   | 0     | 35   | 0    | 35 | 35.0 |
| Brittain Brown           | 5   | 19   | 0     | 19   | 1    | 8  | 3.8  |
| Zach Charbonnet          | 5   | 11   | 4     | 7    | 0    | 5  | 1.4  |
| Passing                  | C-  | A-I  | Yds   | TD   | Long |    | Sack |
| Dorian Thompson-Robinson | 9-1 | 3-0  | 100   | 1    | 31   |    | 0    |
| Receiving TA             | R I | No.  | Yards | YAC  | TD   |    | Long |
| Kyle Philips 6           |     | 5    | 47    | 15   | 1    |    | 24   |
| Greg Dulcich 2           |     | 2    | 37    | 1    | 0    |    | 31   |
| Chase Cota 2             |     | 1    | 11    | 0    | 0    |    | 11   |
| Zach Charbonnet 1        |     | 1    | 5     | 10   | 0    |    | 5    |
| Punting No               | . Y | ⁄ds  | Avg   | Long | In   | 20 | тв   |
| Luke Akers 1             |     | 49   | 49.0  | 49   | 1    |    | 0    |
| Punt Returns N           | lo. | Ya   | ards  | TD   |      | L  | ong  |

• •

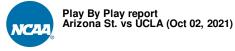
| Kick Returns         | No.  | Yards | TD    | Long |
|----------------------|------|-------|-------|------|
| Kazmeir Allen        | 2    | 51    | 0     | 27   |
| Tackles              | UA-A | Total | Sacks | TFL  |
| Jordan Genmark Heath | 2-1  | 3     | 0.0   | 0.0  |
| Kain Medrano         | 2-0  | 2     | 0.0   | 0.0  |
| Carl Jones, Jr.      | 0-1  | 1     | 0.0   | 0.0  |
| Martell Irby         | 1-0  | 1     | 0.0   | 0.0  |

### Qtr Time Scoring Play

| Qtr | Time  | Scoring Play   | V-H   |
|-----|-------|--|-------|
| 2nd | 14:57 | UCL - #2 K.Philips 3 yd pass from #1 D.Thompson-Robinson (#2 N.Barr-Mira kick), 12-75, 04:14 | 0-7   |
| 2nd | 11:59 | ASU - #1 D.Trayanum 6 yd rush (#8 C.Zendejas kick), 7-75, 02:58                              | 7-7   |
| 2nd | 10:03 | UCL - #28 B.Brown 1 yd rush (#2 N.Barr-Mira kick), 6-73, 01:48                               | 7-14  |
| 2nd | 08:26 | ASU - #19 R.Pearsall 65 yd pass from #5 J.Daniels (#8 C.Zendejas kick), 4-83, 01:32          | 14-14 |
| 2nd | 03:51 | UCL - #2 N.Barr-Mira 21 yd FG, 12-72, 04:35  | 14-17 |
| 2nd | 02:44 | ASU - #19 R.Pearsall 54 yd pass from #5 J.Daniels (#8 C.Zendejas kick), 3-75, 01:07          | 21-17 |
| 2nd | 00:00 | UCL - #2 N.Barr-Mira 26 vd FG. 1-0. 00:04  | 21-20 |

U y





# 3rd Quarter

| Arizona St. d          | #93 R.Lopez kie<br>rive starts at 15                                 | ckoff 65 ya<br><b>:00</b>    | rds to the              | e ASU0              | 0, Toucl             | hback.             |                          |                   |                   |                     |                 |            |
|------------------------|--|------------------------------|-------------------------|---------------------|----------------------|--------------------|--------------------------|-------------------|-------------------|---------------------|-----------------|------------|
| 2-10 ASU25             | #5 J.Daniels pa<br>#5 J.Daniels rus<br>#5 J.Daniels pa               | sh for 10 ya<br>ss incompl   | ards gair<br>lete to #2 | to the<br>22 B.The  | ASU35                | (#15 J.Ge          | nmark He                 | ath), 1ST DC      | OWN.              | (#45 M.Agude)       | 15 yards        | R10<br>X11 |
| 2-9 UCL49              | from ASU35 to<br>#3 R.White rush<br>#3 R.White rush<br>#1 D.Trayanum | n for 1 yarc<br>n for 49 yai | d gain to<br>rds gain t | the UCI<br>to the U | L49 (#91<br>JCL00 T  | 1 O.Ogbo<br>OUCHDC | nnia).<br>WN, clock      | 13:32, 1ST        | DOWN.             |                     |                 | R12        |
| 00203                  | #1 D. Hayanun  | i lusii allei                |                         | essiui.             | Arizo                | na St. 32          | , UCLA 23                | 3.                |                   |                     |                 |            |
|                        |  |                              |                         |                     |                      |                    | ards, 01:28              |                   |                   |                     |                 |            |
|                        | #17 L.Tyler kick<br>starts at 13:32                                  | -                            |                         |                     |                      |                    |                          |                   |                   |                     |                 |            |
| 2-5 UCL30              | #24 Z.Charbon<br>#24 Z.Charbon                                       | net rush fo                  | r 2 yards               | s gain to           | the UC               | L32 (#2 E          | K.Soelle;                | #98 D.Davids      | son).             |                     |                 |            |
|                        | #1 D.Thompsor<br>#99 L.Akers pu                                      |                              |                         |                     | PENALT               | Y UCL Kid          | k Catch In<br>rds, 01:30 | iterference d     | eclined.          |                     |                 |            |
| Arizona St. d          | rive starts at 12  | 2:02                         |                         |                     | υp                   | ays, 7 ya          | us, 01.00                |                   |                   |                     |                 |            |
|                        | #5 J.Daniels pa  |                              |                         |                     |                      |                    |                          |                   |                   |                     |                 |            |
|                        | #5 J.Daniels pa  |                              |                         |                     |                      |                    |                          |                   | ı).               |                     |                 |            |
| 4-3 UCL47              | #3 R.White rush<br>#38 E.Czaplicki                                   | nunt 23 va                   | ards to th              | ine UCL<br>ne UCL 2 | _48 (#10<br>25 out o | f bounds           | #45 M.Agi                | lde).             |                   |                     |                 |            |
| 10 00210               | 100 E.Ozapiion   | pant 20 ye                   |                         | .0 0011             |                      |                    | rds, 01:24               |                   |                   |                     |                 |            |
|                        | starts at 10:38  |                              |                         |                     |                      |                    |                          |                   |                   |                     |                 |            |
|                        | #1 D.Thompson<br>yards from UCL                                      | _28 to UCL                   | .14.                    | -                   | -                    |                    |                          | -                 |                   | onal Foul (#56 A    | .Mafi) 14       |            |
|                        | #24 Z.Charbon<br>#1 D.Thompsor                                       |                              |                         |                     |                      |                    |                          |                   |                   |                     |                 |            |
|                        | #1 D.Thompson  |                              |                         |                     |                      |                    |                          |                   |                   |                     |                 | P16        |
| 1-10 UCL41             | #1 D.Thompsor  | n-Robinsor                   | n rush for              | r 25 yar            | ds gain '            | to the AS          | J34 (#Ó J.,              | Jones), 1ST       |                   |                     |                 | R17        |
|                        | #24 Z.Charbon  |                              |                         |                     |                      |                    |                          | ı-Lott).          |                   |                     |                 |            |
|                        | #28 B.Brown ru<br>#1 D.Thompsor                                      |                              |                         |                     |                      |                    | ce).                     |                   |                   |                     |                 |            |
|                        | #2 N.Barr-Mira   |                              |                         |                     |                      |                    | clock 07:0               | )9.               |                   |                     |                 |            |
|                        |  | -                            |                         |                     |                      |                    | ards, 03:29              |                   |                   |                     |                 |            |
|                        | rive starts at 07<br>#1 D.Trayanum                                   |                              | vorde av                | nin ta th           | 0 4 51 12            | 1 (#22 D)          | Colvert: #0              |                   | ia)               |                     |                 |            |
|                        | #5 J.Daniels pa  |                              |                         |                     |                      |                    |                          |                   |                   |                     |                 |            |
| 3-7 ASU32              | #5 J.Daniels rus   | sh for 1 yai                 | rd gain to              | o the AS            | SU33 (#4             | 45 M.Agu           | de).                     |                   |                   |                     |                 |            |
| 4-6 ASU33              | #38 E.Czaplicki  | punt 34 ya                   | ards to th              | e UCL3              | 33 #2 K.             | Philips ret        | urn 1 yard               | to the UCL3       | 84, End Of Play   | PENALTY UCL         | Holding         |            |
|                        | (#35 C.Jones, J  | Jr.) 10 yard                 | is from U               | JCL34 to            |                      |                    | rds, 02:06               |                   |                   |                     |                 |            |
| UCLA drive s           | starts at 05:03  |                              |                         |                     | 5 pi                 | iays, 4 ya         | 105, 02.00               |                   |                   |                     |                 |            |
| 1-10 UCL24             | #24 Z.Charbon  |                              |                         |                     |                      |                    |                          |                   |                   |                     |                 |            |
|                        | recovered by U<br>UCL14. NO PL/                                      | AY.                          | •                       |                     |                      | -                  |                          |                   | • •               | yards from UCL      | .24 to          |            |
| 1-20 UCL14             | #24 Z.Charbon<br>#1 D.Thompsor                                       | net rush fo                  | r 3 yards               | s gain to           | the UC               | L1 / (#98          | U.Davidso                | on; #55 O.No      | rman-Lott).       |                     |                 |            |
| 3-5 UCL29              | #1 D.Thompson  | 1-Robinsor                   | rush for                | 12 yan              | us gain<br>s gain to | the UCL            | 29 (#24 C<br>37 (#8 M.F  | Robertson: #      | 96 A.Cooper), o   | ut of bounds. 15    | ST DOWN.        | R18        |
| 1-10 UCL37             | #24 Z.Charbon  | net rush fo                  | r 14 yarc               | ls gain t           | to the AS            | SU49 (#2           | D.Pierce;                |                   |                   | ,                   |                 | R19        |
| 1-10 ASU49             | #28 B.Brown ru   | sh for 1 ya                  | rd loss to              | o the AS            | SU50 (#2             | 20 D.Butle         | er).                     |                   |                   |                     |                 |            |
|                        | #28 B.Brown ru<br>#1 D.Thompsor                                      |                              |                         |                     |                      |                    |                          |                   | 129 (#34 K Soe    |                     |                 | P20        |
|                        | njured on the pla  |                              | 1 pass 66               | mpiete              | 10 11 00 1           | a.Balolon          | ioi io yait              |                   | 020 (1104 11.000) | lo), for bound      | •               | 120        |
|                        | #24 Z.Charbon  |                              |                         |                     |                      |                    |                          |                   |                   |                     |                 |            |
| 2-7 ASU26              | #1 D.Thompsor<br>yards from ASL                                      |                              |                         |                     |                      |                    |                          |                   |                   |                     | elle) 12        | X21        |
|                        | yarus nom Aoc  | 20 10 700                    | 11, 101                 | DOWN.               | . The pro            |                    | ly is under              | Teview. The       | ruing on the ne   | ia is commed.       |                 |            |
| C                      | 0  | Time                         | -                       |                     | owns                 | -                  |                          | ersions           | Duck !:: ::       | Deechar             | Demain          |            |
| Summary<br>Arizona St. | Score<br>8   | Poss<br>04:58                | <b>R</b><br>2           | <b>P</b><br>0       | <u>X</u><br>1        | <u>т</u><br>3      | <u>3rd</u><br>0-2        | <u>4td</u><br>0-0 | Rushing<br>6-62   | Passing<br>2-5-0-9  | Penalti<br>1-12 |            |
| UCLA                   | 0  | 10:02                        | 23                      | 2                   | 1                    | 3<br>6             | 0-2<br>3-5               | 0-0               | 15-90             | 2-5-0-9<br>3-5-0-41 | 4-49            |            |
|                        | -  | -                            |                         |                     |                      | -                  | -                        | -                 |                   | -                   |                 |            |





Deandre Pierce

Omarr Norman-Lott Qtr Time Scoring Play

| THIRD QUARTER           |        |       |        |     |    |    |      | ASU                      |     |      |      | I   | UCL    |    |      |
|-------------------------|--------|-------|--------|-----|----|----|------|--------------------------|-----|------|------|-----|--------|----|------|
| Score                   |        |       |        |     |    |    |      | 8                        |     |      |      |     | 0      |    |      |
| FIRST DOWNS             |        |       |        |     |    |    |      | 3                        |     |      |      |     | 6      |    |      |
| RUSHES-YARDS (NET       | F)     |       |        |     |    |    |      | 6-62                     |     |      |      | 1   | 5-90   |    |      |
| PASSING YDS (NET)       |        |       |        |     |    |    |      | 9                        |     |      |      |     | 41     |    |      |
| Passes Cmp-Att-Int      |        |       |        |     |    |    |      | 2-5-0                    |     |      |      | 3   | 3-5-0  |    |      |
| TOTAL OFFENSE PLA       | AYS-YA | ARDS  |        |     |    |    |      | 11-71                    |     |      |      | 2   | 0-131  |    |      |
| Fumble Returns-Yards    |        |       |        |     |    |    |      | 0-0                      |     |      |      |     | 0-0    |    |      |
| Punt Returns-Yards      |        |       |        |     |    |    |      | 0-0                      |     |      |      |     | 1-1    |    |      |
| Kickoff Returns-Yards   |        |       |        |     |    |    |      | 0-0                      |     |      |      |     | 0-0    |    |      |
| Interception Returns-Ya | ards   |       |        |     |    |    |      | 0-0                      |     |      |      |     | 0-0    |    |      |
| Punts (Number-Avg)      |        |       |        |     |    |    |      | 2-28.5                   |     |      |      | 1   | -23.0  |    |      |
| Fumbles-Lost            |        |       |        |     |    |    |      | 0-0                      |     |      |      |     | 0-0    |    |      |
| Penalties-Yards         |        |       |        |     |    |    |      | 1-12                     |     |      |      |     | 4-49   |    |      |
| Possession Time         |        |       |        |     |    |    |      | 04:58                    |     |      |      | 1   | 0:02   |    |      |
| Third-Down Conversion   | s      |       |        |     |    |    |      | 0 of 2                   |     |      |      | 3   | of 5   |    |      |
| Fourth-Down Conversion  | ns     |       |        |     |    |    |      | 0 of 0                   |     |      |      | C   | ) of 0 |    |      |
| Red-Zone Scores-Char    | ces    |       |        |     |    |    |      | 0-0                      |     |      |      |     | 0-1    |    |      |
|                         | A      | RIZON | IA ST. |     |    |    |      |                          | I   | UCLA |      |     |        |    |      |
| Rushing                 | No.    | Gain  | Loss   | Net | TD | Lg | Avg  | Rushing                  | No. | Gain | Loss | Net | TD     | Lg | Avg  |
| Rachaad White           | 3      | 50    | 1      | 49  | 1  | 49 | 16.3 | Dorian Thompson-Robinson | 5   | 51   | 0    | 51  | 0      | 25 | 10.2 |
| Jayden Daniels          | 2      | 11    | 0      | 11  | 0  | 10 | 5.5  | Zach Charbonnet          | 7   | 35   | 0    | 35  | 0      | 14 | 5.0  |
| DeaMonte Trayanum       | 1      | 2     | 0      | 2   | 0  | 2  | 2.0  | Brittain Brown           | 3   | 5    | 1    | 4   | 0      | 3  | 1.3  |

| Passing            | C-A-I | Y   | /ds   | TD | Lo   | ng   | Sack |
|--------------------|-------|-----|-------|----|------|------|------|
| Jayden Daniels     | 2-5-0 |     | 9     | 0  | ł    | 3    | 0    |
| Receiving          | TAR   | No. | Yar   | ds | YAC  | TD   | Long |
| Rachaad White      | 1     | 1   | 8     |    | 0    | 0    | 8    |
| DeaMonte Trayanum  | 2     | 1   | 1     |    | 0    | 0    | 1    |
| LV Bunkley-Shelton | 1     | 0   | 0     |    | 0    | 0    | 0    |
| Bryan Thompson     | 1     | 0   | 0     |    | 0    | 0    | 0    |
| Punting            | No.   | Yds | Avç   | 1  | Long | In20 | тв   |
| Eddie Czaplicki    | 2     | 57  | 28.5  | 5  | 34   | 0    | 0    |
| Punt Returns       | No.   |     | Yards |    | TD   | L    | .ong |
| Kick Returns       | No.   |     | Yards |    | TD   | L    | ong  |
| Tackles            | UA-A  | 1   | Tota  |    | Sac  | ks   | TFL  |
| Kyle Soelle        | 2-2   |     | 4     |    | 0.0  | )    | 0.0  |
| D.J. Davidson      | 0-3   |     | 3     |    | 0.0  | )    | 0.0  |

|                        |     | 00    |      |       |      |      |    |      |
|------------------------|-----|-------|------|-------|------|------|----|------|
| Rushing                |     | No. ( | Gain | Loss  | Net  | TD   | Lg | Avg  |
| Dorian Thompson-Robins | on  | 5     | 51   | 0     | 51   | 0    | 25 | 10.2 |
| Zach Charbonnet        |     | 7     | 35   | 0     | 35   | 0    | 14 | 5.0  |
| Brittain Brown         |     | 3     | 5    | 1     | 4    | 0    | 3  | 1.3  |
| Passing                |     | C-A-I | ۱    | /ds   | TD   | Long |    | Sack |
| Dorian Thompson-Robins | on  | 3-5-0 |      | 41    | 0    | 19   |    | 0    |
| Receiving              | TAR | No.   |      | Yards | YAC  | TD   |    | Long |
| Greg Dulcich           | 3   | 3     |      | 41    | 5    | 0    |    | 19   |
| Kam Brown              | 1   | 0     |      | 0     | 0    | 0    |    | 0    |
| Kyle Philips           | 1   | 0     |      | 0     | 0    | 0    |    | 0    |
| Punting                | No. | Yds   | 3    | Avg   | Long | In   | 20 | тв   |
| Luke Akers             | 1   | 23    |      | 23.0  | 23   | (    | )  | 0    |
| Punt Returns           | No  |       | Ya   | rds   | TD   | 1    | Lo | ong  |
| Kyle Philips           | 1   |       |      | 1     | 0    |      |    | 1    |
| Kick Returns           | No  | •     | Ya   | rds   | TD   | )    | Lo | ong  |
| Tackles                | UA  | -A    | Т    | otal  | Sa   | cks  |    | TFL  |
| Mitchell Agude         | 1-  | ·1    |      | 2     | 0    | .0   |    | 0.5  |
| Otito Ogbonnia         | 1-  | 1     |      | 2     | 0    | .0   |    | 0.0  |
| Ale Kaho               | 0-  | -1    |      | 1     | 0    | .0   |    | 0.5  |
| Bo Calvert             | 0-  | ·1    |      | 1     | 0    | .0   |    | 0.0  |
|                        |     |       |      |       |      |      |    | V-H  |
|                        |     |       |      |       |      |      |    | 8-0  |
|                        |     |       |      |       |      |      |    |      |

3rd 13:32 ASU - #3 R.White 49 yd rush (#1 D.Trayanum rush), 5-75, 01:28

3

3

0.0

0.0

0.0

0.0

2-1

1-2





## 4th Quarter

- 1-10 ASU11 #1 D.Thompson-Robinson pass incomplete to #0 K.Brown.
- 2-10 ASU11 #24 Z.Charbonnet rush for 8 yards gain to the ASU03 (#9 E.Gentry)
- 3-2 ASU03 #1 D.Thompson-Robinson rush for 1 yard gain to the ASU02 (#1 J.Clark).
- ASU02 #1 D.Thompson-Robinson rush for 1 yard loss to the ASU03 (#9 E.Gentry). 4-1
  - 13 plays, 73 yards, 06:28

### Arizona St. drive starts at 13:35

1-10 ASU04 #5 J.Daniels pass complete to #86 C.Hodges for 48 yards to the UCL48 (#21 J.Vaughns), 1ST DOWN. P13 1-10 UCL48 #3 R.White rush for 0 yards to the UCL48 (#91 O.Ogbonnia). 2-10 UCL48 #5 J.Daniels pass complete to #3 R.White for 11 yards to the UCL37 (#12 M.Irby), 1ST DOWN. The previous play is under P14 review. 1-10 UCL37 #1 D.Trayanum rush for 2 yards gain to the UCL35 (#26 D.Kirkwood; #45 M.Agude). 2-8 UCL35 #1 D.Trayanum rush for 5 yards gain to the UCL30 (#33 B.Calvert; #20 K.Medrano). 3-3 UCL30 #5 J.Daniels rush for 10 yards gain to the UCL20 (#19 A.Johnson), 1ST DOWN. R15 1-10 UCL20 #5 J.Daniels rush for 6 yards gain to the UCL14 (#19 A.Johnson) UCL14 #1 D.Trayanum rush for 0 yards to the UCL14 (#97 O.Isibor) PENALTY ASU Holding (#77 L.Henderson) 10 yards from 2-4 UCL14 to UCL24. NO PLAY. 2-14 UCL24 #5 J.Daniels rush for 11 yards gain to the UCL13 (#91 O.Ogbonnia). 3-3 UCL13 #5 J.Daniels pass complete to #19 R.Pearsall for 8 yards to the UCL05 (#19 A.Johnson), 1ST DOWN. P16 UCL05 #3 R.White rush for 4 yards gain to the UCL01 (#22 O.Eboh), out of bounds. 1-G UCL01 #3 R.White rush for 1 yard gain to the UCL00 TOUCHDOWN, clock 06:43. 2-G UCL03 #8 C.Zendejas kick attempt good. Arizona St. 39, UCLA 23. 11 plays, 96 yards, 06:52 #17 L.Tyler kickoff 65 yards to the UCL00, Touchback. UCLA drive starts at 06:43 1-10 UCL25 #1 D.Thompson-Robinson rush for 1 yard gain to the UCL26 (#20 D.Butler; #2 D.Pierce). UCL26 #1 D.Thompson-Robinson pass incomplete to #24 Z.Charbonnet. 2-9 UCL26 #1 D.Thompson-Robinson pass complete to #85 G.Dulcich for 10 yards to the UCL36 (#9 E.Gentry), 1ST DOWN. P22 3-9 1-10 UCL36 #1 D.Thompson-Robinson pass complete to #23 C.Cota for 6 yards to the UCL42 (#9 E.Gentry). UCL42 #1 D.Thompson-Robinson sacked for loss of 1 yard to the UCL41 (#96 A.Cooper). 2-4 UCL41 #1 D.Thompson-Robinson sacked for loss of 7 yards to the UCL34 (#96 A.Cooper). 3-5 4-12 UCL34 #1 D.Thompson-Robinson sacked for loss of 9 yards to the UCL25 (#14 S.Lambert). 7 plays, 0 yards, 02:08 Arizona St. drive starts at 04:35 1-10 UCL25 #1 D.Trayanum rush for 7 yards gain to the UCL18 (#12 M.Irby). (04:28) Timeout by UCL UCL18 #1 D.Trayanum rush for 4 yards gain to the UCL14 (#33 B.Calvert; #10 A.Kaho), 1ST DOWN. R17 2-3 (04:22) Timeout by UCL 1-10 UCL14 #1 D.Trayanum rush for 4 yards loss to the UCL18 (#33 B.Calvert). (04:19) Timeout by UCL. 2-14 UCL18 #1 D.Trayanum rush for 1 yard gain to the UCL17 (#45 M.Agude; #24 Q.Knight). 3-13 UCL17 #1 D.Trayanum rush for 3 yards gain to the UCL14 (#14 D.Warnell). (02:45) Timeout by ASU. 4-10 UCL14 #8 C.Zendejas field goal attempt from 32 yards GOOD, clock 02:41 Arizona St. 42, UCLA 23. 6 plays, 11 yards, 01:54 #17 L.Tyler kickoff 65 yards to the UCL00 fair catch by #19 K.Allen at UCL00. UCLA drive starts at 02:41 1-10 UCL25 #1 D.Thompson-Robinson pass complete to #23 C.Cota for 14 yards to the UCL39 (#0 J.Jones), 1ST DOWN. P23 1-10 UCL39 #1 D.Thompson-Robinson pass complete to #23 C.Cota for 12 yards to the ASU49 (#25 M.Williams) PENALTY UCL Pass Interference (#85 G.Dulcich) 15 yards from UCL39 to UCL24. NO PLAY. #1 J.Clark injured on the play. 1-25 UCL24 #1 D.Thompson-Robinson pass complete to #24 Z.Charbonnet for 0 yards to the UCL24 (#1 J.Clark; #14 S.Lambert). 2-25 UCL24 #1 D.Thompson-Robinson pass complete to #23 C.Cota for 5 yards to the UCL29 (#9 E.Gentry). 3-20 UCL29 #1 D.Thompson-Robinson sacked for loss of 3 yards to the UCL26 (#35 B.Green). (01:14) Timeout by ASU. (01:14) Timeout by ASU. 4-23 UCL26 #1 D.Thompson-Robinson pass incomplete to #0 K.Brown. 5 plays, 1 yards, 01:32 Arizona St. drive starts at 01:09

1-10 UCL26 Kneel down at UCL28 for loss of 2 yards.

2-12 UCL28 Kneel down by Arizona St. at UCL30 for loss of 2 yards.

2 plays, -4 yards, 00:00

|             |       | Time  |   | 1st D | owns |   | Conve | rsions |         |          |           |
|-------------|-------|-------|---|-------|------|---|-------|--------|---------|----------|-----------|
| Summary     | Score | Poss  | R | Р     | Х    | т | 3rd   | 4td    | Rushing | Passing  | Penalties |
| Arizona St. | 10    | 08:46 | 2 | 3     | 0    | 5 | 2-3   | 0-0    | 15-46   | 3-3-0-67 | 1-10      |
| UCLA        | 0     | 05:05 | 0 | 2     | 0    | 2 | 1-4   | 0-3    | 811     | 5-8-0-35 | 1-15      |





| FOURTH QUARTER             | ASU    | UCL    |
|----------------------------|--------|--------|
| Score                      | 10     | 0      |
| FIRST DOWNS                | 5      | 2      |
| RUSHES-YARDS (NET)         | 15-46  | 811    |
| PASSING YDS (NET)          | 67     | 35     |
| Passes Cmp-Att-Int         | 3-3-0  | 5-8-0  |
| TOTAL OFFENSE PLAYS-YARDS  | 18-113 | 16-24  |
| Fumble Returns-Yards       | 0-0    | 0-0    |
| Punt Returns-Yards         | 0-0    | 0-0    |
| Kickoff Returns-Yards      | 0-0    | 0-0    |
| Interception Returns-Yards | 0-0    | 0-0    |
| Punts (Number-Avg)         | 0-0.0  | 0-0.0  |
| Fumbles-Lost               | 0-0    | 0-0    |
| Penalties-Yards            | 1-10   | 1-15   |
| Possession Time            | 08:46  | 05:05  |
| Third-Down Conversions     | 2 of 3 | 1 of 4 |
| Fourth-Down Conversions    | 0 of 0 | 0 of 3 |
| Red-Zone Scores-Chances    | 2-2    | 0-0    |
| ARIZONA ST.                | UCLA   |        |

| No. | Gain | Loss |  |
|-----|------|------|--|

| Rushing           | No.   | Gain | Loss | Net  | TD   | Lg | Avg  |
|-------------------|-------|------|------|------|------|----|------|
| Jayden Daniels    | 3     | 27   | 0    | 27   | 0    | 11 | 9.0  |
| DeaMonte Trayanum | 7     | 22   | 4    | 18   | 0    | 7  | 2.6  |
| Rachaad White     | 3     | 5    | 0    | 5    | 1    | 4  | 1.7  |
| TEAM              | 2     | 0    | 4    | -4   | 0    | 0  | -2.0 |
| Passing           | C-A-I | ١    | /ds  | TD   | Long |    | Sack |
| Jayden Daniels    | 3-3-0 |      | 67   | 0    | 48   |    | 0    |
| Receiving         | TAR   | No.  | Yard | s YA | C .  | TD | Long |
| Curtis Hodges     | 1     | 1    | 48   | 2    | 3    | 0  | 48   |
| Rachaad White     | 1     | 1    | 11   | C    | )    | 0  | 11   |
| Ricky Pearsall    | 1     | 1    | 8    | 7    | 7    | 0  | 8    |

| Punting          | No.  | Yds Avg | Long  | In20 TB |
|------------------|------|---------|-------|---------|
| Punt Returns     | No.  | Yards   | TD    | Long    |
| Kick Returns     | No.  | Yards   | TD    | Long    |
| Tackles          | UA-A | Total   | Sacks | TFL     |
| Eric Gentry      | 5-0  | 5       | 0.0   | 1.0     |
| Anthonie Cooper  | 2-0  | 2       | 2.0   | 2.0     |
| Jordan Clark     | 1-1  | 2       | 0.0   | 0.0     |
| Stanley Lambert  | 1-1  | 2       | 1.0   | 1.0     |
| Otr Time Searing | Diav |         |       |         |

| 2-2                      |     |      |      |     | 0-0 |    |      |
|--------------------------|-----|------|------|-----|-----|----|------|
|                          | ι   | JCLA |      |     |     |    |      |
| Rushing                  | No. | Gain | Loss | Net | TD  | Lg | Avg  |
| Zach Charbonnet          | 1   | 8    | 0    | 8   | 0   | 8  | 8.0  |
| Dorian Thompson-Robinson | 7   | 2    | 21   | -19 | 0   | 1  | -2.7 |

| Passing                  |     | C-A-I | Yds   | TD   | Long | Sack |  |
|--------------------------|-----|-------|-------|------|------|------|--|
| Dorian Thompson-Robinson |     | 5-8-0 | 35    | 0    | 14   | 4    |  |
| Receiving TAF            |     | No.   | Yards | YAC  | TD   | Long |  |
| Chase Cota               | 3   | 3     | 25    | 5    | 0    | 14   |  |
| Greg Dulcich             | 1   | 1     | 10    | 0    | 0    | 10   |  |
| Zach Charbonnet          | 2   | 1     | 0     | 0    | 0    | 0    |  |
| Kam Brown                | 2   | 0     | 0     | 0    | 0    | 0    |  |
| Punting                  | No. | Yds   | Avg   | Long | In20 | тв   |  |
| Punt Returns             | No. |       | Yards | TD   | L    | Long |  |
| Kick Returns             | No. |       | Yards | TD   | L    | ong  |  |
| Tackles                  | UA  | -A    | Total | Sa   | cks  | TFL  |  |
| Alex Johnson             | 3-  | 0     | 3     | 0    | .0   | 0.0  |  |
| Bo Calvert 1-            |     | -2 3  |       | 0    | .0   | 1.0  |  |
| Martell Irby             | 2-  | 0     | 2     | 2 0. |      | 0.0  |  |
| Mitchell Agude           | 0-  | 2     | 2     | 0    | .0   | 0.0  |  |
|                          |     |       |       |      |      | V-H  |  |
|                          |     |       |       |      |      | 7-0  |  |
|                          |     |       |       |      |      | 10-0 |  |

Qtr Time Scoring Play

4th 06:43 ASU - #3 R.White 1 yd rush (#8 C.Zendejas kick), 11-96, 06:52

4th 02:41 ASU - #8 C.Zendejas 32 yd FG, 6-11, 01:54

