

SCORE BY QUARTERS

| Team | 1st | 2nd | 3rd | 4th | Total |
|---------------|-----|-----|-----|-----|-------|
| Pitt | 7 | 14 | 7 | 0 | 28 |
| Virginia Tech | 0 | 0 | 7 | 0 | 7 |

SCORING SUMMARY

| Qtr | Time | Scoring Play | V-H |
|-----|-------|--|------|
| 1st | 07:35 | PIT - #86 G.Bartholomew 8 yd pass from #8 K.Pickett (#91 S.Scarton kick), 15-94, 05:48 | 7-0 |
| 2nd | 05:52 | PIT - #8 K.Pickett 3 yd rush (#91 S.Scarton kick), 4-29, 01:31 | 14-0 |
| 2nd | 01:36 | PIT - #5 J.Wayne 36 yd pass from #8 K.Pickett (#91 S.Scarton kick), 5-81, 01:36 | 21-0 |
| 3rd | 09:16 | PIT - #22 V.Davis 5 yd rush (#91 S.Scarton kick), 10-52, 04:29 | 28-0 |
| 3rd | 06:33 | VT - #9 T.Robinson 2 yd pass from #3 B.Burmeister (#96 J.Romo kick), 7-74, 02:38 | 28-7 |

TIME DETAILS

Kickoff time: 03:35 PM End of Game: 06:46 PM Total elapsed: 03:11

OFFICIALS

Referee: Stuart Mullins Umpire: Johnnie Forte Linesman: Steve Clein Line judge: Peter Beratta Back judge: Michael Griffith Field judge: Karina Tovar Side judge: Milton Britton Center judge: Jeff Maconaghy Replay Official: Steve McBride

WEATHER

Weather: Cloudy 56 F Wind: West 20 mph





| FULL GAME | PIT | VT |
|--------------------------------|------------|---------|
| FIRST DOWNS | 22 | 13 |
| Rushing | 10 | 5 |
| Passing | 11 | 6 |
| Penalty | 1 | 2 |
| NET YARDS RUSHING | 208 | 90 |
| Rushing Attempts | 44 | 28 |
| Average Per Rush | 4.7 | 3.2 |
| Rushing Touchdowns | 2 | 0 |
| Yards Gained Rushing | 215 | 112 |
| Yards Lost Rushing | 7 | 22 |
| NET YARDS PASSING | 203 | 134 |
| Completions-Attempts-Int | 22-37-0 | 11-32-1 |
| Average Per Attempt | 5.5 | 4.2 |
| Average Per Completion | 9.2 | 12.2 |
| Passing Touchdowns | 2 | 1 |
| TOTAL OFFENSE YARDS | 411 | 224 |
| Total offense plays | 81 | 60 |
| Average Gain Per Play | 5.1 | 3.7 |
| Fumbles: Number-Lost | 0-0 | 0-0 |
| Penalties: Number-Yards | 9-73 | 3-25 |
| PUNTS-YARDS | 8-309 | 8-308 |
| Average Yards Per Punt | 38.6 | 38.5 |
| Net Yards Per Punt | 31.5 | 35.8 |
| Inside 20 | 2 | 4 |
| 50+ Yards | - 1 | 1 |
| Touchbacks | 2 | 0 |
| Fair catch | - 1 | 1 |
| KICKOFF-YARDS | 5-316 | 2-129 |
| Average Yards Per Kickoff | 63.2 | 64.5 |
| Net Yards Per Kickoff | 43.2 | 40.5 |
| Touchbacks | 2 | 1 |
| Fair Catch Yards | 0 | 0 |
| Punt returns: Number-Yards-TD | 2-22-0 | 3-17-0 |
| Average Per Return | 11.0 | 5.7 |
| Kickoff returns: Number-Yds-TD | 1-23-0 | 3-50-0 |
| Average Per Return | 23.0 | 16.7 |
| Interceptions: Number-Yds-TD | 1-0-0 | 0-0-0 |
| Fumble Returns: Number-Yds-TD | 0-0-0 | 0-0-0 |
| Miscellaneous Yards | 0 | 0 |
| Possession Time | 38:16 | 21:29 |
| 1st Quarter | 09:19 | 05:41 |
| 2nd Quarter | 08:24 | 06:21 |
| 3rd Quarter | 09:05 | 05:55 |
| 4th Quarter | 11:28 | 03:32 |
| Third-Down Conversions | 7-19 | 4-14 |
| Fourth-Down Conversions | 3-4 | 0-2 |
| Red-Zone Scores-Chances | 3-4 | 1-1 |
| Touchdowns | 3-4 | 1-1 |
| Field goals | 0-4 | 0-1 |
| Sacks By: Number-Yards | 3-18 | 1-2 |
| PAT Kicks | 4-4 | 1-2 |
| Field Goals | 4-4 0-0 | 0-0 |
| Points off Turnover | 7 | 0 |
| | 1 | U |





PITT

| RUSHING | No. | Gain | Loss | Net | TD | Lg | Avg |
|-------------------|-----|------|------|-----|----|----|-----|
| Israel Abanikanda | 21 | 142 | 2 | 140 | 0 | 18 | 6.7 |
| Kenny Pickett | 12 | 40 | 2 | 38 | 1 | 9 | 3.2 |
| Vincent Davis | 11 | 33 | 3 | 30 | 1 | 9 | 2.7 |
| Totals: | 44 | 215 | 7 | 208 | 2 | 18 | 4.7 |

| PASSING | | | C-A | -1 | Yds | TD | L | ong | Sack |
|----------------------|-----|------|------|-----|-------|-----|----|-------|-------|
| Kenny Pickett | | | 22-3 | 7-0 | 203 | 2 | | 36 | 1 |
| | Tot | als: | 22-3 | 7-0 | 203 | 2 | | 36 | 1 |
| RECEIVING | | | TAR | No. | Yard | s Y | AC | TD | Long |
| Jared Wayne | | | 6 | 6 | 94 | | 17 | 1 | 36 |
| Jordan Addison | | | 7 | 5 | 62 | : | 31 | 0 | 22 |
| Taysir Mack | | | 10 | 3 | 6 | | 2 | 0 | 12 |
| Lucas Krull | | | 4 | 2 | 18 | | 2 | 0 | 14 |
| Melquise Stovall | | | 4 | 2 | 12 | | -1 | 0 | 9 |
| Gavin Bartholomew | | | 2 | 2 | 12 | | 16 | 1 | 8 |
| Shocky Jacques-Louis | | | 1 | 1 | 0 | | -3 | 0 | 0 |
| Vincent Davis | | | 1 | 1 | -1 | | 3 | 0 | 0 |
| Israel Abanikanda | | | 1 | 0 | 0 | | 0 | 0 | 0 |
| | Tot | als: | 36 | 22 | 203 | | 67 | 2 | 36 |
| PUNTING | | | No. | Yds | Avg | Lo | ng | In20 |) TB |
| Kirk Christodoulou | | | 8 | 309 | 38.6 | 5 | 50 | 2 | 2 |
| | Tot | als: | 8 | 309 | 38.6 | 5 | 50 | 2 | 2 |
| RETURNS | | Pun | t | | Kicko | ff | | Inter | cept |
| | No | Yds | s Lg | No | Yds | Lg | No | o Yo | ls Lg |
| Jaylon Barden | 2 | 22 | 14 | 1 | 23 | 23 | 0 | 0 | 0 |
| Erick Hallett | 0 | 0 | 0 | 0 | 0 | 0 | 1 | C | 0 |
| Totals: | 2 | 22 | 14 | 1 | 23 | 23 | 1 | C | 0 |

| FIELD GOALS | Qtr | Tim | e | Dist | R | esult |
|-------------------|------|------|----|------|----|-------|
| KICKOFFS | No. | Yard | s | Avg | ΤВ | OB |
| Ben Sauls | 5 | 316 | | 63.2 | 2 | 0 |
| ALL-PURPOSE | Rush | Rcv | KR | PR | IR | Total |
| Israel Abanikanda | 140 | 0 | 0 | 0 | 0 | 140 |
| Jared Wayne | 0 | 94 | 0 | 0 | 0 | 94 |
| Jordan Addison | 0 | 62 | 0 | 0 | 0 | 62 |
| Jaylon Barden | 0 | 0 | 23 | 22 | 0 | 45 |
| | | | | | | |

FUMBLES

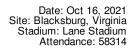
Pitt - None

Virginia Tech - None

VIRGINIA TECH

| RUSHING | | No. | Gain | Loss | Net | TD | Lç | g Avg |
|--------------------|---------|-----|-------|------|------|----|----|-------|
| Malachi Thomas | | 6 | 33 | 0 | 33 | 0 | 12 | 2 5.5 |
| Braxton Burmeister | | 9 | 37 | 18 | 19 | 0 | 17 | 2.1 |
| Jalen Holston | | 5 | 18 | 0 | 18 | 0 | 6 | 3.6 |
| Raheem Blackshear | | 7 | 22 | 4 | 18 | 0 | 7 | 2.6 |
| Tayvion Robinson | | 1 | 2 | 0 | 2 | 0 | 2 | 2.0 |
| | Totals: | 28 | 112 | 22 | 90 | 0 | 17 | 3.2 |
| PASSING | | С | -A-I | Yds | TD | Lo | ng | Sack |
| Braxton Burmeister | | 11- | -32-1 | 134 | 1 | 4 | 7 | 3 |
| | Totals: | 11. | -32-1 | 134 | 1 | 4 | 7 | 3 |
| RECEIVING | | TA | R No. | Yard | s Y/ | AC | TD | Long |
| Tayvion Robinson | | 10 | 5 | 20 | 1 | 4 | 1 | 8 |
| Tre Turner | | 11 | 3 | 73 | 2 | 3 | 0 | 47 |
| Da'Wain Lofton | | 2 | 1 | 29 | 1 | 9 | 0 | 29 |
| Kaleb Smith | | 5 | 1 | 11 | | 1 | 0 | 11 |
| Raheem Blackshear | | 2 | 1 | 1 | 2 | 2 | 0 | 1 |
| Nick Gallo | | 1 | 0 | 0 | (| C | 0 | 0 |
| | Totals: | 31 | 11 | 134 | 5 | 9 | 1 | 47 |

| PUNTING | | | No. | Yds | Avg | Lo | ng | In20 | ΤВ |
|-------------------|---------|-----|-------------|-----|------|------|----|-------|-------|
| Peter Moore | | | 8 | 308 | 38.5 | 5 | 7 | 4 | 0 |
| | Totals: | | Totals: 8 3 | | 38.5 | 5 | 7 | 4 | 0 |
| RETURNS | | Pun | nt Kickof | | | f | I | nterc | ept |
| | No | Yds | 5 Lg | No | Yds | Lg | No | Yd | s Lg |
| Tayvion Robinson | 3 | 17 | 17 | 0 | 0 | 0 | 0 | 0 | 0 |
| Raheem Blackshear | 0 | 0 | 0 | 2 | 30 | 16 | 0 | 0 | 0 |
| Malachi Thomas | 0 | 0 | 0 | 1 | 20 | 20 | 0 | 0 | 0 |
| Totals: | 3 | 17 | 17 | 3 | 50 | 20 | 0 | 0 | 0 |
| FIELD GOALS | | _ | Qtr | T | ime | Di | st | Re | sult |
| KICKOFFS | | | No. | Ya | rds | Avg | I | тв | OB |
| John Parker Romo | | | 2 | 1: | 29 | 64.5 | 5 | 1 | 0 |
| ALL-PURPOSE | | - | Rush | Rc | v KF | P | R | IR | Total |
| Tre Turner | | | 0 | 73 | 3 0 | 0 |) | 0 | 73 |
| Malachi Thomas | | | 33 | 0 | 20 | 0 |) | 0 | 53 |
| Raheem Blackshear | | | 18 | 1 | 30 | 0 |) | 0 | 49 |
| Tayvion Robinson | | | 2 | 20 | 0 0 | 1 | 7 | 0 | 39 |





| # | Name | | Solo | Ast | Total | Sacks-Yds | TFL-Yds | FF | FR-Yds | Int-Yds | BrUp | Blks | QBH |
|----|--------------------|---------------|------|-----|-------|-----------|---------|----|--------|---------|------|------|-----|
| 7 | SirVocea Dennis | | 3 | 5 | 8 | 0.0-0 | 0.0-0 | 0 | 0-0 | 0-0 | 0 | 0 | 0 |
| 20 | Wendell Davis | | 1 | 5 | 6 | 0.0-0 | 0.0-0 | 0 | 0-0 | 0-0 | 0 | 0 | 0 |
| 38 | Cam Bright | | 3 | 2 | 5 | 1.0-9 | 1.0-9 | 0 | 0-0 | 0-0 | 0 | 0 | 1 |
| 25 | A.J. Woods | | 2 | 3 | 5 | 0.0-0 | 0.0-0 | 0 | 0-0 | 0-0 | 1 | 0 | 0 |
| 31 | Erick Hallett | | 1 | 3 | 4 | 0.0-0 | 0.0-0 | 0 | 0-0 | 1-0 | 2 | 0 | 0 |
| 21 | Damarri Mathis | | 2 | 1 | 3 | 0.0-0 | 0.0-0 | 0 | 0-0 | 0-0 | 0 | 0 | 0 |
| 87 | Habakkuk Baldonado | | 2 | 1 | 3 | 1.0-1 | 1.5-3 | 0 | 0-0 | 0-0 | 0 | 0 | 0 |
| 57 | Bam Brima | | 2 | 1 | 3 | 0.0-0 | 0.0-0 | 0 | 0-0 | 0-0 | 0 | 0 | 0 |
| 0 | John Petrishen | | 1 | 2 | 3 | 0.0-0 | 0.5-2 | 0 | 0-0 | 0-0 | 0 | 0 | 0 |
| 9 | Brandon Hill | | 1 | 2 | 3 | 0.0-0 | 0.0-0 | 0 | 0-0 | 0-0 | 1 | 0 | 0 |
| 5 | Deslin Alexandre | | 1 | 2 | 3 | 0.0-0 | 0.0-0 | 0 | 0-0 | 0-0 | 0 | 0 | 0 |
| 26 | Judson Tallandier | | 1 | 1 | 2 | 0.0-0 | 0.0-0 | 0 | 0-0 | 0-0 | 0 | 0 | 0 |
| 8 | Calijah Kancey | | 1 | 0 | 1 | 1.0-8 | 1.0-8 | 0 | 0-0 | 0-0 | 0 | 0 | 1 |
| 14 | Marquis Williams | | 1 | 0 | 1 | 0.0-0 | 0.0-0 | 0 | 0-0 | 0-0 | 1 | 0 | 0 |
| 30 | Brandon George | | 1 | 0 | 1 | 0.0-0 | 0.0-0 | 0 | 0-0 | 0-0 | 0 | 0 | 0 |
| 95 | Devin Danielson | | 1 | 0 | 1 | 0.0-0 | 0.0-0 | 0 | 0-0 | 0-0 | 0 | 0 | 0 |
| 27 | Buddy Mack III | | 0 | 1 | 1 | 0.0-0 | 0.0-0 | 0 | 0-0 | 0-0 | 0 | 0 | 0 |
| 10 | Keyshon Camp | | 0 | 1 | 1 | 0.0-0 | 0.0-0 | 0 | 0-0 | 0-0 | 0 | 0 | 0 |
| 7 | Lucas Krull | | 0 | 1 | 1 | 0.0-0 | 0.0-0 | 0 | 0-0 | 0-0 | 0 | 0 | 0 |
| 92 | Tyler Bentley | | 0 | 1 | 1 | 0.0-0 | 0.0-0 | 0 | 0-0 | 0-0 | 0 | 0 | 0 |
| 12 | M.J. Devonshire | | 0 | 1 | 1 | 0.0-0 | 0.0-0 | 0 | 0-0 | 0-0 | 0 | 0 | 0 |
| 50 | Dayon Hayes | | 0 | 1 | 1 | 0.0-0 | 0.0-0 | 0 | 0-0 | 0-0 | 0 | 0 | 0 |
| 22 | P.J. O'Brien | | 0 | 1 | 1 | 0.0-0 | 0.0-0 | 0 | 0-0 | 0-0 | 0 | 0 | 0 |
| 36 | Chase Pine | | 0 | 1 | 1 | 0.0-0 | 0.0-0 | 0 | 0-0 | 0-0 | 0 | 0 | 0 |
| 6 | John Morgan | | 0 | 0 | 0 | 0.0-0 | 0.0-0 | 0 | 0-0 | 0-0 | 0 | 0 | 1 |
| | 1 | Totals | 24 | 36 | 60 | 3.0-18 | 4.0-22 | 0 | 0-0 | 1-0 | 5 | 0 | 3 |

VIRGINIA TECH

| # | Name | | Solo | Ast | Total | Sacks-Yds | TFL-Yds | FF | FR-Yds | Int-Yds | BrUp | Blks | QBH |
|----|------------------|--------|------|-----|-------|-----------|---------|----|--------|---------|------|------|-----|
| 31 | Nasir Peoples | | 4 | 7 | 11 | 0.0-0 | 0.0-0 | 0 | 0-0 | 0-0 | 0 | 0 | 0 |
| 11 | Amare Barno | | 7 | 2 | 9 | 0.0-0 | 0.0-0 | 0 | 0-0 | 0-0 | 0 | 0 | 3 |
| 1 | Chamarri Conner | | 5 | 3 | 8 | 0.0-0 | 0.0-0 | 0 | 0-0 | 0-0 | 2 | 0 | 0 |
| 17 | Tae Daley | | 5 | 2 | 7 | 0.0-0 | 1.0-6 | 0 | 0-0 | 0-0 | 0 | 0 | 0 |
| 34 | Alan Tisdale | | 4 | 3 | 7 | 0.0-0 | 0.5-1 | 0 | 0-0 | 0-0 | 0 | 0 | 0 |
| 12 | Jordan Williams | | 2 | 4 | 6 | 1.0-2 | 1.5-3 | 0 | 0-0 | 0-0 | 0 | 0 | 0 |
| 44 | Dorian Strong | | 4 | 0 | 4 | 0.0-0 | 0.0-0 | 0 | 0-0 | 0-0 | 1 | 0 | 0 |
| 15 | Keshon Artis | | 2 | 1 | 3 | 0.0-0 | 1.0-1 | 0 | 0-0 | 0-0 | 0 | 0 | 0 |
| 45 | TyJuan Garbutt | | 1 | 1 | 2 | 0.0-0 | 0.0-0 | 0 | 0-0 | 0-0 | 0 | 0 | 0 |
| 25 | Jermaine Waller | | 1 | 1 | 2 | 0.0-0 | 0.0-0 | 0 | 0-0 | 0-0 | 0 | 0 | 0 |
| 46 | Eli Adams | | 1 | 1 | 2 | 0.0-0 | 0.0-0 | 0 | 0-0 | 0-0 | 0 | 0 | 0 |
| 27 | Armani Chatman | | 0 | 2 | 2 | 0.0-0 | 0.0-0 | 0 | 0-0 | 0-0 | 2 | 0 | 0 |
| 41 | Jaylen Griffin | | 0 | 2 | 2 | 0.0-0 | 0.5-1 | 0 | 0-0 | 0-0 | 0 | 0 | 0 |
| 3 | Norell Pollard | | 0 | 2 | 2 | 0.0-0 | 0.0-0 | 0 | 0-0 | 0-0 | 0 | 0 | 0 |
| 4 | Dax Hollifield | | 0 | 2 | 2 | 0.0-0 | 0.5-1 | 0 | 0-0 | 0-0 | 0 | 0 | 1 |
| 96 | John Parker Romo | | 1 | 0 | 1 | 0.0-0 | 0.0-0 | 0 | 0-0 | 0-0 | 0 | 0 | 0 |
| 6 | Josh Fuga | | 0 | 1 | 1 | 0.0-0 | 0.0-0 | 0 | 0-0 | 0-0 | 0 | 0 | 0 |
| 37 | Brion Murray | | 0 | 0 | 0 | 0.0-0 | 0.0-0 | 0 | 0-0 | 0-0 | 1 | 0 | 0 |
| | | Totals | 37 | 34 | 71 | 1.0-2 | 5.0-13 | 0 | 0-0 | 0-0 | 6 | 0 | 4 |





PITT

| | | | Drive St | arted | | Dri | ve Ended | | Consu | med |
|-------------|--------------|-------|----------|--------------|------------------------|-------|----------|---------|----------|-------|
| Team | Qtr | Spot | Time | Obtained | Spot | Time | He | ow lost | PI - Yds | TOP |
| PIT | 1st | PIT25 | 15:00 | Kickoff | PIT24 | 14:21 | | Punt | 31 | 00:39 |
| PIT | | PIT06 | 13:23 | Punt | Punt VT00 07:35 *TOUCH | | ICHDOWN | 15 - 94 | 05:48 | |
| PIT | | PIT35 | 04:12 | Downs | PIT37 | 02:36 | | Punt | 3 - 2 | 01:36 |
| PIT | | PIT19 | 01:16 | Punt | PIT25 | 13:21 | | Punt | 5 - 6 | 02:55 |
| PIT | 2nd | PIT36 | 11:53 | Punt | PIT42 | 10:45 | | Punt | 3 - 6 | 01:08 |
| PIT | | PIT41 | 09:42 | Punt | VT42 | 07:35 | | Punt | 5 - 17 | 02:07 |
| PIT | | VT29 | 07:23 | Interception | VT00 | 05:52 | *TOL | ICHDOWN | 4 - 29 | 01:31 |
| PIT | | PIT19 | 03:12 | Punt | VT00 | 01:36 | *TOL | ICHDOWN | 5 - 81 | 01:36 |
| PIT | | PIT50 | 01:04 | Punt | PIT50 | 00:41 | | Punt | 3 - 0 | 00:23 |
| PIT | 3rd | PIT48 | 13:45 | Punt | VT00 | 09:16 | *TOL | ICHDOWN | 10 - 52 | 04:29 |
| PIT | | PIT24 | 06:26 | Kickoff | PIT28 | 05:37 | | Punt | 3 - 4 | 00:49 |
| PIT | | PIT37 | 03:53 | Downs | VT41 | 00:13 | | Punt | 6 - 22 | 03:40 |
| PIT | 4th | PIT08 | 13:28 | Punt | VT16 | 02:00 | [| Downs | 16 - 76 | 11:28 |
| Pitt | | | | Q1 | Q2 | Q3 | Q4 | H1 | H2 | Total |
| Time of po | ssession | | | 09:19 | 08:24 | 09:05 | 11:28 | 17:43 | 20:33 | 38:16 |
| 3rd down c | onversions | | | 1-5 | 2-5 | 2-5 | 2-4 | 3-10 | 4-9 | 7-19 |
| Average fie | eld position | | | PIT21 | PIT43 | PIT36 | PIT08 | PIT34 | PIT29 | PIT32 |
| 4th down c | onversions | | | 1-1 | 0-0 | 1-1 | 1-2 | 1-1 | 2-3 | 3-4 |

VIRGINIA TECH

| | | | Drive Star | ted | | Drive | e Ended | | Consu | med |
|-------------|--------------|-------|------------|----------|-------|-------|---------|---------|----------|-------|
| Team | Qtr | Spot | Time | Obtained | Spot | Time | How | lost | PI - Yds | TOP |
| VT | 1st | PIT50 | 14:21 | Punt | PIT50 | 13:23 | Ρι | ınt | 3 - 0 | 00:58 |
| VT | | VT15 | 07:30 | Kickoff | PIT35 | 04:12 | Dov | wns | 8 - 50 | 03:18 |
| VT | | VT47 | 02:36 | Punt | PIT50 | 01:16 | Pu | unt | 3 - 3 | 01:20 |
| VT | 2nd | VT30 | 13:21 | Punt | VT31 | 11:53 | Pu | unt | 3 - 1 | 01:28 |
| VT | | VT15 | 10:45 | Punt | VT17 | 09:42 | Pu | unt | 3 - 2 | 01:03 |
| VT | | VT20 | 07:35 | Punt | VT20 | 07:23 | Interc | eption | 2 - 0 | 00:12 |
| VT | | VT19 | 05:46 | Kickoff | VT42 | 03:12 | Pu | unt | 7 - 23 | 02:34 |
| VT | | VT25 | 01:36 | Kickoff | VT17 | 01:04 | Pu | unt | 38 | 00:32 |
| VT | | VT20 | 00:41 | Punt | | | | | 22 | 00:00 |
| VT | 3rd | VT25 | 15:00 | Kickoff | VT30 | 13:45 | Pu | unt | 3 - 5 | 01:15 |
| VT | | VT25 | 09:11 | Kickoff | PIT00 | 06:33 | *TOUCI | HDOWN | 7 - 74 | 02:38 |
| VT | | VT29 | 05:37 | Punt | PIT37 | 03:53 | Dov | wns | 6 - 34 | 01:44 |
| VT | | VT14 | 00:13 | Punt | VT35 | 13:28 | Pu | unt | 5 - 21 | 01:45 |
| VT | 4th | VT16 | 02:00 | Downs | VT47 | 00:00 | End o | of half | 5 - 31 | 02:00 |
| Virginia Te | ech | | | Q1 | Q2 | Q3 | Q4 | H1 | H2 | Total |
| Time of pos | ssession | | | 05:41 | 06:21 | 05:55 | 03:32 | 12:02 | 09:27 | 21:29 |
| 3rd down c | onversions | | | 1-4 | 1-5 | 1-4 | 1-1 | 2-9 | 2-5 | 4-14 |
| Average fie | eld position | | | VT37 | VT22 | VT23 | VT16 | VT27 | VT22 | VT25 |
| 4th down c | onversions | | | 0-1 | 0-0 | 0-1 | 0-0 | 0-1 | 0-1 | 0-2 |





| | | | Drive Sta | arted | | Drive | Ended | Consu | med |
|------|-----|-------|-----------|--------------|-------|-------|-------------------|----------|-------|
| Team | Qtr | Spot | Time | Obtained | Spot | Time | How lost | PI - Yds | TOP |
| PIT | 1st | PIT25 | 15:00 | Kickoff | PIT24 | 14:21 | Punt | 31 | 00:39 |
| VT | | PIT50 | 14:21 | Punt | PIT50 | 13:23 | Punt | 3 - 0 | 00:58 |
| PIT | | PIT06 | 13:23 | Punt | VT00 | 07:35 | *TOUCHDOWN | 15 - 94 | 05:48 |
| VT | | VT15 | 07:30 | Kickoff | PIT35 | 04:12 | Downs | 8 - 50 | 03:18 |
| PIT | | PIT35 | 04:12 | Downs | PIT37 | 02:36 | Punt | 3 - 2 | 01:36 |
| VT | | VT47 | 02:36 | Punt | PIT50 | 01:16 | Punt | 3 - 3 | 01:20 |
| PIT | | PIT19 | 01:16 | Punt | PIT25 | 13:21 | Punt | 5 - 6 | 02:55 |
| VT | 2nd | VT30 | 13:21 | Punt | VT31 | 11:53 | Punt | 3 - 1 | 01:28 |
| PIT | | PIT36 | 11:53 | Punt | PIT42 | 10:45 | Punt | 3 - 6 | 01:08 |
| VT | | VT15 | 10:45 | Punt | VT17 | 09:42 | Punt | 3 - 2 | 01:03 |
| PIT | | PIT41 | 09:42 | Punt | VT42 | 07:35 | Punt | 5 - 17 | 02:07 |
| VT | | VT20 | 07:35 | Punt | VT20 | 07:23 | Interception | 2 - 0 | 00:12 |
| PIT | | VT29 | 07:23 | Interception | VT00 | 05:52 | *TOUCHDOWN | 4 - 29 | 01:31 |
| VT | | VT19 | 05:46 | Kickoff | VT42 | 03:12 | Punt | 7 - 23 | 02:34 |
| PIT | | PIT19 | 03:12 | Punt | VT00 | 01:36 | *TOUCHDOWN | 5 - 81 | 01:36 |
| VT | | VT25 | 01:36 | Kickoff | VT17 | 01:04 | Punt | 38 | 00:32 |
| PIT | | PIT50 | 01:04 | Punt | PIT50 | 00:41 | Punt | 3 - 0 | 00:23 |
| VT | | VT20 | 00:41 | Punt | | | | 22 | 00:00 |
| VT | 3rd | VT25 | 15:00 | Kickoff | VT30 | 13:45 | Punt | 3 - 5 | 01:15 |
| PIT | | PIT48 | 13:45 | Punt | VT00 | 09:16 | *TOUCHDOWN | 10 - 52 | 04:29 |
| VT | | VT25 | 09:11 | Kickoff | PIT00 | 06:33 | *TOUCHDOWN | 7 - 74 | 02:38 |
| PIT | | PIT24 | 06:26 | Kickoff | PIT28 | 05:37 | Punt | 3 - 4 | 00:49 |
| VT | | VT29 | 05:37 | Punt | PIT37 | 03:53 | Downs | 6 - 34 | 01:44 |
| PIT | | PIT37 | 03:53 | Downs | VT41 | 00:13 | Punt | 6 - 22 | 03:40 |
| VT | | VT14 | 00:13 | Punt | VT35 | 13:28 | Punt | 5 - 21 | 01:45 |
| PIT | 4th | PIT08 | 13:28 | Punt | VT16 | 02:00 | Downs | 16 - 76 | 11:28 |
| VT | | VT16 | 02:00 | Downs | VT47 | 00:00 | End of half | 5 - 31 | 02:00 |





PITT

| | | | VIIIGIIU | | | |
|----------|----------|-------------------------------------|----------|----------|------------------------------------|--|
| Pos | ## | OFFENSE | Pos | ## | OFFENSE | |
| WR | 3 | Addison, Jordan | QB | 3 | Burmeister, Braxton | |
| TE | 7 | Krull, Lucas | RB | 5 | Blackshear, Raheem | |
| QB | 8 | Pickett, Kenny | WR | 9 | Robinson, Tayvion | |
| WR | 11 | Mack, Taysir | WR | 11 | Turner, Tre | |
| RB | 22 | Davis, Vincent | OG | 54 | Smith, Lecitus | |
| OG | 53 | Kradel, Jake | OG | 68 | Moore, Kaden | |
| OG | 55 | Minor, Marcus | OT | 69 | Tenuta, Luke | |
| OT | 57 | Houy, Gabe | OT | 70 | Clements, Parker | |
| OC | 60 | Drexel, Owen | OC | 76 | Hoffman, Brock | |
| OT | 77 | Warren, Carter | WR | 80 | Smith, Kaleb | |
| TE | 86 | Bartholomew, Gavin | TE | 86 | Gallo, Nick | |
| Pos | ## | DEFENSE | Pos | ## | DEFENSE | |
| LB | 0 | Petrishen, John | DB | 1 | Conner, Chamarri | |
| DE | 5 | Alexandre, Deslin | ТК | 3 | Pollard, Norell | |
| LB | 7 | Dennis, SirVocea | DE | 11 | Barno, Amare | |
| TK | 8 | Kancey, Calijah | LB | 15 | Artis, Keshon | |
| S | 9 | Hill, Brandon | S | 17 | Daley, Tae | |
| | 10 | Camp, Keyshon | ТК | 22 | Kendricks, Mario | |
| ΤK | •• | | | | | |
| TK CB | 14 | Williams, Marquis | CB | 25 | Waller, Jermaine | |
| | | Williams, Marquis Davis, Wendell | CB S | 25 31 | Waller, Jermaine Peoples, Nasir | |
| СВ | 14 | · · · · · | | | • | |
| CB LB | 14 20 | Davis, Wendell | S | 31 | Peoples, Nasir | |

VIRGINIA TECH

Pitt

2-Green, David, 2-Abanikanda, Israel, 3-Anderson, Khalil, 4-Stovall, Melquise, 5-Wayne, Jared, 6-Morgan, John, 10-Barden, Jaylon, 11-Kamara, Bangally, 12-Devonshire, M.J., 16-Temple, Nate, 18-Jacques-Louis, Shocky, 22-O'Brien, P.J., 25-Woods, A.J., 25-Mimes, Kaymar, 26-Tallandier, Judson, 27-Mack III, Buddy, 30-George, Brandon, 34-DeShields, Solomon, 36-Pine, Chase, 38-Bright, Cam, 40-Carter, Daniel, 41-Zilinskas, Jake, 50-Hayes, Dayon, 50-Collier, Jason, 57-Brima, Bam, 68-Zubovic, Blake, 78-Taylor, Branson, 81-Bradley, Jaden, 83-Vardzel, John, 90-Sauls, Ben, 91-Scarton, Sam, 92-Bentley, Tyler, 94-Adomitis, Cal, 95-Danielson, Devin, 96-Maloney, Chris, 98-Christodoulou, Kirk

Virginia Tech

0-Holston, Jalen, 4-Hollifield, Dax, 6-Fuga, Josh, 7-Hunter, Devon, 12-Williams, Jordan, 12-Kadum, Knox, 16-Bussel, Luke, 18-Lofton, DaWain, 19-Walker, J.R., 21-Thompson, Nadir, 24-Thomas, Malachi, 26-Stroman, Jalen, 27-Chatman, Armani, 29-Johnson, Nyke, 33-Jenkins, Keonta, 35-Ko, Keondre, 37-Murray, Brion, 38-Eller, Ty, 41-Griffin, Jaylen, 42-Blaker, Cole, 43-Rudolph, Lakeem, 46-Adams, Eli, 52-Keller, Jaden, 55-Jordan, Johnny, 59-Rosa, Austin, 60-Dzansi, Silas, 72-Hanson, Jesse, 79-Smith, Tyrell, 85-Moore, Peter, 88-Jones, Jaylen, 89-Deluliis, Drake, 91-Pene, Wilfried, 93-Nelson, Cole, 96-Romo, John Parker, 97-Shadley, Oscar





~

| 1st Quarter Virginia Tech wins toss and defers; PIT will receive; VT will defend North end-zone. | |
|---|----------|
| #96 J.Romo kickoff 65 yards to the PIT00, Touchback. Pitt drive starts at 15:00 | |
| 1-10 PIT25 (14:57) #22 V.Davis rush for 1 yard loss to the PIT24 (#15 K.Artis). 2-11 PIT24 (14:35) #8 K.Pickett pass incomplete to #11 T.Mack broken up by #44 D.Strong. 3-11 PIT24 (14:30) #8 K.Pickett pass incomplete to #7 L.Krull broken up by #27 A.Chatman. 4-11 PIT24 (14:25) #98 K.Christodoulou punt 26 yards to the PIT50, out of bounds. | |
| <i>3 plays, -1 yards, 00:39</i> Virginia Tech drive starts at 14:21 | |
| 1-10 PIT50 (14:21) #3 B.Burmeister pass incomplete to #11 T.Turner broken up by #14 M.Williams. 2-10 PIT50 (14:12) #3 B.Burmeister pass complete to #9 T.Robinson for 0 yards to the PIT50 (#0 J.Petrishen; #20 W.Davis). 3-10 PIT50 (13:37) #3 B.Burmeister pass incomplete to #80 K.Smith. 4.10 PIT50 (13:37) #3 F. P.Mooro purt 44 yards to the PIT06 PENALTX PIT Purping Into The Kicker declined. | |
| 4-10 PIT50 (13:30) #85 P.Moore punt 44 yards to the PIT06 PENALTY PIT Running Into The Kicker declined. <i>3 plays, 0 yards, 00:58</i> | |
| Pitt drive starts at 13:23 1-10 PIT06 (13:23) #2 I.Abanikanda rush for 5 yards gain to the PIT11 (#17 T.Daley; #1 C.Conner). | |
| 2-5 PIT11 (12:59) #8 K.Pickett pass complete to #3 J.Addison for 6 yards to the PIT17 (#45 T.Garbutt), 1ST DOWN. 1-10 PIT17 (12:24) #8 K.Pickett pass complete to #3 J.Addison for 18 yards to the PIT35 (#34 A.Tisdale), 1ST DOWN. 1-10 PIT35 (12:15) #8 K.Pickett pass incomplete to #3 J.Addison. | P1 P2 |
| 2-10 PIT35 (12:08) #8 K.Pickett pass complete to #11 T.Mack for 0 yards to the PIT35 (#12 J.Williams). | |
| 3-10 PIT35 (11:47) #8 K.Pickett pass complete to #4 M.Stovall for 9 yards to the PIT44, End Of Play. 4-1 PIT44 (11:00) #8 K.Pickett rush for 3 yards gain to the PIT47 (#12 J.Williams; #6 J.Fuga), 1ST DOWN. | R3 |
| 1-10 PIT47 (10:39) #8 K.Pickett pass complete to #5 J.Wayne for 12 yards to the VT41, out of bounds, 1ST DOWN. 1-10 VT41 (10:16) #8 K.Pickett rush for 9 yards gain to the VT32, End Of Play. | P4 |
| 2-1 VT32 (09:37) #2 I.Abanikanda rush for 3 yards gain to the VT29 (#34 A.Tisdale), 1ST DOWN. 1-10 VT29 (09:14) #8 K.Pickett pass incomplete to #2 I.Abanikanda. | R5 |
| 2-10 VT29 (09:09) #8 K.Pickett pass complete to #4 M.Stovall for 3 yards to the VT26 (#44 D.Strong). 3-7 VT26 (08:34) #2 I.Abanikanda rush for 14 yards gain to the VT12 (#34 A.Tisdale), 1ST DOWN. | R6 |
| 1-10 VT12 (08:12) #2 I.Abanikanda rush for 4 yards gain to the VT08 (#31 N.Peoples). 2-6 VT08 (07:39) #8 K.Pickett pass complete to #86 G.Bartholomew for 8 yards to the VT00 TOUCHDOWN, clock 07:35, 1ST DOWN. | P7 |
| VT03 #91 S.Scarton kick attempt good. | |
| Pitt 7, Virginia Tech 0. 15 plays, 94 yards, 05:48 | |
| #90 B.Sauls kickoff 64 yards to the VT01 #5 R.Blackshear return 14 yards to the VT15 (#9 B.Hill; #27 B.Mack III). Virginia Tech drive starts at 07:30 | |
| 1-10 VT15 (07:30) #3 B.Burmeister pass complete to #5 R.Blackshear for 1 yard to the VT16 (#31 E.Hallett; #20 W.Davis). | |
| 2-9 VT16 (06:57) #3 B.Burmeister pass incomplete to #11 T.Turner broken up by #31 E.Hallett. 3-9 VT16 #3 B.Burmeister pass complete to #80 K.Smith for 11 yards to the VT27, out of bounds, 1ST DOWN. | P1 |
| 1-10 VT27 (06:22) #3 B.Burmeister pass complete to #18 D.Lofton for 29 yards to the PIT44 (#21 D.Mathis), 1ST DOWN. | P2 |
| 1-10 PIT44 (05:49) #0 J.Holston rush for 4 yards gain to the PIT40 (#7 S.Dennis; #20 W.Davis). 2-6 PIT40 (05:13) #0 J.Holston rush for 4 yards gain to the PIT36 (#87 H.Baldonado). | |
| 3-2 PIT36 (04:43) #0 J.Holston rush for 1 yard gain to the PIT35 (#7 S.Dennis). 4-1 PIT35 (04:16) #3 B.Burmeister rush for 0 yards to the PIT35 (#10 K.Camp; #31 E.Hallett). | |
| 8 plays, 50 yards, 03:18 | |
| Pitt drive starts at 04:12 1-10 PIT35 (04:12) #8 K.Pickett sacked for loss of 2 yards to the PIT33 (#12 J.Williams). | |
| 2-12 PIT33 (03:33) #8 K.Pickett pass complete to #7 L.Krull for 4 yards to the PIT37 (#31 N.Peoples), out of bounds. | |
| 3-8 PIT37 (02:52) #8 K.Pickett pass incomplete QB hurried by #11 A.Barno. 4-8 PIT37 (02:43) #98 K.Christodoulou punt 33 yards to the VT30 #9 T.Robinson return 17 yards to the VT47 (#7 L.Krull; #25 A.Woods). | |
| <i>3 plays, 2 yards, 01:36</i> Virginia Tech drive starts at 02:36 | |
| 1-10 VT47 (02:36) #3 B.Burmeister pass incomplete to #11 T.Turner. | |
| 2-10 VT47 (02:25) #3 B.Burmeister sacked for loss of 1 yard to the VT46 (#87 H.Baldonado). 3-11 VT46 (01:59) #3 B.Burmeister pass complete to #9 T.Robinson for 4 yards to the VT50 (#7 S.Dennis). | |
| 4-7 PIT50 (01:25) #85 P.Moore punt 39 yards to the PIT11 #10 J.Barden return 8 yards to the PIT19 (#11 A.Barno), out of bounds. 3 plays, 3 yards, 01:20 | |
| Pitt drive starts at 01:16 | |
| 1-10 PIT19 (01:16) #2 I.Abanikanda rush for 8 yards gain to the PIT27, out of bounds. 2-2 PIT27 (00:50) #8 K.Pickett pass complete to #3 J.Addison for 4 yards to the PIT31, out of bounds, 1ST DOWN. | P8 |
| 1-10 PIT31 (00:24) PENALTY PIT False Start (#77 C.Warren) 5 yards from PIT31 to PIT26. NO PLAY. 1-15 PIT26 (00:07) #8 K.Pickett rush for 7 yards gain to the PIT33, End Of Play. | |
| Time 1st Downs Conversions | |
| Summary Score Poss R P X T 3rd 4td Rushing Passing Penals Pitt 7 09:19 3 5 0 8 1-4 1-1 10-50 9-14-0-64 1-5 | |
| 7 9 3 5 0 8 $1-4$ $1-1$ $10-50$ $9-14-0-04$ $1-5$ Virginia Tech005:4102021-40-15-85-9-0-450-0 | |
| | |





| FIRST QUARTER | | | | | | | | PIT | | | | VT | | |
|-------------------------|--------|------|-------|-------|------|------|--------------------|-------|-------|--------|------|-------|------|------|
| Score | | | | | | | | 7 | | | | 0 | | |
| FIRST DOWNS | | | | | | | | 8 | | | | 2 | | |
| RUSHES-YARDS (NET |) | | | | | | 1 | 0-50 | | | | 5-8 | | |
| PASSING YDS (NET) | | | | | | | | 64 | | | | 45 | | |
| Passes Cmp-Att-Int | | | | | | | 9- | 14-0 | | | | 5-9-0 |) | |
| TOTAL OFFENSE PLA | YS-YAF | RDS | | | | | 24 | -114 | | | | 14-5 | 3 | |
| Fumble Returns-Yards | | | | | | | | 0-0 | | | | 0-0 | | |
| Punt Returns-Yards | | | | | | | | 1-8 | | | | 1-17 | , | |
| Kickoff Returns-Yards | | | | | | | | 0-0 | | | | 1-14 | Ļ | |
| Interception Returns-Ya | ırds | | | | | | | 0-0 | | | | 0-0 | | |
| Punts (Number-Avg) | | | | | | | 2- | 29.5 | | | | 2-41. | 5 | |
| Fumbles-Lost | | | | | | | | 0-0 | | | | 0-0 | | |
| Penalties-Yards | | | | | | | | 1-5 | | | | 0-0 | | |
| Possession Time | | | | | | | 0 | 9:19 | | | | 05:4 | 1 | |
| Third-Down Conversion | S | | | | | | 1 | of 4 | | | | 1 of | 4 | |
| Fourth-Down Conversio | ns | | | | | | 1 | of 1 | | | | 0 of | 1 | |
| Red-Zone Scores-Chan | ces | | | | | | | 1-1 | | | | 0-0 | | |
| | | PI | тт | | | | | VIR | GINI/ | A TECH | | | | |
| Rushing | No. | Gain | Loss | Net T | D Lg | Avg | Rushing | No. | Gain | Loss | Net | TD | Lg | A١ |
| Israel Abanikanda | 5 | 34 | 0 | 34 | 0 14 | 6.8 | Jalen Holston | 3 | 9 | 0 | 9 | 0 | 4 | 3. |
| Kenny Pickett | 4 | 19 | 2 | 17 | 0 9 | 4.2 | Braxton Burmeister | 2 | 0 | 1 | -1 | 0 | 0 | -0. |
| Vincent Davis | 1 | 0 | 1 | -1 | 0 0 | -1.0 | | | | | | | | |
| Passing | C-A- | I | Yds | TD L | ong | Sack | Passing | C-A-I | Y | ′ds ¯ | ГD | Long | g | Sack |
| Kenny Pickett | 9-14- | 0 | 64 | 1 | 18 | 1 | Braxton Burmeister | 5-9-0 | | 45 | 0 | 29 | | 1 |
| Receiving | TAR | No. | Yards | YAC | TD | Long | Receiving | TAR | No. | Yards | S YA | C | TD | Long |
| Jordan Addison | 4 | 3 | 28 | 16 | 0 | 18 | Tayvion Robinson | 2 | 2 | 4 | 7 | 7 | 0 | 4 |
| Melquise Stovall | 2 | 2 | 12 | -1 | 0 | 9 | Da'Wain Lofton | 1 | 1 | 29 | 1 | 9 | 0 | 29 |
| Jared Wayne | 1 | 1 | 12 | 1 | 0 | 12 | Kaleb Smith | 2 | 1 | 11 | 1 | | 0 | 11 |
| Gavin Bartholomew | 1 | 1 | 8 | 7 | 1 | 8 | Raheem Blackshear | 1 | 1 | 1 | 2 | 2 | 0 | 1 |
| Punting | No. | Yds | Avg | Long | In20 | тв | Punting | No. | Yds | Avg | Lor | na | In20 | TE |
| Kirk Christodoulou | 2 | 59 | 29.5 | 33 | 0 | 0 | Peter Moore | 2 | 83 | 41.5 | 44 | • | 2 | 0 |
| Punt Returns | No. | | Yards | TD | | ong | Punt Returns | No. | | Yards | | TD | L | ong |
| Jaylon Barden | 1 | | 8 | 0 | | 8 | Tayvion Robinson | 1 | | 17 | | 0 | | 17 |
| Kick Returns | No. | | Yards | TD | I | ong | Kick Returns | No. | | Yards | | TD | L | ong |
| | | | | | | | Raheem Blackshear | 1 | | 14 | | 0 | | 14 |
| Tackles | UA-/ | 4 | Total | Sac | ks | TFL | Tackles | UA-A | 1 | Total | : | Sacks | | TFL |
| SirVocea Dennis | 2-1 | | 3 | 0. | 0 | 0.0 | Alan Tisdale | 3-0 | | 3 | | 0.0 | | 0.0 |
| Wendell Davis | 0-3 | | 3 | 0. | 0 | 0.0 | Jordan Williams | 2-1 | | 3 | | 1.0 | | 1.0 |
| Erick Hallett | 0-2 | | 2 | 0. | 0 | 0.0 | Nasir Peoples | 2-0 | | 2 | | 0.0 | | 0.0 |
| Habakkuk Baldonado | 2-0 | | 2 | 1. | | 1.0 | Amare Barno | 1-0 | | 1 | | 0.0 | | 0.0 |
| | | | | | | | | | | | | | | V-I |





R9

2nd Quarter

- PIT33 (15:00) #8 K.Pickett pass complete to #5 J.Wayne for 4 yards to the PIT37 (#31 N.Peoples; #27 A.Chatman). 2-8
- PIT37 (14:34) #8 K.Pickett pass complete to #5 J.Wayne for 23 yards to the VT40 (#34 A.Tisdale) PENALTY PIT Tripping (#2 3-4
- I.Abanikanda) 15 yards from PIT37 to PIT22. NO PLAY.
- 3-19 PIT22 (14:06) #2 I.Abanikanda rush for 3 yards gain to the PIT25 (#11 A.Barno; #34 A.Tisdale)
- 4-16 PIT25 (13:28) #98 K.Christodoulou punt 45 yards to the VT30 fair catch by #9 T.Robinson at VT30. 5 plays, 6 yards, 02:55

Virginia Tech drive starts at 13:21

- 1-10 VT30 (13:21) #5 R.Blackshear rush for 5 yards gain to the VT35 (#38 C.Bright).
- (12:46) #5 R.Blackshear rush for 1 yard gain to the VT36 (#38 C.Bright; #5 D.Alexandre). 2-5VT35
- (12:02) #3 B.Burmeister pass incomplete to #11 T.Turner. 3-4 VT36
- PENALTY VT False Start (#27 A.Chatman) 5 yards from VT36 to VT31. NO PLAY. 4-4 VT36
- 4-9 VT31 (11:56) #85 P.Moore punt 33 yards to the PIT36, out of bounds.
 - 3 plays, 1 yards, 01:28

Pitt drive starts at 11:53

- 1-10 PIT36 (11:53) #22 V.Davis rush for 6 yards gain to the PIT42 (#31 N.Peoples; #25 J.Waller).
- PIT42 (11:30) #8 K.Pickett pass complete to #18 S.Jacques-Louis for 0 yards to the PIT42 (#1 C.Conner; #41 J.Griffin). 2-4
- 3-4 PIT42 (11:00) #8 K.Pickett pass incomplete to #11 T.Mack QB hurried by #11 A.Barno.
- 4-4 PIT42 (10:52) #98 K.Christodoulou punt 43 yards to the VT15 #9 T.Robinson return 0 yards to the VT15 (#25 A.Woods).
 - 3 plays, 6 yards, 01:08

Virginia Tech drive starts at 10:45

- (10:45) #24 M.Thomas rush for 2 yards gain to the VT17 (#92 T.Bentley; #20 W.Davis). 1-10 VT15
- VT17 (09:56) #3 B.Burmeister pass incomplete to #80 K.Smith. 2-8
- 3-8 VT17 #3 B.Burmeister pass incomplete to #9 T.Robinson.
- 4-8 VT17 (09:44) #85 P.Moore punt 27 yards to the VT44, out of bounds PENALTY PIT Personal Foul (#34 S.DeShields) 15 yards from VT44 to PIT41.

3 plays, 2 yards, 01:03

Pitt drive starts at 09:42

- 1-10 PIT41 (09:42) #2 I.Abanikanda rush for 3 yards gain to the PIT44 (#1 C.Conner).
- 2-7 PIT44 (09:20) #2 I.Abanikanda rush for 18 yards gain to the VT38 (#27 A.Chatman; #17 T.Daley), 1ST DOWN.
- 1-10 VT38
- (09:01) #2 I.Abanikanda rush for 2 yards gain to the VT36 (#17 T.Daley). (08:28) #8 K.Pickett pass incomplete to #7 L.Krull QB hurried by #11 A.Barno. 2-8 VT36
- (08:22) #8 K.Pickett pass complete to #11 T.Mack for 6 yards loss to the VT42 (#17 T.Daley). 3-8 VT36
- 4-14 VT42 (07:37) #98 K.Christodoulou punt 42 yards to the VT00, Touchback.
 - 5 plays, 17 yards, 02:07

Virginia Tech drive starts at 07:35

1-10 VT20 (07:35) #3 B.Burmeister pass incomplete to #9 T.Robinson broken up by #31 E.Hallett.

2-10 VT20 (07:25) #3 B.Burmeister pass intercepted by #31 E.Hallett at VT29, End Of Play.

2 plays, 0 yards, 00:12

Pitt drive starts at 07:23

- (07:23) #22 V.Davis rush for 0 yards to the VT29 (#11 A.Barno) 1-10 VT29
- (07:00) #22 V.Davis rush for 2 yards loss to the VT31 (#12 J.Williams; #34 A.Tisdale). 2-10 VT29
- (06:23) #8 K.Pickett pass complete to #5 J.Wayne for 28 yards to the VT03 (#25 J.Waller), 1ST DOWN. The previous play is P10 3-12 VT31 under review. The ruling on the field is confirmed.
- 1-G VT03 (05:55) #8 K.Pickett rush for 3 yards gain to the VT00 TOUCHDOWN, clock 05:52.
- #91 S.Scarton kick attempt good. VT03

Pitt 14, Virginia Tech 0.

4 plays, 29 yards, 01:31

#90 B.Sauls kickoff 62 yards to the VT03 #5 R.Blackshear return 16 yards to the VT19 (#26 J.Tallandier).

- Virginia Tech drive starts at 05:46 1-10 VT19 (05:39) #3 B.Burmeister pass complete to #11 T.Turner for 14 yards to the VT33 (#12 M.Devonshire; #31 E.Hallett), 1ST P3 DOWN 1-10 VT33 (05:22) #3 B.Burmeister rush for 2 yards gain to the VT35 (#5 D.Alexandre). #10 K.Camp injured on the play. 2-8 VT35 (05:08) #3 B.Burmeister pass incomplete to #11 T.Turner broken up by #9 B.Hill. 3-8 VT35 (05:01) #3 B.Burmeister pass complete to #9 T.Robinson for 8 yards to the VT43, End Of Play, 1ST DOWN. P4 1-10 VT43 (04:27) #5 R.Blackshear rush for 4 yards loss to the VT39 (#0 J.Petrishen; #87 H.Baldonado). 2-14 VT39 (03:49) #3 B.Burmeister pass incomplete to #11 T.Turner. 3-14 VT39 (03:42) #3 B.Burmeister rush for 3 yards gain to the VT42 (#5 D.Alexandre; #7 S.Dennis). 4-11 VT42 (03:17) #85 P.Moore punt 39 yards to the PIT19 fair catch by #10 J.Barden at PIT19. 7 plays, 23 yards, 02:34 Pitt drive starts at 03:12 1-10 PIT19 (03:12) #8 K.Pickett pass complete to #3 J.Addison for 22 yards to the PIT41 (#44 D.Strong), 1ST DOWN. P11 1-10 PIT41 (02:44) #8 K.Pickett rush for 4 yards gain to the PIT45, End Of Play. (02:18) #8 K.Pickett rush for 2 yards gain to the PIT47 (#3 N.Pollard; #34 A.Tisdale). 2-6 PIT45 3-4 PIT47 (01:47) #2 I.Abanikanda rush for 17 yards gain to the VT36 (#1 C.Conner), out of bounds, 1ST DOWN. R12 (01:42) Timeout by VT.
- 1-10 VT36 #8 K.Pickett pass complete to #5 J.Wayne for 36 yards to the VT00 TOUCHDOWN, clock 01:36, 1ST DOWN. P13 VT03 #91 S.Scarton kick attempt good.

Pitt 21, Virginia Tech 0.

5 plays, 81 yards, 01:36 #90 B.Sauls kickoff 65 yards to the VT00, Touchback.

Virginia Tech drive starts at 01:36

1-10 VT25 (01:33) #3 B.Burmeister pass incomplete to #11 T.Turner.

2-10 VT25 (01:24) #3 B.Burmeister pass incomplete QB hurried by #6 J.Morgan.

POWERED BY genius sports



- 3-10 VT25 (01:18) #3 B.Burmeister sacked for loss of 8 yards to the VT17 (#8 C.Kancey). (01:15) Timeout by PIT. 4-18 VT17 (01:13) #85 P.Moore punt 33 yards to the VT50.

Pitt drive starts at 01:04

3 plays, -8 yards, 00:32

1-10 PIT50 (01:04) #8 K.Pickett pass incomplete to #4 M.Stovall broken up by #1 C.Conner.

2-10 PIT50 (00:53) #8 K.Pickett pass incomplete to #11 T.Mack.

3-10 PIT50 (00:48) #8 K.Pickett pass incomplete to #4 M.Stovall broken up by #37 B.Murray.

4-10 PIT50 (00:43) #98 K.Christodoulou punt 50 yards to the VT00, Touchback.

3 plays, 0 yards, 00:23

Virginia Tech drive starts at 00:41

1-10 VT20 (00:37) #5 R.Blackshear rush for 7 yards gain to the VT27 (#0 J.Petrishen).
2-3 VT27 (00:20) #3 B.Burmeister sacked for loss of 9 yards to the VT18 (#38 C.Bright).

2 plays, -2 yards, 00:26

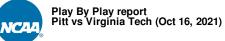
| | | Time | | 1st D | owns | | Conve | ersions | | | |
|---------------|-------|-------|---|-------|------|---|-------|---------|---------|-----------|-----------|
| Summary | Score | Poss | R | Р | Х | Т | 3rd | 4td | Rushing | Passing | Penalties |
| Pitt | 14 | 08:24 | 2 | 3 | 0 | 5 | 2-6 | 0-0 | 11-56 | 6-11-0-84 | 2-30 |
| Virginia Tech | 0 | 06:21 | 0 | 2 | 0 | 2 | 1-5 | 0-0 | 91 | 2-11-1-22 | 1-5 |





| SECOND QUARTER | | | | | | | | | PIT | | | | VT | | |
|-------------------------|--------|------|-------|-----|-------|------|----------|--------------------|-------|-------|--------|-----|--------|------|------|
| Score | | | | | | | | | 14 | | | | 0 | | |
| FIRST DOWNS | | | | | | | | | 5 | | | | 2 | | |
| RUSHES-YARDS (NET) |) | | | | | | | 1 | 1-56 | | | | 91 | | |
| PASSING YDS (NET) | | | | | | | | | 84 | | | | 22 | | |
| Passes Cmp-Att-Int | | | | | | | | 6- | 11-0 | | | | 2-11-1 | | |
| TOTAL OFFENSE PLA | YS-YAF | RDS | | | | | | 22 | 2-140 | | | | 20-21 | | |
| Fumble Returns-Yards | | | | | | | | | 0-0 | | | | 0-0 | | |
| Punt Returns-Yards | | | | | | | | | 0-0 | | | | 1-0 | | |
| Kickoff Returns-Yards | | | | | | | | | 0-0 | | | | 1-16 | | |
| Interception Returns-Ya | rds | | | | | | | | 1-0 | | | | 0-0 | | |
| Punts (Number-Avg) | | | | | | | | 4- | 45.0 | | | | 4-33.0 |) | |
| Fumbles-Lost | | | | | | | | | 0-0 | | | | 0-0 | | |
| Penalties-Yards | | | | | | | | 2 | 2-30 | | | | 1-5 | | |
| Possession Time | | | | | | | | 0 | 8:24 | | | | 06:21 | | |
| Third-Down Conversions | ; | | | | | | | 2 | of 6 | | | | 1 of 5 | ; | |
| Fourth-Down Conversion | าร | | | | | | | 0 | of 0 | | | | 0 of 0 |) | |
| Red-Zone Scores-Chanc | es | | | | | | | | 1-1 | | | | 0-0 | | |
| | | ΡΙΤ | т | | | | | | VI | RGINI | A TECH | | | | |
| Rushing | No. | Gain | Loss | Net | TD | Lg | Avg | Rushing | No. | Gain | Loss | Net | TD | Lg | Avg |
| Israel Abanikanda | 5 | 43 | 0 | 43 | 0 | 18 | 8.6 | Raheem Blackshear | 4 | 13 | 4 | 9 | 0 | 7 | 2.2 |
| Kenny Pickett | 3 | 9 | 0 | 9 | 1 | 4 | 3.0 | Malachi Thomas | 1 | 2 | 0 | 2 | 0 | 2 | 2.0 |
| Vincent Davis | 3 | 6 | 2 | 4 | 0 | 6 | 1.3 | Braxton Burmeister | 4 | 5 | 17 | -12 | 0 | 3 | -3.0 |
| Passing | C-A- | l | Yds | TD | Long | g | Sack | Passing | C-A | -1 | Yds | TD | Long | 3 | Sack |
| Kenny Pickett | 6-11- | 0 | 84 | 1 | 36 | | 0 | Braxton Burmeister | 2-11 | -1 | 22 | 0 | 14 | | 2 |
| Receiving | TAR | No. | Yards | YA | C | TD | Long | Receiving | TAR | No. | Yards | YA | C . | TD | Long |
| Jared Wayne | 3 | 3 | 68 | 15 | 5 | 1 | 36 | Tre Turner | 5 | 1 | 14 | 8 | 3 | 0 | 14 |
| Jordan Addison | 1 | 1 | 22 | 6 | | 0 | 22 | Tayvion Robinson | 4 | 1 | 8 | C |) | 0 | 8 |
| Shocky Jacques-Louis | 1 | 1 | 0 | -3 | ; | 0 | 0 | Kaleb Smith | 1 | 0 | 0 | C |) | 0 | 0 |
| Taysir Mack | 3 | 1 | -6 | -1 | | 0 | 0 | | | | | | | | |
| Punting | No. | Yds | Avg | Lon | g | In20 | тв | Punting | No. | Yds | Avg | Lor | ng | In20 | ТВ |
| Kirk Christodoulou | 4 | 180 | 45.0 | 50 | - | 1 | 2 | Peter Moore | 4 | 132 | 33.0 | 39 |) | 1 | 0 |
| Punt Returns | No. | | Yards | Т | D | L | ong | Punt Returns | No. | | Yards | - | TD | L | ong |
| | | | | | | | <u> </u> | Tayvion Robinson | 1 | | 0 | | 0 | | 0 |
| Kick Returns | No. | | Yards | Т | D | L | ong | Kick Returns | No. | | Yards | - | TD | L | ong |
| | - | | | | | | - 3 | Raheem Blackshear | 1 | | 16 | | 0 | | 16 |
| Tackles | UA- | 4 | Total | S | Backs | | TFL | Tackles | UA | A | Total | 9 | Sacks | | TFL |
| Cam Bright | 2-1 | | 3 | | 1.0 | | 1.0 | Alan Tisdale | 0-3 | | 3 | | 0.0 | | 0.5 |
| Deslin Alexandre | 1-2 | | 3 | | 0.0 | | 0.0 | Chamarri Conner | 2-1 | | 3 | | 0.0 | | 0.0 |
| John Petrishen | 1-1 | | 2 | | 0.0 | | 0.5 | Tae Daley | 2-* | | 3 | | 0.0 | | 1.0 |
| A.J. Woods | 1-0 | | - 1 | | 0.0 | | 0.0 | Amare Barno | - 1- | | 2 | | 0.0 | | 0.0 |
| | | | | | | | | | | | - | | | | |
| Qtr Time Scoring Pl | av | | | | | | | | | | | | | | V-H |





2rd O ort

| 3rd Quarter | |
|---|----------------|
| #90 B.Sauls kickoff 65 yards to the VT00, Touchback. Virginia Tech drive starts at 15:00 | |
| 1-10 VT25 (14:59) #0 J.Holston rush for 3 yards gain to the VT28 (#7 S.Dennis; #20 W.Davis). 2-7 VT28 (14:39) #9 T.Robinson rush for 2 yards gain to the VT30 (#7 S.Dennis; #21 D.Mathis). | |
| 3-5 VT30 (14:04) #3 B.Burmeister pass incomplete to #86 N.Gallo QB hurried by #8 C.Kancey. 4-5 VT30 (13:56) #85 P.Moore punt 36 yards to the PIT34 #10 J.Barden return 14 yards to the PIT48 (#11 A.Barno), out of bound | ds. |
| Pitt drive starts at 13:45 | |
| 1-10 PIT48 (13:47) #22 V.Davis rush for 4 yards gain to the VT48 (#31 N.Peoples; #1 C.Conner). | |
| VT48 (13:21) #8 K.Pickett rush for 3 yards gain to the VT45 (#11 A.Barno). VT45 #8 K.Pickett pass complete to #11 T.Mack for 12 yards to the VT33, out of bounds, 1ST DOWN. | P14 |
| 1-10 VT33 (12:16) #8 K.Pickett pass incomplete to #11 T.Mack QB hurried by #4 D.Hollifield. 2-10 VT33 (12:07) #8 K.Pickett pass complete to #86 G.Bartholomew for 4 yards to the VT29 (#1 C.Conner). | |
| 3-6 VT29 (11:33) PENALTY PIT False Start (#77 C.Warren) 4 yards from VT29 to VT33. NO PLAY. | |
| 3-10 VT33 #8 K.Pickett pass complete to #5 J.Wayne for 9 yards to the VT24, out of bounds. 4-1 VT24 (10:37) #8 K.Pickett rush for 2 yards gain to the VT22 (#17 T.Daley), 1ST DOWN. | R15 |
| 1-10 VT22 (10:04) #8 K.Pickett pass incomplete to #11 T.Mack broken up by #1 C.Conner. | |
| 2-10 VT22 (09:57) #22 V.Davis rush for 2 yards gain to the VT20 (#34 A.Tisdale). 3-8 VT20 (09:26) #8 K.Pickett pass incomplete to #11 T.Mack PENALTY VT Pass Interference (#27 A.Chatman) 15 yards from V | T20 to X16 |
| VT05, 1ST DOWN. NO PLAY. 1-G VT05 (09:17) #22 V.Davis rush for 5 yards gain to the VT00 TOUCHDOWN, clock 09:16. | |
| VT03 #91 S.Scarton kick attempt good. Pitt 28, Virginia Tech 0. | |
| 10 plays, 52 yards, 04:29 | <u>_</u> |
| #90 B.Sauls kickoff 60 yards to the VT05 #24 M.Thomas return 20 yards to the VT25 (#20 W.Davis). Virginia Tech drive starts at 09:11 | |
| 1-10 VT25 (09:09) #3 B.Burmeister pass complete to #11 T.Turner for 47 yards to the PIT28 (#14 M.Williams), 1ST DOWN. 1-10 PIT28 (08:38) #5 R.Blackshear rush for 2 yards gain to the PIT26 (#38 C.Bright). | P5 |
| 2-8 PIT26 (08:06) #3 B.Burmeister pass complete to #9 T.Robinson for 6 yards to the PIT20 (#9 B.Hill; #38 C.Bright). | |
| 3-2 PIT20 (07:28) #5 R.Blackshear rush for 2 yards gain to the PIT18 (#7 S.Dennis; #50 D.Hayes), 1ST DOWN. 1-10 PIT18 #3 B.Burmeister pass incomplete to #9 T.Robinson PENALTY PIT Pass Interference (#25 A.Woods) 14 yards from PIT | R6 18 to X7 |
| PIT04, 1ST DOWN. NO PLAY. 1-G PIT03 #3 B.Burmeister pass incomplete to #5 R.Blackshear. | |
| 2-G PIT03 #3 B.Burmeister pass incomplete to #80 K.Smith QB hurried by #38 C.Bright. | |
| 3-G PIT03 PENALTY VT False Start (#60 S.Dzansi) 5 yards from PIT03 to PIT08. NO PLAY. 3-G PIT08 (06:40) #3 B.Burmeister pass incomplete to #80 K.Smith PENALTY PIT Pass Interference (#21 D.Mathis) 6 yards from | PIT08 X8 |
| to PIT02, 1ST DOWN. NO PLAY. 1-G PIT02 (06:35) #3 B.Burmeister pass complete to #9 T.Robinson for 2 yards to the PIT00 TOUCHDOWN, clock 06:33 PENALT | |
| Pass Interference declined. PIT03 #96 J.Romo kick attempt good. | |
| Pitt 28, Virginia Tech 7. | |
| 7 plays, 74 yards, 02:38 #96 J.Romo kickoff 64 yards to the PIT01 #10 J.Barden return 23 yards to the PIT24 (#96 J.Romo), out of bounds. Pitt drive starts at 06:26 | |
| 1-10 PIT24 (06:22) #8 K.Pickett pass incomplete to #11 T.Mack broken up by #27 A.Chatman. | |
| 2-10 PIT24 (06:15) #8 K.Pickett pass incomplete to #11 T.Mack. 3-10 PIT24 (06:13) #8 K.Pickett rush for 4 yards gain to the PIT28 (#11 A.Barno), out of bounds PENALTY PIT Holding declined. | |
| 4-6 PIT28 (05:46) #98 K.Christodoulou punt 43 yards to the VT29 #9 T.Robinson return 0 yards to the VT29 (#22 P.O'Brien; #25 A.Woods). | |
| #7 D.Hunter injured on the play. 3 plays, 4 yards, 00:49 | |
| Virginia Tech drive starts at 05:37 | |
| 1-10 VT29 (05:35) #3 B.Burmeister rush for 17 yards gain to the VT46 (#21 D.Mathis), 1ST DOWN. 1-10 VT46 (05:11) #3 B.Burmeister pass complete to #11 T.Turner for 12 yards to the PIT42 (#31 E.Hallett), 1ST DOWN. 1-10 PIT42 (04:43) #3 B.Burmeister pass incomplete to #18 D.Lofton. | R9 P10 |
| 2-10 PIT42 (04:38) #5 R.Blackshear rush for 5 yards gain to the PIT37 (#30 B.George). | |
| 3-5 PIT37 (04:02) #3 B.Burmeister pass incomplete to #9 T.Robinson. 4-5 PIT37 (03:53) #3 B.Burmeister pass incomplete to #9 T.Robinson. | |
| 6 plays, 34 yards, 01:44 Pitt drive starts at 03:53 | |
| 1-10 PIT37 (03:49) #22 V.Davis rush for 1 yard gain to the PIT38 (#11 A.Barno). 2-9 PIT38 (03:24) #22 V.Davis rush for 6 yards gain to the PIT44 (#11 A.Barno; #31 N.Peoples). | |
| 3-3 PIT44 (02:53) #8 K.Pickett pass complete to #7 L.Krull for 14 yards to the VT42 (#15 K.Artis), 1ST DOWN. | P17 |
| 1-10 VT42 #8 K.Pickett pass complete to #22 V.Davis for 1 yard loss to the VT43, End Of Play. 2-11 VT43 (01:57) #8 K.Pickett rush for 2 yards gain to the VT41 (#1 C.Conner). | |
| 3-9 VT41 (01:29) PENALTY PIT False Start (#4 M.Stovall) 5 yards from VT41 to VT46. NO PLAY. | |
| 3-14 VT46 #8 K.Pickett pass complete to #5 J.Wayne for 5 yards to the VT41, out of bounds. 4-9 VT41 (00:18) #98 K.Christodoulou punt 27 yards to the VT14, out of bounds. | |
| 6 plays, 22 yards, 03:40 Virginia Tech drive starts at 00:13 | |
| 1-10 VT14 (00:13) #0 J.Holston rush for 6 yards gain to the VT20 (#95 D.Danielson). | |
| | |

Time

1st Downs

Conversions

POWERED BY genius sports



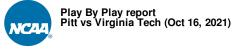
| Summary | Score | Poss | R | Р | Х | т | 3rd | 4td | Rushing | Passing | Penalties |
|---------------|-------|-------|---|---|---|---|-----|-----|---------|-----------|-----------|
| Pitt | 7 | 09:05 | 1 | 2 | 1 | 4 | 2-5 | 1-1 | 9-29 | 6-10-0-43 | 4-29 |
| Virginia Tech | 7 | 05:55 | 2 | 2 | 2 | 6 | 1-3 | 0-1 | 7-37 | 4-10-0-67 | 2-20 |





| THIRD QUARTER | | | | | | | | PIT | | | | VT | | |
|--|--------|------|-------|-------|------|------|--------------------|-------|-------|--------|-----|-------------------|------|------|
| Score | | | | | | | | 7 | | | | 7 | | |
| FIRST DOWNS | | | | | | | | 4 | | | | 6 | | |
| RUSHES-YARDS (NE | T) | | | | | | 9 | -29 | | | | 7-37 | | |
| PASSING YDS (NET) | | | | | | | | 43 | | | | 67 | | |
| Passes Cmp-Att-Int | | | | | | | 6- | 10-0 | | | | 4-10- | 0 | |
| TOTAL OFFENSE PL | AYS-YA | RDS | | | | | 1: | 9-72 | | | | 17-10 | 4 | |
| Fumble Returns-Yards | 5 | | | | | | | 0-0 | | | | 0-0 | | |
| Punt Returns-Yards | | | | | | | 1 | -14 | | | | 1-0 | | |
| Kickoff Returns-Yards | | | | | | | 1 | -23 | | | | 1-20 | | |
| Interception Returns-Y | ards | | | | | | | 0-0 | | | | 0-0 | | |
| Punts (Number-Avg) | | | | | | | 2- | 35.0 | | | | 1-36. | 0 | |
| Fumbles-Lost | | | | | | | | 0-0 | | | | 0-0 | | |
| Penalties-Yards | | | | | | | 4 | -29 | | | | 2-20 | | |
| Possession Time | | | | | | | 0 | 9:05 | | | | 05:55 | 5 | |
| Third-Down Conversio | ns | | | | | | | of 5 | | | | 1 of 3 | | |
| Fourth-Down Conversi | ons | | | | | | 1 | of 1 | | | | 0 of ⁻ | | |
| Red-Zone Scores-Cha | nces | | | | | | | 1-1 | | | | 1-1 | | |
| | | PIT | гт | | | | | | RGINI | A TECH | | | | |
| Rushing | No. | Gain | Loss | Net T | D Lg | Avg | Rushing | No. | Gain | Loss | Net | TD | Lg | Av |
| Vincent Davis | 5 | 18 | 0 | 18 1 | | 3.6 | Braxton Burmeister | 1 | 17 | 0 | 17 | 0 | 17 | 17 |
| Kenny Pickett | 4 | 11 | 0 | 11 (|) 4 | 2.8 | Raheem Blackshear | 3 | 9 | 0 | 9 | 0 | 5 | 3. |
| , | | | | | | | Jalen Holston | 2 | 9 | 0 | 9 | 0 | 6 | 4. |
| | | | | | | | Tayvion Robinson | 1 | 2 | 0 | 2 | 0 | 2 | 2. |
| Passing | C-A- | 1 | Yds T | TD Lo | ong | Sack | Passing | C-A- | -1 | Yds | TD | Lon | q | Sacl |
| Kenny Pickett | 6-10- | 0 | 43 | 0 | 14 | 0 | Braxton Burmeister | 4-10- | -0 | 67 | 1 | 47 | - | 0 |
| Receiving | TAR | No. | Yards | YAC | TD | Long | Receiving | TAR | No. | Yards | YA | C | TD | Lon |
| Jared Wayne | 2 | 2 | 14 | 1 | 0 | 9 | Tre Turner | 2 | 2 | 59 | 1 | 5 | 0 | 47 |
| Lucas Krull | 1 | 1 | 14 | 3 | 0 | 14 | Tayvion Robinson | 4 | 2 | 8 | 7 | 7 | 1 | 6 |
| Taysir Mack | 5 | 1 | 12 | 1 | 0 | 12 | Nick Gallo | 1 | 0 | 0 | C |) | 0 | 0 |
| Gavin Bartholomew | 1 | 1 | 4 | 9 | 0 | 4 | Raheem Blackshear | 1 | 0 | 0 | (|) | 0 | 0 |
| Punting | No. | Yds | Avg | Long | In20 | тв | Punting | No. | Yds | Avg | Lor | ng | In20 | Т |
| Kirk Christodoulou | 2 | 70 | 35.0 | 43 | 1 | 0 | Peter Moore | 1 | 36 | 36.0 | 36 | - | 0 | C |
| Punt Returns | No. | - | Yards | TD | 1 | ong | Punt Returns | No. | | Yards | | TD | L | .ong |
| Jaylon Barden | 1 | | 14 | 0 | | 14 | Tayvion Robinson | 1 | | 0 | | 0 | | 0 |
| Kick Returns | No. | | Yards | TD | | ong | Kick Returns | No. | | Yards | | TD | L | ong |
| Jaylon Barden | 1 | | 23 | 0 | | 23 | Malachi Thomas | 1 | | 20 | | 0 | | 20 |
| Tackles | UA- | A | Total | Sac | ks | TFL | Tackles | UA- | Α | Total | ; | Sacks | | TFL |
| SirVocea Dennis | 0-3 | | 3 | 0.0 | | 0.0 | Amare Barno | 4-1 | | 5 | | 0.0 | | 0.0 |
| Cam Bright | 1-1 | | 2 | 0.0 |) | 0.0 | Chamarri Conner | 2-1 | | 3 | | 0.0 | | 0.0 |
| Damarri Mathis | 1-1 | | 2 | 0.0 | | 0.0 | Nasir Peoples | 0-2 | | 2 | | 0.0 | | 0.0 |
| | 1-1 | | 2 | 0.0 | | 0.0 | Alan Tisdale | 1-0 | | 1 | | 0.0 | | 0.0 |
| Wendell Davis | | | - | 5 | | | | | | | | | | |
| Wendell Davis Qtr Time Scoring I | | | | | | | | | | | | | | V-I |





| | 4th Quarter | |
|--------------|---|-----|
| 2-4 VT20 | (15:00) #3 B.Burmeister rush for 13 yards gain to the VT33 (#9 B.Hill), 1ST DOWN. | R11 |
| 1-10 VT33 | | |
| 2-10 VT33 | | |
| 3-8 VT35 | | |
| #80 K.Smitl | n injured on the play. | |
| | (13:37) #85 P.Moore punt 57 yards to the PIT08. | |
| | 5 plays, 21 yards, 01:45 | |
| Pitt drive s | tarts at 13:28 | |
| 1-10 PIT08 | (13:24) #2 I.Abanikanda rush for 11 yards gain to the PIT19 (#44 D.Strong; #17 T.Daley) PENALTY PIT Illegal Formation 4 | |
| | yards from PIT08 to PIT04. NO PLAY. | |
| 1-14 PIT04 | (13:00) #2 I.Abanikanda rush for 10 yards gain to the PIT14 (#46 E.Adams), out of bounds. | |
| 2-4 PIT14 | (12:22) #2 I.Abanikanda rush for 2 yards gain to the PIT16 (#31 N.Peoples; #12 J.Williams). | |
| | (11:40) #8 K.Pickett pass complete to #3 J.Addison for 12 yards to the PIT28 (#44 D.Strong), out of bounds, 1ST DOWN. | P18 |
| 1-10 PIT28 | (10:59) #2 I.Abanikanda rush for 11 yards gain to the PIT39 (#31 N.Peoples; #45 T.Garbutt), 1ST DOWN. | R19 |
| 1-10 PIT39 | 0 (10:14) #2 I.Abanikanda rush for 17 yards gain to the VT44 (#44 D.Strong), 1ST DOWN. | R20 |
| 1-10 VT44 | (09:29) #22 V.Davis rush for 9 yards gain to the VT35 (#17 T.Daley). | |
| 2-1 VT35 | | |
| 3-1 VT35 | (07:56) #2 I.Abanikanda rush for 0 yards to the VT35 (#4 D.Hollifield; #31 N.Peoples). | |
| 4-1 VT35 | | R21 |
| 1-10 VT34 | (06:45) #2 I.Abanikanda rush for 4 yards gain to the VT30 (#15 K.Artis; #46 E.Adams). | |
| 2-6 VT30 | (06:02) #2 I.Abanikanda rush for 2 yards loss to the VT32 (#4 D.Hollifield; #41 J.Griffin). | |
| | (05:15) Timeout by PIT. | |
| 3-8 VT32 | | R22 |
| 1-10 VT21 | | |
| 2-9 VT20 | | |
| 2-14 VT25 | | |
| 3-12 VT23 | | |
| 4-5 VT16 | (02:04) #8 K.Pickett pass incomplete to #3 J.Addison. | |
| | 16 plays, 76 yards, 11:28 | |
| | ch drive starts at 02:00 | |
| | #24 M.Thomas rush for 4 yards gain to the VT20 (#57 B.Brima). | |
| 2-6 VT20 | | |
| 3-1 VT25 | | R12 |
| 1-10 VT37 | (00:29) #24 M.Thomas rush for 4 yards gain to the VT41 (#57 B.Brima). | |

 1-10 VT37 (00:29) #24 M.Thomas rush for 4 yards gain to the VT41 (#57 B.Brima).
 2-6 VT41 (00:03) #24 M.Thomas rush for 6 yards gain to the VT47 (#57 B.Brima; #36 C.Pine), 1ST DOWN. 5 plays, 31 yards, 02:00 R13

| | | Time | | 1st D | owns | | Conve | ersions | | | |
|---------------|-------|-------|---|-------|------|---|-------|---------|---------|----------|-----------|
| Summary | Score | Poss | R | Р | Х | Т | 3rd | 4td | Rushing | Passing | Penalties |
| Pitt | 0 | 11:28 | 4 | 1 | 0 | 5 | 2-4 | 1-2 | 14-73 | 1-2-0-12 | 2-9 |
| Virginia Tech | 0 | 03:32 | 3 | 0 | 0 | 3 | 1-2 | 0-0 | 7-46 | 0-2-0-0 | 0-0 |





| FOURTH QUARTER | | | | | | | | | PIT | | | | VT | | |
|------------------------|--------|------|-------|------|-------|------|------|--------------------|--------|----------|--------|------|-------|------|------|
| Score | | | | | | | | | 0 | | | | 0 | | |
| FIRST DOWNS | | | | | | | | | 5 | | | | 3 | | |
| RUSHES-YARDS (NE | Т) | | | | | | | | 14-73 | | | | 7-46 | 6 | |
| PASSING YDS (NET) | | | | | | | | | 12 | | | | 0 | | |
| Passes Cmp-Att-Int | | | | | | | | | 1-2-0 | | | | 0-2- | 0 | |
| TOTAL OFFENSE PL | AYS-YA | RDS | | | | | | | 16-85 | | | | 9-46 | 6 | |
| Fumble Returns-Yards | | | | | | | | | 0-0 | | | | 0-0 | | |
| Punt Returns-Yards | | | | | | | | | 0-0 | | | | 0-0 | | |
| Kickoff Returns-Yards | | | | | | | | | 0-0 | | | | 0-0 | | |
| Interception Returns-Y | ards | | | | | | | | 0-0 | | | | 0-0 | | |
| Punts (Number-Avg) | | | | | | | | | 0-0.0 | | | | 1-57 | 0 | |
| Fumbles-Lost | | | | | | | | | 0-0 | | | | 0-0 | | |
| Penalties-Yards | | | | | | | | | 2-9 | | | | 0-0 | | |
| Possession Time | | | | | | | | | 11:28 | | | | 03:3 | 2 | |
| Third-Down Conversion | IS | | | | | | | | 2 of 4 | | | | 1 of | 2 | |
| Fourth-Down Conversion | ons | | | | | | | | 1 of 2 | | | | 0 of | 0 | |
| Red-Zone Scores-Char | nces | | | | | | | | 0-1 | | | | 0-0 | | |
| | | PIT | т | | | | | | VIE | RGINI | A TECH | | | | |
| Rushing | No. | Gain | Loss | Net | TD | Lg | Avg | Rushing | No. | Gain | Loss | Net | TD | Lg | Avg |
| Israel Abanikanda | 11 | 65 | 2 | 63 | 0 | 17 | 5.7 | Malachi Thomas | 5 | 31 | 0 | 31 | 0 | 12 | - |
| Vincent Davis | 2 | 9 | 0 | 9 | 0 | 9 | 4.5 | Braxton Burmeister | 2 | 15 | 0 | 15 | 0 | 13 | 7.5 |
| Kenny Pickett | 1 | 1 | 0 | 1 | 0 | 1 | 1.0 | | | | | | | | |
| Passing | C-A-I | | ′ds T | ΓD | Long | g | Sack | Passing | C-A- | <u>۱</u> | | TD | Lon | g | Sack |
| Kenny Pickett | 1-2-0 | | 12 | 0 | 12 | | 0 | Braxton Burmeister | 0-2-0 |) | 0 | 0 | 0 | | 0 |
| Receiving | TAR | No. | Yards | 5 YA | AC | TD | Long | Receiving | TAR | No. | Yards | 5 Y/ | AC | TD | Long |
| Jordan Addison | 2 | 1 | 12 | 9 | Э | 0 | 12 | Tre Turner | 1 | 0 | 0 | (|) | 0 | 0 |
| | | | | | | | | Kaleb Smith | 1 | 0 | 0 | (|) | 0 | 0 |
| Punting | No. | Yds | Avg | Lor | ng | In20 | тв | Punting | No. | Yds | Avg | Loi | ng | In20 | тв |
| | | | | | | | | Peter Moore | 1 | 57 | 57.0 | 57 | 7 | 1 | 0 |
| Punt Returns | No. | | Yards | • | TD | L | .ong | Punt Returns | No. | | Yards | | TD | I | ong |
| Kick Returns | No. | | Yards | | TD | L | .ong | Kick Returns | No. | | Yards | | TD | I | ong |
| Tackles | UA- | A | Total | ; | Sacks | i | TFL | Tackles | UA- | Α | Total | | Sacks | ; | TFL |
| Bam Brima | 2-1 | | 3 | | 0.0 | | 0.0 | Nasir Peoples | 2-3 | } | 5 | | 0.0 | | 0.0 |
| A.J. Woods | 1-1 | | 2 | | 0.0 | | 0.0 | Dax Hollifield | 0-2 | 2 | 2 | | 0.0 | | 0.5 |
| Brandon Hill | 1-0 | | 1 | | 0.0 | | 0.0 | Dorian Strong | 2-0 | | 2 | | 0.0 | | 0.0 |
| Chase Pine | 0-1 | | 1 | | 0.0 | | 0.0 | Eli Adams | 1-1 | | 2 | | 0.0 | | 0.0 |
| Qtr Time Scoring P | lay | | | | | | | | | | | | | | V-H |

