

SCORE BY QUARTERS

Team	1st	2nd	3rd	4th	Total
Clemson	7	0	3	7	17
Pitt	0	14	10	3	27

SCORING SUMMARY

Qtr	Time	Scoring Play	V-H
1st	01:29	CLM - #26 P.Mafah 1 yd rush (#29 B.Potter kick), 8-80, 03:29	7-0
2nd	03:18	PIT - #3 J.Addison 23 yd pass from #8 K.Pickett (#91 S.Scarton kick), 13-90, 04:19	7-7
2nd	00:40	PIT - #11 T.Mack 39 yd pass from #8 K.Pickett (#91 S.Scarton kick), 9-76, 02:12	7-14
3rd	11:30	PIT - #7 S.Dennis 50 yd interception return (#91 S.Scarton kick), 03:30	7-21
3rd	06:56	CLM - #29 B.Potter 42 yd FG, 11-45, 04:27	10-21
3rd	01:10	PIT - #91 S.Scarton 44 yd FG, 11-49, 05:46	10-24
4th	09:30	PIT - #91 S.Scarton 34 yd FG, 11-64, 05:48	10-27
4th	07:56	CLM - #5 D.Uiagalelei 6 yd rush (#29 B.Potter kick), 5-72, 01:28	17-27

TIME DETAILS

Kickoff time: 03:35 PM End of Game: 06:51 PM Total elapsed: 03:16

OFFICIALS

Referee: Jeff Flanagan Umpire: Jim Eckl Linesman: Josiah Ford Line judge: Kirk Lewis Back judge: Michael Griffith Field judge: Wayne Rundell Side judge: Jeffery Shears Center judge: Jeff Tomlin Replay Official: Jack Cramer

WEATHER

Weather: Cloudy 52 F Wind: West 7 mph





Pasing710Pasing1013Pasing23NET VADS RUSHINC184162Rushing Attempts3043Average Per Rush5.53.8Rushing Tacubdoms20Yarks Galand Rushing170185Yarks Galand Rushing623Nett Yarks Lost Rushing623Nett Yarks Data151302Zarks Galand Rushing4.77.7Average Per Attempt4.77.7Average Per Completion10.112.1Pasing Tocchdowrs02Total Offeren Galand5.15.7Catal differen Galand5.15.7Catal differen Galand5.49.87Purtis-Yands5.439.87Average Per Purt44.842.2India 2011Average Varks Per Purt44.842.2India 20311Average Varks Per Purt44.842.2India 20311Average Varks Per Purt44.842.2India 20311Touchbacks011Touchbacks222India 203.56.375Avarage Varks Per Mut44.842.2India 20311Touchbacks222India 20311Touchback236.37Avarage Varks	FULL GAME	CLM	PIT
Pashig1013Pearly23NET YARDS RUSHING164162Rushing Attempts3043Average Per Rush553.8Rushing Touchdowns20Yards Gand Rushing623Yards Gand Rushing623Yards Gand Rushing630Completions Attempts Int15.32.225.39-0Xoverage Per Xutompts Int15.32.225.39-0Xoverage Per Xutompts Int15.32.225.39-0Xoverage Per Xutompts Int10.112.1Pasing Touchdowns02TOTAL OFFENSE YARDS315464Total offers per yas6288Average Gain Per Plays5157Total offers per yas52234189Average Variation101Paraltas : Number-Yards5245987Purts-YARDS523434Average Yards Per Punt44.8422Iasida 2011So Yards11Touchbacks01Paratas : Number-Yards2636.3Average Yards Per Klooff6286.3Yards Marks To22Yards To0.00.0Paratas : Number-Yards TD0.00.0Average Park Rubmer Yards TD0.00.0Average Per Rubm0.00.5Klooff Hards28.50.61Yards To0.400.0Paratas : Number Yards TD<	FIRST DOWNS	19	26
Promb23NET YADDS SNING164162Bashing Altampts3043Average Per Patah5.53.8Raching Tockholoms20Yards Cast Rushing170185Yards Lost Rushing633NET YADDS PASSING151302Completions Alternity152.2225.39.0Average Per Alternity4.77.7Average Per Alternity4.77.7Average Per Alternity10.112.1Passing Tockholoms02Total offense plays815464Average Ref Completion1.01.1Passing Tockholoms02Total offense plays5.15.7Average Per Alternity5.69.87Purtiss' ANDE Passing5.469.87Purtiss' ANDE Past5.469.87Purtiss' ANDE Past4.64.22India 20311Purtiss' ANDE2.22India 20311Purtiss' ANDE2.22India 203.22.2Net Xards Per Purt4.4.64.22India 20311Purt Stradis2.22.2Net Xards Per Kolort4.256.6.3Average Varis Per Nut4.64.2India 202.13.0Purt Stradis2.42.5Purt Stradis2.42.5Purt Stradis2.43.6 <td>Rushing</td> <td>7</td> <td>10</td>	Rushing	7	10
NEY ANDS PUSHING164162Bushing Attempts3633Bushing Touchdowns20Yands Ganed Rushing70185Yands Ganed Rushing633Yands Ganed Rushing633Completions-Attempts-Int1512302Completions-Attempts151302Completions-Attempts-Int152225380Average Per Attempt4.77.7Average Per Attempt02Total OFFERS YANDS315464Total Offer Bels YANDS5.15.2Average Per Attempt5.44.2Total Offer Bels YANDS5.234.18Average Per Attempt5.469.87Punters-Number-Lost9.401.1Punters-Number-Lost9.464.22Inside 2031Seradar Per Punt44.684.22Inside 2031Seradar Per Punt44.684.22Inside 2031Seradar Per Klokoff4.236.37Average Vardar Per Klokoff4.220Punt extrast. Number-Yands0.00Punt extrast. Number-Yands0.00Punt extrast. Number-Yands0.00Punt extrast. Number-Yands0.400.0Punt extrast. Number-Yands0.400.0Punt extrast. Number-Yands0.400.0Punt extrast. Number-Yands0.400.0Punt extrast. Number-Yands0.400.0<	Passing	10	13
Rushing Altempts3043Average Per Rush5.53.8Average Per Rush5.53.8Rushing Couldowns20Yards Galmed Rushing170185NET VARDS PASSING151302Comptotions Attomber Int15.532.22539.00Average Per Attempt4.77.7Average Per Attempt0.112.1Passing Toculoroms0.02Tof AL OPFENSE VARDS315464Tof AL OPFENSE VARDS5.15.7Fumbles: Number Lot1.01.0Passing Toculor Rush5.434.7Average Gain Per Play5.15.7Punt S-VARDS5.4639.87PUNT S-VARDS5.4639.87PUNT S-VARDS5.4639.87PUNT S-VARDS5.4639.87PUNT S-VARDS3.41Average Yards Per Punt44.842.2Nut Yards11Tocubhacks01Fair catch22KICKOFF-VARDS4.253.3Average Yards Per Kickoff63.26.375Average Per Ruth0.00.5Nut Yards20Punt terums: Number Yards-TD0.40.00.5Vards Per Kickoff2.8.311.0Interoptions: Number Yards-TD0.40.00.6Average Per Ruth0.00.0Average Per Ruth0.00.0Interoptions: Number Yards-TD0.40.00.6 <trr< td=""><td>Penalty</td><td>2</td><td>3</td></trr<>	Penalty	2	3
Average Per Nah5.53.8Bushing Touchlowms20Yards Gained Rushing170185Yards Gained Rushing623Yards Laist Bushing623Completions-Attempti-shit151302Completions-Attempti-shit155.2225:39-0Average Per Completion10.112.1Passing Touchlowms02Total offense plays6282Average Gain Per Play5.15.7Fumbles: Number Lot1-01-1Pensities: Wather Yards5-46967Punters-VARDS5-234.189Average Gain Per Play5-46967Punters-VARDS5-234.189Average Yards Per Punt44.842.2New Yards Per Punt44.842.2New Yards Per Punt44.842.2Inside 2031So-Yards11Touchbacks01So-Yards Per Klokoff42.5366.75New Yards Per Klokoff42.5436.30So-Yards Per Klokoff20Pari tathy Per Klokoff2.83.0So-Yards Per Klokoff2.83.0So-Yards1.01.0So-Yards2.83.0So-Yards2.90Per Klokoff2.83.0So-Yards2.01.0So-Yards2.00So-Yards2.02.1-0Average Per Klokoff2.83.0 <td>NET YARDS RUSHING</td> <td>164</td> <td>162</td>	NET YARDS RUSHING	164	162
Rushing20Yards Gained Rushing185185Yards Lois Inabing623NET YARDS PASSING1513022Completions-Attempts Int15382225390Average Per Attempt4.77.7Average Per Completion10.112.1Passing Touchdowns02TOTAL OFFENSE YARDS3154644Total offerse plays5.15.7Fumbles: Number Yards546987PUNTS-YARDS52234180Average Per Completion44.842.2Insidu Ser Punt44.842.2Insidu Ser Punt44.842.2Net Yards Per Punt44.842.2Net Yards Per Punt44.842.2Insidu Ser Punt44.842.2Insidu Ser Punt44.842.2Insidu Ser Punt42.536.3CircCoff-YARDS42.536.3Average Per Kickoff63.262.5Net Yards Per Kickoff63.263.6 <td>Rushing Attempts</td> <td>30</td> <td>43</td>	Rushing Attempts	30	43
Rushing Touchdowns20Yards Gained Rushing16523Yards Lois Rushing151302Net YArds PASING151302Completions-Attempts I-rd153.225.99.0Average PC rotempts In10.112.1Passing Touchdowns02TOTAL OFFENSE YARDS315464Total offense plays6.282Average PC Completions - Mark1.01.1Pendites: Number-Yards5.46987PUNTS-YARDS5.46987Average PC Completion1.01.1Pendites: Number-Yards5.46987PUNTS-YARDS5.234.180Average PC Completion4.4.84.22Net Yards Per Punt44.84.22Net Yards Per Punt4.4.84.22Inside 203150.4 Yards1.01.1Fair catch22KCKOFF-YARDS4.2536.37Average PC Rokoff63.26.25Net Yards Per Kickoff63.26.25Net Yards Per Kickoff63.26.26Net Yards Per Kickoff63.811.0 <td< td=""><td></td><td>5.5</td><td>3.8</td></td<>		5.5	3.8
Yards Lasing Hushing170185Yards Lasing Rushing6.523Completions-Attempts-Int15.82-225.99-0Average Par Attempt4.77.7Average Par Attempt4.77.7Average Par Attempt02TOTAL OFFENSE YARDS315464Total Offense plays6.282Average Gar Indows02TOTAL OFFENSE YARDS315464Total Offense plays6.15.7Average Gar Indows5.469.87Puntro-Kards5.469.87Puntro-Kards5.469.87Puntro-Kards5.434.18Average Varins Yards5.234.180Average Varins Yards5.234.180Average Varins Yards01Touchacks01Touchacks01Touchacks22KOKOFF-VARDS4.2536.375Average Yards Per Punt6.00Not Yards Per Kickoff6.326.375Average Per Rutur0.00Not Yards Per Kickoff220Punt returns: Number Yards-TD0.002-1.0Average Per Rutur0.00Average Per Rutur0.000Average Per Rutur0.000Average Per Rutur0.000Average Per Rutur0.000Average Per Rutur0.041.11Average Per Rutur0.85666.04Averag	Rushing Touchdowns	2	0
NET VARDS PASSING151302Completions-Attempt15.1225.39.0Average Per Attempt4.77.7Average Per Completion10.112.1Passing Touchdowns02TOTAL OFFENSE VARDS315464Total offense plays8282Average Gan Per Play5.15.7Fundtes: Number-Lost10.01.1Pentities: Number-Lost546987Punter-Svards Per Punt44.842.2Nerage Yards Per Punt44.842.2Inaide 203150- Yards11Touchdoaks0150- Yards63.22.2KICKOFF VARDS42536.375Average Yards Per Funt63.22.2Net Yards Per Kickoff63.22.2KICKOFF VARDS4.236.375Average Yards Per Kickoff63.22.2Not Yards Per Kickoff2.20Not Yards Per Return0.0-02.5Kickoff returns: Number Yards TD0.0-02.5Kickoff returns: Number Yards TD0.0-02.5Kickoff returns: Number Yards TD0.0-00Paresterine Number Yards TD0.0-00<	Yards Gained Rushing	170	185
Completions-Attempts-Int 15/32-2 25/39-0 Average PC rotempletion 10.1 12.1 Passing Touchdowns 0 2 Total offense plays 62 82 Average PC rotempletion 1.0 1.1 Total offense plays 62 82 Average Cain Per Play 5.1 5.7 Fumbles: Number-Vards 5.46 9.67 PURTS-YARDS 5.23 4.189 Average Yards Per Punt 44.8 42.2 Net Yards Per Punt 44.8 42.2 Net Yards Per Punt 44.8 42.2 Net Yards Per Kokoff 2.2 2 Yards Per Kokoff 2.2 2 Vaverage Yards Per Kokoff 42.5 36.3 Touchbacks 2 2 2 Vaverage Yards Per Kokoff 42.5 36.3 Yaverage Yards Per Kokoff 2.2 0 2 Net Yards Per Kokoff 42.5 36.3 3 Yaverage Yards Per Kokoff 42.5 36.3	Yards Lost Rushing	6	23
Average Per Attempt4.77.7Average Per Completion10.112.1Passing Touchdowns02TOTAL OFFENSE YARDS315444Total offense plays5.15.7Fumbles: Number-Lost1-01-1Penalties: Number-Vards5.69.87Puttro Yards Offense Print44.69.87Average Gain Per Play5.15.7Puttro Yards Offense Print44.69.87Average Yards Per Punt44.647.2Inside 203150- Yards31Touchbacks01Touchbacks01Touchbacks01CKCOFF-VARDS42.5363.75Average Yards Per Kloff63.262.5Net Yards Per Kloff63.262.5Net Yards Per Kloff63.262.5Net Yards Per Kloff63.262.5Net Yards Per Kloff63.263.7Puttro truins: Number Yards TD0.00.5Net Yards Per Kloff63.263.7Average Per Return0.00.5Nickoff Trutums: Number Yards TD0.00.5Nickoff Trutums: Number Yards TD0.00.5Nickoff Trutums: Number Yards TD0.00.6Nerage Per Return0.00.0Nerage Per Return0.00.6Nickoff Trutums: Number Yards TD0.00.6Nickoff Trutums: Number Yards TD0.00.6Nickoff Trutums: Number Yards	NET YARDS PASSING	151	302
Average Per Attempt4,77,7Average Per Completion10.112.1Passing Touchdowns02TOTAL OFFENSE YARDS315444Total offense plays6282Average Gain Per Play5.15.7Fumbles: Number-Lost1-01-1Penatitis: Number Yards5.2234.169Average Yards Per Punt44.647.2Average Yards Per Punt44.642.2Inside 203150- Yards01Touchbacks01Touchbacks01CKCOFF-YARDS42.5363.75Average Yards Per Kotoff63.22.2Average Yards Per Kotoff63.22.5Net Yards Per Kotoff63.22.5Net Yards Per Kotoff2.20Purt torums: Number Yards00Average Yards Per Kotoff63.22.5Net Yards Per Kotoff63.22.6Average Per Return0.02.6Average Per Return0.00.5Kickoff Touchbacks00Average Per Return0.00.6Average Per Return0.00.6Average Per Return0.00.6Average Per Return0.00.6Average Per Return0.00.6Interception: Number Yards00Average Per Return0.60.6Interception: Number Yards00Interception: Number Yards0.1<	Completions-Attempts-Int	15-32-2	25-39-0
Average Per Completion10.112.1Passing Touchdowns02Drail offense plays6282Average Gain Per Play5.15.7Fumbles: Number-Lost1-01-1Penaties: Number-Yards5.469.87PUNTS-YARDS5.2624.18Average Gain Per Play5.469.87PUNTS-YARDS5.2624.18Average Yards Per Punt44.647.2Inside 203150+ Yards11Touchbacks11Touchbacks11Fair catch22KCKOFF-YARDS4.2536.875Average Yards Per Kickoff6.326.25Net Yards Per Kickoff6.326.25Net Yards Per Kickoff6.326.25Net Yards Per Kickoff6.326.25Vardag Per Kickoff6.326.25Vardag Per Kickoff6.326.25Vardag Per Kickoff6.400.0Vardag Per Retur0.00.5Vardag Per Retur0.00.5Vardag Per Retur0.00.0Interceptions: Number-Yds-TD0.0-00.0Vareage Vards0.00.0Vareage Vards0.00.0Vareage Vards0.00.0Vareage Vards0.00.0Vareage Vards0.00.0Vareage Vards0.00.0Vareage Vards0.00.0Vareage Vards0.00.0 </td <td></td> <td>4.7</td> <td>7.7</td>		4.7	7.7
Passing Touchdowns 0 2 TOTAL OFFENSE YARDS 315 464 Total offense plays 62 82 Average Gain Per Play 5.1 5.7 Punbles: Number-Lost 5.0 1.1 Prenatitis: Number-Yards 546 9.87 Average Vards Per Punt 44.6 47.2 Net Yards Per Punt 44.8 42.2 Inside 20 3 1 50- Yards 0 1 Touchbacks 0 1 Fair catch 2 2 Net Yards Per Kickoff 42.5 66.37 Net Yards Per Kickoff 42.5 66.3 Touchbacks 2 2 Touchbacks 2 0 Touchbacks 2 2 Touchbacks 2 0 Touchbac		10.1	12.1
TOTAL OFFENSE YARDS315464Total offense plays6282Average Cain Per Play5.15.7Fundies: Number-Lost1-01-1Penalties: Number-Yards5.489.87PUNTS-YARDS5.2234.189Average Yards Per Punt44.647.2Inside 203150+ Yards11Touchbacks01Fair catch22KICKOFF-YARDS6.3756.375Average Yards Per Kickoff6.326.375Touchbacks22Net Yards Per Kickoff6.326.375Touchbacks22Net Yards Per Kickoff42.536.3Touchbacks22Punt returns: Number-Yards-TD0.00.0Average Yards Per Kickoff220Punt returns: Number-Yards-TD0.000.0Average Per Return26.811.0Interceptions: Number-Yards-TD0.000.0Average Per Return25.336.07Interceptions: Number-Yards-TD0.000.0Average Per Return25.536.07Interceptions: Number-Yards-TD0.00.0Average Per Return25.536.07Ist Quarter0.00.0Interceptions: Number-Yards-TD0.000.0Average Per Return25.536.07Ist Quarter0.00.0Indocations: Number-Yards-TD0.00.0Ist Quarter </td <td></td> <td>0</td> <td>2</td>		0	2
Average Gain Per Play 5.1 5.7 Fundhes: Number-Lots 1-0 1-1 Pendhies: Number-Yards 546 9-87 PUNTS-YARDS 5-223 4-189 Average Yards Per Punt 44.6 42.2 Inside 20 3 1 50+ Yards 1 1 Touchbacks 0 1 Fair catch 2 2 NetROFF YARDS 63.2 62.5 NetXoff For Kickoff 63.2 62.5 NetXoff For Xards Per Kickoff 63.2 62.5 NetXoff For Xards Per Kickoff 2 2 Average Yards Per Kickoff 0.0 2 Naverage Yards Per Kickoff 0.0 0 Punt returms: Number-Yards-TD 0.0 0 Naverage Per Return 0.0 0 Naverage Per Return 0.0 0 Functoriturms: Number-Yds-TD 0.0 0 Possession Time 25.53 36.07 Stal Quarter 0 0 <tr< td=""><td>TOTAL OFFENSE YARDS</td><td>315</td><td>464</td></tr<>	TOTAL OFFENSE YARDS	315	464
Funbles: Number-Yards1-01-1Penalties: Number-Yards5-469-87PUNTS-YARDS5-2234-189Average Yards Per Punt44.647.2Net Yards Per Punt44.647.2Inside 203150+ Yards11Touchbacks01Fair catch22KICKOFF-YARDS4-2536-375Average Yards Per Kickoff63.26.25Net Yards Per Kickoff63.22Touchbacks22Punt etums: Number-Yards-TD0-0-0Average Per Return0.0-0.5Kickoff returns: Number-Yds-TD0-0.0-0.5Niccelaneous Yards00Possession Time23.5336.071st Quater0.00Ard Quarter0.00Austage Conserversions00Possession Time23.5336.071st Quater0.1313.26Tind-Down Conversions0.01.1Fair Quater0.01.1Fair Qualer0.131.2Fair Qualer0.22.2Fair Qualer0.22.2Fair Qualer0.336.071st Quater0.00Postersions0.00Postersions0.01.1Condorsersions2.22Fair Qualer0.01.1Pout-Down Conversions0.01.1Pout-Down Conversions0.2<	Total offense plays	62	82
Funbles: Number-Yards1-01-1Penalties: Number-Yards5-469-87PUNTS-YARDS5-2234-189Average Yards Per Punt44.647.2Net Yards Per Punt44.647.2Inside 203150+ Yards11Touchbacks01Fair catch22KICKOFF-YARDS4-2536-375Average Yards Per Kickoff63.26.25Net Yards Per Kickoff63.22Touchbacks22Punt etums: Number-Yards-TD0-0-0Average Per Return0.0-0.5Kickoff returns: Number-Yds-TD0-0.0-0.5Niccelaneous Yards00Possession Time23.5336.071st Quater0.00Ard Quarter0.00Austage Conserversions00Possession Time23.5336.071st Quater0.1313.26Tind-Down Conversions0.01.1Fair Quater0.01.1Fair Qualer0.131.2Fair Qualer0.22.2Fair Qualer0.22.2Fair Qualer0.336.071st Quater0.00Postersions0.00Postersions0.01.1Condorsersions2.22Fair Qualer0.01.1Pout-Down Conversions0.01.1Pout-Down Conversions0.2<			
PURTS-YARDS5.2234.189Average Yards Per Punt44.647.2Net Yards Per Punt44.842.2Inside 203150+ Yards11Touchbacks01Fair catch22KICKOFF-YARDS42.5363.75Average Yards Per Kickoff42.536.3Net Yards Per Kickoff22Fair Catch Yards20Touchbacks22Punt returns: Number-Yards-TD0-0.02-1-0Average Per Return0.00.5Kickoff returns: Number-Yds-TD0-0.02-65-1Average Per Return0.00Interceptions: Number-Yds-TD0-0.02-65-1Fumble Returns: Number-Yds-TD0-0.00Possession Time23.5336:071st Quarter0.00Order0.5506:04Ath Quarter0.65.606:04Ath Quarter0.63.20Touchbacks2.20.2Faird Quarter0.41.110.18Fourth-Down Conversions0.41.1Fourth-Down Conversions0.21.2Touchback2.20.2Field goals0.21.2Sacka By: Number-Yards2.20.2Field goals0.21.2Sacka By: Number-Yards0.21.2Sacka By: Number-Yards2.20.2Field goals0.21.2Sacka By: Number-Yards2		1-0	
PURTS-YARDS5-2234-189Average Yards Per Punt44.647.2Inside 203150+ Yards1150+ Yards01Fair catch22RCMCFF-YARDS42.536.375Average Yards Per Kitchff63.262.5Net Yards Per Kitchff2.22Punt returns: Number-Yards-TD0.02-1.0Punt returns: Number-Yards-TD0.002-1.0Average Per Return0.00.5Kickoff returns: Number-Yds-TD0.002-1.0Average Per Return0.00.5Nickoff returns: Number-Yds-TD0.000.0Average Per Return0.00Nocessesion Time28.5336:071st Quarter0.610.0Ard Quarter0.630Ard Quarter0.640.66:04Atth Quarter0.630.0Fair Catch Sards2.20.2Ard Quarter0.630.0Ard Quarter0.630.0Ard Quarter0.640.66:04Atth Quarter0.630.0Fair Quarter0.621.2Fair Quarter0.20.2Fair Quarter0.00.2Fair Quarter0.00.2Articol Scores Chances2.20.2Fair Quarter0.21.2Fair Quarter0.21.2Fair Quarter0.21.2Fair Quarter0.21.2	Penalties: Number-Yards	5-46	9-87
Average Yards Per Punt 44.6 47.2 Net Yards Per Punt 44.8 42.2 Inside 20 3 1 Sol- Yards 1 1 Touchbacks 0 1 Fair catch 2 2 KCKOFF-YARDS 4253 6375 Average Yards Per Kickoff 63.2 62.5 Net Yards Per Kickoff 63.2 62.5 Poit returns: Number-Yards-TD 0.0 0 Poit returns: Number-Yds-TD 0.0 0.0 Net gage Per Return 26.8 11.0 Interceptions: Number-Yds-TD 0.0 0 Posteesion Time 23.5 36.07 1st Quarter 06.04 08.56 3rd Quarter 08.56 06.04	PUNTS-YARDS	5-223	
Net Yards Per Punt 44.8 42.2 Inside 20 3 1 50- Yards 1 1 Touchbacks 0 1 Fair catch 2 2 KCKOFF-YARDS 4253 66375 Average Yards Per Kickoff 63.2 62.5 Net Yards Per Kickoff 63.2 62.5 Net Yards Per Kickoff 63.2 62.5 Touchbacks 2 0 Fair Catch Yards 0.0 0.5 Kickoff Furstickoff 0.0 0.5 Kickoff Hums: Number-Yards-TD 0.00 0.5 Average Pe Return 26.8 11.0 Interceptions: Number-Yds-TD 0.00 0.0 Possesion Time 23.3 36.07 Ist Quarter 0.0 0 Possesion Time 0.60/4 0.65 3rd Quarter 0.61/4 13.26 Ath Quarter 0.61/4 13.26 Touchbown Conversions 0.0 1.1 Red-Don Scores-Cha	Average Yards Per Punt		47.2
Inside 20 3 1 50+ Yards 1 1 Touchbacks 0 1 Fair catch 2 2 KICKOFF-YARDS 4.253 6.375 Average Yards Per Kickoff 32.2 62.5 Net Yards Per Kickoff 42.5 36.3 Touchbacks 2 2 Fair Catch Yards 22 0 Punt returns: Number-Yards-TD 0-0 2-1-0 Average Per Return 0.0 -0.5 Kickoff returns: Number-Yds-TD 0-00 2-65-1 Average Per Return 0.0 0 Interceptions: Number-Yds-TD 0-0-0 2-65-1 Furble Returns: Number-Yds-TD 0-0-0 0 Fuerceptions: Number-Yds-TD 0-0-0 0 Possession Time 23:53 36:07 1st Quarter 06:04 06:56 3rd Quarter 06:04 06:56 3rd Quarter 06:04 01:34 Fourth-Down Conversions 4-11 10-18 <td>-</td> <td>44.8</td> <td>42.2</td>	-	44.8	42.2
50+ Yards 1 1 Touchbacks 0 1 Fair catch 2 2 KCKOFF-YARDS 4-253 6-375 Average Yards Per Kickoff 63.2 62.5 Net Yards Per Kickoff 63.2 62.5 Touchbacks 2 2 Fair Catch Yards 22 0 Punt returms: Number-Yards-TD 0-0-0 2-1-0 Average Per Return 0.0 -0.5 Kickoff returms: Number-Yds-TD 0-0-0 2-65-1 Average Per Return 28.8 11.0 Interceptions: Number-Yds-TD 0-0-0 2-65-1 Kickoff returms: Number-Yds-TD 0-0-0 0 Miscellaneous Yards 0 0 Possession Time 23:53 36:07 1st Quarter 06:04 06:04 4th Quarter 01:34 13:26 Third-Down Conversions 41:1 10-18 Fourth-Down Conversions 41:1 10-18 Fourth-Down Conversions 22 0.2 Touchdowns 2-2 1.2	Inside 20	3	
Fair catch 2 2 KICKOFF-VARDS 4.253 6.375 Average Yards Per Kickoff 63.2 62.5 Net Yards Per Kickoff 42.5 36.3 Touchbacks 2 2 Fair Catch Yards 0.0 2 2 Fair Catch Yards 2 0 0 Punt returms: Number-Yards-TD 0.00 -0.5 3 Average Per Returm 0.0 0.5 3 Kickoff returms: Number-Yds-TD 0.00 0 0 Average Per Returm 26.8 11.0 1 Interceptions: Number-Yds-TD 0-0.0 0 0 Miscellaneous Yards 0 0 0 Possession Time 23:53 36:07 36:04 1st Quarter 06:04 08:56 36:04 4th Quarter 01:34 13:26 16:04 Third-Down Conversions 4-11 10-18 12 Fourth-Down Conversions 2.2 0.2 12 <	50+ Yards		1
Fair catch 2 2 KICKOFF-VARDS 4.253 6.375 Average Yards Per Kickoff 63.2 62.5 Net Yards Per Kickoff 42.5 36.3 Touchbacks 2 0 Fair Catch Yards 0.0 0.2 Fair Catch Yards 0.0 0.0 Punt returns: Number-Yards-TD 0.0 0.5 Kickoff returns: Number-Yds-TD 4.107-0 1.11.0 Average Per Return 0.0 0.0 Kickoff returns: Number-Yds-TD 0-0.0 0.0 Miscellaneous Yards 0 0 Promble Returns: Number-Yds-TD 0-0.0 0 Miscellaneous Yards 0 0 Possession Time 23:53 36:07 1st Quarter 06:04 08:56 3rd Quarter 06:04 08:56 Yards Per Scores-Chances 22 1.2 Touchdowns 2.2 1.2 Touchdowns 2.2 0.2 Field Gaals 0.2 1.2 <	Touchbacks	0	1
Average Yards Per Kickoff 63.2 62.5 Net Yards Per Kickoff 42.5 36.3 Touchbacks 2 2 Fair Catch Yards 20 0 Punt returns: Number-Yards-TD 0-0-0 2-1-0 Average Per Return 0.0 -0.5 Kickoff returns: Number-Yds-TD 4-107-0 1.11-0 Average Per Return 0.0 -0.5 Interceptions: Number-Yds-TD 0-0-0 26-6-1 Fumble Returns: Number-Yds-TD 0-0-0 26-65-1 Fumble Returns: Number-Yds-TD 0-0-0 0 Possession Time 23:53 36:07 1st Quarter 06:04 08:56 3rd Quarter 06:04 08:56 3rd Quarter 08:56 06:04 Third-Down Conversions 4-11 10-18 Fourth-Down Conversions 2-2 0-2 Touchdowns 2-2 0-2 Field gaals 0-2 1-2 Auster 0-2 1-2 Touchdowns 2-	Fair catch	2	2
Average Yards Per Kickoff 63.2 62.5 Net Yards Per Kickoff 42.5 36.3 Touchbacks 2 2 Fair Catch Yards 20 0 Punt returns: Number-Yards-TD 0.0 2-1-0 Average Per Return 0.0 0.5 Kickoff returns: Number-Yds-TD 4-107-0 1.11-0 Average Per Return 0.0 0.0 Interceptions: Number-Yds-TD 0-0-0 26-65-1 Fumble Returns: Number-Yds-TD 0-0-0 0 Interceptions: Number-Yds-TD 0-0-0 0 Possession Time 23:53 36:07 1st Quarter 06:04 08:56 3rd Quarter 06:04 08:56 3rd Quarter 08:56 06:04 Hird-Down Conversions 4-11 10-18 Fourth-Down Conversions 2-2 0-2 Field Goals 0-2 1-2 Touchdowns 2-2 0-2 Field Goals 0-2 1-2	KICKOFF-YARDS	4-253	6-375
Net Yards Per Kickoff 42.5 36.3 Touchbacks 2 2 Fair Catch Yards 22 0 Punt returms: Number-Yads-TD 0-0-0 2-1-0 Average Per Return 0.0 -0.5 Kickoff returms: Number-Yds-TD 4-107-0 1-11-0 Average Per Return 26.8 11.0 Interceptions: Number-Yds-TD 0-0-0 2-65-1 Fumble Returns: Number-Yds-TD 0-0-0 0 Miscellaneous Yards 0 0 Possession Time 23:53 36:07 1st Quarter 06:04 08:56 3rd Quarter 06:04 08:56 3rd Quarter 0:134 13:26 Third-Down Conversions 4-11 10-18 Fourth-Down Conversions 0 1-1 Red-Zone Scores-Chances 2-2 1-2 Touchdowns 2-2 0-2 Field goals 0-2 1-2 Sacks By: Number-Yards 2-12 2 <tr td=""> 1-2 </tr>	Average Yards Per Kickoff	63.2	
Fair Catch Yards 22 0 Punt returms: Number-Yards-TD 0-0-0 21-0 Average Per Return 0.0 -0.5 Kickoft returns: Number-Yds-TD 4107-0 1-11-0 Average Per Return 26.8 11.0 Interceptions: Number-Yds-TD 0-0-0 2-65-1 Emble Returns: Number-Yds-TD 0-0-0 0-0-0 Miscellaneous Yards 0 0 0 Possession Time 23:53 36:07 15 1st Quarter 06:04 08:56 06:04 2nd Quarter 06:04 08:56 06:04 4th Quarter 01:34 13:26 11 Fourth-Down Conversions 4-11 10-18 12 Fourth-Down Conversions 2-2 1-2 12 Turdbowns 0-2 2-2 1-2 Touchdowns 2-2 1-2 12 Field goals 0-2 1-2 1-2 PAT Kicks 2-12 3-3 1-2	-	42.5	36.3
Number-Yards-TD 0-0-0 21-0 Average Per Return 0.0 -0.5 Kickoff returns: Number-Yds-TD 4-107-0 1-11-0 Average Per Return 26.8 11.0 Interceptions: Number-Yds-TD 0-0-0 2-65-1 Fumble Returns: Number-Yds-TD 0-0-0 2-65-1 Fumble Returns: Number-Yds-TD 0-0-0 0 Possession Time 23:53 36:07 1st Quarter 07:19 07:41 2nd Quarter 08:56 06:04 4th Quarter 01:34 13:26 Third-Down Conversions 4-11 10-18 Fourth-Down Conversions 0-0 2-2 Touchdowns 2-2 1-2 Touchdowns 2-2 0-2 Field Goals 2-12 3-3 Field Goals 1-1 2-2	Touchbacks	2	2
Average Per Return 0.0 -0.5 Kickoff returns: Number-Yds-TD 4-107-0 1-11-0 Average Per Return 26.8 11.0 Interceptions: Number-Yds-TD 0-0-0 2-65-1 Fumble Returns: Number-Yds-TD 0-0-0 0-0-0 Miscellaneous Yards 0 0 0 Possession Time 23:53 36:07 111 1st Quarter 06:04 08:56 06:04 2nd Quarter 06:04 08:56 06:04 4th Quarter 01:34 13:26 11 Fourth-Down Conversions 4-11 10-18 11 Fourth-Down Conversions 2-2 0-2 12 Touchdowns 2-2 0-2 12 Touchdowns 2-2 0-2 12 Sacks By: Number-Yards 2-12 1-2 2-2 PAT Kicks 2-2 3-3 1-1	Fair Catch Yards	22	0
Kickoff returns: Number-Yds-TD 4-107-0 1-11-0 Average Per Return 26.8 11.0 Interceptions: Number-Yds-TD 0-0-0 2-65-1 Fumble Returns: Number-Yds-TD 0-0-0 0 Miscellaneous Yards 0 0 Possession Time 23:53 36:07 1st Quarter 06:04 08:56 3rd Quarter 08:56 06:04 4th Quarter 01:34 13:26 Third-Down Conversions 4-111 10-18 Fourth-Down Conversions 2-2 2-2 Touchdowns 2-2 0-2 Field goals 0-2 1-2 PAT Kicks 2-12 1-2	Punt returns: Number-Yards-TD	0-0-0	21-0
Average Per Return 26.8 11.0 Interceptions: Number-Yds-TD 0-0-0 2-65-1 Fumble Returns: Number-Yds-TD 0-0-0 0-0-0 Miscellaneous Yards 0 0 0 Possession Time 23:53 36:07 36:07 1st Quarter 07:19 07:41 20 2nd Quarter 06:04 08:56 06:04 3rd Quarter 08:56 06:04 0 4th Quarter 01:34 13:26 0 Fourth-Down Conversions 4-11 10-18 0 Fourth-Down Conversions 2-2 1-2 Touchdowns 2-2 0-2 1-2 Sacks By: Number-Yards 2-12 1-2 PAT Kicks 2-2 3-3 3-3 Field Goals 1-1 2-2 3-3	Average Per Return	0.0	-0.5
Descriptions: Number-Yds-TD 0-0-0 2-65-1 Fumble Returns: Number-Yds-TD 0-0-0 0-0-0 Miscellaneous Yards 0 0 Possession Time 23:53 36:07 1st Quarter 07:19 07:41 2nd Quarter 06:04 08:56 3rd Quarter 08:56 06:04 4th Quarter 01:34 13:26 Third-Down Conversions 4-11 10-18 Fourth-Down Conversions 0-0 1-1 Red-Zone Scores-Chances 2-2 0-2 Touchdowns 2-2 0-2 Field goals 0-2 1-2 Sacks By: Number-Yards 2-12 1-2 PAT Kicks 2-2 3-3 Field Goals 1-1 2-2	Kickoff returns: Number-Yds-TD	4-107-0	1-11-0
Fumble Returns: Number-Yds-TD 0-0-0 0-0-0 Miscellaneous Yards 0 0 Possession Time 23:53 36:07 1st Quarter 07:19 07:41 2nd Quarter 06:04 08:56 3rd Quarter 08:56 06:04 4th Quarter 01:34 13:26 Third-Down Conversions 4-11 10-18 Fourth-Down Conversions 0-0 1-1 Red-Zone Scores-Chances 2-2 0-2 Touchdowns 2-2 0-2 Field goals 0-2 1-2 Sacks By: Number-Yards 2-12 1-2 PAT Kicks 2-2 3-3 Field Goals 1-1 2-2	Average Per Return	26.8	11.0
Fumble Returns: Number-Yds-TD 0-0-0 0-0-0 Miscellaneous Yards 0 0 Possession Time 23:53 36:07 1st Quarter 07:19 07:41 2nd Quarter 06:04 08:56 3rd Quarter 08:56 06:04 4th Quarter 01:34 13:26 Third-Down Conversions 4-11 10-18 Fourth-Down Conversions 0-0 1-1 Red-Zone Scores-Chances 2-2 0-2 Touchdowns 2-2 0-2 Field goals 0-2 1-2 Sacks By: Number-Yards 2-12 1-2 PAT Kicks 2-2 3-3 Field Goals 1-1 2-2	Interceptions: Number-Yds-TD	0-0-0	2-65-1
Possession Time 23:53 36:07 1st Quarter 07:19 07:41 2nd Quarter 06:04 08:56 3rd Quarter 08:56 06:04 4th Quarter 01:34 13:26 Third-Down Conversions 4-11 10-18 Fourth-Down Conversions 0-0 1-1 Red-Zone Scores-Chances 2-2 1-2 Touchdowns 2-2 0-2 Field goals 0-2 1-2 Sacks By: Number-Yards 2-12 1-2 PAT Kicks 2-2 3-3 Field Goals 1-1 2-2	Fumble Returns: Number-Yds-TD	0-0-0	0-0-0
1st Quarter 07:19 07:41 2nd Quarter 06:04 08:56 3rd Quarter 08:56 06:04 4th Quarter 01:34 13:26 Third-Down Conversions 4-11 10-18 Fourth-Down Conversions 0-0 1-1 Red-Zone Scores-Chances 2-2 1-2 Touchdowns 2-2 0-2 Field goals 0-2 1-2 Sacks By: Number-Yards 2-12 1-2 PAT Kicks 2-2 3-3 Field Goals 1-1 2-2	Miscellaneous Yards	0	0
2nd Quarter 06:04 08:56 3rd Quarter 08:56 06:04 4th Quarter 01:34 13:26 Third-Down Conversions 4-11 10-18 Fourth-Down Conversions 0-0 1-1 Red-Zone Scores-Chances 2-2 1-2 Touchdowns 2-2 0-2 Field goals 0-2 1-2 Sacks By: Number-Yards 2-12 1-2 PAT Kicks 2-2 3-3 Field Goals 1-1 2-2	Possession Time	23:53	36:07
3rd Quarter 08:56 06:04 4th Quarter 01:34 13:26 Third-Down Conversions 4-11 10-18 Fourth-Down Conversions 0-0 1-1 Red-Zone Scores-Chances 2-2 1-2 Touchdowns 2-2 0-2 Field goals 0-2 1-2 Sacks By: Number-Yards 2-12 1-2 Field Goals 2-2 3-3 Field Goals 1-1 2-2	1st Quarter	07:19	07:41
3rd Quarter 08:56 06:04 4th Quarter 01:34 13:26 Third-Down Conversions 4-11 10-18 Fourth-Down Conversions 0-0 1-1 Red-Zone Scores-Chances 2-2 1-2 Touchdowns 2-2 0-2 Field goals 0-2 1-2 Sacks By: Number-Yards 2-12 1-2 Field Goals 2-2 3-3 Field Goals 1-1 2-2	2nd Quarter	06:04	08:56
4th Quarter 01:34 13:26 Third-Down Conversions 4-11 10-18 Fourth-Down Conversions 0-0 1-1 Red-Zone Scores-Chances 2-2 1-2 Touchdowns 2-2 0-2 Field goals 0-2 1-2 Sacks By: Number-Yards 2-12 1-2 Field Goals 2-2 3-3 Field Goals 1-1 2-2			
Third-Down Conversions 4-11 10-18 Fourth-Down Conversions 0-0 1-1 Red-Zone Scores-Chances 2-2 1-2 Touchdowns 2-2 0-2 Field goals 0-2 1-2 Sacks By: Number-Yards 2-12 1-2 Field Goals 2-2 3-3 Field Goals 1-1 2-2			
Fourth-Down Conversions0-01-1Red-Zone Scores-Chances2-21-2Touchdowns2-20-2Field goals0-21-2Sacks By: Number-Yards2-121-2PAT Kicks2-23-3Field Goals1-12-2	Third-Down Conversions		
Red-Zone Scores-Chances 2-2 1-2 Touchdowns 2-2 0-2 Field goals 0-2 1-2 Sacks By: Number-Yards 2-12 1-2 PAT Kicks 2-2 3-3 Field Goals 1-1 2-2	Fourth-Down Conversions	0-0	
Touchdowns2-20-2Field goals0-21-2Sacks By: Number-Yards2-121-2PAT Kicks2-23-3Field Goals1-12-2	Red-Zone Scores-Chances		
Field goals 0-2 1-2 Sacks By: Number-Yards 2-12 1-2 PAT Kicks 2-2 3-3 Field Goals 1-1 2-2	Touchdowns		
Sacks By: Number-Yards 2-12 1-2 PAT Kicks 2-2 3-3 Field Goals 1-1 2-2	Field goals		
PAT Kicks 2-2 3-3 Field Goals 1-1 2-2	Sacks By: Number-Yards		
Field Goals 1-1 2-2	PAT Kicks		
	Field Goals		
	Points off Turnover	0	7





FULL GAME

CLEMSON

RUSHING	Ν	No. (Gain	Loss	Net	TD	Lç	g Avg
Will Shipley		10	52	0	52	0	14	4 5.2
DJ Uiagalelei		8	54	4	50	1	18	6.2
Kobe Pace		7	33	0	33	0	12	2 4.7
Taisun Phommachanh		2 17		2	15	0	17	7 7.5
Phil Mafah		3	14	0	14	1	7	4.7
Ajou Ajou		0	0	0	0	0	0	0.0
Totals	s:	30	170	6	164	2	18	3 5.5
PASSING		C-/	A-I	Yds	TD	Lo	ng	Sack
DJ Uiagalelei		12-2	25-2	128	0	3	6	1
Taisun Phommachanh		3-7	7-0	23	0	1	4	0
Tota	ıls:	15-3	32-2	151	0	3	6	1
RECEIVING		TAR	No.	Yard	s Y/	AC	TD	Long
Justyn Ross		9	5	59	2	20	0	27
Beaux Collins		10	5	23	2	1	0	10
Ajou Ajou		4	1	36		7	0	36
Will Brown		1	1	12	9	Э	0	12
Kobe Pace		2	1	9	1	2	0	9
Davis Allen		2	1	7		1	0	7
Will Shipley		2	1	5	1	0	0	5
Braden Galloway		1	0	0	(0	0	0
Dacari Collins		1	0	0	(0	0	0
Tota	ıls:	32	15	151	8	0	0	36

PUNTING			No.	Yds	Avg	Lo	ng	In20	тв
Will Spiers			5	223	44.6	5	1	3	0
	Tot	als:	5	223	44.6	5	1	3	0
RETURNS	RETURNS Punt				Kickof	ntercept			
	No	Yds	Lg	No	Yds	Lg	No	Yds	Lg
Will Shipley	0	0	0	4	107	32	0	0	0
Totals:	0	0	0	4	107	32	0	0	0

FIELD GOALS	Qtr	Time		Dist	Result	
B.T. Potter	3rd	06:56 42		42	G	OOD
KICKOFFS	No.	Yard	s /	Avg	тв	ОВ
B.T. Potter	4	Yards 253		53.2	2	0
ALL-PURPOSE	Rush	Rcv	KR	PR	IR	Total
Will Shipley	52	5	107	0	0	164
Justyn Ross	0	59	0	0	0	59
DJ Uiagalelei	50	0	0	0	0	50
		0	0	0	0	42
Kobe Pace	33	9	0	0	0	42

FUMBLES Clemson - DJ Uiagalelei 1-0

Pitt - Lucas Krull 1-1

PITT

RUSHING		No.	Gain	Loss	Net	TD	Lg	Avg	
Rodney Hammond Jr.		11	66	0	66	0	18	6.0	
Israel Abanikanda		9	58	2	56	0	24 6 6 2 8 2		
Vincent Davis		12	30	0	30	0	6	2.5	
Kenny Pickett		7	27	12	15	0	8	2.1	
Taysir Mack		1	4	0	4	0	4	4.0	
TEAM		3	0	9	-9	0	0	-3.0	
	Totals:	43	185	23	162	0	24	3.8	
PASSING		C-A-I		Yds	TD	Lon	g	Sack	
Kenny Pickett		25	25-39-0 302		2	39		2	
	Totals:	25	-39-0	302	2	39		2	

RECEIVING			TAR	No.	Yards	S YA	AC	TD	Long
Jordan Addison			7	5	84	1	8	1	29
Taysir Mack			4	3	59	8	3	1	39
Vincent Davis			4	3	24	1	5	0	9
Israel Abanikanda			5	3	20	1	0	0	10
Lucas Krull			4	2	29	e	6	0	16
Melquise Stovall			5	2	28	2	1	0	22
Jared Wayne			3	2	22	4	1	0	13
Gavin Bartholomew			2	2	18	1	9	0	11
Shocky Jacques-Louis			2	2	18	1	1	0	12
Jaylon Barden			2	1	0	1	l I	0	0
	Tot	als:	38	25	302	11	13	2	39
PUNTING			No.	Yds	Avg	Lor	ng	In20) TB
Kirk Christodoulou			4	189	47.2	58	В	1	1
	Tot	als:	4	189	47.2	58	В	1	1
RETURNS		Pun	t	I	Kickof			Inter	cept
	No	Yds	s Lg	No	Yds	Lg	No	b Yd	ls Lg
			-9			-9	140	, 10	
Jaylon Barden	1	-1	0	1	11	-9 11	0		- 3
Jaylon Barden Melquise Stovall	1 1	-1 0		-		-		0	0
			0	1	11	11	0	0	
Melquise Stovall	1	0	0	1 0	11 0	11 0	0	0	0 0 0 0 5 15
Melquise Stovall Damarri Mathis SirVocea Dennis Totals:	1 0	0	0 0 0	1 0 0 0 1	11 0 0 0 11	11 0 0 0 11	0 0 1 1 2	0 0 1! 5!	0 0 0 0 5 15 0 50
Melquise Stovall Damarri Mathis SirVocea Dennis	1 0 0	0 0 0	0 0 0 0	1 0 0 0 1	11 0 0 0	11 0 0 0	0 0 1 1 2	0 0 1 50 6	0 0 0 0 5 15 0 50
Melquise Stovall Damarri Mathis SirVocea Dennis Totals:	1 0 0	0 0 0	0 0 0 0 0 0	1 0 0 1 T	11 0 0 0 11	11 0 0 0 11	0 1 1 2 st	0 0 1 5 6 8	0 0 0 0 5 15 0 50 5 50
Melquise Stovall Damarri Mathis SirVocea Dennis Totals: FIELD GOALS	1 0 0	0 0 0	0 0 0 0 0 0 Qtr	1 0 0 1 T 0	11 0 0 0 11 ime	11 0 0 0 11 Dis	0 1 1 2 st	0 0 1! 50 6! Re G	0 0 0 0 5 15 0 50 5 50 esult
Melquise Stovall Damarri Mathis SirVocea Dennis Totals: FIELD GOALS Sam Scarton	1 0 0	0 0 0	0 0 0 0 0 0 0 0 0 0 0 0 0 0 0 0 0 0 0	1 0 0 1 T 0 0	11 0 0 11 ime 1:10	11 0 0 0 11 Dis 44	0 1 1 2 st 4	0 0 1! 50 6! Re G	0 0 0 0 5 15 0 50 5 50 esult
Melquise Stovall Damarri Mathis SirVocea Dennis Totals: FIELD GOALS Sam Scarton Sam Scarton KICKOFFS Ben Sauls	1 0 0	0 0 0	0 0	1 0 0 1 T 0 9 9 9 9 9 9 9 9 9 9 9 9 9 9 9 9 9 9	11 0 0 11 ime 1:10 9:30	11 0 0 0 11 Dis 34	0 0 1 2 st 4 4	0 0 1! 50 6! Re G G	0 0 0 0 5 15 0 50 5 50 esult 000 000 0 000 0 000 0
Melquise Stovall Damarri Mathis SirVocea Dennis Totals: FIELD GOALS Sam Scarton Sam Scarton KICKOFFS Ben Sauls ALL-PURPOSE	1 0 0	0 0 0	0 0 0 0 0 0 0 0 0 0 0 0 0 0 0 0 0 0 0	1 0 0 1 T 0 9 9 9 9 9 9 9 9 9 9 9 9 9 9 9 9 9 9	11 0 0 11 11 1:10 9:30 rds 75	11 0 0 11 Dis 44 34 Avg 62.5	0 0 1 1 2 st 4 4	0 0 11 50 6 8 6 8 6 8 6 7 8 0 6 7 8 0 7 8	0 0 0 0 5 15 0 50 5 50 6 50 6 0 0 0 0 0 0 0 0 0 0 0 0 0 0 0 0 0 0 0 0 0
Melquise Stovall Damarri Mathis SirVocea Dennis Totals: FIELD GOALS Sam Scarton Sam Scarton KICKOFFS Ben Sauls	1 0 0	0 0 0	0 0	1 0 0 1 T 0 9 9 9 9 9 9 9 9 9 9 9 9 9 9 9 9 9 9	11 0 0 11 ime 1:10 9:30 rds 75 v KR	11 0 0 11 Dis 44 34 Avg 62.5	0 0 1 2 st 4 5 R	0 0 18 50 68 Re G G G TB 2	0 0 0 0 5 15 0 50 5 50 esult 000 000 0 000 0 000 0
Melquise Stovall Damarri Mathis SirVocea Dennis Totals: FIELD GOALS Sam Scarton Sam Scarton KICKOFFS Ben Sauls ALL-PURPOSE Jordan Addison Israel Abanikanda	1 0 0	0 0 0	0 0 0 0 0 0 0 0 0 0 0 0 0 0 0 0 0 0 0	1 0 0 1 T 0 9 9 9 9 9 9 9 9 9 9 9 9 9 9 9 9 9 9	11 0 0 0 11 ime 1:10 9:30 rds 75 v KR 4 0	11 0 0 11 Dis 42 34 Avg 62.5 Pl	0 0 1 2 st 4 4 8 R	0 0 1 5 6 6 7 8 6 7 8 6 7 8 6 7 8 6 7 8 7 8 7 8	0 0 0 0 5 15 0 50 5 50 60 0 0 0 0 0 0 0 0 0 0 0 0 0 0 0 Total 84 76 76
Melquise Stovall Damarri Mathis SirVocea Dennis Totals: FIELD GOALS Sam Scarton Sam Scarton KICKOFFS Ben Sauls ALL-PURPOSE Jordan Addison	1 0 0	0 0 0	0 0 0 0 0 0 0 0 0 3rd 4th No. 6 Rush 0	1 0 0 1 T 0 9 9 9 9 9 9 9 9 9 9 9 9 9 9 9 9 9 9	11 0 0 0 11 ime 1:10 9:30 rds 75 v KR 0 0 0 0	11 0 0 0 11 Dis 62.5 62.5 PI 0	0 1 1 2 st 4 4 8 R	0 0 1 5 6 6 8 6 6 7 8 0 7 8 7 8 7 8 7 8 7 8 7 8 7 8 7 8 7	0 0 0 0 5 15 0 50 5 50 60 0 0 0 0 0 0 0 0 0 0 0 0 0 0 0 Total 84





Date: Oct 23, 2021 Site: Pittsburgh, Pennsylvania Stadium: Heinz Field Attendance: 60594

FULL GAME

# Name		Solo	Ast	Total	Sacks-Yds	TFL-Yds	FF	FR-Yds	Int-Yds	BrUp	Blks	QBH
47 James Skalski		6	10	16	0.0-0	0.0-0	0	0-0	0-0	0	0	0
24 Nolan Turner		5	5	10	0.0-0	0.0-0	1	0-0	0-0	0	0	0
25 Jalyn Phillips		5	4	9	0.0-0	0.0-0	0	0-0	0-0	0	0	0
9 R.J. Mickens		3	3	6	0.0-0	0.0-0	0	0-0	0-0	0	0	0
31 Mario Goodrich		1	4	5	0.0-0	0.0-0	0	0-0	0-0	1	0	1
0 Barrett Carter		1	4	5	0.0-0	0.0-0	0	0-0	0-0	1	0	0
10 Baylon Spector		1	4	5	1.0-9	1.0-9	0	0-0	0-0	0	0	0
22 Trenton Simpson		2	2	4	1.0-3	1.0-3	0	0-0	0-0	0	0	1
23 Andrew Booth Jr.		0	4	4	0.0-0	0.0-0	0	0-0	0-0	0	0	0
8 Tré Williams		1	2	3	0.0-0	1.0-2	0	0-0	0-0	0	0	0
7 Justin Mascoll		0	3	3	0.0-0	0.0-0	0	0-0	0-0	0	0	0
3 Xavier Thomas		1	1	2	0.0-0	0.0-0	0	0-0	0-0	0	0	3
12 Tyler Venables		1	1	2	0.0-0	0.0-0	0	0-0	0-0	1	0	0
21 Malcolm Greene		1	1	2	0.0-0	0.0-0	0	0-0	0-0	0	0	0
1 Andrew Mukuba		1	1	2	0.0-0	0.0-0	0	0-0	0-0	0	0	1
5 K.J. Henry		1	1	2	0.0-0	0.0-0	0	0-0	0-0	0	0	0
13 Tyler Davis		0	2	2	0.0-0	0.0-0	0	0-0	0-0	0	0	0
55 Payton Page		0	2	2	0.0-0	0.0-0	0	0-0	0-0	0	0	0
2 Fred Davis II		0	2	2	0.0-0	0.0-0	0	0-0	0-0	0	0	0
84 Davis Allen		1	0	1	0.0-0	0.0-0	0	0-0	0-0	0	0	0
32 Etinosa Reuben		1	0	1	0.0-0	0.0-0	0	1-0	0-0	0	0	0
46 Jack Maddox		1	0	1	0.0-0	0.0-0	0	0-0	0-0	0	0	0
33 Ruke Orhorhoro		0	1	1	0.0-0	0.0-0	0	0-0	0-0	0	0	0
16 Ray Thornton III		0	1	1	0.0-0	0.0-0	0	0-0	0-0	0	0	0
	Totals	33	58	91	2.0-12	3.0-14	1	1-0	0-0	3	0	6

PITT

#	Name		Solo	Ast	Total	Sacks-Yds	TFL-Yds	FF	FR-Yds	Int-Yds	BrUp	Blks	QBH
9	Brandon Hill		5	2	7	0.0-0	0.0-0	0	0-0	0-0	2	0	0
31	Erick Hallett		3	2	5	0.0-0	0.0-0	0	0-0	0-0	2	0	0
5	Deslin Alexandre		3	1	4	0.0-0	0.0-0	0	0-0	0-0	0	0	0
0	John Petrishen		2	2	4	0.0-0	0.0-0	0	0-0	0-0	0	0	0
14	Marquis Williams		3	0	3	0.0-0	2.0-3	0	0-0	0-0	0	0	0
21	Damarri Mathis		3	0	3	0.0-0	0.0-0	0	0-0	1-15	1	0	0
8	Calijah Kancey		2	1	3	0.0-0	1.0-2	1	0-0	0-0	0	0	0
87	Habakkuk Baldonado		2	1	3	1.0-2	1.0-2	0	0-0	0-0	0	0	1
7	SirVocea Dennis		2	0	2	0.0-0	0.0-0	0	0-0	1-50	0	0	0
10	Keyshon Camp		2	0	2	0.0-0	0.0-0	0	0-0	0-0	0	0	0
25	A.J. Woods		2	0	2	0.0-0	0.0-0	0	0-0	0-0	1	0	0
2	David Green		2	0	2	0.0-0	0.0-0	0	0-0	0-0	0	0	0
30	Brandon George		0	2	2	0.0-0	0.0-0	0	0-0	0-0	0	0	0
20	Wendell Davis		1	0	1	0.0-0	0.0-0	0	0-0	0-0	0	0	0
36	Chase Pine		1	0	1	0.0-0	0.0-0	0	0-0	0-0	0	0	0
50	Dayon Hayes		1	0	1	0.0-0	1.0-2	0	0-0	0-0	0	0	0
90	Ben Sauls		1	0	1	0.0-0	0.0-0	0	0-0	0-0	0	0	0
24	Phil Campbell		1	0	1	0.0-0	0.0-0	0	0-0	0-0	0	0	0
22	P.J. O'Brien		1	0	1	0.0-0	0.0-0	0	0-0	0-0	0	0	0
38	Cam Bright		1	0	1	0.0-0	0.0-0	0	0-0	0-0	0	0	0
24	Tamarion Crumpley		0	1	1	0.0-0	0.0-0	0	0-0	0-0	0	0	0
27	Buddy Mack III		0	1	1	0.0-0	0.0-0	0	0-0	0-0	0	0	0
35	Hudson Primus		0	1	1	0.0-0	0.0-0	0	0-0	0-0	0	0	0
6	John Morgan		0	0	0	0.0-0	0.0-0	0	0-0	0-0	0	0	1
		Totals	38	14	52	1.0-2	5.0-9	1	0-0	2-65	6	0	2









CLEMSON

			Drive Star	ted			Dri	ve Ended		Consu	umed
Team	Qtr	Spot	Time	Obtained	d .	Spot	Time		How lost	PI - Yds	TOP
CLM	1st	CLM47	13:18	Punt		PIT49	11:50		Punt	3 - 4	01:28
CLM		CLM37	10:20	Punt		PIT26	08:04		Interception	7 - 37	02:16
CLM		CLM20	04:58	Punt		PIT00	01:29		TOUCHDOWN	8 - 80	03:29
CLM		CLM35	00:06	Fumble		CLM50	13:44		Punt	4 - 15	01:22
CLM	2nd	CLM02	11:19	Punt		CLM44	07:37		Punt	9 - 42	03:42
CLM		CLM25	03:18	Kickoff		CLM25	02:52		Punt	3 - 0	00:26
CLM		CLM35	00:34	Kickoff		CLM41	00:00		End of half	3 - 6	00:34
CLM	3rd	CLM25	15:00	Kickoff		PIT47	11:30		Interception	7 - 28	03:30
CLM		CLM30	11:23	Kickoff		PIT25	06:56		*FIELD GOAL	11 - 45	04:27
CLM		CLM29	01:05	Kickoff		CLM32	00:18		Punt	3 - 3	00:47
CLM	4th	CLM28	09:24	Kickoff		PIT00	07:56	•	TOUCHDOWN	5 - 72	01:28
Clemson				Q1	Q2	G	3	Q4	H1	H2	Total
Time of po	ssession		C)7:19	06:04	08	:56	01:34	13:23	10:30	23:53
						-	_				

lime of possession	07:19	06:04	08:56	01:34	13:23	10:30	23:53	
3rd down conversions	1-3	0-3	3-5	0-0	1-6	3-5	4-11	
Average field position	CLM35	CLM21	CLM28	CLM28	CLM29	CLM28	CLM28	
4th down conversions	0-0	0-0	0-0	0-0	0-0	0-0	0-0	

PITT

4th down conversions

	1		D 01		I	D .1		O an anno a d				
			Drive Sta	arted		Driv	e Ended			Consumed		
Team	Qtr	Spot	Time	Obtained	Spot	Time	н	ow lost	PI - Yds	TOP		
PIT	1st	PIT15	14:56	Kickoff	PIT14	13:18		Punt	31	01:38		
PIT		PIT09	11:50	Punt	PIT15	10:20		Punt	3 - 6	01:30		
PIT		PIT20	08:04	Interception	PIT42	04:58		Punt	9 - 22	03:06		
PIT		PIT25	01:29	Kickoff	CLM35	00:06	F	umble	5 - 40	01:23		
PIT	2nd	PIT11	13:44	Punt	CLM46	11:19		Punt	5 - 43	02:25		
PIT		PIT10	07:37	Punt	CLM00	03:18	*TOL	JCHDOWN	13 - 90	04:19		
PIT		PIT24	02:52	Punt	CLM00	00:40	*TOL	JCHDOWN	9 - 76	02:12		
PIT	3rd	PIT25	06:56	Kickoff	CLM26	01:10	*FIE	LD GOAL	11 - 49	05:46		
PIT		PIT20	00:18	Punt	CLM16	09:30	*FIE	LD GOAL	11 - 64	05:48		
PIT	4th	PIT25	07:56	Kickoff	CLM26	00:00	Er	id of half	15 - 49	07:56		
Pitt				Q1	Q2	Q3	Q4	H1	H2	Total		
Time of po	ssession			07:41	08:56	06:04	13:26	16:37	19:30	36:07		
3rd down c	conversions			2-5	4-6	1-3	3-5	6-11	4-8	10-19		
Average fi	eld position			PIT17	PIT15	PIT23	PIT25	PIT16	PIT23	PIT18		

0-0

1-1

0-0

1-1

0-0

1-1

0-0





			Drive Sta	rted		Drive I	Ended	Consu	med
Team	Qtr	Spot	Time	Obtained	Spot	Time	How lost	PI - Yds	TOP
PIT	1st	PIT15	14:56	Kickoff	PIT14	13:18	Punt	31	01:38
CLM		CLM47	13:18	Punt	PIT49	11:50	Punt	3 - 4	01:28
PIT		PIT09	11:50	Punt	PIT15	10:20	Punt	3 - 6	01:30
CLM		CLM37	10:20	Punt	PIT26	08:04	Interception	7 - 37	02:16
PIT		PIT20	08:04	Interception	PIT42	04:58	Punt	9 - 22	03:06
CLM		CLM20	04:58	Punt	PIT00	01:29	*TOUCHDOWN	8 - 80	03:29
PIT		PIT25	01:29	Kickoff	CLM35	00:06	Fumble	5 - 40	01:23
CLM		CLM35	00:06	Fumble	CLM50	13:44	Punt	4 - 15	01:22
PIT	2nd	PIT11	13:44	Punt	CLM46	11:19	Punt	5 - 43	02:25
CLM		CLM02	11:19	Punt	CLM44	07:37	Punt	9 - 42	03:42
PIT		PIT10	07:37	Punt	CLM00	03:18	*TOUCHDOWN	13 - 90	04:19
CLM		CLM25	03:18	Kickoff	CLM25	02:52	Punt	3 - 0	00:26
PIT		PIT24	02:52	Punt	CLM00	00:40	*TOUCHDOWN	9 - 76	02:12
CLM		CLM35	00:34	Kickoff	CLM41	00:00	End of half	3 - 6	00:34
CLM	3rd	CLM25	15:00	Kickoff	PIT47	11:30	Interception	7 - 28	03:30
CLM		CLM30	11:23	Kickoff	PIT25	06:56	*FIELD GOAL	11 - 45	04:27
PIT		PIT25	06:56	Kickoff	CLM26	01:10	*FIELD GOAL	11 - 49	05:46
CLM		CLM29	01:05	Kickoff	CLM32	00:18	Punt	3 - 3	00:47
PIT		PIT20	00:18	Punt	CLM16	09:30	*FIELD GOAL	11 - 64	05:48
CLM	4th	CLM28	09:24	Kickoff	PIT00	07:56	*TOUCHDOWN	5 - 72	01:28
PIT		PIT25	07:56	Kickoff	CLM26	00:00	End of half	15 - 49	07:56





CI EMEON

CLEMS	SON		PITT		
Pos	##	OFFENSE	Pos	##	OFFENSE
QB	5	Uiagalelei, DJ	RB	2	Abanikanda, Israel
WR	8	Ross, Justyn	WR	3	Addison, Jordan
WR	11	Ajou, Ajou	TE	7	Krull, Lucas
RB	20	Pace, Kobe	QB	8	Pickett, Kenny
OL	54	Trotter, Mason	WR	11	Mack, Taysir
OG	56	Putnam, Will	OL	53	Kradel, Jake
OL	64	Parks, Walker	OL	55	Minor, Marcus
OL	65	Bockhorst, Matt	OL	57	Houy, Gabe
OT	71	McFadden, Jordan	OL	60	Drexel, Owen
WR	80	Collins, Beaux	OL	77	Warren, Carter
TE	84	Allen, Davis	TE	86	Bartholomew, Gavin
Pos	##	DEFENSE	Pos	##	DEFENSE
LB	0	Carter, Barrett	LB	0	Petrishen, John
DE	3	Thomas, Xavier	DL	5	Alexandre, Deslin
S	9	Mickens, R.J.	LB	7	Dennis, SirVocea
CB	23	Booth Jr., Andrew	DL	8	Kancey, Calijah
S	24	Turner, Nolan	DB	9	Hill, Brandon
S	25	Phillips, Jalyn	DB	14	Williams, Marquis
CB	31	Goodrich, Mario	LB	20	Davis, Wendell
RB	32	Segars Jr., Wise	DB	21	Mathis, Damarri
ΤK	33	Orhorhoro, Ruke	DB	31	Hallett, Erick
К	47	Morton, Hogan	DL	87	Baldonado, Habakkuk
DE	98	Murphy, Myles	DL	92	Bentley, Tyler

Clemson

1-Shipley, Will, 1-Mukuba, Andrew, 2-Davis II, Fred, 3-Collins, Dacari, 5-Henry, K.J., 6-Jones, Sheridan, 7-Phommachanh, Taisun, 7-Mascoll, Justin, 8-Williams, Tré, 9-Briningstool, Jake, 10-Spector, Baylon, 12-Venables, Tyler, 13-Davis, Tyler, 14-Swint, Kevin, 16-Thornton III, Ray, 17-Patterson, Kane, 20-Wiggins, Nate, 21-Rencher, Darien, 21-Greene, Malcolm, 22-Swinney, Will, 22-Simpson, Trenton, 26-Mafah, Phil, 27-Donnelly, Carson, 29-Potter, B.T., 30-Maguire, Keith, 32-Reuben, Etinosa, 42-Bentley, LaVonta, 46-Maddox, Jack, 47-Skalski, James, 48-Spiers, Will, 53-Upshaw, Regan, 54-Trotter Jr., Jeremiah, 55-Page, Payton, 74-Tate, Marcus, 75-Howard, Trent, 81-Swinney, Drew, 82-Brown, Will, 87-Ennis, Sage, 88-Galloway, Braden

Pitt

2-Green, David, 4-Stovall, Melquise, 5-Wayne, Jared, 6-Tipton, Tre, 6-Morgan, John, 9-Hammond Jr., Rodney, 10-Camp, Keyshon, 10-Barden, Jaylon, 11-Kamara, Bangally, 16-Temple, Nate, 18-Jacques-Louis, Shocky, 22-O'Brien, P.J., 22-Davis, Vincent, 24-Crumpley, Tamarion, 24-Campbell, Phil, 25-Woods, A.J., 25-Mimes, Kaymar, 26-Tallandier, Judson, 27-Mack III, Buddy, 30-George, Brandon, 34-DeShields, Solomon, 35-Primus, Hudson, 36-Pine, Chase, 38-Bright, Cam, 40-Carter, Daniel, 41-Zilinskas, Jake, 49-Floyd, Byron, 50-Hayes, Dayon, 50-Collier, Jason, 68-Zubovic, Blake, 78-Taylor, Branson, 81-Bradley, Jaden, 83-Vardzel, John, 90-Sauls, Ben, 91-Scarton, Sam, 94-Adomitis, Cal, 95-Danielson, Devin, 96-Maloney, Chris, 98-Christodoulou, Kirk





1st Quarter

1st Quarter	
Clemson wins toss and defers; PIT will receive; CLM will defend South end-zone.	
#29 B.Potter kickoff 61 yards to the PIT04 #10 J.Barden return 11 yards to the PIT15, End Of Play.	
Pitt drive starts at 14:56	
1-10 PIT15 #11 T.Mack rush for 4 yards gain to the PIT19 (#3 X.Thomas). 2-6 PIT19 #8 K.Pickett pass complete to #3 J.Addison for 3 yards to the PIT22 (#47 J.Skalski; #31 M.Goodrich).	
3-3 PIT22 PENALTY PIT False Start (#7 L.Krull) 5 yards from PIT22 to PIT17. NO PLAY.	
3-8 PIT17 #8 K.Pickett sacked for loss of 3 yards to the PIT14 (#22 T.Simpson).	
4-11 PIT14 #98 K.Christodoulou punt 39 yards to the CLM47 fair catch by #82 W.Brown at CLM47.	
3 plays, -1 yards, 01:38	
Clemson drive starts at 13:18	
1-10 CLM47 #5 D.Uiagalelei pass complete to #80 B.Collins for 1 yard loss to the CLM46 (#14 M.Williams).	
2-11 CLM46 #5 D.Uiagalelei pass complete to #80 B.Collins for 10 yards to the PIT44 (#31 E.Hallett), out of bounds.	
3-1 PIT44 PENALTY CLM False Start (#65 M.Bockhorst) 5 yards from PIT44 to PIT49. NO PLAY.	
3-6 PIT49 #5 D.Uiagalelei pass incomplete to #80 B.Collins.	
4-6 PIT49 #48 W.Spiers punt 40 yards to the PIT09 fair catch by #10 J.Barden at PIT09.	
3 plays, 4 yards, 01:28	
Pitt drive starts at 11:50 1-10 PIT09 #8 K.Pickett pass incomplete to #7 L.Krull.	
2-10 PIT09 #22 V.Davis rush for 0 yards to the PIT09 (#9 R.Mickens).	
3-10 PIT09 #8 K.Pickett pass complete to #4 M.Stovall for 6 yards to the PIT15 (#25 J.Phillips).	
4-4 PIT15 #98 K.Christodoulou punt 48 yards to the CLM37 fair catch by #82 W.Brown at CLM37.	
3 plays, 6 yards, 01:30	
Clemson drive starts at 10:20	
1-10 CLM37 #5 D.Uiagalelei pass incomplete to #88 B.Galloway.	
2-10 CLM37 #5 D.Uiagalelei rush for 15 yards gain to the PIT48 (#31 E.Hallett), 1ST DOWN.	R1
1-10 PIT48 #1 W.Shipley rush for 2 yards gain to the PIT46 (#7 S.Dennis).	-
2-8 PIT46 #1 W.Shipley rush for 8 yards gain to the PIT38, End Of Play, 1ST DOWN.	R2
 1-10 PIT38 #5 D.Uiagalelei pass incomplete to #80 B.Collins broken up by #9 B.Hill. 2-10 PIT38 #5 D.Uiagalelei pass complete to #82 W.Brown for 12 yards to the PIT26 (#5 D.Alexandre), 1ST DOWN. 	P3
 2-10 PIT38 #5 D.Uiagalelei pass complete to #82 W.Brown for 12 yards to the PIT26 (#5 D.Alexandre), 1ST DOWN. 1-10 PIT26 #5 D.Uiagalelei pass intercepted by #21 D.Mathis at PIT05 #21 D.Mathis return 15 yards to the PIT20 (#84 D.Allen). 	гэ
7 plays, 37 yards, 02:16	
Pitt drive starts at 08:04	
1-10 PIT20 #2 I.Abanikanda rush for 6 yards gain to the PIT26 (#32 E.Reuben).	
2-4 PIT26 #2 I.Abanikanda rush for 2 yards gain to the PIT28 (#9 R.Mickens; #7 J.Mascoll).	
3-2 PIT28 #8 K.Pickett rush for 4 yards gain to the PIT32, End Of Play, 1ST DOWN.	R1
1-10 PIT32 #2 I.Abanikanda rush for 3 yards gain to the PIT35 (#9 R.Mickens).	
2-7 PIT35 #8 K.Pickett pass incomplete to #3 J.Addison broken up by #31 M.Goodrich.	_
3-7 PIT35 #8 K.Pickett pass complete to #5 J.Wayne for 9 yards to the PIT44 QB hurried by #3 X.Thomas (#12 T.Venables), 1ST	P2
DOWN.	
1-10 PIT44 #8 K.Pickett pass incomplete to #5 J.Wayne QB hurried by #3 X.Thomas and #31 M.Goodrich.	
 2-10 PIT44 #2 I.Abanikanda rush for 2 yards loss to the PIT42 (#8 T.Williams). 3-12 PIT42 #8 K.Pickett pass incomplete to #7 L.Krull broken up by #12 T.Venables QB hurried by #3 X.Thomas and #22 T.Simpson. 	
4-12 PIT42 #98 K.Christodoulou punt 58 yards to the CLM00, Touchback.	
9 plays, 22 yards, 03:06	
Clemson drive starts at 04:58	
1-10 CLM20 #5 D.Uiagalelei rush for 18 yards gain to the CLM38 (#21 D.Mathis), 1ST DOWN.	R4
1-10 CLM38 #26 P.Mafah rush for 6 yards gain to the CLM44 (#20 W.Davis).	
2-4 CLM44 #5 D.Uiagalelei pass complete to #80 B.Collins for 2 yards loss to the CLM42 (#14 M.Williams).	_
3-6 CLM42 #5 D.Uiagalelei pass complete to #11 A.Ajou for 36 yards to the PIT22 (#14 M.Williams), 1ST DOWN.	P5
1-10 PIT22 #26 P.Mafah rush for 7 yards gain to the PIT15 (#9 B.Hill).	DC
2-3 PIT15 #5 D.Uiagalelei pass complete to #8 J.Ross for 10 yards to the PIT05 (#9 B.Hill), 1ST DOWN.	P6
1-G PIT05 #1 W.Shipley rush for 4 yards gain to the PIT01 (#24 T.Crumpley; #9 B.Hill). 2-G PIT01 #26 P.Mafah rush for 1 yard gain to the PIT00 TOUCHDOWN, clock 01:29.	
2-G PIT01 #26 P.Mafah rush for 1 yard gain to the PIT00 TOUCHDOWN, clock 01:29. PIT03 #29 B.Potter kick attempt good.	
Clemson 7, Pitt 0.	I

8 plays, 80 yards, 03:29	
#29 B.Potter kickoff 65 yards to the PIT00, Touchback.	
Pitt drive starts at 01:29	
1-10 PIT25 #8 K.Pickett pass incomplete to #22 V.Davis.	
2-10 PIT25 #8 K.Pickett pass complete to #86 G.Bartholomew for 11 yards to the PIT36 (#24 N.Turner), 1ST DOWN.	P3
1-10 PIT36 #8 K.Pickett pass complete to #3 J.Addison for 4 yards to the PIT40 (#47 J.Skalski; #0 B.Carter).	
2-6 PIT40 #8 K.Pickett pass complete to #22 V.Davis for 9 yards to the PIT49 (#47 J.Skalski; #21 M.Greene), 1ST DOWN.	P4

#8 K.Pickett pass complete to #7 L.Krull for 16 yards to the CLM35 fumbled by #7 L.Krull at CLM45 forced by #24 N.Turner recovered by CLM #32 E.Reuben at CLM35, End Of Play. 1-10 PIT49 5 plays, 40 yards, 01:23

Clemson drive starts at 00:06

1-10 CLM35 #20 K.Pace rush for 12 yards gain to the CLM47 (#31 E.Hallett; #30 B.George), 1ST DOWN.

		Time		1st Downs Conversions							
Summary	Score	Poss	R	Р	Х	Т	3rd	4td	Rushing	Passing	Penalties
Clemson	7	07:19	4	3	0	7	1-2	0-0	9-73	6-10-1-65	1-5
Pitt	0	07:41	1	3	0	4	2-5	0-0	8-14	7-12-0-58	1-5





. .

FIRST QUARTER	CLM	PIT
Score	7	0
FIRST DOWNS	7	4
RUSHES-YARDS (NET)	9-73	8-14
PASSING YDS (NET)	65	58
Passes Cmp-Att-Int	6-10-1	7-12-0
TOTAL OFFENSE PLAYS-YARDS	19-138	20-72
Fumble Returns-Yards	0-0	0-0
Punt Returns-Yards	0-0	0-0
Kickoff Returns-Yards	0-0	1-11
Interception Returns-Yards	0-0	1-15
Punts (Number-Avg)	1-40.0	3-48.3
Fumbles-Lost	0-0	1-1
Penalties-Yards	1-5	1-5
Possession Time	07:19	07:41
Third-Down Conversions	1 of 2	2 of 5
Fourth-Down Conversions	0 of 0	0 of 0
Red-Zone Scores-Chances	1-1	0-0
CLEMSON	PITT	

CLEMSON . . .

.. .

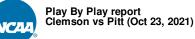
Rushing	No.	Gain	Loss	Net	TD	Lg	Avg
DJ Uiagalelei	2	33	0	33	0	18	16.5
Will Shipley	3	14	0	14	0	8	4.7
Phil Mafah	3	14	0	14	1	7	4.7
Kobe Pace	1	12	0	12	0	12	12.0
Passing	C-A	-1	Yds	TD	Lon	g	Sack
DJ Uiagalelei	6-10	-1	65	0	36		0
Receiving	TAR	No.	Yards	s YA	AC	TD	Long
Beaux Collins	5	3	7	1	4	0	10
Ajou Ajou	1	1	36	7	7	0	36
Will Brown	1	1	12	ę	Э	0	12
Justyn Ross	2	1	10	3	3	0	10
Punting	No.	Yds	Avg	Lor	ng	In20	тв
Will Spiers	1	40	40.0	4()	1	0
Punt Returns	No.		Yards		TD	L	.ong
Kick Returns	No.		Yards		TD	L	.ong
Tackles	UA-	٨	Total		Sacks		TFL
James Skalski	0-3		3		0.0	•	0.0
			-				
R.J. Mickens	2-1		3		0.0		0.0
Nolan Turner	2-0		2		0.0		0.0
Barrett Carter	0-1		1		0.0		0.0
Qtr Time Scoring Pl	ay						

	1-1				0-0			
	PITT							
Rushing	No.	Gain	Loss	Net	TD	Lg	Avg	
Israel Abanikanda	4	11	2	9	0	6	2.2	
Taysir Mack	1	4	0	4	0	4	4.0	
Kenny Pickett	2	4	3	1	0	4	0.5	
Vincent Davis	1	0	0	0	0	0	0.0	
Passing	C-A	-1	Yds	TD	Lon	g	Sack	
Kenny Pickett	7-12	-0	58	0	16	;	1	
Receiving	TAR	No.	Yards	s YA	AC	TD	Long	
Jordan Addison	3	2	7	4	1	0	4	
Lucas Krull	3	1	16	()	0	16	
Gavin Bartholomew	1	1	11	6	6		11	
Jared Wayne	2	1	9	1	1		9	
Punting	No.	Yds	Avg	Lor	ng	In20	тв	
Kirk Christodoulou	3	145	48.3	58	3	0	1	
Punt Returns	No.		Yards		TD	L	ong	
Kick Returns	No.		Yards		TD	L	ong	
Jaylon Barden	1		11		0		11	
Tackles	UA-	A	Total	:	Sacks	;	TFL	
Brandon Hill	2-1	l	3		0.0		0.0	
Erick Hallett	2-1		3		0.0		0.0	
Marquis Williams	3-0)	3	0.0			2.0	
Brandon George	0-1	l	1		0.0		0.0	
							V-H	

7-0

1st 01:29 CLM - #26 P.Mafah 1 yd rush (#29 B.Potter kick), 8-80, 03:29





		2nd Quarter	
1-10	CI M47	#5 D.Uiagalelei rush for 2 yards gain to the CLM49 (#30 B.George; #8 C.Kancey).	
		#20 K.Pace rush for 1 yard gain to the CLM50 (#36 C.Pine).	
		#5 D.Uiagalelei pass incomplete to #8 J.Ross.	
4-7	CLM50	#48 W.Spiers punt 39 yards to the PIT11 fair catch by #10 J.Barden at PIT11.	
_		4 plays, 15 yards, 01:22	
		ts at 13:44	
		#2 I.Abanikanda rush for 24 yards gain to the PIT35 (#1 A.Mukuba; #31 M.Goodrich), 1ST DOWN.	R5
		#8 K.Pickett pass complete to #3 J.Addison for 25 yards to the CLM40 (#1 A.Mukuba), 1ST DOWN.	P6
		#8 K.Pickett pass incomplete QB hurried by #1 A.Mukuba. #2 I.Abanikanda rush for 3 yards gain to the CLM37 (#47 J.Skalski).	
		#2 1.Abankanda rush for 5 yards gain to the CLM37 (#47 5.Skalski). #8 K.Pickett sacked for loss of 9 yards to the CLM46 (#10 B.Spector).	
4-16	CLM46	#98 K.Christodoulou punt 44 yards to the CLM02.	
		5 plays, 43 yards, 02:25	
		e starts at 11:19	
		#1 W.Shipley rush for 3 yards gain to the CLM05 (#0 J.Petrishen).	_
		#5 D.Uiagalelei pass complete to #80 B.Collins for 10 yards to the CLM15 (#31 E.Hallett), 1ST DOWN.	P8
		#1 W.Shipley rush for 4 yards gain to the CLM19 (#10 K.Camp).	DO
2-0	CLM26	#5 D.Uiagalelei pass complete to #84 D.Allen for 7 yards to the CLM26 (#9 B.Hill), 1ST DOWN. #5 D.Uiagalelei rush for 2 yards loss to the CLM24 (#50 D.Hayes).	P9
2-12	CLM20	#1 W.Shipley rush for 14 yards gain to the CLM38 (#0 J.Petrishen; #31 E.Hallett), 1ST DOWN.	R10
		#5 D.Uiagalelei pass incomplete to #1 W.Shipley.	1110
		#5 D.Uiagalelei pass complete to #80 B.Collins for 6 yards to the CLM44 (#25 A.Woods), out of bounds.	
	CLM44	#5 D.Uiagalelei pass incomplete to #84 D.Allen.	
4-4	CLM44	#48 W.Spiers punt 45 yards to the PIT11 #10 J.Barden return for 1 yard loss to the PIT10 (#47 J.Skalski), out of bounds.	
		9 plays, 42 yards, 03:42	
		ts at 07:37	
		#22 V.Davis rush for 3 yards gain to the PIT13 (#5 K.Henry). #8 K.Pickett pass complete to #18 S.Jacques-Louis for 6 yards to the PIT19 (#22 T.Simpson; #23 A.Booth Jr.).	
		#22 V.Davis rush for 2 yards gain to the PIT21 (#24 N.Turner; #47 J.Skalski), 1ST DOWN.	R7
	PIT21	#8 K.Pickett pass incomplete to #3 J.Addison.	117
	PIT21	#22 V.Davis rush for 0 yards to the PIT21 (#47 J.Skalski).	
3-10	PIT21	#8 K.Pickett pass complete to #5 J.Wayne for 13 yards to the PIT34 (#0 B.Carter), 1ST DOWN.	P8
1-10	PIT34	#8 K.Pickett pass complete to #22 V.Davis for 8 yards to the PIT42, End Of Play.	
		#8 K.Pickett pass incomplete to #4 M.Stovall.	-
3-2	PI142	#8 K.Pickett rush for 3 yards gain to the PIT45 (#13 T.Davis; #5 K.Henry), 1ST DOWN.	R9
		#8 K.Pickett pass complete to #3 J.Addison for 29 yards to the CLM26 (#25 J.Phillips), 1ST DOWN.	P10
1-10	GLIVI20	#8 K.Pickett pass incomplete to #11 T.Mack. (03:59) Timeout by CLM.	
2-10	CI M26	#8 K.Pickett pass complete to #2 I.Abanikanda for 3 yards to the CLM23 (#10 B.Spector; #25 J.Phillips).	
		#8 K.Pickett pass complete to #3 J.Addison for 23 yards to the CLM00 TOUCHDOWN, clock 03:18, 1ST DOWN.	P11
	CLM03	PENALTY CLM Offside (#31 M.Goodrich) 2 yards from CLM03 to CLM01. NO PLAY.	
	CLM01	#91 S.Scarton kick attempt good PENALTY CLM Offside declined.	
		Clemson 7, Pitt 7.	
		13 plays, 90 yards, 04:19	
Clom	eon driv	#90 B.Sauls kickoff 65 yards to the CLM00, Touchback. e starts at 03:18	
		#5 D.Uiagalelei pass incomplete to #80 B.Collins broken up by #31 E.Hallett.	
		#5 D.Uiagalelei pass incomplete to #10 B.Commis blocken up by #51 E.Hailett.	
2.10	OLMEO	(03:09) Timeout by PIT.	
3-10	CLM25	#5 D.Uiagalelei pass incomplete to #8 J.Ross broken up by #9 B.Hill QB hurried by #87 H.Baldonado.	
		#48 W.Spiers punt 51 yards to the PIT24.	
		3 plays, 0 yards, 00:26	
		ts at 02:52	
	PIT24	#2 I.Abanikanda rush for 2 yards gain to the PIT26 (#47 J.Skalski; #23 A.Booth Jr.).	X12
2-8	PIT26	#8 K.Pickett pass incomplete to #5 J.Wayne broken up by #22 T.Simpson, 1ST DOWN, PENALTY CLM Pass Interference (#22 T.Simpson) 9 yards from PIT26 to PIT35, 1ST DOWN. NO PLAY.	A12
1-10	PIT35	#8 K.Pickett pass incomplete QB hurried by #98 M.Murphy PENALTY PIT Holding (#77 C.Warren) 10 yards from PIT35 to	
1 10	11100	PIT25. NO PLAY.	
1-20	PIT25	#2 I.Abanikanda rush for 2 yards gain to the PIT27 (#31 M.Goodrich; #12 T.Venables).	
	PIT27	#8 K.Pickett pass incomplete to #2 I.Abanikanda PENALTY CLM Personal Foul (#10 B.Spector) 15 yards from PIT27 to	X13
		PIT42, 1ST DOWN.	
	PIT42	#8 K.Pickett pass complete to #11 T.Mack for 7 yards to the PIT49 (#10 B.Spector; #24 N.Turner).	D · · ·
2-3	PIT49	#8 K.Pickett pass complete to #2 I.Abanikanda for 7 yards to the CLM44 (#24 N.Turner), out of bounds, 1ST DOWN.	P14
1-10 2-5		#8 K.Pickett rush for 5 yards gain to the CLM39, End Of Play. #8 K.Pickett pass incomplete to #10 J.Barden.	
2-5 3-5		#8 K.Pickett pass incomplete to #10 J.Barden. #8 K.Pickett pass incomplete to #2 I.Abanikanda broken up by #0 B.Carter.	
3-5 4-5	CLM39	#8 K.Pickett pass complete to #11 T.Mack for 39 yards to the CLM00 TOUCHDOWN, clock 00:40, 1ST DOWN.	P15
		#91 S.Scarton kick attempt good.	
		Clemson 7, Pitt 14.	
		9 plays, 76 vards, 02:12	

9 plays, 76 yards, 02:12 #90 B.Sauls kickoff 62 yards to the CLM03 #1 W.Shipley return 32 yards to the CLM35 (#90 B.Sauls), out of bounds. Clemson drive starts at 00:34

1-10 CLM35 #5 D.Uiagalelei sacked for loss of 2 yards to the CLM33 (#87 H.Baldonado). (00:20) Timeout by CLM.



2-12 CLM33 #5 D.Uiagalelei pass incomplete to #11 A.Ajou broken up by #25 A.Woods. 3-12 CLM33 #20 K.Pace rush for 8 yards gain to the CLM41 (#24 P.Campbell).

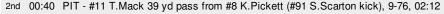
3 plays, 6 yards, 00:34

		Time		1st D	owns		Conve	rsions			
Summary	Score	Poss	R	Р	Х	Т	3rd	4td	Rushing	Passing	Penalties
Clemson	0	06:04	1	2	0	3	0-4	0-0	8-28	3-10-0-23	3-26
Pitt	14	08:56	3	6	2	11	4-6	1-1	10-35	10-17-0-160	1-10

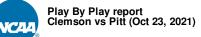




Score FIRST DOWNS									0				14		
									0				14		
FINST DOWNS									3				11		
RUSHES-YARDS (NE	Г)								8-28				10-35	5	
PASSING YDS (NET)									23				160		
Passes Cmp-Att-Int									3-10-0				10-17-	0	
TOTAL OFFENSE PL	RDS							18-51				27-19	5		
Fumble Returns-Yards									0-0				0-0		
Punt Returns-Yards											11				
Kickoff Returns-Yards									1-32				0-0		
Interception Returns-Ya	ards								0-0				0-0		
Punts (Number-Avg)									3-45.0				1-44.0)	
Fumbles-Lost									0-0				0-0		
Penalties-Yards									3-26				1-10		
Possession Time									06:04				08:56		
Third-Down Conversion	IS								0 of 4				4 of 6	6	
Fourth-Down Conversion	ons								0 of 0				1 of 1		
Red-Zone Scores-Char	nces								0-0				0-0		
	(CLEM	SON							PIT	т				
Rushing	No.	Gain	Loss	Net	TD	Lg	Avg	Rushing	No.	Gain	Loss	Net	TD	Lg	Av
Will Shipley	3	21	0	21	0	14	7.0	Israel Abanikanda	4	31	0	31	0	24	7.8
Kobe Pace	2	9	0	9	0	8	4.5	Vincent Davis	3	5	0	5	0	3	1.
DJ Uiagalelei	3	2	4	-2	0	2	-0.7	Kenny Pickett	3	8	9	-1	0	5	-0.
Passing	C-A-	l	Yds	TD	Lon	g	Sack	Passing	C-A	-1	Yds	TD	Lon	g	Sack
DJ Uiagalelei	3-10-	0	23	0	10)	1	Kenny Pickett	10-17	7-0	160	2	39		1
Receiving	TAR	No.	Yards	YA	C	TD	Long	Receiving	TAR	No.	Yards	YA	C	TD	Long
Beaux Collins	3	2	16	7	,	0	10	Jordan Addison	4	3	77	14	4	1	29
Davis Allen	2	1	7	1		0	7	Taysir Mack	3	2	46	8	;	1	39
Justyn Ross	2	0	0	C)	0	0	Israel Abanikanda	4	2	10	4		0	7
Will Shipley	1	0	0	C)	0	0	Jared Wayne	1	1	13	3	;	0	13
Punting	No.	Yds	Avg	Lor	ıg	In20	тв	Punting	No.	Yds	Avg	Lon	g	In20	TE
Will Spiers	3	135	45.0	51		2	0	Kirk Christodoulou	1	44	44.0	44		1	0
Punt Returns	No.		Yards	-	ΓD	L	ong	Punt Returns	No.		Yards	-	ГD	L	ong
								Jaylon Barden	1		-1		0		0
Kick Returns	No.		Yards	-	ΓD	L	.ong	Kick Returns	No.		Yards	-	ГD	L	ong
Will Shipley	1		32		0		32								
Tackles	UA-A	4	Total	;	Sacks	6	TFL	Tackles	UA-	A	Total	5	Sacks		TFL
James Skalski	3-2		5		0.0		0.0	Erick Hallett	1-1		2		0.0		0.0
Baylon Spector	1-2		3		1.0		1.0	John Petrishen	1-1		2		0.0		0.0
			3		0.0		0.0	A.J. Woods	1-0		1		0.0		0.0
			2		0.0		0.0	Ben Sauls	1-0		1		0.0		0.0
Nolan Turner1-2Andrew Booth Jr.0-2			_												V-H
	lav														
Qtr Time Scoring P 2nd 03:18 PIT - #3 J.	-				.										







3rd Quarter

			Sid Qualter	
			#90 B.Sauls kickoff 65 yards to the CLM00, Touchback.	
	Clem	son driv	e starts at 15:00	
	1-10	CLM25	#20 K.Pace rush for 6 yards gain to the CLM31 (#9 B.Hill).	
			#5 D.Uiagalelei pass complete to #20 K.Pace for 9 yards to the CLM40 (#5 D.Alexandre), 1ST DOWN.	P11
	1-10	CLM40	#5 D.Uiagalelei rush for 6 yards gain to the CLM46 fumbled by #5 D.Uiagalelei at CLM42 forced by #8 C.Kancey recovered	
			by CLM #11 A.Ajou at CLM46, End Of Play.	
	2-4		#20 K.Pace rush for 1 yard gain to the CLM47 (#87 H.Baldonado).	
	3-3		#5 D.Uiagalelei pass complete to #8 J.Ross for 4 yards to the PIT49 (#0 J.Petrishen), 1ST DOWN.	P12
	-	PIT49	#20 K.Pace rush for 2 yards gain to the PIT47 (#10 K.Camp).	
	2-8	PIT47	#5 D.Uiagalelei pass intercepted by #7 S.Dennis at PIT50 #7 S.Dennis return 50 yards to the CLM00 TOUCHDOWN, clock	
			11:30.	
ſ		CLIVIU3	#91 S.Scarton kick attempt good. Clemson 7, Pitt 21.	
L			7 plays, 28 yards, 03:30	
			#90 B.Sauls kickoff 62 yards to the CLM03 #1 W.Shipley return 27 yards to the CLM30 (#27 B.Mack III; #35 H.Primus).	
	Clem	son driv	e starts at 11:23	
			#1 W.Shipley rush for 2 yards gain to the CLM32 (#21 D.Mathis).	
			#1 W.Shipley rush for 2 yards gain to the CLM32 (#2 D.Green).	
	3-6		#7 T.Phommachanh pass complete to #8 J.Ross for 14 yards to the CLM48 (#21 D.Mathis), 1ST DOWN.	P13
			#7 T.Phommachanh rush for 17 yards gain to the PIT35 (#87 H.Baldonado; #9 B.Hill), 1ST DOWN.	R14
		PIT35	#1 W.Shipley rush for 3 yards gain to the PIT32 (#2 D.Green).	1114
		PIT32	#7 T.Phommachanh pass complete to #8 J.Ross for 4 yards to the PIT28 (#25 A.Woods).	
		PIT28	#7 T.Phommachanh pass complete to #1 W.Shipley for 5 yards to the PIT23 (#5 D.Alexandre), 1ST DOWN.	P15
		PIT23	#7 T.Phommachanh pass incomplete to #8 J.Ross.	1 10
		PIT23	#7 T.Phommachanh pass incomplete to #80 B.Collins broken up by #21 D.Mathis QB hurried by #6 J.Morgan.	
			#7 T.Phommachanh rush for 2 yards loss to the PIT25 (#8 C.Kancey).	
		PIT25	#29 B.Potter field goal attempt from 42 yards GOOD, clock 06:56.	
ſ			Clemson 10, Pitt 21.	
			11 plays, 45 yards, 04:27	
			#29 B.Potter kickoff 62 yards to the PIT03 fair catch by #10 J.Barden at PIT03.	
	Pitt d	rive star	ts at 06:56	
	1-10	PIT25	#22 V.Davis rush for 6 yards gain to the PIT31 (#25 J.Phillips).	
	2-4	PIT31	#8 K.Pickett pass complete to #22 V.Davis for 7 yards to the PIT38 (#47 J.Skalski), 1ST DOWN.	P16
	1-10	PIT38	#22 V.Davis rush for 1 yard gain to the PIT39, End Of Play.	
	2-9	PIT39	#8 K.Pickett pass complete to #11 T.Mack for 13 yards to the CLM48 (#21 M.Greene), out of bounds, 1ST DOWN.	P17
			#8 K.Pickett pass complete to #10 J.Barden for 0 yards to the CLM48 (#31 M.Goodrich).	
	2-10	CLM48	#8 K.Pickett pass complete to #4 M.Stovall for 22 yards to the CLM26 (#0 B.Carter; #23 A.Booth Jr.), 1ST DOWN.	P18
	1-10	CLM26	#8 K.Pickett rush for 3 yards gain to the CLM23 (#25 J.Phillips), out of bounds PENALTY PIT Holding (#53 J.Kradel) 10	
			yards from CLM26 to CLM36. NO PLAY.	
			#22 V.Davis rush for 2 yards gain to the CLM34 (#47 J.Skalski).	
	2-18	CLM34	#8 K.Pickett pass complete to #86 G.Bartholomew for 7 yards to the CLM27 (#13 T.Davis; #31 M.Goodrich) PENALTY PIT	
			Personal Foul (#22 V.Davis) 15 yards from CLM27 to CLM42.	
	2-26	CLM42	#2 I.Abanikanda rush for 16 yards gain to the CLM26 (#25 J.Phillips).	
	3-10	CLM26	#8 K.Pickett pass complete to #18 S.Jacques-Louis for 12 yards to the CLM14, End Of Play PENALTY PIT Holding (#55	
			M.Minor) 10 yards from CLM26 to CLM36. NO PLAY.	
	3-20	CLM36	#8 K.Pickett pass complete to #2 I.Abanikanda for 10 yards to the CLM26 (#47 J.Skalski; #25 J.Phillips).	
r	4-10	CLM26	#91 S.Scarton field goal attempt from 44 yards GOOD, clock 01:10.	
l			Clemson 10, Pitt 24.	
			11 plays, 49 yards, 05:46	
	01		#90 B.Sauls kickoff 65 yards to the CLM00 #1 W.Shipley return 29 yards to the CLM29 (#7 S.Dennis).	
			e starts at 01:05	
			#20 K.Pace rush for 3 yards gain to the CLM32 (#5 D.Alexandre; #0 J.Petrishen).	
	2-7		#7 T.Phommachanh pass incomplete to #80 B.Collins.	
	3-7	CLM32	#7 T.Phommachanh pass incomplete to #11 A.Ajou broken up by #31 E.Hallett.	
	4-7	ULIVI32	#48 W.Spiers punt 48 yards to the PIT20 #4 M.Stovall return 0 yards to the PIT20 (#46 J.Maddox).	
	Ditt A	rivo eter	3 plays, 3 yards, 00:47	

Pitt drive starts at 00:18

1-10 PIT20 #22 V.Davis rush for 4 yards gain to the PIT24 (#9 R.Mickens).

		Time		1st D	owns		Conve	ersions			
Summary	Score	Poss	R	Р	Х	т	3rd	4td	Rushing	Passing	Penalties
Clemson	3	08:56	1	4	0	5	3-5	0-0	10-40	5-10-1-36	0-0
Pitt	10	06:04	0	3	0	3	0-1	0-0	5-29	6-6-0-59	3-35





3-10

THIRD QUARTER										CLM				PIT		
Score										3				10		
FIRST DOWNS										5				3		
RUSHES-YARDS (NET)									10-40				5-29)	
PASSING YDS (NET)										36				59		
Passes Cmp-Att-Int										5-10-1				6-6-0)	
TOTAL OFFENSE PLA	YS-YAF	RDS								20-76				11-88	3	
Fumble Returns-Yards										0-0				0-0		
Punt Returns-Yards										0-0				1-0		
Kickoff Returns-Yards										2-56				0-0		
Interception Returns-Ya	rds									0-0				1-50)	
Punts (Number-Avg)										1-48.0				0-0.0)	
Fumbles-Lost										1-0				0-0		
Penalties-Yards										0-0				3-35	;	
Possession Time										08:56				06:04	4	
Third-Down Conversions	5									3 of 5				0 of	1	
Fourth-Down Conversion	าร									0 of 0				0 of (0	
Red-Zone Scores-Chano	ces									0-0				1-1		
	C	CLEM	ISON								PIT	т				
Rushing	No.	Gain	Loss	Net	TD	Lg	Avg	Rushing		No.	Gain	Loss	Net	TD	Lg	A
Taisun Phommachanh	2	17	2	15	0	17	7.5	Israel Abar	nikanda	1	16	0	16	0	16	16
Kobe Pace	4	12	0	12	0	6	3.0	Vincent Da	vis	4	13	0	13	0	6	3
Will Shipley	3	7	0	7	0	3	2.3									
DJ Uiagalelei	1	6	0	6	0	6	6.0									
Passing	C-A-I	,	/ds 1	D	Long		Sack	Passing		C-A-	I Y	ˈds T	٢D	Long	3	Sac
Taisun Phommachanh	3-7-0		23	0	14		0	Kenny Picl	kett	6-6-0) !	59	0	22	-	0
DJ Uiagalelei	2-3-1		13	0	9		0	2								
Receiving	TAR	No.	Yards	YA	с ті	D	Long	Receiving		TAR	No.	Yards	Y/	AC	TD	Lor
Justyn Ross	4	3	22	4	0)	14	Melquise S	tovall	1	1	22	1	7	0	22
Kobe Pace	2	1	9	12	0)	9	Taysir Mac		1	1	13	(C	0	13
Will Shipley	1	1	5	10	0)	5	Israel Abar		1	1	10	(6	0	10
Beaux Collins	2	0	0	0	0)	0	Vincent Da	vis	1	1	7	5	3	0	7
Punting	No.	Yds	Avg	Lon	a Ir	n20	тв	Punting		No.	Yds	Avg	Loi	na	In20	Т
Will Spiers	1	48	48.0	48		0	0			-		3	-	3	-	
Punt Returns	No.		Yards	-	D	-	ong	Punt Retu	rns	No.		Yards		TD	L	ong
			1 41 40	-	-	_		Melauise S		1		0		0	_	0
Kick Returns	No.		Yards	т	D	14	ong	Kick Retu		No.		Yards		TD	1	ong
Will Shipley	2		56		0		29	Nick Heldi		110.		14143			_	Jing
Tackles	LA-A	•	Total		acks		TFL	Tackles		UA-	Δ	Total		Sacks		TFI
						_			andra							0.0
Jalyn Phillips	2-1		3		0.0		0.0	Deslin Alex Brandon H		2-1		3		0.0		
James Skalski	2-1		3		0.0		0.0	Brandon H		1-1		2		0.0		0.0
Mario Goodrich	1-1		2		0.0		0.0	Calijah Kar	•	2-0		2		0.0		1.0
Andrew Booth Jr.	0-1		1		0.0		0.0	Damarri Ma	ainis	2-0)	2		0.0		0.0
Qtr Time Scoring Pl	-															V
3rd 11:30 PIT - #7 S.		•			•	.Sca	rton kick)	03:30								0 3
3rd 06:56 CLM - #29																

 3rd
 06:56
 CLM - #29
 B.Potter
 42 yd
 FG, 11-45, 04:27

 3rd
 01:10
 PIT - #91
 S.Scarton
 44 yd
 FG, 11-49, 05:46





			4th Quarter	
	2-6	PIT24	#9 R.Hammond Jr. rush for 18 yards gain to the PIT42 (#0 B.Carter; #24 N.Turner), 1ST DOWN.	R19
		PIT42	#9 R.Hammond Jr. rush for 4 yards gain to the PIT46 (#24 N.Turner; #55 P.Page).	
	2-6	PIT46	#9 R.Hammond Jr. rush for 3 yards gain to the PIT49 (#47 J.Skalski; #33 R.Orhorhoro).	Doo
		PIT49	#8 K.Pickett pass complete to #7 L.Krull for 13 yards to the CLM38 (#47 J.Skalski; #25 J.Phillips), 1ST DOWN.	P20
			#9 R.Hammond Jr. rush for 10 yards gain to the CLM28 (#2 F.Davis II; #9 R.Mickens), 1ST DOWN. #9 R.Hammond Jr. rush for 13 yards gain to the CLM15 (#9 R.Mickens; #2 F.Davis II), 1ST DOWN.	R21 R22
			#9 R.Hammond Jr. rush for 2 yards gain to the CLM13 (#9 R.Mickens) PENALTY PIT Holding (#57 G.Houy) 10 yards from	N22
	1-10	OLIVITS	CLM15 to CLM25. NO PLAY.	
	1-20	CLM25	#9 R.Hammond Jr. rush for 6 yards gain to the CLM19 (#13 T.Davis) PENALTY PIT Illegal Formation 5 yards from CLM25	
		01.1400	to CLM30. NO PLAY.	
			#22 V.Davis rush for 2 yards gain to the CLM28 (#47 J.Skalski).	
			#8 K.Pickett pass complete to #18 S.Jacques-Louis for 12 yards to the CLM16 (#24 N.Turner; #23 A.Booth Jr.).	
			#8 K.Pickett pass incomplete to #4 M.Stovall. #91 S.Scarton field goal attempt from 34 yards GOOD, clock 09:30.	
Г	<u> </u>	OLIVITO	Clemson 10, Pitt 27.	
L			11 plays, 64 yards, 05:48	
			#90 B.Sauls kickoff 56 yards to the CLM09 #1 W.Shipley return 19 yards to the CLM28 (#22 P.O'Brien).	
(Clem	son driv	e starts at 09:24	
			#5 D.Uiagalelei pass complete to #8 J.Ross for 27 yards to the PIT45 (#9 B.Hill), 1ST DOWN.	P16
		PIT45	#5 D.Uiagalelei pass incomplete to #3 D.Collins.	
2	2-10	PIT45	#5 D.Uiagalelei pass incomplete to #11 A.Ajou, 1ST DOWN, PENALTY PIT Pass Interference (#38 C.Bright) 12 yards from PIT45 to PIT33, 1ST DOWN. NO PLAY.	X17
	1-10	PIT33	#5 D.Uiagalelei pass incomplete to #9 J.Briningstool PENALTY PIT Holding (#21 D.Mathis) 10 yards from PIT33 to PIT23,	X18
			1ST DOWN. NO PLAY.	
		PIT23	#5 D.Uiagalelei rush for 7 yards gain to the PIT16, out of bounds.	_
		PIT16	#1 W.Shipley rush for 10 yards gain to the PIT06 (#38 C.Bright), 1ST DOWN.	R19
	1-G	PIT06	#5 D.Uiagalelei rush for 6 yards gain to the PIT00 TOUCHDOWN, clock 07:56.	
Г	1-G	PIT08 PIT03	#29 B.Potter kick attempt good.	
Ľ	1-G		#29 B.Potter kick attempt good. Clemson 17, Pitt 27.	
Ľ		PIT03	#29 B.Potter kick attempt good. Clemson 17, Pitt 27. 5 plays, 72 yards, 01:28 #29 B.Potter kickoff 65 yards to the PIT00, Touchback.	
Ľ	Pitt d	PIT03	#29 B.Potter kick attempt good. Clemson 17, Pitt 27. 5 plays, 72 yards, 01:28	
Ľ	Pitt d 1-10	PIT03 Irive star PIT25	Clemson 17, Pitt 27. 5 plays, 72 yards, 01:28 #29 B.Potter kickoff 65 yards to the PIT00, Touchback. ts at 07:56 #8 K.Pickett pass incomplete to #4 M.Stovall.	
	Pitt d 1-10 2-10	PIT03 Irive star PIT25 PIT25	Clemson 17, Pitt 27. 5 plays, 72 yards, 01:28 #29 B.Potter kickoff 65 yards to the PIT00, Touchback. ts at 07:56 #8 K.Pickett pass incomplete to #4 M.Stovall. #22 V.Davis rush for 3 yards gain to the PIT28 (#22 T.Simpson).	
	Pitt d 1-10 2-10 3-7	PIT03 Irive star PIT25 PIT25 PIT28	Clemson 17, Pitt 27. 5 plays, 72 yards, 01:28 #29 B.Potter kickoff 65 yards to the PIT00, Touchback. ts at 07:56 #8 K.Pickett pass incomplete to #4 M.Stovall. #22 V.Davis rush for 3 yards gain to the PIT28 (#22 T.Simpson). #8 K.Pickett rush for 8 yards gain to the PIT36 (#24 N.Turner), out of bounds, 1ST DOWN.	 R23
	Pitt d 1-10 2-10 3-7 1-10	PIT03 Irive star PIT25 PIT25 PIT28 PIT28 PIT36	#29 B.Potter kick attempt good. Clemson 17, Pitt 27. 5 plays, 72 yards, 01:28 #29 B.Potter kickoff 65 yards to the PIT00, Touchback. ts at 07:56 #8 K.Pickett pass incomplete to #4 M.Stovall. #22 V.Davis rush for 3 yards gain to the PIT28 (#22 T.Simpson). #8 K.Pickett rush for 8 yards gain to the PIT36 (#24 N.Turner), out of bounds, 1ST DOWN. #9 R.Hammond Jr. rush for 3 yards gain to the PIT39 (#47 J.Skalski; #16 R.Thornton III).	R23
	Pitt d 1-10 2-10 3-7 1-10	PIT03 Irive star PIT25 PIT25 PIT28	#29 B.Potter kick attempt good. Clemson 17, Pitt 27. 5 plays, 72 yards, 01:28 #29 B.Potter kickoff 65 yards to the PIT00, Touchback. ts at 07:56 #8 K.Pickett pass incomplete to #4 M.Stovall. #22 V.Davis rush for 3 yards gain to the PIT28 (#22 T.Simpson). #8 K.Pickett rush for 8 yards gain to the PIT36 (#24 N.Turner), out of bounds, 1ST DOWN. #9 R.Hammond Jr. rush for 3 yards gain to the PIT39 (#47 J.Skalski; #16 R.Thornton III). #9 R.Hammond Jr. rush for 1 yard gain to the PIT40 (#24 N.Turner).	R23
	Pitt d 1-10 2-10 3-7 1-10	PIT03 Irive star PIT25 PIT25 PIT28 PIT28 PIT36	Clemson 17, Pitt 27. 5 plays, 72 yards, 01:28 #29 B.Potter kickoff 65 yards to the PIT00, Touchback. ts at 07:56 #8 K.Pickett pass incomplete to #4 M.Stovall. #22 V.Davis rush for 3 yards gain to the PIT28 (#22 T.Simpson). #8 K.Pickett rush for 8 yards gain to the PIT36 (#24 N.Turner), out of bounds, 1ST DOWN. #9 R.Hammond Jr. rush for 3 yards gain to the PIT39 (#47 J.Skalski; #16 R.Thornton III). #9 R.Hammond Jr. rush for 1 yard gain to the PIT40 (#24 N.Turner). (05:40) Timeout by CLM.	R23
	Pitt d 1-10 2-10 3-7 1-10 2-7	PIT03 PIT25 PIT25 PIT28 PIT28 PIT36 PIT39	Clemson 17, Pitt 27. 5 plays, 72 yards, 01:28 #29 B.Potter kickoff 65 yards to the PIT00, Touchback. ts at 07:56 #8 K.Pickett pass incomplete to #4 M.Stovall. #22 V.Davis rush for 3 yards gain to the PIT28 (#22 T.Simpson). #8 K.Pickett rush for 8 yards gain to the PIT36 (#24 N.Turner), out of bounds, 1ST DOWN. #9 R.Hammond Jr. rush for 3 yards gain to the PIT39 (#47 J.Skalski; #16 R.Thornton III). #9 R.Hammond Jr. rush for 1 yard gain to the PIT40 (#24 N.Turner). (05:40) Timeout by CLM. (05:40) Timeout by PIT.	-
	Pitt d 1-10 2-10 3-7 1-10 2-7 3-6	PIT03 Irive star PIT25 PIT25 PIT28 PIT28 PIT36	Clemson 17, Pitt 27. 5 plays, 72 yards, 01:28 #29 B.Potter kickoff 65 yards to the PIT00, Touchback. ts at 07:56 #8 K.Pickett pass incomplete to #4 M.Stovall. #22 V.Davis rush for 3 yards gain to the PIT28 (#22 T.Simpson). #8 K.Pickett rush for 8 yards gain to the PIT36 (#24 N.Turner), out of bounds, 1ST DOWN. #9 R.Hammond Jr. rush for 3 yards gain to the PIT39 (#47 J.Skalski; #16 R.Thornton III). #9 R.Hammond Jr. rush for 1 yard gain to the PIT40 (#24 N.Turner). (05:40) Timeout by CLM.	R23
	Pitt d 1-10 2-10 3-7 1-10 2-7 3-6	PIT03 PIT25 PIT25 PIT25 PIT28 PIT36 PIT39 PIT40 PIT47	Clemson 17, Pitt 27. 5 plays, 72 yards, 01:28 #29 B.Potter kickoff 65 yards to the PIT00, Touchback. ts at 07:56 #8 K.Pickett pass incomplete to #4 M.Stovall. #22 V.Davis rush for 3 yards gain to the PIT28 (#22 T.Simpson). #8 K.Pickett rush for 8 yards gain to the PIT36 (#24 N.Turner), out of bounds, 1ST DOWN. #9 R.Hammond Jr. rush for 3 yards gain to the PIT39 (#47 J.Skalski; #16 R.Thornton III). #9 R.Hammond Jr. rush for 1 yard gain to the PIT40 (#24 N.Turner). (05:40) Timeout by CLM. (05:40) Timeout by PIT. #8 K.Pickett rush for 7 yards gain to the PIT47 (#10 B.Spector; #7 J.Mascoll), 1ST DOWN.	-
	Pitt d 1-10 2-10 3-7 1-10 2-7 3-6 1-10	PIT03 PIT25 PIT25 PIT25 PIT28 PIT36 PIT39 PIT40 PIT47 CLM47	Clemson 17, Pitt 27. 5 plays, 72 yards, 01:28 #29 B.Potter kickoff 65 yards to the PIT00, Touchback. ts at 07:56 #8 K.Pickett pass incomplete to #4 M.Stovall. #22 V.Davis rush for 3 yards gain to the PIT28 (#22 T.Simpson). #8 K.Pickett rush for 3 yards gain to the PIT36 (#24 N.Turner), out of bounds, 1ST DOWN. #9 R.Hammond Jr. rush for 3 yards gain to the PIT39 (#47 J.Skalski; #16 R.Thornton III). #9 R.Hammond Jr. rush for 1 yard gain to the PIT40 (#24 N.Turner). (05:40) Timeout by CLM. (05:40) Timeout by CLM. #9 R.Hammond Jr. rush for 6 yards gain to the PIT47 (#10 B.Spector; #7 J.Mascoll), 1ST DOWN. #9 R.Hammond Jr. rush for 6 yards gain to the CLM47 (#47 J.Skalski; #8 T.Williams). #9 R.Hammond Jr. rush for 6 yards gain to the CLM45 (#3 X.Thomas; #22 T.Simpson). (04:12) Timeout by CLM.	R24
	Pitt d 1-10 2-10 3-7 1-10 2-7 3-6 1-10 2-4 3-2	PIT03 PIT25 PIT25 PIT28 PIT28 PIT36 PIT39 PIT40 PIT47 CLM47 CLM45	Clemson 17, Pitt 27. 5 plays, 72 yards, 01:28 #29 B.Potter kickoff 65 yards to the PIT00, Touchback. ts at 07:56 #8 K.Pickett pass incomplete to #4 M.Stovall. #22 V.Davis rush for 3 yards gain to the PIT28 (#22 T.Simpson). #8 K.Pickett rush for 8 yards gain to the PIT36 (#24 N.Turner), out of bounds, 1ST DOWN. #9 R.Hammond Jr. rush for 3 yards gain to the PIT39 (#47 J.Skalski; #16 R.Thornton III). #9 R.Hammond Jr. rush for 1 yard gain to the PIT40 (#24 N.Turner). (05:40) Timeout by CLM. (05:40) Timeout by PIT. #8 K.Pickett rush for 7 yards gain to the PIT47 (#10 B.Spector; #7 J.Mascoll), 1ST DOWN. #9 R.Hammond Jr. rush for 6 yards gain to the CLM47 (#47 J.Skalski; #8 T.Williams). #9 R.Hammond Jr. rush for 6 yards gain to the CLM45 (#3 X.Thomas; #22 T.Simpson). (04:12) Timeout by CLM. #22 V.Davis rush for 6 yards gain to the CLM39 (#25 J.Phillips), 1ST DOWN.	-
	Pitt d 1-10 2-10 3-7 1-10 2-7 3-6 1-10 2-4 3-2	PIT03 PIT25 PIT25 PIT28 PIT28 PIT36 PIT39 PIT40 PIT47 CLM47 CLM45	Clemson 17, Pitt 27. 5 plays, 72 yards, 01:28 #29 B.Potter kickoff 65 yards to the PIT00, Touchback. ts at 07:56 #8 K.Pickett pass incomplete to #4 M.Stovall. #22 V.Davis rush for 3 yards gain to the PIT28 (#22 T.Simpson). #8 K.Pickett rush for 3 yards gain to the PIT36 (#24 N.Turner), out of bounds, 1ST DOWN. #9 R.Hammond Jr. rush for 3 yards gain to the PIT39 (#47 J.Skalski; #16 R.Thornton III). #9 R.Hammond Jr. rush for 1 yard gain to the PIT40 (#24 N.Turner). (05:40) Timeout by CLM. (05:40) Timeout by PIT. #8 K.Pickett rush for 7 yards gain to the PIT47 (#10 B.Spector; #7 J.Mascoll), 1ST DOWN. #9 R.Hammond Jr. rush for 6 yards gain to the CLM47 (#47 J.Skalski; #8 T.Williams). #9 R.Hammond Jr. rush for 2 yards gain to the CLM45 (#3 X.Thomas; #22 T.Simpson). (41:12) Timeout by CLM. #22 V.Davis rush for 6 yards gain to the CLM39 (#25 J.Phillips), 1ST DOWN. #22 V.Davis rush for 6 yards gain to the CLM38 (#25 J.Phillips), 1ST DOWN.	R24
	Pitt d 1-10 2-10 3-7 1-10 2-7 3-6 1-10 2-4 3-2 1-10	PIT03 PIT25 PIT25 PIT25 PIT28 PIT36 PIT39 PIT40 PIT47 CLM47 CLM45 CLM39	Clemson 17, Pitt 27. 5 plays, 72 yards, 01:28 #29 B.Potter kickoff 65 yards to the PIT00, Touchback. ts at 07:56 #8 K.Pickett pass incomplete to #4 M.Stovall. #22 V.Davis rush for 3 yards gain to the PIT28 (#22 T.Simpson). #8 K.Pickett rush for 8 yards gain to the PIT36 (#24 N.Turner), out of bounds, 1ST DOWN. #9 R.Hammond Jr. rush for 3 yards gain to the PIT39 (#47 J.Skalski; #16 R.Thornton III). #9 R.Hammond Jr. rush for 1 yard gain to the PIT40 (#24 N.Turner). (05:40) Timeout by CLM. (05:40) Timeout by PIT. #8 K.Pickett rush for 7 yards gain to the PIT47 (#10 B.Spector; #7 J.Mascoll), 1ST DOWN. #9 R.Hammond Jr. rush for 6 yards gain to the CLM47 (#47 J.Skalski; #8 T.Williams). #9 R.Hammond Jr. rush for 2 yards gain to the CLM45 (#3 X.Thomas; #22 T.Simpson). (04:12) Timeout by CLM. #22 V.Davis rush for 6 yards gain to the CLM39 (#25 J.Phillips), 1ST DOWN. #22 V.Davis rush for 1 yard gain to the CLM38 (#25 J.Phillips), 1ST DOWN. #22 V.Davis rush for 1 yard gain to the CLM38 (#25 J.Phillips), 1ST DOWN. #22 V.Davis rush for 1 yard gain to the CLM38 (#25 J.Phillips), 1ST DOWN. #22 V.Davis rush for 1 yard gain to the CLM38 (#25 J.Phillips), 1ST DOWN. #22 V.Davis rush for 1 yard gain to the CLM38 (#25 J.Phillips), 1ST DOWN. (R24
	Pitt d 1-10 2-10 3-7 1-10 2-7 3-6 1-10 2-4 3-2 1-10 2-9	PIT03 PIT25 PIT25 PIT25 PIT28 PIT36 PIT39 PIT40 PIT47 CLM47 CLM45 CLM39 CLM38	Clemson 17, Pitt 27. 5 plays, 72 yards, 01:28 #29 B.Potter kickoff 65 yards to the PIT00, Touchback. ts at 07:56 #8 K.Pickett pass incomplete to #4 M.Stovall. #22 V.Davis rush for 3 yards gain to the PIT28 (#22 T.Simpson). #8 K.Pickett rush for 8 yards gain to the PIT36 (#24 N.Turner), out of bounds, 1ST DOWN. #9 R.Hammond Jr. rush for 3 yards gain to the PIT39 (#47 J.Skalski; #16 R.Thornton III). #9 R.Hammond Jr. rush for 1 yard gain to the PIT40 (#24 N.Turner). (05:40) Timeout by CLM. (05:40) Timeout by PIT. #8 K.Pickett rush for 7 yards gain to the PIT47 (#10 B.Spector; #7 J.Mascoll), 1ST DOWN. #9 R.Hammond Jr. rush for 6 yards gain to the CLM47 (#47 J.Skalski; #8 T.Williams). #9 R.Hammond Jr. rush for 6 yards gain to the CLM45 (#3 X.Thomas; #22 T.Simpson). (04:12) Timeout by CLM. #22 V.Davis rush for 1 yard gain to the CLM39 (#25 J.Phillips), 1ST DOWN. #22 V.Davis rush for 6 yards gain to the CLM38 (#25 J.Phillips), 1ST DOWN. #22 V.Davis rush for 1 yard gain to the CLM38 (#25 J.Phillips), 1ST DOWN. #22 V.Davis rush for 4 yards gain to the CLM34 (#0 B.Carter; #10 B.Spector).	R24 R25
	Pitt d 1-10 2-10 3-7 1-10 2-7 3-6 1-10 2-4 3-2 1-10 2-9	PIT03 PIT25 PIT25 PIT25 PIT28 PIT36 PIT39 PIT40 PIT47 CLM47 CLM45 CLM39 CLM38	Clemson 17, Pitt 27. 5 plays, 72 yards, 01:28 #29 B.Potter kickoff 65 yards to the PIT00, Touchback. ts at 07:56 #8 K.Pickett pass incomplete to #4 M.Stovall. #22 V.Davis rush for 3 yards gain to the PIT28 (#22 T.Simpson). #8 K.Pickett rush for 8 yards gain to the PIT36 (#24 N.Turner), out of bounds, 1ST DOWN. #9 R.Hammond Jr. rush for 1 yard gain to the PIT39 (#47 J.Skalski; #16 R.Thornton III). #9 R.Hammond Jr. rush for 1 yard gain to the PIT40 (#24 N.Turner). (05:40) Timeout by CLM. (05:40) Timeout by PIT. #8 K.Pickett rush for 7 yards gain to the PIT47 (#10 B.Spector; #7 J.Mascoll), 1ST DOWN. #9 R.Hammond Jr. rush for 2 yards gain to the CLM47 (#47 J.Skalski; #8 T.Williams). #9 R.Hammond Jr. rush for 2 yards gain to the CLM45 (#3 X.Thomas; #22 T.Simpson). (04:12) Timeout by CLM. #22 V.Davis rush for 6 yards gain to the CLM39 (#25 J.Phillips), 1ST DOWN. #22 V.Davis rush for 6 yards gain to the CLM38 (#25 J.Phillips), 1ST DOWN. #22 V.Davis rush for 1 yard gain to the CLM38 (#25 J.Phillips); #55 P.Page). (03:25) Timeout by CLM. #9 R.Hammond Jr. rush for 4 yards gain to the CLM34 (#0 B.Carter; #10 B.Spector). #9 R.Hammond Jr. rush for 2 yards gain to the CLM34 (#8 T.Williams; #7 J.Mascoll) PENALTY CLM UNS: Unsportsmanlike	R24 R25
	Pitt d 1-10 2-10 3-7 1-10 2-7 3-6 1-10 2-4 3-2 1-10 2-9	PIT03 PIT25 PIT25 PIT25 PIT28 PIT36 PIT39 PIT40 PIT47 CLM47 CLM45 CLM39 CLM38	Clemson 17, Pitt 27. 5 plays, 72 yards, 01:28 #29 B.Potter kickoff 65 yards to the PIT00, Touchback. ts at 07:56 #8 K.Pickett pass incomplete to #4 M.Stovall. #22 V.Davis rush for 3 yards gain to the PIT28 (#22 T.Simpson). #8 K.Pickett rush for 8 yards gain to the PIT36 (#24 N.Turner), out of bounds, 1ST DOWN. #9 R.Hammond Jr. rush for 3 yards gain to the PIT39 (#47 J.Skalski; #16 R.Thornton III). #9 R.Hammond Jr. rush for 1 yard gain to the PIT40 (#24 N.Turner). (05:40) Timeout by CLM. (05:40) Timeout by CLM. (05:40) Timeout by CLM. (05:41) Timeout by CLM. (05:42) Timeout by CLM. (05:42) Timeout by CLM. #9 R.Hammond Jr. rush for 6 yards gain to the CLM47 (#47 J.Skalski; #8 T.Williams). #9 R.Hammond Jr. rush for 2 yards gain to the CLM45 (#3 X.Thomas; #22 T.Simpson). (04:12) Timeout by CLM. #22 V.Davis rush for 6 yards gain to the CLM39 (#25 J.Phillips), 1ST DOWN. #22 V.Davis rush for 1 yard gain to the CLM38 (#25 J.Phillips); #55 P.Page). (03:25) Timeout by CLM. #9 R.Hammond Jr. rush for 2 yards gain to the CLM38 (#0 B.Carter; #10 B.Spector). #9 R.Hammond Jr. rush for 2 yards gain to the CLM32 (#8 T.Williams; #7 J.Mascoll) PENALTY CLM UNS: Unsportsmanlike Conduct (#7 J.Mascoll) 15 yards from CLM32 t	R24 R25
	Pitt d 1-10 2-10 3-7 1-10 2-7 3-6 1-10 2-4 3-2 1-10 2-9 3-5	PIT03 PIT25 PIT25 PIT28 PIT28 PIT36 PIT39 PIT40 PIT47 CLM47 CLM47 CLM45 CLM39 CLM38 CLM38	Clemson 17, Pitt 27. 5 plays, 72 yards, 01:28 #29 B.Potter kickoff 65 yards to the PIT00, Touchback. ts at 07:56 #8 K.Pickett pass incomplete to #4 M.Stovall. #22 V.Davis rush for 3 yards gain to the PIT28 (#22 T.Simpson). #8 K.Pickett rush for 8 yards gain to the PIT36 (#24 N.Turner), out of bounds, 1ST DOWN. #9 R.Hammond Jr. rush for 3 yards gain to the PIT39 (#47 J.Skalski; #16 R.Thornton III). #9 R.Hammond Jr. rush for 1 yard gain to the PIT40 (#24 N.Turner). (05:40) Timeout by CLM. (05:40) Timeout by PIT. #8 K.Pickett rush for 6 yards gain to the PIT47 (#10 B.Spector; #7 J.Mascoll), 1ST DOWN. #9 R.Hammond Jr. rush for 2 yards gain to the CLM47 (#47 J.Skalski; #8 T.Williams). #9 R.Hammond Jr. rush for 2 yards gain to the CLM45 (#3 X.Thomas; #22 T.Simpson). (04:12) Timeout by CLM. #22 V.Davis rush for 6 yards gain to the CLM39 (#25 J.Phillips), 1ST DOWN. #22 V.Davis rush for 1 yard gain to the CLM38 (#25 J.Phillips); #55 P.Page). (03:25) Timeout by CLM. #9 R.Hammond Jr. rush for 4 yards gain to the CLM34 (#0 B.Carter; #10 B.Spector). #9 R.Hammond Jr. rush for 4 yards gain to the CLM32 (#8 T.Williams; #7 J.Mascoll) PENALTY CLM UNS: Unsportsmanlike Conduct (#7 J.Mascoll) 15 yards from CLM32 to CLM17, 1ST DOWN. (02:03) Timeout by PIT. <td>R24 R25</td>	R24 R25
	Pitt d 1-10 2-10 3-7 1-10 2-7 3-6 1-10 2-4 3-2 1-10 2-9 3-5 1-10	PIT03 PIT03 PIT25 PIT25 PIT28 PIT28 PIT36 PIT39 PIT40 PIT47 CLM47 CLM47 CLM45 CLM39 CLM38 CLM34 CLM17	Clemson 17, Pitt 27. 5 plays, 72 yards, 01:28 #29 B.Potter kickoff 65 yards to the PIT00, Touchback. ts at 07:56 #8 K.Pickett pass incomplete to #4 M.Stovall. #22 V.Davis rush for 3 yards gain to the PIT28 (#22 T.Simpson). #8 K.Pickett rush for 3 yards gain to the PIT36 (#24 N.Turner), out of bounds, 1ST DOWN. #9 R.Hammond Jr. rush for 3 yards gain to the PIT39 (#47 J.Skalski; #16 R.Thornton III). #9 R.Hammond Jr. rush for 1 yard gain to the PIT40 (#24 N.Turner). (05:40) Timeout by CLM. (05:40) Timeout by PIT. #8 K.Pickett rush for 7 yards gain to the PIT47 (#10 B.Spector; #7 J.Mascoll), 1ST DOWN. #9 R.Hammond Jr. rush for 2 yards gain to the CLM47 (#47 J.Skalski; #8 T.Williams). #9 R.Hammond Jr. rush for 2 yards gain to the CLM45 (#3 X.Thomas; #22 T.Simpson). (04:12) Timeout by CLM. #22 V.Davis rush for 6 yards gain to the CLM39 (#25 J.Phillips), 1ST DOWN. #22 V.Davis rush for 6 yards gain to the CLM38 (#25 J.Phillips); #55 P.Page). (03:25) Timeout by CLM. #9 R.Hammond Jr. rush for 4 yards gain to the CLM34 (#0 B.Carter; #10 B.Spector). #9 R.Hammond Jr. rush for 4 yards gain to the CLM32 (#8 T.Williams; #7 J.Mascoll) PENALTY CLM UNS: Unsportsmanlike Conduct (#7 J.Mascoll) 15 yards from CLM32 to CLM17, 1ST DOWN. (02:03) Timeout by PIT. <	R24 R25
	Pitt d 1-10 2-10 3-7 1-10 2-7 3-6 1-10 2-4 3-2 1-10 2-9 3-5 1-10 2-13	PIT03 PIT03 PIT25 PIT25 PIT28 PIT28 PIT36 PIT39 PIT40 PIT47 CLM47 CLM47 CLM47 CLM38 CLM38 CLM34 CLM17 CLM17 CLM20	Clemson 17, Pitt 27. 5 plays, 72 yards, 01:28 #29 B.Potter kickoff 65 yards to the PIT00, Touchback. ts at 07:56 #8 K.Pickett pass incomplete to #4 M.Stovall. #22 V.Davis rush for 3 yards gain to the PIT28 (#22 T.Simpson). #8 K.Pickett rush for 8 yards gain to the PIT36 (#24 N.Turner), out of bounds, 1ST DOWN. #9 R.Hammond Jr. rush for 3 yards gain to the PIT39 (#47 J.Skalski; #16 R.Thornton III). #9 R.Hammond Jr. rush for 1 yard gain to the PIT40 (#24 N.Turner). (05:40) Timeout by CLM. (05:40) Timeout by PIT. #8 K.Pickett rush for 6 yards gain to the PIT47 (#10 B.Spector; #7 J.Mascoll), 1ST DOWN. #9 R.Hammond Jr. rush for 2 yards gain to the CLM47 (#47 J.Skalski; #8 T.Williams). #9 R.Hammond Jr. rush for 2 yards gain to the CLM45 (#3 X.Thomas; #22 T.Simpson). (04:12) Timeout by CLM. #22 V.Davis rush for 6 yards gain to the CLM39 (#25 J.Phillips), 1ST DOWN. #22 V.Davis rush for 1 yard gain to the CLM38 (#25 J.Phillips); #55 P.Page). (03:25) Timeout by CLM. #9 R.Hammond Jr. rush for 4 yards gain to the CLM34 (#0 B.Carter; #10 B.Spector). #9 R.Hammond Jr. rush for 4 yards gain to the CLM32 (#8 T.Williams; #7 J.Mascoll) PENALTY CLM UNS: Unsportsmanlike Conduct (#7 J.Mascoll) 15 yards from CLM32 to CLM17, 1ST DOWN. (02:03) Timeout by PIT. <td>R24 R25</td>	R24 R25
	Pitt d 1-10 2-10 3-7 1-10 2-7 3-6 1-10 2-4 3-2 1-10 2-9 3-5 1-10 2-13	PIT03 PIT03 PIT25 PIT25 PIT28 PIT28 PIT36 PIT39 PIT40 PIT47 CLM47 CLM47 CLM47 CLM38 CLM38 CLM34 CLM17 CLM17 CLM20	Clemson 17, Pitt 27. 5 plays, 72 yards, 01:28 #29 B.Potter kickoff 65 yards to the PIT00, Touchback. ts at 07:56 #8 K.Pickett pass incomplete to #4 M.Stovall. #22 V.Davis rush for 3 yards gain to the PIT38 (#22 T.Simpson). #8 K.Pickett rush for 8 yards gain to the PIT36 (#24 N.Turner), out of bounds, 1ST DOWN. #9 R.Hammond Jr. rush for 3 yards gain to the PIT39 (#47 J.Skalski; #16 R.Thornton III). #9 R.Hammond Jr. rush for 1 yard gain to the PIT40 (#24 N.Turner). (05:40) Timeout by CLM. (05:40) Timeout by PIT. #8 K.Pickett rush for 7 yards gain to the PIT47 (#10 B.Spector; #7 J.Mascoll), 1ST DOWN. #9 R.Hammond Jr. rush for 6 yards gain to the CLM47 (#47 J.Skalski; #8 T.Williams). #9 R.Hammond Jr. rush for 6 yards gain to the CLM45 (#3 X.Thomas; #22 T.Simpson). (04:12) Timeout by CLM. #22 V.Davis rush for 6 yards gain to the CLM39 (#25 J.Phillips), 1ST DOWN. #22 V.Davis rush for 4 yards gain to the CLM34 (#0 B.Carter; #10 B.Spector). #9 R.Hammond Jr. rush for 4 yards gain to the CLM32 (#8 T.Williams; #7 J.Mascoll) PENALTY CLM UNS: Unsportsmanlike Conduct (#7 J.Mascoll) 15 yards from CLM32 to CLM17, 1ST DOWN. #9 R.Hammond Jr. rush for 2 yards gain to the CLM32 (#8 T.Williams; #7 J.Mascoll) PENALTY CLM UNS: Unsportsmanlike Conduct (#7 J.Mascoll) 15 yards from CLM32 to CLM17, 1ST DOWN. (02:03) Timeout by	R24 R25

		Time		1st D	owns		Conve	ersions			
Summary	Score	Poss	R	Р	Х	т	3rd	4td	Rushing	Passing	Penalties
Clemson	7	01:34	1	1	2	4	0-0	0-0	3-23	1-2-0-27	1-15
Pitt	3	13:26	6	1	1	8	4-6	0-0	20-84	2-4-0-25	4-37





FOURTH QUARTER								C	LM				PIT		
Score									7				3		
FIRST DOWNS									4				8		
RUSHES-YARDS (NE	T)							3	-23				20-84		
PASSING YDS (NET)								:	27				25		
Passes Cmp-Att-Int								1-	2-0				2-4-0		
TOTAL OFFENSE PL	AYS-YA	RDS						5	24-109						
Fumble Returns-Yards								(0-0						
Punt Returns-Yards								(0-0				0-0		
Kickoff Returns-Yards								1	-19				0-0		
Interception Returns-Y	ards							(0-0				0-0		
Punts (Number-Avg)								0-	0.0				0-0.0		
Fumbles-Lost								()-0				0-0		
Penalties-Yards								1	-15				4-37		
Possession Time								01	1:34				13:26	5	
Third-Down Conversion	ns							0	of 0				4 of 6	5	
Fourth-Down Conversion	ons							0	of 0				0 of 0)	
Red-Zone Scores-Cha	nces								-1				0-1		
	(CLEMS	SON							PIT	т				
Rushing	No.	Gain	Loss	Net	TD	Lg	Avg	Rushing	No.	Gain	Loss	Net	TD	Lg	Av
DJ Uiagalelei	2	13	0	13	1	7	6.5	Rodney Hammond Jr.	11	66	0	66	0	18	6.0
Will Shipley	1	10	0	10	0	10	10.0	Kenny Pickett	2	15	0	15	0	8	7.
								Vincent Davis	4	12	0	12	0	6	3.0
								TEAM	3	0	9	-9	0	0	-3.
Passing	C-A-I	Y	ds 1	ГD	Long	3	Sack	Passing	C-A-	I Y	ds T	٢D	Long	I	Sack
DJ Uiagalelei	1-2-0	2	27	0	27		0	Kenny Pickett	2-4-0) 2	25	0	13		0
Receiving	TAR	No.	Yards	Y A	AC	TD	Long	Receiving	TAR	No.	Yards	S YA	AC -	TD	Long
Justyn Ross	1	1	27	1	3	0	27	Lucas Krull	1	1	13	(6	0	13
Dacari Collins	1	0	0	()	0	0	Shocky Jacques-Louis	1	1	12	Ę	5	0	12
								Melquise Stovall	2	0	0	()	0	0
Punting	No.	Yds	Avg	Lor	ng	In20	ТВ	Punting	No.	Yds	Avg	Loi	ng	In20	TE
Punt Returns	No.		Yards		TD	L	ong	Punt Returns	No.		Yards		TD	L	ong
Kick Returns	No.		Yards		TD	L	ong	Kick Returns	No.		Yards		TD	L	ong
Will Shipley	1		19		0		19								
Tackles	UA-/	A	Total	:	Sacks		TFL	Tackles	UA-	Α	Total	:	Sacks		TFL
James Skalski	1-4		5		0.0		0.0	Brandon Hill	1-0		1		0.0		0.0
Nolan Turner	2-3		5		0.0		0.0	Cam Bright	1-0		1		0.0		0.0
Jalyn Phillips	1-2		3		0.0		0.0	P.J. O'Brien	1-0		1		0.0		0.0
• •	0-2		2		0.0		0.0	-	-				-		
Barrett Carter					-										
Barrett Carter Qtr Time Scoring F	Plav														V-H

