

SCORE BY QUARTERS

Team	1st	2nd	3rd	4th	Total
Wisconsin	14	7	6	11	38
Purdue	3	0	14	0	17

SCORING SUMMARY

Qtr	Time	Scoring Play	V-H
1st	10:05	WIS - #8 T.Mordecai 14 yd rush (#90 N.Vakos kick), 8-62, 03:25	7-0
1st	03:26	WIS - #8 T.Mordecai 6 yd rush (#90 N.Vakos kick), 7-38, 02:44	14-0
1st	00:17	PUR - #45 J.Macias 34 yd FG, 8-58, 03:09	14-3
2nd	06:36	WIS - #0 B.Allen 14 yd rush (#90 N.Vakos kick), 16-75, 08:41	21-3
3rd	11:44	WIS - #90 N.Vakos 38 yd FG, 7-46, 03:07	24-3
3rd	08:42	PUR - #3 T.Tracy Jr. 19 yd rush (#45 J.Macias kick), 8-75, 03:02	24-10
3rd	03:54	WIS - #90 N.Vakos 22 yd FG, 11-71, 04:48	27-10
3rd	00:00	PUR - #1 H.Card 6 yd rush (#45 J.Macias kick), 9-75, 03:54	27-17
4th	12:52	WIS - #90 N.Vakos 48 yd FG, 5-16, 02:01	30-17
4th	03:35	WIS - #0 B.Allen 4 yd rush (#8 T.Mordecai pass from #6 W.Pauling), 3-26, 01:27	38-17

TIME DETAILS

Kickoff time: 07:05 PM End of Game: 10:28 PM Total elapsed: 03:22

OFFICIALS

Referee: Jeffrey Servinski Umpire: Ryan McClellan Linesman: Ryan MacDonald Line judge: John Wiercinski Back judge: Bob Stinson Field judge: Timothy Maguire Side judge: Steven Verbridge Center judge: Jason Nickleby Replay Official: Thomas Kissinger

WEATHER

Weather: Cloudy 79 F Wind: South East 4 mph





FULL GAME

WISCONSIN

RUSHING			No	. G	ain	Lo	SS	Ne	et	Т)	Lg	Avg
Braelon Allen			16	1	19	3	3	11	6	2		52	7.2
Tanner Mordecai			14	. !	57	1	3	4	4	2		14	3.1
Chez Mellusi			11	4	42	З	3	3	9	0		13	3.5
TEAM			2		0	4	ŀ	-4	4	0		0	-2.0
	Tota	ls:	43	2	218	2	3	19	95	4		52	4.5
PASSING				C-A	-1	Yd	s	Т	D	Lo	ong	3	Sack
Tanner Mordecai			1	7-27	7-1	17	4	0)	;	34		1
Will Pauling				1-1-	0	19	Э	0)		19		0
	Tot	als:	1	8-28	3-1	19	3	0		ţ	34		1
RECEIVING			T	AR	No.	Y	ards	5	YA	C	Т	D	Long
CJ Williams				7	5		56		8	3	()	20
Chimere Dike				4	3		67		2	0	()	34
Will Pauling			1	5	3		26		5	5	()	13
Bryson Green			:	3	2		6		1		()	4
Tanner Mordecai				1	1		19		9)	()	19
Braelon Allen				1	1		9		5	5	()	9
Skyler Bell				3	1		8		7	7	()	8
Jackson Acker				1	1		3		З	3	()	3
Chez Mellusi				1	1		-1		4	ŀ	()	0
Hayden Rucci				1	0		0		C)	()	0
Tucker Ashcraft				1	0		0		0)	()	0
	Tot	als:	2	28	18		193		6	2	()	34
PUNTING			N	о.	Yds	A	vg	I	_or	١g	I	120	ТВ
Atticus Bertrams			2	2	109	5	4.5		60)		1	1
	Tot	als:	1	2	109	5	4.5		60)		1	1
RETURNS		Pu	nt			Kic	kof	f			In	erc	ept
	No	Yd	s	Lg	No	Y	ds	L	g	No)	Yds	s Lg
Chimere Dike	0	0		0	2	7	73	3	9	0		0	0
Ricardo Hallman	0	0		0	0		0	C)	2		28	28
Totals:	0	0		0	2	7	73	3	9	2		28	28
FIELD GOALS			(Qtr	٦	Гim	е		Dis	st	1	Re	sult
Nathanial Vakos			:	3rd	1	1:4	4		38	3		GC	DOD
Nathanial Vakos			:	3rd	C)3:5	4		22	2		GC	DOD
Nathanial Vakos			4	4th	1	2:5	2		48			GC	DOD
KICKOFFS				lo.		ards	5	Α	vg		T		OB
Jack Van Dyke				8	5	512		6	4.0		З	;	1
ALL-PURPOSE			R	ush	Ro	cv	KR	1	PF	7	IF	1	Total
Chimere Dike				0	6	7	73		0		0		140
Braelon Allen				116	ę	9	0		0		0		125
Tanner Mordecai				44	1	9	0		0		0		63
CJ Williams				0	5	6	0		0		0		56
FUMBLES													

Wisconsin - None

Purdue - Hudson Card 1-0, Devin Mockobee 1-1

PURDUE

RUSHING		No.	Gain	Loss	Net	TD	Lg	Avg
Tyrone Tracy Jr.		8	87	3	84	1	24	10.5
Hudson Card		13	68	14	54	1	14	4.2
Dylan Downing		6	37	7	30	0	25	5.0
Devin Mockobee		4	31	5	26	0	19	6.5
	Totals:	31	223	29	194	2	25	6.3
PASSING		C	C-A-I	Yds	TD	Lor	ng	Sack
Hudson Card		21	-38-2	202	0	18	3	2
	Totals:	: 21	-38-2	202	0	18	3	2

RECEIVING	TAR	No.	Yards	YAC	TD	Long
Deion Burks	13	6	73	18	0	16
Abdur-Rahmaan Yaseen	9	4	62	16	0	18
Max Klare	4	4	18	3	0	8
TJ Sheffield	3	3	39	21	0	17
Tyrone Tracy Jr.	2	2	8	3	0	8
Dylan Downing	1	1	5	0	0	5
Devin Mockobee	1	1	-3	2	0	0
Garrett Miller	3	0	0	0	0	0
Jayden Dixon-Veal	1	0	0	0	0	0
Totals:	37	21	202	63	0	18

PUNTING			No.	Yds	Avg	Lo	ng	In20	ΤВ
Jack Ansell			3	103	34.3	4	2	0	0
	Tot	als:	3	103	34.3	4	2	0	0
RETURNS		Pun	t	I	Kickof	F	I	nterce	pt
	No	Yds	Lg	No	Yds	Lg	No	Yds	Lg
Tyrone Tracy Jr.	0	0	0	2	33	19	0	0	0
Botros Alisandro	0	0	0	0	0	0	1	16	16
Totals:	0	0	0	2	33	19	1	16	16
FIELD GOALS			Qtr	Т	ime	Dis	st	Res	ult
Julio Macias			1st	0	0:17	34	4	GO	DC

KICKOFFS	No.	Yard	s .	Avg	тв	OB
Caleb Krockover	4	260		65.0	2	0
ALL-PURPOSE	Rush	Rcv	KR	PR	IR	Total
Tyrone Tracy Jr.	84	8	33	0	0	125
Deion Burks	0	73	0	0	0	73
Abdur-Rahmaan Yaseen	0	62	0	0	0	62
Hudson Card	54	0	0	0	0	54





Rushing99Passing913Penalty21NET VARDS RUSHING195194Rushing Attempts4331Average Per Rush4.56.3Rushing Touchdowns42Yards Gained Rushing218223Yards Gained Rushing193202Completions-Attempts-Int18-28-121-38-2Average Per Attempt6.95.3Average Per Completion10.79.6Passing Touchdowns00TOTAL OFFENSE YARDS388396Total offense plays7.169Average Gain Per Play5.55.7Fumbles: Number-Lost0-02-1Penalties: Number-Yards11-707-73	FULL GAME	WIS	PUR
Passing913Pearly214NET YARDS RUSHING195194Rushing Attempts4331Nerrage Per Rush456.3Rushing Touchdowns42Yards Gand Rushing21823Yards Gand Rushing2329Completions-Attempts-Int182.89121.382Completions-Attempts-Int182.89121.382Average Per Attempt6.95.3Average Per Completion0.79.6Passing Touchdowns0.00Ottal OFFENSE YARDS388386Average Per Rush5.55.3Average Per Rush0.00Total OFFENSE YARDS388386Total Sack Per Rush4.03.2Pure Site YARDS388386Newage Yard Per Rush4.10Sold Per Rush4.10Sold Per Rush4.10Sold Per Rush5.53.3Newage Yard Per Kickoft0.00.0Newage Yard Per Rush0.00.0Newage Yard Pe	FIRST DOWNS	20	23
Penalp21NET YARDS SUNING195194Neating Altampts4331Average Per Fush4.56.3Lahing Tockhows218223Yards Galend Rushing218223Yards Lost Rushing2329NET YARDS PASSING190202Completions Attransfishing885.3Average Per Completion10.78.5Average Per Completion0.00Total offense parts388386Total offense parts5.55.7Total offense parts0.02.1Penalts: Number-Nation0.02.1Penalts: Number-Nation0.02.1Penalts: Number-Nation0.02.1Penalts: Number-Nation1.000.0Average Per Prunt5.55.7Number-Nation0.02.1Penalts: Number-Nation0.02.1Penalts: Number-Nation0.00.0Average Per Nation5.453.43Not Yards Per Punt54.53.43Not Yards Per Punt5.53.1Not Yards10Could Nation0.00.0Part atch0.00.0Nortage Per Nation3.60.0Part atch0.00.0Nortage Per Nation3.60.0Nortage Per Nation0.00.0Nations Per Koloff0.00.0Average Per Nation0.00.0Nations Per Nat	Rushing	9	9
NET YADDS RUSHING195194Rushing Alempis456.83Rushing Touchdows42Yands Gand Rushing218223Yands Gand Rushing3329Compidions Attempts Int18.29121.382Compidions Attempts Int18.29121.382Average Per Kath6.935.3Average Per Compidion0.00.0Total defense plays7.16.9Average Rei Attempt5.55.7Pasing Touchdows0.02.1Pasing Touchdows0.02.1Purter Science Plays5.55.7Fundios: Number Lost0.02.1Purter Science Plays5.55.7Purter Science Plays5.55.7Fundios: Number Vast0.02.1Purter Science Plays5.55.7Purter Science Plays5.55.7Fundios: Number Vast0.02.1Purter Varter Science Plays5.55.7Purter Science Plays5.55.7Fundiss: Number Vast1.00.0Purter Science Plays5.55.7Purter Science Plays5.55.7Purter Science Plays5.55.7Purter Science Plays5.55.7Purter Science Plays5.63.4Purter Science Plays5.63.4Purter Science Plays5.63.4Purter Science Plays5.63.4Purter Science Plays5.63.6	Passing	9	13
Rushing Altempts4331Average Per Rush4.56.3Average Per Rushing218223Yards Galiene Rushing218223Vards Uost Rushing2328Net YARDS PASSING193202Completions Attempts-Int18.28-121.382Average Per Attempt6.95.3Average Per Attempt6.95.3Average Per Completions00Total Offere plays7168Average Per Completion10.79.6Passing Touchdowns00Total Offere plays7168Average Per Completion5.55.7Embles Number-Lost0.402.109Panallies Number-Lost0.403.103Average Per Protecompletion44.53.43Inside 20103.103Average Per Protecompletion44.534.3Inside 20103.103Average Per Protecompletion6.63.43Inside 20102Average Per Rott6.651.03Average Per Rott0.00.0RickCOFF-VARDS8.5124.360Average Per Rott0.00.0Average Per Rott0.00.0Average Per Rott0.00.0Average Per Rott0.00.0Average Per Rott0.00.0Natore Per Rott0.00.0Average Per Rott0.00.0Average Per Rot	Penalty	2	1
Average Per Rushin4.56.3Parking Touchlowms4.42Yards Gained Rushing218223Yards Lost Rushing193202Completions Attompts Int182.81213.82Average Per Attempt6.6.95.3Average Per Attempt6.79.6Passing Touchlowms00TOTAL OFFENSE YARDS388396Total Offense piays7.168Average Per Attempt5.55.7Fumbles: Number-Lost0.02.1Paralites: Number-Lost0.02.1Paralites: Number-Lost0.02.1Paralites: Number-Lost0.02.1Paralites: Number-Lost0.02.1Paralites: Number-Lost0.02.1Paralites: Number-Lost0.02.1Paralites: Number-Yards1.00.0Nert Yards Per Punt44.534.3Insida 2010100 touchacks10161 catch02Vards Per Punt44.544.50Nert Yards Per Kickoff40.934.2Touchacks32Touchacks32Parit Catch Yards0.00.0Nert Yards Per Kickoff0.00.0Nert Yards Per Kickoff0.00.0Nert Yards Per Kickoff0.00.0Parit Catch Yards00Parit Ser Kickoff0.00.0Nert Yards Per Kickoff0.60.0 </td <td>NET YARDS RUSHING</td> <td>195</td> <td>194</td>	NET YARDS RUSHING	195	194
Bushing Touchdowns42Yards Gained Rushing218223Yards Gained Rushing219223NET YARDS PASSING198202Completions-Kutenpts-Int198203Average Par Attempt6.95.3Average Par Completions10.79.6Passing Touchdowns00TOTAL OFFENSE YARDS388396TOTAL OFFENSE YARDS36.8396Total differes plays7.169Average Par Completion0.02.1Penalities: Number Varis1.707.73PUNTS VARDS2.1093.103Average Variads Par Play5.534.3Navaga Variads Par Play5.4.534.3Net Yards Par Play44.534.3Net Yards Par Play1050- Yards10Touchbacks10Fair catch02Net Yards Par Kickoff64.065.0Net Yards Par Kickoff0.00.0Net Yards Par Kickoff0.00.0Net Yards Par Kickoff0.00.0Varage Parkum0.00.0Net Yards Par Kickoff0.00.0Net Yards Par Kickoff0.00.0Net Yards0.00.0Varage Parkum0.00.0Varage Parkum0.00.0Varage Parkum0.00.0Varage Parkum0.00.0Varage Parkum0.00.0Varage Parku	Rushing Attempts	43	31
Yards Lained Rushing 218 223 Yards Lain Rushing 23 29 Yards Lain Rushing 193 202 Completions Attempts-Int 182.821 213.82 Average Per Attempt 68.91 5.33 Average Per Completion 0 0 TOTAL OFFENSE YARDS 388 396 Total offense plays 7.1 68 Average Per Anyers 5.5 5.7 Fumbles: Number-Lost 0.0 2.1 Pursters: Number Yacts 1.0 0 Total Dacks 1 0 Pair Catch 0 0 0 Net Yacts Per Klockof	Average Per Rush	4.5	6.3
Yards Losi Flushing 23 29 NET VARDS PASSING 193 202 Completions Attempts Int 18 28-1 21 38 2 Average Per Completions 0 0 Passing Touchdowns 0 0 OTAL OFFENSE VARDS 388 386 Total offense plays 71 69 Average PC Completions 0.0 2-1 Penaltics: Number Vards 11-70 7-73 Purntles: Number Vards 11-70 7-73 PURTS-VARDS 2-109 3103 Average Vards Per Punt 44.5 34.3 Inside 20 1 0 1 On Undehachs 1 0 1 Touchbachs 1 0 2 Vards Per Vard 6.512 4.260 3 Vards Per Klickoff 64.0 65.0 3 Vardag Per Klickoff 64.0 65.0 2 Vardag Per Klickoff 64.0 65.0 6 Net Yards Per Klickoff 60.0<	Rushing Touchdowns	4	2
NET VARDS FASSING193022Completions-Attempt1828-121382Average Per Attempt6.95.3Average Per Completion00TOTAL OFFENSE VARDS388386Total offense plays7169Average Gain Per Play5.55.7Average Gain Per Play5.55.7Fundbes: Number-Lost0.02.1Penalties: Number-Lost0.02.1Penalties: Number-Lost0.03.103Average Gain Per Play5.53.7NUTS-VARDS2.1093.103Average Yards Per Punt44.53.43Inside 2010Touchacks10Touchacks10So Yards6.122.420Average Yards Per Kickoff64.065.0Net Yards Per Kickoff65.00.0Net Yards Per Kickoff65.00.0	Yards Gained Rushing	218	223
Completions-Altempts-Init18-28-121-38-2Average PC Completion00Passing Touchdowns00Passing Touchdowns00Total OFFENSE VANDS388396Total OffenSE VANDS5.55.7Tumbics : Number-Yards11.707.73Penalties: Number-Yards11.707.73PurtIS*VARDS21.0931.03Average Yards Per Punt54.534.3Net Yards Per Punt44.534.3Net Yards Per Punt02Touchbacks10Storads10Storads10Storads3.82Average Yards Per Kickoff64.065.0Net Yards Per Kickoff64.065.0Average Yards Per Kickoff64.065.0Net Yards Per Kickoff64.064.0Net Yards Per Kickoff64.065.0Net Yards Per Kickoff64.065.0Net Yards Per Kickoff64.065.0Nerage Per Patur0.00.0 <t< td=""><td>Yards Lost Rushing</td><td>23</td><td>29</td></t<>	Yards Lost Rushing	23	29
Average Per Atmenpt6.95.3Average Per Completion10.79.6Passing Touchdowns00Total offense PatSDS388396Total offense plays7.169Average Gain Per Play5.55.7Fundses: Number-Lost0.02.1PuntS-XARDS1.707.73PuntS-XARDS2.1093-103Average Vards Per Junt44.534.3Net Yards Per Punt44.534.3Inside 2010Touchbacks10Touchbacks10So Yards6.406.0Touchbacks3.32Fair catch0.02.1Net Yards Per Kickoff46.06.0Net Yards Per Kickoff6.9.93.2KCKOFF-YARDS8-5124.260Average Yards Per Kickoff0.00.0Net Yards Per Kickoff0.00.0	NET YARDS PASSING	193	202
Average Per Completion 10.7 9.6 Passing Touchdowns 0 0 DTAL OFFENS VARDS 38.8 96 Total offense plays 7.1 96 Average Gain Per Play 5.5 5.7 Fumbles: Number-Lost 0.0 2.1 Penalties: Number-Yards 11.70 7.73 PUNTS-YARDS 2.10 3-103 Average Vards Per Punt 54.5 34.3 Inside 20 1 0 50- Yards 1 0 Touchbacks 1 0 Fair catch 0 2 Nertagy Per Kickoff 66.0 65.0 Nertagy Per Kickoff 60.0 0.0 Sair Catch Yards 3 2 Touchbacks 3 2 Fair Catch Yards 0.0 0.0 Nert yards Per Kickoff 60.0 0.0 Nert yards Per Kickoff 60.0 0.0 Nertage Per Return 0.0 0.0 Interceptions: Number-Yard	Completions-Attempts-Int	18-28-1	21-38-2
Passing Touchdowns00TOTA Lordense Parso388396Total oflense plays7169Average Gain Per Play5.55.7Fumbles: Number-Vards0.02.1Penalties: Number-Vards11.707.73PUNTS-VARDS2.1093.103Average Vards Per Punt44.534.3Ner Yards Per Punt44.534.3Inside 201050 + Yards1051 - Yards10Touchbacks10Fair catch02Ner Yards Per Kickoff64.065.0Ner Yards Per Kickoff0.00.0Ner Yards Per Kickoff0.0 <td>Average Per Attempt</td> <td>6.9</td> <td>5.3</td>	Average Per Attempt	6.9	5.3
Total offense plays388386Total offense plays7169Average Gain Per Play5.55.7Fumbles: Number-Lott0.02.1Pontise: Number-Yards1.1707.73PUNTS-YARDS2.1093-103Average Gain Per Punt54.534.3Inside 201050 + Yards1050 + Yards1051 - Touchbacks10Fair catch02Average Yards Per Kickoff64.065.0Net Yards Per Kickoff64.065.0Net Yards Per Kickoff0.02Fair catch02Average Yards Per Kickoff64.065.0Net Yards Per Kickoff0.00.0Punt returns: Number-Yards-TD0.00.0Vaverage Per Return0.00.0Ner Yards Per Kickoff0.00.0Ner Yards Per Return36.516.5Interceptions: Number-Yds-TD2.28.01.16.0Furble Returns: Number-Yds-TD0.0.00.0Possession Time32.5426.0611 Courtor0.8.2306.372nd Quarter0.00.22nd Quarter0.63.47ouchbacks2.63.47ouchbacks0.00.0Possession Time32.5426.0611 Courtor0.8.2306.372nd Quarter0.8.240.6.32nd Quarter0.63.47ouchbowns <td>Average Per Completion</td> <td>10.7</td> <td>9.6</td>	Average Per Completion	10.7	9.6
Total offense plays7169Average Gain Per Play5.55.7Pinables: Number-Lost0.02.1Penalties: Number-Yards11.707.73PUNTS-YARDS2.1093.103Average Yards Per Punt44.534.3Net Yards Per Punt44.534.3Inside 201050- Yards10Touchbacks10Touchbacks02Fair catch02KICKOFF-YARDS8.5124260Average Yards Per Klickoff64.065.0Net Yards Per Klickoff64.065.0Net Yards Per Klickoff60.00Net Yards Per Klickoff0.00.0Average Per Return0.00.0Average Per Return0.00.0Burole Returns: Number Yds-TD0.0-0Average Per Return0.00.0Purole Returns: Number Yds-TD0.0-0Average Yards00Purole Returns: Number Yds-TD0.0-0Average Yards00Purole Returns: Number Yards0.0Average Yards0.00.0Purole Returns: Number Yards0.0Average Yards0.00.0	Passing Touchdowns	0	0
Average Gain Per Play5.55.7Fumbies: Number-Lost0-02.1Puntiss: Number-Yards1.707.73PUNTS-YARDS2.1093.103Average Yards Per Punt44.534.3Inside 201050+ Yards10Touchbacks10Fair catch02Nevrage Per Kickoff64.065.0Nevrage Per Kickoff64.065.0Nevrage Per Kickoff0.02Touchbacks32Touchbacks32Touchbacks32Touchbacks32Touchbacks32Touchbacks32Touchbacks32Touchbacks32Touchbacks32Touchbacks32Fair Catch Yards0.00.0Nerrage Per Return36.516.5Interceptions: Number-Yards-TD0-0-00-0-0Average Per Return36.516.5Interceptions: Number-Yds-TD0-0-00-0-0Miscellancous Yards00Possession Time33.5426:061st Quarter0.00.63/2Ard Quarter0.00.63/2Ard Quarter0.00.0Ard Quarter0.00.0Ard Quarter0.00.63/2Ard Quarter0.00.0Ard Quarter0.00.0Ard Carde Scores-Chances <td< td=""><td>TOTAL OFFENSE YARDS</td><td>388</td><td>396</td></td<>	TOTAL OFFENSE YARDS	388	396
Fundes: Number Vards0-02-1Penaltis: Number Yards11707.73PUNTS YARds Per Punt54.534.3Net Yards Per Punt54.534.3Inside 201050- Yards10Touchbacks10Fair catch02Net Yards Per Kickoff64.065.0Net Yards Per Kickoff0.934.2Yourage Yards Per Kickoff0.00.0Net Yards Per Kickoff0.00.0Yourage Per Kickoff0.00.0Yourage Per Kickoff0.00.0Yourage Per Kickoff0.00.0Average Per Return0.00.0Kickoff returns: Number-Yards-TD0.00.0Average Per Return0.00.0Kickoff returns: Number-Yards-TD0.00.0Neterations: Number-Yards-TD0.00.0Neterations: Number-Yards-TD0.00.0Neterations: Number-Yards-TD0.00.0Neterations: Number-Yards-TD0.00.0Neterations: Number-Yards-TD0.00.0Posession Time38.516.51st Quarter0.00.0Posession Time0.00.01st Quarter0.00.0Posession Time0.20.01st Quarter0.00.2Pact-Zone Scoces-Chances6.63.4Field Qoals2.61.4Field Qoals2.61.4Field Qoals3.3 </td <td>Total offense plays</td> <td>71</td> <td>69</td>	Total offense plays	71	69
Fundblei: Number-Latlei: Number-Yards002-1Penaltie: Number-Yards11707.73PUNTS-YARDS21093.103Average Yards Per Punt54.534.3Net Yards Per Punt44.534.3Inside 201050- Yards10Touchbacks10Fair catch02Net Yards Per Kickoff64.065.0Net Yards Per Kickoff64.065.0Net Yards Per Kickoff0.93.2Yourage Yards Per Kickoff0.00.0Nut Yards Per Kickoff0.00.0Purt returns: Number-Yards-TD0.00.0Average Per Return0.00.0Kickoff returns: Number-Yards-TD2.23-0116.0Average Per Return0.00.0Kickoff returns: Number-Yards-TD2.24-0116.0Paresteins: Number-Yards-TD0.00.0Average Per Return0.00.0Netselaneous Yards00.0Pascesion Time3.5426.061st Quarter0.84.365.52rd Quarter0.00.2PacZone Sconces6.63.4Feid Qoals2.61.4Field Qoals2.61.4Field Qoals2.61.4PAT Kickis3.32.22rd Quarter-Yards2.61.4Field Qoals3.41.4Scole Schances6.63.4Field Qoals3.32.2		5.5	5.7
PURTS-YARDS2-1093-103Average Yards Per Punt54.534.3Inside 201050- Yards10Touchbacks10Fair catch02KICKOFF-YARDS8-5124-260Average Yards Per Kickoff40.934.2Touchbacks32Touchbacks32Punt et ums: Number Yards-TD0-00-0Average Per Return0.00.0Average Per Return0.00.0Average Per Return0.00.0Average Per Return0.00.0Kickoff228.01.16:0Inscreptions: Number Yds-TD228.01.16:0Inscreptions: Number Yds-TD0.00.0Puestession Time33.5426:661st Quarter0.00.2Audarder0.8:1406:85Autonoversions0.00.2Returns: Number-Yds-TD0.00.0Puestession Time33.5426:661st Quarter0.00.2Audarder0.00.2Returns: Number-Yds-TD0.00.2Puestession Time33.5426:661st Quarter0.00.2Autonoversions0.00.2Returns: Number-Yds-TD0.00.2Autonoversions0.00.2Puestession Time33.5426:66Autonoversions0.00.2Ret-Zone Scense Chances66:63.4	Fumbles: Number-Lost	0-0	2-1
PURTS-YARDS2-1093-103Average Yards Per Punt54.534.3Inside 201050- Yards10Touchbacks10Fair catch02KICKOFF-YARDS8-5124-260Average Yards Per Kickoff40.934.2Touchbacks32Touchbacks32Punt et ums: Number Yards-TD0-00-0Average Per Return0.00.0Average Per Return0.00.0Average Per Return0.00.0Average Per Return0.00.0Kickoff228.01.16:0Inscreptions: Number Yds-TD228.01.16:0Inscreptions: Number Yds-TD0.00.0Puestession Time33.5426:661st Quarter0.00.2Audarder0.8:1406:85Autonoversions0.00.2Returns: Number-Yds-TD0.00.0Puestession Time33.5426:661st Quarter0.00.2Audarder0.00.2Returns: Number-Yds-TD0.00.2Puestession Time33.5426:661st Quarter0.00.2Autonoversions0.00.2Returns: Number-Yds-TD0.00.2Autonoversions0.00.2Puestession Time33.5426:66Autonoversions0.00.2Ret-Zone Scense Chances66:63.4	Penalties: Number-Yards	11-70	7-73
Average Yards Per Punt 54.5 34.3 Net Yards Per Punt 44.5 34.3 Inside 20 1 0 50+ Yards 1 0 Touchbacks 1 0 Fair catch 0 2 KICKOFF-VARDS 8-512 4-260 Average Yards Per Kickoff 64.0 65.0 Net Yards Per Kickoff 0.9 34.2 Touchbacks 3 2 Fair Catch Yards 50 0 Punt returns: Number-Yards-TD 0-0 0-0 Average Per Return 0.0 0.0 Kickoff returns: Number-Yards-TD 0-0 0 Average Per Return 36.5 16.5 Functeeptions: Number-Yds-TD 0-0-0 0 Fundte Returns: Number-Yds-TD 0-0-0 0 Fundte Returns: Number-Yds-TD 0-0-0 0 Possession Time 33.54 26.06 1st Quarter 08:23 06:37 3rd Quarter 08:04 06:56	PUNTS-YARDS		3-103
Net Yards Per Punt 44.5 34.3 Inside 20 1 0 50+ Yards 1 0 50- Yards 1 0 Fair Catch 0 2 KCKOFF-YARDS 8-512 4-260 Average Yards Per Kickoff 64.0 65.0 Net Yards Per Kickoff 40.9 34.2 Touchbacks 3 2 Fair Catch Yards 50 0 Punt returms: Number-Yards-TD 0-0-0 0-0-0 Average Per Return 30.5 16.5 Interceptions: Number-Yds-TD 2-28-0 1-16-0 Average Per Return 36.5 16.5 Inscelaneous Yards 0 0 Possession Time 33:54 26:06 1st Quarter 06:26 06:34 Vard Quarter 0 0 Yard Quarter 0 0 Yard Quarter 0 0 Yard Quarter 0 0 Yard Quarter 64.6 <td< td=""><td>Average Yards Per Punt</td><td>54.5</td><td></td></td<>	Average Yards Per Punt	54.5	
Inside 20 1 0 50+ Yards 1 0 Touchbacks 1 0 Fair catch 0 2 KICKOFF-YARDS 8-512 4-260 Average Yards Per Kickoff 64.0 65.0 Net Yards Per Kickoff 40.9 34.2 Touchbacks 3 2 Fair Catch Yards 50 0 Punt returns: Number-Yards-TD 0-0 0-00 Average Per Return 0.0 0.0 Kickoff returns: Number-Yds-TD 2-73-0 2-33-0 Average Per Return 36.5 16.5 Interceptions: Number-Yds-TD 2-28-0 1-16-0 Fumble Returns: Number-Yds-TD 0 0 Possesion Time 35.5 16.5 Ist Quarter 66:26 06:34 2nd Quarter 0 0 Stouter 66:26 0:34 Youter 66:3 3-4 Youter 66:3 3-4 Quarter 0:0 <td>-</td> <td></td> <td></td>	-		
50+ Yards 1 0 Touchbacks 1 0 Fair catch 0 2 KCKOFF-YARDS 8512 4-260 Average Yards Per Kickoff 64.0 65.0 Net Yards Per Kickoff 64.0 65.0 Net Yards Per Kickoff 3.0 2 Fair Catch Yards 3.0 0 Punt returns: Number-Yards-TD 0-0.0 0.0 Average Per Return 0.0 0.0 Kickoff returns: Number-Yds-TD 273.0 2.33.0 Average Per Return 36.5 16.5 Interceptions: Number-Yds-TD 0.0 0.0 Kickoff returns: Number-Yds-TD 0.0 0.0 Moscellaneous Yards 0 0 0 Possession Time 33.54 26.66 14 Sta Quarter 08.04 06.56 416.0 Youth-Down Conversions 0.0 0.2 0 0 0 0 0 0 0 0 0 0 0 0 0 0 0 0 0 0 0			
Touchbacks 1 0 Fair catch 0 2 KICKOFF-YARDS 8-512 4-260 Average Yards Per Kickoff 64.0 65.0 Net Yards Per Kickoff 40.9 34.2 Touchbacks 3 2 Fair Catch Yards 0 0 Put returns: Number-Yards-TD 0-00 0.0 Average Per Return 0.0 0.0 Kickoff returns: Number-Yds-TD 2-73-0 2-33-0 Average Per Return 0.0 0.0 Interceptions: Number-Yds-TD 2-28-0 1-16-0 Fumble Returns: Number-Yds-TD 0-00 0 Fuerceptions: Number-Yds-TD 0-00 0 Sossession Time 33:54 26:06 1st Quarter 06:04 06:56 4th Quarter 08:04 06:37 Touchbown Conversions 12:18 6-13 Fourth-Down Conversions 0-0 0-2 Red-Zone Scores-Chances 6-6 3-4 Touchdowns 4-6			
Fair catch 0 2 KICKOFF-YARDS 8-512 4-260 Average Yards Per Kickoff 40.9 34.2 Touchbacks 3 2 Touchbacks 3 2 Fair Catch Yards 0.0 0.0 Punt returns: Number-Yads-TD 0.0 0.0 Average Per Return 0.0 0.0 Kickoff returns: Number-Yds-TD 2-73-0 2-33-0 Average Per Return 36.5 16.5 Interceptions: Number-Yds-TD 2-26-0 1-16-0 Funble Returns: Number-Yds-TD 0-0-0 0-0-0 Forsession Time 33.54 26.06 1st Quarter 06:26 06:34 2nd Quarter 08:24 06:37 1rlid-Down Conversions 12-18 6-13 Fourth-Down Conversions 2-6 1-4 Sockes By: Number-Yards 2-6 1-4 Sockes By: Number-Yards 2-6 1-4 Sockes By: Number-Yards 2-6 1-4 Sockered-Chances			
KICKOFF-YARDS 8-512 4-260 Average Yards Per Kickoff 64.0 65.0 Net Yards Per Kickoff 40.9 34.2 Touchbacks 3 2 Fair Catch Yards 50 0 Punt returms: Number-Yards-TD 0-0-0 0-0-0 Average Per Return 0.0 2-33-0 Average Per Return 36.5 16.5 Interceptions: Number-Yds-TD 2-28-0 1-16-0 Kickoff returns: Number-Yds-TD 0-0-0 0 Miscellaneous Yards 0 0 0 Possession Time 33:54 26:06 151 1st Quarter 06:26 08:34 26:06 1st Quarter 08:04 06:56 41 Yard Quarter 08:04 06:56 34 Fourth-Down Conversions 12:18 6:13 6:13 Fourth-Down Conversions 26.6 14 34 Field goals 26.6 14 54 24 Field goals Sp: Number-Yards 2.6			
Average Yards Per Kickoff 64.0 65.0 Net Yards Per Kickoff 40.9 34.2 Touchbacks 3 2 Fair Catch Yards 50 0 Punt returns: Number-Yards-TD 0-0-0 0-00 Average Per Return 0.0 0.0 Kickoff returns: Number-Yds-TD 273.0 233.0 Average Per Return 36.5 16.5 Interceptions: Number-Yds-TD 2.28.0 1.16.0 Fumble Returns: Number-Yds-TD 0.0 0 Fuscelaneous Yards 0 0 Possession Time 33.54 26.06 1st Quarter 06.26 08.34 2nd Quarter 08.04 06.56 4th Quarter 08.23 06.37 Third-Down Conversions 12.18 6-13 Feed-Zone Scores-Chances 6.6 3.4 Touchdowns 4.6 2.4 Field goals 2.6 1.4 Sacks By: Number-Yards 2.6 1.4 Sacks By: Number-Yards <td< td=""><td></td><td></td><td></td></td<>			
Net Yards Per Kickoff 40.9 34.2 Touchbacks 3 2 Fair Catch Yards 50 0 Punt returns: Number-Yards-TD 0-0-0 0-00 Average Per Return 0.0 0.0 Kickoff returns: Number-Yds-TD 2-73-0 2-33-0 Average Per Return 36.5 16.5 Interceptions: Number-Yds-TD 2-28-0 1-16-0 Fumble Returns: Number-Yds-TD 0-0-0 0 Possession Time 0 0 0 Possession Time 33:54 26:06 154 1st Quarter 06:26 08:34 26:06 1st Quarter 06:26 06:36 26:06 1st Quarter 06:26 06:37 33:34 26:06 34 36:59 36:04 06:56 34 36:04 06:56 34 36:04 06:56 34 36:04 36:37 36:04 36:36 36:04 36:04 36:04 36:05 36:04 36:05 36:04 36:05 3			
Touchbacks 3 2 Fair Catch Yards 50 0 Punt returns: Number-Yards-TD 0-0-0 0-0-0 Average Per Return 0.0 0.0 Kickoff returns: Number-Yds-TD 2-73-0 2-33-0 Average Per Return 36.5 16.5 Interceptions: Number-Yds-TD 2-28-0 1-16-0 Fumble Returns: Number-Yds-TD 0-0-0 0-0-0 Miscellaneous Yards 0 0 0 Possession Time 33:54 26:06 134 1st Quarter 08:04 06:56 414 2nd Quarter 08:04 06:56 414 Yand Conversions 12:18 61:3 61:3 Fouth-Down Conversions 0 0 0 0 Red-Zone Scores-Chances 6-6 3-4 14 13 PAT Kicks 2-33 2-2 24 113 PAT Kicks 3-3 2-2 24 114	-		
Fair Catch Yards 50 0 Punt retums: Number-Yards-TD 0.00 0.00 Average Per Retum 0.0 0.0 Kickoff retums: Number-Yds-TD 2-73-0 2-33-0 Average Per Retum 36.5 16.5 Interceptions: Number-Yds-TD 2-28-0 1-16-0 Fumble Retums: Number-Yds-TD 0-0-0 0 Fumble Retums: Number-Yds-TD 0 0 0 Noscellaneous Yards 0 0 0 0 Possession Time 33:54 26:06 3:4 2:1 3:5 1st Quarter 08:04 06:26 08:34 3:5<			
Punt returms: Number-Yards-TD 0-0-0 0-0-0 Average Per Returm 0.0 0.0 Kickoff returms: Number-Yds-TD 2-73-0 2-33-0 Average Per Return 36.5 16.5 Interceptions: Number-Yds-TD 2-28-0 1-16-0 Fumble Returns: Number-Yds-TD 0-0-0 0-0-0 Miscellaneous Yards 0 0 0 Possession Time 33:54 26:06 3:4 1st Quarter 06:26 08:34 26:06 4th Quarter 08:23 06:37 26:06 Third-Down Conversions 12-18 6-13 26:06 Fed Zone Scores-Chances 6-6 3-4 24 24 24 24 24 24 24 24 24 24 24 24			
Average Per Return 0.0 0.0 Kickoff returns: Number-Yds-TD 2-73-0 2-33-0 Average Per Return 36.5 16.5 Interceptions: Number-Yds-TD 2-28-0 1-16-0 Fumble Returns: Number-Yds-TD 0-0-0 0-0-0 Miscellaneous Yards 0 0 0 Possession Time 33:54 26:06 34 1st Quarter 06:26 08:34 26:06 3rd Quarter 08:04 06:56 0 4th Quarter 08:23 06:37 0 Fourth-Down Conversions 12-18 6-13 0 Fourth-Down Conversions 0-0 0 24 Fourth-Down Conversions 0-0 0-2 0 24 Field goals 2-6 1-4 24 1-13 PAT Kicks 3-3 2-2 2Pts Conversions 3-3 1-1			-
Kickof 2-73-0 2-33-0 Average Per Return 36.5 16.5 Interceptions: Number-Yds-TD 2-28-0 1-16-0 Fumble Returns: Number-Yds-TD 0-0-0 0 Miscellaneous Yards 0 0 Possession Time 33:54 26:06 1st Quarter 06:26 08:34 2nd Quarter 08:04 06:56 4th Quarter 08:23 06:37 Third-Down Conversions 12-18 6-13 Fourth-Down Conversions 0-0 0-2 Red-Zone Scores-Chances 6-6 3-4 Field goals 2-14 1-13 Sacks By: Number-Yards 2-14 1-13 PAT Kicks 3-3 2-2			
Average Per Return 36.5 16.5 Interceptions: Number-Yds-TD 2-28-0 1-16-0 Fumble Returns: Number-Yds-TD 0-0-0 0 Miscellaneous Yards 0 0 0 Possession Time 33:54 26:06 1 1st Quarter 06:26 08:34 2 2nd Quarter 08:04 06:56 0 3rd Quarter 08:04 06:37 0 1hird-Down Conversions 12-18 6-13 0 Fourth-Down Conversions 0-0 0-2 0 2 Red-Zone Scores-Chances 6-6 3-4 0 2 1 1 0 1 0 1			
Interceptions: Number-Yds-TD 228-0 1-16-0 Fumble Returns: Number-Yds-TD 0-0-0 0-0-0 Miscellaneous Yards 0 0 0 Possession Time 33:54 26:06 1st 1st Quarter 06:26 08:34 26:06 2nd Quarter 08:04 06:56 08:34 3rd Quarter 08:04 06:56 06:37 4th Quarter 08:23 06:37 06:37 Third-Down Conversions 12:18 6-13 06:37 Fourth-Down Conversions 0-0 0-2 06:37 Fourth-Down Conversions 6-6 3-4 06:37 Fourth-Down Conversions 0-0 0-2 06:37			
Fumble Returns: Number-Yds-TD 0-0-0 0-0-0 Miscellaneous Yards 0 0 0 Possession Time 33:54 26:06 0 1st Quarter 06:26 08:34 0 2nd Quarter 11:01 03:59 0 3rd Quarter 08:04 06:26 06:37 4th Quarter 08:23 06:37 0 Third-Down Conversions 12:18 6:13 0 Fourth-Down Conversions 0-0 0-2 0			
Miscellaneous Yards 0 0 Possession Time 33:54 26:06 1st Quarter 06:26 08:34 2nd Quarter 11:01 03:59 3rd Quarter 08:04 06:56 4th Quarter 08:23 06:37 Third-Down Conversions 12-18 6-13 Fourth-Down Conversions 0-0 0-2 Red-Zone Scores-Chances 6-6 3-4 Touchdowns 4-6 2-4 Field goals 2-6 1-4 Sacks By: Number-Yards 2-14 1-13 PAT Kicks 3-3 2-2 2Pts Conversions 1-1 0-0 Field Goals 3-3 1-1			
Possession Time 33:54 26:06 1st Quarter 06:26 08:34 2nd Quarter 11:01 03:59 3rd Quarter 08:04 06:56 4th Quarter 08:23 06:37 Third-Down Conversions 12:18 6-13 Fourth-Down Conversions 0-0 0-2 Red-Zone Scores-Chances 6-6 3-4 Touchdowns 4-6 2-4 Field goals 2-6 1-4 Sacks By: Number-Yards 2-14 1-13 PAT Kicks 3-3 2-2 2Pts Conversions 1-1 0-0 Field Goals 3-3 1-1			
1st Quarter 06:26 08:34 2nd Quarter 11:01 03:59 3rd Quarter 08:04 06:56 4th Quarter 08:23 06:37 Third-Down Conversions 12-18 6-13 Fouth-Down Conversions 0-0 0-2 Red-Zone Scores-Chances 6-6 3-4 Touchdowns 4-6 2-4 Field goals 2-6 1-4 Sacks By: Number-Yards 2-14 1-13 PAT Kicks 3-3 2-2 2Pts Conversions 1-1 0-0 Field Goals 3-3 1-1			
2nd Quarter 11:01 03:59 3rd Quarter 08:04 06:56 4th Quarter 08:23 06:37 Third-Down Conversions 12:18 6-13 Fourth-Down Conversions 0-0 0-2 Red-Zone Scores-Chances 6-6 3-4 Touchdowns 4-6 2-4 Field goals 2-6 1-4 Sacks By: Number-Yards 3-3 2-2 2Pts Conversions 1-1 0-0 Field Goals 3-3 1-1			
3rd Quarter 08:04 06:56 4th Quarter 08:23 06:37 Third-Down Conversions 12-18 6-13 Fourth-Down Conversions 0-0 0-2 Red-Zone Scores-Chances 6-6 3-4 Touchdowns 4-6 2-4 Field goals 2-6 1-4 Sacks By: Number-Yards 2-14 1-13 PAT Kicks 3-3 2-2 2Pts Conversions 1-1 0-0 Field Goals 3-3 1-1			
4th Quarter 08:23 06:37 Third-Down Conversions 12-18 6-13 Fourth-Down Conversions 0-0 0-2 Red-Zone Scores-Chances 6-6 3-4 Touchdowns 4-6 2-4 Field goals 2-6 1-4 Sacks By: Number-Yards 2-14 1-13 PAT Kicks 3-3 2-2 2Pts Conversions 1-1 0-0 Field Goals 3-3 1-1			
Third-Down Conversions 12-18 6-13 Fourth-Down Conversions 0-0 0-2 Red-Zone Scores-Chances 6-6 3-4 Touchdowns 4-6 2-4 Field goals 2-6 1-4 Sacks By: Number-Yards 2-14 1-13 PAT Kicks 3-3 2-2 2Pts Conversions 1-1 0-0 Field Goals 3-3 1-1			
Fourth-Down Conversions0-00-2Red-Zone Scores-Chances6-63-4Touchdowns4-62-4Field goals2-61-4Sacks By: Number-Yards2-141-13PAT Kicks3-32-22Pts Conversions1-10-0Field Goals3-31-1			
Red-Zone Scores-Chances6-63-4Touchdowns4-62-4Field goals2-61-4Sacks By: Number-Yards2-141-13PAT Kicks3-32-22Pts Conversions1-10-0Field Goals3-31-1			
Touchdowns4-62-4Field goals2-61-4Sacks By: Number-Yards2-141-13PAT Kicks3-32-22Pts Conversions1-10-0Field Goals3-31-1			
Field goals 2-6 1-4 Sacks By: Number-Yards 2-14 1-13 PAT Kicks 3-3 2-2 2Pts Conversions 1-1 0-0 Field Goals 3-3 1-1			
Sacks By: Number-Yards 2-14 1-13 PAT Kicks 3-3 2-2 2Pts Conversions 1-1 0-0 Field Goals 3-3 1-1			
PAT Kicks 3-3 2-2 2Pts Conversions 1-1 0-0 Field Goals 3-3 1-1	-		
2Pts Conversions 1-1 0-0 Field Goals 3-3 1-1			
Field Goals 3-3 1-1			
Points off Lurnover 8 0			
	Points off Turnover	8	U





FULL GAME

# Name	Solo	Ast	Total	Sacks-Yds	TFL-Yds	FF	FR-Yds	Int-Yds	BrUp	Blks	QBH
36 Jake Chaney	4	3	7	0.0-0	0.0-0	0	0-0	0-0	0	0	0
14 Preston Zachman	4	3	7	0.0-0	0.0-0	0	0-0	0-0	0	0	0
24 Hunter Wohler	4	3	7	0.0-0	1.0-3	0	0-0	0-0	1	0	0
90 James Thompson Jr.	6	0	6	1.0-8	2.0-11	0	0-0	0-0	1	0	0
23 Jason Maitre	3	2	5	0.0-0	1.0-3	0	0-0	0-0	0	0	0
17 Darryl Peterson	3	2	5	0.0-0	1.5-5	0	0-0	0-0	0	0	0
11 Alexander Smith	3	1	4	0.0-0	0.0-0	0	0-0	0-0	4	0	0
2 Ricardo Hallman	2	1	3	0.0-0	0.0-0	0	0-0	2-28	0	0	0
13 Kamo'i Latu	2	0	2	0.0-0	0.0-0	0	0-0	0-0	0	0	0
10 Nyzier Fourqurean	1	1	2	0.0-0	0.0-0	0	0-0	0-0	0	0	0
98 C.J. Goetz	1	1	2	0.0-0	0.0-0	0	0-0	0-0	0	0	0
19 Darian Varner	1	1	2	0.0-0	1.5-10	0	1-0	0-0	0	0	0
54 Jordan Turner	0	2	2	0.0-0	0.0-0	0	0-0	0-0	1	0	0
43 Grover Bortolotti	1	0	1	0.0-0	0.0-0	0	0-0	0-0	0	0	0
94 Gio Paez	1	0	1	0.0-0	0.0-0	0	0-0	0-0	0	0	0
92 Curt Neal	1	0	1	0.0-0	0.0-0	0	0-0	0-0	0	0	0
87 Hayden Rucci	1	0	1	0.0-0	0.0-0	0	0-0	0-0	0	0	0
52 Kaden Johnson	1	0	1	1.0-6	1.0-6	1	0-0	0-0	0	0	0
Т	otals 39	20	59	2.0-14	8.0-38	1	1-0	2-28	7	0	0
PURDUE											

# Name		Solo	Ast	Total	Sacks-Yds	TFL-Yds	FF	FR-Yds	Int-Yds	BrUp	Blks	QBH
4 Kydran Jenkins		7	2	9	0.0-0	1.0-1	0	0-0	0-0	0	0	0
21 Sanoussi Kane		5	4	9	0.0-0	2.0-4	0	0-0	0-0	1	0	0
16 Marquis Wilson		7	1	8	0.0-0	0.0-0	0	0-0	0-0	1	0	0
31 Dillon Thienema	n	3	4	7	0.0-0	0.0-0	0	0-0	0-0	0	0	1
10 Cam Allen		3	1	4	0.0-0	0.0-0	0	0-0	0-0	1	0	0
1 Markevious Brov	vn	2	2	4	0.0-0	0.0-0	0	0-0	0-0	0	0	0
5 Nic Scourton		2	2	4	0.0-0	0.0-0	0	0-0	0-0	0	0	0
14 Yanni Karlaftis		2	1	3	0.0-0	0.0-0	0	0-0	0-0	0	0	0
19 Botros Alisandro		2	0	2	0.0-0	1.0-1	0	0-0	1-16	0	0	0
8 O.C. Brothers		2	0	2	1.0-13	1.0-13	0	0-0	0-0	0	0	0
0 Jeffrey M'ba		2	0	2	0.0-0	0.0-0	0	0-0	0-0	0	0	0
35 Malik Langham		1	1	2	0.0-0	0.0-0	0	0-0	0-0	0	0	0
95 Joe Anderson		1	1	2	0.0-0	0.5-0	0	0-0	0-0	0	0	0
92 Mo Omonode		1	0	1	0.0-0	0.0-0	0	0-0	0-0	0	0	0
15 Will Heldt		1	0	1	0.0-0	0.0-0	0	0-0	0-0	0	0	0
13 Derrick Rogers	r.	1	0	1	0.0-0	0.0-0	0	0-0	0-0	0	0	0
3 Tyrone Tracy Jr.		1	0	1	0.0-0	0.0-0	0	0-0	0-0	0	0	0
8 TJ Sheffield		1	0	1	0.0-0	0.0-0	0	0-0	0-0	0	0	0
93 Isaiah Nichols		0	1	1	0.0-0	0.0-0	0	0-0	0-0	0	0	0
91 Cole Brevard		0	1	1	0.0-0	0.5-1	0	0-0	0-0	0	0	0
42 Clyde Washingto	on	0	1	1	0.0-0	0.0-0	0	0-0	0-0	0	0	0
50 Sulaiman Kpaka		0	0	0	0.0-0	0.0-0	0	0-0	0-0	1	0	0
	Totals	44	22	66	1.0-13	6.0-20	0	0-0	1-16	4	0	1





WISCONSIN

Pos	##	OFFENSE	Pos	##	OFFENSE
RB	0	Allen, Braelon	QB	1	Card, Hudson
WR	13	Dike, Chimere	WR	2	Yaseen, Abdur-Rahmaan
WR	6	Pauling, Will	RB	3	Tracy Jr., Tyrone
OL	60	Huber, Joe	WR	4	Burks, Deion
OL	63	Bortolini, Tanor	OL	52	Nichols, Preston
OL	71	Mahlman, Riley	OL	53	Hartwig, Gus
OL	74	Furtney, Michael	OL	63	Mbow, Marcus
OL	79	Nelson, Jack	OL	75	Grant, Jalen
QB	8	Mordecai, Tanner	OL	77	Moussa, Mahamane
TE	87	Rucci, Hayden	TE	86	Klare, Max
WR	9	Green, Bryson	TE	88	Miller, Garrett
D		REENOE	Dec		REENOE
Pos	##	DEFENSE	Pos	##	DEFENSE
СВ	11	Smith, Alexander	DB	1	Brown, Markevious
	11 14				-
СВ	11	Smith, Alexander	DB	1	Brown, Markevious
CB S	11 14	Smith, Alexander Zachman, Preston	DB DB	1 10	Brown, Markevious Allen, Cam
CB S LB	11 14 17	Smith, Alexander Zachman, Preston Peterson, Darryl	DB DB DB	1 10 16	Brown, Markevious Allen, Cam Wilson, Marquis
CB S LB CB	11 14 17 2	Smith, Alexander Zachman, Preston Peterson, Darryl Hallman, Ricardo	DB DB DB DB	1 10 16 21	Brown, Markevious Allen, Cam Wilson, Marquis Kane, Sanoussi
CB S LB CB S	11 14 17 2 24	Smith, Alexander Zachman, Preston Peterson, Darryl Hallman, Ricardo Wohler, Hunter	DB DB DB DB DB	1 10 16 21 31	Brown, Markevious Allen, Cam Wilson, Marquis Kane, Sanoussi Thieneman, Dillon
CB S LB CB S LB	11 14 17 2 24 36	Smith, Alexander Zachman, Preston Peterson, Darryl Hallman, Ricardo Wohler, Hunter Chaney, Jake	DB DB DB DB DB DL	1 10 16 21 31 35	Brown, Markevious Allen, Cam Wilson, Marquis Kane, Sanoussi Thieneman, Dillon Langham, Malik
CB S LB CB S LB LB	11 14 17 2 24 36 54	Smith, Alexander Zachman, Preston Peterson, Darryl Hallman, Ricardo Wohler, Hunter Chaney, Jake Turner, Jordan	DB DB DB DB DB DL LB	1 10 16 21 31 35 4	Brown, Markevious Allen, Cam Wilson, Marquis Kane, Sanoussi Thieneman, Dillon Langham, Malik Jenkins, Kydran
CB S LB CB S LB LB DE	11 14 17 2 24 36 54 56	Smith, Alexander Zachman, Preston Peterson, Darryl Hallman, Ricardo Wohler, Hunter Chaney, Jake Turner, Jordan Johnson, Rodas	DB DB DB DB DB DL LB LB	1 10 16 21 31 35 4 5	Brown, Markevious Allen, Cam Wilson, Marquis Kane, Sanoussi Thieneman, Dillon Langham, Malik Jenkins, Kydran Scourton, Nic

PURDUE

Wisconsin

1-Mellusi, Chez, 10-Fourqurean, Nyzier, 11-Bell, Skyler, 13-Latu, Kamo'i, 18-Arnett, Owen, 19-Varner, Darian, 21-Duclona, Jonas, 22-Van Dyke, Jack, 23-Maitre, Jason, 26-Blaylock, Travian, 27-Anderson, Haakon, 28-Meyers, Gavin, 28-Alliegro, Christian, 3-Bollers, TJ, 32-Strey, Marty, 34-Acker, Jackson, 38-Ashcraft, Tucker, 39-Grass, Tatum, 4-Williams, CJ, 41-Seagreaves, JT, 43-Bortolotti, Grover, 44-Pietrowski, Jeff, 47-Bowden, Peter, 49-Bertrams, Atticus, 5-Burroughs, Quincy, 52-Johnson, Kaden, 56-Brunner, Joe, 67-Benzschawel, JP, 68-Barten, Ben, 78-Wedig, Trey, 86-Anthony, Vinny, 9-Brown, Austin, 90-Vakos, Nathanial, 92-Neal, Curt, 93-Townsend, Isaac

Purdue

0-M'ba, Jeffrey, 0-Dixon-Veal, Jayden, 11-Stevens, Antonio, 12-Steptoe, Zion, 13-Rogers Jr., Derrick, 14-Karlaftis, Yanni, 15-Heldt, Will, 19-Alisandro, Botros, 22-Downing, Dylan, 24-Brown, Anthony, 30-Ansell, Jack, 32-Jefferson II, Joseph, 40-Miller, Hudson, 41-Krockover, Caleb, 41-Furtney, Ben, 42-Washington, Clyde, 45-Mockobee, Devin, 45-Macias, Julio, 46-Humpich, Scotty, 47-Cropsey, Brendan, 50-Kpaka, Sulaiman, 54-Kaltenberger, Josh, 64-Farrell, Ben, 8-Sheffield, TJ, 81-Burhenn, George, 82-Biber, Drew, 85-Jones, Luke, 92-Omonode, Mo, 95-Anderson, Joe, 97-Taylor, Nick





WISCONSIN

			Drive S	tarted			Dri	ve Ended	l	Cons	umed
Team	Qtr	Spot	Time	Obtai	ned	Spot	Time		How lost	PI - Yds	TOP
WIS	1st	WIS38	13:30	Pu	nt	PUR00	10:05	ł	TOUCHDOWN	8 - 62	03:25
WIS		PUR38	06:10	Pu	nt	PUR00	03:26	,	TOUCHDOWN	7 - 38	02:44
WIS		WIS25	00:17	Kick	off	PUR00	06:36	÷	TOUCHDOWN	16 - 75	08:41
WIS	2nd	WIS25	04:39	Pu	nt	WIS37	02:02		Punt	6 - 12	02:37
WIS	3rd	WIS34	14:51	Kick	off	PUR20	11:44		*FIELD GOAL	7 - 46	03:07
WIS		WIS25	08:42	Kick	off	PUR04	03:54		*FIELD GOAL	11 - 71	04:48
WIS	4th	PUR46	14:53	Kick	off	PUR30	12:52		*FIELD GOAL	5 - 16	02:01
WIS		PUR44	11:41	Interce	eption	PUR43	10:25		Interception	3 - 1	01:16
WIS		WIS33	08:27	Dow	Ins	PUR49	06:18		Punt	6 - 18	02:09
WIS		PUR26	05:02	Fum	ble	PUR00	03:35	*	TOUCHDOWN	3 - 26	01:27
WIS		WIS16	01:23	Dow	Ins	WIS12	00:00		End of half	24	01:23
Wisconsir	n			Q1	Q2	Q3		Q4	H1	H2	Total
Time of po	ssession			06:26	11:01	08:04		08:23	17:27	16:27	33:54
3rd down c	conversions	i		7-7	1-2	2-4		2-5	8-9	4-9	12-18
Average fi	eld position			WIS42	WIS25	WIS30	1	WIS47	WIS38	WIS42	WIS40
4th down c	conversions			0-0	0-0	0-0		0-0	0-0	0-0	0-0

PURDUE

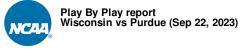
		Drive Started					Drive E	nded	Consumed		
Team	Qtr	Spot	Time	Obtair	ned	Spot	Time	How lost	PI - Yds	TOP	
PUR	1st	PUR14	14:54	Kicko	Kickoff		13:30	Punt	3 - 7	01:24	
PUR		PUR19	10:00	Kicko	off	PUR18	06:10	Punt	51	03:50	
PUR		PUR25	03:26	Kicko	off	WIS17	00:17	*FIELD GOAL	8 - 58	03:09	
PUR	2nd	PUR25	06:36	Kicko	off	PUR33	04:39	Punt	3 - 8	01:57	
PUR		PUR03	02:02	Pun	t	WIS36	00:00	Interception	11 - 61	02:02	
PUR	3rd	PUR25	11:44	Kicko	off	WIS00	08:42	*TOUCHDOWN	8 - 75	03:02	
PUR		PUR25	03:54	Kicko	off	WIS00	00:00	*TOUCHDOWN	9 - 75	03:54	
PUR	4th	PUR35	12:52	Kicko	off	WIS49	11:41	Interception	3 - 16	01:11	
PUR		WIS50	10:25	Intercep	otion	WIS33	08:27	Downs	6 - 17	01:58	
PUR		PUR20	06:18	Pun	t	PUR26	05:02	Fumble	5 - 6	01:16	
PUR		PUR25	03:35	Kicko	off	WIS16	01:23	Downs	9 - 59	02:12	
Purdue				Q1	Q2	Q3	Q4	H1	H2	Total	
Time of po	ssession			08:34	03:59	06:56	06:3	7 12:33	13:33	26:06	
3rd down c	own conversions 0-3 2-4		2-4	2-2	2-4	2-7	4-6	6-13			
Average fie	eld position			PUR19	PUR14	PUR25	PUR	33 PUR17	PUR30	PUR24	
4th down conversions		;		0-0	0-0	0-0	0-2	0-0	0-2	0-2	





			Drive Sta	rted		Drive E	Ended	Consu	med
Team	Qtr	Spot	Time	Obtained	Spot	Time	How lost	PI - Yds	TOP
PUR	1st	PUR14	14:54	Kickoff	PUR21	13:30	Punt	3 - 7	01:24
WIS		WIS38	13:30	Punt	PUR00	10:05	*TOUCHDOWN	8 - 62	03:25
PUR		PUR19	10:00	Kickoff	PUR18	06:10	Punt	51	03:50
WIS		PUR38	06:10	Punt	PUR00	03:26	*TOUCHDOWN	7 - 38	02:44
PUR		PUR25	03:26	Kickoff	WIS17	00:17	*FIELD GOAL	8 - 58	03:09
WIS		WIS25	00:17	Kickoff	PUR00	06:36	*TOUCHDOWN	16 - 75	08:41
PUR	2nd	PUR25	06:36	Kickoff	PUR33	04:39	Punt	3 - 8	01:57
WIS		WIS25	04:39	Punt	WIS37	02:02	Punt	6 - 12	02:37
PUR		PUR03	02:02	Punt	WIS36	00:00	Interception	11 - 61	02:02
WIS	3rd	WIS34	14:51	Kickoff	PUR20	11:44	*FIELD GOAL	7 - 46	03:07
PUR		PUR25	11:44	Kickoff	WIS00	08:42	*TOUCHDOWN	8 - 75	03:02
WIS		WIS25	08:42	Kickoff	PUR04	03:54	*FIELD GOAL	11 - 71	04:48
PUR		PUR25	03:54	Kickoff	WIS00	00:00	*TOUCHDOWN	9 - 75	03:54
WIS	4th	PUR46	14:53	Kickoff	PUR30	12:52	*FIELD GOAL	5 - 16	02:01
PUR		PUR35	12:52	Kickoff	WIS49	11:41	Interception	3 - 16	01:11
WIS		PUR44	11:41	Interception	PUR43	10:25	Interception	3 - 1	01:16
PUR		WIS50	10:25	Interception	WIS33	08:27	Downs	6 - 17	01:58
WIS		WIS33	08:27	Downs	PUR49	06:18	Punt	6 - 18	02:09
PUR		PUR20	06:18	Punt	PUR26	05:02	Fumble	5 - 6	01:16
WIS		PUR26	05:02	Fumble	PUR00	03:35	*TOUCHDOWN	3 - 26	01:27
PUR		PUR25	03:35	Kickoff	WIS16	01:23	Downs	9 - 59	02:12
WIS		WIS16	01:23	Downs	WIS12	00:00	End of half	24	01:23





	1st Quarter	
Wisc	consin wins toss and defers; PUR will receive; WIS will defend South end-zone.	
	#22 J.Van Dyke kickoff 65 yards to the PUR00 #3 T.Tracy Jr. return 14 yards to the PUR14 (#43 G.Bortolotti).	
	lue drive starts at 14:54 PUR14 No Huddle-Shotgun #1 H.Card pass complete short right to #86 M.Klare for 1 yard to the PUR15 (#36 J.Chaney).	
2-9	PUR15 No Huddle-Shotgun #1 H.Card pass incomplete short left to #88 G.Miller.	
3-9	PUR15 No Huddle-Shotgun #1 H.Card rush middle for 6 yards gain to the PUR21 (#90 J.Thompson Jr.).	
4-3	PUR21 #30 J.Ansell punt 41 yards to the WIS38 fair catch by #13 C.Dike at WIS38.	
Wisc	<i>3 plays, 7 yards, 01:24</i> consin drive starts at 13:30	
	WIS38 No Huddle-Shotgun #0 B.Allen rush middle for 5 yards gain to the WIS43 (#4 K.Jenkins).	
2-5	WIS43 No Huddle-Shotgun #0 B.Allen rush middle for 5 yards gain to the WIS48 (#35 M.Langham), 1ST DOWN. WIS48 No Huddle-Shotgun #8 T.Mordecai rush middle for 0 yards to the WIS48 (#4 K.Jenkins).	R1
	WIS48 No Huddle-Shotgun #8 T.Mordecai pass complete short right to #6 W.Pauling for 13 yards to the PUR39 (#10 C.Allen), out	P2
	of bounds, 1ST DOWN.	
1-10	PUR39 No Huddle-Shotgun #0 B.Allen rush left for 4 yards gain to the PUR35 (#10 C.Allen; #1 M.Brown) PENALTY PUR Personal Foul (#1 M.Brown) 15 yards from PUR35 to PUR20, 1ST DOWN.	X3
1-10	PUR20 PENALTY WIS False Start (#79 J.Nelson) 5 yards from PUR20 to PUR25. NO PLAY.	
1-15	PUR25 No Huddle-Shotgun #1 C.Mellusi rush right for 11 yards gain to the PUR14 (#31 D.Thieneman).	
2-4 3-4		R4
3-4	PUR03 #90 N.Vakos kick attempt good (H: #28 G.Meyers, LS: #47 P.Bowden).	Π4
	Wisconsin 7, Purdue 0.	
	<i>8 plays, 62 yards, 03:25</i> #22 J.Van Dyke kickoff 65 yards to the PUR00 #3 T.Tracy Jr. return 19 yards to the PUR19 (#13 K.Latu), out of bounds.	
Purd	lue drive starts at 10:00	
1-10	PUR19 No Huddle-Shotgun #1 H.Card pass complete short left to #86 M.Klare for 5 yards to the PUR24 (#14 P.Zachman; #23 J.Maitre).	
2-5	PUR24 No Huddle-Shotgun #1 H.Card pass complete short left to #4 D.Burks for 6 yards to the PUR30 (#11 A.Smith), 1ST DOWN.	P1
1-10	PUR30 No Huddle-Shotgun #45 D.Mockobee rush left for 24 yards gain to the WIS46 (#17 D.Peterson) PENALTY PUR Holding (#75 J.Grant) 10 yards from PUR30 to PUR20. NO PLAY.	
1-20	PUR20 No Huddle-Shotgun #1 H.Card rush left for 6 yards gain to the PUR26 (#94 G.Paez).	
2-14	PUR26 No Huddle-Shotgun #1 H.Card pass complete short right to #45 D.Mockobee for 3 yards loss to the PUR23 (#23 J.Maitre).	
3-17	PUR23 No Huddle-Shotgun #1 H.Card rush middle for 15 yards gain to the PUR38 (#24 H.Wohler) PENALTY PUR Holding (#63 M.Mbow) 10 yards from PUR23 to PUR13. NO PLAY.	
3-27	PUR13 No Huddle-Shotgun #22 D.Downing rush right for 5 yards gain to the PUR18 (#90 J.Thompson Jr.).	
4-22	PUR18 #30 J.Ansell punt 20 yards to the PUR38, out of bounds at PUR38.	
Wisc	consin drive starts at 06:10 5 plays, -1 yards, 03:50	
	PUR38 No Huddle-Shotgun #1 C.Mellusi rush middle for 4 yards gain to the PUR34 (#4 K.Jenkins).	
2-6	PUR34 No Huddle-Shotgun #8 T.Mordecai rush left for 1 yard gain to the PUR33 (#31 D.Thieneman).	DE
3-5	PUR33 No Huddle-Shotgun #8 T.Mordecai pass complete short middle to #4 C.Williams for 7 yards to the PUR26 (#4 K.Jenkins), 1ST DOWN.	P5
1-10	PUR26 No Huddle-Shotgun #6 W.Pauling pass complete short right to #8 T.Mordecai for 19 yards to the PUR07 (#16 M.Wilson), out of bounds. 1ST DOWN.	P6
1-G		
2-G 3-G	PUR06 (03:56) No Huddle #8 T.Mordecai pass incomplete short left to #38 T.Ashcraft. PUR06 (03:38) No Huddle-Shotgun #8 T.Mordecai rush left for 6 yards gain to the PUR00 TOUCHDOWN, clock 03:26.	
<u>0</u> -0	PUR03 #90 N.Vakos kick attempt good (H: #28 G.Meyers, LS: #47 P.Bowden).	
	Wisconsin 14, Purdue 0.	
	<i>7 plays, 38 yards, 02:44</i> #22 J.Van Dyke kickoff 65 yards to the PUR00, Touchback.	
Purd	lue drive starts at 03:26	
	PUR25 No Huddle-Shotgun #1 H.Card rush right for 12 yards gain to the PUR37 (#14 P.Zachman), 1ST DOWN.	R2
1-10	PUR37 No Huddle-Shotgun #1 H.Card pass complete short right to #2 A.Yaseen for 18 yards to the WIS45, out of bounds at WIS45, 1ST DOWN.	P3
	WIS45 No Huddle-Shotgun #1 H.Card pass incomplete deep middle to #88 G.Miller.	
	WIS45 No Huddle-Shotgun #22 D.Downing rush right for 25 yards gain to the WIS20 (#10 N.Fourqurean), 1ST DOWN. WIS20 No Huddle-Shotgun #22 D.Downing rush right for 3 yards loss to the WIS23 (#24 H.Wohler).	R4
	WIS20 No Huddle-Shotgun #22 D.Downing rush right for 3 yards loss to the WIS23 (#24 H.Wonler). WIS23 No Huddle-Shotgun #1 H.Card pass complete short left to #3 T.Tracy Jr. for 0 yards to the WIS23 (#2 R.Hallman).	
3-13	WIS23 PENALTY PUR False Start (#54 J.Kaltenberger) 5 yards from WIS23 to WIS28. NO PLAY.	
	WIS28 No Huddle-Shotgun #3 T.Tracy Jr. rush left for 11 yards gain to the WIS17 (#10 N.Fourqurean; #24 H.Wohler).	
4-7	WIS17 #45 J.Macias field goal attempt from 34 yards GOOD (H: #47 B.Cropsey, LS: #97 N.Taylor), clock 00:17. Wisconsin 14, Purdue 3.	
-		

Wiscons	in	14,	Pu	rdue	З.
8 nlave	58	2 vai	rde	03.0	a

8 plays, 58 yards, 03:09 #41 C.Krockover kickoff 65 yards to the WIS00, Touchback. **Wisconsin drive starts at 00:17** 1-10 WIS25 No Huddle-Shotgun #0 B.Allen rush left for 7 yards gain to the WIS32 (#5 N.Scourton; #31 D.Thieneman).

		Time		1st D	owns		Conve	ersions			
Summary	Score	Poss	R	Р	Х	Т	3rd	4td	Rushing	Passing	Penalties
Wisconsin	14	06:26	2	3	1	6	3-3	0-0	11-58	3-5-0-39	1-5
Purdue	3	08:34	2	2	0	4	0-3	0-0	7-62	6-8-0-27	4-40





14-3

FIRST QUARTER										WIS					PUF	1	
Score										14					3		
FIRST DOWNS										6					4		
RUSHES-YARDS (NET)									11-58	}				7-62	2	
PASSING YDS (NET)										39					27		
Passes Cmp-Att-Int										3-5-0					6-8-0)	
TOTAL OFFENSE PLA	AYS-YAF	RDS								16-97	,				15-8	9	
Fumble Returns-Yards										0-0					0-0		
Punt Returns-Yards										0-0					0-0		
Kickoff Returns-Yards										0-0					2-33	}	
Interception Returns-Ya	ards									0-0					0-0		
Punts (Number-Avg)										0-0.0					2-30.	5	
Fumbles-Lost										0-0					0-0		
Penalties-Yards										1-5					4-40)	
Possession Time										06:26	5				08:34	4	
Third-Down Conversion	s									3 of 3	3				0 of 3	3	
Fourth-Down Conversio	ns									0 of 0)				0 of	0	
Red-Zone Scores-Chan	ces									3-3					1-1		
	W	visco	NSIN									PURD	UE				
Rushing	No.	Gain	Loss	Net	TD	Lg	Avg		Rushing	Ν	lo.	Gain	Loss	Net	TD	Lg	Avg
Braelon Allen	4	21	0	21	0	7	5.2	-	Dylan Downing		3	30	3	27	0	25	9.0
Tanner Mordecai	4	21	0	21	2	14	5.2		Hudson Card		3	24	0	24	0	12	8.0
Chez Mellusi	3	16	0	16	0	11	5.3		Tyrone Tracy Jr.		1	11	0	11	0	11	11.0
Passing	C-A-I	Y	′ds 1	D	Long	3	Sack		Passing		C-A-I	Ye	ds T	D	Long	g	Sack
Tanner Mordecai	2-4-0	2	20	0	13		0	-	Hudson Card		6-8-0	2	7	0	18		0
Will Pauling	1-1-0		19	0	19		0										
Receiving	TAR	No.	Yards	YA	AC	TD	Long		Receiving		TAR	No.	Yard	s Y	AC	TD	Long
Tanner Mordecai	1	1	19	ç	9	0	19	-	Max Klare		2	2	6		3	0	5
Will Pauling	1	1	13	3	3	0	13		Abdur-Rahmaan Yas	een	1	1	18		0	0	18
CJ Williams	1	1	7	3	3	0	7		Deion Burks		1	1	6		2	0	6
Hayden Rucci	1	0	0	C)	0	0		Tyrone Tracy Jr.		1	1	0		0	0	0
Punting	No.	Yds	Avg	Lor	ng	In20	тв		Punting	1	lo.	Yds	Avg	Lor	ng	In20	тв
								-	Jack Ansell		2	61	30.5	41		0	0
Punt Returns	No.		Yards	•	TD	L	.ong		Punt Returns		No.		Yards	•	TD	L	ong
Kick Returns	No.		Yards	-	TD	L	ong	1	Kick Returns		No.		Yards		TD	L	ong
							•	-	Tyrone Tracy Jr.		2		33		0		19
Tackles	UA-A	۹.	Total	:	Sacks		TFL		Tackles		UA-A	1	Total	:	Sacks		TFL
Hunter Wohler	1-1		2		0.0		1.0	-	Kydran Jenkins		4-0		4		0.0		0.0
James Thompson Jr.	2-0		2		0.0		0.0		Dillon Thieneman		2-1		3		0.0		0.0
Jason Maitre	1-1		2		0.0		1.0		Cam Allen		1-1		2		0.0		0.0
Nyzier Fourqurean	1-1		2		0.0		0.0		Malik Langham		1-0		1		0.0		0.0
Qtr Time Scoring P	lay								-								V-H
1st 10:05 WIS - #8 T		ai 14 vo	d rush (#9	90 N.Va	akos k	ick), 8	3-62, 03:2	5									7-0
1st 03:26 WIS - #8 T			,			,											14-0
			,			.,, .											

1st 00:17 PUR - #45 J.Macias 34 yd FG, 8-58, 03:09



2nd Quarter

		No Huddle-Shotgun #8 T.Mordecai rush middle for 4 yards gain to the WIS36 (#31 D.Thieneman), 1ST DOWN. No Huddle-Shotgun #8 T.Mordecai rush right for 0 yards to the WIS36, out of bounds at WIS36 PENALTY WIS Holding (#63 T.Bortolini) 10 yards from WIS36 to WIS26. NO PLAY.	R7
	WIS26 WIS29	No Huddle-Shotgun #0 B.Allen rush left for 3 yards gain to the WIS29 (#92 M.Omonode). (13:53) No Huddle-Shotgun #8 T.Mordecai pass complete short right to #0 B.Allen for 9 yards to the WIS38 (#15 W.Heldt),	
3-8	WIS38	out of bounds. No Huddle-Shotgun #8 T.Mordecai pass complete short left to #4 C.Williams for 15 yards to the PUR47, End Of Play, 1ST DOWN.	P8
2-5 3-5	PUR42 PUR42	No Huddle-Shotgun #0 B.Allen rush middle for 5 yards gain to the PUR42 (#21 S.Kane). No Huddle-Shotgun #8 T.Mordecai pass incomplete short middle to #11 S.Bell broken up by #50 S.Kpaka. No Huddle-Shotgun #1 C.Mellusi rush left for 13 yards gain to the PUR29, out of bounds at PUR29, 1ST DOWN. No Huddle-Shotgun #8 T.Mordecai pass complete short right to #9 B.Green for 2 yards to the PUR27 (#4 K.Jenkins; #1 M.Brown).	R9
2-2 3-1 1-G	PUR20 PUR18 PUR10 PUR09 PUR07	No Huddle-Shotgun #8 T.Mordecai pass complete short left to #4 C.Williams for 7 yards to the PUR20 (#16 M.Wilson). No Huddle-Shotgun #1 C.Mellusi rush middle for 2 yards gain to the PUR18 (#21 S.Kane), 1ST DOWN. No Huddle-Shotgun #8 T.Mordecai pass complete short right to #11 S.Bell for 8 yards to the PUR10 (#10 C.Allen). No Huddle-Shotgun #8 T.Mordecai rush middle for 1 yard gain to the PUR09 (#31 D.Thieneman; #4 K.Jenkins). No Huddle-Shotgun #0 B.Allen rush middle for 2 yards gain to the PUR07 (#14 Y.Karlaftis), 1ST DOWN. PENALTY WIS False Start (#71 R.Mahlman) 5 yards from PUR07 to PUR12. NO PLAY.	R10 R11
1-G	PUR22 PUR14	No Huddle-Shotgun #0 B.Allen rush right for 3 yards gain to the PUR09 (#8 O.Brothers) PENALTY WIS Holding (#87 H.Rucci) 10 yards from PUR12 to PUR22. NO PLAY. No Huddle-Shotgun #8 T.Mordecai rush middle for 8 yards gain to the PUR14 (#5 N.Scourton). No Huddle-Shotgun #0 B.Allen rush left for 14 yards gain to the PUR00 TOUCHDOWN, clock 06:36. #90 N.Vakos kick attempt good (H: #28 G.Meyers, LS: #47 P.Bowden).	
		Wisconsin 21, Purdue 3.	
		16 plays, 75 yards, 08:41	
Durd	uo drivo	#22 J.Van Dyke kickoff 65 yards to the PUR00, Touchback. starts at 06:36	
1-10	PUR25	No Huddle-Shotgun #1 H.Card sacked for loss of 8 yards to the PUR17 (#90 J.Thompson Jr.). No Huddle-Shotgun #1 H.Card pass complete short middle to #86 M.Klare for 8 yards to the PUR25 (#36 J.Chaney; #54 J.Turner).	
		No Huddle-Shotgun #1 H.Card rush middle for 8 yards gain to the PUR33 (#90 J.Thompson Jr.). #30 J.Ansell punt 42 yards to the WIS25 fair catch by #13 C.Dike at WIS25. <i>3 plays, 8 yards, 01:57</i>	
Wisc	onsin dı	ive starts at 04:39	
1-10 2-7 3-3 3-8	WIS25 WIS28 WIS32 WIS27	No Huddle-Shotgun #8 T.Mordecai rush left for 3 yards gain to the WIS28 (#21 S.Kane; #31 D.Thieneman). No Huddle-Shotgun #8 T.Mordecai pass complete short right to #9 B.Green for 4 yards to the WIS32 (#16 M.Wilson). PENALTY WIS False Start (#79 J.Nelson) 5 yards from WIS32 to WIS27. NO PLAY. No Huddle-Shotgun #8 T.Mordecai pass complete short left to #6 W.Pauling for 9 yards to the WIS36 (#1 M.Brown), 1ST DOWN.	P12
2-10	WIS36 WIS36 WIS31	No Huddle-Shotgun #8 T.Mordecai pass incomplete deep right to #11 S.Bell. PENALTY WIS Delay Of Game (#8 T.Mordecai) 5 yards from WIS36 to WIS31. NO PLAY. No Huddle-Shotgun #8 T.Mordecai pass complete short right to #1 C.Mellusi for 1 yard loss to the WIS30 (#19 B.Alisandro).	
3-16	WIS30	(02:29) Timeout by PUR. No Huddle-Shotgun #8 T.Mordecai rush middle for 12 yards gain to the WIS42 (#14 Y.Karlaftis; #16 M.Wilson). (02:15) Timeout by PUR.	
4-4		PENALTY WIS False Start (#86 V.Anthony) 5 yards from WIS42 to WIS37. NO PLAY. (02:15) Timeout by WIS.	
4-9	WIS37	#49 A.Bertrams punt 60 yards to the PUR03.	
Purd	ue drive	6 plays, 12 yards, 02:37 starts at 02:02	
1-10 2-10	PUR03 PUR03	No Huddle-Shotgun #1 H.Card pass incomplete short right to #4 D.Burks. No Huddle-Shotgun #3 T.Tracy Jr. rush middle for 6 yards gain to the PUR09 (#17 D.Peterson). No Huddle-Shotgun #1 H.Card pass complete short middle to #4 D.Burks for 16 yards to the PUR25 (#11 A.Smith; #24 H.Wohler), 1ST DOWN.	P5
1-10	PUR25	No Huddle-Shotgun #1 H.Card pass complete short left to #3 T.Tracy Jr. for 8 yards to the PUR33 (#11 A.Smith). (01:05) Timeout by PUR.	
2-2 3-2 1-10	PUR33	No Huddle-Shotgun #1 H.Card pass incomplete short right to #2 A.Yaseen broken up by #54 J.Turner. No Huddle-Shotgun #1 H.Card rush right for 3 yards gain to the PUR36 (#98 C.Goetz), 1ST DOWN. No Huddle-Shotgun #1 H.Card pass complete short right to #22 D.Downing for 5 yards to the PUR41, out of bounds at PUR41.	R6
2-5	PUR41	No Huddle-Shotgun #1 H.Card pass complete short middle to #4 D.Burks for 14 yards to the WIS45 (#2 R.Hallman), 1ST DOWN.	P7
2-10	WIS45 WIS45 WIS50 WIS36	No Huddle-Shotgun #1 H.Card pass incomplete short left to #4 D.Burks broken up by #11 A.Smith. PENALTY PUR False Start (#4 D.Burks) 5 yards from WIS45 to WIS50. NO PLAY. No Huddle-Shotgun #1 H.Card rush middle for 14 yards gain to the WIS36 (#36 J.Chaney). No Huddle-Shotgun #1 H.Card pass intercepted by #2 R.Hallman at WIS00, Touchback. <i>11 plays, 61 yards, 02:02</i>	
		Time 1st Downs Conversions	

		Time		1st D	owns		Conve	ersions			
Summary	Score	Poss	R	Р	Х	Т	3rd	4td	Rushing	Passing	Penalties
Wisconsin	7	11:01	4	2	0	6	5-6	0-0	11-67	8-10-0-53	6-40
Purdue	0	03:59	1	2	0	3	2-4	0-0	5-23	5-9-1-51	1-5

POWERED BY **genius sports**

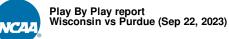






SECOND QUARTER									WIS				PUF	1	
Score									7				0		
FIRST DOWNS									6				3		
RUSHES-YARDS (NET	Г)								11-67				5-23	3	
PASSING YDS (NET)									53				51		
Passes Cmp-Att-Int									8-10-0				5-9-	1	
TOTAL OFFENSE PLA	AYS-YAF	RDS							21-120				14-7	4	
Fumble Returns-Yards									0-0				0-0		
Punt Returns-Yards									0-0				0-0		
Kickoff Returns-Yards									0-0				0-0		
Interception Returns-Ya	ards								1-0				0-0		
Punts (Number-Avg)									1-60.0				1-42.	0	
Fumbles-Lost									0-0				0-0		
Penalties-Yards									6-40				1-5		
Possession Time									11:01				03:5	9	
Third-Down Conversion	s								5 of 6				2 of	4	
Fourth-Down Conversion	ons								0 of 0				0 of	0	
Red-Zone Scores-Char	ices								0-0				0-0		
	w	/ISCC	ONSIN							PURD	UE				
Rushing	No.	Gain	Loss	Net	TD	Lg	Avg	Rushing	No.	Gain	Loss	Net	TD	Lg	Avg
Tanner Mordecai	5	28	0	28	0	12	5.6	Hudson Card	4	25	8	17	0	14	4.2
Braelon Allen	4	24	0	24	1	14	6.0	Tyrone Tracy Jr.	1	6	0	6	0	6	6.0
Chez Mellusi	2	15	0	15	0	13	7.5								
Passing	C-A-I	l	Yds	TD	Lon	g	Sack	Passing	C-A-I	Y	ds 1	D	Long	g	Sack
Tanner Mordecai	8-10-0	0	53	0	15		0	Hudson Card	5-9-1	5	51	0	16		1
Receiving	TAR	No.	Yard	s YA	C	TD	Long	Receiving	TAR	No.	Yards	YA	AC	TD	Long
CJ Williams	2	2	22	0)	0	15	Deion Burks	4	2	30	1	1	0	16
Bryson Green	2	2	6	1		0	4	Max Klare	1	1	8	()	0	8
Braelon Allen	1	1	9	5	i	0	9	Tyrone Tracy Jr.	1	1	8	3	3	0	8
Will Pauling	1	1	9	2		0	9	Dylan Downing	1	1	5	()	0	5
Punting	No.	Yds	Avg	Lon	g	In20	тв	Punting	No.	Yds	Avg	Lor	ng	In20	тв
Atticus Bertrams	1	60	60.0	60)	1	0	Jack Ansell	1	42	42.0	42	2	0	0
Punt Returns	No.		Yards	٦	ГD	L	.ong	Punt Returns	No.		Yards		TD	L	Long
Kick Returns	No.		Yards	٦	٢D	L	.ong	Kick Returns	No.		Yards		TD	L	Long
Tackles	UA-A	۹	Total	ę	Sacks		TFL	Tackles	UA-A	4	Total	;	Sacks	;	TFL
Alexander Smith	1-1		2		0.0		0.0	Dillon Thieneman	1-2		3		0.0		0.0
Jake Chaney	1-1		2		0.0		0.0	Marquis Wilson	2-1		3		0.0		0.0
James Thompson Jr.	2-0		2		1.0		1.0	Sanoussi Kane	2-1		3		0.0		0.0
C.J. Goetz	1-0		1		0.0		0.0	Kydran Jenkins	0-2		2		0.0		0.0
C.J. GOelZ	10				0.0		0.0	rtyaran oonitino	0 -		-		0.0		





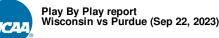
							3rd Q						
Wisc	onsin dı	#41 C.Krocko rive starts at 1		65 yards	s to the V	VIS00 #	13 C.Dike	e return 34	yards to the	WIS34 (#13 D.F	Rogers Jr.).		
1-10 2-9 3-5 1-G 2-G	WIS34 WIS35 WIS39 PUR09 PUR06	No Huddle-Sh No Huddle-Sh No Huddle-Sh No Huddle-Sh No Huddle-Sh	notgun #0 E notgun #8] notgun #0 E notgun #8] notgun #8] notgun #8]	T.Morde 3.Allen ru T.Morde T.Morde T.Morde	cai pass o ush right cai pass o cai rush b	comple for 52 y comple eft for 4	te short ri yards gair te short le 4 yards ga	ght to #6 W n to the PUF eft to #34 J. ain to the Pl	/.Pauling for R09 (#4 K.Je Acker for 3 y JR02 (#95 J	urton; #93 I.Nicha 4 yards to the V enkins), 1ST DO yards to the PUF I.Anderson), out O.Brothers) PEP	VIS39 (#16 M.Wi WN. R06 (#19 B.Alisar of bounds.	ndro).	R13
4-G 4-G	PUR15 PUR20	PENALTY WI	S False Sta	art (#78 [·]	T.Wedig) rom 38 ya	ards GO	<u> 200 (H: </u>	#28 G.Meye	ers, LS: #47	AY. P.Bowden), cloc	k 11:44.		
								4, Purdue /ards, 03:07					
		#22 J.Van Dy		65 yards	to the PL					R00.			
1-10	PUR25	P.Zachman),	notgun #1 H 1ST DOWI	N						s to the PUR35	(#2 R.Hallman; #	#14	P8
2-10	PUR35	DOWN.	notgun #1 H	H.Card p	ass com	plete sł	nort right t	to #2 A.Yas	een for 10 y	ards to the PUR		1ST	P9
	PUR45 WIS43	No Huddle-Sh	notgun #45	D.Mock	obee rus	h right	for 12 yar	ds gain to t	he WIS43 (#	#11 A.Smith), 1S #14 P.Zachman)	T DOWN.		R10 R11
-	WIS24	No Huddle-Sh	notgun #1 H	H.Card p	ass incor	mplete	short righ	t to #2 A.Ya	aseen broke	n up by #11 A.Si	mith.		
	WIS24 WIS19 WIS03		notgun #3 1	T.Tracy	Jr. rush ri	ight for	19 yards	gain to the	WIS00 TOU	6 J.Chaney). ICHDOWN, clock	< 08:42, 1ST DO	WN.	R12
			and all all all all all all all all all al	prgood	(" =	Wisc	consin 24	4, Purdue 1	0.				
		#41 C.Krocko	vor kiekoff	65 vord	a ta tha M			/ards, 03:02	2				
Wisc	onsin dı	rive starts at 0		oo yaru:	s to the v	v1300,	Touchbac	n.					
1-10 2-5		No Huddle-Sh No Huddle-Sh bounds, 1ST	notgun #8 1							oa). yards to the WIS	648 (#1 M.Brown	ı), out of	P14
2-3	PUR45	No Huddle-Sh	notgun #8 1 notgun #1 (C.Mellus	i rush rigl	ht for 4	yards gai	in to the PU	R41 (#5 N.S	7 yards to the F Scourton), out of			R15
2-10	PUR41	No Huddle-Sh	notgun #1 (C.Mellus	i rush rigl	ht for 1	yard loss	to the PUF	842 (#21 S.Ř		R08, End Of Play	γ, 1ST	P16
2-G	PUR08	No Huddle-Sh No Huddle-Sh No Huddle-Sh	notgun #0 E	3.Allen ri	ush midd	le for 4	yards gai	in to the PU	R04 (#35 M	thers). Langham; #21 s broken up by #	S.Kane). 10 C Allen		
4-G	PUR04	#90 N.Vakos	field goal a	ittempt fi	rom 22 ya	ards Ġ(OOD (H: #	28 G.Meye	ers, LS: #47	P.Bowden), cloc	k 03:54.		
								7, Purdue 1 yards, 04:4					
Purd	ue drive	#22 J.Van Dy starts at 03:5		65 yards	to the Pl					R00.			
1-10 2-5										ards to the PUR), 1ST	P13
1-10 2-8		No Huddle-Sh No Huddle-Sh bounds.								92 C.Neal). s to the PUR49	(#24 H.Wohler),	out of	
3-4		No Huddle-Sh P.Zachman),	1ST DOW	N. '					,	rds to the WIS42	· · · · · · · · · · · · · · · · · · ·		P14
	WIS42 WIS27 WIS03 WIS06	No Huddle-Sh No Huddle-Sh No Huddle-Sh	10tgun #3 1 10tgun #3 1 10tgun #1 F	T.Tracy T.Tracy H.Card r	Jr. rush n Jr. rush n ush left fo	niddle f niddle f or 6 yar	or 24 yard or 3 yards ds gain to	ds gain to th s loss to the o the WIS00	ne WIS03 (# WIS06 (#90 TOUCHDO	ls to the WIS27 (36 J.Chaney; #2 0 J.Thompson Jr WN, clock 00:00	3 J.Maitre), 1ST		P15 R16
	WIS03	#45 J.Macias	KICK attem	pi good	(n: #4/ E			<u>97 N. Faylor</u> 7, Purdue 1					
L								/ards, 03:54					1
			T: -		4 - 1 P		-	^					
Sum	mary	Score	Time Poss	R	1st D P	owns X	т	3rd	ersions 4td	Rushing	Passing	Penaltie	s
Wisco	onsin	6	08:04	2	2	0	4	2-4	0-0	9-56	5-7-0-66	2-5	
Purdu	le	14	06:56	4	5	0	9	2-2	0-0	10-89	6-7-0-61	0-0	





THIRD QUARTER							N	/IS			PU	R	
Score								6			14	1	
FIRST DOWNS								4			9		
RUSHES-YARDS (NE	T)						9	-56			10-	89	
PASSING YDS (NET)							e	66			6	l	
Passes Cmp-Att-Int							5-	7-0			6-7	-0	
TOTAL OFFENSE PL	AYS-YAF	RDS					16	122			17-1	50	
Fumble Returns-Yards							C	-0			0-	0	
Punt Returns-Yards							C	-0			0-	0	
Kickoff Returns-Yards							1,	-34			0-	0	
Interception Returns-Y	ards						C	-0			0-	0	
Punts (Number-Avg)							0-	0.0			0-0	.0	
Fumbles-Lost								-0			0-		
Penalties-Yards								-5			0-		
Possession Time								:04			06:		
Third-Down Conversion	าร							of 4			2 0		
Fourth-Down Conversion	-							of 0			0 0		
Red-Zone Scores-Char								-2			2-		
		visco	NSIN				-	-	PURD	IIE	_	-	
Rushing		Gain	Loss	Net TI	D Lg	Avg	Rushing	No.	Gain	Loss	Net TD	Lg	Avg
Braelon Allen	3	57	0	57 0	0	19.0	Tyrone Tracy Jr.	4	48	3	45 1	24	11.2
Chez Mellusi	3	9	1	8 0		2.7	Devin Mockobee	3	31	0	31 0	19	10.3
Tanner Mordecai	3	4	13	-9 0		-3.0	Dylan Downing	2	7	0	7 0	5	3.5
	Ū	•		• •	·	0.0	Hudson Card	1	6	0	6 1	6	6.0
Passing	C-A-I	Y	ds T	D Lo	ng	Sack	Passing	C-A-	-	-	-		Sack
Tanner Mordecai	5-7-0	(66 (4	1	Hudson Card	6-7-0) 6	1 0		<u> </u>	0
Receiving	TAR	No.	Yards	YAC	TD	Long	Receiving	TAF	No.	Yards	YAC	TD	Long
Chimere Dike	2	2	52	13	0	34	Deion Burks	2	2	25	5	0	15
CJ Williams	2	1	7	0	0	7	TJ Sheffield	2	2	22	12	0	13
Will Pauling	2	1	4	0	0	4	Abdur-Rahmaan Yasee	n 2	1	10	10	0	10
Jackson Acker	1	1	3	3	0	3	Max Klare	1	1	4	0	0	4
Punting	No.	Yds	Avg	Long	In20	тв	Punting	No.	Yds	Avg	Long	In20	тв
Punt Returns	No.		Yards	TD	L	.ong	Punt Returns	No.	•	Yards	TD	L	ong
Kick Returns	No.		Yards	TD	L	.ong	Kick Returns	No.	•	Yards	TD	L	ong
Chimere Dike	1		34	0		34							
Tackles	UA-A	۱.	Total	Sac	ks	TFL	Tackles	UA-	Α	Total	Sack	s	TFL
Hunter Wohler	2-1		3	0.0)	0.0	Marquis Wilson	2-0)	2	0.0		0.0
Jake Chaney	1-2		3	0.0)	0.0	Nic Scourton	1-1	l	2	0.0		0.0
Jason Maitre	2-1		3	0.0)	0.0	O.C. Brothers	2-0)	2	1.0		1.0
Preston Zachman	1-2		3	0.0)	0.0	Sanoussi Kane	1-1		2	0.0		1.0
													V-H
Qtr Time Scoring P													
Qtr Time Scoring F 3rd 11:44 WIS - #90	-	38 vd	FG. 7-46	03:07									3-0
3rd 11:44 WIS - #90	N.Vakos				s kick)	8-75, 03:02							3-0 3-7
	N.Vakos T.Tracy J	r. 19 y	d rush (#4	5 J.Macia	s kick), i	8-75, 03:02	1						3-0 3-7 6-7





4th Quarter

#41 C.Krockover kickoff 65 yards to the WIS00 #13 C.Dike return 39 yards to the WIS39 (#3 T.Tracy Jr.), out of bounds PENALTY PUR Personal Foul (#32 J.Jefferson II) 15 yards from WIS39 to PUR46.

Wisconsin drive starts at 14:53

1-10 PUR46 No Huddle-Shotgun #8 T.Mordecai pass complete short left to #4 C.Williams for 20 yards to the PUR26 (#16 M.Wilson), P17 1ST DOWN.

1-10 PUR26 No Huddle-Shotgun #0 B.Allen rush middle for 4 yards gain to the PUR22 (#21 S.Kane).

PUR22 PENALTY WIS False Start (#79 J.Nelson) 5 yards from PUR22 to PUR27. NO PLAY. 2-6

2-11 PUR27 No Huddle-Shotoun #0 B.Allen rush middle for 3 vards loss to the PUR30 (#21 S.Kane: #91 C.Brevard).

3-14 PUR30 No Huddle-Shotgun #8 T.Mordecai pass incomplete short right to #9 B.Green broken up by #16 M.Wilson.

4-14 PUR30 #90 N.Vakos field goal attempt from 48 yards GOOD (H: #28 G.Meyers, LS: #47 P.Bowden), clock 12:52.

Wisconsin 30, Purdue 17.

5 plays, 16 yards, 02:01

#22 J.Van Dyke kickoff 57 yards to the PUR08, out of bounds at PUR08.

Purdue drive starts at 12:52 1-10 PUR35 No Huddle-Shotgun #1 H.Card rush right for 4 yards gain to the PUR39 (#54 J.Turner; #98 C.Goetz). PUR39 No Huddle-Shotgun #1 H.Card pass complete short left to #4 D.Burks for 12 yards to the WIS49, out of bounds at WIS49, 2-6 P17 1ST DOWN 1-10 WIS49 No Huddle-Shotgun #1 H.Card pass intercepted by #2 R.Hallman at WIS28 #2 R.Hallman return 28 yards to the PUR44 (#8 T.Sheffield), out of bounds. 3 plays, 16 yards, 01:11 Wisconsin drive starts at 11:41 1-10 PUR44 No Huddle-Shotgun #1 C.Mellusi rush right for 1 yard loss to the PUR45 (#21 S.Kane; #95 J.Anderson). 2-11 PUR45 No Huddle-Shotgun #8 T.Mordecai rush right for 2 yards gain to the PUR43 (#4 K.Jenkins). PUR43 No Huddle-Shotgun #8 T.Mordecai pass intercepted by #19 B.Alisandro at PUR34 #19 B.Alisandro return 16 yards to the 3-9 WIS50 (#87 H.Rucci). 3 plays, 1 yards, 01:16 Purdue drive starts at 10:25 1-10 WIS50 No Huddle-Shotgun #1 H.Card rush right for 3 yards gain to the WIS47 (#36 J.Chaney). WIS47 No Huddle-Shotgun #3 T.Tracy Jr. rush right for 18 yards gain to the WIS29 (#17 D.Peterson), 1ST DOWN. R18 2-7 1-10 WIS29 No Huddle-Shotgun #1 H.Card pass incomplete short middle to #2 A.Yaseen broken up by #24 H.Wohler. (09:19) No Huddle-Shotgun #22 D.Downing rush left for 4 yards loss to the WIS33 (#17 D.Peterson). 2-10 WIS29 3-14 WIS33 No Huddle-Shotgun #1 H.Card pass incomplete short middle broken up by #90 J.Thompson Jr.. (08:31) Timeout by PUR. 4-14 WIS33 No Huddle-Shotgun #1 H.Card pass incomplete short left to #4 D.Burks. 6 plays, 17 yards, 01:58 Wisconsin drive starts at 08:27 1-10 WIS33 No Huddle-Shotgun #1 C.Mellusi rush left for 2 yards gain to the WIS35 (#0 J.M'ba). WIS35 No Huddle-Shotgun #8 T.Mordecai rush right for 2 yards gain to the WIS37 (#10 C.Allen). 2-8 WIS37 3-6 No Huddle-Shotgun #8 T.Mordecai pass complete short middle to #13 C.Dike for 15 yards to the PUR48 (#16 M.Wilson), P18 1ST DOWN. 1-10 PUR48 (07:11) No Huddle-Shotgun #8 T.Mordecai pass incomplete deep left to #6 W.Pauling. 2-10 PUR48 No Huddle-Shotgun #1 C. Mellusi rush middle for 1 yard loss to the PUR49 (#4 K.Jenkins). (06:37) Timeout. 3-11 PUR49 No Huddle-Shotgun #8 T.Mordecai pass incomplete short right to #4 C.Williams QB hurried by #31 D.Thieneman. 4-11 PUR49 #49 A.Bertrams punt 49 yards to the PUR00, Touchback. 6 plays, 18 yards, 02:09 Purdue drive starts at 06:18 1-10 PUR20 No Huddle-Shotgun #45 D.Mockobee rush middle for 1 yard loss to the PUR19 (#17 D.Peterson; #19 D.Varner). 2-11 PUR19 No Huddle-Shotgun #1 H.Card pass incomplete short middle to #4 D.Burks broken up by #11 A.Smith. 3-11 PUR19 No Huddle-Shotgun #1 H.Card pass complete short middle to #2 A.Yaseen for 17 yards to the PUR36 (#14 P.Zachman), P19 1ST DOWN. 1-10 PUR36 No Huddle-Shotgun #1 H.Card pass incomplete short right to #88 G.Miller. 2-10 PUR36 No Huddle-Shotgun #1 H.Card sacked for loss of 6 yards to the PUR30 (#52 K.Johnson), fumble by #1 H.Card recovered by PUR #45 D.Mockobee at PUR30 #45 D.Mockobee return 0 yards to the PUR30 fumbled by #45 D.Mockobee at PUR30 forced by #19 D.Varner recovered by WIS #19 D.Varner at PUR26, End Of Play. The previous play is under review. The ruling on the field stands.

5 plays, 6 yards, 01:16

Wisconsin drive starts at 05:02

1-10	PUR26	PENALTY PUR UNS: Unsportsmanlike Conduct (#0 J.M'ba) 13 yards from PUR26 to PUR13, 1ST DOWN. NO PLAY.	X19
1-10	PUR13	No Huddle-Shotgun #0 B.Allen rush middle for 6 yards gain to the PUR07 (#14 Y.Karlaftis).	
2-4	PUR07	No Huddle-Shotgun #0 B.Allen rush left for 3 yards gain to the PUR04 (#31 D.Thieneman; #42 C.Washington).	
3-1	PUR04	No Huddle-Shotgun #0 B.Allen rush middle for 4 yards gain to the PUR00 TOUCHDOWN, clock 03:35, 1ST DOWN.	R20
		#8 T. Mordecai pass attempt Successful	

Wisconsin 38, Purdue 17.

3 plays, 26 yards, 01:27

#22 J.Van Dyke kickoff 65 yards to the PUR00, Touchback.

Purdue drive starts at 03:35

1-10 PUR2	5 No Huddle-Shotgun #1 H.Card pass complete short right to #2 A.Yaseen for 17 yards to the PUR42 (#14 P.Zachman),	P20
	1ST DOWN.	
1-10 PUR4	2 No Huddle-Shotgun #1 H.Card pass complete short left to #8 T.Sheffield for 17 yards to the WIS41 (#24 H.Wohler), 1ST	P21
	DOWN.	
1-10 WIS4	No Huddle-Shotoun #1 H Card pass incomplete deep left to #4 D Burks broken up by #11 A Smith	

ihiere neeb iett t No Huddle-Shotgun #3 T.Tracy Jr. rush left for 4 yards gain to the WIS37 (#90 J.Thompson Jr.). 2-10 WIS41

No Huddle-Shotgun #1 H.Card rush middle for 6 yards gain to the WIS31, End Of Play, 1ST DOWN, PENALTY WIS **RX23** 3-6 WIS37

POWERED BY genius sports



		Personal Foul (#36 J.Chaney) 15 yards from WIS31 to WIS16, 1ST DOWN.
1-10	WIS16	No Huddle-Shotgun #1 H.Card pass incomplete short left to #4 D.Burks. The previous play is under review. The ruling on
		the field stands.
2-10	WIS16	No Huddle-Shotgun #1 H.Card rush middle for 0 yards to the WIS16, End Of Play.
		(01:39) Timeout by PUR.
3-10	WIS16	No Huddle-Shotgun #1 H.Card pass incomplete short right to #2 A.Yaseen.
		(01:31) Timeout by WIS.
1 10	10/1016	No Huddlo Shotaun #1 H Card pass incomplete short right to #2 A Vascon PENALTY PLIP Pass Interference declined

4-10 WIS16 No Huddle-Shotgun #1 H.Card pass incomplete short right to #2 A.Yaseen PENALTY PUR Pass Interference declined. 9 plays, 59 yards, 02:12

Wisconsin drive starts at 01:23

1-10 WIS16 Kneel down by #8 T.Mordecai at WIS14 for loss of 2 yards. 2-12 WIS14 Kneel down by #8 T.Mordecai at WIS12 for loss of 2 yards.

2 plays, -4 yards, 01:23

		Time		1st Downs			Conve	ersions			
Summary	Score	Poss	R	Р	Х	Т	3rd	4td	Rushing	Passing	Penalties
Wisconsin	11	08:23	1	2	1	4	2-5	0-0	12-14	2-6-1-35	2-20
Purdue	0	06:37	2	4	1	7	2-4	0-2	9-20	4-14-1-63	2-28





FOURTH QUARTER									WIS				PUF	1
Score									11				0	
FIRST DOWNS									4				7	
RUSHES-YARDS (NE	T)							-	12-14				9-20)
PASSING YDS (NET)									35				63	
Passes Cmp-Att-Int								:	2-6-1				4-14-	1
TOTAL OFFENSE PL	AYS-YAF	IDS							18-49				23-8	3
Fumble Returns-Yards									0-0				0-0	
Punt Returns-Yards									0-0				0-0	
Kickoff Returns-Yards									1-39				0-0	
Interception Returns-Y	ards								1-28				1-16	5
Punts (Number-Avg)								1	-49.0				0-0.0)
Fumbles-Lost									0-0				2-1	
Penalties-Yards									2-20				2-28	3
Possession Time								(08:23				06:3	7
Third-Down Conversior	าร							2	2 of 5				2 of	4
Fourth-Down Conversion	ons							() of 0				0 of 2	2
Red-Zone Scores-Char	nces								1-1				0-1	
	W	ISCC	ONSIN							PURE	DUE			
Rushing	No.	Gain	Loss	Net	TD	Lg	Avg	Rushing	No.	Gain	Loss	Net	TD	Lg
Braelon Allen	5	17	3	14	1	6	2.8	Tyrone Tracy Jr.	2	22	0	22	0	18
Tanner Mordecai	2	4	0	4	0	2	2.0	Hudson Card	5	13	6	7	0	6
Chez Mellusi	3	2	2	0	0	2	0.0	Dylan Downing	1	0	4	-4	0	0
TEAM	2	0	4	-4	0	0	-2.0	Devin Mockobee	1	0	5	-5	0	0
Passing	C-A-I	٢	Yds T	D	Long	g	Sack	Passing	C-A	-1	Yds	TD	Lon	g
Tanner Mordecai	2-6-1		35	0	20		0	Hudson Card	4-14	-1	63	0	17	
Receiving	TAR	No.	Yards	YA	C	TD	Long	Receiving	TAF	R No.	Yard	s Y	AC	TD
CJ Williams	2	1	20	5	5	0	20	Abdur-Rahmaan Yase	en 5	2	34		6	0
Chimere Dike	2	1	15	7	7	0	15	TJ Sheffield	1	1	17		9	0
Bryson Green	1	0	0	0	0	0	0	Deion Burks	6	1	12		0	0
Will Pauling	1	0	0	C)	0	0	Garrett Miller	1	0	0		0	0
Punting	No.	Yds	Avg	Lor	ng	In20	тв	Punting	No.	Yds	Avg	Lo	ng	In20
Atticus Bertrams	1	49	49.0	49)	0	1							
Punt Returns	No.		Yards	-	TD	L	ong	Punt Returns	No.		Yards		TD	L
Kick Returns	No.		Yards	-	TD	L	ong	Kick Returns	No.		Yards		TD	L
Chimere Dike	1		39		0		39							
Tackles	UA-A	4	Total	(Sacks		TFL	Tackles	UA-	A	Total		Sacks	
Darryl Peterson	2-1		3		0.0		1.5	Sanoussi Kane	1-2	2	3		0.0	
Darian Varner	1-1		2		0.0		1.5	Kydran Jenkins	2-0)	2		0.0	
Preston Zachman	2-0		2		0.0		0.0	Marquis Wilson	2-0)	2		0.0	
C.J. Goetz	0-1		1		0.0		0.0	Cam Allen	1-()	1		0.0	
0.0. 00012														
Qtr Time Scoring F	Play													



