

SCORE BY QUARTERS

Team	1st	2nd	3rd	4th	Total
Pitt	7	0	14	0	21
Virginia Tech	7	14	14	3	38

SCORING SUMMARY

Qtr	Time	Scoring Play	V-H
1st	10:51	Hokies - #9 D.Felton 54 yd pass from #1 K.Drones (#97 J.Love kick), 5-65, 02:14	0-7
1st	10:39	UP - #0 B.Means 75 yd pass from #5 P.Jurkovec (#90 B.Sauls kick), 1-75, 00:12	7-7
2nd	13:07	Hokies - #1 K.Drones 2 yd rush (#97 J.Love kick), 11-55, 04:27	7-14
2nd	00:21	Hokies - #33 B.Tuten 12 yd pass from #1 K.Drones (#97 J.Love kick), 11-67, 04:09	7-21
3rd	10:29	Hokies - #1 K.Drones 10 yd rush (#97 J.Love kick), 3-10, 01:19	7-28
3rd	10:08	UP - #24 C.Flemister 61 yd pass from #5 P.Jurkovec (#90 B.Sauls kick), 1-61, 00:14	14-28
3rd	09:31	UP - #35 B.Lovelace 4 yd fumble return (#90 B.Sauls kick), 00:37	21-28
3rd	03:27	Hokies - #83 J.Lane 53 yd pass from #1 K.Drones (#97 J.Love kick), 2-52, 00:43	21-35
4th	06:06	Hokies - #97 J.Love 32 yd FG, 14-77, 08:54	21-38

TIME DETAILS

Kickoff time: 08:05 PM End of Game: 11:25 PM Total elapsed: 03:19

OFFICIALS

Referee: Tim Hedgepeth Umpire: Tom Laverty Linesman: Steve Clein Line judge: Deon Lawrence Back judge: Robert Luklan Field judge: Robert Luklan Side judge: Richard Wilborn Center judge: Larry Saunders Replay Official: Mark McAnaney

WEATHER

Weather: Clear 69 F Wind: East 2 mph





Date: Sep 30, 2023 Site: Blacksburg, Virginia Stadium: Lane Stadium Attendance: 65632

FULL GAME

PITT

RUSHING	No.	Gain	Loss	Net	TD	Lg	Avg
C'Bo Flemister	10	41	0	41	0	9	4.1
Rodney Hammond Jr.	7	19	1	18	0	8	2.6
Daejon Reynolds	1	1	0	1	0	1	1.0
Daniel Carter	1	0	0	0	0	0	0.0
Phil Jurkovec	5	12	34	-22	0	12	-4.4
Total	s: 24	73	35	38	0	12	1.6

PASSING			C-A	-1	Yd	s '	TD	L	ong	Sack
Phil Jurkovec			11-2	2-0	23	5	2		75	4
	Totals:		11-2	2-0	23	5	2		75	4
RECEIVING			TAR	No.	Ya	Irds	YA	AC	TD	Long
Konata Mumpfield			4	4	1	57	7	7	0	21
Gavin Bartholomew			3	3		42	4	0	0	21
C'Bo Flemister			2	2	1	57	6	6	1	61
Bub Means			4	1		75	3	2	1	75
Daejon Reynolds			3	1		4	()	0	4
Malcolm Epps			1	0		0	()	0	0
Jake McConnachie			1	0		0	()	0	0
Karter Johnson			1	0		0	()	0	0
	Tot	als:	19	11	2	35	14	15	2	75
PUNTING			No.	Yds	Α	vg	Lo	ng	In20) ТВ
Caleb Junko			6	258	43	3.0	6	1	2	0
	Tot	als:	6	258	43	3.0	6	1	2	0
RETURNS		Pun	nt Kio		Kic	koff			Inter	cept
	No	Yds	s Lg	No	Yo	ls	Lg	No	o Yo	ls Lg
M.J. Devonshire	1	-6	0	0	0)	0	0	C) ()
Kenny Johnson	0	0	0	1	2	5	25	0	C	0
Totals:	1	-6	0	1	2	5	25	0	C) 0
FIELD GOALS			Qtr	Т	ime		Dist		Re	sult
Ben Sauls			2nd	0	4:30		51		MIS	SED
KICKOFFS			No.	Ya	ards		Avg		ТВ	OB
Ben Sauls			4	2	260		65.0)	3	0
ALL-PURPOSE			Rush	R R	v	KR	P	R	IR	Total
C'Bo Flemister			41	5	7	0	C)	0	98
Bub Means			0	7	5	0	C)	0	75
Konata Mumpfield			0	5	7	0	C)	0	57
Gavin Bartholomew			0	4	2	0	C)	0	42

FUMBLES

Pitt - Phil Jurkovec 1-1

Virginia Tech - Kyron Drones 1-1

VIRGINIA TECH

RUSHING	No.	Gain	Loss	Net	TD	Lg	Avg
Bhayshul Tuten	24	120	11	109	0	26	4.5
Kyron Drones	21	86	45	41	2	18	2.0
Malachi Thomas	10	39	1	38	0	7	3.8
Jaylin Lane	2	11	2	9	0	11	4.5
Xayvion Turner-Bradshaw	1	3	0	3	0	3	3.0
TEAM	1	0	1	-1	0	0	-1.0
Totals:	59	259	60	199	2	26	3.4
PASSING	C	-A-I	Yds	TD	Lor	ng	Sack
Kyron Drones	12	-19-0	228	3	54	ł	2
Totals	s: 12	-19-0	228	3	54	Ļ	2
RECEIVING	TA	R No.	Yard	s Y/	C .	TD	Long
Da'Quan Felton	7	4	81	2	3	1	54
Bhayshul Tuten	4	4	37	4	9	1	12
Jaylin Lane	5	2	64	5	8	1	53
Dae'Quan Wright	1	1	30	1	2	0	30
Stephen Gosnell	2	1	16	;	3	0	16
Totals	s: 19	9 12	228	14	15	3	54

PUNTING			No.	Yds	Avg	Lo	ng	In20	ТВ
Peter Moore			5	202	40.4	5	2	1	1
	Tot	als:	5	202	40.4	5	2	1	1
RETURNS		Pun	t	ŀ	Kickof	F	I	ntero	cept
	No	Yds	5 Lg	No	Yds	Lg	No	Yd	s Lg
Tucker Holloway	2	8	8	0	0	0	0	0	0
Da'Wain Lofton	0	0	0	1	18	18	0	0	0
Totals:	2	8	8	1	18	18	0	0	0
FIELD GOALS		•	Qtr	T	ime	Dis	st	Result	
John Love			4th	06	6:06	32	2	G	DOD
KICKOFFS		-	No.	Ya	rds	Avg		тв	OB
Kyle Lowe			7	46	61	65.9)	6	0
ALL-PURPOSE			Rush	Rc [°]	v KR	Ρ	R	IR	Total
Bhayshul Tuten			109	37	0	C)	0	146
Da'Quan Felton			0	81	0	C)	0	81
Jaylin Lane			9	64	0	C)	0	73
Kyron Drones			41	0	0	C)	0	41





FULL GAME	UP	Hokies
FIRST DOWNS	9	25
Rushing	2	15
Passing	6	7
Penalty	1	3
NET YARDS RUSHING	38	199
Rushing Attempts	24	59
Average Per Rush	1.6	3.4
Rushing Touchdowns	0	2
Yards Gained Rushing	73	259
Yards Lost Rushing	35	60
NET YARDS PASSING	235	228
Completions-Attempts-Int	11-22-0	12-19-0
Average Per Attempt	10.7	12.0
Average Per Completion	21.4	19.0
Passing Touchdowns	2	3
TOTAL OFFENSE YARDS	273	427
Total offense plays	46	78
Average Gain Per Play	5.9	5.5
Fumbles: Number-Lost	1-1	1-1
Penalties: Number-Yards	9-68	10-91
PUNTS-YARDS	6-258	5-202
Average Yards Per Punt	43.0	40.4
Net Yards Per Punt	41.7	37.6
Inside 20	2	1
50+ Yards	- 3	2
Touchbacks	0	- 1
Fair catch	0	1
KICKOFF-YARDS	4-260	7-461
Average Yards Per Kickoff	65.0	65.9
Net Yards Per Kickoff	41.8	40.1
Touchbacks	3	6
Fair Catch Yards	0	0
Punt returns: Number-Yards-TD	16-0	2-8-0
Average Per Return	-6.0	4.0
Kickoff returns: Number-Yds-TD	1-25-0	1-18-0
Average Per Return	25.0	18.0
Interceptions: Number-Yds-TD	0-0-0	0-0-0
Fumble Returns: Number-Yds-TD	1-4-1	1-0-0
Miscellaneous Yards	0	0
Possession Time	22:16	37:44
1st Quarter	05:21	09:39
	05.21	09:39
2nd Quarter 3rd Quarter	05:41	08:05
4th Quarter	06:55	10:41
Third-Down Conversions	2-10	8-16
Fourth-Down Conversions	0-1	2-2
Red-Zone Scores-Chances	0-0	4-4
Touchdowns	0-0	3-4
Field goals	0-0	1-4
Sacks By: Number-Yards	2-14	4-34
PAT Kicks	3-3	5-5
2Pts Conversions	0-0	0-0
Field Goals	0-1	1-1
Points off Turnover	7	0





FULL GAME

P	ľ	т	т	
•	•	•		

# Name		Solo	Ast	Total	Sacks-Yds	TFL-Yds	FF	FR-Yds	Int-Yds	BrUp	Blks	QBH
3 Donovar	McMillon	9	3	12	0.0-0	0.0-0	0	0-0	0-0	0	0	0
23 Solomor	DeShields	3	5	8	0.0-0	2.5-6	0	0-0	0-0	0	0	0
35 Braylan	Lovelace	3	5	8	0.0-0	1.0-1	0	1-4	0-0	0	0	0
7 Javon M	cIntyre	6	1	7	0.0-0	0.0-0	0	0-0	0-0	1	0	0
50 Dayon H	ayes	2	4	6	0.0-0	0.0-0	0	0-0	0-0	0	0	1
32 Shayne	Simon	1	5	6	0.0-0	0.5-0	0	0-0	0-0	0	0	0
30 Brandon	George	3	2	5	0.0-0	0.0-0	0	0-0	0-0	0	0	0
59 Nick Lap	i -	2	2	4	0.0-0	1.0-5	0	0-0	0-0	0	0	0
38 Kyle Lou	lis	1	3	4	0.0-0	1.0-2	0	0-0	0-0	0	0	1
0 Deandre	Jules	3	0	3	0.0-0	2.0-6	0	0-0	0-0	0	0	0
57 Bam Bri	ma	3	0	3	2.0-14	2.0-14	0	0-0	0-0	0	0	1
14 Marquis	Williams	2	1	3	0.0-0	1.0-3	0	0-0	0-0	0	0	0
9 A.J. Wo	ods	1	2	3	0.0-0	0.0-0	0	0-0	0-0	0	0	0
5 Phillip O	'Brien Jr.	1	1	2	0.0-0	0.0-0	0	0-0	0-0	0	0	0
8 Samuel	Okunlola	1	1	2	0.0-0	0.0-0	0	0-0	0-0	0	0	0
12 M.J. Dev	vonshire	1	0	1	0.0-0	0.0-0	0	0-0	0-0	2	0	0
19 Jahvante	e Royal	0	1	1	0.0-0	0.0-0	0	0-0	0-0	0	0	0
49 Byron Fl	oyd	0	1	1	0.0-0	0.0-0	0	0-0	0-0	0	0	0
92 Tyler Be	ntley	0	1	1	0.0-0	0.0-0	0	0-0	0-0	0	0	0
6 Nate Ter	nple	0	1	1	0.0-0	0.5-1	0	0-0	0-0	0	0	1
2 David G	reen	0	1	1	0.0-0	0.0-0	0	0-0	0-0	0	0	0
4 Nahki Jo	hnson	0	1	1	0.0-0	0.5-0	0	0-0	0-0	0	0	0
44 Jimmy S	Scott	0	1	1	0.0-0	0.0-0	0	0-0	0-0	0	0	0
	Totals	42	42	84	2.0-14	12.0-38	0	1-4	0-0	3	0	4

VIRGINIA TECH

# Name	Solo	Ast	Total	Sacks-Yds	TFL-Yds	FF	FR-Yds	Int-Yds	BrUp	Blks	QBH
34 Alan Tisdale	2	6	8	0.0-0	0.0-0	0	0-0	0-0	1	0	0
21 Keli Lawson	6	1	7	0.0-0	1.0-1	0	0-0	0-0	0	0	0
13 Derrick Canteen	2	2	4	0.0-0	0.0-0	0	0-0	0-0	0	0	0
56 C.J. McCray	0	3	3	0.5-0	0.5-0	0	0-0	0-0	0	0	0
52 Antwaun Powell-Ryland Jr	. 1	1	2	1.0-10	1.0-10	1	1-0	0-0	0	0	2
18 Mose Phillips III	1	1	2	0.0-0	0.0-0	0	0-0	0-0	0	0	0
2 Keyshawn Burgos	1	1	2	0.0-0	0.0-0	0	0-0	0-0	0	0	0
0 Pheldarius Payne	1	1	2	1.5-16	1.5-16	0	0-0	0-0	0	0	1
8 Braylon Johnson	0	2	2	0.0-0	0.0-0	0	0-0	0-0	0	0	0
44 Dorian Strong	1	0	1	0.0-0	0.0-0	0	0-0	0-0	2	0	0
20 Caleb Woodson	1	0	1	0.0-0	0.0-0	0	0-0	0-0	0	0	0
4 Mansoor Delane	1	0	1	0.0-0	1.0-4	0	0-0	0-0	0	0	0
6 Josh Fuga	0	1	1	0.0-0	0.0-0	0	0-0	0-0	0	0	0
3 Norell Pollard	0	1	1	0.0-0	0.0-0	0	0-0	0-0	0	0	0
26 Jalen Stroman	0	1	1	0.0-0	0.0-0	0	0-0	0-0	0	0	0
17 Cole Nelson	0	1	1	0.5-4	0.5-4	0	0-0	0-0	0	0	0
7 Keonta Jenkins	0	1	1	0.5-4	0.5-4	0	0-0	0-0	0	0	1
38 Jayden McDonald	0	1	1	0.0-0	0.0-0	0	0-0	0-0	0	0	0
Tota	ls 17	24	41	4.0-34	6.0-39	1	1-0	0-0	3	0	4





			VIIIGII		
Pos	##	OFFENSE	Pos	##	OFFENSE
WR	0	Means, Bub	QB	1	Drones, Kyron
QB	5	Jurkovec, Phil	WR	12	Gosnell, Stephen
OL	50	Collier, Jason	RB	33	Tuten, Bhayshul
OL	58	Moore, Terrence	OL	65	Chaplin, Xavier
RB	6	Hammond Jr., Rodney	OL	68	Moore, Kaden
OL	68	Zubovic, Blake	OL	70	Clements, Parker
OL	70	Baer, Ryan	OL	75	Schick, Bob
OL	78	Taylor, Branson	OL	77	Meadows, Brody
TE	8	Johnson, Karter	TE	82	Gosnell, Benji
TE	86	Bartholomew, Gavin	TE	87	Saint Germain, Harrison
WR	9	Mumpfield, Konata	WR	9	Felton, Da'Quan
Pos	##	DEFENSE	Pos	##	DEFENSE
DL	0	Jules, Deandre	CB	13	Canteen, Derrick
DB	12	Devonshire, M.J.	DL	2	Burgos, Keyshawn
DB	14	Williams, Marguis	L D		
		winiano, waiquo	LB	21	Lawson, Keli
DL	2	Green, David	DL	21 22	Lawson, Keli Kendricks, Mario
DL LB	2 23	· · ·			
		Green, David	DL	22	Kendricks, Mario
LB	23	Green, David DeShields, Solomon	DL S	22 26	Kendricks, Mario Stroman, Jalen
LB DB	23 3	Green, David DeShields, Solomon McMillon, Donovan	DL S DL	22 26 3	Kendricks, Mario Stroman, Jalen Pollard, Norell
LB DB LB	23 3 32	Green, David DeShields, Solomon McMillon, Donovan Simon, Shayne	DL S DL LB	22 26 3 34	Kendricks, Mario Stroman, Jalen Pollard, Norell Tisdale, Alan
LB DB LB LB	23 3 32 38	Green, David DeShields, Solomon McMillon, Donovan Simon, Shayne Louis, Kyle	DL S DL LB CB	22 26 3 34 4	Kendricks, Mario Stroman, Jalen Pollard, Norell Tisdale, Alan Delane, Mansoor

VIRGINIA TECH

Pitt

10-Gandy, Ryland, 15-Crumpley, Tamarion, 19-Royal, Jahvante, 2-Johnson, Kenny, 20-Bass, Jordan, 21-Nwabuko, Che, 24-Flemister, C'Bo, 25-Hall, Stephon, 27-Mack III, Buddy, 3-Reynolds, Daejon, 30-George, Brandon, 31-Biles, Rasheem, 35-Lovelace, Braylan, 4-Johnson, Nahki, 4-Carter, Daniel, 44-Scott, Jimmy, 49-Floyd, Byron, 5-O'Brien Jr., Phillip, 51-Ford, Dorien, 54-Bennett, Dylan, 54-Andersen, Trey, 55-FitzSimmons, Sean, 59-Lapi, Nick, 6-Temple, Nate, 7-Epps, Malcolm, 8-Okunlola, Samuel, 84-McConnachie, Jake, 9-Woods, A.J., 90-Sauls, Ben, 91-Junko, Caleb, 92-Guess, Cam, 92-Bentley, Tyler, 94-Donald, Elliot

Virginia Tech

0-Payne, Pheldarius, 1-Lovett, Dante, 11-Holloway, Tucker, 16-Bussel, Luke, 17-Nelson, Cole, 18-Phillips III, Mose, 20-Woodson, Caleb, 20-Prioleau, P.J., 23-Duke, Bryce, 24-Thomas, Malachi, 24-Keller, Jaden, 25-Moore, Peter, 26-Greene, Ayden, 27-Childress, Tyler, 28-Cotman Jr., Antonio, 28-Black, Chance, 3-Lofton, Da'Wain, 38-McDonald, Jayden, 39-McDonald, Jorden, 48-Johnson, Matt, 5-Turner-Bradshaw, Xayvion, 53-Johnson, Will, 56-McCray, C.J., 57-Jennette, James, 58-Hollifield, Jack, 6-Fuga, Josh, 76-Dickson, Johnny, 79-Garrett, Johnny, 8-Wright, Dae'Quan, 8-Johnson, Braylon, 83-Lowe, Kyle, 83-Lane, Jaylin, 91-Pene, Wilfried, 96-Epling, Christian, 97-Love, John, 99-Pollock, Justin





PITT

	Drive Started		ted	Drive Ended				med	
Team	Qtr	Spot	Time	Obtained	Spot	Time	How lost	PI - Yds	TOP
UP	1st	UP 25	15:00	Kickoff	UP 31	13:05	Punt	3 - 6	01:55
UP		UP 25	10:51	Kickoff	Hokies00	10:39	*TOUCHDOWN	1 - 75	00:12
UP		UP 30	09:21	Punt	UP 31	08:21	Punt	3 - 1	01:00
UP		UP 20	04:48	Punt	UP 45	02:34	Punt	4 - 25	02:14
UP	2nd	UP 25	13:07	Kickoff	UP 23	12:02	Punt	32	01:05
UP		UP 30	08:45	Punt	Hokies33	04:30	Missed FG	9 - 37	04:15
UP		UP 25	00:21	Kickoff	Hokies46	00:00	End of half	4 - 29	00:21
UP	3rd	UP 20	12:43	Punt	UP 10	11:48	Fumble	210	00:55
UP		UP 39	10:22	Kickoff	Hokies00	10:08	*TOUCHDOWN	1 - 61	00:14
UP		UP 10	06:22	Punt	UP 05	04:10	Punt	35	02:12
UP		UP 25	03:27	Kickoff	UP 40	00:00	Punt	5 - 15	03:27
UP	4th	UP 25	06:06	Kickoff	Hokies48	01:47	Downs	9 - 27	04:19

Pitt	Q1	Q2	Q3	Q4	H1	H2	Total
Time of possession	05:21	05:41	06:55	04:19	11:02	11:14	22:16
3rd down conversions	0-3	1-3	0-2	1-2	1-6	1-4	2-10
Average field position	UP 25	UP 27	UP 24	UP 25	UP 26	UP 24	UP 25
4th down conversions	0-0	0-0	0-0	0-1	0-0	0-1	0-1

VIRGINIA TECH

			Drive Sta	rted		Drive E	nded	Cor	sumed	
Team	Qtr	Spot	Time	Obtained	Spot	Time	How lost	PI - Yds	тор	
Hokies	1st	Hokies35	13:05	Punt	UP 00	10:51	*TOUCHDOWN	5 - 65	02:14	
Hokies		Hokies25	10:39	Kickoff	Hokies31	09:21	Punt	3 - 6	01:18	
Hokies		Hokies16	08:21	Punt	Hokies48	04:48	Punt	7 - 32	03:33	
Hokies		Hokies45	02:34	Punt	UP 00	13:07	*TOUCHDOWN	11 - 55	04:27	
Hokies	2nd	Hokies12	12:02	Punt	Hokies42	08:45	Punt	7 - 30	03:17	
Hokies		Hokies33	04:30	FieldGoalMissed	UP 00	00:21	*TOUCHDOWN	11 - 67	04:09	
Hokies	3rd	Hokies25	15:00	Kickoff	Hokies24	12:43	Punt	31	02:17	
Hokies		UP 10	11:48	Fumble	UP 00	10:29	*TOUCHDOWN	3 - 10	01:19	
Hokies		Hokies25	10:08	Kickoff	Hokies04	09:31	Fumble	221	00:37	
Hokies		Hokies18	09:27	Kickoff	UP 43	06:22	Punt	7 - 39	03:05	
Hokies		Hokies48	04:10	Punt	UP 00	03:27	*TOUCHDOWN	2 - 52	00:43	
Hokies	4th	Hokies08	15:00	Punt	UP 15	06:06	*FIELD GOAL	14 - 77	08:54	
Hokies		Hokies48	01:47	Downs	UP 42	00:00	End of half	4 - 10	01:47	
Virginia T	ech		Q1	Q2	Q3	Q4	H1	H2	Total	
Time of po	ssession		09:39	09:19	08:05	10:41	18:58	18:46	37:44	
3rd down c	onversion	S	3-6	2-4	1-3	2-3	5-10	3-6	8-16	
Average fie	eld position	า	Hokies30	Hokies23	Hokies41	Hokies28	Hokies28	Hokies37	Hokies33	
4th down c	onversion	S	1-1	1-1	0-0	0-0	2-2	0-0	2-2	





			Drive S	tarted		Drive E	nded	Consumed				
Team	Qtr	Spot	Time	Obtained	Spot	Time	How lost	PI - Yds	TOP			
UP	1st	UP 25	15:00	Kickoff	UP 31	13:05	Punt	3 - 6	01:55			
Hokies		Hokies35	13:05	Punt	UP 00	10:51	*TOUCHDOWN	5 - 65	02:14			
UP		UP 25	10:51	Kickoff	Hokies00	10:39	*TOUCHDOWN	1 - 75	00:12			
Hokies		Hokies25	10:39	Kickoff	Hokies31	09:21	Punt	3 - 6	01:18			
UP		UP 30	09:21	Punt	UP 31	08:21	Punt	3 - 1	01:00			
Hokies		Hokies16	08:21	Punt	Hokies48	04:48	Punt	7 - 32	03:33			
UP		UP 20	04:48	Punt	UP 45	02:34	Punt	4 - 25	02:14			
Hokies		Hokies45	02:34	Punt	UP 00	13:07	*TOUCHDOWN	11 - 55	04:27			
UP	2nd	UP 25	13:07	Kickoff	UP 23	12:02	Punt	32	01:05			
Hokies		Hokies12	12:02	Punt	Hokies42	08:45	Punt	7 - 30	03:17			
UP		UP 30	08:45	Punt	Hokies33	04:30	Missed FG	9 - 37	04:15			
Hokies		Hokies33	04:30	FieldGoalMissed	UP 00	00:21	*TOUCHDOWN	11 - 67	04:09			
UP		UP 25	00:21	Kickoff	Hokies46	00:00	End of half	4 - 29	00:21			
Hokies	3rd	Hokies25	15:00	Kickoff	Hokies24	12:43	Punt	31	02:17			
UP		UP 20	12:43	Punt	UP 10	11:48	Fumble	210	00:55			
Hokies		UP 10	11:48	Fumble	UP 00	10:29	*TOUCHDOWN	3 - 10	01:19			
UP		UP 39	10:22	Kickoff	Hokies00	10:08	*TOUCHDOWN	1 - 61	00:14			
Hokies		Hokies25	10:08	Kickoff	Hokies04	09:31	Fumble	221	00:37			
Hokies		Hokies18	09:27	Kickoff	UP 43	06:22	Punt	7 - 39	03:05			
UP		UP 10	06:22	Punt	UP 05	04:10	Punt	35	02:12			
Hokies		Hokies48	04:10	Punt	UP 00	03:27	*TOUCHDOWN	2 - 52	00:43			
UP		UP 25	03:27	Kickoff	UP 40	00:00	Punt	5 - 15	03:27			
Hokies	4th	Hokies08	15:00	Punt	UP 15	06:06	*FIELD GOAL	14 - 77	08:54			
UP		UP 25	06:06	Kickoff	Hokies48	01:47	Downs	9 - 27	04:19			
Hokies		Hokies48	01:47	Downs	UP 42	00:00	End of half	4 - 10	01:47			



Virginia Tech wins toss and defers: UP will receive: VT will defend North end-zone.

Virgin	nia Tech wir	ns toss and defers; UP will receive; VT will defend North end-zone.	
Pitt d	rive starts	(15:00) #83 K.Lowe kickoff 65 yards to the UP 00, Touchback. at 15:00	
1-10	UP 25	(14:57) #6 R.Hammond Jr. rush middle for 1 yard gain to the UP 26 (#8 B.Johnson; #34 A.Tisdale).	
	UP 26	(14:24) #6 R.Hammond Jr. rush left for 1 yard loss to the UP 25 (#21 K.Lawson).	
	UP 25 UP 31	(13:43) Shotgun #6 R.Hammond Jr. rush left for 6 yards gain to the UP 31 (#13 D.Canteen; #34 A.Tisdale). (13:10) #91 C.Junko punt 34 yards to the Hokies35, out of bounds at Hokies35.	
	01 01	3 plays, 6 yards, 01:55	
		rive starts at 13:05	
		(13:05) Shotgun #33 B.Tuten rush left for 3 yards loss to the Hokies32 (#14 M.Williams). (12:31) No Huddle-Shotgun #33 B.Tuten rush left for 12 yards gain to the Hokies44 (#7 J.McIntyre), out of bounds.	
		(11:57) No Huddle-Shotgun #1 K.Drones rush middle for 4 yards gain to the Hokies48 (#7 J.McIntyre), out of bounds.	R1
1-10	Hokies48	(11:31) No Huddle-Shotgun #83 J.Lane rush right for 2 yards loss to the Hokies46 (#38 K.Louis).	
2-12	Hokies46	(10:58) No Huddle-Shotgun #1 K.Drones pass complete deep right to #9 D.Felton for 54 yards to the UP 00 TOUCHDOWN, clock 10:51, 1ST DOWN.	P2
	UP 03	#97 J.Love kick attempt good (H: #25 P.Moore, LS: #96 C.Epling).	
		Pitt 0, Virginia Tech 7.	
		5 plays, 65 yards, 02:14	
Pitt d	rive starts	(10:51) #83 K.Lowe kickoff 65 yards to the UP 00, Touchback. at 10:51	
	UP 25	(10:49) #5 P.Jurkovec pass complete deep middle to #0 B.Means for 75 yards to the Hokies00 TOUCHDOWN, clock	P1
		10:39, 1ST DOWN.	
	Hokies03	#90 B.Sauls kick attempt good (H: #92 C.Guess, LS: #49 B.Floyd). Pitt 7, Virginia Tech 7.	
		1 plays, 75 yards, 00:12	
		(10:39) #90 B.Sauls kickoff 65 yards to the Hokies00, Touchback.	
		rive starts at 10:39 (10:30) Shataya #32 B Tutan ruch right for 4 yords gain to the Halviss20 (#32 S Simon)	
2-6	Hokies29	(10:39) Shotgun #33 B.Tuten rush right for 4 yards gain to the Hokies29 (#32 S.Simon). (10:03) No Huddle-Shotgun #33 B.Tuten rush right for 2 yards gain to the Hokies31 (#23 S.DeShields).	
3-4	Hokies31	(09:33) No Huddle-Shotgun #1 K.Drones pass incomplete short right to #9 D.Felton broken up by #12 M.Devonshire.	
4-4	Hokies31	#25 P.Moore punt 39 yards to the UP 30, out of bounds at UP 30.	
Pitt d	rive starts	<i>3 plays, 6 yards, 01:18</i> at 09:21	
1-10	UP 30	(09:19) #6 R.Hammond Jr. rush middle for 1 yard gain to the UP 31 (#6 J.Fuga; #52 A.Powell-Ryland Jr.).	
	UP 31	(08:38) #5 P.Jurkovec pass incomplete short right to #0 B.Means.	
	UP 31 UP 31	(08:37) #5 P.Jurkovec pass incomplete short middle broken up by #34 A.Tisdale QB hurried by #52 A.Powell-Ryland Jr (08:32) #91 C.Junko punt 61 yards to the Hokies08 #11 T.Holloway return 8 yards to the Hokies16 (#19 J.Royal; #49	
	01 01	B.Floyd).	
Virai	nia Toch d	rive starts at 08:21	
		(08:19) Shotgun #1 K.Drones pass complete short left to #9 D.Felton for 8 yards to the Hokies24 (#14 M.Williams), out of	
		bounds.	_
2-2	Hokies24	(07:53) No Huddle-Shotgun #1 K.Drones rush left for 4 yards gain to the Hokies28 (#3 D.McMillon; #59 N.Lapi), 1ST DOWN.	R3
1-10	Hokies28	(07:29) No Huddle-Shotgun #24 M.Thomas rush middle for 0 yards to the Hokies28 (#0 D.Jules).	
		(07:00) No Huddle-Shotgun #1 K.Drones pass complete short right to #9 D.Felton for 12 yards to the Hokies40 (#9	P4
1 10		A.Woods), 1ST DOWN.	
		(06:25) No Huddle-Shotgun #1 K.Drones pass incomplete deep right to #9 D.Felton. No Huddle-Shotgun #33 B.Tuten rush middle for 2 yards loss to the Hokies38 (#0 D.Jules).	
		(05:44) No Huddle-Shotgun #33 B.Tuten rush middle for 10 yards gain to the Hokies48 (#32 S.Simon; #7 J.McIntyre).	
4-2	Hokies48	(04:54) #25 P.Moore punt 52 yards to the UP 00, Touchback.	
Pitt d	rive starts	7 plays, 32 yards, 03:33 at 04:48	
	UP 20	(04:44) #5 P.Jurkovec pass complete short right to #86 G.Bartholomew for 21 yards to the UP 41 (#18 M.Phillips III), out	P2
		of bounds, 1ST DOWN.	
	UP 41 UP 41	(04:07) #5 P.Jurkovec pass incomplete deep left to #0 B.Means QB hurried by #7 K.Jenkins. (04:01) Shotgun #6 R.Hammond Jr. rush middle for 8 yards gain to the UP 49 (#34 A.Tisdale; #56 C.McCray).	
	UP 49	(03:20) #4 D.Carter rush middle for 0 yards to the UP 49 (#34 A.Tisdale; #3 N.Pollard).	
		(02:41) Timeout by VT.	
4-2 4-6	UP 49 UP 45	PENALTY UP Delay Of Game 4 yards from UP 49 to UP 45. NO PLAY. (02:38) #91 C.Junko punt 10 yards to the Hokies45, out of bounds at Hokies45.	
τU	51 45	4 plays, 25 yards, 02:14	
		rive starts at 02:34	
1-10	Hokies45	(02:34) Shotgun #33 B.Tuten rush middle for 26 yards gain to the UP 29 (#3 D.McMillon; #35 B.Lovelace), out of bounds, 1ST DOWN.	R5
1-10	UP 29	(02:06) No Huddle-Shotgun #33 B.Tuten rush middle for 4 yards gain to the UP 25 (#35 B.Lovelace).	
2-6	UP 25	(01:38) No Huddle-Shotgun #1 K.Drones pass incomplete short right to #83 J.Lane.	
	UP 25	No Huddle-Shotgun #24 M.Thomas rush middle for 5 yards gain to the UP 20 (#3 D.McMillon).	De
4-1 1-10	UP 20 UP 17	(01:02) #1 K.Drones rush middle for 3 yards gain to the UP 17 (#35 B.Lovelace; #32 S.Simon), 1ST DOWN. (00:31) No Huddle-Shotgun #33 B.Tuten rush right for 1 yard loss to the UP 18 (#35 B.Lovelace).	R6
	UP 18	(00:02) No Huddle-Shotgun #5 X.Turner-Bradshaw rush right for 3 yards gain to the UP 15 (#3 D.McMillon; #50 D.Hayes).	
2			

Time

1st Downs Conversions



Summary	Score	Poss	R	Ρ	Х	т	3rd	4td	Rushing	Passing	Penalties
Pitt	7	05:21	0	2	0	2	0-3	0-0	6-15	2-5-0-96	1-4
Virginia Tech	7	09:39	4	2	0	6	1-4	1-1	16-69	3-6-0-74	0-0





7-7

FIRST QUARTER									ι	JP			H	lokies		
Score										7				7		
FIRST DOWNS										2				6		
RUSHES-YARDS (NET)								6	-15				16-69		
PASSING YDS (NET)									:		74					
Passes Cmp-Att-Int									2-	5-0				3-6-0		
TOTAL OFFENSE PLA	YS-YAF	RDS							11	-111			2	2-143		
Fumble Returns-Yards									()-0				0-0		
Punt Returns-Yards									()-0				1-8		
Kickoff Returns-Yards									()-0				0-0		
Interception Returns-Ya	ırds								()-0				0-0		
Punts (Number-Avg)									3-:	35.0			2	2-45.5		
Fumbles-Lost									()-0				0-0		
Penalties-Yards									1	-4				0-0		
Possession Time									05	5:21				09:39		
Third-Down Conversion	s								0	of 3				1 of 4		
Fourth-Down Conversio	ns								0	of 0				1 of 1		
Red-Zone Scores-Chan	ces)-0				1-1		
		PIT	т								GINIA	тесн				
Rushing	No.	Gain	Loss	Net	TD	Lg	Avg		Rushing	No.		Loss	Net	TD	Lg	Avg
Rodney Hammond Jr.	5	16	1	15	0	8	3.0		Bhayshul Tuten		58	6	52	0	26	5.8
Daniel Carter	1	0	0	0	0	0	0.0		Kyron Drones	3	11	0	11	0	4	3.7
									Malachi Thomas	2	5	0	5	0	5	2.5
									Xayvion Turner-Bradsh	aw 1	3	0	3	0	3	3.0
Passing	C-A-I	Y	ds T	D	Long	J	Sack		Passing	C-A-I	Yd	s TE)	Long	:	Sack
Phil Jurkovec	2-5-0	ę	96	1	75		0		Kyron Drones	3-6-0	74	↓ 1		54		0
Receiving	TAR	No.	Yards	YA	C .	TD	Long		Receiving	TAR	No.	Yards	YAC	; т	D	Long
Bub Means	3	1	75	32	2	1	75		Da'Quan Felton	5	3	74	23		1	54
Gavin Bartholomew	1	1	21	19	9	0	21		Jaylin Lane	1	0	0	0	()	0
Punting	No.	Yds	Avg	Lon	g	In20	тв		Punting	No.	Yds	Avg	Long	, I	n20	тв
Caleb Junko	3	105	35.0	61	-	1	0		Peter Moore	2	91	45.5	52		0	1
Punt Returns	No.		Yards	٦	ГD	L	ong		Punt Returns	No.	Y	′ards	TI	C	Lo	ong
									Tucker Holloway	1		8	C	1		8
Kick Returns	No.		Yards	٦	٢D	L	ong		Kick Returns	No.	Y	′ards	T	D Long		ong
Tackles	UA-A	۹.	Total	ę	Sacks		TFL		Tackles	l	JA-A	Total	;	Sacks		TFL
Braylan Lovelace	2-2		4		0.0		1.0		Alan Tisdale		0-4	4		0.0		0.0
Donovan McMillon	1-3		4		0.0		0.0		Antwaun Powell-Ryland	d Jr.	0-1	1		0.0		0.0
Javon McIntyre	2-1		3		0.0		0.0		Braylon Johnson		0-1	1		0.0		0.0
Shayne Simon	1-2		3		0.0		0.0		C.J. McCray		0-1	1		0.0		0.0
Qtr Time Scoring P	lay															V-H
					Dura	(#0	7 1 1 4 4 4	.:	, 5-65, 02:14							0-7

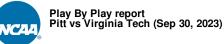
1st 10:39 UP - #0 B.Means 75 yd pass from #5 P.Jurkovec (#90 B.Sauls kick), 1-75, 00:12





		2nd Quarter	
3-8	UP 15	(14:52) Shotgun #1 K.Drones pass complete short right to #33 B.Tuten for 12 yards to the UP 03 (#3 D.McMillon), 1ST	P7
1-G	UP 03	DOWN. (14:24) No Huddle-Shotgun #33 B.Tuten rush middle for 0 yards to the UP 03 (#92 T.Bentley; #35 B.Lovelace).	
	UP 03 UP 02	(13:56) No Huddle-Shotgun #1 K.Drones rush right for 1 yard gain to the UP 02 (#50 D.Hayes; #32 S.Simon). (13:11) No Huddle-Shotgun #1 K.Drones rush left for 2 yards gain to the UP 00 TOUCHDOWN, clock 13:07.	
3-G	UP 02 UP 03	PENALTY UP Offside declined.	
r	UP 03	#97 J.Love kick attempt good (H: #25 P.Moore, LS: #96 C.Epling).	
		Pitt 7, Virginia Tech 14. 11 plays, 55 yards, 04:27	
D '		(13:07) #83 K.Lowe kickoff 65 yards to the UP 00, Touchback.	
	Irive starts UP 25	; at 13:07 (13:07) Shotgun #6 R.Hammond Jr. rush middle for 3 yards gain to the UP 28 (#2 K.Burgos; #56 C.McCray).	
2-7	UP 28	(12:29) #5 P.Jurkovec pass incomplete short right to #7 M.Epps.	
	UP 28 UP 23	PENALTY UP Delay Of Game 5 yards from UP 28 to UP 23. NO PLAY. (12:26) Shotgun #5 P.Jurkovec pass incomplete short left to #0 B.Means.	
	UP 23	(12:15) #91 C.Junko punt 54 yards to the Hokies23 #11 T.Holloway return 0 yards to the Hokies23 (#7 J.McIntyre)	
		PENALTY Hokies Holding (#26 J.Stroman) 11 yard from Hokies23 to Hokies12. 3 plays, -2 yards, 01:05	
		rive starts at 12:02	
		(12:02) Shotgun #1 K.Drones rush right for 13 yards gain to the Hokies25 (#3 D.McMillon), 1ST DOWN. (11:27) No Huddle-Shotgun #33 B.Tuten rush left for 2 yards gain to the Hokies27 (#14 M.Williams; #38 K.Louis).	R8
		injured on the play.	
2-8 3-1		Shotgun #33 B.Tuten rush left for 7 yards gain to the Hokies34 (#3 D.McMillon).	PO
3-1	HUKIES34	(10:28) No Huddle-Shotgun #1 K.Drones rush right for 7 yards gain to the Hokies41 (#5 P.O'Brien Jr.; #30 B.George), 1ST DOWN.	R9
		(09:57) No Huddle-Shotgun #1 K.Drones pass incomplete deep middle to #83 J.Lane broken up by #7 J.McIntyre.	
2-10	HUKIES4 I	(09:52) No Huddle-Shotgun #1 K.Drones rush middle for 0 yards to the Hokies41 (#30 B.George; #57 B.Brima) PENALTY Hokies Holding (#70 P.Clements) 10 yards from Hokies41 to Hokies31. NO PLAY.	
2-20	Hokies31	(09:36) No Huddle-Shotgun #1 K.Drones pass complete short left to #83 J.Lane for 11 yards to the Hokies42 (#12	
3-9	Hokies42	M.Devonshire). (08:58) No Huddle-Shotgun #1 K.Drones pass incomplete short right to #83 J.Lane QB hurried by #6 N.Temple and #57	
		B.Brima.	
4-9	HOKIES42	(08:50) #25 P.Moore punt 28 yards to the UP 30, out of bounds at UP 30. 7 plays, 30 yards, 03:17	
	Irive starts	at 08:45	
	UP 30 UP 36	(08:43) Shotgun #24 C.Flemister rush middle for 6 yards gain to the UP 36 (#34 A.Tisdale). (08:11) Shotgun #5 P.Jurkovec rush right for 12 yards gain to the UP 48, out of bounds at UP 48, 1ST DOWN.	R3
1-10	UP 48	(07:31) Shotgun #24 C.Flemister rush right for 9 yards gain to the Hokies43 (#8 B.Johnson; #26 J.Stroman).	
2-1 3-1	Hokies43 Hokies43		R4
-		DOWN.	
		(06:02) Shotgun #24 C.Flemister rush left for 3 yards gain to the Hokies37 (#44 D.Strong). (05:13) #24 C.Flemister rush right for 4 yards gain to the Hokies33 (#20 C.Woodson).	
3-3	Hokies33	(04:38) Shotgun #5 P.Jurkovec pass incomplete short right QB hurried by #52 A.Powell-Ryland Jr.	
4-3	Hokies33	(04:30) #90 B.Sauls field goal attempt from 51 yards NO GOOD (H: #92 C.Guess, LS: #49 B.Floyd), clock 04:30. 9 plays. 37 yards. 04:15	
		rive starts at 04:30	
1-10	Hokies33	(04:30) Shotgun #1 K.Drones pass incomplete short middle to #83 J.Lane PENALTY UP Pass Interference (#7 J.McIntyre) 9 yards from Hokies33 to Hokies42, 1ST DOWN. NO PLAY.	X10
1-10	Hokies42	(04:22) Shotgun #24 M.Thomas rush middle for 1 yard loss to the Hokies41 (#6 N.Temple; #32 S.Simon).	
	Hokies41	(03:45) No Huddle-Shotgun #1 K.Drones sacked for loss of 4 yards to the Hokies37 (#57 B.Brima) PENALTY UP UNR:	X11
1-10	UP 48	Unnecessary Roughness (#6 N.Temple) 15 yards from Hokies37 to UP 48, 1ST DOWN. (03:26) No Huddle-Shotgun #1 K.Drones pass incomplete short right QB hurried by #57 B.Brima PENALTY Hokies	
		Intentional Grounding (#1 K.Drones).	
	Hokies42 UP 40	(03:14) No Huddle-Shotgun #1 K.Drones rush left for 18 yards gain to the UP 40, out of bounds at UP 40. (02:46) No Huddle-Shotgun #1 K.Drones rush middle for 4 yards gain to the UP 36 (#50 D.Hayes; #23 S.DeShields), 1ST	R12
		DOWN.	
	T.Bentley in UP 36	<i>jured on the play.</i> (02:29) Shotgun #33 B.Tuten rush left for 1 yard gain to the UP 35 (#50 D.Hayes).	
2-9	UP 35	(02:04) No Huddle-Shotgun #1 K.Drones pass complete short left to #9 D.Felton for 7 yards to the UP 28, End Of Play.	
3-2	UP 28	(01:34) No Huddle-Shotgun #33 B.Tuten rush middle for 0 yards to the UP 28 (#23 S.DeShields; #35 B.Lovelace). (00:52) Timeout by VT.	
		(00:52) Timeout by UP .	
4-2	UP 28	(00:50) Shotgun #1 K.Drones pass complete short right to #12 S.Gosnell for 16 yards to the UP 12 (#3 D.McMillon), 1ST	P13
1-10	UP 12	DOWN. (00:34) No Huddle-Shotgun #1 K.Drones pass incomplete short left to #12 S.Gosnell QB hurried by #50 D.Hayes.	
	UP 12	(00:28) No Huddle-Shotgun #1 K.Drones pass complete short right to #33 B.Tuten for 12 yards to the UP 00	P14
#68 F	K.Moore ini	TOUCHDOWN, clock 00:21, 1ST DOWN. ured on the play.	
	UP 03	PENALTY UP Offside declined.	
<u> </u>	UP 03	#97 J.Love kick attempt good (H: #25 P.Moore, LS: #96 C.Epling). Pitt 7, Virginia Tech 21.	
L			

(00:21) #83 K.Lowe kickoff 65 yards to the UP 00, Touchback.



Pitt drive starts at 00:21

1

1-10 UP 25	(00:21) Shotgun #24 C.Flemiste	r rush middle for 8 yards gain to the UF	9 33 (#21 K.Lawson), out of bounds.
------------	--------------------------------	--	-------------------------------------

2-2 Shotgun #5 P.Jurkovec pass complete short middle to #9 K.Mumpfield for 21 yards to the Hokies46 (#21 K.Lawson), 1ST P5 UP 33 DOWN.

(00:08) Timeout by UP.

(00:08) Shotgun #5 P.Jurkovec pass incomplete short left QB hurried by #0 P.Payne. (00:05) Timeout by UP. 1-10 Hokies46

2-10 Hokies46 Shotgun #5 P.Jurkovec pass incomplete deep right to #3 D.Reynolds.

4 plays, 29 yards, 00:21

		Time		1st D	owns		Conve	ersions			
Summary	Score	Poss	R	Р	Х	т	3rd	4td	Rushing	Passing	Penalties
Pitt	0	05:41	2	1	0	3	1-3	0-0	8-48	1-7-0-21	3-29
Virginia Tech	14	09:19	3	3	2	8	4-6	1-1	14-40	5-8-0-58	3-21



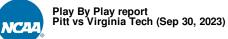


0-14

SECOND QUARTER									UP				Hokie	s	
Score									0				14		_
FIRST DOWNS									3				8		
RUSHES-YARDS (NET)								8-48				14-4()	
PASSING YDS (NET)									21				58		
Passes Cmp-Att-Int									1-7-0				5-8-0)	
TOTAL OFFENSE PLA	YS-YA	RDS							15-69				22-98	3	
Fumble Returns-Yards									0-0				0-0		
Punt Returns-Yards									0-0				1-0		
Kickoff Returns-Yards									0-0				0-0		
Interception Returns-Ya	ırds								0-0				0-0		
Punts (Number-Avg)									1-54.0				1-28.	0	
Fumbles-Lost									0-0				0-0		
Penalties-Yards									3-29				3-21		
Possession Time									05:41				09:19	Э	
Third-Down Conversion	s								1 of 3				4 of 6	6	
Fourth-Down Conversio	ns								0 of 0				1 of	1	
Red-Zone Scores-Chan	ces								0-0				1-1		
		PIT	т						VIF	GINI	A TECH				
Rushing	No.	Gain	Loss	Net	TD	Lg	Avg	Rushing	No.	Gain	Loss	Net	TD	Lg	
C'Bo Flemister	6	33	0	33	0	9	5.5	Kyron Drones	8	45	14	31	1	18	
Phil Jurkovec	1	12	0	12	0	12	12.0	Bhayshul Tuten	5	10	0	10	0	7	
Rodney Hammond Jr.	1	3	0	3	0	3	3.0	Malachi Thomas	1	0	1	-1	0	0	
Passing	C-A-	I Υ	'ds T	D	Long	1	Sack	Passing	C-A-I	Y	′ds 1	D	Long	3	S
Phil Jurkovec	1-7-0) :	21	0	21		0	Kyron Drones	5-8-0		58	1	16		
Receiving	TAR	No.	Yards	YA		TD	Long	Receiving	TAR	No.	Yards	YA	NC	TD	I
Konata Mumpfield	1	1	21	5		0	21	Bhayshul Tuten	2	2	24	2	9	1	
Malcolm Epps	1	0	0	0	1	0	0	Stephen Gosnell	2	1	16	3	3	0	
Bub Means	1	0	0	0)	0	0	Jaylin Lane	3	1	11	1	1	0	
Jake McConnachie	1	0	0	0	1	0	0	Da'Quan Felton	1	1	7	C)	0	
Punting	No.	Yds	Avg	Lon	g	In20	ТВ	Punting	No.	Yds	Avg	Lor	ng	In20	
Caleb Junko	1	54	54.0	54		0	0	Peter Moore	1	28	28.0	28	3	0	
Punt Returns	No.		Yards	٦	٢D	L	ong	Punt Returns	No.		Yards	-	TD	L	.0
								Tucker Holloway	1		0		0		C
Kick Returns	No.		Yards	٦	ГD	L	ong	Kick Returns	No.		Yards	-	TD	L	.0
Tackles	UA-	Α	Total	5	Sacks		TFL	Tackles	UA-	A	Total	9	Sacks		
Donovan McMillon	4-C		4		0.0		0.0	Keli Lawson	2-1		3		0.0		
Dayon Hayes	1-2	2	3		0.0		0.0	Alan Tisdale	1-1		2		0.0		
Bam Brima	2-0		2		2.0		2.0	Braylon Johnson	0-1		1		0.0		
Braylan Lovelace	0-2	2	2		0.0		0.0	C.J. McCray	0-1		1		0.0		
Qtr Time Scoring P	lay														
2nd 13:07 Hokies - #1	K.Dror	es 2 yo	rush (#9	7 J.Lov	e kick), 11-	55, 04:27								
		,	`			<i>, .</i>	,								

2nd 00:21 Hokies - #33 B.Tuten 12 yd pass from #1 K.Drones (#97 J.Love kick), 11-67, 04:09

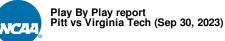




3rd Quarter

		3rd Quarter	
Vinal		(15:00) #90 B.Sauls kickoff 65 yards to the Hokies00, Touchback.	
1-10 2-4	Hokies25 Hokies31	rive starts at 15:00 (15:00) Shotgun #33 B.Tuten rush middle for 6 yards gain to the Hokies31 (#2 D.Green; #38 K.Louis). (14:37) No Huddle-Shotgun #33 B.Tuten rush middle for 4 yards loss to the Hokies27 (#23 S.DeShields).	
3-8 3-13		(13:57) PENALTY Hokies False Start (#65 X.Chaplin) 5 yards from Hokies27 to Hokies22. NO PLAY. (13:45) No Huddle-Shotgun #24 M.Thomas rush right for 7 yards gain to the Hokies29 (#5 P.O'Brien Jr.).	
4-6	Hokies29	PENALTY Hokies Delay Of Game 5 yards from Hokies29 to Hokies24. NO PLAY. (12:53) #25 P.Moore punt 50 yards to the UP 26 #12 M.Devonshire return for loss of 6 yards to the UP 20 (#13 D.Canteen).	
Ditt	linivo otorito	, 3 plays, -1 yards, 02:17	
1-10 2-10	Irive starts UP 20 UP 20	(12:43) Shotgun #6 R.Hammond Jr. rush middle for 0 yards to the UP 20 (#21 K.Lawson). (12:00) Shotgun #5 P.Jurkovec sacked for loss of 10 yards to the UP 10 (#52 A.Powell-Ryland Jr.), fumble by #5 P.Jurkovec recovered by Hokies #52 A.Powell-Ryland Jr. at UP 10 #52 A.Powell-Ryland Jr. return 0 yards to the UP 10, End Of Play. The previous play is under review. The ruling on the field stands. <i>2 plays, -10 yards, 00:55</i>	
•	nia Tech d UP 10	rive starts at 11:48 (11:46) Shotgun #33 B.Tuten rush right for 5 yards gain to the UP 05 (#38 K.Louis; #9 A.Woods).	
2-G	UP 05 UP 10	(11:12) No Huddle-Shotgun #1 K.Drones rush right for 5 yards loss to the UP 10 (#59 N.Lapi). (10:30) No Huddle-Shotgun #1 K.Drones rush middle for 10 yards gain to the UP 00 TOUCHDOWN, clock 10:29, 1ST DOWN, PENALTY Hokies UNS: Unsportsmanlike Conduct (#1 K.Drones) 15 yards from UP 00 to UP 03.	R15
	UP 03	#97 J.Love kick attempt good (H: #25 P.Moore, LS: #96 C.Epling). Pitt 7, Virginia Tech 28.	
		3 plays, 10 yards, 01:19	I
Pitt c	lrive starts	(10:29) #83 K.Lowe kickoff 71 yards to the UP 09 #2 K.Johnson return 25 yards to the UP 34 (#13 D.Canteen), out of bounds PENALTY Hokies Offside (#1 D.Lovett) 5 yards from UP 34 to UP 39. at 10:22	
1-10	UP 39	(10:17) Shotgun #5 P.Jurkovec pass complete short left to #24 C.Flemister for 61 yards to the Hokies00 TOUCHDOWN, clock 10:08, 1ST DOWN.	P6
	Hokies03	#90 B.Sauls kick attempt good (H: #92 C.Guess, LS: #49 B.Floyd). Pitt 14, Virginia Tech 28.	
		1 plays, 61 yards, 00:14	
Virai	nia Tech d	(10:08) #90 B.Sauls kickoff 65 yards to the Hokies00, Touchback. rive starts at 10:08	
1-10	Hokies25	(10:04) Shotgun #1 K.Drones rush right for 0 yards to the Hokies25 (#35 B.Lovelace).	
2-10		(09:37) No Huddle-Shotgun #1 K.Drones rush right for 21 yards loss to the Hokies04 fumbled by #1 K.Drones at Hokies13 recovered by UP #35 B.Lovelace at Hokies04 #35 B.Lovelace return 4 yards to the Hokies00 TOUCHDOWN, clock 09:31.	
	Hokies03	#90 B.Sauls kick attempt good (H: #92 C.Guess, LS: #49 B.Floyd). Pitt 21, Virginia Tech 28.	
		2 plays, -21 yards, 00:37	
		(09:31) #90 B.Sauls kickoff 65 yards to the Hokies00 #3 D.Lofton return 18 yards to the Hokies18, End Of Play. rive starts at 09:27 Shotgun #1 K.Drones pass complete short left to #33 B.Tuten for 7 yards to the Hokies25 (#30 B.George).	
2-3	Hokies25	(08:52) No Huddle-Shotgun #24 M.Thomas rush middle for 4 yards gain to the Hokies29 (#3 D.McMillon), 1ST DOWN, PENALTY UP Face Mask (#92 T.Bentley) 15 yards from Hokies29 to Hokies44, 1ST DOWN.	RX17
1-10 2-6	Hokies44 Hokies48	(08:39) No Huddle-Shotgun #1 K.Drones rush middle for 4 yards gain to the Hokies48 (#30 B.George). (08:08) No Huddle-Shotgun #24 M.Thomas rush left for 7 yards gain to the UP 45 (#30 B.George; #59 N.Lapi), 1ST DOWN.	R18
1-10	UP 45	(07:48) No Huddle-Shotgun #1 K.Drones pass incomplete deep left to #9 D.Felton broken up by #12 M.Devonshire QB hurried by #38 K.Louis.	
3-4 4-8	UP 43	 (07:38) No Huddle-Shotgun #1 K.Drones pass complete short left to #33 B.Tuten for 6 yards to the UP 39 (#59 N.Lapi). (07:05) No Huddle-Shotgun #1 K.Drones rush right for 4 yards loss to the UP 43 (#0 D.Jules). (06:28) #25 P.Moore punt 33 yards to the UP 10 fair catch by #12 M.Devonshire at UP 10. 7 plays, 39 yards, 03:05 	
	rive starts	at 06:22	
	UP 10 UP 11	(06:20) Shotgun #24 C.Flemister rush middle for 1 yard gain to the UP 11 (#34 A.Tisdale). (05:40) Shotgun #24 C.Flemister rush left for 2 yards gain to the UP 13 (#21 K.Lawson).	
3-7	UP 13	(04:50) Shotgun #5 P.Jurkovec sacked for loss of 8 yards to the UP 05 (#17 C.Nelson, #7 K.Jenkins).	
	UP 05 nia Tach d	(04:16) #91 C.Junko punt 47 yards to the Hokies48, out of bounds at Hokies48. <i>3 plays, -5 yards, 02:12</i> rive starts at 04:10	
		Shotgun #33 B.Tuten rush middle for 1 yard loss to the Hokies47 (#23 S.DeShields; #4 N.Johnson).	
	Hokies47	(03:33) No Huddle-Shotgun #1 K.Drone's pass complete short middle to #83 J.Lane for 53 yards to the UP 00 TOUCHDOWN, clock 03:27, 1ST DOWN.	P19
	UP 03	#97 J.Love kick attempt good (H: #25 P.Moore, LS: #96 C.Epling). Pitt 21, Virginia Tech 35.	
L		2 plays, 52 yards, 00:43	I
	trive starts	(03:27) #83 K.Lowe kickoff 65 yards to the UP 00, Touchback. at 03:27	
	UP 25 UP 26	(03:27) #3 D.Reynolds rush left for 1 yard gain to the UP 26 (#13 D.Canteen), out of bounds. (02:45) Shotgun #5 P.Jurkovec pass complete short right to #9 K.Mumpfield for 14 yards to the UP 40, End Of Play, 1ST DOWN.	P7

POWERED BY **genius sports**



1-10 UP 40 (02:04) Shotgun #24 C.Flemister rush middle for 4 yards gain to the UP 44 (#18 M.Phillips III; #34 A.Tisdale).

(01:21) Shotgun #24 C.Flemister rush middle for 1 yard gain to the UP 45 (#2 K.Burgos). PENALTY UP False Start (#58 T.Moore) 5 yards from UP 45 to UP 40. NO PLAY. 2-6 UP 44

3-5 UP 45

(00:16) Timeout by UP.

3-10 UP 40 Shotgun #5 P.Jurkovec pass incomplete deep middle to #8 K.Johnson.

4-10 UP 40 #91 Č.Junko punt 52 yards to the Hokies08.

5 plays, 15 yards, 03:27

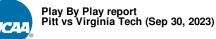
		Time		1st D	owns		Conve	ersions			
Summary	Score	Poss	R	Р	Х	Т	3rd	4td	Rushing	Passing	Penalties
Pitt	14	06:55	0	2	0	2	0-2	0-0	89	2-3-0-75	2-20
Virginia Tech	14	08:05	3	1	1	5	1-3	0-0	13-8	3-4-0-66	4-30





THIRD QUARTER								UP				Hokie	S	
Score								14				14		
FIRST DOWNS									5					
RUSHES-YARDS (NET)								13-8					
PASSING YDS (NET)										66				
Passes Cmp-Att-Int								2-3-0						
TOTAL OFFENSE PLA	YS-YAF	RDS						11-66				17-74	ļ	
Fumble Returns-Yards								1-4				1-0		
Punt Returns-Yards	unt Returns-Yards							16				0-0		
Kickoff Returns-Yards								1-25				1-18		
Interception Returns-Ya	urds							0-0				0-0		
Punts (Number-Avg)								2-49.5				2-41.5	5	
Fumbles-Lost								1-1				1-1		
Penalties-Yards								2-20				4-30		
Possession Time								06:55				08:05	i	
Third-Down Conversions	S							0 of 2				1 of 3	3	
Fourth-Down Conversion	ns							0 of 0				0 of 0)	
Red-Zone Scores-Chan	ces							0-0				1-1		
		PIT	T					VIE	RGINI/	A TECH				
Rushing	No.	Gain	Loss	Net	TD I	.g Avg	Rushing	No.	Gain	Loss	Net	TD	Lg	Av
C'Bo Flemister	4	8	0	8	0	4 2.0	Malachi Thomas	3	18	0	18	0	7	6.
Daejon Reynolds	1	1	0	1	0	1 1.0	Bhayshul Tuten	4	11	5	6	0	6	1.
Rodney Hammond Jr.	1	0	0	0	0	0 0.0	Kyron Drones	6	14	30	-16	1	10	-2
Phil Jurkovec	2	0	18	-18	0	0 -9.0								
Passing	C-A-I	γ	∕ds T	D	Long	Sack	Passing	C-A-	I Y	′ds T	D	Long	I	Sack
Phil Jurkovec	2-3-0		75	1	61	2	Kyron Drones	3-4-0)	66 [.]	1	53		0
Receiving		No.	Yards	YA	с тр	Long	Receiving	TAR	No.	Yards	YA	C -	TD	Lon
necciving	TAR	140.												7
	TAR 1	1	61	65	1	61	Bhayshul Tuten	2	2	13	20)	0	'
C'Bo Flemister		-	61 14	65 0	1 0	61 14	Bhayshul Tuten Jaylin Lane	2 1	2 1	13 53	20 47		0 1	53
C'Bo Flemister Konata Mumpfield	1	1	-		0							7	-	
C'Bo Flemister Konata Mumpfield Karter Johnson	1	1	14	0	0 0	14 0	Jaylin Lane	1	1	53	47	7	1	53 0
C'Bo Flemister Konata Mumpfield Karter Johnson Punting	1 1 1	1 1 0	14 0	0 0	0 0 g In2	14 0 20 TB	Jaylin Lane Da'Quan Felton	1 1	1 0	53 0	47 0	7 g	1 0	53 0 T I
C'Bo Flemister Konata Mumpfield Karter Johnson Punting Caleb Junko	1 1 1 No.	1 1 0 Yds	14 0 Avg	0 0 Lon 52	0 0 g In2	14 0 20 TB	Jaylin Lane Da'Quan Felton Punting	1 1 No.	1 0 Yds	53 0 Avg	47 0 Lon 50	7 g	1 0 In20 1	53 0 T I
C'Bo Flemister Konata Mumpfield Karter Johnson Punting Caleb Junko Punt Returns	1 1 1 No. 2	1 1 0 Yds	14 0 Avg 49.5	0 0 Lon (52 T	0 0 g In2 1	14 0 20 TB 0	Jaylin Lane Da'Quan Felton Punting Peter Moore	1 1 No. 2	1 0 Yds	53 0 Avg 41.5	47 0 Lon 50	7 g	1 0 In20 1	53 0 TI 0
C'Bo Flemister Konata Mumpfield Karter Johnson Punting Caleb Junko Punt Returns M.J. Devonshire	1 1 No. 2 No. 1	1 1 0 Yds	14 0 Avg 49.5 Yards	0 0 Long 52 T	0 0 g In2 1 D 0	14 0 20 TB 0 Long 0	Jaylin Lane Da'Quan Felton Punting Peter Moore	1 1 No. 2 No.	1 0 Yds	53 0 Avg 41.5	47 0 Lon 50 1	7 Ig TD	1 0 In20 1 L	53 0 TI 0 ong
C'Bo Flemister Konata Mumpfield Karter Johnson Punting Caleb Junko Punt Returns M.J. Devonshire Kick Returns	1 1 No. 2 No. 1 No.	1 1 0 Yds	14 0 Avg 49.5 Yards -6 Yards	0 0 Long 52 T (T	0 0 g In2 1 D 0 D	14 0 20 TB 0 Long Long	Jaylin Lane Da'Quan Felton Punting Peter Moore Punt Returns	1 1 No. 2 No.	1 0 Yds	53 0 Avg 41.5 Yards	47 0 Lon 50 1	7 <u>g</u> TD	1 0 In20 1 L	53 0 TI 0 ong
C'Bo Flemister Konata Mumpfield Karter Johnson Punting Caleb Junko Punt Returns M.J. Devonshire Kick Returns Kenny Johnson	1 1 No. 2 No. 1 No. 1	1 1 99	14 0 Avg 49.5 Yards -6 Yards 25	0 0 52 T ((T	0 0 g In2 1 D 0 D 0	14 0 0 0 Long 25	Jaylin Lane Da'Quan Felton Punting Peter Moore Punt Returns Kick Returns Da'Wain Lofton	1 1 No. 2 No. 1	1 0 Yds 83	53 0 Avg 41.5 Yards 7 4 1.5	47 0 Lon 50 1	7 g r D r D	1 0 In20 1 L	53 0 T 0 0 0 ng 18
C'Bo Flemister Konata Mumpfield Karter Johnson Punting Caleb Junko Punt Returns M.J. Devonshire Kick Returns Kenny Johnson Tackles	1 1 No. 2 No. 1 No. 1 UA-A	1 1 99	14 0 Avg 49.5 Yards -6 Yards 25 Total	0 0 52 T ((T (S	0 0 g In2 1 D 0 5 0 5 acks	14 0 20 TB 0 Long 25 TFL	Jaylin Lane Da'Quan Felton Punting Peter Moore Punt Returns Kick Returns Da'Wain Lofton Tackles	1 1 No. 2 No. 1	1 0 Yds 83	53 0 Avg 41.5 Yards 18 Total	47 0 Lon 50 1	7 FD FD 0 Sacks	1 0 In20 1 L	53 0 Tl 0 0 0 ng 18 TFL
C'Bo Flemister Konata Mumpfield Karter Johnson Punting Caleb Junko Punt Returns M.J. Devonshire Kick Returns Kenny Johnson Tackles Brandon George	1 1 No. 2 No. 1 No. 1 UA-A 2-1	1 1 99	14 0 Avg 49.5 Yards -6 Yards 25 Total 3	0 0 <u>Long</u> 52 T ((<u>T</u> (S	0 0 g In 2 1 D 0 D 0 0 acks 0.0	14 0 0 Long 25 TFL 0.0	Jaylin Lane Da'Quan Felton Punting Peter Moore Punt Returns Kick Returns Da'Wain Lofton Tackles Alan Tisdale	1 1 No. 2 No. 1	1 0 Yds 83 UA-A 1-1	53 0 Avg 41.5 Yards 18 18 18 2	47 0 Lon 50 1	7 19 10 10 10 10 10 10 10 10 10 10 10 10 10 10 10 10 10 10 10 10 10 10 10 10 10 10 10 10 10 10 10 10 10 10 10 10 10 10 10 10 10 10 10 10 10 10 10 10 10 10 10 10 10 10 10 10 10 10 10 10 10 10 10 10 10 10 10 10 10 10 10 10 10 10 10 10 10 10 10 10 10 10 10 10 10 10 10 10 10 10 10 10 10 10 10 10 10 10 10 10 10 10 10 10 10 10 10 10 10 10 10 10 10 10 10 10 10 10 10 10 10 10 10 10 10 10 10 10 10 10 10 10 10 10 10 10 10 10 10 10 10 10 10 10 10 10 10 10 10 10 10 10 10 10 10 10 10 10 10 10 10 10 10 10 10 10 10 10 10 10 10 10 10 10 10 10 10 10 10 10 10 10 10 10 10 10 10 10 10 10 10 10 10 10 10 10 10 10 10 10 10 10 10 10 10 10 10 10 10 10 10 10 10 10 10 10 10 10 10 10 10 10 10 10 10 10 10 10 10 10 10 10 10 10 10 10 10 10 10 10 10 10 10 10 10 10 10 10 10 10 10 10 10 10 10 10 10 10 10 10 10 10 10 10 10 10 10 10 10 10 10 10 10 10 10 10 10 10 10 10 10 10 10 10 10 10 10 10 10 10 10 10 10 10 10 10 10 10 10 10 10 10 10 10 10 10 10 10 10 10 10 10 10	1 0 In20 1 L	53 0 TI 0 ong 18 TFL 0.0
C'Bo Flemister Konata Mumpfield Karter Johnson Punting Caleb Junko Punt Returns M.J. Devonshire Kick Returns Kenny Johnson Tackles Brandon George Nick Lapi	1 1 No. 2 No. 1 No. 1 UA-A 2-1 2-1	1 1 0 Yds 99	14 0 4 9 5 Yards 25 Yards 25 Total 3 3	0 0 <u>Lon</u> 52 T (T C (S	0 0 g In2 1 D 0 0 0 acks 0.0	14 0 0 Eong 0 Long 25 TFL 0.0 1.0	Jaylin Lane Da'Quan Felton Punting Peter Moore Punt Returns Kick Returns Da'Wain Lofton Tackles Alan Tisdale Derrick Canteen	1 1 No. 2 No. 1	1 0 Yds 83 UA-A 1-1 2-0	53 0 Avg 41.5 Yards 18 18 18 2 2	47 0 Lon 50 1	7 19 10 10 10 10 10 10 10 10 10 10 10 10 10 10 10 10 10 10 10 10 10 10 10 10 10 10 10 10 10 10 10 10 10 10 10 10 10 10 10 10 10 10 10 10 10 10 10 10 10 10 10 10 10 10 10 10 10 10 10 10 10 10 10 10 10 10 10 10 10 10 10 10 10 10 10 10 10 10 10 10 10 10 10 10 10 10 10 10 10 10 10 10 10 10 10 10 10 10 10 10 10 10 10 10 10 10 10 10 10 10 10 10 10 10 10 10 10 10 10 10 10 10 10 10 10 10 10 10 10 10 10 10 10 10 10 10 10 10 10 10 10 10 10 10 10 10 10 10 10 10 10 10 10 10 10 10 10 10 10 10 10 10 10 10 10 10 10 10 10 10 10 10 10 10 10 10 10 10 10 10 10 10 10 10 10 10 10 10 10 10 10 10 10 10 10 10 10 10 10 10 10 10 10 10 10 10 10 10 10 10 10 10 10 10 10 10 10 10 10 10 10 10 10 10 10 10 10 10 10 10 10 10 10 10 10 10 10 10 10 10 10 10 10 10 10 10 10 10 10 10 10 10 10 10 10 10 10 10 10 10 10 10 10 10 10 10 10 10 10 10 10 10 10 10 10 10 10 10 10 10 10 10 10 10 10 10 10 10 10 10 10 10 10 10 10 10 10 10 10 10 10 10 10 10 10 10 10 10 10 10 10 10 10 10 10 10 10 10 10 10 10 10 10 10 10 10 10 10 10 10 10 10 10 10 10 10 10 10 10 1	1 0 In20 1 L	53 0 Tr 0 0 0 0 18 TFL 0.0 0.0
C'Bo Flemister Konata Mumpfield Karter Johnson Punting Caleb Junko Punt Returns M.J. Devonshire Kick Returns Kenny Johnson Tackles Brandon George Nick Lapi Kyle Louis	1 1 No. 2 No. 1 No. 1 UA-A 2-1 2-1 0-2	1 1 0 Yds 99	14 0 Avg 49.5 Yards 25 Yards 25 Total 3 3 3 2	0 0 52 T (T (S	0 0 1 2 0 0 0 0 0 0 0 0 0 0 0 0 0 0 0 0	14 0 20 TB 0 Long 25 TFL 0.0 1.0 0.0	Jaylin Lane Da'Quan Felton Punting Peter Moore Punt Returns Kick Returns Da'Wain Lofton Tackles Alan Tisdale Derrick Canteen Keli Lawson	1 1 No. 2 No. 1	1 0 Yds 83 UA-A 1-1 2-0 2-0	53 0 Avg 41.5 Yards 18 Tota 2 2 2 2	47 0 Lon 50 1	7 1 1 1 1 1 1 1 1	1 0 In20 1 L	53 0 T 0 0 0 0 0 18 TFL 0.0 0.0 0.0
C'Bo Flemister Konata Mumpfield Karter Johnson Punting Caleb Junko Punt Returns M.J. Devonshire Kick Returns Kenny Johnson Tackles Brandon George Nick Lapi Kyle Louis Solomon DeShields	1 1 No. 2 No. 1 No. 1 UA-A 2-1 2-1 0-2 1-1	1 1 0 Yds 99	14 0 4 9 5 Yards 25 Yards 25 Total 3 3	0 0 52 T (T (S	0 0 g In2 1 D 0 0 0 acks 0.0	14 0 0 Eong 0 Long 25 TFL 0.0 1.0	Jaylin Lane Da'Quan Felton Punting Peter Moore Punt Returns Kick Returns Da'Wain Lofton Tackles Alan Tisdale Derrick Canteen	1 1 No. 2 No. 1	1 0 Yds 83 UA-A 1-1 2-0	53 0 Avg 41.5 Yards 18 18 18 2 2	47 0 Lon 50 1	7 19 10 10 10 10 10 10 10 10 10 10 10 10 10 10 10 10 10 10 10 10 10 10 10 10 10 10 10 10 10 10 10 10 10 10 10 10 10 10 10 10 10 10 10 10 10 10 10 10 10 10 10 10 10 10 10 10 10 10 10 10 10 10 10 10 10 10 10 10 10 10 10 10 10 10 10 10 10 10 10 10 10 10 10 10 10 10 10 10 10 10 10 10 10 10 10 10 10 10 10 10 10 10 10 10 10 10 10 10 10 10 10 10 10 10 10 10 10 10 10 10 10 10 10 10 10 10 10 10 10 10 10 10 10 10 10 10 10 10 10 10 10 10 10 10 10 10 10 10 10 10 10 10 10 10 10 10 10 10 10 10 10 10 10 10 10 10 10 10 10 10 10 10 10 10 10 10 10 10 10 10 10 10 10 10 10 10 10 10 10 10 10 10 10 10 10 10 10 10 10 10 10 10 10 10 10 10 10 10 10 10 10 10 10 10 10 10 10 10 10 10 10 10 10 10 10 10 10 10 10 10 10 10 10 10 10 10 10 10 10 10 10 10 10 10 10 10 10 10 10 10 10 10 10 10 10 10 10 10 10 10 10 10 10 10 10 10 10 10 10 10 10 10 10 10 10 10 10 10 10 10 10 10 10 10 10 10 10 10 10 10 10 10 10 10 10 10 10 10 10 10 10 10 10 10 10 10 10 10 10 10 10 10 10 10 10 10 10 10 10 10 10 10 10 10 10 10 10 10 10 10 10 10 10 10 10 10 10 10 10 1	1 0 In20 1 L	53 0 T 0 0 0 0 18 TFL 0.0 0.0 0.0 0.0 0.0
C'Bo Flemister Konata Mumpfield Karter Johnson Punting Caleb Junko Punt Returns M.J. Devonshire Kick Returns Kenny Johnson Tackles Brandon George Nick Lapi Kyle Louis Solomon DeShields Qtr Time Scoring Pl	1 1 No. 2 No. 1 No. 1 UA-A 2-1 2-1 0-2 1-1	1 1 0 Yds 99	14 0 Avg 49.5 Yards -6 Yards 25 Total 3 3 2 2 2	0 0 52 T ((S	0 0 0 0 0 0 0 0 0 0 0 0 0 0 0 0 0 0 0	14 0 20 TB 0 Long 25 TFL 0.0 1.0 0.0 1.5	Jaylin Lane Da'Quan Felton Punting Peter Moore Punt Returns Kick Returns Da'Wain Lofton Tackles Alan Tisdale Derrick Canteen Keli Lawson	1 1 No. 2 No. 1	1 0 Yds 83 UA-A 1-1 2-0 2-0	53 0 Avg 41.5 Yards 18 Tota 2 2 2 2	47 0 Lon 50 1	7 1 1 1 1 1 1 1 1	1 0 In20 1 L	53 0 TI 0 0 0 0 0 0 0 0 0 0 0 0 0 0 0 0 0
C'Bo Flemister Konata Mumpfield Karter Johnson Punting Caleb Junko Punt Returns M.J. Devonshire Kick Returns Kenny Johnson Tackles Brandon George Nick Lapi Kyle Louis Solomon DeShields Qtr Time Scoring Pl 3rd 10:29 Hokies - #1	1 1 No. 2 No. 1 No. 1 UA-A 2-1 2-1 0-2 1-1 lay 1 K.Drone	1 1 99 99	14 0 Avg 49.5 Yards -6 Yards 25 Total 3 3 2 2 2 yd rush (#3	0 Long 52 T (S 97 J.Lo	0 0 g in 2 0 0 0 0 0 0 0 0 0 0 0 0 0 0 0 0 0 0 0	14 0 0 Long 25 TFL 0.0 1.0 0.0 1.5 3-10, 01:19	Jaylin Lane Da'Quan Felton Punting Peter Moore Punt Returns Kick Returns Da'Wain Lofton Tackles Alan Tisdale Derrick Canteen Keli Lawson Antwaun Powell-Ryla	1 1 No. 2 No. 1	1 0 Yds 83 UA-A 1-1 2-0 2-0	53 0 Avg 41.5 Yards 18 Tota 2 2 2 2	47 0 Lon 50 1	7 1 1 1 1 1 1 1 1	1 0 In20 1 L	53 0 TI 0 ong 18 TFL 0.0 0.0 0.0 0.0 0.0 0.0 0.0 0.0 0.0 0.
C'Bo Flemister Konata Mumpfield Karter Johnson Punting Caleb Junko Punt Returns M.J. Devonshire Kick Returns Kenny Johnson Tackles Brandon George Nick Lapi Kyle Louis Solomon DeShields Qtr Time Scoring Pl	1 1 No. 2 No. 1 No. 1 UA-A 2-1 2-1 0-2 1-1 lay K.Drone C.Flemiste	1 1 9 Yds 99 A A es 10 y er 61 y	14 0 Avg 49.5 Yards -6 Yards 25 Total 3 2 2 2 yd rush (# yd pass fro	0 Long 52 T (S 97 J.Loo pm #5 F	0 0 g In2 D 0 D 0 0 0 0 0 0 0 0 0 0 0 0 0 0 0 0	14 0 20 TB 0 Long 25 TFL 0.0 1.0 0.0 1.5 3-10, 01:19 cc (#90 B.Saul:	Jaylin Lane Da'Quan Felton Punting Peter Moore Punt Returns Kick Returns Da'Wain Lofton Tackles Alan Tisdale Derrick Canteen Keli Lawson Antwaun Powell-Ryla	1 1 No. 2 No. 1	1 0 Yds 83 UA-A 1-1 2-0 2-0	53 0 Avg 41.5 Yards 18 Tota 2 2 2 2	47 0 Lon 50 1	7 1 1 1 1 1 1 1 1	1 0 In20 1 L	53 0 TE 0 ong ong





P9

4th Quarter

Virginia Tech drive starts at 15:00	
1-10 Hokies08 (14:52) Shotgun #1 K.Drones rush middle for 5 yards gain to the Hokies13 (#30 B.George).	
2-5 Hokies13 (14:21) No Huddle-Shotgun #33 B.Tuten rush right for 11 yards gain to the Hokies24 (#7 J.McIntyre), 1ST DC	
1-10 Hokies24 (13:41) No Huddle-Shotgun #83 J.Lane rush left for 11 yards gain to the Hokies35 (#57 B.Brima), 1ST DOWN	
1-10 Hokies35 (13:06) No Huddle-Shotgun #33 B.Tuten rush left for 11 yards gain to the Hokies46 (#8 S.Okunlola), 1ST DO	WN. R22
1-10 Hokies46 (12:21) No Huddle-Shotgun #33 B.Tuten rush middle for 7 yards gain to the UP 47 (#7 J.McIntyre).	
2-3 UP 47 (11:56) No Huddle-Shotgun #33 B.Tuten rush middle for 3 yards gain to the UP 44 (#8 S.Okunlola; #23 S.Des DOWN.	Shields), 1ST R23
1-10 UP 44 (11:22) No Huddle-Shotgun #24 M.Thomas rush middle for 19 yards gain (5) to the UP 25 (#12 M.Devonshire) PENALTY
Hokies Tripping (#82 B.Gosnell) 15 yards from UP 39 to Hokies46.	
1-20 Hokies46 (10:52) No Huddle-Shotgun #1 K.Drones rush middle for 2 yards gain to the Hokies48 (#50 D.Hayes).	
(10:08) Timeout by VT .	
2-18 Hokies48 (10:05) Shotgun #1 K.Drones rush middle for 1 yard loss to the Hokies47 (#23 S.DeShields).	
3-19 Hokies47 (09:28) No Huddle-Shotgun #1 K.Drones pass complete short left to #8 D.Wright for 30 yards to the UP 23 (#	3 P24
D.McMillon), 1ST DOWN.	
1-10 UP 23 (08:47) No Huddle-Shotgun #33 B.Tuten rush middle for 7 yards gain to the UP 16 (#3 D.McMillon).	
#0 D.Jules injured on the play.	
2-3 UP 16 Shotgun #33 B.Tuten rush left for 7 yards gain to the UP 09 (#3 D.McMillon; #7 J.McIntyre) PENALTY Hokies	Holding
(#87 H.Saint Germain) 10 yards from UP 16 to UP 26. NO PLAY.	
2-13 UP 26 (07:44) No Huddle-Shotgun #1 K.Drones rush right for 9 yards gain to the UP 17 (#3 D.McMillon).	
3-4 UP 17 (06:56) No Huddle-Shotgun #33 B.Tuten rush middle for 2 yards gain to the UP 15 (#32 S.Simon; #50 D.Haye	≥S).
4-2 UP 15 (06:07) #97 J.Love field goal attempt from 32 yards GOOD (H: #25 P.Moore, LS: #96 C.Epling), clock 06:06.	
Pitt 21, Virginia Tech 38.	
14 plays, 77 yards, 08:54	
#83 K.Lowe kickoff 65 yards to the UP 00, Touchback.	
Pitt drive starts at 06:06	
1-10 UP 25 PENALTY UP False Start (#70 R.Baer) 5 yards from UP 25 to UP 20. NO PLAY.	

- 1-15 UP 20 (06:03) Shotgun #5 P.Jurkovec pass complete short right to #9 K.Mumpfield for 10 yards to the UP 30, out of bounds at UP 30.
- 2-5 UP 30 PENALTY UP False Start (#70 R.Baer) 5 yards from UP 30 to UP 25. NO PLAY. 2-10 UP 25 (05:21) Shotgun #5 P.Jurkovec pass complete short left to #24 C.Flemister for 4 yards loss to the UP 21 (#4 M.Delane) X8 PENALTY Hokies UNS: Unsportsmanlike Conduct (#4 M.Delane) 15 yards from UP 21 to UP 36, 1ST DOWN. 1-10 UP 36 (04:56) Shotgun #5 P.Jurkovec pass incomplete short right to #3 D.Reynolds broken up by #44 D.Strong.
- Shotgun #5 P.Jurkovec pass complete short right to #3 D.Reynolds for 4 yards to the UP 40, out of bounds at UP 40. 2-10 UP 36 UP 40 (04:23) No Huddle-Shotgun #5 P. Jurkovec pass complete short left to #9 K. Mumpfield for 12 yards to the Hokies48, End

3-6 Of Play, 1ST DOWN. The previous play is under review. The ruling on the field stands.

- (03:55) Shotgun #5 P.Jurkovec sacked for loss of 1 yard to the Hokies49 (#0 P.Payne, #56 C.McCray). 1-10 Hokies48
- (03:16) Shotgun #5 P.Jurkovec sacked for loss of 15 yards to the UP 36 (#0 P.Payne). 2-11 Hokies49
- (02:33) PENALTY UP Delay Of Game 5 yards from UP 36 to UP 31. NO PLAY. 3-26 UP 36
- 3-31 UP 31 No Huddle-Shotgun #5 P.Jurkovec pass complete short middle to #86 G.Bartholomew for 11 yards to the UP 42 (#21 K.Lawson).
 - (01:57) Timeout by UP
- 4-20 UP 42 (01:55) Shotgun #5 P.Jurkovec pass complete short right to #86 G.Bartholomew for 10 yards to the Hokies48 (#13 D.Canteen; #38 J.McDonald).

Virginia Tech drive starts at 01:47

- 1-10 Hokies48 (01:44) Shotgun #24 M.Thomas rush middle for 2 yards gain to the Hokies50 (#44 J.Scott; #9 A.Woods).
- (01:01) No Huddle-Shotgun #24 M.Thomas rush middle for 3 yards gain to the UP 47 (#23 S.DeShields; #35 B.Lovelace). 2-8 Hokies50 (00:58) Timeout by UP

3-5 UP 47 (00:58) Shotgun #24 M.Thomas rush right for 6 yards gain to the UP 41 (#7 J.McIntyre), 1ST DOWN. R25 1-10 UP 41

9 plays, 27 yards, 04:19

Kneel down by #1 K.Drones at UP 42 for loss of 1 yard.

4 plays, 10 yards, 01:47

		Time		1st D	owns		Conve	ersions			
Summary	Score	Poss	R	Р	Х	Т	3rd	4td	Rushing	Passing	Penalties
Pitt	0	04:19	0	1	1	2	1-2	0-1	216	6-7-0-43	3-15
Virginia Tech	3	10:41	5	1	0	6	2-3	0-0	16-82	1-1-0-30	3-40





												Allei	luance	5. 03032
FOURTH QUARTER								UP				Hokie	s	
Score								0				3		
FIRST DOWNS								2				6		
RUSHES-YARDS (NET	Т)							216				16-82	2	
PASSING YDS (NET)								43				30		
Passes Cmp-Att-Int								6-7-0				1-1-0	J	
TOTAL OFFENSE PL	AYS-YA	RDS						9-27				17-11	2	
Fumble Returns-Yards								0-0				0-0		
Punt Returns-Yards								0-0				0-0		
Kickoff Returns-Yards								0-0				0-0		
Interception Returns-Ya	ards							0-0				0-0		
Punts (Number-Avg)								0-0.0				0-0.0	J	
Fumbles-Lost								0-0				0-0		
Penalties-Yards								3-15				3-40)	
Possession Time								04:19				10:41	1	
Third-Down Conversion	IS							1 of 2				2 of 3	3	
Fourth-Down Conversion	ons							0 of 1				0 of (0	
Red-Zone Scores-Char	nces							0-0				1-1		
		PIT	т					VIR	GINIA	A TECH				
Rushing	No.	Gain	Loss	Net 1	TD Lg	Avg	Rushing	No.	Gain	Loss	Net	TD	Lg	Avg
Phil Jurkovec	2	0	16	-16	0 0	-8.0	Bhayshul Tuten	6	41	0	41	0	11	6.8
							Malachi Thomas	4	16	0	16	0	6	4.0
							Kyron Drones	4	16	1	15	0	9	3.8
							Jaylin Lane	1	11	0	11	0	11	11.0
Passing	C-A-I	Y	ds T	D L	ong	Sack	Passing	C-A-I	Y	′ds T	D	Long	J	Sack
Phil Jurkovec	6-7-0	4	43 ()	12	2	Kyron Drones	1-1-0	;	30	0	30		0
Receiving	TAR	No.	Yards	YAC	TD	Long	Receiving	TAR	No.	Yards	YA	°C	TD	Long
Konata Mumpfield	2	2	22	2	0	12	Dae'Quan Wright	1	1	30	1:	2	0	30
Gavin Bartholomew	2	2	21	21	0	11								
Daejon Reynolds	2	1	4	0	0	4								
C'Bo Flemister	1	1	-4	1	0	0								
Punting	No.	Yds	Avg	Long	In20	ТВ	Punting	No.	Yds	Avg	Lon	g	In20	ТВ
Punt Returns	No.		Yards	TD	L	ong	Punt Returns	No.		Yards	-	TD	L	ong
Kick Returns	No.		Yards	TD	L	ong	Kick Returns	No.		Yards		TD	L	ong
Tackles	UA-/	4	Total	Sac	cks	TFL	Tackles	UA-A	4	Total	5	Sacks		TFL
Donovan McMillon	3-0		3	0.	0	0.0	Pheldarius Payne	1-1		2		1.5		1.5
Javon McIntyre	3-0		3	0.	0	0.0	C.J. McCray	0-1		1		0.5		0.5
Solomon DeShields	1-2		3	0.	0	1.0	Derrick Canteen	0-1		1	0.0			0.0
Dayon Hayes	1-1		2	0.	0	0.0	Jayden McDonald	0-1		1		0.0		0.0

Qtr Time Scoring Play

4th 06:06 Hokies - #97 J.Love 32 yd FG, 14-77, 08:54



