

### SCORE BY QUARTERS

Team	1st	2nd	3rd	4th	Total
Arkansas	6	0	7	8	21
Alabama	7	14	3	0	24

# SCORING SUMMARY

Qtr	Time	Scoring Play	V-H
1st	09:15	ARK - #29 C.Little 55 yd FG, 7-27, 02:22	3-0
1st	02:05	ARK - #29 C.Little 49 yd FG, 8-49, 04:15	6-0
1st	00:58	ALA - #6 K.Prentice 79 yd pass from #4 J.Milroe (#16 W.Reichard kick), 3-75, 01:07	6-7
2nd	08:52	ALA - #4 J.Milroe 1 yd rush (#16 W.Reichard kick), 10-83, 05:13	6-14
2nd	04:41	ALA - #84 A.Niblack 29 yd pass from #4 J.Milroe (#16 W.Reichard kick), 5-64, 02:01	6-21
3rd	07:47	ALA - #16 W.Reichard 30 yd FG, 7-77, 03:15	6-24
3rd	00:33	ARK - #16 I.Sategna 5 yd pass from #1 K.Jefferson (#29 C.Little kick), 10-77, 04:22	13-24
4th	10:59	ARK - #7 R.Dubinion 14 yd pass from #1 K.Jefferson (#2 A.Armstrong pass from #1 K.Jefferson), 9-69, 02:59	21-24

#### TIME DETAILS

Kickoff time: 11:07 AM End of Game: 02:21 PM Total elapsed: 03:14

#### OFFICIALS

Referee: Scott Walker Umpire: Tom Quick Linesman: Gary Jayroe Line judge: Chad Lorance Back judge: Matt Hollifield Field judge: Philip Davenport Side judge: Victor Sanchez Center judge: Mike Block Replay Official: Daniel Bouldrick

#### WEATHER

Weather: Sunny 71 F Wind: East 7 mph





# FULL GAME

### ARKANSAS

RUSHING	No.	Gain	Loss	Net	TD	Lg	Avg
AJ Green	6	44	0	44	0	19	7.3
Rashod Dubinion	14	29	3	26	0	5	1.9
KJ Jefferson	14	64	38	26	0	23	1.9
Dominique Johnson	2	4	0	4	0	4	2.0
Totals:	36	141	41	100	0	23	2.8

PASSING			C-A	-1	Yds	Т	D	Lo	ong	Sack
KJ Jefferson			14-24	4-0	150	2	2	:	25	4
	Tot	Totals:		<b>1-0</b>	150	1	2	1	25	4
RECEIVING			TAR	No.	Yarc	ls	YA	С	TD	Long
Andrew Armstrong			5	4	48		3	7	0	21
Isaac TeSlaa			7	4	25		30	6	0	8
Isaiah Sategna			2	2	19		17	7	1	14
Var'Keyes Gumms			1	1	25		23	3	0	25
Ty Washington			2	1	24		1	1	0	24
Rashod Dubinion			2	1	14		0	)	1	14
AJ Green			2	1	-5		0	)	0	0
Tyrone Broden			2	0	0		0	)	0	0
Jaedon Wilson			1	0	0		0	)	0	0
	Tot	als:	24	14	150	)	12	4	2	25
PUNTING			No.	Yds	Avg	I.	Lor	ng	In20	) ТВ
Max Fletcher			7	377	53.9	)	70	)	4	0
	Tot	als:	7	377	53.9	)	70	)	4	0
RETURNS		Pun	t		Kicko	ff			Inter	cept
	No	Yds	s Lg	No	Yds	L	.g	No	o Yo	ls Lg
Isaiah Sategna	2	5	4	2	36	2	21	0	C	0
Totals:	2	5	4	2	36	2	21	0	C	0
FIELD GOALS			Qtr	Т	ïme		Dis	st	R	esult
Cam Little			1st	0	9:15		55	;	G	OOD
Cam Little			1st	0	2:05		49	)	G	OOD
KICKOFFS			No.	Ya	rds	ŀ	٩vg		тв	OB
Cam Little			5	3	25	6	65.0		5	0
ALL-PURPOSE			Rush	Ro	v K	R	PF	ł	IR	Total
Isaiah Sategna			0	1	93	6	5		0	60
Andrew Armstrong			0	4	в (	)	0		0	48
Rashod Dubinion			26	1.	4 (	)	0		0	40
AJ Green			44	-{	5 0	)	0		0	39
FUMBLES Arkansas - None										

Arkansas - None Alabama - None

# ALABAMA

RUSHING		No.	Gair	ı	Loss	Net	TC	) Lç	Avg
Jase McClellan		16	83		0	83	0	18	5.2
Roydell Williams		7	68		0	68	0	35	9.7
Jamarion Miller		4	40		0	40	0	19	10.0
Justice Haynes		2	11		0	11	0	10	5.5
TEAM		2	0		6	-6	0	0	-3.0
Jalen Milroe		11	15		34	-19	1	7	-1.7
1	Fotals:	42	217	'	40	177	1	35	6 4.2
PASSING		C	-A-I		Yds	TD	Ĺ	ong	Sack
Jalen Milroe		10	)-21-0	)	238	2		79	5
	Totals	: 10	)-21-0	)	238	2		79	5
RECEIVING		TA	RN	о.	Yard	ls Y	AC	TD	Long
Kobe Prentice		3	:	2	93		43	1	79
Jermaine Burton		3		2	60		6	0	44
Amari Niblack		2	: :	2	43		0	1	29
Ja'Corey Brooks		3		1	25		2	0	25
Isaiah Bond		5		1	8		4	0	8
Jase McClellan		1		1	5		10	0	5
Malik Benson		2		1	4		0	0	4
Jalen Hale		2		0	0		0	0	0
	Totals	: 2	1 1	0	238	3	65	2	79

PUNTING			No.	Yds	Avg	Lo	ng	In20	тв
James Burnip			7	349	49.9	5	9	2	1
	Tot	als:	7	349	49.9	5	9	2	1
RETURNS		Punt	t	ł	Kickof	F	I	nterce	pt
	No	Yds	Lg	No	Yds	Lg	No	Yds	Lg
Kool-Aid McKinstry	1	11	11	0	0	0	0	0	0
Totals:	1	11	11	0	0	0	0	0	0
FIELD GOALS			Qtr	T	ime	Di	st	Res	ult
Will Reichard			3rd	0	7:47	3	0	GOO	DD

KICKOFFS	No.	Yard	s	Avg	тв	OB
Will Reichard	5	323		64.6	3	0
ALL-PURPOSE	Rush	Rcv	KR	PR	IR	Total
Kobe Prentice	0	93	0	0	0	93
Jase McClellan	83	5	0	0	0	88
Roydell Williams	68	0	0	0	0	68
Jermaine Burton	0	60	0	0	0	60





FULL GAME	ARK	ALA
FIRST DOWNS	13	18
Rushing	5	11
Passing	6	7
Penalty	2	0
NET YARDS RUSHING	100	177
Rushing Attempts	36	42
Average Per Rush	2.8	4.2
Rushing Touchdowns	0	1
Yards Gained Rushing	141	217
Yards Lost Rushing	41	40
NET YARDS PASSING	150	238
Completions-Attempts-Int	14-24-0	10-21-0
Average Per Attempt	6.2	11.3
Average Per Completion	10.7	23.8
Passing Touchdowns	2	2
TOTAL OFFENSE YARDS	250	415
Total offense plays	60	63
Average Gain Per Play	4.2	6.6
Fumbles: Number-Lost	0-0	1-0
Penalties: Number-Yards	2-13	5-45
PUNTS-YARDS	7-377	7-349
Average Yards Per Punt	53.9	49.9
Net Yards Per Punt	52.3	47.4
Inside 20	4	2
50+ Yards	4	5
Touchbacks	0	1
Fair catch	1	2
KICKOFF-YARDS	5-325	5-323
Average Yards Per Kickoff	65.0	64.6
Net Yards Per Kickoff	40	42.4
Touchbacks	5	3
Fair Catch Yards	0	0
Punt returns: Number-Yards-TD	2-5-0	1-11-0
Average Per Return	2.5	11.0
Kickoff returns: Number-Yds-TD	2-36-0	0-0-0
Average Per Return	18.0	0.0
nterceptions: Number-Yds-TD	0-0-0	0-0-0
Fumble Returns: Number-Yds-TD	0-0-0	0-0-0
Aliscellaneous Yards	0	0
Possession Time	30:11	29:49
1st Quarter	08:56	06:04
2nd Quarter	05:49	09:11
3rd Quarter	07:47	07:13
4th Quarter	07:39	07:21
Third-Down Conversions	4-14	6-14
Fourth-Down Conversions	0-0	0-0
Red-Zone Scores-Chances	2-2	2-2
Touchdowns	2-2	1-2
Field goals	0-2	1-2
Sacks By: Number-Yards	5-34	4-38
PAT Kicks	5-34 1-1	
		3-3
Pts Conversions	1-1	0-0
Field Goals	2-2	1-1
Points off Turnover	0	0





# FULL GAME

# Name		Solo	Ast	Total	Sacks-Yds	TFL-Yds	FF	FR-Yds	Int-Yds	BrUp	Blks	QBH
40 Landon	Jackson	7	4	11	3.5-24	3.5-24	0	0-0	0-0	0	0	0
28 Jaheim	Thomas	6	4	10	0.5-3	0.5-3	0	0-0	0-0	0	0	0
3 Antonio	Grier	2	5	7	0.0-0	0.0-0	0	0-0	0-0	0	0	0
17 Hudson	Clark	4	1	5	0.5-3	0.5-3	0	0-0	0-0	0	0	0
25 Kee'yon	Stewart	4	0	4	0.0-0	0.0-0	0	0-0	0-0	0	0	0
13 Alfahiym	Walcott	4	0	4	0.0-0	0.0-0	0	0-0	0-0	0	0	0
8 Jayden	Johnson	1	2	3	0.0-0	0.0-0	0	0-0	0-0	2	0	0
1 Lorando	Johnson	2	0	2	0.0-0	0.0-0	0	0-0	0-0	0	0	0
22 Brad Sp	ence	1	1	2	0.0-0	0.0-0	0	0-0	0-0	0	0	0
18 TJ Metc	alf	1	1	2	0.0-0	0.0-0	0	0-0	0-0	0	0	0
36 Jordan C	Crook	0	2	2	0.0-0	0.0-0	0	0-0	0-0	0	0	1
56 Zach Wi	lliams	1	0	1	0.0-0	0.0-0	0	0-0	0-0	0	0	0
15 Jaheim S	Singletary	1	0	1	0.0-0	0.0-0	0	0-0	0-0	1	0	0
10 Anthony	Booker Jr.	1	0	1	0.0-0	0.0-0	0	0-0	0-0	0	0	0
35 Mani Po	well	1	0	1	0.0-0	0.0-0	0	0-0	0-0	0	0	0
7 Trajan J	effcoat	0	1	1	0.0-0	0.0-0	0	0-0	0-0	0	0	0
58 Jashaud	Stewart	0	1	1	0.5-4	0.5-4	0	0-0	0-0	0	0	0
4 Malik Ch	navis	0	1	1	0.0-0	0.0-0	0	0-0	0-0	0	0	0
50 Eric Gre	gory	0	1	1	0.0-0	0.0-0	0	0-0	0-0	0	0	0
	Totals	36	24	60	5.0-34	5.0-34	0	0-0	0-0	3	0	1

# ALABAMA

#	Name		Solo	Ast	Total	Sacks-Yds	TFL-Yds	FF	FR-Yds	Int-Yds	BrUp	Blks	QBH
2	Caleb Downs		6	1	7	0.0-0	0.0-0	0	0-0	0-0	0	0	0
6	Jaylen Key		4	3	7	0.0-0	1.5-2	0	0-0	0-0	0	0	0
32	Deontae Lawson		4	2	6	0.0-0	0.0-0	0	0-0	0-0	0	0	0
34	Quandarrius Robinson		3	3	6	0.0-0	1.0-5	0	0-0	0-0	0	0	0
17	Trezmen Marshall		4	1	5	1.0-7	1.0-7	0	0-0	0-0	0	0	0
92	Justin Eboigbe		2	3	5	0.5-6	0.5-6	0	0-0	0-0	1	0	1
41	Chris Braswell		2	3	5	0.0-0	0.5-1	0	0-0	0-0	0	0	0
3	Terrion Arnold		4	0	4	1.0-9	1.0-9	0	0-0	0-0	0	0	0
96	Tim Keenan III		1	3	4	0.0-0	0.0-0	0	0-0	0-0	0	0	1
93	Jah-Marien Latham		1	2	3	1.0-11	1.0-11	0	0-0	0-0	0	0	0
15	Dallas Turner		1	2	3	0.5-5	0.5-5	0	0-0	0-0	0	0	2
91	Jaheim Oatis		1	1	2	0.0-0	0.0-0	0	0-0	0-0	0	0	0
50	Tim Smith		0	2	2	0.0-0	0.0-0	0	0-0	0-0	0	0	0
9	Trey Amos		0	2	2	0.0-0	0.0-0	0	0-0	0-0	0	0	0
4	Kristian Story		0	2	2	0.0-0	0.0-0	0	0-0	0-0	0	0	0
28	Justin Jefferson		1	0	1	0.0-0	0.0-0	0	0-0	0-0	0	0	0
1	Kool-Aid McKinstry		1	0	1	0.0-0	0.0-0	0	0-0	0-0	0	0	0
44	Damon Payne Jr.		0	1	1	0.0-0	0.0-0	0	0-0	0-0	0	0	0
19	Kendrick Law		0	1	1	0.0-0	0.0-0	0	0-0	0-0	0	0	0
	Т	otals	35	32	67	4.0-38	7.0-46	0	0-0	0-0	1	0	4





#### ARKANSAS

ARKAN	ISAS		ALABA	MA	
Pos	##	OFFENSE	Pos	##	OFFENSE
QB	1	Jefferson, KJ	WR	11	Benson, Malik
WR	17	Broden, Tyrone	WR	17	Bond, Isaiah
WR	2	Armstrong, Andrew	RB	2	McClellan, Jase
WR	4	TeSlaa, Isaac	WR	3	Burton, Jermaine
OL	55	Limmer, Beaux	QB	4	Milroe, Jalen
OL	62	Latham, Brady	TE	45	Ouzts, Robbie
RB	7	Dubinion, Rashod	OL	52	Booker, Tyler
OL	72	Chamblee, Andrew	OL	56	McLaughlin, Seth
OL	75	Kutas, Patrick	OL	65	Latham, JC
OL	78	Braun, Joshua	OL	74	Proctor, Kadyn
TE	8	Washington, Ty	OL	77	Roberts, Jaeden
Pos	##	DEFENSE	Pos	##	DEFENSE
DB	1	Johnson, Lorando	DB	1	McKinstry, Kool-Aid
DB	17	Clark, Hudson	LB	15	Turner, Dallas
DB	25	Stewart, Kee'yon	LB	17	Marshall, Trezmen
LB	28	Thomas, Jaheim	DB	2	Downs, Caleb
LB	3	Grier, Antonio	DB	3	Arnold, Terrion
DB	4	Chavis, Malik	LB	32	Lawson, Deontae
DL	40	Jackson, Landon	DL	50	Smith, Tim
DL	50	Gregory, Eric	DB	6	Key, Jaylen
DL	7	Jeffcoat, Trajan	DB	9	Amos, Trey
DB	8	Johnson, Jayden	DL	92	Eboigbe, Justin
DL	93	Rose, Keivie	DL	96	Keenan III, Tim

#### Arkansas

0-Green, AJ, 0-Davillier, Nico, 10-Booker Jr., Anthony, 13-Wilson, Jaedon, 13-Walcott, Alfahiym, 15-Singletary, Jaheim, 16-Sategna, Isaiah, 18-Metcalf, TJ, 20-Sanford, Alex, 20-Johnson, Dominique, 22-Spence, Brad, 23-Dean, Carson, 24-Bishop, LaDarrius, 29-Little, Cam, 30-Gumms, Var'Keyes, 31-Fletcher, Max, 33-Hasz, Dylan, 35-Powell, Mani, 36-Crook, Jordan, 44-Sherman, Francis, 48-Stein, Eli, 56-Williams, Zach, 58-Stewart, Jashaud, 6-Morgan III, John, 67-Street, Josh, 76-Harris, E'Marion, 9-Carter, Taurean, 97-Rhodes Jr., Quincy

#### Alabama

14-Hale, Jalen, 16-Reichard, Will, 18-Preston, Shazz, 19-Law, Kendrick, 20-Little, Earl, 22-Haynes, Justice, 24-Henderson, Emmanuel, 26-Miller, Jamarion, 28-Jefferson, Justin, 30-Campbell, Jihaad, 34-Robinson, Quandarrius, 35-Alexander, Jeremiah, 4-Story, Kristian, 41-Braswell, Chris, 43-Murphy, Shawn, 44-Payne Jr., Damon, 47-Smith, James, 48-Hibbett, Kneeland, 5-Williams, Roydell, 57-Pritchett, Elijah, 58-Brockermeyer, James, 6-Prentice, Kobe, 7-Brooks, Ja'Corey, 81-Dippre, CJ, 84-Niblack, Amari, 86-Burnip, James, 87-Lewis, Danny, 88-Kitselman, Miles, 91-Oatis, Jaheim, 93-Latham, Jah-Marien





# ARKANSAS

			Drive Start	ed		Drive I	Ended	Consu	med
Team	Qtr	Spot	Time	Obtained	Spot	Time	How lost	PI - Yds	TOP
ARK	1st	ARK25	15:00	Kickoff	ARK30	13:39	Punt	3 - 5	01:21
ARK		ARK36	11:37	Punt	ALA37	09:15	*FIELD GOAL	7 - 27	02:22
ARK		ARK20	06:20	Punt	ALA31	02:05	*FIELD GOAL	8 - 49	04:15
ARK		ARK25	00:58	Kickoff	ARK34	14:05	Punt	3 - 9	01:53
ARK	2nd	ARK23	08:46	Kickoff	ARK16	06:42	Punt	37	02:04
ARK		ARK25	04:41	Kickoff	ARK34	02:47	Punt	3 - 9	01:54
ARK		ARK10	00:50	Punt	ARK16	00:00	End of half	2 - 6	00:50
ARK	3rd	ARK11	12:31	Punt	ARK19	11:02	Punt	3 - 8	01:29
ARK		ARK15	07:41	Kickoff	ARK11	05:51	Punt	34	01:50
ARK		ARK23	04:55	Punt	ALA00	00:33	<b>*TOUCHDOWN</b>	10 - 77	04:22
ARK	4th	ARK31	13:58	Punt	ALA00	10:59	<b>*TOUCHDOWN</b>	9 - 69	02:59
ARK		ARK08	09:59	Punt	ARK35	05:19	Punt	8 - 27	04:40

Arkansas	Q1	Q2	Q3	Q4	H1	H2	Total
Time of possession	08:56	05:49	07:47	07:39	14:45	15:26	30:11
3rd down conversions	2-6	0-2	0-3	2-3	2-8	2-6	4-14
Average field position	ARK27	ARK19	ARK16	ARK20	ARK23	ARK18	ARK21
4th down conversions	0-0	0-0	0-0	0-0	0-0	0-0	0-0

# ALABAMA

			Drive St	arted			Driv	ve Ended		Consu	imed
Team	Qtr	Spot	Time	Obtained	·	Spot	Time		How lost	PI - Yds	TOP
ALA	1st	ALA11	13:39	Punt		ALA16	11:37		Punt	3 - 5	02:02
ALA		ALA25	09:15	Kickoff		ALA44	06:20		Punt	5 - 19	02:55
ALA		ALA25	02:05	Kickoff		ARK00	00:58	*'	TOUCHDOWN	3 - 75	01:07
ALA	2nd	ALA17	14:05	Punt		ARK00	08:52	*'	TOUCHDOWN	10 - 83	05:13
ALA		ALA36	06:42	Punt		ARK00	04:41	*'	TOUCHDOWN	5 - 64	02:01
ALA		ALA16	02:47	Punt		ALA39	00:50		Punt	7 - 23	01:57
ALA	3rd	ALA25	15:00	Kickoff		ARK43	12:31		Punt	6 - 32	02:29
ALA		ALA11	11:02	Punt		ARK12	07:47	1	*FIELD GOAL	7 - 77	03:15
ALA		ALA29	05:51	Punt		ALA32	04:55		Punt	3 - 3	00:56
ALA		ALA25	00:33	Kickoff		ALA16	13:58		Punt	39	01:35
ALA	4th	ALA25	10:59	Kickoff		ALA25	09:59		Punt	3 - 0	01:00
ALA		ALA35	05:19	Punt		ARK37	00:00		End of half	9 - 28	05:19
Alabama				Q1	Q2		Q3	Q4	H1	H2	Total
Time of pos	ssession			06:04	09:11		07:13	07:21	15:15	14:34	29:49
3rd down c	onversions			1-3	3-4		0-4	2-3	4-7	2-7	6-14
Average fie	eld position			ALA20	ALA23	A	ALA23	ALA30	ALA22	ALA25	ALA23
4th down c	onversions			0-0	0-0		0-0	0-0	0-0	0-0	0-0





		1st ARK25 15:00				Drive I	Ended	Consur	med
Team	Qtr	Spot	Time	Obtained	Spot	Time	How lost	PI - Yds	TOP
ARK	1st	ARK25	15:00	Kickoff	ARK30	13:39	Punt	3 - 5	01:21
ALA		ALA11	13:39	Punt	ALA16	11:37	Punt	3 - 5	02:02
ARK		ARK36	11:37	Punt	ALA37	09:15	*FIELD GOAL	7 - 27	02:22
ALA		ALA25	09:15	Kickoff	ALA44	06:20	Punt	5 - 19	02:55
ARK		ARK20	06:20	Punt	ALA31	02:05	*FIELD GOAL	8 - 49	04:15
ALA		ALA25	02:05	Kickoff	ARK00	00:58	<b>*TOUCHDOWN</b>	3 - 75	01:07
ARK		ARK25	00:58	Kickoff	ARK34	14:05	Punt	3 - 9	01:53
ALA	2nd	ALA17	14:05	Punt	ARK00	08:52	<b>*TOUCHDOWN</b>	10 - 83	05:13
ARK		ARK23	08:46	Kickoff	ARK16	06:42	Punt	37	02:04
ALA		ALA36	06:42	Punt	ARK00	04:41	<b>*TOUCHDOWN</b>	5 - 64	02:01
ARK		ARK25	04:41	Kickoff	ARK34	02:47	Punt	3 - 9	01:54
ALA		ALA16	02:47	Punt	ALA39	00:50	Punt	7 - 23	01:57
ARK		ARK10	00:50	Punt	ARK16	00:00	End of half	2 - 6	00:50
ALA	3rd	ALA25	15:00	Kickoff	ARK43	12:31	Punt	6 - 32	02:29
ARK		ARK11	12:31	Punt	ARK19	11:02	Punt	3 - 8	01:29
ALA		ALA11	11:02	Punt	ARK12	07:47	*FIELD GOAL	7 - 77	03:15
ARK		ARK15	07:41	Kickoff	ARK11	05:51	Punt	34	01:50
ALA		ALA29	05:51	Punt	ALA32	04:55	Punt	3 - 3	00:56
ARK		ARK23	04:55	Punt	ALA00	00:33	<b>*TOUCHDOWN</b>	10 - 77	04:22
ALA		ALA25	00:33	Kickoff	ALA16	13:58	Punt	39	01:35
ARK	4th	ARK31	13:58	Punt	ALA00	10:59	<b>*TOUCHDOWN</b>	9 - 69	02:59
ALA		ALA25	10:59	Kickoff	ALA25	09:59	Punt	3 - 0	01:00
ARK		ARK08	09:59	Punt	ARK35	05:19	Punt	8 - 27	04:40
ALA		ALA35	05:19	Punt	ARK37	00:00	End of half	9 - 28	05:19



## **1st Quarter**

		ist Quarter	
Alab	ama wins	s toss and defers; ARK will receive; ALA will defend South end-zone.	
		(15:00) #16 W.Reichard kickoff 65 yards to the ARK00, Touchback.	
		ve starts at 15:00	
		(15:00) No Huddle-Shotgun #1 K.Jefferson pass complete short left to #4 I.TeSlaa for 4 yards to the ARK29 (#2 C.Downs).	
		(14:34) No Huddle-Shotgun #7 R.Dubinion rush left for 1 yard gain to the ARK30 (#96 T.Keenan III; #50 T.Smith).	
		(13:56) No Huddle-Shotgun #1 K.Jefferson pass incomplete short middle to #17 T.Broden.	
4-5	ARK3U	(13:51) #31 M.Fletcher punt 59 yards to the ALA11. 3 plays, 5 yards, 01:21	
∆lah	ama driv	ve starts at 13:39	
		(13:37) No Huddle-Shotgun #2 J.McClellan rush middle for 2 yards gain to the ALA13 (#28 J.Thomas).	
		(13:05) No Huddle-Shotgun #4 J.Milroe rush middle for 0 yards to the ALA13 (#28 J.Thomas).	
3-8	ALA13	(12:33) No Huddle-Shotgun #4 J.Milroe rush left for 3 yards gain to the ALA16 (#7 T.Jeffcoat; #28 J.Thomas).	
		(11:47) #86 J.Burnip punt 52 yards to the ARK32 #16 J.Sategna return 4 yards to the ARK36 (#34 Q.Robinson).	
		3 plays, 5 yards, 02:02	
Arka	nsas dri	ve starts at 11:37	
		(11:37) Timeout.	
		(11:37) No Huddle-Shotgun #7 R.Dubinion rush left for 0 yards to the ARK36 (#91 J.Oatis; #92 J.Eboigbe).	
2-10	ARK36	(10:58) No Huddle-Shotgun #1 K.Jefferson pass incomplete short left to #7 R.Dubinion.	Β.
3-10	ARK36	(10:58) No Huddle-Shotgun #1 K.Jefferson pass complete short left to #8 T.Washington for 24 yards to the ALA40 (#6	P1
1 10	AL A 40	J.Key), 1ST DOWN. (19/20) No. Lluddle Shateur #7 B. Dubinian much right for 2 yards gain to the ALA27 (#00 T.Kaanan III)	
		(10:23) No Huddle-Shotgun #7 R.Dubinion rush right for 3 yards gain to the ALA37 (#96 T.Keenan III).	
2-1	ALASI	(10:07) No Huddle-Shotgun #1 K.Jefferson pass incomplete short right to #4 I.TeSlaa. (10:03) Timeout.	
3-7	AI A37	(10:03) Timeout. (10:01) No Huddle-Shotgun #1 K.Jefferson rush right for 0 yards to the ALA37 (#34 Q.Robinson; #9 T.Amos).	
4-7		(09:15) #29 C.Little field goal attempt from 55 yards GOOD (H: #31 M.Fletcher, LS: #48 E.Stein), clock 09:15.	
	/ 12/ 10/	Arkansas 3, Alabama 0.	
L		7 plays, 27 yards, 02:22	
		(09:15) #29 C.Little kickoff 65 yards to the ALA00, Touchback.	
Alab	ama driv	e starts at 09:15	
1-10	ALA25	(09:15) No Huddle-Shotgun #4 J.Milroe pass incomplete short left to #7 J.Brooks.	
2-10	ALA25	(09:09) No Huddle-Shotgun #4 J.Milroe rush right for 8 yards gain to the ALA33 (#28 J.Thomas) PENALTY ALA Illegal	
		Formation 5 yards from ALA25 to ALA20. NO PLAY.	_
	ALA20		R1
1-10	ALA38	(08:10) No Huddle-Shotgun #2 J.McClellan rush left for 5 yards gain to the ALA43 (#40 L.Jackson; #3 A.Grier).	
		(07:40) No Huddle-Shotgun #4 J.Milroe sacked for loss of 6 yards to the ALA37 (#40 L.Jackson).	
		(07:03) No Huddle-Shotgun #4 J.Milroe rush right for 7 yards gain to the ALA44 (#28 J.Thomas), out of bounds.	
4-4	ALA44		
∆rka	neae dri	5 plays, 19 yards, 02:55 ve starts at 06:20	
Aina	nous un	(06:20) Timeout.	
1-10	ARK20	(06:20) No Huddle-Shotgun #1 K.Jefferson pass complete short left to #16 I.Sategna for 14 yards to the ARK34 (#32	P2
1 10	7111120	D.Lawson), 1ST DOWN.	12
1-10	ARK34	(05:54) No Huddle-Shotgun #7 R.Dubinion rush middle for 4 yards gain to the ARK38 (#2 C.Downs).	
2-6	ARK38	(05:33) No Huddle-Shotgun #1 K.Jefferson rush left for 3 yards gain to the ARK41 (#91 J.Oatis).	
3-3	ARK41	(04:51) No Huddle-Shotgun #1 K.Jefferson pass complete short middle to #2 A.Armstrong for 21 yards to the ALA38 (#3	P3
		T.Arnold), 1ST DOWN.	
1-10	ALA38	(04:12) No Huddle-Shotgun #1 K.Jefferson sacked for loss of 7 yards to the ALA45 (#17 T.Marshall).	
2-17	ALA45	(03:30) No Huddle-Shotgun #1 K.Jefferson pass complete short right to #4 I.TeSlaa for 8 yards to the ALA37 (#32	
		D.Lawson).	
3-9		(02:49) No Huddle-Shotgun #0 A.Green rush right for 6 yards gain to the ALA31 (#32 D.Lawson).	
4-3	ALA31	(02:08) #29 C.Little field goal attempt from 49 yards GOOD (H: #31 M.Fletcher, LS: #48 E.Stein), clock 02:05.	i
		Arkansas 6, Alabama 0.	
		8 plays, 49 yards, 04:15	
Alah	ama driv	(02:05) #29 C.Little kickoff 65 yards to the ALA00, Touchback. /e starts at 02:05	
		(02:05) No Huddle-Shotgun #4 J.Milroe rush middle for 0 yards to the ALA25 (#3 A.Grier; #28 J.Thomas).	
		(01:38) No Huddle-Shotgun Alabama rush middle for 4 yards loss to the ALA25 (#3 A.Gher, #26 J. Homas).	
2-10	ALAZJ	ALA #4 J.Milroe at ALA21, End Of Play.	
3-14	ALA21	(00:58) No Huddle-Shotgun #4 J.Milroe pass complete deep middle to #6 K.Prentice for 79 yards to the ARK00	P2
<b>U</b> 1 1		TOUCHDOWN, clock 00:58, 1ST DOWN.	
	ARK03	#16 W.Reichard kick attempt good (H: #86 J.Burnip, LS: #48 K.Hibbett) PENALTY ARK Illegal Substitution declined.	
		Arkansas 6, Alabama 7.	
		3 plays, 75 yards, 01:07	•
_		(00:58) #16 W.Reichard kickoff 65 yards to the ARK00, Touchback.	
		ve starts at 00:58	
1-10	ARK25	(00:57) No Huddle-Shotgun #7 R.Dubinion rush right for 2 yards gain to the ARK27 (#96 T.Keenan III; #93 J.Latham).	

1-10 ARK25 (00:57) No Huddle-Shotgun #7 R.Dubinion rush right for 2 yards gain to the ARK27 (#96 T.Keenan III; #93 J.Latham).
 2-8 ARK27 (00:28) No Huddle-Shotgun #7 R.Dubinion rush left for 5 yards gain to the ARK32 (#41 C.Braswell).

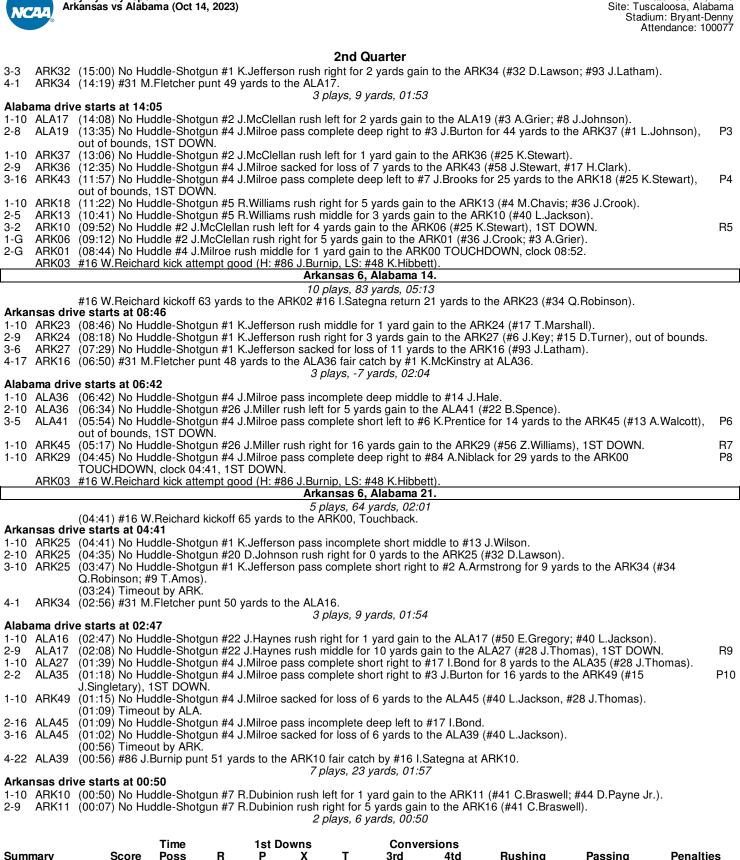
Time **1st Downs** Conversions Summary Score Poss R Ρ Х т 3rd 4td Rushing Passing Penalties 3 2 2-5 1-3 5-8-0-71 1-2-0-79 6 7 0 0 Arkansas 08:56 0 3 0-0 10-17 0-0 9-25 0-0 1-5 Alabama 06:04 1 1





FIRST QUARTER									ARK				ALA		
Score									6				7		
FIRST DOWNS									3				2		
RUSHES-YARDS (NE	T)								10-17				9-25	i	
PASSING YDS (NET)	)								71				79		
Passes Cmp-Att-Int									5-8-0				1-2-0	)	
TOTAL OFFENSE PL	AYS-YAF	RDS							18-88				11-10	4	
Fumble Returns-Yards	3								0-0				0-0		
Punt Returns-Yards									1-4				0-0		
Kickoff Returns-Yards									0-0				0-0		
Interception Returns-Y	'ards								0-0				0-0		
Punts (Number-Avg)									1-59.0				2-54.	0	
Fumbles-Lost									0-0				1-0		
Penalties-Yards									0-0				1-5		
Possession Time									08:56				06:04	4	
Third-Down Conversion	ns								2 of 5				1 of 3	3	
Fourth-Down Conversi	ons								0 of 0				0 of (	0	
Red-Zone Scores-Cha	nces								0-0				0-0		
	Α	RKAI	NSAS							ALAB	АМА				
Rushing	No.	Gain	Loss	Net	TD	Lg	Avg	Rushing	No.	Gain	Loss	Net	TD	Lg	Avg
Rashod Dubinion	6	15	0	15	0	5	2.5	Jase McClellan	3	25	0	25	0	18	8.3
AJ Green	1	6	0	6	0	6	6.0	Jalen Milroe	5	10	6	4	0	7	0.8
KJ Jefferson	3	3	7	-4	0	3	-1.3	TEAM	1	0	4	-4	0	0	-4.0
Passing	C-A-I	١	/ds 1	D	Long	g	Sack	Passing	C-A-I	Y	′ds 1	D	Long	3	Sack
KJ Jefferson	5-8-0		71	0	24		1	Jalen Milroe	1-2-0		79	1	79		1
Receiving	TAR	No.	Yards	YA	AC	TD	Long	Receiving	TAR	No.	Yards	YA	C	TD	Long
Isaac TeSlaa	3	2	12	1	8	0	8	Kobe Prentice	1	1	79	4	2	1	79
Ty Washington	1	1	24	1	1	0	24	Ja'Corey Brooks	1	0	0	(	)	0	0
Andrew Armstrong	1	1	21	1	5	0	21								
Isaiah Sategna	1	1	14	1	7	0	14								
Punting	No.	Yds	Avg	Lor	ng	In20	тв	Punting	No.	Yds	Avg	Lor	ng	In20	тв
Max Fletcher	1	59	59.0	59	<u> </u>	1	0	James Burnip	2	108	54.0	56	<u>-</u> ;	0	1
Punt Returns	No.		Yards		TD	L	ong	Punt Returns	No.		Yards		TD	L	ong
Isaiah Sategna	1		4		0		4								•
Kick Returns	No.		Yards		TD	L	ong	Kick Returns	No.		Yards		TD	L	ong
Tackles	UA-A	4	Total		Sacks		TFL	Tackles	UA-/	<u>م</u>	Total		Sacks		TFL
Jaheim Thomas	3-2		5		0.0		0.0	Deontae Lawson	3-0		3		0.0		0.0
Antonio Grier	1-2		3		0.0		0.0	Tim Keenan III	1-2		3		0.0		0.0
Landon Jackson	1-1		2		1.0		1.0	Caleb Downs	2-0		2		0.0		0.0
Trajan Jeffcoat	0-1		1		0.0		0.0	Jaheim Oatis	1-1		2		0.0		0.0
Qtr Time Scoring I															V-H
1st 09:15 ARK - #29	-	55 vd F	-G. 7-27	02:22											3-0
1st 02:05 ARK - #29		•													6-0
								ick), 3-75, 01:07							6-7





Date: Oct 14, 2023

Play By Play report

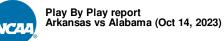
					0						
Summary	Score	Poss	R	Р	Х	Т	3rd	4td	Rushing	Passing	Penalties
Arkansas	0	05:49	0	0	0	0	0-3	0-0	7-1	1-2-0-9	0-0
Alabama	14	09:11	3	5	0	8	3-4	0-0	14-34	6-8-0-136	0-0





					_									
								0				14		
								0				8		
l .							7	7-1				14-3	4	
								9				136		
							1-	-2-0				6-8-	0	
YS-YAR	DS						9	-10				22-17	70	
							(	)-0				0-0		
							(	)-0				0-0		
							1	-21				0-0		
ds							(	)-0				0-0		
							3-	49.0				1-51.	0	
							(	)-0				0-0		
							(	)-0				0-0		
							05	5:49				09:1	1	
							0	of 3				3 of	4	
IS							0	of 0				0 of	0	
es							(	)-0				1-1		
Α	RKAI	NSAS						4		АМА				
No.	Gain	Loss	Net	TD	Lg	Avg	Rushing	No.	Gain	Loss	Net	TD	Lg	Avg
2	6	0	6	0	5	3.0	Jamarion Miller	2	21	0	21	0	16	10.5
1	0	0	0	0	0	0.0	Jase McClellan	4	12	0	12	0	5	3.0
4	6	11	-5	0	3	-1.2	Justice Haynes	2	11	0	11	0	10	5.5
							Roydell Williams	2	8	0	8	0	5	4.0
C-A-I	Y	′ds T	D	Long	g	Sack	Passing	C-A-I	Y	′ds 1	D	Lon	g	Sack
1-2-0		9	0	9		1	Jalen Milroe	6-8-0	1	36	1	44		3
TAR	No.	Yards	YA	AC	TD	Long	Receiving	TAR	No.	Yards	Y	AC	TD	Long
1	1	9	1	2	0	9	Jermaine Burton	2	2	60	6	3	0	44
1	0	0	(	)	0	0	Amari Niblack	1	1	29	(	)	1	29
							Ja'Corey Brooks	1	1	25	2	2	0	25
							Kobe Prentice	1	1	14	-	I	0	14
No.	Yds	Avg	Lor	ng	In20	тв	Punting	No.	Yds	Avg	Loi	ng	In20	тв
3	147	49.0	50	)	2	0	James Burnip	1	51	51.0	5.	-	1	0
No.		Yards		TD	L	.ong	Punt Returns	No.		Yards		TD	L	.ong
No.		Yards		TD	L	.ong	Kick Returns	No.		Yards		TD	L	.ong
1		21		0		21								
UA-A	1	Total	:	Sacks		TFL	Tackles	UA-A	4	Total	:	Sacks	;	TFL
														0.0
														0.0
														1.0
														0.0
		-		0.0						-		0.0		0.0 V-Н
		- (#10 \AI	Daiah	م بيما الم	1.) 10	00.05.10								0-7
	rds No. 2 1 4 C-A-I 1-2-0 TAR 1 1 1 No. 3 No. 1 UA-A 2-2 2-1 3-0 0-2 ay	YS-YARDS       ans       ans	YS-YARDS         ans         ans         bas         bas      bas        bas <td>YS-YARDSansrdssansSeesNo. Gain Loss Net260610004611-5C-A-IYdsTD1-2-090TARNo.YardsYA11911000TARNo.YardsYA1191100012112112133-02-2433-03-0312ay-224</td> <td>YS-YARDS       Same and and and and and and and and and and</td> <td>YS-YARDSadsadsadsadsadsadsadsbasBas&lt;</td> <td>YS-YARDSadsadsadsadsadsadsadsadsadsadsbds&lt;</td> <td>YS-YARDS       9         YS-YARDS       1         YS-S       1         YS-S       1         YS-S       YS         YS-S</td> <td>n       7-1         9         YS-YARDS       9         YS-YARDS       9         12-0       9         9       0-0         0-0       0-0         1-21       0-0         1-21       0-0         1-21       0-0         1-21       0-0         3-49.0       0-0         0-0       0-0         1-21       0-0         1       0       0       0-0         1       0       0       0       0-0         2       6       0       6       0       5         1       0       0       0       0       0         1       0       0       0       0       0         1       1       9       12       0       9         1       1       9       12       0       9         1       1       9       12       0       9         1       1       9       12       0       9         1       1       9       12       0       9         1       1       9       12</td> <td>n       7.1         9       1.2.0         9       1.2.0         9       1.2.0         9       1.2.0         9       1.2.0         9       1.2.0         9       0.0         1.2.0       9.10         1.2.1       0.0         1.21       0.0         1.21       0.0         1.21       0.0         0.0       0.0         0.0       0.0         0.0       0.0         0.0       0.0         0.0       0.0         0.0       0.0         0.0       0.0         0.0       0.0         1       0       0         1       0       0         1       1       9       12         1       0       0       0         1       1       9       12         1       1       9       12         1       1       9       12       1         1       1       1       1       1         1       1       1       1       1         1</td> <td>y       7-1       9         9       1-2-0       9         1-2-0       9       9         9       9       9         9       0-0       0-0         0-0       1-21       0-0         1-21       0       0-0         1-21       0       0-0         0-0       1-21       0-0         1-21       0       0-0         0-0       0-0       0-0         0-0       0-0       0-0         0-0       0-0       0-0         0-0       0-0       0-0         0-0       0-0       0-0         0-0       0-0       0-0         0-0       0       0-0         0-0       0       0-0         0-0       0       0       0-0         1       0       0       0       0         1       0       0       0       0         1       0       0       0       0         1       1       9       0       9       0         1       1       1       0       0       0         1       1<td>YS-YARDS       9         YS-YARDS       910         YS-YARDS       910         00       00         121       121         121       121         tds       00         121       00         121       00         121       00         121       00         121       00         121       00         00       00         00       00         00       00         00       00         00       00         00       00         00       00         00       00         00       00         00       00         00       00         00       00         1       0       0         1       0       0         1       0       0         1       0       0         1       0       0         1       0       0         1       0       0         1       0       0         1       0       0</td><td>r       7-1       143         9       1-20       543         9-10       1-20       543         120       00       00       00       00         0-0       1-21       000       000       000         0-0       1-21       000</td><td>r         7.1         14.34           9         12.0         9-10         12.0           12.0         9-10         22.17           0.0         0.0         0.0         0.0           0.0         0.0         0.0         0.0           0.0         0.0         0.0         0.0         0.0           0.0         0.0         0.0         0.0         0.0         0.0           0.0         0.0         0.0         0.0         0.0         0.0         0.0           0.0</td></td>	YS-YARDSansrdssansSeesNo. Gain Loss Net260610004611-5C-A-IYdsTD1-2-090TARNo.YardsYA11911000TARNo.YardsYA1191100012112112133-02-2433-03-0312ay-224	YS-YARDS       Same and	YS-YARDSadsadsadsadsadsadsadsbasBas<	YS-YARDSadsadsadsadsadsadsadsadsadsadsbds<	YS-YARDS       9         YS-YARDS       1         YS-S       1         YS-S       1         YS-S       YS         YS-S	n       7-1         9         YS-YARDS       9         YS-YARDS       9         12-0       9         9       0-0         0-0       0-0         1-21       0-0         1-21       0-0         1-21       0-0         1-21       0-0         3-49.0       0-0         0-0       0-0         1-21       0-0         1       0       0       0-0         1       0       0       0       0-0         2       6       0       6       0       5         1       0       0       0       0       0         1       0       0       0       0       0         1       1       9       12       0       9         1       1       9       12       0       9         1       1       9       12       0       9         1       1       9       12       0       9         1       1       9       12       0       9         1       1       9       12	n       7.1         9       1.2.0         9       1.2.0         9       1.2.0         9       1.2.0         9       1.2.0         9       1.2.0         9       0.0         1.2.0       9.10         1.2.1       0.0         1.21       0.0         1.21       0.0         1.21       0.0         0.0       0.0         0.0       0.0         0.0       0.0         0.0       0.0         0.0       0.0         0.0       0.0         0.0       0.0         0.0       0.0         1       0       0         1       0       0         1       1       9       12         1       0       0       0         1       1       9       12         1       1       9       12         1       1       9       12       1         1       1       1       1       1         1       1       1       1       1         1	y       7-1       9         9       1-2-0       9         1-2-0       9       9         9       9       9         9       0-0       0-0         0-0       1-21       0-0         1-21       0       0-0         1-21       0       0-0         0-0       1-21       0-0         1-21       0       0-0         0-0       0-0       0-0         0-0       0-0       0-0         0-0       0-0       0-0         0-0       0-0       0-0         0-0       0-0       0-0         0-0       0-0       0-0         0-0       0       0-0         0-0       0       0-0         0-0       0       0       0-0         1       0       0       0       0         1       0       0       0       0         1       0       0       0       0         1       1       9       0       9       0         1       1       1       0       0       0         1       1 <td>YS-YARDS       9         YS-YARDS       910         YS-YARDS       910         00       00         121       121         121       121         tds       00         121       00         121       00         121       00         121       00         121       00         121       00         00       00         00       00         00       00         00       00         00       00         00       00         00       00         00       00         00       00         00       00         00       00         00       00         1       0       0         1       0       0         1       0       0         1       0       0         1       0       0         1       0       0         1       0       0         1       0       0         1       0       0</td> <td>r       7-1       143         9       1-20       543         9-10       1-20       543         120       00       00       00       00         0-0       1-21       000       000       000         0-0       1-21       000</td> <td>r         7.1         14.34           9         12.0         9-10         12.0           12.0         9-10         22.17           0.0         0.0         0.0         0.0           0.0         0.0         0.0         0.0           0.0         0.0         0.0         0.0         0.0           0.0         0.0         0.0         0.0         0.0         0.0           0.0         0.0         0.0         0.0         0.0         0.0         0.0           0.0</td>	YS-YARDS       9         YS-YARDS       910         YS-YARDS       910         00       00         121       121         121       121         tds       00         121       00         121       00         121       00         121       00         121       00         121       00         00       00         00       00         00       00         00       00         00       00         00       00         00       00         00       00         00       00         00       00         00       00         00       00         1       0       0         1       0       0         1       0       0         1       0       0         1       0       0         1       0       0         1       0       0         1       0       0         1       0       0	r       7-1       143         9       1-20       543         9-10       1-20       543         120       00       00       00       00         0-0       1-21       000       000       000         0-0       1-21       000	r         7.1         14.34           9         12.0         9-10         12.0           12.0         9-10         22.17           0.0         0.0         0.0         0.0           0.0         0.0         0.0         0.0           0.0         0.0         0.0         0.0         0.0           0.0         0.0         0.0         0.0         0.0         0.0           0.0         0.0         0.0         0.0         0.0         0.0         0.0           0.0





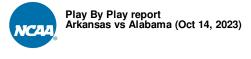
# **3rd Quarter**

	3rd Quarter	
	(15:00) #29 C.Little kickoff 65 yards to the ALA00, Touchback.	
	re starts at 15:00 (15:00) No Huddle-Shotgun #4 J.Milroe pass complete short right to #11 M.Benson for 4 yards to the ALA29 (#25	
2-6 ALA29	K.Stewart). (14:23) No Huddle-Shotgun #2 J.McClellan rush left for 12 yards gain to the ALA41 (#28 J.Thomas), 1ST DOWN. (14:09) Timeout.	R11
2-10 ARK44 3-9 ARK43		R12
Arkansas dri	ve starts at 12:31	
2-4 ARK17 3-4 ARK17 4-2 ARK19	<ul> <li>(12:31) Timeout.</li> <li>(12:31) No Huddle-Shotgun #1 K.Jefferson rush left for 6 yards gain to the ARK17 (#17 T.Marshall).</li> <li>(11:58) No Huddle-Shotgun #1 K.Jefferson pass incomplete short left to #17 T.Broden QB hurried by #96 T.Keenan III.</li> <li>(11:55) No Huddle-Shotgun #1 K.Jefferson rush right for 2 yards gain to the ARK19 (#96 T.Keenan III; #41 C.Braswell).</li> <li>(11:11) #31 M.Fletcher punt 70 yards to the ALA11, out of bounds at ALA11.</li> <li>3 plays, 8 yards, 01:29</li> </ul>	
	re starts at 11:02 (11:02) No Huddlo Shataun #5 B Williama ruch middlo for 16 yarda gain to the ALA27 (#12 A Walaett), 1ST DOWN	R13
1-10 ALA27 1-10 ALA46	(11:02) No Huddle-Shotgun #5 R.Williams rush middle for 16 yards gain to the ALA27 (#13 A.Walcott), 1ST DOWN. (10:27) No Huddle-Shotgun #26 J.Miller rush left for 19 yards gain to the ALA46 (#13 A.Walcott), 1ST DOWN. (09:56) No Huddle-Shotgun #5 R.Williams rush middle for 35 yards gain to the ARK19 (#1 L.Johnson), out of bounds, 1ST DOWN.	R13 R14 R15
2-6 ARK15 3-3 ARK12	<ul> <li>(09:15) No Huddle-Shotgun #5 R.Williams rush middle for 4 yards gain to the ARK15 (#40 L.Jackson).</li> <li>(08:39) No Huddle-Shotgun #5 R.Williams rush right for 3 yards gain to the ARK12 (#3 A.Grier; #22 B.Spence).</li> <li>(07:58) No Huddle-Shotgun #4 J.Milroe pass incomplete short right to #7 J.Brooks QB hurried by #36 J.Crook.</li> <li>(07:50) #16 W.Reichard field goal attempt from 30 yards GOOD (H: #86 J.Burnip, LS: #48 K.Hibbett), clock 07:47.</li> </ul>	
	Arkansas 6, Alabama 24.	
	7 plays, 77 yards, 03:15	
	(07:47) #16 W.Reichard kickoff 65 yards to the ARK00 #16 I.Sategna return 15 yards to the ARK15 (#28 J.Jefferson).	
	ve starts at 07:41 (07:41) No Huddle-Shotgun #1 K.Jefferson sacked for loss of 9 yards to the ARK06 (#3 T.Arnold) PENALTY ARK Holding declined.	
	(07:19) No Huddle-Shotgun #0 A.Green rush left for 10 yards gain to the ARK16 (#1 K.McKinstry), out of bounds. (06:42) No Huddle-Shotgun #1 K.Jefferson pass complete short left to #0 A.Green for 5 yards loss to the ARK11 (#34	
4-14 ARK11	Q.Robinson). (06:01) #31 M.Fletcher punt 60 yards to the ALA29, out of bounds at ALA29. 3 plays, -4 yards, 01:50	
Alabama driv	ve starts at 05:51	
	(05:51) No Huddle-Shotgun #4 J.Milroe pass incomplete short right to #17 I.Bond.	
2-10 ALA29		
3-7 ALA32 4-7 ALA32	(05:08) No Huddle-Shotgun #4 J.Milroe pass incomplete short left to #14 J.Hale broken up by #8 J.Johnson. (05:00) #86 J.Burnip punt 45 yards to the ARK23 fair catch by #16 I.Sategna at ARK23. <i>3 plays, 3 yards, 00:56</i>	
Arkansas dri	ve starts at 04:55	
1-10 ARK23	(04:54) No Huddle-Shotgun #1 K.Jefferson pass complete short right to #2 A.Armstrong for 4 yards to the ARK27 (#30 J.Campbell) PENALTY ARK Illegal Motion (#2 A.Armstrong) 5 yards from ARK23 to ARK18. NO PLAY.	
1-15 ARK18	(04:15) No Huddle-Shotgun #1 K.Jefferson pass complete short left to #4 I.TeSlaa for 7 yards to the ARK25 (#3 T.Arnold).	
	(03:47) No Huddle-Shotgun #1 K.Jefferson pass incomplete short left to #4 I.TeSlaa QB hurried by #15 D.Turner. (03:47) No Huddle-Shotgun #7 R.Dubinion rush left for 2 yards gain to the ARK27 (#2 C.Downs), out of bounds PENALTY	X4
1 10 40642	ALA Face Mask (#6 J.Key) 15 yards from ARK27 to ARK42, 1ST DOWN. (03:28) No Huddle-Shotgun #1 K.Jefferson rush middle for 2 yards gain to the ARK44 (#92 J.Eboigbe; #32 D.Lawson).	
	(02:54) No Huddle-Shotgun #1 K.Jefferson pass complete short left to #2 A.Armstrong for 9 yards to the ALA47 (#15 D.Turner), 1ST DOWN.	P5
1-10 ALA47		
2-10 ALA47	(02:29) No Huddle-Shotgun #1 K.Jefferson rush right for 22 yards gain to the ALA25 (#3 T.Arnold), 1ST DOWN.	R6
1-10 ALA25	(02:03) No Huddle-Shotgun #0 A.Green rush right for 2 yards gain to the ALA23 (#92 J.Eboigbe).	
2-8 ALA23 3-5 ALA20	(01:27) No Huddle-Shotgun #0 A.Green rush left for 3 yards gain to the ALA20 (#92 J.Eboigbe). (00:44) No Huddle-Shotgun #1 K.Jefferson pass incomplete deep left to #8 T.Washington PENALTY ALA Pass Interference	X7
1-G ALA05		
	TOUCHDOWN, clock 00:33. #29 C.Little kick attempt good (H: #31 M.Fletcher, LS: #48 E.Stein).	
ALAU0	Arkansas 13, Alabama 24.	
	10 plays, 77 yards, 04:22	4
	(00:33) #29 C.Little kickoff 65 yards to the ALA00, Touchback.	
	re starts at 00:33 (00:33) No Huddle-Shotoun #26 J Miller rush right for 0 yards to the AI A25 (#17 H Clark)	

1-10 ALA25 (00:33) No Huddle-Shotgun #26 J.Miller rush right for 0 yards to the ALA25 (#17 H.Clark).

		Time		1st D	owns		Conve	ersions			
Summary	Score	Poss	R	Р	Х	т	3rd	4td	Rushing	Passing	Penalties
Arkansas	7	07:47	1	1	2	4	0-3	0-0	9-40	4-7-0-16	1-5

POWERED BY genius sports



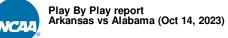
	_		_			_					
Alabama	3	07:13	5	0	0	5	0-3	0-0	10-108	1-6-0-4	2-30





THIRD QUARTER								ARK				ALA		
Score								7				3		
FIRST DOWNS								4				5		
RUSHES-YARDS (NE	T)							9-40				10-10	8	
PASSING YDS (NET)								16				4		
Passes Cmp-Att-Int								4-7-0				1-6-0		
TOTAL OFFENSE PL	AYS-YAF	RDS						16-56				16-11	2	
Fumble Returns-Yards								0-0				0-0		
Punt Returns-Yards								0-0				0-0		
Kickoff Returns-Yards								1-15				0-0		
Interception Returns-Y	ards							0-0				0-0		
Punts (Number-Avg)								2-65.0				2-38.5	5	
Fumbles-Lost								0-0				0-0		
Penalties-Yards								1-5				2-30		
Possession Time								07:47				07:13	3	
Third-Down Conversior	าร							0 of 3				0 of 3	3	
Fourth-Down Conversion	ons							0 of 0				0 of 0	)	
Red-Zone Scores-Cha	nces							1-1				1-1		
	Α	RKAN	ISAS						ALAB	АМА				
Rushing	No.	Gain	Loss	Net	TD L	g Avg	Rushing	No.	Gain	Loss	Net	TD	Lg	Av
KJ Jefferson	5	32	9	23	0 2	2 4.6	Roydell Williams	4	58	0	58	0	35	14
AJ Green	3	15	0	15	0 1	0 5.0	Jase McClellan	4	31	0	31	0	15	7.
Rashod Dubinion	1	2	0	2	0 2	2.0	Jamarion Miller	2	19	0	19	0	19	9.
Passing	C-A-I	Y	ds T	DI	Long	Sack	Passing	C-A-I	Y	ds 1	D	Long	I	Sack
KJ Jefferson	4-7-0		16	1	9	1	Jalen Milroe	1-6-0		4	0	4		0
Receiving	TAR	No.	Yards	YAC	; TD	Long	Receiving	TAR	No.	Yards	YA	C	TD	Long
Andrew Armstrong	1	1	9	10	0	9	Malik Benson	1	1	4	0		0	4
Isaac TeSlaa	2	1	7	9	0	7	Jermaine Burton	1	0	0	0		0	0
Isaiah Sategna	1	1	5	0	1	5	Isaiah Bond	2	0	0	0		0	0
AJ Green	1	1	-5	0	0	0	Ja'Corey Brooks	1	0	0	0		0	0
Punting	No.	Yds	Avg	Long	In2	) ТВ	Punting	No.	Yds	Avg	Lon	g	In20	T
Max Fletcher	2	130	65.0	70	1	0	James Burnip	2	77	38.5	45		1	0
Punt Returns	No.		Yards	T	C	Long	Punt Returns	No.		Yards	Т	D	L	.ong
Kick Returns	No.		Yards	T	C	Long	Kick Returns	No.		Yards	Т	٦D	L	.ong
Isaiah Sategna	1		15	0		15								
Tackles	UA-A	۱	Total	Sa	acks	TFL	Tackles	UA-	A	Total	S	Sacks		TFL
Alfahiym Walcott	2-0		2	(	0.0	0.0	Justin Eboigbe	2-1		3		0.0		0.0
Hudson Clark	2-0		2	(	0.0	0.0	Terrion Arnold	3-0		3		1.0		1.0
Landon Jackson	2-0		2	(	0.0	0.0	Caleb Downs	1-0		1		0.0		0.0
Anthony Booker Jr.	1-0		1	(	0.0	0.0	Chris Braswell	0-1		1		0.0		0.0
Qtr Time Scoring F	Play													V-

POWERED BY **Senius sports** 



# 4th Quarter

						4th Qu	uarter					
									#40 L.Jackson).			
4-19 ALA16	(14:19) No Hu (14:13) #86 J.	Burnip pur	nt 54 yard	ds to the	ARK30	) #16 I.Sa	tegna returr	1 yard to t	he ARK31 (#34 )	Q.Robinson; #19	9 K.Law).	
Arkonaaa dri	ve starts at 13	.50	-		3 µ	olays, -9 y	ards, 01:35	-				
Alkalisas uli	(14:00) Timeo											
									K29 (#6 J.Key; #			Do
2-12 ARK29 1-10 ALA48	(13:29) No Hu (12:58) No Hu	iddle-Shoto iddle-Shoto	gun #1 K gun #1 K	Jefferso	n rusn n pass	complete	short right t	to the ALA	48 (#4 K.Story; aa for 6 yards to	#2 C.Downs), 13 the ALA42 (#6	J.Kev).	R8
2-4 ALA42	(12:37) No Hu	ddle-Shot	ýun #7 R	.Dubinior	n rush	right for 4	yards gain t	to the ALA3	88 (#17 T.Marsha	all; #50 T.Smith)	, 1SŤ	R9
	DOWN. (12:24) Timeo	out.										
1-10 ALA38	(12:11) No Hu	ddle-Shot	gun #1 K	Jefferso	n pass	incomple	te short mid	dle to #4 1.1	FeSlaa.		, <b>.</b>	-
2-10 ALA38	(12:08) No Hu K.Story; #6 J.ł			.Jefferso	n pass	complete	short right t	:0 #30 V.GL	umms for 25 yard	is to the ALA13	(#4	P10
1-10 ALA13	(11:17) No Hu	ddle-Shotg	gun #7 R	.Dubinior	n rush	right for 1	yard loss to	the ALA14	(#6 J.Key).			
	(11:05) No Hu (11:04) No Hu								nstrong. Dinion for 14 yard	Is to the AI A00		P11
	TOUCHDOWN	N, clock 10	59, 1ST	DOWN.	n puoo	complete	onorright	.0 #7 11.200				
ALA03	#2 A.Armstron	ng pass atte	empt Suc	ccessful.	Δrka	insas 21	Alabama 2	4				
					9 p	olays, 69 y	ards, 02:59/					I
Alabama driv	(10:59) #29 C ve starts at 10:		off 65 yar	ds to the	ALAO	0, Touchb	ack.					
	(10:59) No Hu		un #2 J.	.McClella	n rush	middle fo	r 0 vards to	the ALA25	(#3 A.Grier).			
	(10:24) Timeo	out by ALA.					-					
2-10 ALA25 3-10 ALA25	(10:24) No Hu (10:19) No Hu											
	(10:12) #86 J.	Burnip pur	nt 59 yard	ds to the	ARK16	6 #16 I.Sa			the ARK22 (#5 I	R.Williams) PEN	ALTY ARK	
	Holding (#23 (	C.Dean) 8	yards fro	m ARK10			ards, 01:00					
	ve starts at 09						,					
	(09:59) No Hu (09:20) No Hu								6 J.Key). RK12 (#17 T.Ma	rshall)		
	(09:06) Timeo	out.							,	,		_
									31 (#2 C.Downs rmstrong for 9 ya			R12
	C.Downs).				•							
									4 (#2 C.Downs), reen QB hurried			R13
	D.Turner.	-			•	•	•					
									K46, End Of Pla K35 (#92 J.Eboig		ar)	
4-19 ARK35	(05:28) #31 M	I.Fletcher p	ount 41 y	ards to th	ne ALA	24 #1 K.N	IcKinstry ret	urn 11 yard	ds to the ALA35	(#35 M.Powell).	51).	
Alabama driv	ve starts at 05:	19			8 p	olays, 27 y	ards, 04:40/					
1-10 ALA35	(05:19) No Hu	ddle-Shotg	gun #2 J.	.McClella	n rush	middle fo	r 2 yards ga	in to the AL	.A37 (#40 L.Jack	son; #28 J.Thor	mas).	
2-8 ALA37				Milroe pa	ass cor	nplete sho	ort left to #2	J.McClellar	n for 5 yards to t	ne ALA42 (#40 l	.Jackson).	
3-3 ALA42	(03:53) Timeo (03:53) No Hu	ddle-Shot	gun #4 J.	.Milroe ru	ish righ	nt for 4 yai	rds gain to t	he ALA46 (	#17 H.Clark), ou	t of bounds, 1ST	DOWN.	R16
1-10 ALA46		A False Sta	rt (#7 J.I	Brooks) 5	yards	from ALA	46 to ALA4	1. NO PLAY	/ ////////////////////////////////////			
1-15 ALA41	(02:46) No Hu (02:42) Timeo			INCOLEIIA	nrusn	ieit ioi 2 j	yarus gain id	o the ALA43	3 (#8 J.Johnson)			
2-13 ALA43	(02:42) No Hu	ıddle-Shoto		Milroe pa	ass cor	nplete sho	ort middle to	#84 A.Nibl	ack for 14 yards	to the ARK43 (#	ŧ13	P17
	A.Walcott), 1S (02:26) Timeo											
1-10 ARK43	(02:25) No Hu	ıddle-Shoto	gun #5 R	.Williams	rush r	niddle for	2 yards gair	n to the ARI	K41 (#17 H.Clark	x).		
2-8 ARK41	(02:22) Timeo (02:22) No Hu			.McClella	n rush	right for 6	s vards gain	to the ARK	35 (#8 J.Johnso	n: #18 T.Metcalf	).	
3-2 ARK35	(01:36) No Hu	ıddle #2 J.Ì	McClella	n rush lef	t for 5	yards gair	n to the ARK	(30 (#18 T.I	Metcalf), 1ST DC	WN.	,	R18
1-10 ARK30	ARK35. NO Pl		at ARK3	2 for loss	s of 2 y	ards PEN	ALTY ALA F	alse Start (	#2 J.McClellan)	5 yards from AH	IK30 to	
1-15 ARK35	Kneel down by		at ARK3	7 for loss	s of 2 y	ards.						
					9 p	olays, 28 y	ards, 05:19/					
_		Time	_	1st Do			Conve		_	_	_	
Summary	Score	<b>Poss</b> 07:39	<u>R</u> 4	<b>P</b> 2	<b>X</b> 0	<u>т</u> 6	3rd 2-3	4td 0-0	Rushing 10-42	Passing 4-7-0-54	Penalties 1-8	<u>s</u>
Arkansas Alabama	8 0	07:39 07:21	4 2	2	0	6 3	2-3 2-4	0-0 0-0	9-10	4-7-0-54 2-5-0-19	1-8 2-10	





FOURTH QUARTER									ARK				ALA	1		
Score									8				0			
FIRST DOWNS									6				3			
RUSHES-YARDS (NE	T)			10-42				9-10								
PASSING YDS (NET)					54				19							
Passes Cmp-Att-Int	4-7-0				2-5-0											
TOTAL OFFENSE PL	17-96					14-29										
Fumble Returns-Yards	0-0				0-0											
Punt Returns-Yards					1-1				1-11							
Kickoff Returns-Yards									0-0				0-0			
Interception Returns-Y			0-0				0-0									
Punts (Number-Avg)		1-41.0				2-56.5										
Fumbles-Lost									0-0				0-0			
Penalties-Yards									1-8				2-10	)		
Possession Time									07:39				07:2	1		
Third-Down Conversion	2 of 3				2 of 4											
Fourth-Down Conversion	ons								0 of 0				0 of	0		
Red-Zone Scores-Cha	nces								1-1				0-0			
	ARKANSAS						ALABAMA									
Rushing	No.	Gain	Loss	Net	TD L	.g /	Avg	Rushing	No.	Gain	Loss	Net	TD	Lg	Avg	
AJ Green	2	23	0	23	0 1	9 1	1.5	Jase McClellan	5	15	0	15	0	6	3.0	
KJ Jefferson	2	23	11	12	0 2	23	6.0	Roydell Williams	1	2	0	2	0	2	2.0	
Dominique Johnson	1	4	0	4	0	4	4.0	TEAM	1	0	2	-2	0	0	-2.0	
Rashod Dubinion	5	6	3	3	0	4	0.6	Jalen Milroe	2	4	9	-5	0	4	-2.5	
Passing	C-A-I Yo		′ds T	D	Long	Sa	ck	Passing	C-A-I	۲	′ds 1	D	Long	g	Sack	
KJ Jefferson	4-7-0 54		1 25		1		Jalen Milroe	2-5-0		19	0	14		1		
Receiving	TAR	No.	Yards	YA	с тр	Lo	ng	Receiving	TAR	No.	Yards	Y	AC	TD	Long	
Var'Keyes Gumms	1	1	25	23	0	2	25	Amari Niblack	1	1	14	(	)	0	14	
Rashod Dubinion	1	1	14	0	1	1	4	Jase McClellan	1	1	5	1	0	0	5	
Andrew Armstrong	2	1	9	0	0	ç	9	Kobe Prentice	1	0	0	(	)	0	0	
Isaac TeSlaa	2	1	6	9	0	(	6	Isaiah Bond	1	0	0	(	)	0	0	
Punting	No.	Yds	Avg	Long	g In2	20	тв	Punting	No.	Yds	Avg	Loi	ng	In20	тв	
Max Fletcher	1	41	41.0	41	0		0	James Burnip	2	113	56.5	59	)	0	0	
Punt Returns	No.		Yards	Т	D	Long	1	Punt Returns	No.		Yards		TD	L	ong	
Isaiah Sategna	1 1		0		1		Kool-Aid McKinstry		11		0		11			
Kick Returns	turns No.		Yards TD		D	Long		Kick Returns	No.		Yards		TD		Long	
Tackles	UA-A		Total Sack		acks	•		Tackles	UA-A		Total	Sack		s TFL		
Landon Jackson	2-1 3		1.0		1.0		Jaylen Key	3-2		5	0.0			1.5		
Hudson Clark	dson Clark 2-0		2 0.0			0.0		Caleb Downs	3-1		4			0.0		
Jayden Johnson			2 0.0		0.0	0.0		Kristian Story	0-2		2		0.0		0.0	
				0.0					Trezmen Marshall 1-1				0.0		0.0	
TJ Metcalf	1-1		2		0.0	0.	0	I rezmen Marshall	1-1		2		0.0		0.0	

