

SCORE BY QUARTERS

Team	1st	2nd	3rd	4th	Total
Missouri	0	17	3	18	38
Kentucky	14	0	7	0	21

SCORING SUMMARY

Qtr	Time	Scoring Play	V-H
1st	08:32	UK - #1 R.Davis 7 yd pass from #13 D.Leary (#16 A.Raynor kick), 9-65, 04:46	0-7
1st	02:09	UK - #13 D.Leary 13 yd rush (#16 A.Raynor kick), 9-63, 04:58	0-14
2nd	11:38	MIZZOU - #17 M.Johnson 39 yd pass from #93 L.Bauer (#92 H.Mevis kick), 6-64, 03:12	7-14
2nd	04:44	MIZZOU - #92 H.Mevis 25 yd FG, 13-56, 04:55	10-14
2nd	00:15	MIZZOU - #1 T.Wease 18 yd pass from #12 B.Cook (#92 H.Mevis kick), 8-53, 01:25	17-14
3rd	11:54	MIZZOU - #92 H.Mevis 31 yd FG, 6-17, 02:53	20-14
3rd	03:39	UK - #5 A.Brown-Stephens 4 yd pass from #13 D.Leary (#16 A.Raynor kick), 7-71, 03:31	20-21
4th	14:14	MIZZOU - #12 B.Cook 1 yd rush (#7 C.Schrader rush), 9-70, 04:16	28-21
4th	11:07	MIZZOU - #7 C.Schrader 19 yd rush (#92 H.Mevis kick), 3-34, 00:57	35-21
4th	03:17	MIZZOU - #92 H.Mevis 29 yd FG, 4-4, 00:58	38-21

TIME DETAILS

Kickoff time: 07:39 PM End of Game: 11:12 PM Total elapsed: 03:33

OFFICIALS

Referee: Daniel Gautreaux Umpire: Russ Pulley Linesman: Jake Weatherford Line judge: Jeremiah Harris Back judge: Dax Hill Field judge: Jay Brown Side judge: Glen Fucik Center judge: Andy Faust Replay Official: Mitchell Wilkens

WEATHER

Weather: Cloudy 55 F Wind: North West 9 mph





FULL GAME

MISSOURI

RUSHING	No.	Gain	Loss	Net	TD	Lg	Avg
Cody Schrader	20	76	5	71	1	19	3.6
Brady Cook	10	47	7	40	1	25	4.0
Nathaniel Peat	4	11	3	8	0	5	2.0
Luther Burden	1	6	0	6	0	6	6.0
ТЕАМ	3	0	7	-7	0	0	-2.3
Totals:	38	140	22	118	2	25	3.1

PASSING			C-A	-I	Yds	TD	Lo	ng	Sack
Brady Cook			19-2	9-1	167	1	2	22	1
Luke Bauer			1-1-	-0	39	1	3	39	0
	Tot	als:	20-3	0-1	206	2	3	39	1
RECEIVING		-	TAR	No.	Yard	s Y/	AC	TD	Long
Theo Wease			7	6	58	2	0	1	18
Brett Norfleet			4	4	40	2	8	0	22
Cody Schrader			6	3	15	1	5	0	9
Marquis Johnson			2	2	44	1	4	1	39
Mookie Cooper			2	2	29	1	8	0	17
Luther Burden			5	2	15		5	0	9
Nathaniel Peat			2	1	5	:	2	0	5
Mekhi Miller			1	0	0	(C	0	0
	Tot	als:	29	20	206	1	02	2	39
PUNTING		-	No.	Yds	Avg	Lo	ng	In20	ТВ
Luke Bauer			3	115	38.3	3	9	0	0
	Tot	als:	3	115	38.3	3	9	0	0
RETURNS		Pun	t		Kicko	ff		Inter	cept
	No	Yds	Lg	No	Yds	Lg	No	Yd	s Lg
Sidney Williams	1	10	10	0	0	0	0	0	0
Marquis Johnson	0	0	0	2	54	30	0	0	0
Marcus Clarke	0	0	0	0	0	0	1	0	0
Kris Abrams-Draine	0	0	0	0	0	0	1	6	6
Totals:	1	10	10	2	54	30	2	6	6

FIELD GOALS	Qtr	Time	D	st	Res	sult
Harrison Mevis	2nd	04:44	2	25	GO	OD
Harrison Mevis	3rd	11:54	3	1	GO	OD
Harrison Mevis	3rd	07:10	4	6	BLOC	CKED
Harrison Mevis	4th	03:17	2	9	GO	OD
KICKOFFS	No.	Yard	s .	Avg	тв	OB
Harrison Mevis	8	451	ł	56.4	2	0
ALL-PURPOSE	Rush	Dave	1/2			T
	nusii	Rcv	KR	PR	IR	Total
Marquis Johnson	0	нсv 44	КН 54	РК 0	1 R 0	98
		1			1	
Marquis Johnson	0	44	54	0	0	98

FUMBLES

Missouri - None

Kentucky - Devin Leary 2-0, Barion Brown 1-1

KENTUCKY

RUSHING	N	lo.	Gain	Loss	Net	TD	Lg	Avg
Ray Davis	2	20	131	3	128	0	17	6.4
Demie Sumo-Karngbaye		1	28	0	28	0	28	28.0
Barion Brown		1	17	0	17	0	17	17.0
Izayah Cummings		1	5	0	5	0	5	5.0
Devin Leary		8	37	34	3	1	19	0.4
Jeremy Flax		0	0	2	-2	0	0	0.0
Total	s: 3	31	218	39	179	1	28	5.8
PASSING		C	-A-I	Yds	TD	Lor	ng	Sack
Devin Leary		14	-27-2	120	2	31		4
Tot	als:	14	-27-2	120	2	31	1	4

RECEIVING			TAR	No.	Yards	YA	C	TD	Long
Barion Brown			7	3	18	1	3	0	12
Demie Sumo-Karngbaye			3	3	13	7	7	0	7
Jordan Dingle			2	2	32	1	8	0	31
Tayvion Robinson			2	2	21	1	0	0	12
Ray Davis			3	2	11	2	2	1	7
Dane Key			3	1	21	1	6	0	21
Anthony Brown-Stephens			5	1	4	ę)	1	4
Josh Kattus			2	0	0	0)	0	0
	Tot	als:	27	14	120	7	5	2	31
PUNTING			No.	Yds	Avg	Lor	ng	In20	ТВ
Wilson Berry			5	190	38.0	5	5	0	0
	Tot	als:	5	190	38.0	5	5	0	0
RETURNS		Pun	t	I	Kickoff		I	nter	cept
	No	Yds	Lg	No	Yds	Lg	No	Yd	s Lg
Tayvion Robinson	0	0	0	3	30	14	0	0	0
Deone Walker	0	0	0	1	24	24	0	0	0
Demie Sumo-Karngbaye	0	0	0	1	33	33	0	0	0
Barion Brown	0	0	0	1	16	16	0	0	0
Maxwell Hairston	0	0	0	0	0	0	1	0	0
Totals:	0	0	0	6	103	33	1	0	0
FIELD GOALS			Qtr	T	ime	Dis	st	Re	esult

KICKOFFS	No.	Yard	s	Avg	тв	OB
Chance Poore	4	201		50.2	0	0
ALL-PURPOSE	Rush	Rcv	KR	PR	IR	Total
Ray Davis	128	11	0	0	0	139
Demie Sumo-Karngbaye	28	13	33	0	0	74
Barion Brown	17	18	16	0	0	51
Tayvion Robinson	0	21	30	0	0	51





Rushing613Passing105Penalty42NET YARDS RUSHING118179Rushing Attempts3831Average Per Rush3.15.8Rushing Touchdowns21Yards Gained Rushing140218Yards Lost Rushing206120Completions-Attempts-Int20-30-114-27-2Average Per Completion10.38.6Passing Touchdowns22TOTAL OFFENSE YARDS324299Total offense plays6858Average Gain Per Play4.85.2Fumbles: Number-Lost1-03-1	FULL GAME	MIZZOU	UK																																																																																												
Passing105Pready42NET YARDS RUSHING118173Rushing Altempts3631Average Per Rush3.15.8Yards Gaind Rushing21Yards Gaind Rushing2031Yards Gaind Rushing2032Yards Gaind Rushing20.30-114.27-2Completions-Attempts-Int20.30-114.27-2Xaverage Per Xattempt6.84.4Average Per Xattempt6.94.4Average Per Completion10.36.8Yaverage Per Xattempt3.24299Total OFFENSE YARDS32.4299Total OFFENSE YARDS6.83.6Vaerage Vari Kattempt6.83.6Vaerage Vari Kattempt6.83.6Vaerage Vari Kattempt6.83.6Partitis: Number Vatt1.43.1Partitis: Number Vattempt6.83.6Vaerage Vari Kattempt6.83.6Vaerage Vari Kattempt6.83.6Vaerage Vari Kattem6.83.6Vaerage Vari Kattem6.83.6Vaerage Vari Kattem00Startem Vari Kattem7.23.2Vaerage Vari Kattem </td <td>FIRST DOWNS</td> <td>20</td> <td>20</td>	FIRST DOWNS	20	20																																																																																												
Pendp*42NET YARDS RUSHING118179Rakting Altempts3931Average Per Fush3.15.8Rushing Touchdows21Yards Galene Rushing140218Yards Lota Rushing2239NET YARDS PASSING208100Completions - Hurshing2939NET YARDS PASSING208120Completions - Hurshing6.94.4Average Per Completion10.38.6Pasing Touchdowis2.22TOTAL OFFENSE YARDS3242.9TOTAL OFFENSE YARDS3.45.2TOTAL OFFENSE YARDS3.45.2Pasing Touchdowis1.03.1Paralities: Number-Lost1.03.1Paralities: Number-Lost1.03.1Paralities: Number-Stards6.651.41.22PUNTS-YARDS3.1155.190Average Park Per Purt38.33.80Net Yards Per Purt38.33.60Net Yards Per Purt38.33.60Insida 2000011.0So' Yards01Touchbacks20Paralitis:1.1000.0Net Yards Per Kolort5.641.00Paralitis:3.1001.00Paralitis:3.1001.00Paralitis:1.1000.0Paralitis:2.420Average Per Fotum0.00.0Net Yar	Rushing	6	13																																																																																												
Net Yangs Rushing Attempts118179Bushing Attempts36315.8Bashing Touchdoors211Yards Gaind Rushing201821Yards Gaind Rushing203016Yards Gaind Rushing203016Competitions-Attemptis-Int20.30-114.27-2Average Per Kattemptis-Int0.306.6Average Per Completion0.36.6Passing Touchdows22TotAL OFFENSE YARDS324229Tatal offere plays6.66.8Average Gain Per Play4.85.2Tatal offere plays6.6514.122Purter-VARDS3-115.190Average Gain Per Play3.8.33.8Varage Vards00Start Per Put38.33.8Insidae 2000Start Per Put38.45.2Unsidae Per Nath3.83.8Natrage Yards Per Nath3.83.8Natrage Yards Per Nath3.83.8Natrage Yards Per Nath3.63.4Start Per Nather Yards00Start Per Nath3.63.2Natrage Per Nath3.83.8Natrage Per Nath3.63.2Natrage Yards Per Nath3.63.2Natrage Yards Per Nath3.63.2Natrage Per Nath3.63.2Natrage Per Nath3.63.2Natrage Per Nather Nather Per Nather3.6	Passing	10	5																																																																																												
Bashing Attempts3891Average Per Rush3.15.8Average Per Rushing10218Yards Galiene Rushing12039Vards Uost Rushing2239NET VARDS PASSING20.60120Completions-Attempts-Int20.30-114.27-2Average Per Attempts6.94.4Average Per Completions222Total Offerens Ety RADS324293Total Offerens Ety RADS324293Total offerens plays6858Average Per Completion1.05.1Penalties: Number-Yards66514-122PUNTS-VARDS31155.190Average Per Completion38.338.0Net Yards Per Punt38.338.0Net Yards Per Punt38.338.0Inside 2000So' Kards01Touchbacks20Net Yards Per Punt38.338.0Net Yards Per Punt38.338.0Net Yards Per Kickoff57.452.2Verads Per Kickoff37.232.2Touchbacks20Punt Yards00Purt returns: Number-Yards-TD14.0-0Punt Teuturns: Number-Yards-TD24.5461.03Average Per Rush00Paic Catch Yards00Paic Catch Yards00Paic Catch Yards00Paic Catch Yards00Paic Catch Y		4	2																																																																																												
Average Per Funch3.15.8Rushing Touchdowns21Yands Gained Rushing2018Yands Calta Rushing2039Completions Attempts-Int2061120Completions Attempts-Int2030-114.272Average Per Attempt6.94.44Average Per Attempt6.94.44Average Per Attempt0.92Total OFFENSE YARDS324299Total OFFENSE YARDS324299Total OFFENSE YARDS34452Purters: Number Lot1031Purters: Number Lot1031Purters: Number Attempt38338.0Average Gain Per Play38338.0Average Yards Per Purt38.338.0Nationación00Purters: Number Yards00Average Yards Per Purt38.338.0Nationación20Average Yards Per Kickoff54.514.201Average Yards Per Kickoff54.514.201Average Yards Per Kickoff54.514.201Average Per Rum110.00.0Average Per Rum10.00.0Average Per Rum10.00.0Average Per Rum10.00.0Kickoff Arads00Pari Catch Yards24.00.0Average Per Rum10.00.0Kickoff Arads00Pari Catch Yards00 <trr>Pari Catch Yards0</trr>	NET YARDS RUSHING	118	179																																																																																												
Rushing Touchdowns21Yards Lost Rushing140218Yards Lost Rushing2239NET YARDS PASSING20.60100Completions-NitherInst-Int20.30-114.27.2Average Per Attempt6.94.4Average Per Completion10.38.6Passing Touchdowns22TOTAL OFFENSE YARDS364299Total offense plays6888Average Cain Per Play4.85.2PUNTS-YARDS31155.190Average Vards Per Punt38.336New Yards Per Punt38.336Inside 2000Solv Yards01Touchbacks01New Yards Per Punt38.336Inside 2000Solv Yards01Touchbacks01New Yards Per Kickoff56.450.2Net Yards Per Kickoff7232.2Touchbacks00Part returns: Number Yards TD24.0Average Per Return10.00.0Kickoff TO24.010.0New Yards00Part returns: Number Yards TD24.010.0Ner Garbards00Ner Garbards00<	Rushing Attempts	38	31																																																																																												
Rushing Touchdowns21Yards Gland Rushing140218Yards Cland Rushing2239NET YARDS PASSING20.30-11427-2Average PC Attempt6.94.4Average PC Attempt6.94.4Average PC Attempt6.94.4Average PC Attempt6.94.4Average PC Attempt6.94.4Average PC Attempt6.88.6Passing Touchdowns22.9Total Offenes Pays6.88.6Average PC Attempt4.85.2Total offenes Pays6.88.6Average Yands Per Pay4.85.2Total offenes Pays6.85.15Average Yands Per Pay8.8.33.80Net Yards Per Punt88.33.80Net Yards Per Punt88.33.6Touchbacks00Part Schoff2.00Far Catch2.00Average Yands Per Kickoff5.21.15Average Yands Per Kickoff5.45.2Northads2.001.15Average Per Rotun7.23.22Touchbacks2.001.15Average Per Rotun7.07.2Northads Per Kickoff3.163.00Northads Per Rotun0.00.0Average Per Rotun0.00.0Average Per Rotun0.00.0Average Per Rotun0.00.0Rocotards Per Rotun0.00.0 </td <td></td> <td>3.1</td> <td>5.8</td>		3.1	5.8																																																																																												
Yards Last Reshing140218Yards Last Reshing206120Completions-Attempti		2	1																																																																																												
NET VARDS PASSING206120Completions Attempts Int2030-11427-2Average PArtempt6.94.4Average Partempt10.38.6Passing Touchdowns22TOTAL OFFENSE VARDS24.4299Total offense plays6858.4Average Cair Iper Play4.85.2Pumber-Lost1-03-1Pumber-Lost6.6514-122Pumber-Lost Per Play38.338.0Average Cair Iper Play38.338.0Average Vards Per Punt38.336Inside 2000Nut Yards Per Punt38.336Inside 2000Sol- Yards65.450.2Nut Yards Per Kickoff56.450.2Nut Yards Per Kickoff56.450.2	Yards Gained Rushing	140	218																																																																																												
NET VARDS PASSING206120Completions-Attempt6.94.4Average Per Attempt6.94.4Average Per Completion10.38.6Passing Touchdowns22TOTAL OFFENSE VARDS32.4299Total offense plays6.858Average Cain Per Play4.85.2Funbles: Number-Lost1-03-1Panaltes: Number-Lost6.614-12Puntrs-VARDS3-1155-190Average Cain Per Play3.8.336Inside 2000Nu Yards Per Punt38.336Inside 2000So Yards2.60Fair catch20Fair catch56.450.2Nu Yards Per Kickoff56.450.2Nu Yards Per Kickoff51.440.0Nu Yards Per Kickoff56.450.2Nu Yards Per Kickoff56.450.2Nu Yards Per Kickoff51.440.0Average Per Feltum10.00.4Average Per Feltum61.653.6Nu Yards Per Stritt61.6 <td>Yards Lost Rushing</td> <td>22</td> <td>39</td>	Yards Lost Rushing	22	39																																																																																												
Average Per Atment6.94.4Average Per Completion10.38.6Passing Touchdowns22TOTAL OFFENSE YARDS324299Total offense plays8.85.2Fundes: Number-Lost1-03.1Punters: Number-Lost6.61.4Punters: Number Yards6.61.4Punters: Number Yards38.33.6Inside RP Punt38.33.6Nexrage Yards PP Punt38.33.6Nexrage Yards PP Punt38.33.6Inside Z00050- Yards0050- Yards00S0- Yards00Pair cathon2.20Vert Yards Per Kickoff56.450.2Net Yards Per Kickoff56.450.2Net Yards Per Kickoff7.23.2Touchbacks20Pair cathon1.10-00.0Net Yards Per Kickoff0.1Punt returns: Number-Yards-TD1.10-00.0Average Per Return27.01.72Fair Cathon Yards00Fundie Returns: Number Yds-TD0.000.0Kickoff returns: Number Yds-TD0.000.0Functiones: Number Yds-TD0.000.0Fundie Returns: Number Yds-TD0.000.0Fundie Returns: Number Yds-TD0.000.0Fundie Returns: Number Yds-TD0.000.0Fundie Returns: Number Yds-TD0.000.0Fundie Retur	NET YARDS PASSING	206	120																																																																																												
Average Per Atompt6.94.4Average Per Completion10.38.6Passing Touchdowns22TOTAL OFFENSE YARDS324299Total offense plays8.65.2Fumbles: Number-Lost1.03.1Puntis: Number-Lost6.651.4122Puntis: Number-Yards38.33.6Nevrage Yards Per Punt38.33.6Nevrage Yards Per Punt38.33.6Nevrage Yards Per Punt38.33.6Net Yards Per Punt3.8.33.6Touchbacks0010.00Ser Yards00Ser Yards2.00VertYards Per Kickoff56.450.2Net Yards Per Kickoff56.450.2Net Yards Per Kickoff56.450.2Net Yards Per Kickoff7.23.2Touchbacks20Pair catch Yards00.0Net Yards Per Kickoff0.00.0Punt returns: Number-Yards-TD1.10-00.0Average Per Return2.7.01.72Functopaire: Number Yds-TD0.400.0Functopaire: Number Yds-TD0.00.0Functopaire: Number Yds-TD0.00.0Functopaire: Number Yds-TD0.00.0Functopaire: Number Yds-TD0.00.0Functopaire: Number Yds-TD0.00.0Functopaire: Number Yds-TD0.00.0Functopaire: Number Yds-TD0.00.0<	Completions-Attempts-Int	20-30-1	14-27-2																																																																																												
Average Par Completion10.38.6Passing Touchdowns22Passing Touchdowns22Total OFFENSE YARDS324299Total OFFENSE YARDS6858Average Gan Per Play4.852Fumbles: Number-Lost1-03-1Penatites: Number-Yards6-6514-122PUNTS-YARDS31155190Average Vards Per Punt38.338.0Net Yards Per Punt38.336Inside 200050- Yards01Touchbacks00Fair catch20Fair catch20Fair catch Yards37.232.2Touchbacks018Punt returns: Number Yards TD254-06-103.0Average Yards Per Kickoff56.450.2Touchbacks018Punt returns: Number Yds-TD254-06-103.0Average Per Return1.10.00.0Kickoff returns: Number Yds-TD254-06-103.0Average Per Return31.0728.53Interceptions: Number Yds-TD264.03-0Punt Betturns: Number Yds-TD6635.2Ard Quarter30.3252.83rd Quarter36.336Touchbacks6635.5Ard Duarter4.635.2Ard Quarter3.635.5Ard Quarter3.635.5Furth Dev Conversions1.10.1Field Zont		6.9	4.4																																																																																												
Passing Touchdowns22TOTAL OFFENSE YARDS324299TOtal offense plays6852Average Gain Per Play4.85.2Fumbles: Number-Lost66514.122PUNTSYARDS3.1155.190Average Yards Per Punt38.336Navdag Vards Per Punt38.336Insida 2001Sverage Yards Per Punt38.336Insida 2001Sverage Yards Per Punt38.336Insida 2001Sverage Yards Per Punt38.336Insida 2001Sverage Yards Per Kickoff3.20Average Yards Per Kickoff3.20Average Yards Per Kickoff3.222Touchbacks20Pair catch20Average Per Kickoff3.232Net Yards Per Kickoff3.232Net Yards Per Kickoff3.100.0Average Per Return1.10-00-0-0Average Per Return27.017.2Functens: Number Yds-TD0.400.0Kickoff returns: Number Yds-TD0.400.0Kickoff returns: Number Yds-TD0.4161.0Functencious Yards000Possession Time0.00.03.5Sid Quarter0.00.00.0Sid Quarter0.00.00.0Auerage Per Return0.10.10.1Functenp		10.3	8.6																																																																																												
Total offense Plays324299Total offense plays6858Average Gan Per Play4.85.2Fumbles: Number-Lot1-03-1Ponthise: Number Yards65514-122PUNTS-YARDS3-1155.190Average Yards Per Punt38.338.0Net Yards Per Punt38.336Inside 200050+ Yards01Touchbacks00Fair catch20KICKOFF-YARDS64514.201Average Yards Per Kickoff56450.2Net Yards Per Kickoff56450.2Vards Per Kickoff56450.2Net Yards Per Kickoff66450.2Net Yards Per Kickoff56450.2Net Yards Per Kickoff56450.2Net Yards Per Kickoff56450.2Net Yards Per Return10.00.0Fair Catch Yards018Punt returns: Number-Yds-TD2-54-06-103-0Average Per Return10.00.0Kickoff Per Rutin0.00Possession Time31.0728:531st Quarter09.0665:82rid Quarter09.0665:83rid Quarter08:1106:49Tird-Down Conversions643-51st Quarter363-51st Quarter363-51st Quarter363-51st Quarter363-51st Quarter36		2	2																																																																																												
Average Gain Per Play4.85.2Functes: Number/Vards1-03-1Punttes: Number/Yards66514-122PUNTS-VARDS31-1155-190Average Yards Per Punt38.338.0Net Yards Per Punt38.336Touchbacks0050- Yards01Touchbacks00Fair catch20KCKOFF-VARDS4514201Average Yards Per Kickoff56.450.2Net Yards Per Kickoff56.450.2Net Yards Per Kickoff37.232.2Touchbacks018Punt returns: Number Yards-TD1-10-00-0Average Per Return10.00.0Vardag Per Return10.00.0Kickoff Part Mark20Vardag Per Return26-017.2Interceptions: Number Yads-TD26-01-00Average Per Return31.0728.53Interceptions: Number Yads-TD0.00Possesion Time31.0728.53Ist Quarter09.0665.84Arbiquer Ards0.9164.93Third Down Conversions61451.2Fair Cabol3-63-5Touchdowns3-63-5Touchdowns3-63-5Touchdowns3-63-5Touchdowns3-63-5Touchdowns3-63-5Touchdowns3-63-5Touchdowns3-63-5	TOTAL OFFENSE YARDS	324	299																																																																																												
Average Gain Per Play4.85.2Functes: Number/Vards1-03-1Punttes: Number/Yards66514-122PUNTS-VARDS31-1155-190Average Yards Per Punt38.338.0Net Yards Per Punt38.336Touchbacks0050- Yards01Touchbacks00Fair catch20KCKOFF-VARDS4514201Average Yards Per Kickoff56.450.2Net Yards Per Kickoff56.450.2Net Yards Per Kickoff37.232.2Touchbacks018Punt returns: Number Yards-TD1-10-00-0Average Per Return10.00.0Vardag Per Return10.00.0Kickoff Part Mark20Vardag Per Return26-017.2Interceptions: Number Yads-TD26-01-00Average Per Return31.0728.53Interceptions: Number Yads-TD0.00Possesion Time31.0728.53Ist Quarter09.0665.84Arbiquer Ards0.9164.93Third Down Conversions61451.2Fair Cabol3-63-5Touchdowns3-63-5Touchdowns3-63-5Touchdowns3-63-5Touchdowns3-63-5Touchdowns3-63-5Touchdowns3-63-5Touchdowns3-63-5	Total offense plays	68																																																																																													
Fundbes: Number-Lost1.03.1Penaltis: Number-Yards66514.122PUNTS-YARds63.1155.190Average Yards Per Punt38.338.0Net Yards Per Punt38.336Inside 200050+ Yards01Touchbacks00Fair catch20Average Yards Per Kickoff56.450.2Net Yards Per Kickoff37.232.2Touchbacks20Fair Catch Yards08Purt Per Kickoff37.232.2Touchbacks20Fair Catch Yards08Purt returns: Number-Yards-TD1-10-00-0Average Per Return10.00.0Kickoff returns: Number-Yards-TD2-54-06-103-0Average Per Return0.00Average Per Return0.00Netselaneous Yards00Pascesion Time31.0728:531st Quarter09:63265:283rd Quarter09:63265:283rd Quarter09:63265:244th Quarter663-5Field Zone Sconce-Schances6-63-5Field Zone Sconce-Schances6-63-5Field Goals3-33-32ht Schwersions1-16-6Sacks By: Number-Yards3-66-5Field Goals3-33-3Onthomes3-66-5Field Goals5-40-0 </td <td></td> <td></td> <td>5.2</td>			5.2																																																																																												
PURTS-YARDS3-1155-190Average Yards Per Punt38.3360Inside 200050+ Yards01Touchbacks01Touchbacks20Fair catch20Net Yards Per Kickoff37.232.2Touchbacks20Net Yards Per Kickoff37.232.2Touchbacks20Punt returns: Number Yards-TD1-10.00.0Average Per Return1.0.00.0Average Per Return1.0.00.0Kickoff Per Kickoff2.401.00Average Per Return1.0.00.0Average Per Return1.0.00.0Kickoff Per Return2.601.00Average Per Return2.601.00Kickoff Part2.601.00Average Per Return31.072.853Interceptions: Number-Yds-TD2.600.54Kickoff Per Return31.072.8531st Quater0.00.542nd Quater0.00.541st Quater0.610.554th Quater6.613.51Third-Douroversions6.643.51Touchborn Sorversions6.643.51Touchborn Sorversions6.643.51Touchborn Sorversions6.643.51Touchborn Sorversions6.643.51Touchborn Sorversions6.643.51Touchbornes Sorvers-Chances6.643.51Touchb	Fumbles: Number-Lost		3-1																																																																																												
PURTS-YARDS3-1155-190Average Yards Per Punt38.3360Inside 200050+ Yards01Touchbacks01Touchbacks20Fair catch20Net Yards Per Kickoff37.232.2Touchbacks20Net Yards Per Kickoff37.232.2Touchbacks20Punt returns: Number Yards-TD1-10.00.0Average Per Return1.0.00.0Average Per Return1.0.00.0Kickoff Per Kickoff2.401.00Average Per Return1.0.00.0Average Per Return1.0.00.0Kickoff Per Return2.601.00Average Per Return2.601.00Kickoff Part2.601.00Average Per Return31.072.853Interceptions: Number-Yds-TD2.600.54Kickoff Per Return31.072.8531st Quater0.00.542nd Quater0.00.541st Quater0.610.554th Quater6.613.51Third-Douroversions6.643.51Touchborn Sorversions6.643.51Touchborn Sorversions6.643.51Touchborn Sorversions6.643.51Touchborn Sorversions6.643.51Touchborn Sorversions6.643.51Touchbornes Sorvers-Chances6.643.51Touchb	Penalties: Number-Yards	6-65	14-122																																																																																												
Average Yards Per Punt 38.3 38.0 Net Yards Per Punt 38.3 36 Inside 20 0 0 50+ Yards 0 1 Touchbacks 0 0 Fair catch 2 0 KICKOFF-VARDS 8-451 4-201 Average Yards Per Klohff 56.4 50.2 Net Yards Per Klohff 37.2 32.2 Touchbacks 2 0 Fair Catch Yards 0 18 Punt returns: Number-Yards-TD 10.0 0.0 Klokfer Heturn 10.0 0.0 Klokfer Heturns: Number-Yds-TD 2-6-0 1-0-0 Functe per Return 10.0 0.0 Klokfer Heturns: Number-Yds-TD 0-0-0 0-0 Functe per Return 10.0 0.0 Functe per Seturn 10.0 0.0 Functe per Return 10.0 0.0 Functe per Return 10.0 0.0 Functe per Seturn 0.0 0.0 <t< td=""><td></td><td></td><td></td></t<>																																																																																															
Net Yards Per Punt 38.3 36 Inside 20 0 0 50+ Yards 0 0 50+ Yards 0 0 Fair Catch 2 0 KCKOFF-YARDS 8451 4-201 Average Yards Per Kickoff 37.2 32.2 Touchbacks 0 0 Pair Catch Yards 0 18 Pair Catch Yards 0 0 Pair Catch Yards 0 18 Punt returns: Number-Yards-TD 1-10-0 0-0-0 Average Per Return 10.0 0.0 Average Per Return 27.0 17.2 Interceptions: Number-Yds-TD 2-6.0 1-0.0 Fumble Returns: Number-Yds-TD 2-6.0 1-0.0 Kiscolf returns: Number-Yds-TD 2-6.0 0 Miscolaneous Yards 0 0 Possession Time 31:07 28:53 1st Quarter 93:20 52:24 3rd Quarter 99:06 55:4 Huid Quar																																																																																															
Inside 20 0 0 50+ Yards 0 1 Touchbacks 0 0 Fair catch 2 0 KICKOFF-YARDS 8-451 4-201 Average Yards Per Kickoff 56.4 50.2 Net Yards Per Kickoff 37.2 32.2 Touchbacks 2 0 Fair Catch Yards 0 18 Punt returns: Number-Yards-TD 1-10-0 0-0-0 Average Per Return 10.0 0.0 Kickoff returns: Number-Yds-TD 2-54-0 6-103-0 Average Per Return 27.0 17.2 Interceptions: Number-Yds-TD 2-60 1-00 Functereutins: Number-Yds-TD 0-00 0 Postession Time 31.07 28:53 1st Quarter 09.32 05:28 3rd Quarter 09:06 05:54 4th Quarter 09:06 05:54 Fuit-Down Conversions 1-1 0-1 Fuel Down Conversions 1-1 0-1																																																																																															
50+ Yards01Touchbacks00Fair catch20KCKOFF-YARDS8-4514-201Average Yards Per Kickoff56.450.2Net Yards Per Kickoff37.232.2Touchbacks20Fair Catch Yards018Punt returns: Number-Yards-TD1-10-00-00Average Per Return10.00.0Kickoff frums: Number-Yds-TD25-406-103-0Average Per Return27.017.2Interceptions: Number-Yds-TD26-601-00Punt returns: Number-Yds-TD0-000Nocealizaneous Yards00Possession Time31.0728.531st Quarter09:0605.544th Quarter09:0605.544th Quarter09:0605.54Fourth-Down Conversions1-10-1Red-Zone Scores-Chances6-63.5Touchdowns3-63.6Sacks By: Number-Yards3-60.5Sacks By: Number-Yards4-291.3PAT Kicks3.33.32HS Conversions1-10-0Field Goals3-40.0																																																																																															
Touchbacks 0 0 Fair catch 2 0 KICKOFF-YARDS 8451 4-201 Average Yards Per Kickoff 56.4 50.2 Net Yards Per Kickoff 37.2 32.2 Touchbacks 2 0 Fair Catch Yards 0 18 Punt returns: Number-Yards-TD 1-10-0 0-0-0 Average Per Return 10.0 0.0 Kickoff returns: Number-Yds-TD 2-54-0 6-103-0 Average Per Return 2-6-0 1-0-0 Fundergetions: Number-Yds-TD 2-6-0 1-0-0 Fundergetions: Number-Yds-TD 2-6-0 1-0-0 Fundergetions: Number-Yds-TD 0-0-0 0 Fundergetion: Number-Yds-TD 0-0-0 0 Soutergetion: Number-Yds-TD 0-01 0 <td></td> <td></td> <td></td>																																																																																															
Fair catch 2 0 KICKOFF-YARDS 84451 4201 Average Yards Per Kickoff 56.4 50.2 Net Yards Per Kickoff 37.2 32.2 Touchbacks 2 0 Fair Catch Yards 0 18 Punt returns: Number-Yards-TD 1.10.0 0.0 Kickoff returns: Number-Yds-TD 2.54-0 6.103-0 Average Per Return 27.0 17.2 Interceptions: Number-Yds-TD 2.64.0 1-0.0 Funder Returns: Number-Yds-TD 0.00 0.0 Funder Returns: Number-Yds-TD 0.00 0 Ist Quarter 0.91.00 0.61.4 2.52.8 3rd Quarter 0.92.00 0.52.8 3.5 Touchdowrs 6.																																																																																															
KICKOFF-YARDS 8-451 4-201 Average Yards Per Kickoff 56.4 50.2 Net Yards Per Kickoff 37.2 32.2 Douchbacks 2 0 Fair Catch Yards 0 18 Punt retums: Number-Yards-TD 1-10-0 0-0-0 Average Per Retum 10.0 0.0 Average Per Retum 27.0 17.2 Interceptions: Number-Yds-TD 2-6-0 1-0-0 Average Per Retum 0 0 0 Miscellaneous Yards 0 0 0 Punterceptions: Number-Yds-TD 2-6-0 1-0-0 Huscellaneous Yards 0 0 0 Possession Time 31:07 28:53 31:07 28:53 1st Quarter 09:06 05:54 44:01 44:01 Pourt-Down Conversions 6-14 5-12 51:2 Fourth-Down Conversions 6-6 3-5 55 Yards Quarter 09:06 0.55 3-5 Field goals <td< td=""><td></td><td></td><td></td></td<>																																																																																															
Average Yards Per Kickoff 56.4 50.2 Net Yards Per Kickoff 37.2 32.2 Touchbacks 2 0 Fair Catch Yards 0 18 Punt returns: Number-Yards-TD 1-10-0 0-0-0 Average Per Return 10.0 0.0 Kickoff returns: Number-Yds-TD 2-54-0 6-103-0 Average Per Return 27.0 17.2 Interceptions: Number-Yds-TD 2-6-0 1-0-0 Fumble Returns: Number-Yds-TD 0-0.0 0 Possession Time 31:07 28:53 1st Quarter 09:06 05:54 4th Quarter 09:06 05:54 4th Quarter 08:11 06:49 Third-Down Conversions 6-14 5-12 Feed-Zone Scores-Chances 6-6 3-5 Touchdowns 3-6 0-5 Sacks By: Number-Yards 4-29 1-3 PAT Kicks 3-3 3-3 Zield Goals 3-4 0-0																																																																																															
Net Yards Per Kickoff 37.2 32.2 Touchbacks 2 0 Fair Catch Yards 0 18 Punt returns: Number-Yards-TD 1-10-0 0-0-0 Average Per Return 10.0 0.0 Kickoff returns: Number-Yds-TD 2-54-0 6-103-0 Average Per Return 27.0 17.2 Interceptions: Number-Yds-TD 2-60 1-0-0 Fumble Returns: Number-Yds-TD 0-0-0 0 Fumble Returns: Number-Yds-TD 0-0-0 0 Possession Time 31:07 28:53 1st Quarter 09:32 05:28 2nd Quarter 09:06 05:54 4th Quarter 08:11 06:49 Third-Down Conversions 6-14 5-12 Fourth-Down Conversions 6-6 3-5 Touchdowns 3-6 0-5 Sacks By: Number-Yards 3-6 0-5 Sacks By: Number-Yards 3-3 3-3 PAT Kicks 3-3 3-3 21bi Cooresrions																																																																																															
Touchbacks 2 0 Fair Catch Yards 0 18 Punt returns: Number-Yards-TD 1-10-0 0-0-0 Average Per Return 10.0 0.0 Kickoff returns: Number-Yds-TD 2-54-0 6-103-0 Average Per Return 27.0 17.2 Interceptions: Number-Yds-TD 2-6-0 1-0-0 Fumble Returns: Number-Yds-TD 0-0-0 0 Stocker Stratures 0 0 0 Possession Time 31:07 28:53 31:07 28:53 1st Quarter 09:06 05:54 41 04:18 10:42 2nd Quarter 09:06 05:54 41 04:18 51:2 Youndowns 6-6 3-5 35 35 35 35 35 35 35 35 35 35 35 35 35 35 35 36 3-5 35 35 36 35 36 35 36 36 36 36 36 <	-																																																																																														
Fair Catch Yards 0 18 Punt retums: Number-Yads-TD 1-10-0 0-0-0 Average Per Retum 10.0 0.0 Kickoff retums: Number-Yds-TD 254-0 6-103-0 Average Per Retum 254-0 6-103-0 Interceptions: Number-Yds-TD 2-6-0 1-0-0 Interceptions: Number-Yds-TD 0-0-0 0 Fumble Returms: Number-Yds-TD 0-0-0 0 Miscellaneous Yards 0 0 0 Possession Time 31:07 28:53 28:53 1st Quarter 09:06 05:28 37:3 2nd Quarter 09:06 05:54 4th 1hird-Down Conversions 6-14 5-12 Fourth-Down Conversions 6-6 3-5 Touchdowns 3-6 3-5 Field goals 3-6 3-5 Sacks By: Number-Yards 3-3 3-3 2Pt Kicks 3-3 3-3 2Pt Kicks 3-3 3-3																																																																																															
Punt returns: Number-Yards-TD 1-10-0 0-00 Average Per Return 10.0 0.0 Kickoff returns: Number-Yds-TD 254-0 6-103-0 Average Per Return 27.0 17.2 Interceptions: Number-Yds-TD 26-0 1-0.0 Fumble Returns: Number-Yds-TD 0-0-0 0 Miscellaneous Yards 0 0 0 Possession Time 31:07 28:53 1 1st Quarter 04:18 10:42 2 2nd Quarter 09:32 05:28 3 3rd Quarter 08:11 06:49 1 Third-Down Conversions 6-14 5-12 Fourth-Down Conversions 1-1 0-1 Red-Zone Scores-Chances 6-6 3-5 Touchdowns 3-6 3-5 Field goals 3-6 3-5 Stick Sby: Number-Yards 1-3 0-1 PAT Kicks 3-3 3-3 2Pts Conversions 1-1 0-0 <tr td=""> 1-1 0-0 <td></td><td></td><td></td></tr> <tr><td>Average Per Return 10.0 0.0 Kickoff returns: Number-Yds-TD 2-54-0 6-103-0 Average Per Return 27.0 17.2 Interceptions: Number-Yds-TD 2-6-0 1-0-0 Fumble Returns: Number-Yds-TD 0-0-0 0-0-0 Fumble Returns: Number-Yds-TD 0-0-0 0 Fumble Returns: Number-Yds-TD 0-0-0 0 Miscellaneous Yards 0 0 0 Possession Time 31:07 28:53 28:53 1st Quarter 09:32 05:28 37:34 3rd Quarter 09:06 05:54 36:49 4th Quarter 08:11 06:49 36:49 Third-Down Conversions 6-6 3-5 36:49 Fueld poals 3-6 3-5 36:49 36:49 36:49 Field goals 3-6 3-5 36:49 36:41 36:41 36:41 36:41 36:41 36:41 36:41 36:41 36:41 36:41 36:41 36:41 36:41 36:41</td><td></td><td></td><td></td></tr> <tr><td>Kickof 2-54-0 6-103-0 Average Per Retum 27.0 17.2 Interceptions: Number-Yds-TD 2-6-0 1-0-0 Fumble Retums: Number-Yds-TD 0-0-0 0-0-0 Miscellaneous Yards 0 0 Possession Time 31:07 28:53 1st Quarter 09:32 05:28 3rd Quarter 09:06 05:54 4th Quarter 08:11 06:49 Third-Down Conversions 6-14 5-12 Fourth-Down Conversions 1-1 0-1 Red-Zone Scores-Chances 6-6 3-5 Field goals 3-6 0-5 Sacks By: Number-Yards 4-29 1-3 PAT Kicks 3-3 3-3 2Pts Conversions 1-1 0-0</td><td></td><td></td><td></td></tr> <tr><td>Average Per Return 27.0 17.2 Interceptions: Number-Yds-TD 2-6-0 1-0-0 Fumble Returns: Number-Yds-TD 0-0-0 0-0-0 Miscellaneous Yards 0 0 0 Possession Time 31:07 28:53 28:53 1st Quarter 09:32 05:28 37:00 2nd Quarter 09:06 05:54 0 4th Quarter 09:06 05:54 0 1hird-Down Conversions 6-14 5-12 0 Fourth-Down Conversions 1-1 0-1 0 Red-Zone Scores-Chances 6-6 3-5 0 Field goals 3-6 0-5 3 3-3 PAT Kicks 3-3 3-3 3-3 2Pts Conversions 1-1 0-0 0</td><td></td><td></td><td></td></tr> <tr><td>Interceptions: Number-Yds-TD 26-0 1-0.0 Fumble Returns: Number-Yds-TD 0-0-0 0 Miscellaneous Yards 0 0 Possession Time 31:07 28:53 1st Quarter 04:18 10:42 2nd Quarter 09:32 05:28 3rd Quarter 09:06 05:54 4th Quarter 08:11 06:49 1hird-Down Conversions 6-14 5-12 Fourth-Down Conversions 6-64 3-5 Touchdowns 3-6 3-5 Field goals 3-6 3-5 Sacks By: Number-Yards 4-29 1-3 PAT Kicks 3-3 3-3 2Pts Conversions 1-1 0-0</td><td></td><td></td><td></td></tr> <tr><td>Fumble Returns: Number-Yds-TD 0-0-0 0-0-0 Miscellaneous Yards 0 0 0 Possession Time 31:07 28:53 28:53 1st Quarter 04:18 10:42 20 2nd Quarter 09:06 05:28 05:28 3rd Quarter 09:06 05:54 06:49 4th Quarter 08:11 06:49 06:49 Third-Down Conversions 6-14 5-12 06:49 Fourth-Down Conversions 1-1 0-1 0-1 Red-Zone Scores-Chances 6-6 3-5 0 0 Touchdowns 3-6 3-5 0</td><td></td><td></td><td></td></tr> <tr><td>Miscellaneous Yards 0 0 Possession Time 31:07 28:53 1st Quarter 04:18 10:42 2nd Quarter 09:32 05:28 3rd Quarter 09:06 05:54 4th Quarter 08:11 06:49 Third-Down Conversions 6-14 5-12 Fourth-Down Conversions 1-1 0-1 Red-Zone Scores-Chances 6-6 3-5 Touchdowns 3-6 3-5 Field goals 3-6 0-5 Sacks By: Number-Yards 4-29 1-3 PAT Kicks 3-3 3-3 2Pts Conversions 1-1 0-0 Field Goals 3-4 0-0</td><td></td><td></td><td></td></tr> <tr><td>Possession Time 31:07 28:53 1st Quarter 04:18 10:42 2nd Quarter 09:32 05:28 3rd Quarter 09:06 05:54 4th Quarter 08:11 06:49 Third-Down Conversions 6-14 5-12 Fourth-Down Conversions 1-1 0-1 Red-Zone Scores-Chances 6-6 3-5 Touchdowns 3-6 3-5 Field goals 3-6 0-5 Sacks By: Number-Yards 4-29 1-3 PAT Kicks 3-3 3-3 2Pts Conversions 1-1 0-0 Field Goals 3-4 0-0</td><td></td><td></td><td></td></tr> <tr><td>1st Quarter 04:18 10:42 2nd Quarter 09:32 05:28 3rd Quarter 09:06 05:54 4th Quarter 08:11 06:49 Third-Down Conversions 6-14 5-12 Fouth-Down Conversions 1-1 0-1 Red-Zone Scores-Chances 6-6 3-5 Touchdowns 3-6 3-5 Field goals 3-6 0-5 Sacks By: Number-Yards 4-29 1-3 PAT Kicks 3-3 3-3 2Pts Conversions 1-1 0-0 Field Goals 3-4 0-0</td><td></td><td></td><td></td></tr> <tr><td>2nd Quarter 09:32 05:28 3rd Quarter 09:06 05:54 4th Quarter 08:11 06:49 Third-Down Conversions 6-14 5-12 Fourth-Down Conversions 1-1 0-1 Red-Zone Scores-Chances 6-6 3-5 Touchdowns 3-6 3-5 Field goals 3-6 0-5 Sacks By: Number-Yards 3-3 3-3 PAT Kicks 3-3 3-3 2Pts Conversions 1-1 0-0 Field Goals 3-4 0-0</td><td></td><td></td><td></td></tr> <tr><td>3rd Quarter 09:06 05:54 4th Quarter 08:11 06:49 Third-Down Conversions 6-14 5-12 Fourth-Down Conversions 1-1 0-1 Red-Zone Scores-Chances 6-6 3-5 Touchdowns 3-6 3-5 Field goals 3-6 0-5 Sacks By: Number-Yards 4-29 1-3 PAT Kicks 3-3 3-3 2Pts Conversions 1-1 0-0 Field Goals 3-4 0-0</td><td></td><td></td><td></td></tr> <tr><td>4th Quarter 08:11 06:49 Third-Down Conversions 6-14 5-12 Fourth-Down Conversions 1-1 0-1 Red-Zone Scores-Chances 6-6 3-5 Touchdowns 3-6 3-5 Field goals 3-6 0-5 Sacks By: Number-Yards 4-29 1-3 PAT Kicks 3-3 3-3 2Pts Conversions 1-1 0-0 Field Goals 3-4 0-0</td><td></td><td></td><td></td></tr> <tr><td>Third-Down Conversions 6-14 5-12 Fourth-Down Conversions 1-1 0-1 Red-Zone Scores-Chances 6-6 3-5 Touchdowns 3-6 3-5 Field goals 3-6 0-5 Sacks By: Number-Yards 4-29 1-3 PAT Kicks 3-3 3-3 2Pts Conversions 1-1 0-0 Field Goals 3-4 0-0</td><td></td><td></td><td></td></tr> <tr><td>Fourth-Down Conversions1-10-1Red-Zone Scores-Chances6-63-5Touchdowns3-63-5Field goals3-60-5Sacks By: Number-Yards4-291-3PAT Kicks3-33-32Pts Conversions1-10-0Field Goals3-40-0</td><td></td><td></td><td></td></tr> <tr><td>Red-Zone Scores-Chances6-63-5Touchdowns3-63-5Field goals3-60-5Sacks By: Number-Yards4-291-3PAT Kicks3-33-32Pts Conversions1-10-0Field Goals3-40-0</td><td></td><td></td><td></td></tr> <tr><td>Touchdowns3-63-5Field goals3-60-5Sacks By: Number-Yards4-291-3PAT Kicks3-33-32Pts Conversions1-10-0Field Goals3-40-0</td><td></td><td></td><td></td></tr> <tr><td>Field goals 3-6 0-5 Sacks By: Number-Yards 4-29 1-3 PAT Kicks 3-3 3-3 2Pts Conversions 1-1 0-0 Field Goals 3-4 0-0</td><td></td><td></td><td></td></tr> <tr><td>Sacks By: Number-Yards 4-29 1-3 PAT Kicks 3-3 3-3 2Pts Conversions 1-1 0-0 Field Goals 3-4 0-0</td><td></td><td></td><td></td></tr> <tr><td>PAT Kicks 3-3 3-3 2Pts Conversions 1-1 0-0 Field Goals 3-4 0-0</td><td>-</td><td></td><td></td></tr> <tr><td>2Pts Conversions 1-1 0-0 Field Goals 3-4 0-0</td><td></td><td></td><td></td></tr> <tr><td>Field Goals 3-4 0-0</td><td></td><td></td><td></td></tr> <tr><td></td><td></td><td></td><td></td></tr> <tr><td>Points off Turnover 6 7</td><td></td><td></td><td></td></tr> <tr><td></td><td>Points off Turnover</td><td>6</td><td>1</td></tr>				Average Per Return 10.0 0.0 Kickoff returns: Number-Yds-TD 2-54-0 6-103-0 Average Per Return 27.0 17.2 Interceptions: Number-Yds-TD 2-6-0 1-0-0 Fumble Returns: Number-Yds-TD 0-0-0 0-0-0 Fumble Returns: Number-Yds-TD 0-0-0 0 Fumble Returns: Number-Yds-TD 0-0-0 0 Miscellaneous Yards 0 0 0 Possession Time 31:07 28:53 28:53 1st Quarter 09:32 05:28 37:34 3rd Quarter 09:06 05:54 36:49 4th Quarter 08:11 06:49 36:49 Third-Down Conversions 6-6 3-5 36:49 Fueld poals 3-6 3-5 36:49 36:49 36:49 Field goals 3-6 3-5 36:49 36:41 36:41 36:41 36:41 36:41 36:41 36:41 36:41 36:41 36:41 36:41 36:41 36:41 36:41				Kickof 2-54-0 6-103-0 Average Per Retum 27.0 17.2 Interceptions: Number-Yds-TD 2-6-0 1-0-0 Fumble Retums: Number-Yds-TD 0-0-0 0-0-0 Miscellaneous Yards 0 0 Possession Time 31:07 28:53 1st Quarter 09:32 05:28 3rd Quarter 09:06 05:54 4th Quarter 08:11 06:49 Third-Down Conversions 6-14 5-12 Fourth-Down Conversions 1-1 0-1 Red-Zone Scores-Chances 6-6 3-5 Field goals 3-6 0-5 Sacks By: Number-Yards 4-29 1-3 PAT Kicks 3-3 3-3 2Pts Conversions 1-1 0-0				Average Per Return 27.0 17.2 Interceptions: Number-Yds-TD 2-6-0 1-0-0 Fumble Returns: Number-Yds-TD 0-0-0 0-0-0 Miscellaneous Yards 0 0 0 Possession Time 31:07 28:53 28:53 1st Quarter 09:32 05:28 37:00 2nd Quarter 09:06 05:54 0 4th Quarter 09:06 05:54 0 1hird-Down Conversions 6-14 5-12 0 Fourth-Down Conversions 1-1 0-1 0 Red-Zone Scores-Chances 6-6 3-5 0 Field goals 3-6 0-5 3 3-3 PAT Kicks 3-3 3-3 3-3 2Pts Conversions 1-1 0-0 0				Interceptions: Number-Yds-TD 26-0 1-0.0 Fumble Returns: Number-Yds-TD 0-0-0 0 Miscellaneous Yards 0 0 Possession Time 31:07 28:53 1st Quarter 04:18 10:42 2nd Quarter 09:32 05:28 3rd Quarter 09:06 05:54 4th Quarter 08:11 06:49 1hird-Down Conversions 6-14 5-12 Fourth-Down Conversions 6-64 3-5 Touchdowns 3-6 3-5 Field goals 3-6 3-5 Sacks By: Number-Yards 4-29 1-3 PAT Kicks 3-3 3-3 2Pts Conversions 1-1 0-0				Fumble Returns: Number-Yds-TD 0-0-0 0-0-0 Miscellaneous Yards 0 0 0 Possession Time 31:07 28:53 28:53 1st Quarter 04:18 10:42 20 2nd Quarter 09:06 05:28 05:28 3rd Quarter 09:06 05:54 06:49 4th Quarter 08:11 06:49 06:49 Third-Down Conversions 6-14 5-12 06:49 Fourth-Down Conversions 1-1 0-1 0-1 Red-Zone Scores-Chances 6-6 3-5 0 0 Touchdowns 3-6 3-5 0				Miscellaneous Yards 0 0 Possession Time 31:07 28:53 1st Quarter 04:18 10:42 2nd Quarter 09:32 05:28 3rd Quarter 09:06 05:54 4th Quarter 08:11 06:49 Third-Down Conversions 6-14 5-12 Fourth-Down Conversions 1-1 0-1 Red-Zone Scores-Chances 6-6 3-5 Touchdowns 3-6 3-5 Field goals 3-6 0-5 Sacks By: Number-Yards 4-29 1-3 PAT Kicks 3-3 3-3 2Pts Conversions 1-1 0-0 Field Goals 3-4 0-0				Possession Time 31:07 28:53 1st Quarter 04:18 10:42 2nd Quarter 09:32 05:28 3rd Quarter 09:06 05:54 4th Quarter 08:11 06:49 Third-Down Conversions 6-14 5-12 Fourth-Down Conversions 1-1 0-1 Red-Zone Scores-Chances 6-6 3-5 Touchdowns 3-6 3-5 Field goals 3-6 0-5 Sacks By: Number-Yards 4-29 1-3 PAT Kicks 3-3 3-3 2Pts Conversions 1-1 0-0 Field Goals 3-4 0-0				1st Quarter 04:18 10:42 2nd Quarter 09:32 05:28 3rd Quarter 09:06 05:54 4th Quarter 08:11 06:49 Third-Down Conversions 6-14 5-12 Fouth-Down Conversions 1-1 0-1 Red-Zone Scores-Chances 6-6 3-5 Touchdowns 3-6 3-5 Field goals 3-6 0-5 Sacks By: Number-Yards 4-29 1-3 PAT Kicks 3-3 3-3 2Pts Conversions 1-1 0-0 Field Goals 3-4 0-0				2nd Quarter 09:32 05:28 3rd Quarter 09:06 05:54 4th Quarter 08:11 06:49 Third-Down Conversions 6-14 5-12 Fourth-Down Conversions 1-1 0-1 Red-Zone Scores-Chances 6-6 3-5 Touchdowns 3-6 3-5 Field goals 3-6 0-5 Sacks By: Number-Yards 3-3 3-3 PAT Kicks 3-3 3-3 2Pts Conversions 1-1 0-0 Field Goals 3-4 0-0				3rd Quarter 09:06 05:54 4th Quarter 08:11 06:49 Third-Down Conversions 6-14 5-12 Fourth-Down Conversions 1-1 0-1 Red-Zone Scores-Chances 6-6 3-5 Touchdowns 3-6 3-5 Field goals 3-6 0-5 Sacks By: Number-Yards 4-29 1-3 PAT Kicks 3-3 3-3 2Pts Conversions 1-1 0-0 Field Goals 3-4 0-0				4th Quarter 08:11 06:49 Third-Down Conversions 6-14 5-12 Fourth-Down Conversions 1-1 0-1 Red-Zone Scores-Chances 6-6 3-5 Touchdowns 3-6 3-5 Field goals 3-6 0-5 Sacks By: Number-Yards 4-29 1-3 PAT Kicks 3-3 3-3 2Pts Conversions 1-1 0-0 Field Goals 3-4 0-0				Third-Down Conversions 6-14 5-12 Fourth-Down Conversions 1-1 0-1 Red-Zone Scores-Chances 6-6 3-5 Touchdowns 3-6 3-5 Field goals 3-6 0-5 Sacks By: Number-Yards 4-29 1-3 PAT Kicks 3-3 3-3 2Pts Conversions 1-1 0-0 Field Goals 3-4 0-0				Fourth-Down Conversions1-10-1Red-Zone Scores-Chances6-63-5Touchdowns3-63-5Field goals3-60-5Sacks By: Number-Yards4-291-3PAT Kicks3-33-32Pts Conversions1-10-0Field Goals3-40-0				Red-Zone Scores-Chances6-63-5Touchdowns3-63-5Field goals3-60-5Sacks By: Number-Yards4-291-3PAT Kicks3-33-32Pts Conversions1-10-0Field Goals3-40-0				Touchdowns3-63-5Field goals3-60-5Sacks By: Number-Yards4-291-3PAT Kicks3-33-32Pts Conversions1-10-0Field Goals3-40-0				Field goals 3-6 0-5 Sacks By: Number-Yards 4-29 1-3 PAT Kicks 3-3 3-3 2Pts Conversions 1-1 0-0 Field Goals 3-4 0-0				Sacks By: Number-Yards 4-29 1-3 PAT Kicks 3-3 3-3 2Pts Conversions 1-1 0-0 Field Goals 3-4 0-0				PAT Kicks 3-3 3-3 2Pts Conversions 1-1 0-0 Field Goals 3-4 0-0	-			2Pts Conversions 1-1 0-0 Field Goals 3-4 0-0				Field Goals 3-4 0-0								Points off Turnover 6 7					Points off Turnover	6	1
Average Per Return 10.0 0.0 Kickoff returns: Number-Yds-TD 2-54-0 6-103-0 Average Per Return 27.0 17.2 Interceptions: Number-Yds-TD 2-6-0 1-0-0 Fumble Returns: Number-Yds-TD 0-0-0 0-0-0 Fumble Returns: Number-Yds-TD 0-0-0 0 Fumble Returns: Number-Yds-TD 0-0-0 0 Miscellaneous Yards 0 0 0 Possession Time 31:07 28:53 28:53 1st Quarter 09:32 05:28 37:34 3rd Quarter 09:06 05:54 36:49 4th Quarter 08:11 06:49 36:49 Third-Down Conversions 6-6 3-5 36:49 Fueld poals 3-6 3-5 36:49 36:49 36:49 Field goals 3-6 3-5 36:49 36:41 36:41 36:41 36:41 36:41 36:41 36:41 36:41 36:41 36:41 36:41 36:41 36:41 36:41																																																																																															
Kickof 2-54-0 6-103-0 Average Per Retum 27.0 17.2 Interceptions: Number-Yds-TD 2-6-0 1-0-0 Fumble Retums: Number-Yds-TD 0-0-0 0-0-0 Miscellaneous Yards 0 0 Possession Time 31:07 28:53 1st Quarter 09:32 05:28 3rd Quarter 09:06 05:54 4th Quarter 08:11 06:49 Third-Down Conversions 6-14 5-12 Fourth-Down Conversions 1-1 0-1 Red-Zone Scores-Chances 6-6 3-5 Field goals 3-6 0-5 Sacks By: Number-Yards 4-29 1-3 PAT Kicks 3-3 3-3 2Pts Conversions 1-1 0-0																																																																																															
Average Per Return 27.0 17.2 Interceptions: Number-Yds-TD 2-6-0 1-0-0 Fumble Returns: Number-Yds-TD 0-0-0 0-0-0 Miscellaneous Yards 0 0 0 Possession Time 31:07 28:53 28:53 1st Quarter 09:32 05:28 37:00 2nd Quarter 09:06 05:54 0 4th Quarter 09:06 05:54 0 1hird-Down Conversions 6-14 5-12 0 Fourth-Down Conversions 1-1 0-1 0 Red-Zone Scores-Chances 6-6 3-5 0 Field goals 3-6 0-5 3 3-3 PAT Kicks 3-3 3-3 3-3 2Pts Conversions 1-1 0-0 0																																																																																															
Interceptions: Number-Yds-TD 26-0 1-0.0 Fumble Returns: Number-Yds-TD 0-0-0 0 Miscellaneous Yards 0 0 Possession Time 31:07 28:53 1st Quarter 04:18 10:42 2nd Quarter 09:32 05:28 3rd Quarter 09:06 05:54 4th Quarter 08:11 06:49 1hird-Down Conversions 6-14 5-12 Fourth-Down Conversions 6-64 3-5 Touchdowns 3-6 3-5 Field goals 3-6 3-5 Sacks By: Number-Yards 4-29 1-3 PAT Kicks 3-3 3-3 2Pts Conversions 1-1 0-0																																																																																															
Fumble Returns: Number-Yds-TD 0-0-0 0-0-0 Miscellaneous Yards 0 0 0 Possession Time 31:07 28:53 28:53 1st Quarter 04:18 10:42 20 2nd Quarter 09:06 05:28 05:28 3rd Quarter 09:06 05:54 06:49 4th Quarter 08:11 06:49 06:49 Third-Down Conversions 6-14 5-12 06:49 Fourth-Down Conversions 1-1 0-1 0-1 Red-Zone Scores-Chances 6-6 3-5 0 0 Touchdowns 3-6 3-5 0																																																																																															
Miscellaneous Yards 0 0 Possession Time 31:07 28:53 1st Quarter 04:18 10:42 2nd Quarter 09:32 05:28 3rd Quarter 09:06 05:54 4th Quarter 08:11 06:49 Third-Down Conversions 6-14 5-12 Fourth-Down Conversions 1-1 0-1 Red-Zone Scores-Chances 6-6 3-5 Touchdowns 3-6 3-5 Field goals 3-6 0-5 Sacks By: Number-Yards 4-29 1-3 PAT Kicks 3-3 3-3 2Pts Conversions 1-1 0-0 Field Goals 3-4 0-0																																																																																															
Possession Time 31:07 28:53 1st Quarter 04:18 10:42 2nd Quarter 09:32 05:28 3rd Quarter 09:06 05:54 4th Quarter 08:11 06:49 Third-Down Conversions 6-14 5-12 Fourth-Down Conversions 1-1 0-1 Red-Zone Scores-Chances 6-6 3-5 Touchdowns 3-6 3-5 Field goals 3-6 0-5 Sacks By: Number-Yards 4-29 1-3 PAT Kicks 3-3 3-3 2Pts Conversions 1-1 0-0 Field Goals 3-4 0-0																																																																																															
1st Quarter 04:18 10:42 2nd Quarter 09:32 05:28 3rd Quarter 09:06 05:54 4th Quarter 08:11 06:49 Third-Down Conversions 6-14 5-12 Fouth-Down Conversions 1-1 0-1 Red-Zone Scores-Chances 6-6 3-5 Touchdowns 3-6 3-5 Field goals 3-6 0-5 Sacks By: Number-Yards 4-29 1-3 PAT Kicks 3-3 3-3 2Pts Conversions 1-1 0-0 Field Goals 3-4 0-0																																																																																															
2nd Quarter 09:32 05:28 3rd Quarter 09:06 05:54 4th Quarter 08:11 06:49 Third-Down Conversions 6-14 5-12 Fourth-Down Conversions 1-1 0-1 Red-Zone Scores-Chances 6-6 3-5 Touchdowns 3-6 3-5 Field goals 3-6 0-5 Sacks By: Number-Yards 3-3 3-3 PAT Kicks 3-3 3-3 2Pts Conversions 1-1 0-0 Field Goals 3-4 0-0																																																																																															
3rd Quarter 09:06 05:54 4th Quarter 08:11 06:49 Third-Down Conversions 6-14 5-12 Fourth-Down Conversions 1-1 0-1 Red-Zone Scores-Chances 6-6 3-5 Touchdowns 3-6 3-5 Field goals 3-6 0-5 Sacks By: Number-Yards 4-29 1-3 PAT Kicks 3-3 3-3 2Pts Conversions 1-1 0-0 Field Goals 3-4 0-0																																																																																															
4th Quarter 08:11 06:49 Third-Down Conversions 6-14 5-12 Fourth-Down Conversions 1-1 0-1 Red-Zone Scores-Chances 6-6 3-5 Touchdowns 3-6 3-5 Field goals 3-6 0-5 Sacks By: Number-Yards 4-29 1-3 PAT Kicks 3-3 3-3 2Pts Conversions 1-1 0-0 Field Goals 3-4 0-0																																																																																															
Third-Down Conversions 6-14 5-12 Fourth-Down Conversions 1-1 0-1 Red-Zone Scores-Chances 6-6 3-5 Touchdowns 3-6 3-5 Field goals 3-6 0-5 Sacks By: Number-Yards 4-29 1-3 PAT Kicks 3-3 3-3 2Pts Conversions 1-1 0-0 Field Goals 3-4 0-0																																																																																															
Fourth-Down Conversions1-10-1Red-Zone Scores-Chances6-63-5Touchdowns3-63-5Field goals3-60-5Sacks By: Number-Yards4-291-3PAT Kicks3-33-32Pts Conversions1-10-0Field Goals3-40-0																																																																																															
Red-Zone Scores-Chances6-63-5Touchdowns3-63-5Field goals3-60-5Sacks By: Number-Yards4-291-3PAT Kicks3-33-32Pts Conversions1-10-0Field Goals3-40-0																																																																																															
Touchdowns3-63-5Field goals3-60-5Sacks By: Number-Yards4-291-3PAT Kicks3-33-32Pts Conversions1-10-0Field Goals3-40-0																																																																																															
Field goals 3-6 0-5 Sacks By: Number-Yards 4-29 1-3 PAT Kicks 3-3 3-3 2Pts Conversions 1-1 0-0 Field Goals 3-4 0-0																																																																																															
Sacks By: Number-Yards 4-29 1-3 PAT Kicks 3-3 3-3 2Pts Conversions 1-1 0-0 Field Goals 3-4 0-0																																																																																															
PAT Kicks 3-3 3-3 2Pts Conversions 1-1 0-0 Field Goals 3-4 0-0	-																																																																																														
2Pts Conversions 1-1 0-0 Field Goals 3-4 0-0																																																																																															
Field Goals 3-4 0-0																																																																																															
Points off Turnover 6 7																																																																																															
	Points off Turnover	6	1																																																																																												





FULL GAME

# Name	Solo	Ast	Total	Sacks-Yds	TFL-Yds	FF	FR-Yds	Int-Yds	BrUp	Blks	QBH
6 Darius Robinson	4	2	6	2.0-18	2.5-19	0	0-0	0-0	0	0	0
28 Joseph Charleston	5	0	5	0.0-0	0.0-0	1	0-0	0-0	0	0	1
1 Jaylon Carlies	3	2	5	0.0-0	0.0-0	0	0-0	0-0	0	0	0
3 Sidney Williams	3	2	5	0.0-0	0.0-0	0	0-0	0-0	0	0	0
4 Tre'Vez Johnson	3	1	4	0.0-0	0.0-0	0	0-0	0-0	0	0	0
8 Ty'Ron Hopper	3	1	4	0.0-0	0.0-0	0	0-0	0-0	0	0	0
15 Johnny Walker	2	1	3	1.0-1	2.0-2	0	0-0	0-0	0	0	1
12 Dreyden Norwood	1	2	3	0.0-0	0.0-0	0	1-0	0-0	0	0	0
7 Kris Abrams-Draine	0	3	3	0.0-0	0.5-1	0	0-0	1-6	1	0	0
13 Daylan Carnell	2	0	2	0.0-0	0.0-0	0	0-0	0-0	0	0	0
29 Phillip Roche	2	0	2	1.0-10	1.0-10	1	0-0	0-0	0	0	0
90 Josh Landry	2	0	2	0.0-0	0.0-0	0	0-0	0-0	0	0	0
20 Marvin Burks	1	1	2	0.0-0	0.0-0	0	0-0	0-0	0	0	0
99 Realus George Jr.	0	2	2	0.0-0	0.0-0	0	0-0	0-0	1	0	0
22 Will Norris	1	0	1	0.0-0	0.0-0	0	0-0	0-0	0	0	0
3 Luther Burden	1	0	1	0.0-0	0.0-0	0	0-0	0-0	0	0	0
17 Tyler Hibbler	1	0	1	0.0-0	0.0-0	0	0-0	0-0	0	0	0
17 Marquis Johnson	1	0	1	0.0-0	0.0-0	0	0-0	0-0	0	0	0
14 Triston Newson	0	1	1	0.0-0	0.0-0	0	0-0	0-0	0	0	0
45 Joe Moore	0	1	1	0.0-0	0.0-0	0	0-0	0-0	0	0	0
19 Marcus Clarke	0	1	1	0.0-0	0.0-0	0	0-0	1-0	0	0	0
0 Jayden Jernigan	0	0	0	0.0-0	0.0-0	0	0-0	0-0	0	0	1
Tota	als 35	20	55	4.0-29	6.0-32	2	1-0	2-6	2	0	3

KENTUCKY

#	Name		Solo	Ast	Total	Sacks-Yds	TFL-Yds	FF	FR-Yds	Int-Yds	BrUp	Blks	QBH
17	Daveren Rayner		5	5	10	0.0-0	1.0-1	0	0-0	0-0	0	0	1
54	D'Eryk Jackson		5	4	9	0.0-0	0.0-0	0	0-0	0-0	0	0	1
0	Deone Walker		6	1	7	1.0-3	4.0-7	0	0-0	0-0	0	0	1
3	Alex Afari Jr.		4	1	5	0.0-0	0.0-0	0	0-0	0-0	0	0	0
11	Zion Childress		2	3	5	0.0-0	0.0-0	0	0-0	0-0	0	0	0
13	J.J. Weaver		2	2	4	0.0-0	0.5-2	0	0-0	0-0	0	0	0
14	Ty Bryant		2	2	4	0.0-0	0.0-0	0	0-0	0-0	0	0	0
44	Martez Thrower		2	1	3	0.0-0	0.0-0	0	0-0	0-0	0	0	0
95	Jamarius Dinkins		2	1	3	0.0-0	0.0-0	0	0-0	0-0	0	0	0
23	Andru Phillips		2	1	3	0.0-0	0.0-0	0	0-0	0-0	0	0	0
31	Maxwell Hairston		2	1	3	0.0-0	0.0-0	0	0-0	1-0	0	0	0
90	Tre'vonn Rybka		1	2	3	0.0-0	0.5-2	0	0-0	0-0	0	1	0
28	Jordan Robinson		2	0	2	0.0-0	0.0-0	0	0-0	0-0	0	0	0
97	Josaih Hayes		0	2	2	0.0-0	0.5-1	0	0-0	0-0	0	0	1
45	Jase Bruner		1	0	1	0.0-0	0.0-0	0	0-0	0-0	0	0	0
6	JQ Hardaway		0	1	1	0.0-0	0.0-0	0	0-0	0-0	0	0	0
50	Darrion Henry-Young		0	1	1	0.0-0	0.5-1	0	0-0	0-0	0	0	0
7	Barion Brown		0	0	0	0.0-0	0.0-0	0	0-0	0-0	0	0	1
	Т	otals	38	28	66	1.0-3	7.0-14	0	0-0	1-0	0	1	5





MISSOURI

Pos	##	OFFENSE	Pos	##	OFFENSE
WR	1	Wease, Theo	RB	1	Davis, Ray
QB	12	Cook, Brady	QB	13	Leary, Devin
WR	3	Burden, Luther	WR	6	Key, Dane
WR	5	Cooper, Mookie	OL	68	Horsey, Kenneth
OL	55	Tollison, Connor	OL	69	Cox, Marques
RB	7	Schrader, Cody	WR	7	Brown, Barion
OL	72	Delgado, Xavier	OL	73	Ray, Dylan
OL	74	Johnson, Cam'Ron	OL	75	Cox, Eli
OL	76	Foster, Javon	OL	77	Flax, Jeremy
OL	79	Membou, Armand	TE	80	Bates, Brenden
TE	87	Norfleet, Brett	WR	9	Robinson, Tayvion
Pos	##	DEFENSE	Pos	##	DEFENSE
Pos DB	## 1	DEFENSE Carlies, Jaylon	Pos DL	## 0	DEFENSE Walker, Deone
DB	1	Carlies, Jaylon	DL	0	Walker, Deone
DB DB	1 12	Carlies, Jaylon Norwood, Dreyden	DL DB	0 11	Walker, Deone Childress, Zion
DB DB DB	1 12 13	Carlies, Jaylon Norwood, Dreyden Carnell, Daylan	DL DB LB	0 11 13	Walker, Deone Childress, Zion Weaver, J.J.
DB DB DB DL	1 12 13 15	Carlies, Jaylon Norwood, Dreyden Carnell, Daylan Walker, Johnny	DL DB LB LB	0 11 13 17	Walker, Deone Childress, Zion Weaver, J.J. Rayner, Daveren
DB DB DL DT	1 12 13 15 5	Carlies, Jaylon Norwood, Dreyden Carnell, Daylan Walker, Johnny Williams, Kristian	DL DB LB LB DB	0 11 13 17 23	Walker, Deone Childress, Zion Weaver, J.J. Rayner, Daveren Phillips, Andru
DB DB DB DL DT DL	1 12 13 15 5 6	Carlies, Jaylon Norwood, Dreyden Carnell, Daylan Walker, Johnny Williams, Kristian Robinson, Darius	DL DB LB DB DB	0 11 13 17 23 25	Walker, Deone Childress, Zion Weaver, J.J. Rayner, Daveren Phillips, Andru Lovett, Jordan
DB DB DL DT DL DB	1 12 13 15 5 6 7	Carlies, Jaylon Norwood, Dreyden Carnell, Daylan Walker, Johnny Williams, Kristian Robinson, Darius Abrams-Draine, Kris	DL DB LB DB DB DB	0 11 13 17 23 25 3	Walker, Deone Childress, Zion Weaver, J.J. Rayner, Daveren Phillips, Andru Lovett, Jordan Afari Jr., Alex
DB DB DB DL DT DL DB LB	1 12 13 15 5 6 7 8	Carlies, Jaylon Norwood, Dreyden Carnell, Daylan Walker, Johnny Williams, Kristian Robinson, Darius Abrams-Draine, Kris Hopper, Ty'Ron	DL DB LB DB DB DB DB DB	0 11 13 17 23 25 3 3 31	Walker, Deone Childress, Zion Weaver, J.J. Rayner, Daveren Phillips, Andru Lovett, Jordan Afari Jr., Alex Hairston, Maxwell

KENTUCKY

Missouri

0-Manning, Joshua, 0-Jernigan, Jayden, 10-Miller, Mekhi, 14-Newson, Triston, 16-Littlejohn, Brayshawn, 16-Blood, Daniel, 17-Johnson, Marquis, 17-Hibbler, Tyler, 19-Clarke, Marcus, 20-Burks, Marvin, 21-Gaddy, Nyles, 22-Norris, Will, 25-Wayne, Ja'Marion, 28-Charleston, Joseph, 29-Roche, Phillip, 3-Williams, Sidney, 30-Hicks, Chuck, 38-Kreh, Christopher, 39-Hayes, Caimin, 4-Johnson, Tre'Vez, 45-Moore, Joe, 49-Le Blanc, Brett, 50-Johnson, Marcellus, 59-Flint, Trey, 69-Heismeyer, Drake, 75-Walters, Mitchell, 8-Peat, Nathaniel, 80-Stephens, Tyler, 82-Muckey, Logan, 86-Harris, Jordon, 9-Houston, Demariyon, 92-Mevis, Harrison, 93-Bauer, Luke, 97-Williams, Riley, 97-Serrano, Andrew, 98-Firestone, Austin

Kentucky

0-Sumo-Karngbaye, Demie, 10-Dunn, Jantzen, 12-Poore, Chance, 14-Bryant, Ty, 16-Raynor, Alex, 24-Reed, Elijah, 28-Robinson, Jordan, 3-Crowdus, Dekel, 34-Brown, Jayvent, 42-Fearbry, Tyreese, 44-Thrower, Martez, 45-Bruner, Jase, 47-Dingle, Justice, 5-Brown-Stephens, Anthony, 50-Henry-Young, Darrion, 51-Bowles, Tanner, 56-Himebauch, Walker, 6-Hardaway, JQ, 67-Rodriguez, Paul, 74-Ford, Courtland, 8-Cummings, Izayah, 84-Kattus, Josh, 85-Dingle, Jordan, 90-Rybka, Tre'vonn, 92-Saunders, Kahlil, 93-Berry, Wilson, 95-Dinkins, Jamarius





MISSOURI

			Drive Sta	rted		Drive E	nded	C	onsumed
Team	Qtr	Spot	Time	Obtained	Spot	Time	How lost	PI - Y	ds TOP
MIZZOU	1st	MIZZOU26	14:54	Kickoff	MIZZOU2	6 13:18	Punt	3 - 0	01:36
MIZZOU		MIZZOU25	08:32	Kickoff	MIZZOU4	0 07:07	Interceptio	n 4-1	5 01:25
MIZZOU		MIZZOU35	02:09	Kickoff	MIZZOU3	6 00:58	Punt	3 - 1	01:11
MIZZOU	2nd	MIZZOU36	14:50	Punt	UK00	11:38	*TOUCHDO\	WN 6-6	4 03:12
MIZZOU		MIZZOU36	09:39	Punt	UK08	04:44	*FIELD GO	AL 13-5	6 04:55
MIZZOU		MIZZOU39	01:40	Punt	UK00	00:15	*TOUCHDO\	WN 8-5	3 01:25
MIZZOU	3rd	UK31	14:47	Fumble	UK14	11:54	*FIELD GO	AL 6-1	7 02:53
MIZZOU		MIZZOU45	09:44	Punt	UK29	07:10	Missed FC	G - 2	6 02:34
MIZZOU		MIZZOU30	03:30	Kickoff	UK00	14:14	*TOUCHDO\	WN 9-7	0 04:16
MIZZOU	4th	UK34	12:04	Punt	UK00	11:07	*TOUCHDO\	WN 3-3	4 00:57
MIZZOU		MIZZOU14	09:28	Interception	MIZZOU3	9 05:08	Punt	5 - 2	5 04:20
MIZZOU		UK16	04:15	Interception	UK12	03:17	*FIELD GO	AL 4-4	00:58
MIZZOU		MIZZOU03	01:10	Downs	MIZZOU0	2 00:00	End of hal	f 2'	01:10
Missouri		Q	1	Q2	Q3	Q4	H1	H2	Total
Time of poss	ession	04:	18	09:32	09:06	08:11	13:50	17:17	31:07
3rd down cor	versions	1-	3	4-6	1-3	0-2	5-9	1-5	6-14
Average field	l position	MIZZO	DU29	MIZZOU37	MIZZOU48	MIZZOU42	MIZZOU33	MIZZOU44	MIZZOU39
4th down cor	versions	0-	0	1-1	0-0	0-0	1-1	0-0	1-1

KENTUCKY

4th down conversions

			Drive	e Started			Drive Ende	ł	Consu	Imed
Team	Qtr	Spot	Time	Obtained	S	Spot	Time	How lost	PI - Yds	TOP
UK	1st	UK35	13:18	Punt	MIZ	ZOU00	08:32	*TOUCHDOWN	9 - 65	04:46
UK		UK37	07:07	Interception	MIZ	ZOU00	02:09	*TOUCHDOWN	9 - 63	04:58
UK		UK26	00:58	Punt	U	IK28	14:50	Punt	3 - 2	01:08
UK	2nd	UK23	11:33	Kickoff	U	IK24	09:39	Punt	3 - 1	01:54
UK		UK25	04:44	Kickoff	U	IK28	01:40	Punt	5 - 3	03:04
UK		UK31	80:00	Kickoff	U	IK39	00:00	End of half	1 - 8	00:08
UK	3rd	UK27	14:55	Kickoff	U	IK31	14:47	Fumble	1 - 4	00:08
UK		UK20	11:49	Kickoff	U	IK10	09:44	Punt	310	02:05
UK		UK29	07:10	FieldGoalMissed	MIZ	ZOU00	03:39	*TOUCHDOWN	7 - 71	03:31
UK	4th	UK25	14:14	Kickoff	U	IK13	12:04	Punt	317	02:10
UK		UK44	10:59	Kickoff	MIZ	ZOU25	09:28	Interception	4 - 31	01:31
UK		UK23	05:08	Punt	U	IK16	04:15	Interception	37	00:53
UK		UK42	03:10	Kickoff	MIZ	ZOU03	01:10	Downs	7 - 55	02:00
Kentucky	,			Q1	Q2	Q3	Q4	H1	H2	Total
Time of p	ossession			10:42	05:28	05:54	06:49	16:10	12:43	28:53
3rd down	conversio	ns		4-5	0-2	1-2	0-3	4-7	1-5	5-12
Average f	ield positi	on		UK33	UK26	UK25	UK34	UK30	UK30	UK30



0-0

0-0

0-1

0-0

0-1

0-1

0-0



			Drive Sta	arted		Drive En	ded	Consu	med
Team	Qtr	Spot	Time	Obtained	Spot	Time	How lost	PI - Yds	TOP
MIZZOU	1st	MIZZOU26	14:54	Kickoff	MIZZOU26	13:18	Punt	3 - 0	01:36
UK		UK35	13:18	Punt	MIZZOU00	08:32	*TOUCHDOWN	9 - 65	04:46
MIZZOU		MIZZOU25	08:32	Kickoff	MIZZOU40	07:07	Interception	4 - 15	01:25
UK		UK37	07:07	Interception	MIZZOU00	02:09	*TOUCHDOWN	9 - 63	04:58
MIZZOU		MIZZOU35	02:09	Kickoff	MIZZOU36	00:58	Punt	3 - 1	01:11
UK		UK26	00:58	Punt	UK28	14:50	Punt	3 - 2	01:08
MIZZOU	2nd	MIZZOU36	14:50	Punt	UK00	11:38	*TOUCHDOWN	6 - 64	03:12
UK		UK23	11:33	Kickoff	UK24	09:39	Punt	3 - 1	01:54
MIZZOU		MIZZOU36	09:39	Punt	UK08	04:44	*FIELD GOAL	13 - 56	04:55
UK		UK25	04:44	Kickoff	UK28	01:40	Punt	5 - 3	03:04
MIZZOU		MIZZOU39	01:40	Punt	UK00	00:15	*TOUCHDOWN	8 - 53	01:25
UK		UK31	00:08	Kickoff	UK39	00:00	End of half	1 - 8	00:08
UK	3rd	UK27	14:55	Kickoff	UK31	14:47	Fumble	1 - 4	00:08
MIZZOU		UK31	14:47	Fumble	UK14	11:54	*FIELD GOAL	6 - 17	02:53
UK		UK20	11:49	Kickoff	UK10	09:44	Punt	310	02:05
MIZZOU		MIZZOU45	09:44	Punt	UK29	07:10	Missed FG	6 - 26	02:34
UK		UK29	07:10	FieldGoalMissed	MIZZOU00	03:39	*TOUCHDOWN	7 - 71	03:31
MIZZOU		MIZZOU30	03:30	Kickoff	UK00	14:14	*TOUCHDOWN	9 - 70	04:16
UK	4th	UK25	14:14	Kickoff	UK13	12:04	Punt	317	02:10
MIZZOU		UK34	12:04	Punt	UK00	11:07	*TOUCHDOWN	3 - 34	00:57
UK		UK44	10:59	Kickoff	MIZZOU25	09:28	Interception	4 - 31	01:31
MIZZOU		MIZZOU14	09:28	Interception	MIZZOU39	05:08	Punt	5 - 25	04:20
UK		UK23	05:08	Punt	UK16	04:15	Interception	37	00:53
MIZZOU		UK16	04:15	Interception	UK12	03:17	*FIELD GOAL	4 - 4	00:58
UK		UK42	03:10	Kickoff	MIZZOU03	01:10	Downs	7 - 55	02:00
MIZZOU		MIZZOU03	01:10	Downs	MIZZOU02	00:00	End of half	21	01:10





1st Quarter

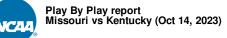
Missouri wins toss	s and will ro	ceive: LIK M	vill defend	South end		Quarter					
Missouri drive st	#12 C.Poc	ore kickoff 6				7 M.Johnso	n return 24 ya	ards to the MIZZC	0U26 (#44 M.Thr	rower).	
1-10 MIZZOU26 2-11 MIZZOU25	No Huddle No Huddle	e-Shotgun # e-Shotgun #	#7 C.Schra	der rush l	eft for 1 y	ard gain to	the MIZZOU2	26 (#17 D.Rayner			
3-10 MIZZOU26 4-10 MIZZOU26						-					
Kentucky drive s	tarts at 13	:18			3 plays,	0 yards, 01	:36				
1-10 UK35 2-5 UK40	No Huddle	e #1 R.Davis	s rush mid t1 R Davis	Idle for 5 y	ards gain	to the UK4	0 (#6 D.Robir	nson). 1 J.Carlies; #6 D.I	Robinson)		
3-2 UK43	Shotgun #	1 R.Davis r	ush left for	r 13 yards	gain to th	ne MIZZOU	44 (#13 D.Ca	rnell), out of bour	ds, 1ST DOWN.		R1
1-10 MIZZOU44 1-10 MIZZOU30	Shotgun # No Huddle DOWN.	-1 R.Davis r e-Shotgun #	tush right f #7 B.Browr	or 14 yard n rush left	is gain to for 17 yai	the MIZZO rds gain to t	030 (#28 J.Cl he MIZZOU1	harleston), out of 3 (#4 T.Johnson;	#12 D.Norwood)), 1ST	R2 R3
1-10 MIZZOU13	Shotgun # of bounds		pass com	plete shor	t left to #	0 D.Sumo-ł	Carngbaye for	7 yards to the MI	ZZOU06 (#1 J.C	Carlies), out	
	Shotgun # J.Kattus) 1	13 D.Leary 10 yards fro	m MIZZO	U01 to MI	ZŽOU11.			ay, 1ST DOWN, F		<u>o</u> (R4
1-10 MIZZOU11 3-4 MIZZOU07	#13 D.Lea							or 4 yards to the N ZZOU00 TOUCH			P5
MIZZOU03	DOWN. #16 A.Ray	nor kick att	empt good			LS: #56 W.H					
					9 plays, 6	55 yards, 04	:46				
Missouri drive st			58 yards to	the MIZZ	OU07 faiı	r catch by #	17 M.Johnsor	n at MIZZOU07.			
1-10 MIZZOU25	No Huddle D.Rayner)		#12 B.Cool	k pass cor	nplete sh	ort middle to	o #87 B.Norfle	eet for 6 yards to	the MIZZOU31 (#17	
	No Huddle	-Shotgun #						134 (#11 Z.Childre			
3-1 MIZZOU34 1-10 MIZZOU40								20U40 (#54 D.Jao 37, End Of Play.	ckson), 1ST DOV	WN.	R1
Kentucky drive s	tarts at 07	:07			4 plays, 1	15 yards, 01	:25	-			
1-10 UK37	Shotgun #	1 R.Davis r	ush left fo	r 11 yards	gain to th	ne UK48 (#	J.Carlies), 1	ST DOWN.	A (5.1		R6
1-10 UK48 1-10 MIZZOU35	No Huddle	e #8 I.Cumn	nings rush	right for 5	i yards ga	ain to the M	IZZOU30 (#2		WIN.		R7
							ed by #15 J.V 24 (#8 T.Hop	Valker. per), out of bound	ds. 1ST DOWN.		R8
1-10 MIZZOU24	Shotgun # bounds.	13 D.Leary	pass com	plete shor	t left to #	9 T.Robinso				d), out of	-
2-1 MIZZOU15 3-1 MIZZOU15	Shotgun #	1 R.Davis r	ush middle	e for 7 [°] yar	ds gain to	ey. o the MIZZO	0U08 (#8 T.H	opper) PENALTY	UK Holding (#75	5 E.Cox) 10	
3-11 MIZZOU25	Shotgun #	n MIZZOU1 13 D.Leary				to #9 T.Rob	inson for 12 y	ards to the MIZZ	OU13 (#4 T.Johr	nson), 1ST	P9
1-10 MIZZOU13	DOWN. Shotgun #	13 D.Leary	rush mido	dle for 13	/ards gair	n to the MIZ		CHDOWN, clock ()2:09, 1ST DOW	'N.	R10
MIZZOU03	#16 Å.Ray	nor kick att	empt good			LS: #56 W.H D, Kentuck					
					9 plays, 6	33 yards, 04	:58				
								s from UK35 to UI at MIZZOU35.	<50. NO PLAY.		
Missouri drive st	arts at 02:	09				-					
1-10 MIZZOU35 2-6 MIZZOU39								20039 (#95 J.Di QB hurried by #1			
3-6 MIZZOU39	No Huddle	e-Shotgun #	#12 B.Cool	k sacked f	or İoss of	3 yards to t	he MIZZOU3	6 (#0 D.Walker).	, Dinaynon		
			yards to th	ne UK26 fa		oy #9 T.Rob <i>1 yards, 01</i>	inson at UK26 :11	ō.			
Kentucky drive s 1-10 UK26			omplata d	oon riaht t	0 #7 D D-	0.000					
2-10 UK26	Shotgun #		ush middle	e for 2 yar	ds gain to	the UK28		; #14 T.Newson).			
3-8 UK28	Shotgun #	13 D.Leary	pass inco	mplete de	ep left to	#7 B.Browr	QB hurried b	by #28 J.Charlesto	on.		
Summore	Sec	Time		1st Down			nversions	Duching	Descine	Deneki	
Summary Missouri	Score 0	Poss 04:18	R 1	P >			<u>4td</u> 0-0	Rushing 6-10	Passing 1-4-1-6	Penaltie 1-15	55
Kentucky	14	10:42	8	2 (0-0	12-111	5-9-0-39	2-20	





FIRST QUARTER								MIZ	ZOU				UK		
Score									0				14		
FIRST DOWNS									1				10		
RUSHES-YARDS (NE	T)							6	-10				12-1	1	
PASSING YDS (NET)									6				39		
Passes Cmp-Att-Int								1	-4-1				5-9-	0	
TOTAL OFFENSE PL	AYS-YAF	DS						10	0-16				21-15	50	
Fumble Returns-Yards								(0-0				0-0		
Punt Returns-Yards								(0-0				0-0		
Kickoff Returns-Yards								1	-24				0-0		
Interception Returns-Y	ards							(0-0				1-0		
Punts (Number-Avg)								2-	38.5				0-0.	0	
Fumbles-Lost								()-0				0-0		
Penalties-Yards								1	-15				2-20)	
Possession Time								04	4:18				10:4	2	
Third-Down Conversion	าร							1	of 3				4 of	5	
Fourth-Down Conversion	ons							0	of 0				0 of	0	
Red-Zone Scores-Cha	nces								0-0				2-2		
	Ν	NISS	JURI						к	ENTU	СКҮ				
Rushing	No.	Gain	Loss	Net	TD	Lg	Avg	Rushing	No.	Gain	Loss	Net	TD	Lg	Avg
Cody Schrader	4	10	1	9	0	6	2.2	Ray Davis	8	71	0	71	0	17	8.9
Nathaniel Peat	1	4	0	4	0	4	4.0	Devin Leary	2	18	0	18	1	13	9.0
Brady Cook	1	0	3	-3	0	0	-3.0	Barion Brown	1	17	0	17	0	17	17.0
								Izayah Cummings	1	5	0	5	0	5	5.0
Passing	C-A-I	١	/ds T	D	Long		Sack	Passing	C-A-I	Y	ds T	D	Lon	g	Sack
Brady Cook	1-4-1		6	0	6		1	Devin Leary	5-9-0	3	39 ·		12		0
Receiving	TAR	No.	Yards	YA		ГD	Long	Receiving	TAR	No.	Yards	; Y	'AC	TD	Long
Brett Norfleet	1	1	6	2		0	6	Tayvion Robinson	2	2	21		10	0	12
Luther Burden	2	0	0	0)	0	0	Demie Sumo-Karngbay	'e 2	2	11		5	0	7
Mekhi Miller	1	0	0	0)	0	0	Ray Davis	2	1	7		0	1	7
								Dane Key	1	0	0		0	0	0
Punting	No.	Yds	Avg	Lon	g	In20	TB	Punting	No.	Yds	Avg	Lo	ng	In20	тв
Luke Bauer	2	77	38.5	39)	0	0								
Punt Returns	No.		Yards	٦	٢D	L	.ong	Punt Returns	No.		Yards		TD	L	ong
Kick Returns	No.		Yards	1	ГD	L	.ong	Kick Returns	No.		Yards		TD	L	ong
Marquis Johnson	1		24		0		24								
Tackles	UA-A	1	Total	ę	Sacks		TFL	Tackles	UA-A	۱	Total		Sacks	;	TFL
Jaylon Carlies	2-1		3		0.0		0.0	Daveren Rayner	2-1		3		0.0		1.0
Darius Robinson	1-1		2		0.0		0.0	D'Eryk Jackson	1-0		1		0.0		0.0
Dreyden Norwood	1-1		2		0.0		0.0	Deone Walker	1-0		1		1.0		1.0
Joseph Charleston	2-0		2		0.0		0.0	J.J. Weaver	0-1		1		0.0		0.0
Qtr Time Scoring F															V-H
1st 08:32 UK - #1 R		d nas	s from #1	3 D.Les	arv (#1	6 A B	avnor kick)	9-65 04:46							0-7





		2nd Quarter	
4-8	UK28	#93 W.Berry punt 36 yards to the MIZZOU36.	
Micco	ouri drive st	3 plays, 2 yards, 01:08 arts at 14:50	
		No Huddle-Shotgun #12 B.Cook pass incomplete short right to #3 L.Burden.	
		No Huddle-Shotgun #12 B.Cook rush right for 25 yards gain to the UK39 (#54 D.Jackson), out of bounds, 1ST DOWN.	R2
	UK39	PENALTY MIZZOU False Start (#74 C.Johnson) 5 yards from UK39 to UK44. NO PLAY.	
1-15	UK44	No Huddle-Shotgun #12 B.Cook rush middle for 7 yards gain to the UK37 (#11 Z.Childress).	
	UK37	No Huddle-Shotgun #7 C.Schrader rush middle for 4 yards gain to the UK33 (#97 J.Hayes; #54 D.Jackson).	
3-4	UK33	No Huddle-Shotgun Missouri rush middle for 6 yards loss to the UK39 fumbled by Missouri at UK39 recovered by	
		MIZZOU #12 B.Cook at UK39, End Of Play.	
4-10	UK39	No Huddle-Shotgun #93 L.Bauer pass complete deep left to #17 M.Johnson for 39 yards to the UK00 TOUCHDOWN,	P3
	UK03	clock 11:38, 1ST DOWN. #92 H.Mevis kick attempt good (H: #97 R.Williams, LS: #59 T.Flint).	
	0105	Missouri 7, Kentucky 14.	
		6 plays, 64 yards, 03:12	
		#92 H.Mevis kickoff 53 yards to the UK12 #9 T.Robinson return 11 yards to the UK23 (#22 W.Norris).	
		tarts at 11:33	
	UK23	#1 R.Davis rush middle for 4 yards gain to the UK27 (#99 R.George Jr.; #12 D.Norwood).	
	UK27	Shotgun #13 D.Leary pass complete short right to #0 D.Sumo-Karngbaye for 2 yards to the UK29 (#20 M.Burks).	
	UK29	PENALTY UK False Start (#6 D.Key) 5 yards from UK29 to UK24. NO PLAY.	
3-9 4-9	UK24 UK24	Shotgun #13 D.Leary pass incomplete deep left to #5 A.Brown-Stephens. #93 W.Berry punt 40 yards to the MIZZOU36, out of bounds at MIZZOU36.	
4-3	01/24	<i>3 plays, 1 yards, 01:54</i>	
Miss	ouri drive st	arts at 09:39	
		No Huddle-Shotgun #12 B.Cook pass incomplete short right to #7 C.Schrader.	
2-10	MIZZOU36	No Huddle-Shotgun #12 B.Cook pass complete short right to #1 T.Wease for 9 yards to the MIZZOU45 (#45 J.Bruner).	
3-1	MIZZOU45	No Huddle-Shotgun #7 C.Schrader rush middle for 3 yards gain to the MIZZOU48 (#54 D.Jackson), 1ST DOWN.	R4
	MIZZOU48	No Huddle-Shotgun #12 B.Cook pass complete short right to #87 B.Norfleet for 6 yards to the UK46 (#13 J.Weaver).	
	UK46	No Huddle-Shotgun #7 C.Schrader rush left for 2 yards gain to the UK44 (#54 D.Jackson; #17 D.Rayner).	
3-2	UK44	No Huddle-Shotgun #12 B.Cook pass complete short right to #1 T.Wease for 12 yards to the UK32 (#23 A.Phillips; #11	P5
1 10		Z.Childress), 1ST DOWN.	Ve
	UK32 UK17	PENALTY UK UNS: Unsportsmanlike Conduct (#11 Z.Childress) 15 yards from UK32 to UK17, 1ST DOWN. NO PLAY. No Huddle-Shotgun #12 B.Cook pass complete short right to #7 C.Schrader for 5 yards to the UK12 (#31 M.Hairston).	X6
	UK17 UK12	No Huddle-Shotgun #12 B.Cook pass incomplete short right to #7 C.Schrader QB hurried by #0 D.Walker and #7	
2 0	ORIZ	B.Brown.	
3-5	UK12	No Huddle-Shotgun #3 L.Burden rush left for 6 yards gain to the UK06 (#28 J.Robinson), out of bounds, 1ST DOWN.	R7
		(06:06) Timeout by MIZ.	
1-G	UK06	(06:06) No Huddle-Shotgun #7 C.Schrader rush middle for 1 yard gain to the UK05 (#14 T.Bryant).	
	UK05	(05:32) No Huddle-Shotgun #12 B.Cook pass incomplete short right to #1 T.Wease.	
	UK05	(05:27) No Huddle-Shotgun #12 B.Cook rush middle for 3 yards loss to the UK08 (#13 J.Weaver; #97 J.Hayes).	
4-G	UK08	#92 H.Mevis field goal attempt from 25 yards GOOD (H: #93 L.Bauer, LS: #59 T.Flint), clock 04:44. Missouri 10, Kentucky 14.	
		13 plays, 56 yards, 04:55	
		#92 H.Mevis kickoff 65 yards to the UK00. Touchback.	
Kent	ucky drive s	tarts at 04:44	
	UK25	(04:44) #1 R.Davis rush middle for 8 yards gain to the UK33 (#3 S.Williams; #45 J.Moore), out of bounds.	
	UK33	(04:01) #1 R.Davis rush middle for 6 yards gain to the UK39 (#20 M.Burks; #3 S.Williams), 1ST DOWN.	R11
	UK39	(03:27) #13 D.Leary pass complete short right to #7 B.Brown for 2 yards to the UK41 (#4 T.Johnson).	
	UK41	(02:39) #1 R.Davis rush left for 1 yard loss to the UK40 (#15 J.Walker).	
3-9	UK40	#13 D.Leary sacked for loss of 10 yards to the UK30 (#29 P.Roche), fumble by #13 D.Leary recovered by UK #77 J.Flax at UK30, #77 J.Flax for 2 yards to the UK28, End Of Play.	
		(01:47) Timeout by MIZ.	
4-21	UK28	(01:47) #93 W.Berry punt 33 yards to the MIZZOU39, out of bounds at MIZZOU39.	
7 2 1	0120	5 plays, 3 yards, 03:04	
Misse	ouri drive st	arts at 01:40	
1-10	MIZZOU39	(01:40) No Huddle-Shotgun #12 B.Cook pass complete short middle to #3 L.Burden for 6 yards to the MIZZOU45 (#3	
		À.Afarí Jr.).	
2-4	MIZZOU45	(01:21) No Huddle-Shotgun #12 B.Cook pass complete short right to #3 L.Burden for 9 yards to the UK46 (#3 A.Afari	P8
		Jr.), 1ST DOWN.	
1-10	UK46	(01:05) No Huddle-Shotgun #12 B.Cook pass complete short right to #8 N.Peat for 5 yards to the UK41 (#31	
0 F		M.Hairston), out of bounds.	
2-5 3-5	UK41 UK41	(00:59) No Huddle-Shotgun #12 B.Cook pass incomplete short right to #8 N.Peat. (00:55) No Huddle-Shotgun #12 B.Cook pass complete short left to #1 T.Wease for 8 yards to the UK33 (#28	P9
0-0	01/41	J.Robinson), out of bounds, 1ST DOWN.	гэ
1-10	UK33	(00:50) No Huddle-Shotgun #12 B.Cook rush middle for 7 yards gain to the UK26 (#54 D.Jackson).	
	UK26	(00:32) No Huddle-Shotgun #12 B.Cook pass complete short to #1 T.Wease for 0 yards to the UK26, End Of Play.	
	UK18	No Huddle-Shotgun #12 B.Cook pass complete short left to #1 T.Wease for 18 yards to the UK00 TOUCHDOWN, clock	P10
-		00:15, 1ST DOWN.	-
	UK03	#92 H.Mevis kick attempt good (H: #93 L.Bauer, LS: #59 T.Flint).	
		Missouri 17, Kentucky 14.	
		9 playa 52 yorda 01:25	

2nd Quarter

Missouri 17, Kentucky 14.

(00:15) #92 H.Mevis kickoff 58 yards to the UK07 #0 D.Walker return 24 yards to the UK31 (#3 L.Burden). Kentucky drive starts at 00:08





1-10 UK31 #1 R.Davis rush right for 8 yards gain to the UK39 (#8 T.Hopper). 1 plays, 8 yards, 00:08

		Time		1st D	owns		Conve	rsions			
Summary	Score	Poss	R	Р	Х	Т	3rd	4td	Rushing	Passing	Penalties
Missouri	17	09:32	3	5	1	9	4-6	1-1	10-46	11-16-0-117	1-5
Kentucky	0	05:28	1	0	0	1	0-2	0-0	6-13	2-3-0-4	2-20



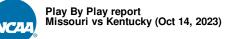


17-0

SECOND QUARTER									MIZZ	OU				UK		
Score									17					0		
FIRST DOWNS									9					1		
RUSHES-YARDS (NE	ET)								10-4	6				6-13	3	
PASSING YDS (NET))								117	7				4		
Passes Cmp-Att-Int									11-16	6-0				2-3-	0	
TOTAL OFFENSE PL	AYS-YA	RDS							26-16	63				9-1	7	
Fumble Returns-Yards	6								0-0					0-0)	
Punt Returns-Yards									0-0					0-0)	
Kickoff Returns-Yards	;								0-0					2-3	5	
Interception Returns-Y	ards								0-0					0-0)	
Punts (Number-Avg)									0-0.	0				3-36	.3	
Fumbles-Lost									1-0					1-0)	
Penalties-Yards									1-5					2-2	0	
Possession Time									09:3	2				05:2	8	
Third-Down Conversio	ns								4 of	6				0 of	2	
Fourth-Down Conversion	ions								1 of	1				0 of	0	
Red-Zone Scores-Cha	inces								2-2					0-0)	
		MISS	OURI							K	ENTU	СКҮ				
Rushing	No.	Gain	Loss	Net	TD	Lg	Avg	Rushing		No. (Gain	Loss	Net	TD	Lg	Avg
Brady Cook	4	39	3	36	0	25	9.0	Ray Davis		5	26	1	25	0	8	5.0
Cody Schrader	4	10	0	10	0	4	2.5	Jeremy Flax		0	0	2	-2	0	0	0.0
Luther Burden	1	6	0	6	0	6	6.0	Devin Leary		1	0	10	-10	0	0	-10.0
TEAM	1	0	6	-6	0	0	-6.0									
Passing	C-A	\-I	Yds	TD	Long		Sack	Passing		C-A-I	Ye	ds	TD	Lon	g	Sack
Brady Cook	10-1	5-0	78	1	18		0	Devin Leary		2-3-0	4	4	0	2		1
Luke Bauer	1-1	-0	39	1	39		0									
Receiving	TAR	No.	Yards	YA	с т	D	Long	Receiving		TAR	No.	Yar	ds	YAC	TD	Long
Theo Wease	6	5	47	17	' 1	1	18	Demie Sumo-Karngk	baye	1	1	2	2	2	0	2
Luther Burden	3	2	15	5	C)	9	Barion Brown		1	1	2	2	-3	0	2
Marquis Johnson	1	1	39	12	2 1	I	39	Anthony Brown-Step	hens	1	0	0)	0	0	0
Brett Norfleet	1	1	6	4	C)	6									
Punting	No.	Yds	Avg	Lon	g li	n20	тв	Punting		No.	Yds	Avg	L	ong	In20	тв
					-			Wilson Berry		3	109	36.3		40	0	0
Punt Returns	No.		Yards	Т	D	L	ong	Punt Returns		No.		Yards		TD	L	ong
Kick Returns	No.		Yards	т	D		ong	Kick Returns		No.		Yards		TD		_ong
	-						- 3	Deone Walker		1		24		0		24
								Tayvion Robinson		1		11		0		11
Tackles	UA	Δ	Total	S	acks		TFL	Tackles		UA-A		Total		Sacks		TFL
Marvin Burks	1-1		2		0.0		0.0	D'Eryk Jackson		3-2	-	5		0.0		0.0
Sidney Williams	0-2		2		0.0		0.0	Alex Afari Jr.		2-0		2		0.0		0.0
Dreyden Norwood	0-1		1		0.0		0.0	J.J. Weaver		1-1		2		0.0		0.5
Joe Moore	0-		1		0.0		0.0	Jordan Robinson		2-0		2		0.0		0.0
Qtr Time Scoring			1		0.0		0.0	ordan noomson		20		-		0.0		0.0 V-Н
-		lohnaci	20 1/4 55	oo from	#021	Pour	vr (#00 니 M	lovic kick) 6 64 02:10	_							
						Baue	#92 H.I	levis kick), 6-64, 03:12								7-0
2nd 04:44 MIZZOU	- #92 H.N	ievis 2	o yu FG, 1	3-56, 0	4.00											10-0

2nd 00:15 MIZZOU - #1 T.Wease 18 yd pass from #12 B.Cook (#92 H.Mevis kick), 8-53, 01:25





		Attendance:	61654
		3rd Quarter	
		#92 H.Mevis kickoff 43 yards to the UK22 #9 T.Robinson return 5 yards to the UK27 (#29 P.Roche).	
	UK27	i tarts at 14:55 Shotgun #13 D.Leary pass complete short to #7 B.Brown for 4 yards to the UK31 fumbled by #7 B.Brown at UK31 forced by #28 J.Charleston recovered by MIZZOU #12 D.Norwood at UK31, End Of Play.	
Miss	ouri drive st	arts at 14:47	
1-10	UK31 UK28	No Huddle-Shotgun #12 B.Cook rush middle for 3 yards gain to the UK28 (#0 D.Walker). No Huddle-Shotgun #12 B.Cook pass complete short left to #1 T.Wease for 11 yards to the UK17 (#3 A.Afari Jr.), out of bounds, 1ST DOWN.	P11
<u>2</u> -7	UK17 UK14 UK15 UK14	No Huddle-Shotgun #7 C.Schrader rush middle for 3 yards gain to the UK14 (#0 D.Walker). No Huddle-Shotgun #12 B.Cook rush right for 1 yard loss to the UK15, out of bounds at UK15. No Huddle-Shotgun #12 B.Cook pass complete short to #7 C.Schrader for 1 yard to the UK14 (#23 A.Phillips). #92 H.Mevis field goal attempt from 31 yards GOOD (H: #93 L.Bauer, LS: #59 T.Flint), clock 11:54.	
		Missouri 20, Kentucky 14. 6 plays, 17 yards, 02:53	
		#92 H.Mevis kickoff 59 yards to the UK06 #9 T.Robinson return 14 yards to the UK20 (#28 J.Charleston), out of	
Kont	uoku drivo o	bounds.	
	UK20	t arts at 11:49 #1 R.Davis rush right for 1 yard gain to the UK21 (#90 J.Landry).	
	0.120	(11:06) Timeout by UK.	
2-9 2-19	UK21 UK11	Shotgun #13 D.Leary pass complete short middle to #6 D.Key for 25 yards to the UK46 (#1 J.Carlies) PENALTY UK Holding (#75 E.Cox) 10 yards from UK21 to UK11. NO PLAY. Shotgun #13 D.Leary sacked for loss of 1 yard to the UK10 (#15 J.Walker).	
	UK10	Shotgun #13 D.Leary pass incomplete short middle to #5 A.Brown-Stephens.	
	UK10	#93 W.Berry punt 55 yards to the MIZZOU35 #3 S.Williams return 10 yards to the MIZZOU45 (#44 M.Thrower).	
#3 S.	Williams inju	red on the play. 3 plays, -10 yards, 02:05	
Miss	ouri drive st	arts at 09:44	
1-10 2-7		No Huddle-Shotgun #7 C.Schrader rush left for 3 yards gain to the MIZZOU48 (#0 D.Walker; #11 Z.Childress). No Huddle-Shotgun #12 B.Cook pass complete short right to #5 M.Cooper for 17 yards to the UK35 (#3 A.Afari Jr.), 1ST DOWN.	P12
2-6 3-6	UK35 UK31 UK31 UK29	No Huddle-Shotgun #7 C.Schrader rush middle for 4 yards gain to the UK31 (#17 D.Rayner). No Huddle-Shotgun #12 B.Cook pass incomplete short right QB hurried by #54 D.Jackson and #97 J.Hayes. No Huddle-Shotgun #12 B.Cook rush middle for 2 yards gain to the UK29 (#90 T.Rybka). #92 H.Mevis field goal attempt from 46 yards NO GOOD blocked by #90 T.Rybka (H: #93 L.Bauer, LS: #59 T.Flint), clock 07:10, out of bounds at UK29.	
		6 plays, 26 yards, 02:34	
	UK29	tarts at 07:10 DENALTY LIK False Start (#84, LKattue) 5 yarda from LIK20 to LIK24, NO DLAY	
	UK24 UK24	PENALTY UK False Start (#84 J.Kattus) 5 yards from UK29 to UK24. NO PLAY. #13 D.Leary pass incomplete short middle to #6 D.Key QB hurried by #0 J.Jernigan. The previous play is under review. The ruling on the field has been overturned. The pass was incomplete (OVERTURNED PLAY: #13 D.Leary pass intercepted by #7 K.Abrams-Draine at UK35, End Of Play).	
2-15	UK24	Shotgun #13 D.Leary pass complete short right to #85 J.Dingle for 1 yard to the UK25 (#99 R.George Jr.; #8	
3-14	UK25	T.Hopper). Shotgun #13 D.Leary rush right for 19 yards gain to the UK44 (#3 S.Williams), 1ST DOWN, PENALTY MIZZOU Holding 10 yards from UK44 to MIZZOU46, 1ST DOWN.	RX13
		Shotgun #1 R.Davis rush middle for 13 yards gain to the MIZZOU33 (#3 S.Williams), 1ST DOWN.	R14
		#13 D.Leary pass complete short left to #85 J.Dingle for 31 yards to the MIZZOU02 (#28 J.Charleston), 1ST DOWN.	P15
	MIZZOU04	#1 R.Davis rush middle for 2 yards loss to the MIZZOU04 (#6 D.Robinson; #7 K.Abrams-Draine). Shotgun #13 D.Leary pass complete short left to #5 A.Brown-Stephens for 4 yards to the MIZZOU00 TOUCHDOWN, clock 03:39.	
	MIZZOU03	#16 A.Raynor kick attempt good (H: #93 W.Berry, LS: #56 W.Himebauch).	
		Missouri 20, Kentucky 21. 7 plays, 71 yards, 03:31	
		#12 C.Poore kickoff 65 yards to the MIZZOU00 #17 M.Johnson return 30 yards to the MIZZOU30 (#44 M.Thrower; #6 J.Hardaway).	
		arts at 03:30 No Huddle Shatgun #10 B Cook page complete abort left to #7 C Sabradar for 0 yards to the MIZZOU 20 (#17	
1-10 2-1		No Huddle-Shotgun #12 B.Cook pass complete short left to #7 C.Schrader for 9 yards to the MIZZOU39 (#17 D.Rayner). No Huddle-Shotgun #7 C.Schrader rush middle for 1 yard loss to the MIZZOU38 (#0 D.Walker).	
3-2	MIZZOU38	No Huddle-Shotgun #12 B.Cook pass incomplete deep right to #1 T.Wease PENALTY UK Pass Interference (#23 A.Phillips) 15 yards from MIZZOU38 to UK47, 1ST DOWN. NO PLAY.	X13
	UK47 UK41	No Huddle-Shotgun #12 B.Cook pass complete short middle to #87 B.Norfleet for 6 yards to the UK41 (#17 D.Rayner). No Huddle-Shotgun #12 B.Cook pass complete short right to #17 M.Johnson for 5 yards to the UK36 (#23 A.Phillips),	P14

ιP >), 1ST DOWN. 1-10 UK36 No Huddle-Shotgun #12 B.Cook pass complete short left to #5 M.Cooper for 12 yards to the UK24 (#17 D.Rayner; #11 P15 Z.Childress), 1ST DOWN.

1-10 UK24 No Huddle-Shotgun #12 B.Cook pass complete short left to #87 B.Norfleet for 22 yards to the UK02 (#13 J.Weaver), P16 1ST DOWN. 1-G UK02

No Huddle #7 C.Schrader rush left for 1 yard loss to the UK03 (#0 D.Walker).

		Time		1st D	owns		Conve	ersions			
Summary	Score	Poss	R	Р	Х	Т	3rd	4td	Rushing	Passing	Penalties

POWERED BY genius sports

	ay By Play repo issouri vs Kent		4, 2023)							Site: Lexi Stadi	te: Oct 14, 2023 ngton, Kentucky um: Kroger Field tendance: 61654
Missouri	3	09:06	0	5	1	6	0-2	0-0	8-12	8-9-0-83	1-10
Kentucky	7	05:54	2	1	1	4	1-2	0-0	5-30	4-6-0-40	3-30



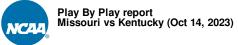


THIRD QUARTER								Ν	IIZZOU				UK		
Score									3				7		
FIRST DOWNS									6				4		
RUSHES-YARDS (NE	T)								8-12				5-30)	
PASSING YDS (NET)									83				40		
Passes Cmp-Att-Int									8-9-0				4-6-0)	
TOTAL OFFENSE PL	AYS-YAF	RDS							17-95				11-7	0	
Fumble Returns-Yards	3								0-0				0-0		
Punt Returns-Yards									1-10				0-0		
Kickoff Returns-Yards									1-30				2-19)	
Interception Returns-Y	'ards								0-0				0-0		
Punts (Number-Avg)									0-0.0				1-55.	0	
Fumbles-Lost									0-0				1-1		
Penalties-Yards									1-10				3-30)	
Possession Time									09:06				05:5	4	
Third-Down Conversio	ns								0 of 2				1 of 3	2	
Fourth-Down Conversi	ons								0 of 0				0 of	0	
Red-Zone Scores-Cha	nces								2-2				1-1		
	N	NISSC	URI							KENTU	СКҮ				
Rushing	No.	Gain	Loss	Net	TD	Lg	Avg	Rushing	No.	Gain	Loss	Net	TD	Lg	Avç
Cody Schrader	5	10	2	8	0	4	1.6	Devin Leary	2	19	1	18	0	19	9.0
Brady Cook	3	5	1	4	0	3	1.3	Ray Davis	3	14	2	12	0	13	4.0
Passing	C-A-I	Y	ds T	D	Long	1	Sack	Passing	C-A-	I Y	ds T	D	Long	g	Sack
Brady Cook	8-9-0	6	33	0	22		0	Devin Leary	4-6-0) 4	10	1	31		1
Receiving	TAR	No.	Yards	YA	C	TD	Long	Receiving	TA	R No	. Yard	s Y	AC	TD	Long
Mookie Cooper	2	2	29	18	8	0	17	Jordan Dingle	2	2	32		18	0	31
Brett Norfleet	2	2	28	22	2	0	22	Barion Brown	1	1	4		9	0	4
Cody Schrader	2	2	10	14	4	0	9	Anthony Brown-Step	hens 2	1	4		9	1	4
Theo Wease	1	1	11	3	;	0	11	Dane Key	1	0	0		0	0	0
Punting	No.	Yds	Avg	Lon	ıg	In20	тв	Punting	No.	Yds	Avg	Lor	ng	In20	тв
								Wilson Berry	1	55	55.0	55	5	0	0
Punt Returns	No.		Yards	٦	ГD	L	ong	Punt Returns	No.		Yards		TD	L	ong
Sidney Williams	1		10		0		10								
Kick Returns	No.		Yards	٦	ΓD	L	ong	Kick Returns	No.		Yards		TD	L	ong
Marquis Johnson	1		30		0		30	Tayvion Robinson	2		19		0		14
Tackles	UA-A	4	Total	5	Sacks		TFL	Tackles	UA	A	Total	:	Sacks		TFL
Joseph Charleston	3-0		3		0.0		0.0	Deone Walker	4-	1	5		0.0		2.0
Sidney Williams	2-0		2		0.0		0.0	Daveren Rayner	3-	1	4		0.0		0.0
Darius Robinson	0-1		1		0.0		0.5	Alex Afari Jr.	2-0		2		0.0		0.0
Johnny Walker	1-0		1		1.0		1.0	Andru Phillips	2-0		2		0.0		0.0
Qtr Time Scoring I	Plav														V-H



		4th Quarter	
	UK03	No Huddle #12 B.Cook rush middle for 2 yards gain to the UK01 (#17 D.Rayner; #54 D.Jackson).	
3-G	UK01 UK03	No Huddle #12 B.Cook rush right for 1 yard gain to the UK00 TOUCHDOWN, clock 14:14. #12 B.Cook pass attempt failed PENALTY UK Roughing The Passer (#92 K.Saunders) UK UNS: Unsportsmanlike	
		Conduct (#92 K.Saunders) 2 yards from UK03 to UK01. NO PLAY.	
	UK01	#7 C.Schrader rush attempt Successful. Missouri 28, Kentucky 21.	
		9 plays, 70 yards, 04:16	
Kent	ucky drive s	#92 H.Mevis kickoff 65 yards to the UK00, Touchback. tarts at 14:14	
	UK25 UK29	Shotgun #1 R.Davis rush middle for 4 yards gain to the UK29 (#6 D.Robinson). Shotgun #13 D.Leary sacked for loss of 11 yards to the UK18 (#6 D.Robinson).	
	UK18	Shotgun #13 D.Leary rush middle for 5 yards loss to the UK13 fumbled by #13 D.Leary at UK13 recovered by UK #13	
4-22	UK13	D.Leary at UK13, End Of Play. #93 W.Berry punt 26 yards to the UK39 PENALTY UK Illegal Motion (#44 M.Thrower) 5 yards from UK39 to UK34.	
		3 plays, -17 yards, 02:10	
	UK34	arts at 12:04 No Huddle-Shotgun #7 C.Schrader rush left for 0 yards to the UK34 (#14 T.Bryant; #17 D.Rayner).	
	UK34	No Huddle-Shotgun #12 B.Cook pass incomplete deep right to #1 T.Wease PENALTY UK Pass Interference (#23	X17
1-10	UK19	A.Phillips) 15 yards from UK34 to UK19, 1ST DOWN. NO PLAY. No Huddle-Shotgun #12 B.Cook pass incomplete short left to #7 C.Schrader.	
2-10	UK19	No Huddle-Shotgun #7 C.Schrader rush right for 19 yards gain to the UK00 TOUCHDOWN, clock 11:07, 1ST DOWN.	R18
	UK03	#92 H.Mevis kick attempt good (H: #93 L.Bauer, LS: #59 T.Flint). Missouri 35, Kentucky 21.	
		<i>3 plays, 34 yards, 00:57</i> #92 H.Mevis kickoff 54 yards to the UK11 #0 D.Sumo-Karngbaye return 33 yards to the UK44 (#17 T.Hibbler).	
		tarts at 10:59	
1-10	UK44	Shotgun #13 D.Leary pass complete short middle to #6 D.Key for 21 yards to the MIZZOU35 (#1 J.Carlies), 1ST DOWN.	P16
1-10	MIZZOU35	Shotgun #13 D.Leary pass incomplete deep right to #7 B.Brown PENALTY MIZZOU Pass Interference (#12 D.Norwood) 15 yards from MIZZOU35 to MIZZOU20, 1ST DOWN. NO PLAY.	X17
1-10	MIZZOU20	Shotgun #13 D.Leary pass incomplete deep left to #5 A.Brown-Stephens.	
2-10 3-5		Shotgun #1 R.Davis rush right for 5 yards gain to the MIZZOU15 (#4 T.Johnson), out of bounds. Shotgun #13 D.Leary pass incomplete short left to #9 T.Robinson PENALTY UK Holding 10 yards from MIZZOU15 to	
		MIZŽOU25. NO PLAY.	
3-15	MIZZOU25	Shotgun #13 D.Leary pass intercepted by #19 M.Clarke at MIZZOU14, End Of Play. 4 plays, 31 yards, 01:31	
		arts at 09:28	
1-10 2-6		No Huddle-Shotgun #7 C.Schrader rush left for 4 yards gain to the MIZZOU18 (#95 J.Dinkins; #54 D.Jackson). No Huddle-Shotgun #12 B.Cook pass intercepted by #11 Z.Childress at MIZZOU45, End Of Play PENALTY UK Offside	
0.1		(#0 D.Walker) 5 yards from MIZZOU18 to MIZZOU23. NO PLAY.	R19
2-1		No Huddle-Shotgun #7 C.Schrader rush middle for 12 yards gain to the MIZZOU35 (#31 M.Hairston; #14 T.Bryant), 1ST DOWN.	119
1-10	MIZZOU35	No Huddle-Shotgun #7 C.Schrader rush middle for 2 yards loss to the MIZZOU33 (#0 D.Walker). No Huddle-Shotgun #7 C.Schrader rush middle for 4 yards gain to the MIZZOU37 (#54 D.Jackson).	
3-8	MIZZOU37	No Huddle-Shotgun #7 C.Schrader rush left for 7 yards gain to the MIZZOU44 (#90 T.Rybka; #3 A.Afari Jr.).	
4-1 4-6	MIZZOU44 MIZZOU39	PENALTY MIZZOU Delay Of Game 5 yards from MIZZOU44 to MIZZOU39. NO PLAY. #93 L.Bauer punt 38 yards to the UK23 fair catch by #7 B.Brown at UK23.	
-		5 plays, 25 yards, 04:20	
	UK23	tarts at 05:08 Shotgun #13 D.Leary pass incomplete short right to #84 J.Kattus.	
2-10	UK23	Shotgun #13 D.Leary sacked for loss of 7 yards to the UK16 (#6 D.Robinson).	V10
3-17	UK16	(04:23) Shotgun #13 D.Leary pass intercepted by #7 K.Abrams-Draine at UK37 #7 K.Abrams-Draine return 6 yards to the UK31, out of bounds at UK31 PENALTY UK Personal Foul (#7 B.Brown) 15 yards from UK31 to UK16, 1ST DOWN.	X18
Miss	ouri drive st	3 plays, -7 yards, 00:53	
1-10	UK16	No Huddle-Shotgun #8 N.Peat rush left for 3 yards loss to the UK19 (#90 T.Rybka; #50 D.Henry-Young).	
2-13	UK19	No Huddle-Shotgun #8 N.Peat rush middle for 2 yards gain to the UK17 (#95 J.Dinkins). (03:26) Timeout by UK.	
3-11	UK17	No Huddle-Shotgun #8 N.Peat rush left for 5 yards gain to the UK12 (#14 T.Bryant).	
4-6	UK12	(03:19) Timeout by UK. #92 H.Mevis field goal attempt from 29 yards GOOD (H: #93 L.Bauer, LS: #59 T.Flint), clock 03:17.	
		Missouri 38, Kentucky 21.	
		<i>4 plays, 4 yards, 00:58</i> #92 H.Mevis kickoff 54 yards to the UK11 #7 B.Brown return 16 yards to the UK27 (#17 M.Johnson), out of bounds	
Kent	ucky drive s	PENALTY MIZZOU Face Mask 15 yards from UK27 to UK42. tarts at 03:10	
1-10	UK42	Shotgun #0 D.Sumo-Karngbaye rush middle for 28 yards gain to the MIZZOU30 (#13 D.Carnell), 1ST DOWN.	R19
1-10	MIZZOU30	Shotgun #13 D.Leary pass complete short left to #7 B.Brown for 12 yards to the MIZZOU18 (#7 K.Abrams-Draine; #19 M.Clarke), out of bounds, 1ST DOWN.	P20
, ·		(02:14) Timeout by MIZ.	
1-10 1-G	MIZZOU18	#1 R.Davis rush left for 10 yards gain to the MIZZOU08 (#7 K.Abrams-Draine; #1 J.Carlies), 1ST DOWN. #13 D.Leary pass incomplete short left to #7 B.Brown broken up by #7 K.Abrams-Draine.	R21
		#1 R.Davis rush middle for 1 yard gain to the MIZZOU07 (#90 J.Landry).	





3-G MIZZOU07 #13 D.Leary pass incomplete short left to #84 J.Kattus broken up by #99 R.George Jr..

4-G MIZZOU07 #13 D.Leary pass complete short left to #1 R.Davis for 4 yards to the MIZZOU03 (#3 S.Williams), out of bounds. 7 plays, 55 yards, 02:00

Missouri drive starts at 01:10

 1-10 MIZZOU03 Kneel down by #12 B.Cook at MIZZOU02 for loss of 1 yard.
 2-11 MIZZOU02 Kneel down by #12 B.Cook at MIZZOU02 for loss of 0 yards. 2 plays, -1 yards, 01:10

1st Downs Time Conversions Pass<u>ing</u> Summary Score Poss R Ρ Х т 3rd 4td Rushing Penalties Missouri 18 08:11 2 0 2 4 1-3 0-0 14-50 0-1-0-0 3-35 0 06:49 2 2 1 5 0-3 0-1 8-25 3-9-2-37 7-52 Kentucky





18-0

FOURTH QUARTER									MIZZ	OU				UK			
Score									18					0			
FIRST DOWNS						4					5						
RUSHES-YARDS (NET)								14-50					8-25				
PASSING YDS (NET)									0				37				
Passes Cmp-Att-Int									0-1-0				3-9-2				
TOTAL OFFENSE PLAYS-YARDS									15-50				17-62				
Fumble Returns-Yards									0-0)				0-0			
Punt Returns-Yards								0-0					0-0				
Kickoff Returns-Yards								0-0					2-49				
Interception Returns-Y	ards								2-6	;				0-0			
Punts (Number-Avg)									1-38.0					1-26.0			
Fumbles-Lost									0-0					1-0			
Penalties-Yards									3-3					7-52			
Possession Time									08:1				06:49				
Third-Down Conversions								1 of				0 of 3					
Fourth-Down Conversion	-								0 of	-				0 of 1			
Red-Zone Scores-Cha									2-2					0-2			
		MISSO	าแย								ENTUC	יאי		02			
Rushing	No.	Gain	Loss	Net	TD I	Lg	Avg	Rushing		No.	Gain	Loss	Net	TD	Lg	Avg	
Cody Schrader	7	46	2	44		- 3 19	6.3	Demie Sumo	-Karnobave	1	28	0	28	0	28	28.0	
Nathaniel Peat	3	7	3	4		5	1.3	Ray Davis	J	4	20	0	20	0	10	5.0	
Brady Cook	2	3	0	3	-	2	1.5	Devin Leary		3	0	23	-23	0	0	-7.7	
TEAM	2	0	1	-1		0	-0.5			•	•			•	•		
Passing	C-A-I	-	/ds T	D	Long	· ·	Sack	Passing		C-A-I	Yd	s TC)	Long		Sack	
Brady Cook	0-1-0		0	0	0		0	Devin Leary		3-9-2	37	0		21		2	
Receiving	TAR	No.	Yards	YA	с тр		Long	Receiving		TAR	No.	Yards	Y	AC	TD	Long	
Cody Schrader	1	0	0	0	0		0	Dane Key		1	1	21	1	6	0	21	
								Barion Brow	n	3	1	12	7	7	0	12	
								Ray Davis		1	1	4	2	2	0	4	
								Anthony Bro	wn-Stephens	2	0	0	()	0	0	
Punting	No.	Yds	Avg	Lon	a In2	20	тв	Punting		No.	Yds	Avg	Long	u c	In20	тв	
Luke Bauer	1	38	38.0	38	<u>с</u>		0	Wilson Berry	,	1	26	26.0	26	,	0	0	
Punt Returns N			Yards	Т	D	Lo	ng	Punt Return		No.	Y	ards	т	D	L	ong	
Kick Returns	No.		Yards	т	D		ng	Kick Return	s	No.		Yards	٦	D		ong	
	-					-	3	Demie Sumo	-Karnobave	1		33		0		33	
								Barion Brow	• •	1		16		0		16	
Tackles	UA-A	UA-A Total		Sacks		TFL			Tackles				Total Sacl				
Darius Robinson 3-0			3		2.0		2.0	D'Eryk Jacks	son	1-2		3		0.0		0.0	
Jaylon Carlies	1-1		2		0.0		0.0	Ty Bryant		1-2		3		0.0		0.0	
Kris Abrams-Draine	0-2		2		0.0		0.0	Daveren Ray	ner	0-2		2		0.0		0.0	
Daylan Carnell	1-0		1		0.0		0.0	Jamarius Dir		1-1		2		0.0		0.0	
Qtr Time Scoring F			·					e antando Bi				_				V-H	
4th 14:14 MIZZOU -		nok 1 v	/d rush (#	7 C. Sak	arader rur	sh) (9-70 04.	16								8-0	
4th 11:07 MIZZOU -			•			,										15-0	
	#1 0.30				1.10120151	NUCK)	, 5-54, 00									10-0	

4th 03:17 MIZZOU - #92 H.Mevis 29 yd FG, 4-4, 00:58

