

### SCORE BY QUARTERS

Team	1st	2nd	3rd	4th	Total
Wyoming	0	14	0	0	14
UNLV	21	0	7	6	34

## SCORING SUMMARY

Qtr	Time	Scoring Play	V-H
1st	12:52	UNLV - #1 J.Maiava 10 yd rush (#18 J.Pizano kick), 3-70, 00:21	0-7
1st	08:47	UNLV - #1 J.Maiava 1 yd rush (#18 J.Pizano kick), 7-29, 02:55	0-14
1st	04:22	UNLV - #22 J.Thomas 7 yd rush (#18 J.Pizano kick), 7-67, 03:14	0-21
2nd	14:09	WYO - #6 A.Peasley 32 yd rush (#46 J.Hoyland kick), 3-53, 01:47	7-21
2nd	02:58	WYO - #11 W.Wieland 1 yd rush (#46 J.Hoyland kick), 11-51, 06:07	14-21
3rd	02:46	UNLV - #19 K.Ballungay 5 yd pass from #1 J.Maiava (#18 J.Pizano kick), 13-70, 06:18	14-28
4th	07:41	UNLV - #18 J.Pizano 39 yd FG, 12-45, 06:25	14-31
4th	00:47	UNLV - #18 J.Pizano 43 yd FG, 10-28, 05:50	14-34

#### TIME DETAILS

Kickoff time: 07:46 PM End of Game: 10:52 PM Total elapsed: 03:05

#### OFFICIALS

Referee: Jonathan Noli Umpire: Rod Tucker Linesman: Rob Marks Line judge: Jack Kuntz Back judge: Brian Wirfel Field judge: Toreland Smith Side judge: Duane Moku Center judge: Jace Carlson Replay Official: Clair Gausman

## WEATHER

Indoor 57 F





## FULL GAME

### WYOMING

RUSHING	No.	Gain	Loss	Net	TD	Lg	Avg
Andrew Peasley	14	88	19	69	1	32	4.9
Harrison Waylee	8	29	0	29	0	7	3.6
Sam Scott	8	23	3	20	0	8	2.5
Wyatt Wieland	2	5	0	5	1	4	2.5
Will Pelissier	1	0	2	-2	0	0	-2.0
Totals:	33	145	24	121	2	32	3.7

PASSING			C-A	-1	Yds	TD	L	ong	Sack
Andrew Peasley			11-2	2-1	144	0		32	3
Evan Svoboda			4-6	-0	32	0		19	0
	Tot	als:	15-2	8-1	176	0		32	3
RECEIVING			TAR	No.	Yard	s١	AC	TD	Long
Wyatt Wieland			6	5	72		48	0	28
Treyton Welch			3	3	50		37	0	32
Will Pelissier			5	2	15		1	0	8
Sam Scott			5	2	6		3	0	5
John Michael Gyllenborg			1	1	28		26	0	28
Ayir Asante			3	1	6		0	0	6
Harrison Waylee			1	1	-1		4	0	0
Gunner Gentry			1	0	0		0	0	0
Colin O'Brien			1	0	0		0	0	0
Ryan Marquez			2	0	0		0	0	0
	Tot	als:	28	15	176		119	0	32
PUNTING			No.	Yds	Avg	Ľ	ong	In20	) ТВ
Clayton Stewart			6	232	38.7		44	0	0
	Tot	als:	6	232	38.7	'	44	0	0
RETURNS		Pun	t		Kicko	ff		Inter	cept
	No	Yds	s Lg	No	Yds	Lg	N	o Yo	ls Lg
Ayir Asante	0	0	0	3	60	31	C	) (	0
Totals:	0	0	0	3	60	31	0	) (	0
FIELD GOALS			Qtr	Ti	me	Di	st	Re	sult

John Hoyland	4th	14:06	52	MISSED

KICKOFFS	No.	Yard	S.	Avg	тв	OB
John Hoyland	3	184		61.3	0	0
ALL-PURPOSE	Rush	Rcv	KR	PR	IR	Total
Wyatt Wieland	5	72	0	0	0	77
Andrew Peasley	69	0	0	0	0	69
Ayir Asante	0	6	60	0	0	66
Treyton Welch	0	50	0	0	0	50
FUMBLES						

Wyoming - Andrew Peasley 2-1

UNLV - Jacob De Jesus 1-0, Jayden Maiava 1-1

#### Date: Nov 10, 2023 Site: Las Vegas, Nevada Stadium: Allegiant Stadium Attendance: 25568

### UNLV

RUSHING		No.	Gain	Loss	Net	TD	Lg	Avg
Jayden Maiava		11	46	6	40	2	10	3.6
Jai'Den Thomas		8	36	1	35	1	11	4.4
Vincent Davis		10	33	0	33	0	9	3.3
Donavyn Lester		8	30	0	30	0	10	3.8
Courtney Reese		7	29	1	28	0	15	4.0
Ricky White		1	1	0	1	0	1	1.0
TEAM		1	0	2	-2	0	0	-2.0
	Totals:	46	175	10	165	3	15	3.6
PASSING	·	С	-A-I	Yds	TD	Lon	g	Sack
Jayden Maiava		17	-24-0	232	1	56	;	0
	Totals:	17	-24-0	232	1	56	;	0

RECEIVING	TAR	No.	Yards	YAC	TD	Long
Ricky White	12	8	144	63	0	56
Jacob De Jesus	4	4	37	26	0	18
Kaleo Ballungay	3	3	28	5	1	15
Senika McKie	2	1	17	3	0	17
Jai'Den Thomas	1	1	6	13	0	6
Donavyn Lester	1	0	0	0	0	0
Dominic Gicinto	1	0	0	0	0	0
Totals:	24	17	232	110	1	56

PUNTING			No.	Yds	Avg	Lo	ng	In2	) TB
Marshall Nichols			3	136	45.3	5	50	3	0
	Tot	als:	3	136	45.3	5	0	3	0
RETURNS		Pun	t	H	Kicko	ff		Inter	cept
	No	Yds	Lg	No	Yds	Lg	No	o Yo	ls Lg
Jacob De Jesus	2	12	9	3	73	31	0	0	0
Cameron Oliver	0	0	0	0	0	0	1	3	3
Totals:	2	12	9	3	73	31	1	3	3
FIELD GOALS		-	Qtr	T	ime	Di	st	R	esult
Jose Pizano			4th	0	7:41	3	9	G	OOD
Jose Pizano			4th	00	):47	4	3	G	OOD
KICKOFFS			No.	Ya	rds	Avg	9	тв	OB
Andre Meono			7	44	40	62.	9	2	0
ALL-PURPOSE			Rush	Rc	v Kl	R P	R	IR	Total
Ricky White			1	14	4 0		0	0	145
Jacob De Jesus			0	37	7:	3 1	2	0	122
Jai'Den Thomas			35	6	0		0	0	41
Jayden Maiava			40	0	0		0	0	40





FULL GAME	WYO	UNLV
FIRST DOWNS	16	19
Rushing	7	9
Passing	9	10
Penalty	0	0
NET YARDS RUSHING	121	165
Rushing Attempts	33	46
Average Per Rush	3.7	3.6
Rushing Touchdowns	2	3
Yards Gained Rushing	145	175
Yards Lost Rushing	24	10
NET YARDS PASSING	176	232
Completions-Attempts-Int	15-28-1	17-24-0
Average Per Attempt	6.3	9.7
Average Per Completion	11.7	13.6
Passing Touchdowns	0	1
TOTAL OFFENSE YARDS	297	397
Total offense plays	61	70
Average Gain Per Play	4.9	5.7
Fumbles: Number-Lost	2-1	2-1
Penalties: Number-Yards	2-15	4-25
PUNTS-YARDS	6-232	3-136
Average Yards Per Punt	38.7	45.3
Net Yards Per Punt	36.7	47
Inside 20	0	3
50+ Yards	0	1
Touchbacks	0	0
Fair catch	4	3
KICKOFF-YARDS	3-184	7-440
Average Yards Per Kickoff	61.3	62.9
Net Yards Per Kickoff	37	41.3
Touchbacks	0	2
Fair Catch Yards	0	41
Punt returns: Number-Yards-TD	0-0-0	2-12-0
Average Per Return	0.0	6.0
Kickoff returns: Number-Yds-TD	3-60-0	3-73-0
Average Per Return	20.0	24.3
Interceptions: Number-Yds-TD	0-0-0	1-3-0
Fumble Returns: Number-Yds-TD	0-0-0	0-0-0
Miscellaneous Yards	0	0
Possession Time	26:30	33:30
1st Quarter	07:32	07:28
2nd Quarter 3rd Quarter	10:03 06:10	04:57
3rd Quarter 4th Quarter		08:50
	02:45	12:15
Third-Down Conversions Fourth-Down Conversions	3-11	9-15
	0-0	0-1
Red-Zone Scores-Chances	1-2	5-5
Touchdowns	1-2	4-5
Field goals	0-2	1-5
Sacks By: Number-Yards	0-0	3-13
PAT Kicks	2-2	4-4
2Pts Conversions	0-0	0-0
Field Goals	0-1	2-2
Points off Turnover	7	0





# FULL GAME

# Name	S	olo	Ast	Total	Sacks-Yds	TFL-Yds	FF	FR-Yds	Int-Yds	BrUp	Blks	QBH
96 Jordan Bertagnole		2	7	9	0.0-0	0.0-0	0	0-0	0-0	0	0	0
28 Easton Gibbs		0	9	9	0.0-0	0.0-0	0	0-0	0-0	0	0	0
43 Shae Suiaunoa		5	2	7	0.0-0	0.5-1	0	0-0	0-0	0	0	0
42 Isaac White		1	5	6	0.0-0	0.0-0	0	0-0	0-0	0	0	0
12 Tyrecus Davis		5	0	5	0.0-0	0.0-0	0	0-0	0-0	2	0	0
31 Wyett Ekeler		4	1	5	0.0-0	0.0-0	0	0-0	0-0	0	0	0
6 Kolbey Taylor		3	2	5	0.0-0	0.0-0	0	0-0	0-0	1	0	0
40 Tyce Westland		2	3	5	0.0-0	1.0-5	0	0-0	0-0	0	0	0
33 Connor Shay		2	3	5	0.0-0	0.0-0	0	0-0	0-0	0	0	0
54 Sabastian Harsh		1	4	5	0.0-0	0.5-1	0	1-0	0-0	0	0	0
90 Gavin Meyer		0	5	5	0.0-0	0.5-0	0	0-0	0-0	0	0	0
7 Jakorey Hawkins		2	2	4	0.0-0	0.0-0	0	0-0	0-0	0	0	0
13 Ian Bell		1	2	3	0.0-0	0.0-0	0	0-0	0-0	0	0	0
94 Cole Godbout		1	2	3	0.0-0	0.5-0	0	0-0	0-0	0	0	0
93 DeVonne Harris		0	3	3	0.0-0	0.0-0	0	0-0	0-0	0	0	0
8 Buck Coors		2	0	2	0.0-0	0.0-0	0	0-0	0-0	0	0	0
2 Wrook Brown		0	2	2	0.0-0	0.0-0	0	0-0	0-0	0	0	0
34 Braden Siders		0	2	2	0.0-0	0.0-0	0	0-0	0-0	0	0	0
44 Micah Young		0	2	2	0.0-0	0.0-0	0	0-0	0-0	0	0	0
11 Wyatt Wieland		1	0	1	0.0-0	0.0-0	0	0-0	0-0	0	0	0
25 Mitchell Anderson		0	1	1	0.0-0	0.0-0	0	0-0	0-0	0	0	0
25 Cole DeMarzo		0	1	1	0.0-0	0.0-0	0	0-0	0-0	0	0	0
	Totals	32	58	90	0.0-0	3.0-7	0	1-0	0-0	3	0	0

UNLV

#	Name		Solo	Ast	Total	Sacks-Yds	TFL-Yds	FF	FR-Yds	Int-Yds	BrUp	Blks	QBH
7	Jackson Woodard		4	7	11	0.5-5	1.5-8	0	0-0	0-0	0	0	0
38	Marsel McDuffie		4	4	8	0.0-0	0.0-0	0	0-0	0-0	0	0	0
9	Jett Elad		2	6	8	0.0-0	0.0-0	0	0-0	0-0	1	0	0
2	Jaxen Turner		4	3	7	0.0-0	0.0-0	0	0-0	0-0	0	0	0
20	Trenton Holloway		3	3	6	0.0-0	0.0-0	0	0-0	0-0	0	0	0
10	Fred Thompkins		3	2	5	0.0-0	0.5-1	0	0-0	0-0	0	0	0
32	Ricky Johnson		3	1	4	0.0-0	0.0-0	0	0-0	0-0	1	0	0
95	Alexander Whitmore		1	2	3	0.5-5	1.5-6	0	0-0	0-0	0	0	0
42	Elijah Shelton		2	0	2	1.0-1	1.0-1	1	0-0	0-0	0	0	0
11	Zavier Carter		1	1	2	0.0-0	0.0-0	0	0-0	0-0	0	0	0
17	Kris Williams		1	0	1	0.0-0	0.0-0	0	0-0	0-0	0	0	0
91	Cooper Webb		1	0	1	1.0-2	1.0-2	0	0-0	0-0	0	0	0
13	Cameren Jenkins		1	0	1	0.0-0	0.0-0	0	0-0	0-0	1	0	0
50	Jalen Dixon		0	1	1	0.0-0	0.5-1	0	0-0	0-0	0	0	0
98	Tatuo Martinson		0	1	1	0.0-0	0.0-0	0	0-0	0-0	0	0	0
8	Darius Johnson		0	1	1	0.0-0	0.0-0	0	1-0	0-0	0	0	0
99	Keith Conley Jr.		0	1	1	0.0-0	0.0-0	0	0-0	0-0	0	0	0
5	Cameron Oliver		0	1	1	0.0-0	0.0-0	0	0-0	1-3	1	0	0
		Totals	30	34	64	3.0-13	6.0-19	1	1-0	1-3	4	0	0





## WYOMING

WYOM	ING		UNLV	UNLV						
Pos	##	OFFENSE	Pos	##	OFFENSE					
WR	11	Wieland, Wyatt	QB	1	Maiava, Jayden					
RB	22	Scott, Sam	WR	11	White, Ricky					
QB	6	Peasley, Andrew	TE	19	Ballungay, Kaleo					
OL	72	Barnett, Caden	WR	21	De Jesus, Jacob					
OT	75	Crum, Frank	RB	5	Davis, Vincent					
OG	77	Tulafono, Nofoafia	OL	60	Trigg-Wright, Amani					
OL	78	King, Wes	OL	65	Hasz, Jack					
OL	79	Walsh, Jack	OL	70	Shanks, Tiger					
WR	83	Pelissier, Will	OL	73	Makihele, Alani					
TE	86	Miles, Nick	OL	74	St. John, Jalen					
TE	88	O'Brien, Colin	TE	88	Zeon III, Shelton					
Pos	##	DEFENSE	Pos	##	DEFENSE					
LB	2	Brown, Wrook	DB	2	Turner, Jaxen					
LB	28	Gibbs, Easton	DB	20	Holloway, Trenton					
DB	31	Ekeler, Wyett	DB	32	Johnson, Ricky					
S	42	White, Isaac	LB	38	McDuffie, Marsel					
LB	43	Suiaunoa, Shae	LB	42	Shelton, Elijah					
DE	54	Harsh, Sabastian	DB	5	Oliver, Cameron					
CB	6	Taylor, Kolbey	DL	50	Dixon, Jalen					
DB	7	Hawkins, Jakorey	LB	7	Woodard, Jackson					
DE	93	Harris, DeVonne	DL	8	Johnson, Darius					
DT	94	Godbout, Cole	DB	9	Elad, Jett					
DT	96	Bertagnole, Jordan	DL	98	Martinson, Tatuo					

#### Wyoming

11-Dixon, Josh, 12-Davis, Tyrecus, 13-Bell, Ian, 16-Gentry, Gunner, 17-Svoboda, Evan, 18-Parks, Keany, 18-Anderson, Kaden, 19-Cooley, Caleb, 2-Boddie, Devin, 20-Marquez, Ryan, 25-DeMarzo, Cole, 25-Anderson, Mitchell, 3-Johnson, Andrew, 32-Ferrell, Jamari, 33-Shay, Connor, 34-Siders, Braden, 36-Driskill, Caleb, 39-Stewart, Clayton, 4-Waylee, Harrison, 40-Westland, Tyce, 44-Young, Micah, 45-Sunn, Read, 46-Hoyland, John, 49-Talich, Nic, 5-Asante, Ayir, 52-York, Carson, 57-Sandy, Luke, 63-Florentine, Ben, 70-Johnsen, Rex, 8-Coors, Buck, 81-Welch, Treyton, 84-Gyllenborg, John Michael, 87-Schoenfeld, Isaac, 9-Carter, Chauncey, 9-Brown, Alex, 90-Meyer, Gavin, 95-Robinson, Caleb

#### UNLV

0-McKie, Senika, 10-Thompkins, Fred, 11-Carter, Zavier, 13-Jenkins, Cameren, 15-Rogers, Landon, 17-Williams, Kris, 18-Pizano, Jose, 22-Thomas, Jai'Den, 26-Reese, Courtney, 26-Egbase, Ose, 27-Harris, BJ, 28-Camac, Fisher, 3-Griffin, Zyell, 34-O'Dell, Tyray, 36-Anderson, Thomas, 37-Walden Jr., Davone, 4-Lester, Donavyn, 40-Albert, Daego, 41-Tanner, Rashod, 46-Scott, Brennon, 59-Hardan, Walker, 6-Gicinto, Dominic, 72-Thomas, Will, 78-Su'a, Mathyus, 79-Boyd, Austin, 8-Conerly, Timothy, 83-Meono, Andre, 84-Thompson Jr., Corey, 87-Earls, Christian, 90-Nichols, Marshall, 91-Webb, Cooper, 95-Whitmore, Alexander, 99-Conley Jr., Keith





# WYOMING

			Drive Starte	ed		Drive E	nded	Consumed		
Team Qtr		Spot	Time	Obtained	Spot	Time	How lost	PI - Yds	TOP	
WYO	1st	WYO32	14:52	Kickoff	WYO34	13:13	Punt	3 - 2	01:39	
WYO		WYO25	12:52	Kickoff	WYO29	11:42	Fumble	3 - 4	01:10	
WYO		WYO25	08:47	Kickoff	WYO34	07:36	Punt	3 - 9	01:11	
WYO		WYO20	04:16	Kickoff	WYO25	01:54	Punt	4 - 5	02:22	
WYO		WYO47	00:56	Fumble	UNLV00	14:09	<b>*TOUCHDOWN</b>	3 - 53	01:47	
WYO	2nd	WYO09	12:19	Punt	WYO13	10:46	Punt	3 - 4	01:33	
WYO		WYO49	09:05	Downs	UNLV00	02:58	<b>*TOUCHDOWN</b>	11 - 51	06:07	
WYO		WYO14	01:44	Punt	UNLV10	00:12	Interception	9 - 76	01:32	
WYO	3rd	WYO04	12:28	Punt	WYO35	09:04	Punt	7 - 31	03:24	
WYO		WYO25	02:46	Kickoff	UNLV34	14:06	Missed FG	8 - 41	03:40	
WYO	4th	WYO14	07:37	Kickoff	WYO12	06:37	Punt	32	01:00	
WYO		WYO25	00:47	Kickoff	WYO38	00:00	End of half	5 - 13	00:47	

Wyoming	Q1	Q2	Q3	Q4	H1	H2	Total
Time of possession	07:32	10:03	06:10	02:45	17:35	08:55	26:30
3rd down conversions	0-4	2-3	0-2	1-2	2-7	1-4	3-11
Average field position	WYO30	WYO24	WYO15	WYO20	WYO28	WYO17	WYO24
4th down conversions	0-0	0-0	0-0	0-0	0-0	0-0	0-0

## UNLV

			Drive Sta	rted		Drive En	ded	Cons	sumed
Team	Qtr	Spot	Time	Obtained	Spot	Time	How lost	PI - Yds	TOP
UNLV	1st	UNLV30	13:13	Punt	WYO00	12:52	*TOUCHDOWN	3 - 70	00:21
UNLV		WYO29	11:42	Fumble	WYO00	08:47	<b>*TOUCHDOWN</b>	7 - 29	02:55
UNLV		UNLV33	07:36	Punt	WYO00	04:22	<b>*TOUCHDOWN</b>	7 - 67	03:14
UNLV		UNLV40	01:54	Punt	WYO47	00:56	Fumble	3 - 13	00:58
UNLV	2nd	UNLV32	14:09	Kickoff	UNLV41	12:19	Punt	3 - 9	01:50
UNLV		UNLV47	10:46	Punt	WYO49	09:05	Downs	4 - 4	01:41
UNLV		UNLV23	02:53	Kickoff	UNLV42	01:44	Punt	4 - 19	01:09
UNLV		UNLV03	00:12	Interception	UNLV01	00:00	End of half	12	00:12
UNLV	3rd	UNLV29	14:54	Kickoff	UNLV49	12:28	Punt	5 - 20	02:26
UNLV		UNLV30	09:04	Punt	WYO00	02:46	<b>*TOUCHDOWN</b>	13 - 70	06:18
UNLV	4th	UNLV34	14:06	FieldGoalMissed	WYO21	07:41	*FIELD GOAL	12 - 45	06:25
UNLV		UNLV47	06:37	Punt	WYO25	00:47	*FIELD GOAL	10 - 28	05:50
UNLV			Q1	Q2	Q3	Q4	H1	H2	Total
Time of p	ossession		07:28	04:57	08:50	12:15	12:25	21:05	33:30
3rd down conversions			2-2	0-3	3-4	4-6	2-5	7-10	9-15
Average	field positic	on	UNLV4	4 UNLV26	UNLV30	UNLV41	UNLV35	UNLV35	UNLV35
4th down conversions			0-0	0-1	0-0	0-0	0-1	0-0	0-1





			Drive S	Started		Drive E	nded	Consumed		
Team	Qtr	Spot	Time	Obtained	Spot	Time	How lost	PI - Yds	TOP	
WYO	1st	WYO32	14:52	Kickoff	WYO34	13:13	Punt	3 - 2	01:39	
UNLV		UNLV30	13:13	Punt	WYO00	12:52	<b>*TOUCHDOWN</b>	3 - 70	00:21	
WYO		WYO25	12:52	Kickoff	WYO29	11:42	Fumble	3 - 4	01:10	
UNLV		WYO29	11:42	Fumble	WYO00	08:47	<b>*TOUCHDOWN</b>	7 - 29	02:55	
WYO		WYO25	08:47	Kickoff	WYO34	07:36	Punt	3 - 9	01:11	
UNLV		UNLV33	07:36	Punt	WYO00	04:22	<b>*TOUCHDOWN</b>	7 - 67	03:14	
WYO		WYO20	04:16	Kickoff	WYO25	01:54	Punt	4 - 5	02:22	
UNLV		UNLV40	01:54	Punt	WYO47	00:56	Fumble	3 - 13	00:58	
WYO		WYO47	00:56	Fumble	UNLV00	14:09	<b>*TOUCHDOWN</b>	3 - 53	01:47	
UNLV	2nd	UNLV32	14:09	Kickoff	UNLV41	12:19	Punt	3 - 9	01:50	
WYO		WYO09	12:19	Punt	WYO13	10:46	Punt	3 - 4	01:33	
UNLV		UNLV47	10:46	Punt	WYO49	09:05	Downs	4 - 4	01:41	
WYO		WYO49	09:05	Downs	UNLV00	02:58	<b>*TOUCHDOWN</b>	11 - 51	06:07	
UNLV		UNLV23	02:53	Kickoff	UNLV42	01:44	Punt	4 - 19	01:09	
WYO		WYO14	01:44	Punt	UNLV10	00:12	Interception	9 - 76	01:32	
UNLV		UNLV03	00:12	Interception	UNLV01	00:00	End of half	12	00:12	
UNLV	3rd	UNLV29	14:54	Kickoff	UNLV49	12:28	Punt	5 - 20	02:26	
WYO		WYO04	12:28	Punt	WYO35	09:04	Punt	7 - 31	03:24	
UNLV		UNLV30	09:04	Punt	WYO00	02:46	<b>*TOUCHDOWN</b>	13 - 70	06:18	
WYO		WYO25	02:46	Kickoff	UNLV34	14:06	Missed FG	8 - 41	03:40	
UNLV	4th	UNLV34	14:06	FieldGoalMissed	WYO21	07:41	*FIELD GOAL	12 - 45	06:25	
WYO		WYO14	07:37	Kickoff	WYO12	06:37	Punt	32	01:00	
UNLV		UNLV47	06:37	Punt	WYO25	00:47	*FIELD GOAL	10 - 28	05:50	
WYO		WYO25	00:47	Kickoff	WYO38	00:00	End of half	5 - 13	00:47	





# 1st Quarter

			1st Quarter	
			and defers; WYO will receive; NLV will defend South end-zone. (15:00) #83 A.Meono kickoff 64 yards to the WYO01 #5 A.Asante return 31 yards to the WYO32 (#17 K.Williams).	
			e starts at 14:52 (14:50) Shotgun #22 S.Scott rush left for 3 yards loss to the WYO29 (#7 J.Woodard; #50 J.Dixon).	
	2-13	WYO29	(14:11) Shotgun #6 A.Peasley rush left for 5 yards gain to the WYO34 (#38 M.McDuffie). (13:28) Shotgun #6 A.Peasley pass incomplete deep right to #83 W.Pelissier broken up by #9 J.Elad.	
			(13:18) #39 C.Stewart punt 39 yards to the UNLV27 muffed by #21 J.De Jesus at UNLV27 recovered by UNLV #21 J.De	
			Jesus at UNLV30, End Of Play. 3 plays, 2 yards, 01:39	
			Ints at 13:13	
	1-10 2-6	UNLV30 UNLV34	(13:12) Shotgun #5 V.Davis rush left for 4 yards gain to the UNLV34 (#31 W.Ekeler), out of bounds. (13:06) No Huddle-Shotgun #1 J.Maiava pass complete deep right to #11 R.White for 56 yards to the WYO10 (#6 K.Taylor; #7 J.Hawkins), 1ST DOWN.	P1
	1-G	WYO10	(12:55) No Huddle-Shotgun #1 J.Maiava rush left for 10 yards gain to the WYO00 TOUCHDOWN, clock 12:52, 1ST DOWN.	R2
ſ		WYO03	#18 J.Pizano kick attempt good (H: #90 M.Nichols, LS: #59 W.Hardan). Wyoming 0, UNLV 7.	
			3 plays, 70 yards, 00:21	l
	Wyor	mina drive	(12:52) #83 A.Meono kickoff 65 yards to the WYO00, Touchback.	
		•	(12:52) Shotgun #11 W.Wieland rush right for 4 yards gain to the WYO29 (#2 J.Turner), out of bounds.	
	2-6	WYO29	(12:28) Shotgun #22 S.Scott rush middle for 1 yard gain to the WYO30 (#7 J.Woodard; #10 F.Thompkins). (11:48) Shotgun #6 A.Peasley sacked for loss of 1 yard to the WYO29 (#42 E.Shelton), fumble by #6 A.Peasley recovered by UNLV #8 D.Johnson at WYO29, End Of Play.	
			3 plays, 4 yards, 01:10	
			Ints at 11:42 (11:42) Shataun #1   Majaya paga complete chart right to #11 P.White for 14 yords to the WVO15 (#21 W.Ekolar) 1ST	22
			(11:42) Shotgun #1 J.Maiava pass complete short right to #11 R.White for 14 yards to the WYO15 (#31 W.Ekeler), 1ST DOWN.	P3
			(11:07) #5 V.Davis rush left for 1 yard gain to the WYO14 (#93 D.Harris; #96 J.Bertagnole). (10:41) Shotgun #4 D.Lester rush right for 6 yards gain to the WYO08 (#2 W.Brown; #28 E.Gibbs).	
	3-3	WYO08	(10:12) Shotgun #5 V.Davis rush middle for 6 yards gain to the WYO02 (#2 W.Brown; #42 I.White), 1ST DOWN.	R4
	1-G 2-G	WYO02	(09:35) #11 R.White rush right for 1 yard gain to the WYO01 (#28 E.Gibbs; #54 S.Harsh). (09:16) #1 J.Maiava rush middle for 0 yards to the WYO01 (#90 G.Meyer; #93 D.Harris).	
	3-G	WYO01	(08:49) Shotgun #1 J.Maiava rush middle for 1 yard gain to the WYO00 TOUCHDOWN, clock 08:47.	
1		WYO03	#18 J.Pizano kick attempt good (H: #90 M.Nichols, LS: #59 W.Hardan).	
			Wyoming 0, UNLV 14.	
	Wvor	mina drive	<i>7 plays, 29 yards, 02:55</i> (08:47) #83 A.Meono kickoff 65 yards to the WYO00, Touchback. e starts at 08:47	
	1-10	WYO25	(08:44) #6 A.Peasley pass incomplete short right to #16 G.Gentry.	
			(08:39) Shotgun #22 S.Scott rush left for 8 yards gain to the WYO33 (#42 E.Shelton). (08:18) Shotgun #22 S.Scott rush middle for 1 yard gain to the WYO34 (#20 T.Holloway; #98 T.Martinson).	
	4-1	WYO34	(07:37) #39 Č.Stewart punt 33 yards to the UNLV33 fair catch by #21 J.De Jesus at UNLV33. <i>3 plays, 9 yards, 01:11</i>	
			Irts at 07:36 (07:22) Shataun #1, I Majaya naga complete chart middle to #0 S MaKie for 17 yarde to the UNI VEO (#12 T Davis), 1ST	P5
			(07:33) Shotgun #1 J.Maiava pass complete short middle to #0 S.McKie for 17 yards to the UNLV50 (#12 T.Davis), 1ST DOWN.	FD
	1-10 2-3	WYO43	(07:05) No Huddle-Shotgun #22 J.Thomas rush middle for 7 yards gain to the WYO43 (#28 E.Gibbs; #42 I.White). (06:42) No Huddle-Shotgun #22 J.Thomas rush middle for 11 yards gain to the WYO32 (#7 J.Hawkins; #42 I.White), 1ST DOWN.	R6
	1-10	WYO32	(05:59) No Huddle-Shotgun #1 J.Maiava pass complete short left to #11 R.White for 9 yards to the WYO23 (#43 S.Suiaunoa).	
	2-1	WYO23	(05:37) No Huddle-Shotgun #26 C.Reese rush right for 15 yards gain to the WYO08 (#7 J.Hawkins), out of bounds, 1ST DOWN.	R7
		WYO08 WYO07	(05:01) No Huddle-Shotgun #4 D.Lester rush right for 1 yard gain to the WYO07 (#90 G.Meyer; #96 J.Bertagnole). (04:24) No Huddle-Shotgun #22 J.Thomas rush right for 7 yards gain to the WYO00 TOUCHDOWN, clock 04:22.	
_	20	WYO03	#18 J.Pizano kick attempt good (H: #90 M.Nichols, LS: #59 W.Hardan).	
			Wyoming 0, UNLV 21.	
			<i>7 plays, 67 yards, 03:14</i> (04:22) #83 A.Meono kickoff 64 yards to the WYO01 #5 A.Asante return 19 yards to the WYO20 (#2 J.Turner), out of	
	Wvor	ning drive	bounds. e starts at 04:16	
	1-10	WYO20	(04:16) Shotgun #6 A.Peasley rush left for 13 yards gain to the WYO33 (#10 F.Thompkins), out of bounds, 1ST DOWN.	R1
			(03:34) Shotgun #6 A.Peasley rush middle for 6 yards loss to the WYO27 fumbled by #6 A.Peasley at WYO33 recovered by WYO #6 A.Peasley at WYO27, End Of Play.	
		WYO27 WYO25	(02:53) Shotgun #6 A.Peasley sacked for loss of 2 yards to the WYO25 (#91 C.Webb). (02:11) Shotgun #6 A.Peasley pass incomplete short right to #22 S.Scott.	
		WYO25 WYO25	(02:03) #39 C.Stewart punt 44 yards to the UNLV31 #21 J.De Jesus return 9 yards to the UNLV40 (#11 W.Wieland). 4 plays, 5 yards, 02:22	
			irts at 01:54	
			(01:53) No Huddle-Shotgun #4 D.Lester rush middle for 5 yards gain to the UNLV45 (#25 M.Anderson; #96 J.Bertagnole). (01:31) No Huddle-Shotgun #5 V.Davis rush left for 9 yards gain to the WYO46 (#42 I.White; #96 J.Bertagnole), 1ST DOWN.	R8

POWERED BY genius sports



1-10 WYO46 (00:56) No Huddle #1 J.Maiava rush middle for 1 yard loss to the WYO47 fumbled by #1 J.Maiava at WYO46 recovered by WYO #54 S.Harsh at WYO47, End Of Play.

# Wyoming drive starts at 00:56

## 3 plays, 13 yards, 00:58

1-10 WYO47 (00:55) #22 S.Scott rush middle for 3 yards gain to the WYO50 (#2 J.Turner; #38 M.McDuffie).
2-7 WYO50 (00:15) #22 S.Scott rush left for 6 yards gain to the UNLV44 (#38 M.McDuffie) PENALTY WYO Holding (#78 W.King) 10

2-7 WYO50 (00:15) #22 S.Scott rush left for 6 yards gain to the UNLV44 (#38 M.McDuffie) PENALTY WYO Holding (#78 W.King) 10 yards from WYO50 to WYO40. NO PLAY.

		Time		1st D	owns		Conve	ersions			
Summary	Score	Poss	R	Р	Х	Т	3rd	4td	Rushing	Passing	Penalties
Wyoming	0	07:32	1	0	0	1	0-4	0-0	11-23	0-3-0-0	1-10
UNLV	21	07:28	5	3	0	8	2-2	0-0	16-83	4-4-0-96	0-0



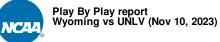


0-21

Rushing         No.         Gain         Loss         Net         TD         Lg         Avg           Sam Scott         5         13         3         10         0         8         2.0           Andrew Peasley         5         18         9         9         0         13         1.8         Jai'Den Thomas         3         25           Wyatt Wieland         1         4         0         4         0         4         4.0           Passing         C-AI         Yds         TD         Long         Sack         Courtney Reese         1         15           Andrew Peasley         0-3-0         0         0         2         Passing         C-AI         Yds         YAC         TD         Long         Sack         Jayden Maiava         4-4-0           Receiving         TAR         No.         Yards         YAC         TD         Long         Senika McKie         1         1           Will Pelissier         1         0         0         0         0         Senika McKie         1         1           Sam Scott         1         0         0         0         0         O         Punt Returns         No.         <		WYO	U	NLV						
RUSHES-YARDS (NET)       11-23         PASSING YDS (NET)       0         Passes Cmp-Att-Int       0-3-0         TOTAL OFFENSE PLAYS-YARDS       14-23         Fumble Returns-Yards       0-0         Punt Returns-Yards       0-0         Punt Returns-Yards       2-50         Interception Returns-Yards       3-38.7         Fumbles-Locat       2-33.7         Prunbles-Stat       2-1         Penalties-Yards       0-0         Furth-Down Conversions       0-0         Fourth-Down Conversions       0-0         Fourth-Down Conversions       0-0         Sam Scott       5       13       3       10       8       2.0         Marker Peasley       5       18       9       9       13       1.8         Will Wieland       1       4       0       0       0         Sam Scott       5       13       8       9 <t< td=""><td></td><td>0</td><td></td><td>21</td></t<>		0		21						
PASSING YDS (NET)       0         Passes Cmp-Att-Int       0-3-0         TOTAL OFFENSE PLAYS-YARDS       14-23         Colspan="2">0-0         Kickoff Returns-Yards       0-0         Vermble Returns-Yards       0-0         Vermble Returns-Yards       0-0         Vermble Returns-Yards       0-0         Vermble Returns-Yards       0-0         Point Returns Yards       0-0         Point Returns Yards       0-0         Point Returns Yards       0-0         VEVOINCG       Vertown Conversions       0-0         Point Returns       No.       VEVOINCG       Vertown Conversions       0       0       0 <th <="" colspan="2" td=""><td></td><td>1</td><td></td><td>8</td></th>	<td></td> <td>1</td> <td></td> <td>8</td>			1		8				
Passes Cmp-Ait-Int       0-3-0         TOTAL OFFENSE PLAYS-YARDS       14-23         Fumble Returns-Yards       0-0         Punt Returns-Yards       2-50         Interception Returns-Yards       2-50         Punts (Number-Arg)       3-38.7         Punts (Number-Arg)		11-23	1	6-83						
TOTAL OFFENSE PLAYS-YARDS       14-23         Fumble Returms-Yards       0.0         Punt Returms-Yards       0.0         Kickoff Returns-Yards       0.0         Punt Returns-Yards       0.0         Punt Returns-Yards       0.0         Punts (Number-Avg)       3-38.7         Punts (Number-Avg)       3-38.7         Punts (Number-Avg)       2-1         Ponatiles 'Yards       0.0         Ponatiles 'Yards       0.0         Ponatiles 'Yards       0.0         Fourh-Down Conversions       0.0         Routh-Down Conversions       0.0         Routh-Down Conversions       0.0         Sam Scott       5       13       3       10       0       8       2.0         Sam Scott       5       18       9       9       0       13       1.8         Wyatt Wieland       1       4       0       4       4.0         Andrew Peasley       0-3-0       0       0       0       0         Sam Scott       1       0       0       0       0       0         Gunner Gentry       1       0       0       0       0       0         Gunte		0		96						
Fundle Returns-Yards       0.0         Kickoff Returns-Yards       2.50         Vickoff Returns-Yards       3.38.7         Punt Returns-Yards       2.1         Postession Time       1.10         Possession Time       0.0 d         Postession Time       0.0 d         Postession Time       0.0 d         Postession Time       0.0 d         Receiving       No.       Gain       Loss       Net       TD       Lg       Avg         Rushing       No.       Gain       Loss       Net       TD       Lg       Avg         Sam Scott       5       13       3       10       0       8       2.0         Sams Scott       5       18       9       9       0       13       1.8         Wyatt Wieland       1       4       0       0       0       0       0         Sam Scott       5       18       9       9       0 <td></td> <td>0-3-0</td> <td>4</td> <td>-4-0</td>		0-3-0	4	-4-0						
Punt Returns-Yards       0.0         Kickoff Returns-Yards       2.50         Interception Returns-Yards       0.0         Punts (Number-Avg)       3.38.7         Fumbles-Lost       2.1         Possession Time       0.01         Prostession Conversions       0.01         Fourth-Down Conversions       0.01         Red-Zone Scores-Chances       0.01         Wyatt Wieland       1       4       0       4       A.0         Resting       C-A-I       Yds       Yd       To       Long       Sams         Passing       C-A-I       Yds       Yd       To       Long       Danayn Lester       3       25         Noil Gentry       1       0 <td></td> <td>14-23</td> <td>20</td> <td>)-179</td>		14-23	20	)-179						
Kickoff Returns-Yards       2.50         Interception Returns-Yards       3.38.7         Funbles-Lost       3.38.7         Penatlice-Yards       1-10         Possession Time       0 of 4         Possession Time       0 of 0         Possession Time       0 of 0         Red-Zone Scores-Chances       0 of 0         Red-Zone Scores-Chances       0 of 0         Rushing       No.       Gain       Loss       Net       TD       Lg       Avg         Sam Scott       5       13       3       10       0       8       2.0       Caline Thomas       3       25         Markew Peasley       5       18       9       9       13       1.8       200       Courtney Reese       1       15         Donavyn Lester       3       3       12       Passing       C-A-I       Vincent Davis       4       20         Will Pelissier       1       0 <t< td=""><td></td><td>0-0</td><td></td><td>0-0</td></t<>		0-0		0-0						
Interception Returns-Yards       0-0         Punts (Number-Avg)       3-38.7         Fumbles-Lost       2-1         Penalties-Yards       1-10         Possession Time       0 of 4         Fourth-Down Conversions       0 of 0         Fourth-Down Conversions       0 of 0         Red-Zone Scores-Chances       0 of 0         WYOHING       Vincent Davis         Red-Zone Scores-Chances       0 of 0         Sam Scott       5       13       3       10       0       8       2.0         Andrew Peasley       5       18       9       9       13       1.8       Vincent Davis       4       20         Wyatt Wieland       1       4       0       4       4.0       4.40       4.00       Courtiney Reese       1       15         Donavyn Lester       3       12       Passing       C-A-I       Yds       TD       Long       Senika McKie       1       <		0-0		2-12						
Punts (Number-Avg)       3-38.7         Fumbles-Lost       2-1         Panalites-Yards       11-10         Possession Time       0 of 0         Sossession Time       0 of 0         Fourth-Down Conversions       0 of 0         Red-Zone Scores-Chances       0 of 0         WY WING       To       Lg       Avg         Rushing       No.       Gain       Loss       Net       TD       Lg       Avg         Sam Scott       5       13       3       10       0       8       2.0         Andrew Peasley       5       18       9       9       13       1.8       Som Scott       4       20         Yutt Wieland       1       4       0       4       4.0       4.0       4.0       4.40         Passing       C-A-I       Yds       TD       Long       Saek       Senisha McKie       1       15         Donavor Lester       3       3       3       3       3       3       3         Sam Scott       1       0       0       0       0       0       0       1       1       1       1       1       1       1       1       1		2-50		0-0						
2-1         Penalties-Yards       1-10         Problem Conversions       0 of 4         Postession Time       0 of 4         Postession Time       0 of 0         VYOMING       00         WYOMING       00         WYOMING       00         WYOMING       00         WYOMING       00         Red-Zone Scores-Chances       00         Sam Scott       5       13       3       12         Sam Scott       5       13       13       14       5         Passing       C-A-I       Yds       TD       Long         Receiving       TAR       No.       Yards       YAC       TD       Long         Sam Scott       1       0       0       2         Passing       C-A-I <th colspan="6" t<="" td="" yds<=""><td></td><td>0-0</td><td></td><td>0-0</td></th>	<td></td> <td>0-0</td> <td></td> <td>0-0</td>							0-0		0-0
Paralties - Yards       1-10         Possession Time       07:32         Print-Down Conversions       0 of 4         Fourth-Down Conversions       0 of 0         Paralties - Yards       V         Red-Zone Scores - Chances       V         Rushing       No.       Cain       Loss       Net       TD       Lg       Avg         Rushing       No.       Gain       Loss       Net       TD       Lg       Avg         Sam Scott       5       13       3       10       0       8       2.0         Myatt Wieland       1       4       0       4       4.0       4.0       4.0         Passing       C-A-I       Yds       TD       Long       Jai/Den Thomas       3       12         Passing       C-A-I       Yds       YdC       TD       Long       No.       Senika McKie       1       1         Sam Scott       1       0       0       0       0       0       0       0       0       0         Sam Scott       1		3-38.7	C	)-0.0						
Possession Time         07:32           Third-Down Conversions         0 of 4           Fourth-Down Conversions         0 of 0           Red-Zone Scores-Chances         0 0           WYOWING           WYOWING         UN           Red-Zone Scores-Chances         00           WYOWING         UN           Red-Zone Scores-Chances         UN           WYOWING         UN           Red-Zone Scores-Chances         UN           Sam Scott         5         13         3         25           Andrew Peasley         5         15           C-A-I         Yd's         TD         Long         Sack           Andrew Peasley         0         0         0           Andrew Peasley         0         0         0           Andrew Peasley         0         0         0           Sace Weasley         0         0 <t< td=""><td></td><td>2-1</td><td></td><td>2-1</td></t<>		2-1		2-1						
0 of 4         0 of 4         0 of 4         0 of 0         0.0         Red-Zone Scores-Chances       0.0         WYOWING         Sam Scott       5       13       3       25         Passing       CA-I       Yds       TD       Long         Passing       CA-I       Yds       TD       Courtney Rese       1       1         Sam Scott       1       0       0         Passing       CA-I       Yds       TD       Long         Sam Scott		1-10		0-0						
Outh-Down Conversions         0 of 0           Red-Zone Scores-Chances         0.0           WYOMING         0.0           Rushing         No.         Gain         Loss         Ne.           Rushing         No.         Gain           Sam Scott         5         13         3         25           Passing         C-A-I         YAS         TD         Long         Sack           Passing         C-A-I         Yds         TD         Long           Andrew Peasley         0.3-0         0         0         2           Passing         C-A-I         Yds         TD         Long           Andrew Peasley         0.3-0         0         0         2           Passing         C-A-I         Yds         TD         Long           Sam Scott <th <="" colspan="6" td=""><td></td><td>07:32</td><td>0</td><td>7:28</td></th>	<td></td> <td>07:32</td> <td>0</td> <td>7:28</td>							07:32	0	7:28
0-0           VV UNING         UN           Reside No.         Gain         Loss         No.         Gain           Rushing         No.         Gain         Loss         Net         TD         Lg         Avg           Sam Scott         5         13         3         10         0         8         2.0           Andrew Peasley         5         18         9         9         0         13         1.8         Vincent Davis         4         20           Passing         C-A-I         Yds         TD         Long         Sack         Passing         C-A-I         Yds         YAC         TD         Long           Receiving         TA         No.         Yards         YAC         TD         Long         Rick White         3         3           Gunner Gentry         1         0         0         0         0         0         0         0         0           Punt Returns         No.         Yards         TD         Long         Kick Returns         No.         Yards         Z           Kick Returns         No.         Yards         TD		0 of 4	2	of 2						
No.       Gain       Loss       Net       TD       Lg       Avg         Sam Scott       5       13       3       10       0       8       2.0         Andrew Peasley       5       18       9       9       0       13       1.8         Wyatt Wieland       1       4       0       4       0       4       0.0       2         Passing       C-A-I       Yds       TD       Long       Sack       Sack       Jayden Maiava       4-4-0       No.       Yath       No.       Yath       Yath       Long       Sack         Andrew Peasley       0-3       0		0 of 0	0	of 0						
Rushing         No.         Gain         Loss         Net         TD         Lg         Avg           Sam Scott         5         13         3         10         0         8         2.0           Andrew Peasley         5         18         9         9         0         13         1.8         Jai'Den Thomas         3         25           Wyatt Wieland         1         4         0         4         0         4         4.0           Passing         C-AI         Yds         TD         Long         Sack         Courtney Reese         1         15           Andrew Peasley         0-3-0         0         0         2         Passing         C-AI         Yds         YAC         TD         Long         Sack         Jayden Maiava         4-4-0           Receiving         TAR         No.         Yards         YAC         TD         Long         Senika McKie         1         1           Will Pelissier         1         0         0         0         0         Senika McKie         1         1           Sam Scott         1         0         0         0         0         O         Punt Returns         No.         <		0-0		3-3						
Sam Scott       5       13       3       10       0       8       2.0         Andrew Peasley       5       18       9       9       0       13       1.8         Wyatt Wieland       1       4       0       4       0.4       4.0         Passing       C-A-I       Yds       TD       Long       Sack       Courtney Reese       1       15         Donavyn Lester       3       12       Passing       C-A-I       Yds       TD       Long       Sack         Andrew Peasley       0-3-0       0	UNLV	UI	LV							
Andrew Peasley         5         18         9         9         0         13         1.8           Wyatt Wieland         1         4         0         4         0         4         4.0	ain Loss	No. Gair	Loss Net	FD Lg A						
Nyatt Wieland       1       4       0       4       0       4       4.0       Courtney Reese       1       15         Passing       C-A-I       Yds       TD       Long       Sack       Donavyn Lester       3       12         Passing       C-A-I       Yds       TD       Long       Sack       Jayden Maiava       4-4-0       Andrew Peasley       0.3-0       0	25 0	3 25	0 25	1 11 8						
PassingC-A-IYdsTDLongSackAndrew Peasley0-3-00002ReceivingTARNo.YardsYACTDLongBaceivingTARNo.YardsYACTDLongMill Pelissier100000Ban Scott100000PuntingNo.YdsAvgLongIn20TBClayton Stewart311638.74400Punt ReturnsNo.YardsTDLongJacob De Jesus2Kick ReturnsNo.YardsTDLongJacob De Jesus2Ayir Asante250031Jacob De Jesus2Ayir Asante250031Jacob De Jesus2Jordan Bertagnole0-440.00.0Jaxen Turner2-1Jakorey Hawkins1-230.00.0Fred Thompkins1-1Jackson Woodard0-2Time Scoring Play0-2Time Scoring Play0-2	20 0	4 20	0 20	0 9 5						
PassingC-A-IYdsTDLongSackAndrew Peasley0-3-00002ReceivingTARNo.YardsYACTDLongMill Pelissier100000Gunner Gentry100000Sam Scott100000PuntingNo.YdsAvgLongTBClayton Stewart311638.74400Punt ReturnsNo.YardsTDLongAyir Asante250031FacklesUA-ATotalSacksTFLSacac White0-440.00.0Jakorey Hawkins1-230.00.0Jakorey Hawkins1-230.00.0At Time Scoring Play0-30.00.0	15 0	1 15	0 15	0 15 1						
Andrew Peasley         0-3-0         0         0         2           Andrew Peasley         TAR         No.         Yards         YAC         TD         Long           Receiving         TAR         No.         Yards         YAC         TD         Long           Will Pelissier         1         0         0         0         0         0         0           Gunner Gentry         1         0         0         0         0         0         0         0         0           Sam Scott         1         0 <td>12 0</td> <td>3 12</td> <td>0 12</td> <td>0 6 4</td>	12 0	3 12	0 12	0 6 4						
ReceivingTARNo.YardsYACTDLongWill Pelissier100000Gunner Gentry100000Sam Scott100000PuntingNo.YdsAvgLongIn20TBClayton Stewart311638.74400Punt ReturnsNo.YardsTDLongPunt ReturnsNo.YdsAyir Asante250031SacksTFLJacob De Jesus2Isaac White0-440.00.0Jaxen Turner2-1LongJackorey Hawkins1-230.00.00.0Fred Thompkins1-1Jackson Woodard0-330.00.00.0Jackson Woodard0-2Qtr Time Scoring Play0-330.00.00.00.00.0Clayton Stewart1-230.00.00.00.00.0Ayir Asante250031TacklesUA-A11Isaac White0-440.00.01111Jakorey Hawkins1-230.00.00.0111Jackson Woodard0-2Ted Thompkins1-11111Jackson Woodard0-2Ted Thompkins1-1111Jackson Wood	Yds	C-A-I	íds TD L	ong Sac						
Will Pelissier         1         0	96	4-4-0	96 0	56 0						
Gunner Gentry         1         0         <	No. Yaro	TAR No	Yards YAC	TD Loi						
Sam Scott100000PuntingNo.YdsAvgLongTBClayton Stewart311638.74400Punt ReturnsNo.YardsTDLongKick ReturnsNo.YardsTDLongAyir Asante250031TacklesUA-ATotalSacksTFLsaac White0-440.00.0Jordan Bertagnole0-440.00.0Jakorey Hawkins1-230.00.0Qtr Time Scoring PlayVVV	3 79	3 3	79 43	0 56						
PuntingNo.YdsAvgLongIn20TBClayton Stewart311638.74400Punt ReturnsNo.YardsTDLongKick ReturnsNo.YardsTDLongAyir Asante250031TacklesUA-ATotalSacksTFLIsaac White0-440.00.0Jackorey Hawkins1-230.00.0Jakorey Hawkins1-230.00.0Qtr Time Scoring PlayEligan SacksTime Scoring PlayVarian Sacks	1 17	1 1	17 3	0 17						
Clayton Stewart311638.74400Punt ReturnsNo.YardsTDLongKick ReturnsNo.YardsTDLongAyir Asante250031TacklesUA-ATotalSacksTFLIsaac White0-440.00.0Jordan Bertagnole0-440.00.0Jakorey Hawkins1-230.00.0Qtr Time Scoring PlayUardan SacksTime Scoring Play1-1										
Punt ReturnsNo.YardsTDLongKick ReturnsNo.YardsTDLongAyir Asante250031TacklesUA-ATotalSacksTFLIsaac White0-440.00.0Jordan Bertagnole0-440.00.0Jakorey Hawkins1-230.00.0Qtr Time Scoring PlayUardanUardan0.00.0	Yds Avg	No. Yd	Avg Long	In20 1						
Kick ReturnsNo.YardsTDLongAyir Asante250031TacklesUA-ATotalSacksTFLIsaac White0-440.00.0Jordan Bertagnole0-440.00.0Easton Gibbs0-330.00.0Jakorey Hawkins1-230.00.0Qtr Time Scoring PlayUardan Bertagnole0-2										
Kick ReturnsNo.YardsTDLongAyir Asante250031TacklesUA-ATotalSacksTFLIsaac White0-440.00.0Jordan Bertagnole0-440.00.0Easton Gibbs0-330.00.0Jakorey Hawkins1-230.00.0Qtr Time Scoring PlayKick ReturnsNo.	Yards	No.	Yards TD	Long						
Ayir Asante250031TacklesUA-ATotalSacksTFLIsaac White0-440.00.0Jordan Bertagnole0-440.00.0Laston Gibbs0-330.00.0Jakorey Hawkins1-230.00.0Qtr Time Scoring PlayVariationVariationVariation	12	2	12 0	9						
TacklesUA-ATotalSacksTFLIsaac White0-440.00.0Jaxen Turner2-1Jordan Bertagnole0-440.00.0Elijah Shelton2-0Easton Gibbs0-330.00.0Fred Thompkins1-1Jakorey Hawkins1-230.00.0Jackson Woodard0-2Qtr Time Scoring PlayElijah Shelton2-0Elijah Shelton2-0	Yards	No.	Yards TD	Long						
Isaac White         0-4         4         0.0         0.0         Jaxen Turner         2-1           Jordan Bertagnole         0-4         4         0.0         0.0         Elijah Shelton         2-0           Easton Gibbs         0-3         3         0.0         0.0         Fred Thompkins         1-1           Jakorey Hawkins         1-2         3         0.0         0.0         Jackson Woodard         0-2           Qtr Time Scoring Play										
Jordan Bertagnole0-440.00.0Elijah Shelton2-0Easton Gibbs0-330.00.0Fred Thompkins1-1Jakorey Hawkins1-230.00.0Jackson Woodard0-2Qtr Time Scoring Play	Total	UA-A	Total Sa	cks TF						
Easton Gibbs       0-3       3       0.0       0.0       Fred Thompkins       1-1         Jakorey Hawkins       1-2       3       0.0       0.0       Jackson Woodard       0-2         Qtr Time Scoring Play	3	2-1	3 0	.0 0.0						
Jakorey Hawkins     1-2     3     0.0     0.0     Jackson Woodard     0-2       Qtr Time Scoring Play	2	2-0	2 1	.0 1.0						
Jakorey Hawkins     1-2     3     0.0     0.0     Jackson Woodard     0-2       Qtr Time Scoring Play	2	1-1	2 0	.0 0.0						
Qtr Time Scoring Play	2	0-2	2 0	.0 0.5						
				v						
1st 12:52 UNLV - #1 J.Maiava 10 yd rush (#18 J.Pizano kick), 3-70, 00:21				0						
1st 08:47 UNLV - #1 J.Maiava 1 yd rush (#18 J.Pizano kick), 7-29, 02:55				0-						

1st 04:22 UNLV - #22 J.Thomas 7 yd rush (#18 J.Pizano kick), 7-67, 03:14





		2nd Quarter	
2-17	WYO40	(14:58) #6 A.Peasley pass complete short right to #84 J.Gyllenborg for 28 yards to the UNLV32 (#32 R.Johnson), 1ST DOWN.	P2
1-10		(14:18) #6 A.Peasley rush left for 32 yards gain to the UNLV00 TOUCHDOWN, clock 14:09, 1ST DOWN. #46 J.Hoyland kick attempt good (H: #39 C.Stewart, LS: #52 C.York).	R3
		Wyoming 7, UNLV 21.	
	/ drive et	<i>3 plays, 53 yards, 01:47</i> (14:09) #46 J.Hoyland kickoff 64 yards to the UNLV01 #21 J.De Jesus return 31 yards to the UNLV32 (#13 I.Bell). arts at 14:09	
1-10 2-1 3-2	UNLV32 UNLV41 UNLV40	No Huddle #1 J.Maiava pass complete short left to #21 J.De Jesus for 9 yards to the UNLV41 (#43 S.Suiaunoa). (13:31) No Huddle-Shotgun #22 J.Thomas rush middle for 1 yard loss to the UNLV40 (#43 S.Suiaunoa; #94 C.Godbout). (12:57) No Huddle-Shotgun #4 D.Lester rush left for 1 yard gain to the UNLV41 (#34 B.Siders; #96 J.Bertagnole). (12:23) #90 M.Nichols punt 50 yards to the WYO09 fair catch by #19 C.Cooley at WYO09. <i>3 plays, 9 yards, 01:50</i>	
		e starts at 12:19	
2-10 3-5 4-6	WYO09 WYO14 WYO13	Shotgun #6 A.Peasley pass incomplete short middle to #88 C.O'Brien. (12:14) Shotgun #4 H.Waylee rush middle for 5 yards gain to the WYO14 (#7 J.Woodard; #20 T.Holloway). (11:28) Shotgun #6 A.Peasley pass complete short left to #4 H.Waylee for 1 yard loss to the WYO13 (#95 A.Whitmore). (10:53) #39 C.Stewart punt 40 yards to the UNLV47 fair catch by #21 J.De Jesus at UNLV47. <i>3 plays, 4 yards, 01:33</i>	
2-10	UNLV47	<ul> <li>(10:47) No Huddle-Shotgun #1 J.Maiava pass incomplete short right to #11 R.White.</li> <li>(10:38) No Huddle-Shotgun #5 V.Davis rush right for 1 yard gain to the UNLV48 (#25 C.DeMarzo; #54 S.Harsh).</li> <li>(09:56) No Huddle-Shotgun #1 J.Maiava pass complete short middle to #19 K.Ballungay for 8 yards to the WYO44 (#6 K.Taylor).</li> </ul>	
4-1		(09:19) No Huddle-Shotgun #1 J.Maiava rush left for 5 yards loss to the WYO49 (#40 T.Westland). <i>4 plays, 4 yards, 01:41</i>	
	•	e starts at 09:05	
2-7	UNLV48	<ul> <li>(09:14) #4 H.Waylee rush middle for 3 yards gain to the UNLV48 (#38 M.McDuffie; #8 D.Johnson).</li> <li>(08:33) Shotgun #4 H.Waylee rush left for 0 yards to the UNLV48 (#38 M.McDuffie).</li> <li>(07:51) Shotgun #6 A.Peasley pass complete short left to #83 W.Pelissier for 8 yards to the UNLV40 (#32 R.Johnson), 1ST DOWN.</li> <li>(07:41) Timeout by WYO.</li> </ul>	P4
		Shotgun #6 A.Peasley pass complete short right to #11 W.Wieland for 7 yards to the UNLV33 (#2 J.Turner). (06:29) #4 H.Waylee rush right for 6 yards gain to the UNLV27 (#2 J.Turner; #9 J.Elad), 1ST DOWN.	R5
1-10	UNLV27	(05:51) #4 H.Waylee rush right for 3 yards gain to the UNLV24 (#99 K.Conley Jr.; #9 J.Elad).	
1-10	UNLV16	(05:09) #6 A.Peasley rush left for 8 yards gain to the UNLV16 (#7 J.Woodard), out of bounds, 1ST DOWN. (04:28) #6 A.Peasley pass complete short left to #11 W.Wieland for 2 yards to the UNLV14 (#7 J.Woodard; #32 R.Johnson).	R6
1-G	UNLV05 UNLV01	<ul> <li>(03:45) #6 A.Peasley rush middle for 9 yards gain to the UNLV05 (#9 J.Elad; #20 T.Holloway), 1ST DOWN.</li> <li>(03:15) #6 A.Peasley rush middle for 4 yards gain to the UNLV01 (#9 J.Elad).</li> <li>(02:58) #11 W.Wieland rush right for 1 yard gain to the UNLV00 TOUCHDOWN, clock 02:58.</li> <li>#46 J.Hoyland kick attempt good (H: #39 C.Stewart, LS: #52 C.York).</li> </ul>	R7
	UNLVUS	Wyoming 14, UNLV 21.	
		11 plays, 51 yards, 06:07	
		#46 J.Hoyland kickoff 61 yards to the UNLV04 #21 J.De Jesus return 19 yards to the UNLV23 (#33 C.Shay; #44 M.Young).	
		arts at 02:53 (02:52) Shotgun #1 J.Maiava pass complete short left to #11 R.White for 24 yards to the UNLV47 (#40 T.Westland), 1ST DOWN.	P9
		(02:22) PENALTY UNLV False Start (#74 J.St. John) 5 yards from UNLV47 to UNLV42. NO PLAY. (02:06) No Huddle-Shotgun #1 J.Maiava pass incomplete short left to #4 D.Lester.	
2-15	UNLV42	(02:05) No Huddle-Shotgun #1 J.Maiava pass incomplete short right to #11 R.White broken up by #6 K.Taylor. (01:58) Timeout by NLV.	
4-15	UNLV42	(01:58) No Huddle-Shotgun #1 J.Maiava pass incomplete short left to #0 S.McKie broken up by #12 T.Davis. (01:50) #90 M.Nichols punt 44 yards to the WYO14 fair catch by #19 C.Cooley at WYO14. <i>4 plays, 19 yards, 01:09</i>	
		e starts at 01:44	DO
		(01:46) Shotgun #6 A.Peasley pass complete short right to #81 T.Welch for 13 yards to the WYO27 (#7 J.Woodard; #11 Z.Carter), 1ST DOWN. (01:28) Shotgun #6 A.Peasley pass complete deep left to #11 W.Wieland for 28 yards to the UNLV45 (#20 T.Holloway),	P8 P9
		1ST DOWN. (01:12) Shotgun #6 A.Peasley pass complete short left to #81 T.Welch for 5 yards to the UNLV40 (#11 Z.Carter).	F9
		(01:12) Shotgun #6 A.Peasley pass incomplete short middle to #83 W.Pelissier. (01:07) Timeout by NLV.	
3-5	UNLV40	(01:07) Shotgun #6 A.Peasley pass complete short middle to #5 A.Asante for 6 yards to the UNLV34 (#32 R.Johnson), 1ST DOWN.	P10
		<ul> <li>(01:03) Timeout by WYO.</li> <li>(01:03) Shotgun #6 A.Peasley rush right for 4 yards gain to the UNLV30 (#2 J.Turner).</li> <li>(00:39) Shotgun #17 E.Svoboda pass complete short left to #11 W.Wieland for 19 yards to the UNLV11 (#7 J.Woodard), 1ST DOWN.</li> </ul>	P11
		(00:36) Shotgun #22 S.Scott rush right for 1 yard gain to the UNLV10 (#20 T.Holloway). (00:14) Shotgun #6 A.Peasley pass intercepted by #5 C.Oliver at UNLV00 #5 C.Oliver return 3 yards to the UNLV03, out of bounds at UNLV03.	
	/ drive sta	9 plays, 76 yards, 01:32 arts at 00:12	

POWERED BY **Senius sports** 



#### 1-10 UNLV03 Kneel down by #1 J.Maiava at UNLV01 for loss of 2 yards. 1 plays, -2 yards, 00:12

	Time 1st Downs						Conve	rsions			
Summary	Score	Poss	R	Р	Х	Т	3rd	4td	Rushing	Passing	Penalties
Wyoming	14	10:03	4	6	0	10	2-3	0-0	12-76	10-13-1-115	0-0
UŇLV	0	04:57	0	1	0	1	0-3	0-1	56	3-7-0-41	1-5





V-H

7-0

14-0

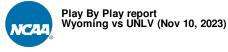
UNLV 0 1 56 41 3-7-0 12-35	
1 56 41 3-7-0	
56 41 3-7-0	
41 3-7-0	
3-7-0	
12-35	
12 00	
0-0	
0-0	
2-50	
1-3	
2-47.0	
0-0	
1-5	
04:57	
0 of 3	
0 of 1	
0-0	
Net TD	Lg Avg
1 0	1 1.0
1 0	1 1.0
-1 0	0 -1.0
-2 0	0 -2.0
D Long	Sack
24	0
YAC T	D Long
17 0	) 24
8 0	) 9
1 0	) 8
0 0	0 0
Long Ir	n20 TB
50	2 0
TD	Long
TD	Long
0	31
Sacks	TFL
0.0	0.0
0.0	0.0
0.0	0.0
0.0	0.0
	1-3       2-47.0       0-0       1-5       04:57       0 of 3       0 of 4       0 of 3       0 of 3       0 of 3       0 of 4       1       1       0       -1       0       -1       0       -2       0       -1       0       -2       0       -1       0       -2       0       -1       0       -2       0       -1       0       -2       0       -1       0       -2       0       -1       0 <tr< td=""></tr<>

Qtr Time Scoring Play

2nd 14:09 WYO - #6 A.Peasley 32 yd rush (#46 J.Hoyland kick), 3-53, 01:47

2nd 02:58 WYO - #11 W.Wieland 1 yd rush (#46 J.Hoyland kick), 11-51, 06:07





### **3rd Quarter**

		Sid Quarter	
		#46 J.Hoyland kickoff 59 yards to the UNLV06 #21 J.De Jesus return 23 yards to the UNLV29 (#13 I.Bell; #44 M.Young).	
		arts at 14:54	
		Shotgun #5 V.Davis rush right for 3 yards gain to the UNLV32 (#8 B.Coors).	_
2-7	UNLV32	No Huddle-Shotgun #1 J.Maiava pass complete short left to #11 R.White for 9 yards to the UNLV41 (#6 K.Taylor), out of	P10
		bounds, 1ST DOWN.	
		PENALTY UNLV False Start (#70 T.Shanks) 5 yards from UNLV41 to UNLV36. NO PLAY.	
		Shotgun #1 J.Maiava rush right for 7 yards gain to the UNLV43 (#8 B.Coors).	
		No Huddle-Shotgun #1 J.Maiava rush left for 6 yards gain to the UNLV49 (#6 K.Taylor; #42 I.White).	
		No Huddle-Shotgun #1 J.Maiava pass incomplete deep middle to #6 D.Gicinto.	
4-2	UNLV49	#90 M.Nichols punt 42 yards to the WYO09 fair catch by #19 C.Cooley at WYO09 PENALTY WYO Illegal Block After FC	
		Signal (#18 K.Parks) 5 yards from WYO09 to WYO04.	
		5 plays, 20 yards, 02:26	
		e starts at 12:28	
		Shotgun #4 H.Waylee rush middle for 4 yards gain to the WYO08 (#38 M.McDuffie).	-
		Shotgun #4 H.Waylee rush middle for 7 yards gain to the WYO15 (#20 T.Holloway), 1ST DOWN.	R12
		Shotgun #6 A.Peasley pass incomplete short left to #20 R.Marquez.	Dia
2-10	WY015	Shotgun #6 A.Peasley pass complete short left to #11 W.Wieland for 16 yards to the WYO31 (#2 J.Turner; #5 C.Oliver),	P13
		1ST DOWN.	
	) WYO31	#6 A.Peasley rush right for 1 yard gain to the WYO32 (#7 J.Woodard), out of bounds.	
	WYO32	Shotgun #22 S.Scott rush middle for 3 yards gain to the WYO35 (#10 F.Thompkins).	
	WYO35		
4-6	WYO35		
	V drive et	7 plays, 31 yards, 03:24 arts at 09:04	
		No Huddle-Shotgun #26 C.Reese rush left for 3 yards gain to the UNLV33 (#96 J.Bertagnole).	
		No Huddle-Shotgun #26 C.Reese rush middle for 4 yards gain to the UNLV37 (#56 S.Harsh).	
		No Huddle-Shotgun #20 Onleese rush middle for 4 yards gain to the ONEVO7 (#34 Onlarsh). No Huddle-Shotgun #1 J.Maiava pass complete short right to #21 J.De Jesus for 18 yards to the WYO45 (#31 W.Ekeler),	P11
0-0		out of bounds, 1ST DOWN.	
1-10	WYO45	No Huddle-Shotgun #22 J.Thomas rush right for 6 yards gain to the WYO39 (#43 S.Suiaunoa).	
	WYO39	No Huddle-Shotgun #22 J.Thomas rush left for 4 yards gain to the WYO35 (#43 S.Suiaunoa; #96 J.Bertagnole), 1ST	R12
<u> </u>		DOWN.	1112
1-10	WYO35	No Huddle-Shotgun #1 J.Maiava pass complete short right to #21 J.De Jesus for 5 yards to the WYO30 (#6 K.Taylor), out	
		of bounds.	
2-5	WYO30	No Huddle-Shotgun #22 J.Thomas rush middle for 1 yard gain to the WYO29 (#96 J.Bertagnole).	
3-4		PENALTY UNLV False Start (#73 A.Makihele) 5 yards from WYO29 to WYO34. NO PLAY.	
3-9	WYO34	No Huddle-Shotgun #1 J.Maiava pass complete short right to #11 R.White for 11 yards to the WYO23 (#31 W.Ekeler), out	P13
		of bounds, 1ST DOWN.	
1-10	WYO23	No Huddle-Shotgun #5 V.Davis rush middle for 3 yards gain to the WYO20 (#13 I.Bell; #28 E.Gibbs).	
2-7		No Huddle-Shotgun #4 D.Lester rush right for 2 yards gain to the WYO18 (#90 G.Meyer; #93 D.Harris).	
3-5		No Huddle-Shotgun #1 J.Maiava rush left for 9 yards gain to the WYO09 (#12 T.Davis), out of bounds, 1ST DOWN.	R14
	WYO09	No Huddle-Shotgun #5 V.Davis rush middle for 4 yards gain to the WYO05 (#28 E.Gibbs; #96 J.Bertagnole).	
	WYO05	No Huddle-Shotgun #1 J.Maiava pass complete short middle to #19 K.Ballungay for 5 yards to the WYO00 TOUCHDOWN,	
		clock 02:46.	
	WYO03	#18 J.Pizano kick attempt good (H: #90 M.Nichols, LS: #59 W.Hardan).	
		Wyoming 14, UNLV 28.	
		13 plays, 70 yards, 06:18	
		#83 A.Meono kickoff 60 yards to the WYO05 fair catch by #5 A.Asante at WYO05.	
		e starts at 02:46	
		Shotgun #6 A.Peasley rush right for 9 yards gain to the WYO34, End Of Play.	
		No Lluddle #C A Deceley web middle for 0 yerds gein to the MMOOZ (#O, L Flad, #OF A Minimare), 1CT DOM/N	

2-1 WYO34 No Huddle #6 A.Peasley rush middle for 3 yards gain to the WYO37 (#9 J.Elad; #95 A.Whitmore), 1ST DOWN. R14

1-10 WY037 Shotgun #6 A.Peasley sacked for loss of 10 yards to the WY027 (#7 J.Woodard, #95 A.Whitmore).
2-20 WY027 Shotgun #6 A.Peasley pass complete short left to #81 T.Welch for 32 yards to the UNLV41 (#38 M.McDuffie), 1ST DOWN. P15
1-10 UNLV41 Shotgun #4 H.Waylee rush left for 1 yard gain to the UNLV40 (#13 C.Jenkins).

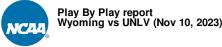
	Time		1st D	owns		Conve	rsions			
ore	Poss	R	Р	Х	Т	3rd	4td	Rushing	Passing	Penalties
0	06:10	2	2	0	4	0-1	0-0	8-18	2-4-0-48	1-5
7	08:50	2	3	0	5	3-4	0-0	12-52	5-6-0-48	2-10
2	0 7	ore Poss 0 06:10	ore         Poss         R           0         06:10         2	ore         Poss         R         P           0         06:10         2         2	ore         Poss         R         P         X           0         06:10         2         2         0	ore         Poss         R         P         X         T           0         06:10         2         2         0         4	ore         Poss         R         P         X         T         3rd           0         06:10         2         2         0         4         0-1	ore         Poss         R         P         X         T         3rd         4td           0         06:10         2         2         0         4         0-1         0-0	ore         Poss         R         P         X         T         3rd         4td         Rushing           0         06:10         2         2         0         4         0-1         0-0         8-18	pre         Poss         R         P         X         T         3rd         4td         Rushing         Passing           0         06:10         2         2         0         4         0-1         0-0         8-18         2-4-0-48





THIRD QUARTER									WYO				UNLV			
Score									0				7			
FIRST DOWNS									4				5			
RUSHES-YARDS (NE	T)								8-18				12-52	2		
PASSING YDS (NET)	1								48				48			
Passes Cmp-Att-Int									2-4-0				5-6-0			
TOTAL OFFENSE PL	AYS-YAF	RDS							12-66				18-10	0		
Fumble Returns-Yards	3								0-0				0-0			
Punt Returns-Yards									0-0				0-0			
Kickoff Returns-Yards									0-0				1-23			
Interception Returns-Y	'ards								0-0				0-0			
Punts (Number-Avg)									1-35.0				1-42.0	)		
Fumbles-Lost									0-0				0-0			
Penalties-Yards									1-5				2-10			
Possession Time									06:10				08:50	)		
Third-Down Conversio	ns								0 of 1				3 of 4	ŀ		
Fourth-Down Conversi	ons								0 of 0				0 of 0	)		
Red-Zone Scores-Cha	nces								0-0				1-1			
	v	VYON	IING							UN	LV					
Rushing	No.	Gain	Loss	Net	TD	Lg	Avg	Rushing	No.	Gain	Loss	Net	TD	Lg	Avç	
Harrison Waylee	3	12	0	12	0	7	4.0	Jayden Maiava	3	22	0	22	0	9	7.3	
Andrew Peasley	4	13	10	3	0	9	0.8	Jai'Den Thomas	3	11	0	11	0	6	3.7	
Sam Scott	1	3	0	3	0	3	3.0	Vincent Davis	3	10	0	10	0	4	3.3	
								Courtney Reese	2	7	0	7	0	4	3.5	
Passing	C-A-I	Y	ds 1	٢D	Long	3	Sack	Passing	C-A-I	۱	(ds 1	D	Long		Sack	
Andrew Peasley	2-4-0	2	18	0	32		1	Jayden Maiava	5-6-0		48	1 18			0	
Receiving	TAR	No.	Yards	YA	C	TD	Long	Receiving	TAR	No.	Yards	YA	C .	TD	Long	
Treyton Welch	1	1	32	29	9	0	32	Jacob De Jesus	2	2	23	1	4	0	18	
Wyatt Wieland	1	1	16	20	0	0	16	Ricky White	2	2		) 3		0		
Ryan Marquez	1	0	0	0	)	0 0		Kaleo Ballungay	1	1	5	0		1	5	
Ayir Asante	1	0	0	0	)	0	0	Dominic Gicinto	1	0	0	(	)	0	0	
Punting	No.	Yds	Avg	Lon	ng	In20	тв	Punting	No.	Yds	Avg	Lor	ng	In20	тв	
Clayton Stewart	1	35	35.0	35	5	0	0	Marshall Nichols	1	42	42.0	42	2	1	0	
Punt Returns	No.		Yards		TD	L	.ong	Punt Returns	No.		Yards		TD	L	ong	
Kick Returns	No.		Yards	1	TD	L	.ong	Kick Returns	No.		Yards		TD	L	ong	
							-	Jacob De Jesus	1		23		0		23	
Tackles	UA-A	۱	Total	5	Sacks		TFL	Tackles	UA-A	4	Total	:	Sacks		TFL	
Jordan Bertagnole	2-2		4		0.0		0.0	Alexander Whitmore	0-2		2		0.5		0.5	
Kolbey Taylor	2-1		3		0.0		0.0	Jackson Woodard	1-1		2		0.5		0.5	
Buck Coors	2-0		2		0.0		0.0	Marsel McDuffie	2-0		2		0.0		0.0	
Easton Gibbs	0-2		2		0.0		0.0	Cameren Jenkins	1-0		1		0.0		0.0	
	0 -						0.0	ounoron oonnin					0.0			





## 4th Quarter

- 2-9 UNLV40 Shotgun #22 S.Scott rush right for 6 yards gain to the UNLV34 (#9 J.Elad; #38 M.McDuffie).
- 3-3 UNLV34 Shotgun #6 A.Peasley pass incomplete short middle to #5 A.Asante broken up by #13 C.Jenkins.
- 4-3 UNLV34 #46 J.Hoyland field goal attempt from 52 yards NO GOOD (H: #39 C.Stewart, LS: #52 C.York), clock 14:06, End Of Play.

8 plays, 41 yards, 03:40

#### UNLV drive starts at 14:06

UNL	anve sta		
		Shotgun #4 D.Lester rush left for 4 yards gain to the UNLV38 (#43 S.Suiaunoa).	
2-6	UNLV38	Shotgun #4 D.Lester rush left for 10 yards gain to the UNLV48 (#42 I.White), 1ST DOWN.	R15
1-10	UNLV48	Shotgun #4 D.Lester rush left for 1 yard gain to the UNLV49 (#28 E.Gibbs; #40 T.Westland).	
2-9	UNLV49	No Huddle-Shotgun #1 J.Maiava pass incomplete deep right to #11 R.White broken up by #12 T.Davis.	
3-9	UNLV49	No Huddle-Shotgun #1 J.Maiava pass complete short middle to #19 K.Ballungay for 15 yards to the WYO36 (#43	P16
		S.Suiaunoa), 1ST DOWN.	
1-10	WYO36	No Huddle-Shotgun #1 J.Maiava rush middle for 3 yards gain to the WYO33 (#28 E.Gibbs; #90 G.Meyer).	
2-7	WYO33	No Huddle-Shotgun #26 C.Reese rush middle for 2 yards gain to the WYO31 (#28 E.Gibbs; #54 S.Harsh).	
3-5	WYO31	No Huddle-Shotgun #1 J.Maiava pass complete short right to #22 J.Thomas for 6 yards to the WYO25 (#12 T.Davis), 1ST	P17
		DOWN.	
-	WYO25	No Huddle-Shotgun #1 J.Maiava pass complete short left to #11 R.White for 5 yards to the WYO20 (#12 T.Davis).	
-	WYO20	No Huddle-Shotgun #26 C.Reese rush middle for 4 yards gain to the WYO16 (#94 C.Godbout).	
3-1	WYO16	No Huddle-Shotgun #1 J.Maiava pass complete short middle to #87 C.Earls for 8 yards to the WYO08 (#3 A.Johnson)	
		PENALTY UNLV Holding (#70 T.Shanks) 10 yards from WYO16 to WYO26. NO PLAY.	
-	WYO26	No Huddle-Shotgun #1 J.Maiava pass complete short right to #21 J.De Jesus for 5 yards to the WYO21 (#12 T.Davis).	
4-6	WYO21	#18 J.Pizano field goal attempt from 39 yards GOOD (H: #90 M.Nichols, LS: #59 W.Hardan), clock 07:41.	
		Wyoming 14, UNLV 31.	

# 12 plays, 45 yards, 06:25

#83 A.Meono kickoff 61 yards to the WYO04 #5 A.Asante return 10 yards to the WYO14 (#10 F.Thompkins).

## Wyoming drive starts at 07:37

- 1-10 WYO14 Shotgun #6 A.Peasley pass incomplete deep left to #83 W.Pelissier broken up by #32 R.Johnson.
- 2-10 WYO14 Shotgun #83 W.Pelissier rush right for 2 yards loss to the WYO12 (#7 J.Woodard; #10 F.Thompkins).
- 3-12 WYO12 Shotgun #6 A.Peasley pass incomplete short left to #22 S.Scott.
- 4-12 WYO12 #39 Č.Stewart punt 41 yards to the UNLV47 fair catch by #21 J.De Jesus at UNLV47.
  - 3 plays, -2 yards, 01:00

#### UNLV drive starts at 06:37

	v unive sta		
1-10	UNLV47	Shotgun #5 V.Davis rush middle for 0 yards to the UNLV47 (#31 W.Ekeler; #94 C.Godbout).	
2-10	UNLV47	No Huddle-Shotgun #5 V.Davis rush middle for 2 yards gain to the UNLV49 (#33 C.Shay).	
3-8	UNLV49	No Huddle-Shotgun #1 J.Maiava rush left for 9 yards gain to the WYO42 (#33 C.Shay; #40 T.Westland), 1ST DOWN.	R18
		(04:26) Timeout by NLV.	
1-10	WYO42	No Huddle-Shotgun #1 J.Maiava rush right for 1 yard gain to the WYO41 (#33 C.Shay), out of bounds.	
2-9	WYO41	No Huddle-Shotgun #26 C.Reese rush left for 1 yard gain to the WYO40 (#33 C.Shay; #40 T.Westland).	
		(03:04) Timeout by NLV.	
3-8	WYO40		P19
1-10	WYO24	No Huddle-Shotgun #26 C.Reese rush middle for 1 yard loss to the WYO25 (#54 S.Harsh; #90 G.Meyer).	
2-11	WYO25	No Huddle-Shotgun #22 J.Thomas rush middle for 0 yards to the WYO25 (#28 E.Gibbs; #34 B.Siders).	
	WYO25	No Huddle-Shotgun #1 J.Maiava pass incomplete short middle to #11 R.White.	
<u>4-11</u>	WYO25	#18 J.Pizano field goal attempt from 43 yards GOOD (H: #90 M.Nichols, LS: #59 W.Hardan), clock 00:47.	,
		Wvoming 14. UNLV 34.	

# 10 plays, 28 yards, 05:50

#83 A.Meono kickoff 61 yards to the WYO04 fair catch by #5 A.Asante at WYO04.

#### Wyoming drive starts at 00:47

- 1-10 WYO25 Shotgun #17 E.Svoboda pass complete short left to #22 S.Scott for 5 yards to the WYO30 (#7 J.Woodard).
- 2-5 WYO30 No Huddle-Shotgun #17 E.Svoboda pass incomplete short left to #22 S.Scott.
- 3-5 WYO30 No Huddle-Shotgun #17 E.Svoboda pass complete short right to #83 W.Pelissier for 7 yards to the WYO37 (#9 J.Elad), P16 1ST DOWN.

2-9 WYO38 No Huddle-Shotgun #17 E.Svoboda pass incomplete short left to #20 R.Marquez.

5 plays, 13 yards, 00:47

		Time		1st D	owns		Conve	rsions			
Summary	Score	Poss	R	Р	Х	т	3rd	4td	Rushing	Passing	Penalties
Wyoming	0	02:45	0	1	0	1	1-3	0-0	2-4	3-8-0-13	0-0
UNLV	6	12:15	2	3	0	5	4-6	0-0	13-36	5-7-0-47	1-10



<sup>1-10</sup> WYO37 No Huddle-Shotgun #17 E.Svoboda pass complete short left to #22 S.Scott for 1 yard to the WYO38 (#9 J.Elad; #38 M.McDuffie).



0-6

FOURTH QUARTER									WYO				UNL	v	
Score									0				6		
FIRST DOWNS									1				5		
RUSHES-YARDS (NE	ET)								2-4				13-36	6	
PASSING YDS (NET	)								13				47		
Passes Cmp-Att-Int									3-8-0				5-7-0	)	
TOTAL OFFENSE PI	_AYS-YAF	RDS							10-17				20-83	3	
Fumble Returns-Yards	3								0-0				0-0		
Punt Returns-Yards									0-0				0-0		
Kickoff Returns-Yards	6								1-10				0-0		
Interception Returns-	/ards								0-0				0-0		
Punts (Number-Avg)									1-41.0				0-0.0	)	
Fumbles-Lost									0-0				0-0		
Penalties-Yards									0-0				1-10	)	
Possession Time									02:45				12:15	5	
Third-Down Conversion	ons								1 of 3				4 of 6	6	
Fourth-Down Convers	ions								0 of 0				0 of (	0	
Red-Zone Scores-Cha	ances								0-0				1-1		
	V	VYON	IING							UNL	V				
Rushing	No.	Gain	Loss	Net	TD	Lg	Avg	Rushing	No.	Gain	Loss	Net	TD	Lg	A
Sam Scott	1	6	0	6	0	6	6.0	Donavyn Lester	3	15	0	15	0	10	5
Will Pelissier	1	0	2	-2	0	0	-2.0	Jayden Maiava	3	13	0	13	0	9	4.
								Courtney Reese	4	7	1	6	0	4	1.
								Vincent Davis	2	2	0	2	0	2	1.
Passing	C-A-I	Y	′ds T	ГD	Lon	g	Sack	Passing	C-A-I	Y	′ds <sup>·</sup>	TD	Long	3	Sacl
Evan Svoboda	3-5-0		13	0	7		0	Jayden Maiava	Jayden Maiava 5-7-0		0 47		16		0
Andrew Peasley	0-3-0		0	0	0		0								
Receiving	TAR	No.	Yards	Y A	AC	TD	Long	Receiving	TAR	No.	Yards	s YA	AC	TD	Lon
Sam Scott	4	2	6	3	3	0	5	Ricky White	4	2	21	(	)	0	16
Will Pelissier	2	1	7	1	1	0	7	Kaleo Ballungay	1	1	15	4	1	0	15
Ayir Asante	1	0	0	(	)	0	0	Jai'Den Thomas	1	1	6	1	3	0	6
Ryan Marquez	1	0	0	(	)	0	0	Jacob De Jesus	1	1	5	4	1	0	5
Punting	No.	Yds	Avg	Lor	ng	In20	тв	Punting	No.	Yds	Avg	Loi	ng	In20	т
Clayton Stewart	1	41	41.0	41	1	0	0						-		
Punt Returns	No.		Yards		TD	L	.ong	Punt Returns	No.		Yards		TD	L	ong
Kick Returns	No.		Yards		TD		.ong	Kick Returns	No.		Yards		TD		ong
Ayir Asante	1		10		0		10								
Tackles	UA-A	1	Total	:			TFL	Tackles	UA-	A	Total	;	Sacks	s T	
Connor Shay	2-2		4		0.0		0.0	Jett Elad	1-2		3	0.0		0.0	
Easton Gibbs	0-4		4		0.0		0.0	Fred Thompkins	1-1			0.0			
Tyce Westland	0-3		3		0.0		0.0	Jackson Woodard	1-1				0.0	0.5	
Tyrecus Davis	3-0		3		0.0		0.0	Marsel McDuffie	0-2		2		0.0		0.0
Qtr Time Scoring			-						52		-				V-
4th 07:41 UNLV - #	•	0 30 1	d EG 10	45 00	.25										0-
401 U/.41 UNLV - #	io J.Fizali	10 39 y	u ru, 12	-40,00	.20										0-

4th 00:47 UNLV - #18 J.Pizano 43 yd FG, 10-28, 05:50

