

SCORE BY QUARTERS

Team	1st	2nd	3rd	4th	Total
Boise St.	14	17	10	3	44
UNLV	7	10	3	0	20

SCORING SUMMARY

Qtr	Time	Scoring Play	V-H
1st	11:08	BSU - #10 T.Green 8 yd rush (#35 J.Dalmas kick), 7-75, 03:52	7-0
1st	06:45	UNLV - #5 V.Davis 5 yd rush (#18 J.Pizano kick), 12-87, 04:18	7-7
1st	02:21	BSU - #2 A.Jeanty 5 yd rush (#35 J.Dalmas kick), 8-75, 04:24	14-7
2nd	14:49	UNLV - #10 F.Thompkins 47 yd interception return (#18 J.Pizano kick), 01:32	14-14
2nd	13:32	BSU - #81 A.Bolt 57 yd pass from #10 T.Green (#35 J.Dalmas kick), 3-75, 01:17	21-14
2nd	12:10	BSU - #10 T.Green 70 yd rush (#35 J.Dalmas kick), 1-70, 00:12	28-14
2nd	07:23	BSU - #35 J.Dalmas 31 yd FG, 7-16, 03:31	31-14
2nd	03:35	UNLV - #18 J.Pizano 51 yd FG, 9-42, 03:48	31-17
3rd	11:07	UNLV - #18 J.Pizano 46 yd FG, 12-45, 03:47	31-20
3rd	05:03	BSU - #35 J.Dalmas 50 yd FG, 10-41, 06:04	34-20
3rd	00:16	BSU - #85 M.Lauter 16 yd pass from #10 T.Green (#35 J.Dalmas kick), 6-59, 03:01	41-20
4th	03:43	BSU - #35 J.Dalmas 22 yd FG, 7-79, 04:12	44-20

TIME DETAILS

Kickoff time: 12:09 PM End of Game: 03:23 PM Total elapsed: 03:14

OFFICIALS

Referee: Jonathan Noli Umpire: Rod Tucker Linesman: Rob Marks Line judge: Jack Kuntz Back judge: Gregory Rattler Jr. Field judge: Terrell Turner Side judge: Josh Aragon Center judge: Chris Booker Replay Official: Bill Stimmel

WEATHER

Indoor 55 F





FULL GAME

BOISE ST.

RUSHING	No.	Gain	Loss	Net	TD	Lg	Avg
Ashton Jeanty	21	157	4	153	1	50	7.3
Taylen Green	8	95	5	90	2	70	11.2
George Holani	20	80	4	76	0	31	3.8
TEAM	2	0	18	-18	0	0	-9.0
Totals:	51	332	31	301	3	70	5.9

PASSING	C-A	-I	Yds	TD	L	ong	Sack
Taylen Green	12-1	5-1	226	2		57	1
Totals:	12-1	5-1	226	2		57	1
RECEIVING	TAR	No.	Yard	s Y/	AC	TD	Long
Billy Bowens	4	4	91	:	3	0	43
Austin Bolt	3	2	72	1	3	1	57
Ashton Jeanty	2	2	15	(6	0	10
Riley Smith	1	1	32	2	5	0	32
Matt Lauter	1	1	16	(0	1	16
George Holani	2	1	3	4	4	0	3
Jambres Dubar	1	1	-3		1	0	0
Shea Whiting	1	0	0	(0	0	0
Totals:	15	12	226	5	62	2	57

PUNTING			No.	Yds	Avg	Lo	ng	In20	ТВ
James Ferguson-Reynolds	5		2	74	37.0	3	8	0	0
	Tot	als:	2	74	37.0	3	8	0	0
RETURNS		Pun	t	H	Kicko	ff		Intere	cept
	No	Yds	. Lg	No	Yds	Lg	No	o Yd	s Lg
A'Marion McCoy	0	0	0	0	0	0	1	20) 20
Andrew Simpson	0	0	0	0	0	0	1	1	1
Totals:	0	0	0	0	0	0	2	21	20
FIELD GOALS		•	Qtr	т	ime	Di	st	Re	sult
Jonah Dalmas			2nd	0	7:23	3	1	G	DOD
Jonah Dalmas			3rd	0	5:03	5	0	G	DOD
Jonah Dalmas			4th	0	3:43	2	2	G	DOD
KICKOFFS			No.	Ya	rds	Avg	I	тв	OB
Jonah Dalmas			9	53	39	59.9)	1	1
ALL-PURPOSE			Rush	Rc	v Ki	R P	R	IR	Total
Ashton Jeanty			153	15	5 0	0)	0	168
Billy Bowens			0	91	0	0)	0	91
Taylen Green			90	0	0	0)	0	90
George Holani			76	3	0	0)	0	79

FUMBLES

Boise St. - Ashton Jeanty 1-1

UNLV - Jayden Maiava 1-1

UNLV

RUSHING			No.	G	ain	Loss	Ne	t T	D	Lg	Avg
Vincent Davis			14	(61	6	55	-	1	14	3.9
Jayden Maiava			5		19	2	17	()	9	3.4
Jacob De Jesus			2		9	0	9	()	9	4.5
Donavyn Lester			1		6	0	6	()	6	6.0
Jai'Den Thomas			1		2	0	2	()	2	2.0
Courtney Reese			1		0	0	0	()	0	0.0
Doug Brumfield			4		1	9	-8	()	1	-2.0
	Tota	ls:	28	1	98	17	81	1	1	14	2.9
PASSING			С	-A	-1	Yds	TD	L	.on	g	Sack
Jayden Maiava			15	-29	9-2	166	0		32		0
Doug Brumfield			3	-9-	0	51	0		28		2
	Tot	als:	18	-38	3-2	217	0		32		2
RECEIVING			TAI	R	No.	Yard	s \	'AC	Т	D	Long
Ricky White			9		6	86		13	(C	23
Jacob De Jesus			10)	6	55		41	(C	32
DeAngelo Irvin Jr.			4		2	42		13	(C	28
Vincent Davis			1		1	13		0	(C	13
Zyell Griffin			2		1	10		0	(C	10
Timothy Conerly			1		1	6		7	(C	6
Corey Thompson Jr.			5		1	5		0	(C	5
Kaleo Ballungay			4		0	0		0	(C	0
Dominic Gicinto			1		0	0		0	(С	0
Senika McKie			1		0	0		0	(C	0
	Tot	als:	38	;	18	217		74	(D	32
PUNTING			No.		Yds	Avg	L	ong	lı	n20	тв
Marshall Nichols			3		160	53.3		57		1	1
	Tot	als:	3		160	53.3		57		1	1
RETURNS		Pur	-			Kicko	ff			terc	•
	No	Yd			No	Yds	Lg	_	o	Yds	
Jacob De Jesus	1	5	5		7	181	50)	0	0
Fred Thompkins	0	0	C)	0	0	0	_	1	47	47
Totals:	1	5	5	5	7	181	50	1	1	47	47
FIELD GOALS			Q	tr	-	Гime	C	list	-	Re	sult
Jose Pizano			2n			03:35		51			OD
Jose Pizano			3r	d	•	11:07		46		GC	OD
KICKOFFS			No		Ya	ards	Av	g	Т	В	ОВ
Andra Maana			F			005	61	0	-		0

KICKOFFS	NO.	Yard	s	Avg	IR	OB
Andre Meono	5	305		61.0	1	0
ALL-PURPOSE	Rush	Rcv	KR	PR	IR	Total
Jacob De Jesus	9	55	181	5	0	250
Ricky White	0	86	0	0	0	86
Vincent Davis	55	13	0	0	0	68
Fred Thompkins	0	0	0	0	47	47





Runing123Pensing812Pensing30110Pentyly31PET VARDS RUNING30181Ruhang Attempts5.92.9Ruhang Attempts5.92.9Ruhang Attempts33298Yadis Gano Rushing33298Yadis Gano Rushing33298Yadis Gano Rushing33298Yadis Gano Rushing311NET YARDS PASSING226217Completions-Attempti-Int15.15.7Average Per Completion15.812.1Passing Touchdowns20Yadis Gano Rushing-Int5.92.9Total Offense Pays6666Average Per Completion16.811Passing Touchdowns2.43.60Total Offense Pays6.04.5Pentities: Number Vards2.43.60Pentities: Number Vards2.43.60Paratil States3.11.1Pentities: Number Yards01Pentities: Number Yards0.01Pentities: Number Yards0.01Pentities: Number Yards0.01Pentities: Number Yards0.01Pentities: Number Yards0.00.0Narats Per Klockoff3.37400Pentities: Number Yards0.00.0Pentities: Number Yards0.00.0Pentities: Number Yards0.00.0Pentiti	FULL GAME	BSU	UNLV
Pasnin pensity812Preshty361Rushing Attemptis30161Rushing Attemptis5929Rushing Touchdowns31Yards Galord Rushing3177Yards Galord Rushing3177Yards Galord Rushing3177Completions-Attemptis-Int12-15116-88-22Average Per Attempti15.15.7Average Per Attemptis-Int15.15.7Average Per Attemptis16.666Average Per Attemptis2.20.0Total OFFENSE YARDS52.7298Tali offinase plays6666Average Per Attemptis3.47.61Purster Standbards2.47.61Purster Standbards2.743.160Average Per Attempti3.7.053.3Nurd Attemptis3.7.053.3Nurd Stafe Per Purt3.7.053.3Nurd Stafe Per Purt3.7.05.3Toxatacks02Yards Der Kukoff3.9.36.10Stafe Per Kukoff3.740Stafe Per Kukoff3.740Pari catch01Pari catch0.05.0Nurd Stafe Per Kukoff0.05.0Nurd Stafe Per Kukoff0.00.0Pari catch0.00.0Pari catch0.00.0Pari catch0.00.0Pari catch0.00.0Pari catch0.0<	FIRST DOWNS	23	16
Prensity31Rushing Attempts30131Rushing Touchows5128Average Per Fush5.92.9Rushing Touchows3398Yards Galand Rushing33298Yards Eds Rushing3117NET VARDS PASING228217Completions-Attemptish15.15.7Average Per Completion16.82.1Pasing Toucholowins20Total Offense Per Attempti5.15.7Average Per Completion8.82.1Total Offense Yards5.272.86Total Offense Yards5.272.86Average Ser Completion8.04.5Total Offense Yards2.43.10Total Offense Yards3.247.61Purntiss: Number-Sust2.743.80Average Yards Per Purt37.05.3.3Net Yards Per Purt37.05.3.3Net Yards Per Purt3.74.0So Yards01Touchbacks11Streach11Streach11Net Yards Per Furt3.603.7Nort Yards0.01So Yards00Net Yards0.01Streach11Streach11Streach11Streach11Streach11Streach11Streach11	Rushing	12	3
Prenty31Prit YADDS RUSHING30184Rushing Autompts5128Average Per Ruth5.92.9Rushing Touchdoms31Yards Gamed Rushing33298Yards Last Rushing3117NET YADDS PASSING2.262.17Completions-Attempts-Int12.15-1118.638-2Average Per Attempt15.15.7Average Per Attempt16.82.1Passing Touchdoms2.20Total dense plays6.66.6Average Per Completions-Attempt6.11.1Passing Touchdoms2.43.60Total dense plays6.66.6Average Per Completion3.447.61Purnts-YADDS2.743.60Average Per Attempt3.74.60Average Vards Per Purt37.05.3.3Net Yards Per Purt37.05.3.3Net Yards Per Purt3.74.60Average Vards Per Purt3.74.60Average Vards Per Purt3.74.60Average Vards Per Purt3.74.60Strats011Exit Catch11Exit Catch11Average Per Return0.606.05Average Per Return0.606.05Average Per Return0.606.05Average Per Return0.606.55Average Per Return0.606.55Average Per Return0.606	Passing	8	12
NET VADDS RUSHING90191Average Par Rushing5.52.9Rushing Attompth5.52.9Rushing Touchdowns3.31Yards Gaind Rushing3.3298Yards Calord Rushing3.117Completions-Attomptis-Inti12.15118.38-2Completions-Attomptis-Inti15.15.7Average Par Completion18.812.1Passing Touchdowns2.20.0TOTAL OFFENSE YARDS5.672.86Average Sain Par Play8.04.5Total offense parks2.41.1Total offense yards3.247.61Passing Touchdowns2.743.160Average Sain Par Play8.04.5Average Yards Par Play3.04.5Average Yards Par Play3.03.10Average Yards Par Play3.03.10Average Yards Par Play3.03.10Average Yards Par Play3.03.10Stards Par Play01Touchbacks01Touchbacks03.0Part acth11Far catch11Far catch0.03.0Net Yards Par Kickoff0.00.0Net Yards Par Kickoff0.00.0Net Yards Par Kickoff0.00.0Net Yards Par Kickoff0.00.0Average Par Partur0.00.0Average Par Return0.00.0Average Par Return0.0	-	3	1
Average Per herh5.92.9Bushing Touchdowns3.01Yards Gaired Bushing3.3298Yards Gaired Bushing3.117Completions Attempts-Int12.15.118.38.2Completions Attempts-Int12.15.118.38.2Average Per Attempt15.15.7Average Per Attempt18.812.1Passing Touchdowns2.00Completions Attempts-Int2.80.1Average Per Completion18.812.1Passing Touchdowns2.00.1Average Carl Per Nato2.43.1Average Carl Per Nato3.243.6Average Carl Per Nato3.4546.7Inside 2001Average Carl Per Nato3.63.6Average Per Kickoff3.3740Touchbacks11Fair carch11Average Per Kickoff3.3740Average Per Rut0.05.0Average Per Rut0.05.0Average Per Kickoff3.3740Average Per Kickoff3.3740Average Per Kickoff3.65.2Average Per Kickoff0.05.0Average Per Kickoff0.05.0Average Per Kickoff0.05.0Average Per	NET YARDS RUSHING	301	81
Average Per Rush5.92.9Yards Gained Rushing31Yards Gained Rushing33298Yards Cained Rushing3117Completions Attempts Int12.1618.8Completions Attempts Int12.15.118.98.2Average Per Attempt15.15.7Average Per Attempt18.812.1Passing Tocubowns20TOTAL OFFENSE YARDS52.72.98Total OfFENSE YARDS6.06.0Average Per Ample8.04.5Fumbles: Number Lost2.11.1Panalise: Number Lost2.47.61Purters ARDS3.247.61Purters ARDS3.427.61Purters ARDS3.403.6Average Oards Per Purt34.546.7Inside 2001Net Yards Per Purt34.546.7Inside 2001Yards01Sto Yards01Sto Yards5.595.05Yards Per Kickoff33.740Touchtacks11Touchtacks11Pari Catch Yards00Newage Yards Pickickoff33.740Touchtacks00Purt Hards Per Kickoff0.05.5Purt Hards0.05.6Newage Park Pickickoff0.95.6Purt Hards0.95.6Purt Struss0.95.6Purt Struss0.	Rushing Attempts	51	28
Rushing Touchdowns31Yards Gained Rushing33298Yards Gained Rushing3117NET YARDS PASSING226217Completions Attompts Int12115-115.832Average Per Completion15.15.7Average Per Completion18.812.1Passing Touchdowns20TOTA OFFENSE YARDS2.7298Total offense plays6666Average Re Completion2.41.1Pansing Touchdowns2.47.61PUNTS YARDS2.743.160Average Variations Per Play8.04.5Average Variations Per Play3.703.3.3Net Yards Per Punt3.7.03.3.3Net Yards Per Punt3.7.03.3.3Net Yards Per Punt3.611sido 200150- Yards0.01Storads Per Klokoff3.740Touchbacks11111Fair catch11Average Variation Per Variation0.05.0New Yards Per Klokoff0.99.00Net Yards Per Klokoff0.05.0Net Yards Per Klokoff0.90.0Net Yards Per Klokoff0.00.0Net Yards Per Klokoff0.00.0Net Yards Per Klokoff0.00.0Net Yards Per Klokoff0.90.0Net Yards Per Klokoff0.90.0Net Yards Per Klokoff0.0 <t< td=""><td></td><td>5.9</td><td>2.9</td></t<>		5.9	2.9
Yandis Lasi Pushing3398Yandis Lasi Pushing3117NET YARDS PASSING226217Completions-Attempt-Inf12.15-118.38-2Average Per Attempt15.15.7Average Per Completion18.812.1Passing Touchdowns20TOTAL OFFENSE YARDS267298Total offense plays6666Average Cain Per Play8.04.5Fumbles: Number Last2.11.1Purter SARDS2.443.160Average Cain Per Play3.04.5Fumbles: Number Last2.443.160Average Cain Ser Per Play3.604.5Fumbles: Number Last2.443.60Average Cain Ser Per Play3.603.3Ner YardS Per Plut34.546.7Inside 2001Sor YardS0.02Touchbacks11Fair catch11Touchbacks11Fair Catch YardS0.05.0Newage YardS Per Klohff33.740Touchbacks11Fair Catch YardS0.05.0Newage Per Refum0.05.0Newage Per Refum0.05.0Newage Per Refum0.05.0Klochf Hums: Number YardS TD2.21-01.41-1Fair Catch YardS0.05.0Klochf Hums: Number YardS TD0.05.0Klochf Hums: Number YardS TD0.00.0	-	3	1
Yards Last Rushing 31 17 NET VARDS PASING 286 217 Completions-Attempts-Inf 12-15-1 18-38-2 Average Per Completion 18.6 12.1 Passing Fouchdowns 2 0 Total offense Pays 86 66 Average PC Completion 8.0 4.5 Total offense pays 86 66 Average Scale Completion 3.24 761 PurntS-XARDS 274 3.160 Average Vards Per Punt 37.0 53.3 Average Yards Per Punt 37.0 53.3 Net Yards Per Punt 37.0 53.3 Inside 20 0 1 Touchbacks 0 1 1 Fair catch 1 1 1 Varage Par Kickoff 59.9 50.05 24.9 Average Vards Per Kickoff 59.9 50.05 24.9 Varads Par Kickoff 59.9 50.05 25.0 Net Yards Per Kickoff 59.9 50.05 <td></td> <td>332</td> <td>98</td>		332	98
NET VARDS PASSING226217Completions-Attempts-Int1215-118.38-2Average Per Attempt15.15.7Average Per Attempt18.812.1Passing Touchdowns2.00TOTAL OFFENSE VARDS527288Total offense plays6666Average Cain Per Play8.04.5Fumbles: Number-Lost2.11.1Pursters: Number-Lost2.43.160Pursters: Number-Lost2.743.160Average Cain Per Play3.04.5Nu Yards Per Punt34.54.67Inside 2001Nu Yards Per Punt3.454.67Inside 2001Nu Yards Per Nut3.655.305Inside 2001Nu Yards Per Nut3.655.305Nu Yards Per Kickoff59.95.305Nu Yards Per Kickoff3.3.740Touchbacks11Touchbacks11Nu Yards Per Kickoff3.0.05.0Nu Yards Per Kickoff0.05.0Nu Yards Per Kickoff0.05.0Nu Yards Per Kickoff0.02.5Average Per Return0.02.5Average Per Return0.02.5Average Per Return0.05.0Average Per Return0.05.0Average Per Return0.05.0Average Per Return0.05.0Average Per Return0.00.0<	-		
Completions-Attempts-Init12-15-118-38-2Average Per Completion15.15.7Average Per Completion18.812.1Passing Touchdowns20Total OFTENES VANDS527298Total OftenENES VANDS8.04.5Total OftenENES VANDS3.247.61Purnbes: Number-Yards3.247.61PurntS-YARDS2.743.160Average Vards Per Punt37.053.3Net Yards Per Punt34.548.7Solv Yards Per Punt3.4548.7Touchbacks01Solv Yards01Touchbacks01KICKOFF-YANDS9.8961.0Average Yards Per Kickoff59.961.0Net Yards Per Kickoff50.050.0Average Per Return0.05.0Verage Per Return0.02.5.9Unt returns: Number Yards-TD0.40.00.0Vaerage Per Return0.00.0Average Per Return0.00.0Noter Yards0.00.0Sock Strictor7.144.15Funde Returns: Number Yards-TD0.40.0 </td <td></td> <td></td> <td></td>			
Average Per Attempt15.15.7Average Per Completion18.812.1Passing Touchdowns20TOTAL OFFENSE YARDS527298Total offense plays6.66.6Average Gain Per Play8.04.5Fundus: NumberLost2.11-1PuntErs: NumberYands2.47.61PuntErs: NumberYands2.47.61PuntErs: NumberYands2.743.160Average Yands Per Punt34.546.7Inside 200150- Yards0150- Yards01Fair catch11Net Yards Per Punt59.95.305Net Yards Per Kickoff59.961.0Net Yards Per Kickoff59.961.0Net Yards Per Kickoff9.611Net Yards Per Kickoff9.611Net Yards Per Kickoff9.611Net Yards Per Kickoff0.07.61Pair catch Yards0.05.0Pair catch Yards0.05.0Fair Catch Yards0.05.0Pair Catch Yards0.00.0Punt returns: Number Yards-TD0.00.0Average Per Return0.00.0Koch Truuts: Number Yds-TD0.00.0Average Per Return0.00.0Notarer0.00.0Sato Sato Sato Sato Sato Sato Sato Sato			
Average Per Completion 18.8 12.1 Passing Touchdowns 2 0 Total OFERS VARDS 227 298 Total Oferse Parlys 66 66 Average Gain Per Pay 8.0 4.5 Fumbles: Number-Lost 2:1 1.1 Penalties: Number-Yards 324 7-61 PUNTS-YARDS 324 3.60 Average Vards Per Punt 37.0 53.3 Net Yards Per Punt 37.0 53.3 Inside 20 0 1 So- Yards 0 2 Touchbacks 0 1 Fair catch 1 1 Fair catch Yards 9.69 61.0 Net Yards Per Kickoff 59.9 61.0 Net Yards Per Kickoff 59.9 61.0 Net Yards Per Kickoff 50.9 60.0 Net Yards Per Kickoff 50.0 60.0 Net Yards Per Kickoff 50.0 60.0 Net Yards Per Kickoff 0.0 0.0			
Passing Touchdowns 2 0 TOTAL OFFENSE YARDS 527 298 Total offense Plays 6.0 6.5 Average Gain Per Play 8.0 4.5 Fumbles: Number-Lost 2.1 1.1 PUNTS-VARDS 2.74 3.160 Average Yards Per Punt 3.4.5 4.6.7 Inside 20 0 1 50- Yards 0 1 Fair catch 1 1 KCKCOFF VARDS 539 5305 Average Yards Per Kuckoff 59.9 61.0 Net Yards Per Kuckoff 59.9 61.0 KCKCOFF VARDS 33.7 40 Average Yards Per Kuckoff 59.9 63.0 Net Yards Per Kuckoff 59.9 61.0 Net Yards Per Kuckoff 59.9 61.0 Net Yards Per Kuckoff 59.9 63.0 Net Yards Per Kuckoff 59.9 63.0 Net Yards Per Kuckoff 50.0 63.0 Net Yards Per Kuckoff 0.0 6.0 </td <td></td> <td></td> <td></td>			
TOTAL OFFENSE YARDS527298Total offense plays6666Averago Cain Per Play8.04.5Fumbles: Number-Lot2.11.1Penalties: Number-Yards3.247.61PUNTS-YARDS2.743.160Averago Kain Per Punt37.053.3Net Yards Per Punt34.546.7Inside 200150+ Yards02Touchbacks01Fair catch11Fair catch11Average Yards Per Kickoff59.96.10Net Yards Per Kickoff33.740Touchbacks080Punt etwiss: Number-Yards-TD0.4050Net Yards Per Kickoff33.740Fair catch Yards080Punt returns: Number-Yards-TD0.4050Ner Yards Per Return0.025.9Nerage Per Return0.025.9Interception: Number Yards-TD0.400.0Average Per Return0.00Nerage Per Return0.00Possession Time37.1022.501st Cauter0.93.752.332nd Quarter0.90.554th Quarter0.90.554th Quarter0.90.554th Quarter0.00.551st Cauter0.551.2Touchbacks551.2Touchbacks551.2Touchbacks0.551.2Touchb			
Total offense plays6666Average Gain Per Play8.04.5Penalties: Number-Lost2.11.1Penalties: Number-Yards3.247.61PUNTS-YARDS2.743.160Average Yards Per Punt34.546.7Inside 200150+ Yards02Touchbacks01Fair catch11KICKOFF-YARDS9.5395.305Average Yards Per Kickoff59.961.0Touchbacks11Touchbacks11Touchbacks11Touchbacks11Touchbacks080Punt returns: Number-Yards-TD0.05.0Average Per Return0.05.0Average Per Return0.025.9Interceptions: Number-Yds-TD0.0-00.0Average Per Return0.025.9Interceptions: Number-Yds-TD0.0-00.0Possesion Time37.1022.501st Quarter0.030.52.32nd Quarter0.030.55.54th Quarter0.030.55.52nd Quarter0.01.3Feat-Zone Scores-Chances5.51.2Field goals2.40.2Field goals2.40.2PAT Kickis5.52.2PAT Kickis5.52.2PAT Kickis5.52.2PAT Kickis5.52.2PAT Kickis5.52.2<	-		-
Average Gain Per Play8.04.5Fumbles: Number-Lost2-11-1Punthes: Number-Yards3247-61PUNTS-YARDS2-743-160Average Yards Per Punt37.053.3Net Yards Per Punt34.546.7Inside 200150+ Yards02Touchbacks01Fair catch11KICKOFF-YARDS9-5395-305Average Yards Per Kickoff59.96-61.0Net Yards Per Kickoff33.740Touchbacks11Fair catch Yards0.080Punt returns: Number-Yards-TD0-0-01-50Average Per Return0.05.0Kickoff returns: Number-Yards-TD0-0-01-50Average Per Return0.025.9Interceptions: Number-Yds-TD0-0-025.9Interceptions: Number-Yds-TD0-0-00-0Average Per Return0.00.025.9Interceptions: Number-Yds-TD0-0-00.0Possession Time37.1022.5014.7Ist Quarter0.93705.2324.9And Quarter0.00.555.5Ath Quarter0.01.3RetZ-Der Scores-Chances5.51.2Touchboxins35.51.2Fiel doals3.61.2Fiel doals3.61.2Fiel doals3.61.2Fiel doals3.61.2Fiel doals <t< td=""><td></td><td></td><td></td></t<>			
Fundbes: Number-Yards2-11-1Penaltis: Number-Yards3-247-61PurntS-YArds3-743-160Average Yards Per Punt37,053.3Net Yards Per Punt34,546,7Inside 200150+ Yards02Touchbacks01Fair catch11KICKOFF-YARDS9-5395005Average Yards Per Kickoff59.961.0Net Yards Per Kickoff33.740Touchbacks11Fair Catch Yards080Purt returns: Number-Yards-TD0-0-015-0Average Per Return0.025.9Interceptions: Number Yds-TD0-0-014-71Average Per Return0.00Average Per Return0.00Average Per Return0.00Average Per Return0.025.9Interceptions: Number Yds-TD0-0-00Average Per Return0.00Average Per Return0.00Average Per Return0.00Average Per Return0.00Ist Quarter0.93705.232nd Quarter0.93705.232nd Quarter0.030.554th Quarter0.030.551st Quarter0.030.552nd Quarter0.030.25Field Quals2.651.2Touchbarks7.146.15Field Quals2.60.2			
Penalties: Number-Yards3-247-61PUNTS-YARDS2.743-160Average Yards Per Punt34.546.7Inside 200150- Yards02Touchbacks01Fair catch11KICKOFF-YARDS95.9961.0Net Yards Per Kickoff59.961.0Net Yards Per Kickoff33.740Touchbacks11Fair catch11Fair Catch Yards080Punt terms: Number-Yards-TD0-005.0Kickoff returns: Number-Yards-TD0.005.0Kickoff returns: Number-Yards-TD0.007.181-0Average Per Return0.05.0Kickoff returns: Number-Yards-TD0.000.0Net Sards00Possession Time37.1022.501st Quarter09.3705.232rd Quarter09.0505.553rd Quarter0.01.3Red-Zone Scores-Chances5.51.2Touchbowns35.41.2Touchbowns35.51.2Touchbowns35.51.2Touchbowns35.51.2PAT Kicks5.52.2Stock By: Number-Yards01.3Red-Zone Scores-Chances35.51.2Touchbowns35.51.2Third-Down Conversions7.146.15Fourth-Down Conversions5.51.2Third-Downs35.51.2 <td></td> <td></td> <td></td>			
PUNTS-YARDS2-743-160Average Yards Per Punt37.058.3Inside 200150+ Yards02Touchbacks01Fair catch11KICKOFF-YARDS95.3953.05Average Yards Per Kickoff53.3740Touchbacks11Fair catch33.740Touchbacks11Fair catch Yards061.0Net Yards Per Kickoff33.740Touchbacks11Fair Catch Yards0.05.0Nerage Per Return0.05.0Average Per Return0.05.0Average Per Return0.05.0Kickoff Teutrus: Number-Yds-TD0.025.9Interceptions: Number-Yds-TD0.00Miscellanous Yards00Poseessin Time37.1022501st Quater0.93705.232nd Quater0.05.54th Quater0.06.54th Quater0.06.51st Quater0.06.151st Quater0.06.152nd Quater0.01.4Red-Zone Sciones-Chances5.51.2Third-Down Oriversions7.146.15Fourth-Down Conversions0.01.3FourthOwn Conversions5.51.2Touchdowns5.51.2Scioks By: Number-Yards2.81.3PAT Kicks5.52.2 </td <td></td> <td></td> <td></td>			
Average Yards Per Punt 37.0 \$3.3 Net Yards Per Punt 34.5 46.7 Inside 20 0 1 50+ Yards 0 2 Touchbacks 0 1 Fair catch 1 1 KICKOFF-YARDS 9-539 5-305 Average Yards Per Klokoff 59.9 61.0 Net Yards Per Klokoff 33.7 40 Touchbacks 1 1 Fair Catch Yards 0 80 Punt returns: Number-Yards-TD 0-0-0 15.0 Average Per Return 0.0 25.9 Net age Per Return 0.0 25.9 Interceptions: Number-Yds-TD 0-0-0 0 Miscellaneous Yards 0 0 Postession Time 37.10 22:50 1st Quarter 09.05 05:55 4th Quarter 09.05 05:55 4th Quarter 0.0 13 Sid Quarter 0.0 13 Quarter 0.0 <td></td> <td></td> <td></td>			
Net Yards Per Punt 34.5 46.7 Inside 20 0 1 50+ Yards 0 2 Touchbacks 0 1 Fair catch 1 1 KICKOFF-YARDS 9539 5.305 Average Yards Per Kickoff 33.7 40 Touchbacks 1 1 Fair Catch Yards 0 80 Punt returns: Number-Yards-TD 0-0-0 1.5-0 Average Pr Return 0.0 5.9 Average Per Return 0.0 25.9 Interceptions: Number-Yds-TD 0-0-0 1.47-1 Average Per Return 0.0 0 Average Per Return 0.0 0 Miscellaneous Yards 0 0 Possession Time 37:10 22:50 1st Quater 99:05 05:25 3rd Quarter 0 0 0 Quater 99:05 05:55 12 Third-Down Conversions 7:4 6:15 F			
Inside 200150+ Yards02Touchbacks01Fair catch11KICKOFF-YARDS9-5395-305Average Yards Per Kickoff33.740Touchbacks11Fair Catch Yards080Punt returns: Number-Yards-TD0-06.0Average Per Return0.05.0Kickoff returns: Number-Yds-TD0-0.05.0Kickoff returns: Number-Yds-TD0.05.0Kickoff returns: Number-Yds-TD0.025.9Interceptions: Number-Yds-TD0.00.0Average Per Return0.00.0Average Per Returns: Number-Yds-TD0.0-00.0Scellaneous Yards00Possesion Time9:37052322nd Quarter09:3705232nd Quarter09:3505.554th Quarter0:0304:57Fourth-Down Conversions0-01.3Red Zone Scores-Chances5.51.2Touchdowns3-51.2Field goals2.50.2Sacks By: Number-Yards2.81.3PAT Kicks5.52.221bs Conversions0-00-0Field Goals3-32.2			
50+ Yards 0 2 Touchbacks 0 1 Fair catch 1 1 KCKOFF-YARDS 9539 5305 Average Yards Per Kickoff 59.9 61.0 Net Yards Per Kickoff 33.7 40 Touchbacks 1 1 Fair Catch Yards 0 80 Punt returms: Number-Yds-TD 0-0 5.0 Average Per Returm 0.0 5.0 Kickoff returms: Number-Yds-TD 0-0 7.181-0 Average Per Returm 0.0 0 0 Kocater 0.0 0 0 0 Possession Time 37.10 22.50 1 1 Ist Quarter 09.05 05.555 1 1 Fourth-Down Conversions 0.0 0 0 1 Fourth-Down Conversions 0.0 0 1 1 Funder Edution 10.03 04:57 1 1 Touchdowms 3-5 1.2			
Touchbacks 0 1 Fair catch 1 1 KICKOFF-YARDS 9539 5-305 Average Yards Per Kickoff 59.9 61.0 Net Yards Per Kickoff 33.7 40 Touchbacks 1 1 Fair Catch Yards 0 00 80 Punt returns: Number-Yards-TD 0-00 5.0 Average Per Return 0.0 5.0 Kickoff returns: Number-Yds-TD 0.0 25.9 Interceptions: Number-Yds-TD 0-0.0 0 Average Per Return 0.0 0 Interceptions: Number-Yds-TD 0-0.0 0 Interceptions: Number-Yds-TD 0-0.0 0 Possession Time 37.10 22:50 1st Quarter 09.05 55:53 2nd Quarter 09.05 55:53 1dtu Quarter 0.0 4:57 Third-Down Conversions 7:14 6:15 Fouth-Down Conversions 35 1-2 Field goals 25			
Fair catch 1 1 KICKOFF-VARDS 9-539 5-305 Average Yards Per Kickoff 59.9 61.0 Net Yards Per Kickoff 33.7 40 Touchbacks 1 1 Fair Catch Yards 0 80 Punt returms: Number-Yards-TD 0-0-0 7.181-0 Average Per Returm 0.0 5.0 Kickoff returms: Number-Yds-TD 0.0 25.9 Interceptions: Number-Yds-TD 0.0 0 Average Per Returm 0.0 0 Miscellareous Yards 0 0 Possession Time 37:10 22:50 1st Quarter 09:37 05:23 2nd Quarter 09:37 05:55 4th Quarter 10:03 04:57 Third-Down Conversions 7.14 6-15 Fourth-Down Conversions 5.5 1.2 Field goals 2.5 0.2 Sacks By: Number-Yards 2.4 1.3 PAT Kicks 5.5 1.2			
KICKOFF-YARDS 9-539 5-305 Average Yards Per Kickoff 59.9 61.0 Net Yards Per Kickoff 33.7 40 Touchbacks 1 1 Fair Catch Yards 0 80 Punt returns: Number-Yards-TD 0-0-0 1-5-0 Average Per Return 0.0 5.0 Average Per Return 0.0 25.9 Interceptions: Number-Yds-TD 0-0-0 0 Average Per Return 0.0 0 Average Per Return 0.0 0 Purbe Returns: Number-Yds-TD 0-0-0 0 Purbe Returns: Number-Yds-TD 0-0-0 0 Possession Time 37.10 22:50 1st Quarter 09:37 05:23 2rd Quarter 09:05 05:55 3rd Quarter 09:05 05:55 4th Quarter 10:03 04:57 Third-Down Conversions 7-14 6-15 Fourth-Down Conversions 3-5 1-2 Field goals 2-5 <			
Average Yards Per Kickoff 59.9 61.0 Net Yards Per Kickoff 33.7 40 Touchbacks 1 1 Fair Catch Yards 0 80 Punt returns: Number-Yards-TD 0-0-0 1-5-0 Average Per Return 0.0 5.0 Average Per Return 0.0 25.9 Interceptions: Number-Yds-TD 0-0-0 0-0-0 Interceptions: Number-Yds-TD 0-0-0 0-0-0 Miscellaneous Yards 0 0 0 Possession Time 37.10 22:50 1 1st Quarter 09:05 05:53 3 3rd Quarter 09:05 05:55 1 Touchdowns 7-14 6-15 1 Fed-Zone Scores-Chances 5 1.2 1 Touchdowns 3-5 1.2 1 Field goals 2-5 0.2 2 Sacks By: Number-Yards 2-8 1.3 2 PAT Kicks 5-5 2-2 2		-	•
Net Yards Per Kickoff 33.7 40 Touchbacks 1 1 Fair Catch Yards 0 80 Punt returns: Number-Yards-TD 0-0-0 1-5-0 Average Per Return 0.0 5.0 Kickoff returns: Number-Yds-TD 0-0-0 7-181-0 Average Per Return 0.0 25.9 Interceptions: Number-Yds-TD 0-0-0 0 Fumble Returns: Number-Yds-TD 0-0-0 0 Possession Time 0 0 0 Possession Time 37:10 22:50 15 1st Quarter 09:05 06:35 35 2nd Quarter 09:05 06:35 36 1th Quarter 10:03 04:57 16 Fourth-Down Conversions 7-14 6-15 16 Fueld goals 2-5 12 12 Touchdowns 3-5 12 12 Field goals 2-5 0-2 32 32 24 PAT Kicks 2-8 1			
Touchbacks 1 1 Fair Catch Yards 0 80 Punt returns: Number-Yards-TD 0-00 1-5-0 Average Per Return 0.0 5.0 Kickoff returns: Number-Yds-TD 0-00 7-181-0 Average Per Return 0.0 25.9 Interceptions: Number-Yds-TD 2-21-0 1-47-1 Fumble Returns: Number-Yds-TD 0-0-0 0-0-0 Miscellaneous Yards 0 0 0 Possession Time 37:10 22:50 15 1st Quarter 09:05 05:55 12 Yand Quarter 09:05 05:55 12 Third-Down Conversions 7-14 615 12 Fouth-Down Conversions 5-5 1.2 12 Touchdowns 3-5 1.2 12 Touchdowns 3-5 1.2 12 Field goals 2.5 0.2 2.5 Sacks By: Number-Yards 2.6 0.2 2.2 PAT Kicks 2.6 <td< td=""><td>-</td><td></td><td></td></td<>	-		
Fair Catch Yards 0 80 Punt retums: Number-Yads-TD 0.00 1.5-0 Average Per Retum 0.0 5.0 Kickoff retums: Number-Yds-TD 0-00 7.181-0 Average Per Retum 0.0 25.9 Interceptions: Number-Yds-TD 0-00 0 Interceptions: Number-Yds-TD 0-00 0 Find Retums: Number-Yds-TD 0-00 0 Miscellaneous Yards 0 0 0 Possession Time 37:10 22:50 1 1st Quarter 09:37 05:23 0 2nd Quarter 09:05 05:55 1 Yud Quarter 09:05 05:55 1 Field Quarter 10:03 04:57 1 Fourth-Down Conversions 7-14 6-15 1 Fourth-Down Conversions 3-5 1-2 1 Field goals 2-5 0-2 2 3 2 Yud Aref 13 2-2 13 13 2			
Punt returms: Number-Yards-TD 0-0-0 1-5-0 Average Per Returm 0.0 5.0 Kickoff returms: Number-Yds-TD 0-0-0 7.181-0 Average Per Return 0.0 25.9 Interceptions: Number-Yds-TD 2.21-0 1.47-1 Fumble Returns: Number-Yds-TD 0-0-0 0-0-0 Miscellaneous Yards 0 0 0 Possession Time 37:10 22:50 1 1st Quarter 09:37 05:23 2 2nd Quarter 09:05 06:35 3 3rd Quarter 09:05 05:55 4 Fourth-Down Conversions 7-14 6-15 Fourth-Down Conversions 7-14 6-15 Field goals 2-5 1-2 Touchdowns 3-5 1-2 Field goals 2-5 0-2 Sacks By: Number-Yards 2-8 1-3 PAT Kicks 5-5 2-2 2Pts Conversions 6-0 0-0 Field Goals 3-3			
Average Per Return 0.0 5.0 Kickoff returns: Number-Yds-TD 0.0 7.181.0 Average Per Return 0.0 25.9 Interceptions: Number-Yds-TD 2.21.0 1.47.1 Fumble Returns: Number-Yds-TD 0.0-0.0 0.0 Miscellaneous Yards 0 0 0 Possession Time 37.10 22:50 1.47.1 1st Quarter 09:37 05:23 0 2nd Quarter 09:05 05:55 0 4th Quarter 10:03 04:57 0 Fourth-Down Conversions 7-14 6-15 0 Fourth-Down Conversions 3-5 1.2 0 1.2 Touchdowns 3-5 1.2 0 2.5 0.2 2 1.3 2.5 0.2 2 2.5 0.2 2 1.3 2.5 0.2 2 1.3 2.5 0.2 2 1.3 2.5 0.2 2 1.3 2.5 0.2 2 2.5 0.2		-	
Kickof returns: Number-Yds-TD 0.0 7-181-0 Average Per Return 0.0 25.9 Interceptions: Number-Yds-TD 2-21-0 1.47-1 Fumble Returns: Number-Yds-TD 0-0-0 0 Miscellaneous Yards 0 0 0 Possession Time 37:10 22:50 1.47-1 1st Quarter 09:37 05:23 0 2nd Quarter 09:05 06:35 0 3rd Quarter 09:05 05:55 0 4th Quarter 10:03 04:57 0 Fourth-Down Conversions 7-14 6-15 0 Fourth-Down Conversions 0-0 1.3 0 Fuel goals 3-5 1-2 0 Sacks By: Number-Yards 2-5 0-2 0 0 Field goals 2-5 2-2 2-2 2-2 2-2 2-2 215 Gonersions 0-0 0-0 0-0 0-0 0-0 0-0 <td></td> <td></td> <td></td>			
Average Per Return 0.0 25.9 Interceptions: Number-Yds-TD 2-21-0 1-47-1 Fumble Returns: Number-Yds-TD 0-0-0 0 Miscellaneous Yards 0 0 0 Possession Time 37:10 22:50 1 1st Quarter 09:37 05:23 0 2nd Quarter 09:05 06:35 0 3rd Quarter 09:05 05:55 0 4th Quarter 10:03 04:57 0 Fourth-Down Conversions 7-14 6-15 0 Fourth-Down Conversions 0-0 1.3 0 0 Red-Zone Scores-Chances 5-5 1.2 0			
Interceptions: Number-Yds-TD 2-21-0 1-47-1 Fumble Returns: Number-Yds-TD 0-0-0 0-0-0 Miscellaneous Yards 0 0 0 Possession Time 37:10 22:50 22:50 1st Quarter 09:37 05:23 06:35 2nd Quarter 08:25 06:35 0 3rd Quarter 09:05 05:55 06:35 4th Quarter 10:03 04:57 0 Fourth-Down Conversions 7-14 6-15 6-15 Fourth-Down Conversions 3-5 1-2 1-2 Fourth-Down Conversions 3-2 1-2 1-2 1-2 Fourth-Down Conversions 2-5 0-2 2 2 2 2 2 2 2 2 </td <td></td> <td></td> <td></td>			
Fumble Returns: Number-Yds-TD 0-0-0 0-0-0 Miscellaneous Yards 0 0 0 Possession Time 37:10 22:50 1st Quarter 09:37 05:23 2nd Quarter 08:25 06:35 3rd Quarter 09:05 05:55 4th Quarter 10:03 04:57 Fourth-Down Conversions 7-14 6-15 Fourth-Down Conversions 0-0 1-3 Red-Zone Scores-Chances 5-5 1-2 Touchdowns 3-5 1-2 Field goals 2-8 1-3 PAT Kicks 5-5 2-2 2Pts Conversions 0-0 0-0 Field Goals 3-3 2-2			
Miscellaneous Yards 0 0 Possession Time 37:10 22:50 1st Quarter 09:37 05:23 2nd Quarter 08:25 06:35 3rd Quarter 09:05 05:55 4th Quarter 10:03 04:57 Fourth-Down Conversions 7-14 6-15 Fourth-Down Conversions 0-0 1-3 Red-Zone Scores-Chances 5-5 1-2 Touchdowns 3-5 1-2 Field goals 2-5 0-2 Sacks By: Number-Yards 2-8 1-3 PAT Kicks 5-5 2-2 2Pts Conversions 0-0 0-0 Field Goals 3-3 2-2			
Possession Time 37:10 22:50 1st Quarter 09:37 05:23 2nd Quarter 08:25 06:35 3rd Quarter 09:05 05:55 4th Quarter 10:03 04:57 Third-Down Conversions 7-14 6-15 Fourth-Down Conversions 0-0 1-3 Red-Zone Scores-Chances 5-5 1-2 Touchdowns 3-5 1-2 Field goals 2-8 1-3 PAT Kicks 5-5 2-2 2Pts Conversions 0-0 0-0 Field Goals 3-3 2-2			
1st Quarter 09:37 05:23 2nd Quarter 08:25 06:35 3rd Quarter 09:05 05:55 4th Quarter 10:03 04:57 Third-Down Conversions 7-14 6-15 Fourth-Down Conversions 0-0 1-3 Red-Zone Scores-Chances 5-5 1-2 Touchdowns 3-5 1-2 Field goals 2-5 0-2 Sacks By: Number-Yards 2-8 1-3 PAT Kicks 5-5 2-2 2Pts Conversions 0-0 0-0 Field Goals 3-3 2-2			
2nd Quarter 08:25 06:35 3rd Quarter 09:05 05:55 4th Quarter 10:03 04:57 Third-Down Conversions 7-14 6-15 Fourth-Down Conversions 0-0 1-3 Red-Zone Scores-Chances 5-5 1-2 Touchdowns 3-5 1-2 Field goals 2-5 0-2 Sacks By: Number-Yards 2-8 1-3 PAT Kicks 5-5 2-2 2Pts Conversions 0-0 0-0 Field Goals 3-3 2-2			
3rd Quarter 09:05 05:55 4th Quarter 10:03 04:57 Third-Down Conversions 7-14 6-15 Fourth-Down Conversions 0-0 1-3 Red-Zone Scores-Chances 5-5 1-2 Touchdowns 3-5 1-2 Field goals 2-5 0-2 Sacks By: Number-Yards 2-8 1-3 PAT Kicks 5-5 2-2 2Pts Conversions 0-0 0-0 Field Goals 3-3 2-2			
4th Quarter 10:03 04:57 Third-Down Conversions 7-14 6-15 Fourth-Down Conversions 0-0 1-3 Red-Zone Scores-Chances 5-5 1-2 Touchdowns 3-5 1-2 Field goals 2-5 0-2 Sacks By: Number-Yards 2-8 1-3 PAT Kicks 5-5 2-2 2Pts Conversions 0-0 0-0 Field Goals 3-3 2-2			
Third-Down Conversions7-146-15Fourth-Down Conversions0-01-3Red-Zone Scores-Chances5-51-2Touchdowns3-51-2Touchdowns2-50-2Field goals2-81-3PAT Kicks5-52-22Pts Conversions0-00-0Field Goals3-32-2			
Fourth-Down Conversions0-01-3Red-Zone Scores-Chances5-51-2Touchdowns3-51-2Touchdowns2-50-2Field goals2-81-3Sacks By: Number-Yards2-81-3PAT Kicks5-52-22Pts Conversions0-00-0Field Goals3-32-2			
Red-Zone Scores-Chances5-51-2Touchdowns3-51-2Field goals2-50-2Sacks By: Number-Yards2-81-3PAT Kicks5-52-22Pts Conversions0-00-0Field Goals3-32-2			
Touchdowns 3-5 1-2 Field goals 2-5 0-2 Sacks By: Number-Yards 2-8 1-3 PAT Kicks 5-5 2-2 2Pts Conversions 0-0 0-0 Field Goals 3-3 2-2			
Field goals 2-5 0-2 Sacks By: Number-Yards 2-8 1-3 PAT Kicks 5-5 2-2 2Pts Conversions 0-0 0-0 Field Goals 3-3 2-2			
Sacks By: Number-Yards 2-8 1-3 PAT Kicks 5-5 2-2 2Pts Conversions 0-0 0-0 Field Goals 3-3 2-2			
PAT Kicks 5-5 2-2 2Pts Conversions 0-0 0-0 Field Goals 3-3 2-2			
2Pts Conversions 0-0 0-0 Field Goals 3-3 2-2	Sacks By: Number-Yards		
Field Goals 3-3 2-2	PAT Kicks		
	2Pts Conversions		
Points off Turnover 10 7	Field Goals	3-3	
	Points off Turnover	10	7





FULL GAME BOISE ST.

# Name	Solo	Ast	Total	Sacks-Yds	TFL-Yds	FF	FR-Yds	Int-Yds	BrUp	Blks	QBH
34 Alexander Teubner	4	6	10	0.0-0	1.0-2	0	1-0	0-0	0	0	0
4 Rodney Robinson	5	2	7	0.0-0	0.0-0	0	0-0	0-0	0	0	0
21 A'Marion McCoy	4	2	6	0.0-0	0.0-0	0	0-0	1-20	0	0	0
52 DJ Schramm	1	5	6	0.0-0	0.0-0	0	0-0	0-0	0	0	0
6 Jaylen Clark	3	2	5	0.0-0	0.0-0	0	0-0	0-0	0	0	0
23 Seyi Oladipo	2	3	5	1.0-6	1.5-7	0	0-0	0-0	0	0	0
91 Ahmed Hassanein	1	3	4	0.5-1	1.0-1	1	0-0	0-0	0	0	0
51 Chase Martin	3	0	3	0.0-0	0.0-0	0	0-0	0-0	0	0	0
20 Ty Benefield	1	2	3	0.0-0	0.0-0	0	0-0	0-0	3	0	0
94 Sheldon Newton	2	0	2	0.0-0	2.0-5	0	0-0	0-0	0	0	0
8 Markel Reed	2	0	2	0.0-0	0.0-0	0	0-0	0-0	0	0	0
98 Herbert Gums	1	1	2	0.5-1	0.5-1	0	0-0	0-0	0	0	0
14 Kaonohi Kaniho	1	0	1	0.0-0	0.0-0	0	0-0	0-0	0	0	0
31 Zion Washington	1	0	1	0.0-0	0.0-0	0	0-0	0-0	0	0	0
10 Andrew Simpson	1	0	1	0.0-0	0.0-0	0	0-0	1-1	2	0	0
85 Matt Lauter	1	0	1	0.0-0	0.0-0	0	0-0	0-0	0	0	0
39 Jalen Neal	1	0	1	0.0-0	0.0-0	0	0-0	0-0	0	0	0
35 Jonah Dalmas	1	0	1	0.0-0	0.0-0	0	0-0	0-0	0	0	0
92 Michael Callahan	1	0	1	0.0-0	1.0-1	0	0-0	0-0	0	0	0
33 Cortez Hogans	0	1	1	0.0-0	0.0-0	0	0-0	0-0	0	0	0
90 Braxton Fely	0	1	1	0.0-0	0.0-0	0	0-0	0-0	0	0	0
40 Jayden Virgin	0	0	0	0.0-0	0.0-0	0	0-0	0-0	1	0	0
	Totals 36	28	64	2.0-8	7.0-17	1	1-0	2-21	6	0	0

UNLV

#	Name		Solo	Ast	Total	Sacks-Yds	TFL-Yds	FF	FR-Yds	Int-Yds	BrUp	Blks	QBH
3	Johnathan Baldwin		8	4	12	0.0-0	1.0-2	0	0-0	0-0	0	0	0
7	Jackson Woodard		5	4	9	1.0-3	2.0-5	0	0-0	0-0	0	0	0
23	Quentin Moten		5	0	5	0.0-0	0.0-0	0	0-0	0-0	0	0	0
50	Jalen Dixon		3	2	5	0.0-0	1.0-1	0	0-0	0-0	0	0	0
38	Marsel McDuffie		2	3	5	0.0-0	0.0-0	0	0-0	0-0	0	0	0
42	Elijah Shelton		3	1	4	0.0-0	0.0-0	0	0-0	0-0	0	0	0
2	Jaxen Turner		2	2	4	0.0-0	1.0-3	1	0-0	0-0	0	0	0
1	Jerrae Williams		2	2	4	0.0-0	0.0-0	0	1-0	0-0	0	0	0
5	Cameron Oliver		2	1	3	0.0-0	0.0-0	0	0-0	0-0	0	0	0
10	Fred Thompkins		1	2	3	0.0-0	0.0-0	0	0-0	1-47	0	0	0
95	Alexander Whitmore		1	2	3	0.0-0	0.0-0	0	0-0	0-0	0	0	0
98	Tatuo Martinson		0	3	3	0.0-0	0.0-0	0	0-0	0-0	0	0	0
99	Keith Conley Jr.		2	0	2	0.0-0	2.0-5	0	0-0	0-0	0	0	0
8	Darius Johnson		1	1	2	0.0-0	0.0-0	0	0-0	0-0	0	0	0
91	Cooper Webb		1	1	2	0.0-0	0.0-0	0	0-0	0-0	0	0	0
32	Ricky Johnson		1	1	2	0.0-0	0.0-0	0	0-0	0-0	0	0	0
4	Donavyn Lester		1	0	1	0.0-0	0.0-0	0	0-0	0-0	0	0	0
11	Zavier Carter		0	1	1	0.0-0	0.0-0	0	0-0	0-0	0	0	0
	Тс	otals	40	30	70	1.0-3	7.0-16	1	1-0	1-47	0	0	0





BOISE ST

BOISE	ST.		UNLV		
Pos	##	OFFENSE	Pos	##	OFFENSE
QB	10	Green, Taylen	QB	1	Maiava, Jayden
WR	18	Bowens, Billy	WR	11	White, Ricky
RB	2	Jeanty, Ashton	RB	5	Davis, Vincent
RB	24	Holani, George	OL	60	Trigg-Wright, Amani
TE	3	Smith, Riley	OL	65	Hasz, Jack
OL	63	Randolph, Mason	OL	70	Shanks, Tiger
OL	66	Dooley, Ben	OL	73	Makihele, Alani
OL	69	Curran, Garrett	OL	74	St. John, Jalen
OL	71	Beresford, Cade	WR	84	Thompson Jr., Corey
OL	77	Casey, Kage	OL	93	Boyd, Austin
WR	81	Bolt, Austin	OL	99	Ambuehl, Anton
Pos	##	DEFENSE	Pos	##	DEFENSE
LB	10	Simpson, Andrew	LB	10	Thompkins, Fred
S	20	Benefield, Ty	DB	2	Turner, Jaxen
CB	21	McCoy, A'Marion	DB	23	Moten, Quentin
S	23	Oladipo, Seyi	DB	3	Baldwin, Johnathan
S	34	Teubner, Alexander	LB	38	McDuffie, Marsel
S	4	Robinson, Rodney	LB	42	Shelton, Elijah
LB	52	Schramm, DJ	DB	5	Oliver, Cameron
CB	6	Clark, Jaylen	DL	50	Dixon, Jalen
DL	90	Fely, Braxton	LB	7	Woodard, Jackson
DT	91	Hassanein, Ahmed	DL	8	Johnson, Darius
DL	98	Gums, Herbert	DL	91	Webb, Cooper

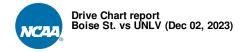
Boise St.

1-Dubar, Jambres, 14-Kaniho, Kaonohi, 17-Strachan, Prince, 29-Lopez, Milo, 31-Washington, Zion, 32-Cleave, Bryce, 33-Hogans, Cortez, 35-Dalmas, Jonah, 39-Neal, Jalen, 40-Virgin, Jayden, 42-Hutton, Mason, 43-Ripp, Jake, 45-Redding, Wyatt, 46-Ferguson-Reynolds, James, 49-Wilkey, Troy, 50-Misa, Dishawn, 51-Martin, Chase, 55-Hambrick, Gavin, 56-Jacobsen, Mason, 61-Bujnowski, Nikolai, 62-Carreon, Roger, 73-Carde, Ethan, 76-Moore, Rick, 8-Reed, Markel, 83-Wright, Cole, 85-Lauter, Matt, 86-Terry, Austin, 88-Wagner, Matt, 9-Whiting, Shea, 92-Callahan, Michael, 94-Newton, Sheldon, 96-Brown, Howard, 99-Madrie, Michael

UNLV

0-McKie, Senika, 1-Williams, Jerrae, 11-Carter, Zavier, 13-Jenkins, Cameren, 16-Irvin Jr., DeAngelo, 17-Williams, Kris, 18-Pizano, Jose, 19-Ballungay, Kaleo, 2-Brumfield, Doug, 20-Holloway, Trenton, 21-De Jesus, Jacob, 22-Thomas, Jai'Den, 26-Reese, Courtney, 26-Egbase, Ose, 27-Harris, BJ, 3-Griffin, Zyell, 30-Hanna, Jordan, 32-Johnson, Ricky, 34-O'Dell, Tyray, 36-Anderson, Thomas, 37-Walden Jr., Davone, 4-Lester, Donavyn, 40-Albert, Daego, 41-Tanner, Rashod, 46-Scott, Brennon, 51-Navarro, Bobby, 59-Hardan, Walker, 6-Gicinto, Dominic, 8-Conerly, Timothy, 83-Meono, Andre, 88-Zeon III, Shelton, 90-Nichols, Marshall, 91-Thomas, Will, 95-Whitmore, Alexander, 96-Su'a, Mathyus, 98-Martinson, Tatuo, 99-Conley Jr., Keith





BOISE ST.

			Drive Sta	rted			Drive Ende	ed	Consu	umed
Team	Qtr	Spot	Time	Obtai	ned	Spot	Time	How lost	PI - Yds	ТОР
BSU	1st	BSU25	15:00	Kick	off	UNLV00	11:08	*TOUCHDOWN	7 - 75	03:52
BSU		BSU25	06:45	Kick	off	UNLV00	02:21	*TOUCHDOWN	8 - 75	04:24
BSU		BSU31	01:21	Pu	nt	BSU41	14:49	Interception	3 - 10	01:32
BSU	2nd	BSU25	14:49	Kick	off	UNLV00	13:32	*TOUCHDOWN	3 - 75	01:17
BSU		BSU30	12:22	Fum	ble	UNLV00	12:10	*TOUCHDOWN	1 - 70	00:12
BSU		UNLV30	10:54	Interce	eption	UNLV14	07:23	*FIELD GOAL	7 - 16	03:31
BSU		BSU25	03:35	Kick	off	BSU46	00:21	Punt	6 - 21	03:14
BSU	3rd	BSU25	11:07	Kick	off	UNLV34	05:03	*FIELD GOAL	10 - 41	06:04
BSU		BSU41	03:17	Dow	ns	UNLV00	00:16	*TOUCHDOWN	6 - 59	03:01
BSU	4th	BSU20	14:05	Pu	nt	BSU40	11:03	Fumble	6 - 20	03:02
BSU		BSU32	10:21	Interce	eption	BSU32	08:23	Punt	3 - 0	01:58
BSU		BSU16	07:55	Pu	nt	UNLV05	03:43	*FIELD GOAL	7 - 79	04:12
BSU		BSU30	00:51	Dow	ins	BSU32	00:00	End of half	2 - 2	00:51
Boise St.				Q1	Q2	Q3	Q4	H1	H2	Total
Time of po	ssession			09:37	08:25	09:05	10:03	18:02	19:08	37:10
3rd down c	conversions	3		2-3	2-4	3-4	0-3	4-7	3-7	7-14
Average fi	eld position	ı	E	SU27	BSU38	BSU33	BSU25	BSU33	BSU27	BSU30
4th down c	conversions	3		0-0	0-0	0-0	0-0	0-0	0-0	0-0

UNLV

			Drive Started			Drive Ende	d	Cons	umed
Team	Qtr	Spot	Time	Obtained	Spot	Time	How lost	PI - Yds	TOP
UNLV	1st	UNLV13	11:03	Kickoff	BSU00	06:45	*TOUCHDOWN	12 - 87	04:18
UNLV		UNLV22	02:15	Kickoff	UNLV20	01:21	Punt	32	00:54
UNLV	2nd	UNLV20	13:27	Kickoff	BSU30	12:22	Fumble	3 - 50	01:05
UNLV		UNLV35	12:10	Kickoff	UNLV43	10:54	Interception	3 - 8	01:16
UNLV		UNLV25	07:23	Kickoff	BSU33	03:35	*FIELD GOAL	9 - 42	03:48
UNLV		UNLV13	00:21	Punt	UNLV35	00:00	End of half	4 - 22	00:21
UNLV	3rd	UNLV27	14:54	Kickoff	BSU28	11:07	*FIELD GOAL	12 - 45	03:47
UNLV		UNLV50	04:55	Kickoff	BSU41	03:17	Downs	4 - 9	01:38
UNLV		UNLV48	00:09	Kickoff	UNLV43	14:05	Punt	35	01:04
UNLV	4th	BSU40	11:03	Fumble	BSU37	10:21	Interception	2 - 3	00:42
UNLV		UNLV30	08:23	Punt	UNLV30	07:55	Punt	3 - 0	00:28
UNLV		UNLV32	03:37	Kickoff	BSU30	00:51	Downs	10 - 38	02:46
UNLV			Q1	Q2	Q3	Q4	H1	H2	Total
Time of po	ssession		05:23	06:35	05:55	04:57	11:58	10:52	22:50
3rd down c	conversions		2-3	2-4	1-5	1-3	4-7	2-8	6-15
Average fi	eld position		UNLV18	UNLV23	UNLV42	UNLV41	UNLV21	UNLV41	UNLV31
4th down c	conversions		0-0	0-0	1-2	0-1	0-0	1-3	1-3





			Drive Star	ted		Drive E	nded	Consur	ned
Team	Qtr	Spot	Time	Obtained	Spot	Time	How lost	PI - Yds	TOP
BSU	1st	BSU25	15:00	Kickoff	UNLV00	11:08	*TOUCHDOWN	7 - 75	03:52
UNLV		UNLV13	11:03	Kickoff	BSU00	06:45	*TOUCHDOWN	12 - 87	04:18
BSU		BSU25	06:45	Kickoff	UNLV00	02:21	*TOUCHDOWN	8 - 75	04:24
UNLV		UNLV22	02:15	Kickoff	UNLV20	01:21	Punt	32	00:54
BSU		BSU31	01:21	Punt	BSU41	14:49	Interception	3 - 10	01:32
BSU	2nd	BSU25	14:49	Kickoff	UNLV00	13:32	*TOUCHDOWN	3 - 75	01:17
UNLV		UNLV20	13:27	Kickoff	BSU30	12:22	Fumble	3 - 50	01:05
BSU		BSU30	12:22	Fumble	UNLV00	12:10	*TOUCHDOWN	1 - 70	00:12
UNLV		UNLV35	12:10	Kickoff	UNLV43	10:54	Interception	3 - 8	01:16
BSU		UNLV30	10:54	Interception	UNLV14	07:23	*FIELD GOAL	7 - 16	03:31
UNLV		UNLV25	07:23	Kickoff	BSU33	03:35	*FIELD GOAL	9 - 42	03:48
BSU		BSU25	03:35	Kickoff	BSU46	00:21	Punt	6 - 21	03:14
UNLV		UNLV13	00:21	Punt	UNLV35	00:00	End of half	4 - 22	00:21
UNLV	3rd	UNLV27	14:54	Kickoff	BSU28	11:07	*FIELD GOAL	12 - 45	03:47
BSU		BSU25	11:07	Kickoff	UNLV34	05:03	*FIELD GOAL	10 - 41	06:04
UNLV		UNLV50	04:55	Kickoff	BSU41	03:17	Downs	4 - 9	01:38
BSU		BSU41	03:17	Downs	UNLV00	00:16	*TOUCHDOWN	6 - 59	03:01
UNLV		UNLV48	00:09	Kickoff	UNLV43	14:05	Punt	35	01:04
BSU	4th	BSU20	14:05	Punt	BSU40	11:03	Fumble	6 - 20	03:02
UNLV		BSU40	11:03	Fumble	BSU37	10:21	Interception	2 - 3	00:42
BSU		BSU32	10:21	Interception	BSU32	08:23	Punt	3 - 0	01:58
UNLV		UNLV30	08:23	Punt	UNLV30	07:55	Punt	3 - 0	00:28
BSU		BSU16	07:55	Punt	UNLV05	03:43	*FIELD GOAL	7 - 79	04:12
UNLV		UNLV32	03:37	Kickoff	BSU30	00:51	Downs	10 - 38	02:46
BSU		BSU30	00:51	Downs	BSU32	00:00	End of half	2 - 2	00:51



P1

X2

R3 R4

P1

R2

P3

P4

X5

R5

P6

R7

NC	©	St	adium: Allegiant St Attendance:
		1st Quarter	
		s and defers; BSU will receive; NLV will defend North end-zone. #83 A.Meono kickoff 65 yards to the BSU00, Touchback.	
		e starts at 15:00	
	BSU25 BSU29	Shotgun #10 T.Green rush right for 4 yards gain to the BSU29 (#3 J.Baldwin), out of bounds. No Huddle-Shotgun #10 T.Green pass complete short right to #3 R.Smith for 32 yards to the UNLV39 (#3 1ST DOWN.	8 M.McDuffie),
		#2 A.Jeanty rush middle for 2 yards gain to the UNLV37 (#7 J.Woodard; #42 E.Shelton). No Huddle-Shotgun #10 T.Green pass incomplete deep middle to #17 P.Strachan PENALTY UNLV Pass	nterference (#2
1 10		J.Turner) 15 yards from UNLV37 to UNLV22, 1ST DOWN. NO PLAY.	
2-2		No Huddle-Shotgun #10 T.Green rush middle for 8 yards gain to the UNLV14 (#23 Q.Moten). Shotgun #24 G.Holani rush middle for 3 yards gain to the UNLV11 (#50 J.Dixon), 1ST DOWN.	
1-10		Shotgun #24 G.Holani rush left for 3 yards gain to the UNLV08 (#3 J.Baldwin; #38 M.McDuffie).	
2-7	UNLV08	No Huddle-Shotgun #10 T.Green rush right for 8 yards gain to the UNLV00 TOUCHDOWN, clock 11:08, 1	ST DOWN.
	UNLV03	#35 J.Dalmas kick attempt good (H: #46 J.Ferguson-Reynolds, LS: #42 M.Hutton).	
		Boise St. 7, UNLV 0.	
		7 plays, 75 yards, 03:52	
	/ drive et:	#35 J.Dalmas kickoff 57 yards to the UNLV08 #21 J.De Jesus return 15 yards to the UNLV23 (#51 C.Mart UNLV Holding (#17 K.Williams) 10 yards from UNLV23 to UNLV13. arts at 11:03	in) PENALTY
-		Shotgun #1 J.Maiava pass complete short middle to #11 R.White for 23 yards to the UNLV36 (#52 D.Schr	amm· #4
		R.Robinson), 1ST DOWN.	
		No Huddle-Shotgun #5 V.Davis rush middle for 1 yard gain to the UNLV37 (#20 T.Benefield; #52 D.Schrai No Huddle-Shotgun #5 V.Davis rush right for 14 yards gain to the BSU49 (#4 R.Robinson), 1ST DOWN.	
	BSU49	No Huddle-Shotgun #1 J.Maiava pass complete short right to #11 R.White for 13 yards to the BSU36 (#6 DOWN.	J.Clark), 1ST
1-10	BSU36	No Huddle-Shotgun #22 J.Thomas rush right for 2 yards gain to the BSU34 (#34 A.Teubner; #52 D.Schra	mm).
	BSU34	No Huddle-Shotgun #1 J.Maiava pass incomplete short right to #11 R.White.).
	BSU34	No Huddle-Shotgun #1 J.Maiava pass complete short right to #11 R.White for 16 yards to the BSU18, out BSU18, 1ST DOWN.	of bounds at
1-10	BSU18	PENALTY UNLV False Start (#74 J.St. John) 5 yards from BSU18 to BSU23. NO PLAY.	
	BSU23	No Huddle-Shotgun #1 J.Maiava pass incomplete short right to #21 J.De Jesus.	
	BSU23	No Huddle-Shotgun #1 J.Maiava pass complete short middle to #8 T.Conerly for 6 yards to the BSU17 (#2	
3-9	BSU17	No Huddle-Shotgun #1 J.Maiava pass incomplete short right to #84 C.Thompson Jr. PENALTY BSU Holdi R.Robinson) 9 yards from BSU17 to BSU08, 1ST DOWN. NO PLAY.	ng (#4
1-G	BSU08	No Huddle-Shotgun #1 J.Maiava pass incomplete short right to #11 R.White.	
	BSU08	No Huddle-Shotgun #5 V.Davis rush right for 3 yards gain to the BSU05 (#21 A.McCoy; #34 A.Teubner).	
	BSU05	No Huddle-Shotgun #5 V.Davis rush left for 5 yards gain to the BSU00 TOUCHDOWN, clock 06:45.	
	BSU03	#18 J.Pizano kick attempt good (H: #90 M.Nichols, LS: #59 W.Hardan).	
		Boise St. 7, UNLV 7.	
		12 plays, 87 yards, 04:18	
	•	#83 A.Meono kickoff 64 yards to the BSU01 fair catch by #83 C.Wright at BSU01.	
		e starts at 06:45	
	BSU25	Shotgun #2 A.Jeanty rush right for 8 yards gain to the BSU33 (#3 J.Baldwin), out of bounds.	
	BSU33	No Huddle-Shotgun #24 G.Holani rush middle for 3 yards gain to the BSU36 (#2 J.Turner), 1ST DOWN.	O Moton)
	BSU36 BSU41	No Huddle-Shotgun #10 T.Green pass complete short right to #2 A.Jeanty for 5 yards to the BSU41 (#23 No Huddle-Shotgun #2 A.Jeanty rush middle for 4 yards gain to the BSU45 (#8 D.Johnson; #38 M.McDuff	Q.MOLETT).
2-5 3-1	BSU41 BSU45	No Huddle #10 T.Green pass complete deep middle to #18 B.Bowens for 43 yards to the UNLV12, End O	
01	00040	DOWN.	r i ay, i o i
		(03:42) Timeout by BSU.	
		Shotgun #24 G.Holani rush middle for 3 yards gain to the UNLV09 (#38 M.McDuffie).	
		Shotgun #2 A.Jeanty rush middle for 4 yards gain to the UNLV05 (#50 J.Dixon; #91 C.Webb).	
3-3		Shotgun #2 A Jeanty rush left for 5 yards gain to the UNLV00 TOUCHDOWN, clock 02:21, 1ST DOWN.	
	UNLV03	#35 J.Dalmas kick attempt good (H: #46 J.Ferguson-Reynolds, LS: #42 M.Hutton).	
l		Boise St. 14, UNLV 7.	
		8 plays, 75 yards, 04:24 #35 J.Dalmas kickoff 60 yards to the UNLV05 #21 J.De Jesus return 17 yards to the UNLV22 (#14 K.Kani	ha)
UNL \	/ drive sta	#35 J.Daimas Rickon 60 yards to the UNL V05 #21 J.De Jesus return 17 yards to the UNL V22 (#14 K.Kami arts at 02:15	io).
		No Huddle-Shotgun #1 J.Maiava pass incomplete short right to #19 K.Ballungay.	
		No Huddle-Shotgun #1 J.Maiava rush right for 2 yards loss to the UNLV20 (#23 S.Oladipo: #34 A.Teubne	r).
		No Huddle-Shotgun #1 J.Maiava pass incomplete short right to #19 K.Ballungay broken up by #20 T.Bene	
		#90 M.Nichols punt 49 yards to the BSU31 fair catch by #24 G.Holani at BSU31.	

3 plays, -2 yards, 00:54

Boise St. drive starts at 01:21

1-10 BSU31	Shotgun #10 T.Green pass incomplete short middle to #81 A.Bolt PENALTY UNLV Pass Interference (#5 C.Oliver) 9 yards	X8
	from BSU31 to BSU40, 1ST DOWN. NO PLAY.	

1-10 BSU40 Shotgun #24 G.Holani rush middle for 3 yards gain to the BSU43 (#98 T.Martinson; #2 J.Turner).

Shotgun #24 G.Holani rush middle for 2 yards loss to the BSU41 (#99 K.Conley Jr.). 2-7 BSU43

		Time		1st D	owns		Conve	rsions			
Summary	Score	Poss	R	Р	Х	т	3rd	4td	Rushing	Passing	Penalties
Boise St.	14	09:37	4	2	2	8	2-2	0-0	14-56	3-3-0-80	1-9
UNLV	7	05:23	1	3	1	5	2-3	0-0	6-23	4-9-0-58	4-39



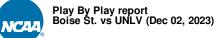


14-7

											А	ttendan	ce: 314
FIRST QUARTER								BSU			U	NLV	
Score								14				7	
FIRST DOWNS								8				5	
RUSHES-YARDS (NE	ET)							14-56			e	5-23	
PASSING YDS (NET))							80				58	
Passes Cmp-Att-Int								3-3-0			4	-9-0	
TOTAL OFFENSE PL	AYS-YAF	rds						17-136			1	5-81	
Fumble Returns-Yards	6							0-0				0-0	
Punt Returns-Yards								0-0				0-0	
Kickoff Returns-Yards	;							0-0			2	2-32	
Interception Returns-Y	ards							0-0				0-0	
Punts (Number-Avg)								0-0.0			1-	-49.0	
Fumbles-Lost								0-0				0-0	
Penalties-Yards								1-9			4	4-39	
Possession Time								09:37			0	5:23	
Third-Down Conversio	ns							2 of 2			2	of 3	
Fourth-Down Conversi	ions							0 of 0			0	of 0	
Red-Zone Scores-Cha	inces							2-2				1-1	
	E	BOISI	E ST.						UN	LV			
Rushing	No.	Gain	Loss	Net	TD L	g Avg	Rushing	No.	Gain	Loss	Net	TD L	g Av
Ashton Jeanty	5	23	0	23	1 8		Vincent Davis	4	23	0	23	1 1	4 5.
Taylen Green	3	20	0	20	1 8	6.7	Jai'Den Thomas	1	2	0	2	0 2	2 2.
George Holani	6	15	2	13	0 3	2.2	Jayden Maiava	1	0	2	-2	0 0) -2.
Passing	C-A-I	١	/ds T	D	Long	Sack	Passing	C-A-I	Y	′ds T	D L	.ong	Sack
Taylen Green	3-3-0		80	0	43	0	Jayden Maiava	4-9-0		58	0	23	0
Receiving	TAR	No.	Yards	YAC	с тр	Long	Receiving	TAR	No.	Yards	YAC	TD	Lon
Billy Bowens	1	1	43	3	0	43	Ricky White	5	3	52	9	0	23
Riley Smith	1	1	32	25	0	32	Timothy Conerly	1	1	6	7	0	6
Ashton Jeanty	1	1	5	3	0	5	Jacob De Jesus	1	0	0	0	0	0
-							Kaleo Ballungay	2	0	0	0	0	0
Punting	No.	Yds	Avg	Long	a In20) TB	Punting	No.	Yds	Avg	Long	In2	о ті
U U			Ū		•		Marshall Nichols	1	49	49.0	49	0	0
Punt Returns	No.		Yards	Т	D	Long	Punt Returns	No.		Yards	TD)	Long
Kick Returns	No.		Yards	Т	D	Long	Kick Returns	No.		Yards	TD)	Long
							Jacob De Jesus	2		32	0		17
Tackles	UA-A	1	Total	S	acks	TFL	Tackles	UA-A	4	Total	Sa	cks	TFL
Alexander Teubner	0-3		3		0.0	0.5	Marsel McDuffie	2-2		4	0	.0	0.0
DJ Schramm	0-3		3		0.0	0.0	Johnathan Baldwin	2-1		3		.0	0.0
A'Marion McCoy	1-1		2		0.0	0.0	Jalen Dixon	1-1		2		.0	0.0
Rodney Robinson	1-1		2		0.0	0.0	Jaxen Turner	1-1		2		.0	0.0
Qtr Time Scoring I													V-I
1st 11:08 BSU - #10		8 vd r	ush (#35	I.Dalma	s kick) 7	-75, 03:52							7-
1st 06:45 UNLV - #		•	•		,								7-
		5 yu i Filialar	•		,.	75 04.10							7-

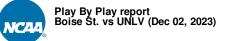
1st 02:21 BSU - #2 A.Jeanty 5 yd rush (#35 J.Dalmas kick), 8-75, 04:24





2nd Quarter

TOUČHDOWN, clock 14:49. BSU03 #18 J.Pizano kick attempt good (H: #90 M	y #10 F.Thompkins at BSU47 #10 F.Thompkins return 47 yards to the BSU00	
BSU03 #18 J.Pizano kick attempt good (H: #90 N		
	1.Nichols, LS: #59 W.Hardan). Boise St. 14, UNLV 14.	
#83 A.Meono kickoff 57 yards to the BSU	3 plays, 10 yards, 01:32	
Boise St. drive starts at 14:49 1-10 BSU25 #2 A.Jeanty rush middle for 5 yards gain	to the BSI I30 (#91 C Webb)	
2-5 BSU30 Shotgun #2 A.Jeanty rush right for 13 yar	ds gain to the BSU43 (#3 J.Baldwin), 1ST DOWN.	R9
1-10 BSU43 Shotgun #10 T.Green pass complete dee DOWN.	p right to #81 A.Bolt for 57 yards to the UNLV00 TOUCHDOWN, clock 13:32, 1ST	P10
UNLV03 #35 J.Dalmas kick attempt good (H: #46	J.Ferguson-Reynolds, LS: #42 M.Hutton).	
	Boise St. 21, UNLV 14.	
#35. I Dalmas kickoff 63 vards to the UNI	<i>3 plays, 75 yards, 01:17</i> V02 #21 J.De Jesus return 18 yards to the UNLV20 (#31 Z.Washington).	
UNLV drive starts at 13:27		
1-10 UNLV20 Shotgun #21 J.De Jesus rush left for 9 ya		DC
2-1 UNLV29 No Huddle-Shotgun #1 J.Maiava pass con out of bounds, 1ST DOWN.	mplete short right to #21 J.De Jesus for 32 yards to the BSU39 (#4 R.Robinson),	P6
Boise St. drive starts at 12:22	3 plays, 50 yards, 01:05	
		R11
	Boise St. 28, UNLV 14.	
#35 J.Dalmas kickoff 60 yards to the UNL UNLV drive starts at 12:10	<i>1 plays, 70 yards, 00:12</i> V05, out of bounds at UNLV05.	
	gain to the UNLV38 (#52 D.Schramm). t right to #84 C.Thompson Jr. for 5 yards to the UNLV43, out of bounds at	
UNLV43. 3-2 UNLV43 No Huddle-Shotgun #1 J.Maiava pass into UNLV30 (#4 D.Lester).	ercepted by #21 A.McCoy at UNLV50 #21 A.McCoy return 20 yards to the	
Pains Ct. drive starts at 10.54	3 plays, 8 yards, 01:16	
Boise St. drive starts at 10:54 1-10 UNLV30 Shotgun #24 G.Holani rush left for 2 yard	s gain to the UNI V28 (#1 J.Williams).	
2-8 UNLV28 #24 G.Holani rush middle for 1 yard gain	to the UNLV27 (#3 J.Baldwin).	_
3-7 UNLV27 #10 T.Green pass complete short right to 1-10 UNLV17 #2 A.Jeanty rush right for 1 yard gain to the short the state of the	#2 A.Jeanty for 10 yards to the UNLV17 (#1 J.Williams), 1ST DOWN.	P12
2-9 UNLV16 Shotgun #10 T.Green rush middle for 2 y	ards gain to the UNLV14 (#7 J.Woodard).	
3-7 UNLV14 Shotgun #10 T.Green pass incomplete sh	ort right to #81 A.Bolt.	
4-7 UNLV14 #35 J.Dalmas field goal attempt from 31 y	vards GOOD (H: #46 J.Ferguson-Reynolds, LS: #42 M.Hutton), clock 07:23. Boise St. 31, UNLV 14.	
	7 plays, 16 yards, 03:31	
#35 J.Dalmas kickoff 65 yards to the UNL UNLV drive starts at 07:23	V00, Touchback.	
1-10 UNLV25 Shotgun #1 J.Maiava pass complete shor	t right to #11 R.White for 7 yards to the UNLV32 (#21 A.McCoy).	
2-3 UNLV32 Shotgun #5 V.Davis rush right for 14 yard	s gain to the UNLV46 (#10 A.Simpson), 1ST DOWN.	R7
	omplete deep right to #19 K.Ballungay broken up by #10 A.Simpson. nplete short left to #21 J.De Jesus for 2 yards to the UNLV48 (#4 R.Robinson;	
#33 C.Hogans).		
3-8 UNLV48 No Huddle-Shotgun #1 J.Maiava pass col A.Teubner), 1ST DOWN.	mplete short middle to #11 R.White for 15 yards to the BSU37 (#6 J.Clark; #34	P8
	or 4 yards gain to the BSU33 (#6 J.Clark; #90 B.Fely).	
2-6 BSU33 No Huddle-Shotgun #26 C.Reese rush m	iddle for 0 yards to the BSU33 (#23 S.Oladipo).	
	omplete deep middle to #84 C.Thompson Jr ards GOOD (H: #90 M.Nichols, LS: #59 W.Hardan), clock 03:35.	
	Boise St. 31, UNLV 17.	
#00 A Maana kiekett co warde te the DOL	9 plays, 42 yards, 03:48	
#83 A.Meono kickoff 60 yards to the BSU Boise St. drive starts at 03:35	US TAIL CALCH DY #05 C.WHYHL AL DOUUS.	
1-10 BSU25 Shotgun #10 T.Green pass incomplete de		
2-10 BSU25 Shotgun #2 A.Jeanty rush right for 6 yard (02:51) Timeout by BSU.	s gain to the BSU31 (#10 F.Thompkins; #50 J.Dixon).	
	#18 B.Bowens for 6 yards to the BSU37 (#32 R.Johnson), out of bounds, 1ST	P13
	to the BSU46 (#32 R.Johnson; #98 T.Martinson).	
	#3 R.Smith for 12 yards to the UNLV42 (#5 C.Oliver; #7 J.Woodard) PENALTY Lauter) 5 yards from BSU46 to BSU41. NO PLAY.	
2-6 BSU41 Shotgun #2 A.Jeanty rush middle for 2 ya	rds gain to the BSU43 (#11 Z.Carter; #95 A.Whitmore).	
(00:43) Timeout by BSU. 3-4 BSU43 #10 T.Green rush middle for 3 yards gain	•	
POWERE	DBY genius sports	



(00:33) Timeout by NLV.

BSU46 #46 J.Ferguson-Reynolds punt 36 yards to the UNLV18 #21 J.De Jesus return 5 yards to the UNLV23 (#85 M.Lauter) 4-1 PENALTY UNLV Illegal Block in Back (#34 T.O'Dell) 10 yards from UNLV23 to UNLV13.

6 plays, 21 yards, 03:14

UNLV drive starts at 00:21

1-10 UNLV13 Shotgun #1 J.Maiava pass complete short left to #11 R.White for 12 yards to the UNLV25 (#21 A.McCoy), out of bounds, P9 1ST DOWN.

1-10 UNLV25 Shotgun #4 D.Lester rush middle for 6 yards gain to the UNLV31 (#23 S.Oladipo; #34 A.Teubner). (00:12) Timeout by NLV.

Shotgun #1 J.Maiava pass complete short right to #21 J.De Jesus for 0 yards to the UNLV31 (#4 R.Robinson). UNLV31 2-4 (00:06) Timeout by NLV.

3-4 UNLV31 Shotgun #1 J.Maiava pass complete short middle to #21 J.De Jesus for 4 yards to the UNLV35 (#4 R.Robinson), 1ST P10 DOWN.

4 plays, 22 yards, 00:21

	Time 1st Downs							ersions			
Summary	Score	Poss	R	Ρ	Х	Т	3rd	4td	Rushing	Passing	Penalties
Boise St.	17	08:25	2	3	0	5	2-5	0-0	11-114	3-6-1-73	1-5
UNLV	10	06:35	1	4	0	5	2-4	0-0	7-45	8-11-1-77	1-10



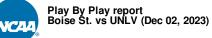


17-10

															-
SECOND QUARTER								I	BSU				UNLV	/	
Score									17				10		
FIRST DOWNS									5				5		
RUSHES-YARDS (NE	:T)							11	1-114				7-45		
PASSING YDS (NET))								73				77		
Passes Cmp-Att-Int								3	3-6-1				8-11-1	1	
TOTAL OFFENSE PL	AYS-YA	RDS						17	7-187				18-122	2	
Fumble Returns-Yards	3								0-0				0-0		
Punt Returns-Yards									0-0				1-5		
Kickoff Returns-Yards	\$								0-0				1-18		
nterception Returns-Y	/ards								1-20				1-47		
Punts (Number-Avg)								1.	-36.0				0-0.0		
Fumbles-Lost									0-0				1-1		
Penalties-Yards									1-5				1-10		
Possession Time								0	8:25				06:35	;	
Third-Down Conversio	ns							2	of 5				2 of 4	ł	
Fourth-Down Conversi	ions							0	of 0				0 of 0)	
Red-Zone Scores-Cha	ances								1-1				0-0		
		BOISE	E ST.							UN	LV				
Rushing	No.	Gain	Loss	Net	TD	Lg	Avg	Rushing	No.	Gain	Loss	Net	TD	Lg	Α
Faylen Green	3	75	0	75	1	70	25.0	Vincent Davis	3	21	0	21	0	14	7
Ashton Jeanty	6	36	0	36	0	13	6.0	Jacob De Jesus	1	9	0	9	0	9	9
George Holani	2	3	0	3	0	2	1.5	Jayden Maiava	1	9	0	9	0	9	9
								Donavyn Lester	1	6	0	6	0	6	6
Passing	C-A-	I Y	′ds T	D	Lon	g	Sack	Passing	C-A	-I	Yds	TD	Long	J	Sac
Taylen Green	3-6-1	-	73	1	57		0	Jayden Maiava	8-11	-1	77	0	32		0
Receiving	TAR	No.	Yards	Y	AC	TD	Long	Receiving	TAR	No.	Yards	YA	C -	TD	Lor
Austin Bolt	2	1	57	1	0	1	57	Jacob De Jesus	4	4	38	3	6	0	32
Ashton Jeanty	1	1	10	;	3	0	10	Ricky White	3	3	34	4	r i	0	15
Billy Bowens	1	1	6	(0	0	6	Corey Thompson Jr.	2	1	5	C)	0	5
Shea Whiting	1	0	0	(0	0	0	Kaleo Ballungay	2	0	0	C)	0	0
Punting	N	o. Y	ds Avç	j L	.ong	In20	ТВ	Punting	No.	Yds	Avg	Lor	ıg	In20	Т
James Ferguson-Reyr	nolds	1 3	36 36.0)	36	0	0								
Punt Returns	No.		Yards		TD	L	ong	Punt Returns	No.		Yards	-	TD	L	.ong
								Jacob De Jesus	1		5		0		5
Kick Returns	No.		Yards		TD	L	ong	Kick Returns	No.		Yards	-	TD	L	.ong
								Jacob De Jesus	1		18		0		18
Tackles	UA-	A	Total		Sacks	3	TFL	Tackles	UA	-A	Total	:	Sacks		TF
Rodney Robinson	3-1	1	4		0.0		0.0	Johnathan Baldwin	2-	1	3		0.0		0.0
Alexander Teubner	1-2		3		0.0		0.0	Jalen Dixon	1-		2		0.0		0.0
A'Marion McCoy	2-0		2		0.0		0.0	Jerrae Williams	2-0		2		0.0		0.0
Jaylen Clark	0-2	<u>}</u>	2		0.0		0.0	Ricky Johnson	1-	1	2		0.0		0.0
Qtr Time Scoring	Play														V
2nd 14:49 UNLV - #	10 F.Thor	mpkins	47 yd inte	ercepti	on retu	urn (#1	8 J.Pizano	kick), 01:32							0
2nd 13:32 BSU - #8	1 A.Bolt 5	57 yd pa	ass from #	‡10 T.	Green	(#35 J	.Dalmas ki	ck), 3-75, 01:17							7
2nd 12:10 BSU - #10	0 T.Greer	ו 70 yd	rush (#35	J.Dal	mas k	ick), 1-	70, 00:12								14
2nd 07:23 BSU - #3	5 J.Dalma	as 31 yo	d FG, 7-16	6, 03:3	31										17
	10 D:			0 00.	10										

2nd 03:35 UNLV - #18 J.Pizano 51 yd FG, 9-42, 03:48





3rd Quarter

		3rd Quarter	
		#35 J.Dalmas kickoff 62 yards to the UNLV03 #21 J.De Jesus return 24 yards to the UNLV27 (#39 J.Neal).	
		arts at 14:54	
		Shotgun #1 J.Maiava pass incomplete deep left to #84 C.Thompson Jr.	
		Shotgun #21 J.De Jesus rush right for 0 yards to the UNLV27 (#20 T.Benefield; #52 D.Schramm).	
	UNLV27	No Huddle-Shotgun #1 J.Maiava pass complete short left to #21 J.De Jesus for 8 yards to the UNLV35 (#34 A.Teubner).	D11
4-2	UNLV35	No Huddle-Shotgun #1 J.Maiava pass complete short middle to #21 J.De Jesus for 9 yards to the UNLV44 (#4	P11
1 10		R.Robinson), 1ST DOWN. No Huddle-Shotgun #5 V.Davis rush right for 8 yards gain to the BSU48 (#6 J.Clark).	
2-2	BSU48	No Huddle-Shotgun #1 J.Maiava pass incomplete short left to #21 J.De Jesus.	
3-2		No Huddle-Shotgun #5 V.Davis rush middle for 4 yards gain to the BSU44 (#23 S.Oladipo; #91 A.Hassanein), 1ST DOWN.	B12
	BSU44	No Huddle-Shotgun #1 J.Maiava pass complete short middle to #16 D.Irvin Jr. for 14 yards to the BSU30 (#20	P13
1 10	00011	T.Benefield), 1ST DOWN.	110
1-10	BSU30	No Huddle-Shotgun #5 V.Davis rush left for 2 yards gain to the BSU28 (#6 J.Clark).	
2-8	BSU28	No Huddle-Shotgun #1 J.Maiava pass incomplete short right to #21 J.De Jesus.	
3-8		No Huddle-Shotgun #1 J.Maiava pass incomplete short right to #11 R.White.	
4-8	BSU28	#18 J.Pizano field goal attempt from 46 yards GOOD (H: #90 M.Nichols, LS: #59 W.Hardan), clock 11:07.	
		Boise St. 31, UNLV 20.	
		12 plays, 45 yards, 03:47	
		#83 A.Meono kickoff 59 yards to the BSU06 fair catch by #83 C.Wright at BSU06.	
		e starts at 11:07	
1-10	BSU25	Shotgun Boise St. rush middle for 16 yards loss to the BSU09 fumbled by Boise St. at BSU25 recovered by BSU #10	
	DOLIGO	T.Green at BSU09, End Of Play.	
	BSU09	Shotgun #10 T.Green pass complete short left to #18 B.Bowens for 19 yards to the BSU28, End Of Play.	D14
3-7		Shotgun #10 T.Green pass complete short left to #81 A.Bolt for 15 yards to the BSU43 (#5 C.Oliver), 1ST DOWN.	P14
2-6	BSU43 BSU47	Shotgun #2 A.Jeanty rush right for 4 yards gain to the BSU47 (#1 J.Williams; #7 J.Woodard).	
2-0 3-7	BSU47 BSU46	Shotgun #2 A.Jeanty rush middle for 1 yard loss to the BSU46 (#50 J.Dixon). Shotgun #10 T.Green pass complete deep middle to #18 B.Bowens for 23 yards to the UNLV31 (#23 Q.Moten), 1ST	P15
3-7	03040	DOWN.	115
1-10	UNI V31	#10 T.Green pass complete short left to #24 G.Holani for 3 yards to the UNLV28 (#23 Q.Moten).	
		Shotgun #10 T.Green pass complete short right to #1 J.Dubar for 3 yards loss to the UNLV31 (#99 K.Conley Jr.).	
		Shotgun #10 T.Green sacked for loss of 3 yards to the UNLV34 (#7 J.Woodard).	
4-13	UNLV34	#35 J.Dalmas field goal attempt from 50 yards GOOD (H: #46 J.Ferguson-Reynolds, LS: #42 M.Hutton), clock 05:03.	_
		Boise St. 34, UNLV 20.	
		10 plays, 41 yards, 06:04	
		#35 J.Dalmas kickoff 65 yards to the UNLV00 #21 J.De Jesus return 50 yards to the UNLV50 (#35 J.Dalmas).	
		arts at 04:55	
		Shotgun #1 J.Maiava rush right for 3 yards gain to the BSU47 (#34 A.Teubner), out of bounds.	
2-7	BSU47	Shotgun #5 V.Davis rush left for 3 yards gain to the BSU44 (#21 A.McCoy; #52 D.Schramm).	
3-4	BSU44	No Huddle-Shotgun #5 V.Davis rush middle for 1 yard loss to the BSU45 (#34 A.Teubner; #91 A.Hassanein).	
4-5	BSU45	No Huddle-Shotgun #1 J.Maiava rush middle for 4 yards gain to the BSU41 (#98 H.Gums). 4 plays, 9 yards, 01:38	
Bois	e St. drive	e starts at 03:17	
	BSU41	Shotgun #24 G.Holani rush middle for 31 yards gain to the UNLV28 (#5 C.Oliver), 1ST DOWN.	R16
		Shotgun #24 G.Holani rush middle for 7 yards gain to the UNLV21 (#3 J.Baldwin).	
2-3		Shotgun #2 A.Jeanty rush middle for 0 yards to the UNLV21 (#23 Q.Moten).	
3-3	UNLV21	Shotgun #2 A.Jeanty rush middle for 3 yards gain to the UNLV18 (#3 J.Baldwin), 1ST DOWN.	R17
1-10		Shotğun #24 G.Holani rush middle for 2 yards gain to the UNLV16 (#7 J.Woodard).	
2-8		Shotgun #10 T.Green pass complete short middle to #85 M.Lauter for 16 yards to the UNLV00 TOUCHDOWN, clock	P18
		00:16, 1ST DOWN.	
	UNLV03	#35 J.Dalmas kick attempt good (H: #46 J.Ferguson-Reynolds, LS: #42 M.Hutton).	
I		Boise St. 41, UNLV 20.	
		6 plays, 59 yards, 03:01	
	/ drive at	#35 J.Dalmas kickoff 50 yards to the UNLV15 #21 J.De Jesus return 33 yards to the UNLV48 (#51 C.Martin). arts at 00:09	

1-10 UNLV48 Shotgun #5 V.Davis rush left for 1 yard loss to the UNLV47 (#94 S.Newton).

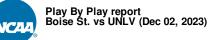
		Time		1st D	owns		Conve	ersions			
Summary	Score	Poss	R	Р	Х	т	3rd	4td	Rushing	Passing	Penalties
Boise St.	10	09:05	2	3	0	5	3-4	0-0	9-27	6-6-0-73	0-0
UNLV	3	05:55	1	2	0	3	1-4	1-2	9-22	3-7-0-31	0-0





THIRD QUARTER									BSU				UNL	V	
Score									10				3		
FIRST DOWNS									5				3		
RUSHES-YARDS (NE	T)								9-27				9-22	2	
PASSING YDS (NET))								73				31		
Passes Cmp-Att-Int									6-6-0				3-7-0	0	
TOTAL OFFENSE PL	AYS-YAF	RDS							15-100				16-5	3	
Fumble Returns-Yards	3								0-0				0-0		
Punt Returns-Yards									0-0				0-0		
Kickoff Returns-Yards									0-0				3-10	7	
Interception Returns-Y	'ards								0-0				0-0		
Punts (Number-Avg)									0-0.0				0-0.0	0	
Fumbles-Lost									1-0				0-0		
Penalties-Yards									0-0				0-0		
Possession Time									09:05				05:5	5	
Third-Down Conversio	ns								3 of 4				1 of	4	
Fourth-Down Conversi	ions								0 of 0				1 of	2	
Red-Zone Scores-Cha	inces								1-1				0-0		
	E	BOISE	E ST.							UNI	_V				
Rushing	No.	Gain	Loss	Net	TD	Lg	Avg	Rushing	No.	Gain	Loss	Net	TD	Lg	Avg
George Holani	3	40	0	40	0	31	13.3	Vincent Davis	6	17	2	15	0	8	2.5
Ashton Jeanty	4	7	1	6	0	4	1.5	Jayden Maiava	2	7	0	7	0	4	3.5
Taylen Green	1	0	3	-3	0	0	-3.0	Jacob De Jesus	1	0	0	0	0	0	0.0
TEAM	1	0	16	-16	0	0	-16.0								
Passing	C-A-I	Y	/ds	TD	Lon	g	Sack	Passing	C-A-I	Y	′ds T	D	Lon	g	Sack
Taylen Green	6-6-0		73	1	23	;	1	Jayden Maiava	3-7-0) ;	31	0	14		0
Receiving	TAR	No.	Yards	s Y	AC	TD	Long	Receiving	TAR	No.	Yards	Y	AC	TD	Long
Billy Bowens	2	2	42		0	0	23	Jacob De Jesus	4	2	17	Ę	5	0	9
Matt Lauter	1	1	16		0	1	16	DeAngelo Irvin Jr.	1	1	14	ę	Э	0	14
Austin Bolt	1	1	15		3	0	15	Corey Thompson Jr.	1	0	0	()	0	0
George Holani	1	1	3		4	0	3	Ricky White	1	0	0	()	0	0
Punting	No.	Yds	Avg	Lo	ng	In20	тв	Punting	No.	Yds	Avg	Loi	ng	In20	тв
Punt Returns	No.		Yards		TD		Long	Punt Returns	No.		Yards		TD	L	.ong
Kick Returns	No.		Yards		TD		Long	Kick Returns	No.		Yards		TD	L	.ong
							-	Jacob De Jesus	3		107		0		50
Tackles	UA-A	4	Total		Sack	s	TFL	Tackles	UA-	Α	Total	;	Sacks	5	TFL
Alexander Teubner	r 2-1 3 0.0 0.5		0.5	Jackson Woodard	2-1		3		1.0		1.0				
Ahmed Hassanein	0-2		2		0.0		0.5	Quentin Moten	3-0		3		0.0		0.0
DJ Schramm	0-2		2		0.0		0.0	Cameron Oliver 2-0 2			0.0		0.0		
Jaylen Clark	2-0		2		0.0		0.0	Johnathan Baldwin	2-0		2		0.0		0.0
Qtr Time Scoring I															V-H
3rd 11:07 UNLV - #	-	10 46 v	d FG. 12	2-45. 0.	3:47										0-3
3rd 05:03 BSU - #3															3-3
		•				on (#5		kick), 6-59, 03:01							10-3





4th Quarter

- 2-11 UNLV47 Shotgun #1 J.Maiava pass incomplete short right to #84 C.Thompson Jr..
- 3-11 UNLV47 Shotgun #5 V.Davis rush middle for 4 yards loss to the UNLV43 (#94 S.Newton).
- 4-15 UNLV43 #90 M.Nichols punt 57 yards to the BSU00, Touchback.

3 plays, -5 yards, 01:04

Boise St. drive starts at 14:05

- Shotgun #2 A.Jeanty rush left for 0 yards to the BSU20 (#3 J.Baldwin; #7 J.Woodard). 1-10 BSU20
- 2-10 BSU20 Shotgun #2 A.Jeanty rush right for 11 yards gain to the BSU31 (#10 F.Thompkins), 1ST DOWN, PENALTY BSU Holding R19 (#17 P.Strachan) 10 yards from BSU31 to BSU21. R20

6 plays, 20 yards, 03:02

- 1-10 BSU21 Shotgun #2 A.Jeanty rush left for 14 yards gain to the BSU35 (#1 J.Williams; #2 J.Turner), 1ST DOWN.
- Shotgun #24 G.Holani rush left for 7 yards gain to the BSU42 (#8 D.Johnson). Shotgun #24 G.Holani rush middle for 1 yard gain to the BSU43 (#42 E.Shelton). 1-10 BSU35
- 2-3 BSU42 3-2 BSU43 Shotgun #2 A.Jeanty rush middle for 3 yards loss to the BSU40 fumbled by #2 A.Jeanty at BSU44 forced by #2 J.Turner recovered by UNLV #1 J.Williams at BSU40, End Of Play.

UNLV drive starts at 11:03

- 1-10 BSU40 Shotgun #1 J.Maiava rush right for 3 yards gain to the BSU37, out of bounds at BSU37.
- BSU37 No Huddle-Shotgun #1 J.Maiava pass intercepted by #10 A.Simpson at BSU31 #10 A.Simpson return 1 yard to the BSU32, 2-7

2 plays, 3 yards, 00:42

Boise St. drive starts at 10:21

End Of Play.

- Shotgun #24 G.Holani rush left for 2 yards gain to the BSU34 (#42 E.Shelton). 1-10 BSU32
- BSU34 Shotgun #24 G.Holani rush middle for 0 yards to the BSU34 (#95 A.Whitmore; #98 T.Martinson). 2-8
- 3-8 BSU34 Shotgun #10 T.Green rush middle for 2 yards loss to the BSU32 (#7 J.Woodard).
- 4-10 BSU32 #46 J.Ferguson-Reynolds punt 38 yards to the UNLV30 fair catch by #21 J.De Jesus at UNLV30.
 - 3 plays, 0 yards, 01:58

UNLV drive starts at 08:23

- 1-10 UNLV30 No Huddle-Shotgun #2 D.Brumfield pass incomplete short middle to #21 J.De Jesus broken up by #10 A.Simpson.
- 2-10 UNLV30 No Huddle-Shotgun #2 D.Brumfield pass incomplete deep right to #84 C.Thompson Jr..
- 3-10 UNLV30 No Huddle-Shotgun #2 D.Brumfield pass incomplete deep right to #6 D.Gicinto broken up by #20 T.Benefield.
- 4-10 UNLV30 #90 M.Nichols punt 54 yards to the BSU16.

3 plays, 0 yards, 00:28

Boise St. drive starts at 07:55 1-10 BSU16 Shotgun #2 A.Jeanty rush left for 16 yards gain to the BSU32 (#95 A.Whitmore), 1ST DOWN. R21 BSU32 Shotgun #2 A.Jeanty rush right for 50 yards gain to the UNLV18 (#3 J.Baldwin), 1ST DOWN. R22 1-10 1-10 UNLV18 Shotgun #24 G.Holani rush middle for 3 yards gain to the UNLV15 (#7 J.Woodard) UNLV15 PENALTY UNLV UNS: Unsportsmanlike Conduct (#8 D.Johnson) 7 yards from UNLV15 to UNLV08, 1ST DOWN. NO X23 2-7 PLAY. UNLV08 Shotgun #24 G.Holani rush middle for 2 yards loss to the UNLV10 (#3 J.Baldwin). 1-G UNLV10 Shotgun #24 G.Holani rush middle for 4 yards gain to the UNLV06 (#42 E.Shelton). 2-G UNLV06 Shotgun #24 G.Holani rush middle for 1 yard gain to the UNLV05 (#7 J.Woodard; #10 F.Thompkins). 3-G 4-G UNLV05 #35 J.Dalmas field goal attempt from 22 yards GOOD (H: #46 J.Ferguson-Reynolds, LS: #42 M.Hutton), clock 03:43.

Boise St. 44, UNLV 20.

7 plays, 79 yards, 04:12

#35 J.Dalmas kickoff 57 yards to the UNLV08 #21 J.De Jesus return 24 yards to the UNLV32 (#51 C.Martin).

UNLV drive starts at 03:37

1-10 UNLV32 No Huddle-Shotgun #2 D.Brumfield pass complete deep right to #16 D.Irvin Jr. for 28 yards to the BSU40 (#21 A.McCoy), P14 1ST DOWN

- 1-10 BSU40 No Huddle-Shotgun #2 D.Brumfield rush right for 1 yard gain to the BSU39 (#34 A.Teubner).
- No Huddle-Shotgun #2 D.Brumfield pass incomplete short right to #16 D.Irvin Jr. broken up by #20 T.Benefield. 2-9 BSU39
- 3-9 BSU39 No Huddle-Shotgun #2 D.Brumfield pass complete short right to #3 Z.Griffin for 10 yards to the BSU29 (#8 M.Reed), 1ST P15 DOWN.
- 1-10 BSU29 No Huddle-Shotgun #2 D.Brumfield sacked for loss of 2 yards to the BSU31 (#91 A.Hassanein, #98 H.Gums)
- 2-12 BSU31 No Huddle-Shotgun #2 D.Brumfield pass complete short right to #5 V.Davis for 13 yards to the BSU18 (#8 M.Reed), 1ST P16 DOWN.
- 1-10 BSU18 PENALTY UNLV False Start (#74 J.St. John) 5 yards from BSU18 to BSU23. NO PLAY.
- 1-15 BSU23 No Huddle-Shotgun #2 D.Brumfield pass incomplete deep middle to #3 Z.Griffin.
- 2-15 BSU23 No Huddle-Shotgun #2 D.Brumfield rush right for 1 yard loss to the BSU24 (#92 M.Callahan).
- 3-16 BSU24 No Huddle-Shotgun #2 D.Brumfield pass incomplete short right to #0 S.McKie broken up by #40 J.Virgin.
- 4-16 BSU24 No Huddle-Shotgun #2 D.Brumfield sacked for loss of 6 yards to the BSU30 (#23 S.Oladipo).
 - 10 plays, 38 yards, 02:46

Boise St. drive starts at 00:51

1-10 BSU30 #24 G.Holani rush middle for 4 yards gain to the BSU34 (#3 J.Baldwin; #38 M.McDuffie). Kneel down by Boise St. at BSU32 for loss of 2 yards. 2-6 BSU34

2 plays, 2 yards, 00:51

		Time		1st Downs			Conve	ersions			
Summary	Score	Poss	R	Р	Х	Т	3rd	4td	Rushing	Passing	Penalties
Boise St.	3	10:03	4	0	1	5	0-3	0-0	17-104	0-0-0-0	1-10
UNLV	0	04:57	0	3	0	3	1-4	0-1	69	3-11-1-51	2-12





FOURTH QUARTER									BSU				UNL	/		
Score									3				0			
FIRST DOWNS									5				3			
RUSHES-YARDS (NE	ET)						1	17-104								
PASSING YDS (NET)							0				51				
Passes Cmp-Att-Int								0-0-0				3-11-	1			
TOTAL OFFENSE P	LAYS-YAF	rds					1	7-104				17-42	2			
Fumble Returns-Yard	s							0-0				0-0				
Punt Returns-Yards									0-0				0-0			
Kickoff Returns-Yards	5								0-0				1-24			
Interception Returns-	Yards								1-1				0-0			
Punts (Number-Avg)								1	-38.0				2-55.	5		
Fumbles-Lost									1-1				0-0			
Penalties-Yards									1-10				2-12			
Possession Time									10:03				04:5	7		
Third-Down Conversion	ons							() of 3				1 of 4	4		
Fourth-Down Convers	ions							() of 0				0 of 7	1		
Red-Zone Scores-Cha	ances								1-1				0-1			
	BOISE ST.								LV							
Rushing	No.	Gain	Loss	Net	TD	Lg	Avg	Rushing	No.	Gain	Loss	Net	TD	Lg	Avg	
Ashton Jeanty	6	91	3	88	0	50	14.7	Jayden Maiava	1	3	0	3	0	3	3.0	
George Holani	9	22	2	20	0	7	2.2	Vincent Davis	1	0	4	-4	0	0	-4.0	
Taylen Green	1	0	2	-2	0	0	-2.0	Doug Brumfield	4	1	9	-8	0	1	-2.0	
TEAM	1	0	2	-2	0	0	-2.0									
Passing	C-A-I Yds TD		D	Long S		Sack	Passing	C-A-	Yds Tl		D Lon		ig Sac			
								Doug Brumfield	3-9-0)	51	0	28		2	
								Jayden Maiava	0-2-1		0	0	0		0	
Receiving	TAR	No.	Yards	Y.	AC	TD	Long	Receiving	TAR	No.	Yards	Y	AC	TD	Long	
								DeAngelo Irvin Jr.	3	1	28	4	1	0	28	
								Vincent Davis	1	1	13	()	0	13	
								Zyell Griffin	2	1	10	()	0	10	
								Corey Thompson Jr.	2	0	0	()	0	0	
Punting	No	o. Yd	ls Ave	g L	ong	In20) TB	Punting	No.	Yds	Avg	Loi	ng	In20	тв	
James Ferguson-Rey	nolds 1	38	3 38.	0	38	0	0	Marshall Nichols	2	111	55.5	5	7	1	1	
Punt Returns	No.		Yards		TD	L	.ong	Punt Returns	No.		Yards		TD	L	ong	
Kick Returns	No.		Yards		TD	L	.ong	Kick Returns	No.		Yards		TD		Long	
								Jacob De Jesus	1		24		0		24	
Tackles	UA-A	4	Total		Sacks TFL		TFL	Tackles	UA-A		Total Sac		Sacks	ks TFL		
Markel Reed	2-0		2		0.0	0.0		Jackson Woodard	2-2	2-2		4		0.0		
A'Marion McCoy	1-0		1				0.0	Johnathan Baldwin	2-2		4 0		0.0			
Ahmed Hassanein	0-1		1		0.5			Elijah Shelton	3-0	3-0		0.0				
Alexander Teubner			Alexander Whitmore	Alexander Whitmore 1-1		2	0.0 0.0			0.0						
	Play														V-H	

4th 03:43 BSU - #35 J.Dalmas 22 yd FG, 7-79, 04:12

3-0

