

SCORE BY QUARTERS

Team	1st	2nd	3rd	4th	Total
Ball St.	0	6	0	7	13
Penn St.	14	10	10	10	44

SCORING SUMMARY

Qtr	Time	Scoring Play	V-H
1st	10:01	PSU - #21 N.Cain 5 yd rush (#98 J.Stout kick), 13-78, 04:33	0-7
1st	05:53	PSU - #14 S.Clifford 1 yd rush (#98 J.Stout kick), 8-76, 02:18	0-14
2nd	14:25	BSU - #42 J.Chanove 24 yd FG, 15-69, 06:28	3-14
2nd	11:22	PSU - #98 J.Stout 45 yd FG, 10-41, 02:56	3-17
2nd	02:50	PSU - #5 J.Dotson 25 yd pass from #14 S.Clifford (#98 J.Stout kick), 8-64, 02:41	3-24
2nd	00:00	BSU - #42 J.Chanove 23 yd FG, 12-70, 02:50	6-24
3rd	05:56	PSU - #40 J.Luketa 16 yd interception return (#98 J.Stout kick), 00:07	6-31
3rd	01:53	PSU - #98 J.Stout 26 yd FG, 5-63, 02:50	6-34
4th	09:59	PSU - #98 J.Stout 22 yd FG, 12-55, 05:32	6-37
4th	06:54	BSU - #33 C.Steele 6 yd rush (#42 J.Chanove kick), 10-75, 03:05	13-37
4th	02:10	PSU - #84 T.Johnson 23 yd pass from #2 T.Roberson (#98 J.Stout kick), 5-50, 02:15	13-44

TIME DETAILS

Kickoff time: 03:41 PM End of Game: 07:11 PM Total elapsed: 03:29

OFFICIALS

Referee: Ron Hudson Umpire: Roger Day Linesman: Marc Shield Line judge: Marcus Allen Back judge: Rick Fahnestock Field judge: Monte Tilgner Side judge: Arthur Lucky Center judge: Anthony Romano Replay Official: Terry Young

WEATHER

Weather: Sunny 73 F Wind: South 15 mph





FULL GAME	BSU	PSU
FIRST DOWNS	20	32
Rushing	5	16
Passing	12	15
Penalty	3	1
NET YARDS RUSHING	69	240
Rushing Attempts	26	48
Average Per Rush	2.7	5.0
Rushing Touchdowns	1	2
Yards Gained Rushing	85	261
Yards Lost Rushing	16	21
NET YARDS PASSING	226	253
Completions-Attempts-Int	30-45-2	22-31-0
Average Per Attempt	5.0	8.2
Average Per Completion	7.5	11.5
Passing Touchdowns	0	2
TOTAL OFFENSE YARDS	295	493
Total offense plays	71	79
Average Gain Per Play	4.2	6.2
Fumbles: Number-Lost	1-0	1-0
Penalties: Number-Yards	5-57	6-62
PUNTS-YARDS	6-269	3-154
Average Yards Per Punt	44.8	51.3
Net Yards Per Punt	44.8	38
Inside 20	1	0
50+ Yards	2	2
Touchbacks	0	2
Fair catch	3	1
KICKOFF-YARDS	3-191	9-585
Average Yards Per Kickoff	63.7	65.0
Net Yards Per Kickoff	41.3	40
Touchbacks	0	9
Fair Catch Yards	0	0
Punt returns: Number-Yards-TD	0-0-0	1-0-0
Average Per Return	0.0	0.0
Kickoff returns: Number-Yds-TD	0-0-0	3-67-0
Average Per Return	0.0	22.3
Interceptions: Number-Yds-TD	0-0-0	2-15-1
Fumble Returns: Number-Yds-TD	0-0-0	0-0-0
Miscellaneous Yards	0	0
Possession Time	25:51	34:09
1st Quarter	08:09	06:51
2nd Quarter	07:33	07:27
3rd Quarter	04:02	10:58
4th Quarter	06:07	08:53
Third-Down Conversions	4-16	6-13
Fourth-Down Conversions	2-3	0-0
Red-Zone Scores-Chances	3-4	4-4
Touchdowns	1-4	2-4
Field goals	2-4	2-4
Sacks By: Number-Yards		
	3-18	1-9
PAT Kicks	3-18 1-1	1-9 5-5





BALL ST.

RUSHING	No.	Gain	Loss	Net	TD	Lg	Avg
Carson Steele	7	22	4	18	1	9	2.6
Will Jones	8	17	1	16	0	5	2.0
Justin Hall	3	16	0	16	0	9	5.3
Donny Marcus	4	12	0	12	0	5	3.0
Drew Plitt	3	18	9	9	0	11	3.0
Jayshon Jackson	1	0	2	-2	0	0	-2.0
Totals:	26	85	16	69	1	11	2.7

PASSING		C-A	- I	Yds	TD	L	ong	Sack
Drew Plitt		25-3	9-2	176	0		23	1
John Paddock		5-6	-0	50	0	:	28	0
	Totals:	30-4	5-2	226	0		28	1
RECEIVING		TAR	No.	Yard	s Y	AC	TD	Long
Justin Hall		11	6	35	1	7	0	13
Cody Rudy		5	5	28	3	30	0	15
Jayshon Jackson		8	4	42		6	0	23
Dylan Koch		2	2	31	1	1	0	28
Yo'Heinz Tyler		3	2	21		7	0	11
Will Jones		2	2	8		1	0	5
Trevor Hohlt		2	2	8		0	0	6
Jordan Williams		2	2	5		1	0	3
Carson Steele		1	1	21	1	9	0	21
Chevalier Brenson		4	1	12		4	0	12
Hassan Littles		1	1	8		4	0	8
Ryan Lezon		1	1	6		9	0	6
Donny Marcus		2	1	1		2	0	1
Jalen McGaughy		1	0	0		0	0	0
	Totals:	45	30	226	1	11	0	28
PUNTING		No.	Yds	Avg	Lo	ng	In20) TB
Nathan Snyder		6	269	44.8	5	6	1	0
	Totals:	6	269	44.8	5	6	1	0
RETURNS	Pun	t		Kicko	ff		Intere	cept
	No Yds	s Lg	No	Yds	Lg	No	b Yd	s Lg
Totals:	0 0	0	0	0	0	0	0	0

FIELD GOALS	Qtr	Time	Dist	Result
Jake Chanove	2nd	14:25	24	GOOD
Jake Chanove	2nd	00:00	23	GOOD

KICKOFFS	No.	Yard	s	Avg	тв	OB
Jonathan Hagee	3	191		63.7	0	0
ALL-PURPOSE	Rush	Rcv	KR	PR	IR	Total
Justin Hall	16	35	0	0	0	51
Jayshon Jackson	-2	42	0	0	0	40
Carson Steele	18	21	0	0	0	39
Dylan Koch	0	31	0	0	0	31
FUMBLES Ball St. Jordan Williams 1.0						

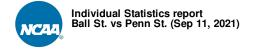
Ball St. - Jordan Williams 1-0

PENN ST.

RUSHING		No.	Gain	Loss	Net	TD	Lg	Avg
Noah Cain		20	70	1	69	1	9	3.4
Keyvone Lee		8	68	0	68	0	12	8.5
Sean Clifford		11	81	15	66	1	43	6.0
Devyn Ford		6	32	0	32	0	9	5.3
Jahan Dotson		1	7	0	7	0	7	7.0
Caziah Holmes		1	3	0	3	0	3	3.0
Ta'Quan Roberson		1	0	5	-5	0	0	-5.0
Т	otals:	48	261	21	240	2	43	5.0
PASSING		С	-A-I	Yds	TD	Lor	ng	Sack
Sean Clifford		21-	-29-0	230	1	25	5	2
Ta'Quan Roberson		1.	-2-0	23	1	23	3	1
1	Fotals:	22-	·31-0	253	2	25	5	3
RECEIVING		TAF	R No.	Yard	s Y/	AC .	TD	Long
Parker Washington		7	6	57	3	1	0	23
Jahan Dotson		7	5	65	6	3	1	25
Noah Cain		5	3	30	2	8	0	15
Theo Johnson		2	2	29	:	3	1	23
Keyvone Lee		1	1	24	2	2	0	24
Cam Sullivan-Brown		1	1	16		1	0	16
KeAndre Lambert-Smith		4	1	13		7	0	13
Brenton Strange		2	1	10	1	0	0	10
Devyn Ford		1	1	6	(0	0	6
Marquis Wilson		1	1	3	4	4	0	3
1	Fotals:	31	22	253	14	49	2	25

PUNTING			No.	Yds	Avg	Lo	ng	In20	тв
Jordan Stout			3	154	51.3	6	2	0	2
	Tot	als:	3	154	51.3	6	2	0	2
RETURNS		Pun	t	ŀ	Kickof	f	l	nterc	ept
	No	Yds	: Lg	No	Yds	Lg	No	Yds	: Lg
Jahan Dotson	1	0	0	0	0	0	0	0	0
Devyn Ford	0	0	0	3	67	31	0	0	0
Jesse Luketa	0	0	0	0	0	0	1	16	16
Daequan Hardy	0	0	0	0	0	0	1	-1	0
Totals:	1	0	0	3	67	31	2	15	16
FIELD GOALS		•	Qtr	Ti	me	Dist		Res	ult
Jordan Stout			2nd	11	:22	45		GO	DD
Jordan Stout			3rd	12	:02	45		MISS	SED
Jordan Stout			3rd	01	:53	26		GO	DD
Jordan Stout			4th	09	:59	22		GO	DD
KICKOFFS			No.	Ya	rds	Avg	-	ΤВ	OB
Jordan Stout			9	58	35	65.0)	9	0
ALL-PURPOSE			Rush	Rc	v KF	I PI	RI	R	Total
Devyn Ford			32	6	67	0)	0	105
Noah Cain			69	30	0	0)	0	99
Keyvone Lee			68	24	0	0)	0	92
Jahan Dotson			7	65	0	0)	0	72





Penn St. - Keyvone Lee 1-0





FULL GAME BALL ST.

#	Name		Solo	Ast	Total	Sacks-Yds	TFL-Yds	FF	FR-Yds	Int-Yds	BrUp	Blks	QBH
5	Bryce Cosby		8	3	11	1.0-5	2.0-7	0	0-0	0-0	0	0	0
23	Brett Anderson		6	4	10	0.0-0	1.0-1	0	0-0	0-0	0	0	0
40	Cole Pearce		5	3	8	0.0-0	0.0-0	0	0-0	0-0	0	0	0
6	Jaylin Thomas		5	2	7	0.0-0	0.0-0	0	0-0	0-0	0	0	0
90	Joshua Tarango		5	1	6	0.0-0	0.0-0	0	0-0	0-0	0	0	0
14	J.T. Wahee		5	1	6	0.0-0	0.0-0	1	0-0	0-0	1	0	0
9	Christian Albright		2	3	5	0.5-4	0.5-4	0	0-0	0-0	0	0	0
32	Clayton Coll		1	3	4	0.0-0	0.0-0	0	0-0	0-0	0	0	0
1	Nic Jones		3	0	3	0.0-0	0.0-0	0	0-0	0-0	0	0	0
97	John Harris		2	1	3	0.5-3	0.5-3	0	0-0	0-0	0	0	0
98	Justen Ramsey		2	0	2	0.0-0	0.0-0	0	0-0	0-0	0	0	0
52	Tavion Woodard		2	0	2	1.0-6	1.0-6	0	0-0	0-0	0	0	1
27	Jimmy Daw		1	1	2	0.0-0	0.0-0	0	0-0	0-0	0	0	0
10	Derin McCulley		1	1	2	0.0-0	0.0-0	0	0-0	0-0	0	0	0
94	Jack Sape		0	2	2	0.0-0	0.5-1	0	0-0	0-0	0	0	0
99	Jordan Ward		1	0	1	0.0-0	0.0-0	0	0-0	0-0	0	0	0
93	Kyron Mims		1	0	1	0.0-0	0.0-0	0	0-0	0-0	0	0	0
44	Brock Burns		1	0	1	0.0-0	0.0-0	0	0-0	0-0	0	0	0
18	Jordan Riley-Scott		1	0	1	0.0-0	0.0-0	0	0-0	0-0	0	0	0
3	Amechi Uzodinma		1	0	1	0.0-0	0.0-0	0	0-0	0-0	1	0	0
81	Ryan Lezon		1	0	1	0.0-0	0.0-0	0	0-0	0-0	0	0	0
25	Keionte Newson		1	0	1	0.0-0	0.0-0	0	0-0	0-0	0	0	0
38	Jerwuan Thomas		0	1	1	0.0-0	0.0-0	0	0-0	0-0	0	0	0
95	Emeka Jillani		0	1	1	0.0-0	0.0-0	0	0-0	0-0	0	0	0
2	Malcom Lee		0	1	1	0.0-0	0.0-0	0	0-0	0-0	0	0	0
4	Trevor Hohlt		0	1	1	0.0-0	0.0-0	0	0-0	0-0	0	0	0
0	Chris Agyemang		0	1	1	0.0-0	0.5-1	0	0-0	0-0	0	0	0
		Totals	55	30	85	3.0-18	6.0-23	1	0-0	0-0	2	0	1

PENN ST.

# Name	Solo	Ast	Total	Sacks-Yds	TFL-Yds	FF	FR-Yds	Int-Yds	BrUp	Blks	QBH
12 Brandon Smith	3	4	7	0.0-0	0.0-0	0	0-0	0-0	0	0	0
21 Tyler Rudolph	3	2	5	0.0-0	0.0-0	0	0-0	0-0	0	0	0
3 Johnny Dixon	3	1	4	0.0-0	0.0-0	0	0-0	0-0	0	0	0
40 Jesse Luketa	2	2	4	0.0-0	0.5-2	0	0-0	1-16	0	0	0
0 Jonathan Sutherland	1	3	4	0.0-0	1.0-1	0	0-0	0-0	0	0	0
17 Arnold Ebiketie	1	3	4	0.0-0	1.0-1	0	0-0	0-0	0	0	0
9 Joey Porter Jr.	3	0	3	0.0-0	0.0-0	0	0-0	0-0	0	0	0
4 Kalen King	3	0	3	0.0-0	0.0-0	1	0-0	0-0	0	0	0
25 Daequan Hardy	2	1	3	0.0-0	0.0-0	0	0-0	11	0	0	0
45 Charlie Katshir	2	1	3	0.0-0	0.0-0	0	0-0	0-0	0	0	0
42 Jamari Buddin	2	1	3	0.0-0	0.0-0	0	0-0	0-0	0	0	0
5 Tariq Castro-Fields	1	2	3	0.0-0	0.0-0	0	0-0	0-0	0	0	0
43 Tyler Elsdon	1	2	3	0.0-0	0.0-0	0	0-0	0-0	0	0	0
23 Curtis Jacobs	2	0	2	1.0-9	1.0-9	0	0-0	0-0	0	0	0
46 Nick Tarburton	1	1	2	0.0-0	0.0-0	0	0-0	0-0	0	0	0
1 Jaquan Brisker	1	1	2	0.0-0	0.5-1	0	0-0	0-0	0	0	0
8 Marquis Wilson	1	1	2	0.0-0	1.0-2	0	0-0	0-0	0	0	0
54 Derrick Tangelo	0	2	2	0.0-0	0.0-0	0	0-0	0-0	0	0	0
16 Ji'Ayir Brown	1	0	1	0.0-0	0.0-0	0	0-0	0-0	1	0	0
13 Ellis Brooks	1	0	1	0.0-0	0.0-0	0	0-0	0-0	0	0	0
55 Fatorma Mulbah	1	0	1	0.0-0	0.0-0	0	0-0	0-0	0	0	0
92 Smith Vilbert	1	0	1	0.0-0	1.0-1	0	0-0	0-0	0	0	0





	als 36	30	66	1.0-9	6.0-17		0-0	2-15		0	0
29 Sebastian Costantini	0	0	0	0.0-0	0.0-0	0	0-0	0-0	1	0	0
41 Kobe King	0	1	1	0.0-0	0.0-0	0	0-0	0-0	0	0	0
97 PJ Mustipher	0	1	1	0.0-0	0.0-0	0	0-0	0-0	0	0	0
99 Coziah Izzard	0	1	1	0.0-0	0.0-0	0	0-0	0-0	0	0	0





BALL ST.

			Driv	e Started			Drive En	ded	Cons	Consumed			
Team	Qtr	Spot	Time	Obtained		Spot	Time	How lost	PI - Yds	TOP			
BSU	1st	BSU25	15:00	Kickoff		BSU25	14:34	Punt	3 - 0	00:26			
BSU		BSU25	10:01	K	Kickoff		08:11	Punt	3 - 8	01:50			
BSU		BSU25	05:53	K	ickoff	PSU06	14:25	*FIELD GOAL	15 - 69	06:28			
BSU	2nd	BSU13	11:22	K	ickoff	BSU17	08:34	Punt	4 - 4	02:48			
BSU		BSU35	06:51	F	Punt	BSU27	05:31	Punt	38	01:20			
BSU		BSU25	02:50	K	ickoff	PSU05	00:00	*FIELD GOAL	12 - 70	02:50			
BSU	3rd	BSU28	12:02	FieldG	oalMissed	BSU30	10:42	Punt	3 - 2	01:20			
BSU		BSU20	06:03	F	Punt	BSU20	05:56	Interception	1 - 0	00:07			
BSU		BSU25	05:56	K	ickoff	BSU29	04:43	Punt	3 - 4	01:13			
BSU		BSU25	01:53	K	ickoff	BSU32	00:31	Interception	4 - 7	01:22			
BSU	4th	BSU25	09:59	K	ickoff	PSU00	06:54	*TOUCHDOWN	10 - 75	03:05			
BSU		BSU42	05:17	F	Punt	BSU50	04:25	Downs	4 - 8	00:52			
BSU		BSU25	02:10	K	ickoff	PSU07	00:00	End of half	8 - 68	02:10			
Ball St.				Q1	Q2	Q3	Q4	H1	H2	Total			
Time of po	ssession			08:09	07:33	04:02	06:07	15:42	10:09	25:51			
3rd down c	conversion	s		2-6	1-4	0-3	1-3	3-10	1-6	4-16			
Average fie	eld positio	n		BSU25	BSU24	BSU25	BSU31	BSU25	BSU27	BSU26			
4th down c	conversion	s	1-1 0-0			0-0	1-2	1-1	1-2	2-3			

PENN ST.

		Drive Started					Driv	e Endec	1	Cons	Consumed			
Team	Qtr	Spot	Time	Obta	ained	Spot	Time		How lost	PI - Yds	TOP			
PSU	1st	PSU22	14:34	Punt		BSU00	10:01		*TOUCHDOWN	13 - 78	04:33			
PSU		PSU24	08:11	P	Punt		05:53		*TOUCHDOWN	8 - 76	02:18			
PSU	2nd	PSU31	14:18	Kic	koff	BSU28	11:22		*FIELD GOAL	10 - 41	02:56			
PSU		PSU46	08:34	P	unt	PSU48	06:51		Punt	313	01:43			
PSU		PSU36	05:31	P	unt	BSU00	02:50		*TOUCHDOWN	8 - 64	02:41			
PSU	3rd	PSU20	14:54	Kic	koff	BSU28	12:02		Missed FG	8 - 52	02:52			
PSU		PSU14	10:42	P	unt	PSU38	06:03		Punt	8 - 24	04:39			
PSU		PSU28	04:43	P	unt	BSU09	01:53		*FIELD GOAL	5 - 63	02:50			
PSU		PSU40	00:31	Interc	eption	BSU05	09:59		*FIELD GOAL	12 - 55	05:32			
PSU	4th	PSU20	06:54	Kic	koff	PSU18	05:17		Punt	32	01:37			
PSU		BSU50	04:25	Do	wns	BSU00	02:10		*TOUCHDOWN	5 - 50	02:15			
Penn St.				Q1	Q2	Q3		Q4	H1	H2	Total			
Time of pos	ssession			06:51	07:27	10:58		08:53	14:18	19:51	34:09			
3rd down c	onversions			2-2	2-4	2-6		0-1	4-6	2-7	6-13			
Average fie	eld position			PSU23	PSU38	PSU26	F	SU35	PSU32	PSU29	PSU30			
4th down c	onversions			0-0	0-0	0-0		0-0	0-0	0-0	0-0			





			Drive	Started		Drive I	Ended	Consu	med
Team	Qtr	Spot	Time	Obtained	Spot	Time	How lost	PI - Yds	TOP
BSU	1st	BSU25	15:00	Kickoff	BSU25	14:34	Punt	3 - 0	00:26
PSU		PSU22	14:34	Punt	BSU00	10:01	*TOUCHDOWN	13 - 78	04:33
BSU		BSU25	10:01	Kickoff	BSU33	08:11	Punt	3 - 8	01:50
PSU		PSU24	08:11	Punt	BSU00	05:53	*TOUCHDOWN	8 - 76	02:18
BSU		BSU25	05:53	Kickoff	PSU06	14:25	*FIELD GOAL	15 - 69	06:28
PSU	2nd	PSU31	14:18	Kickoff	BSU28	11:22	*FIELD GOAL	10 - 41	02:56
BSU		BSU13	11:22	Kickoff	BSU17	08:34	Punt	4 - 4	02:48
PSU		PSU46	08:34	Punt	PSU48	06:51	Punt	313	01:43
BSU		BSU35	06:51	Punt	BSU27	05:31	Punt	38	01:20
PSU		PSU36	05:31	Punt	BSU00	02:50	*TOUCHDOWN	8 - 64	02:41
BSU		BSU25	02:50	Kickoff	PSU05	00:00	*FIELD GOAL	12 - 70	02:50
PSU	3rd	PSU20	14:54	Kickoff	BSU28	12:02	Missed FG	8 - 52	02:52
BSU		BSU28	12:02	FieldGoalMissed	BSU30	10:42	Punt	3 - 2	01:20
PSU		PSU14	10:42	Punt	PSU38	06:03	Punt	8 - 24	04:39
BSU		BSU20	06:03	Punt	BSU20	05:56	Interception	1 - 0	00:07
BSU		BSU25	05:56	Kickoff	BSU29	04:43	Punt	3 - 4	01:13
PSU		PSU28	04:43	Punt	BSU09	01:53	*FIELD GOAL	5 - 63	02:50
BSU		BSU25	01:53	Kickoff	BSU32	00:31	Interception	4 - 7	01:22
PSU		PSU40	00:31	Interception	BSU05	09:59	*FIELD GOAL	12 - 55	05:32
BSU	4th	BSU25	09:59	Kickoff	PSU00	06:54	*TOUCHDOWN	10 - 75	03:05
PSU		PSU20	06:54	Kickoff	PSU18	05:17	Punt	32	01:37
BSU		BSU42	05:17	Punt	BSU50	04:25	Downs	4 - 8	00:52
PSU		BSU50	04:25	Downs	BSU00	02:10	*TOUCHDOWN	5 - 50	02:15
BSU		BSU25	02:10	Kickoff	PSU07	00:00	End of half	8 - 68	02:10





BALL ST.

Pos	##	OFFENSE	Pos	##	OFFENSE
WR	6	Tyler, Yo'Heinz	WR	5	Dotson, Jahan
TE	8	Rudy, Cody	WR	13	Lambert-Smith, KeAndre
QB	9	Plitt, Drew	QB	14	Clifford, Sean
WR	11	Hall, Justin	RB	21	Cain, Noah
WR	12	Jackson, Jayshon	OL	53	Walker, Rasheed
RB	24	Jones, Will	OL	68	Wilson, Eric
OL	53	Turner, Jaylen	OL	70	Scruggs, Juice
OL	55	Kaylor, Damon	OL	73	Miranda, Mike
OL	62	Blackwell, Curtis	OL	79	Wallace, Caedan
OL	72	Todd, Anthony	TE	84	Johnson, Theo
OL	77	Slaven, Kaleb	TE	86	Strange, Brenton
Pos	##	DEFENSE	Pos	##	DEFENSE
Pos DL	## 0	DEFENSE Agyemang, Chris	Pos S	## 1	DEFENSE Brisker, Jaguan
	## 0 3	DEFENSE Agyemang, Chris Uzodinma, Amechi			Brisker, Jaquan
DL	0	Agyemang, Chris	S	1	
DL CB	0 3	Agyemang, Chris Uzodinma, Amechi	S CB	1 5	Brisker, Jaquan Castro-Fields, Tariq
DL CB DB	0 3 5	Agyemang, Chris Uzodinma, Amechi Cosby, Bryce	S CB CB	1 5 9	Brisker, Jaquan Castro-Fields, Tariq Porter Jr., Joey
DL CB DB LB	0 3 5 6	Agyemang, Chris Uzodinma, Amechi Cosby, Bryce Thomas, Jaylin	S CB CB LB	1 5 9 12	Brisker, Jaquan Castro-Fields, Tariq Porter Jr., Joey Smith, Brandon
DL CB DB LB LB	0 3 5 6 9	Agyemang, Chris Uzodinma, Amechi Cosby, Bryce Thomas, Jaylin Albright, Christian	S CB CB LB S	1 5 9 12 16	Brisker, Jaquan Castro-Fields, Tariq Porter Jr., Joey Smith, Brandon Brown, Ji'Ayir
DL CB DB LB LB S	0 3 5 6 9 14	Agyemang, Chris Uzodinma, Amechi Cosby, Bryce Thomas, Jaylin Albright, Christian Wahee, J.T.	S CB CB LB S DE	1 5 9 12 16 17	Brisker, Jaquan Castro-Fields, Tariq Porter Jr., Joey Smith, Brandon Brown, Ji'Ayir Ebiketie, Arnold
DL CB DB LB LB S S	0 3 5 6 9 14 23	Agyemang, Chris Uzodinma, Amechi Cosby, Bryce Thomas, Jaylin Albright, Christian Wahee, J.T. Anderson, Brett	S CB CB LB S DE LB	1 5 9 12 16 17 23	Brisker, Jaquan Castro-Fields, Tariq Porter Jr., Joey Smith, Brandon Brown, Ji'Ayir Ebiketie, Arnold Jacobs, Curtis
DL CB DB LB LB S S S LB	0 3 5 6 9 14 23 27	Agyemang, ChrisUzodinma, AmechiCosby, BryceThomas, JaylinAlbright, ChristianWahee, J.T.Anderson, BrettDaw, Jimmy	S CB CB LB S DE LB LB	1 5 9 12 16 17 23 40	 Brisker, Jaquan Castro-Fields, Tariq Porter Jr., Joey Smith, Brandon Brown, Ji'Ayir Ebiketie, Arnold Jacobs, Curtis Luketa, Jesse

PENN ST.

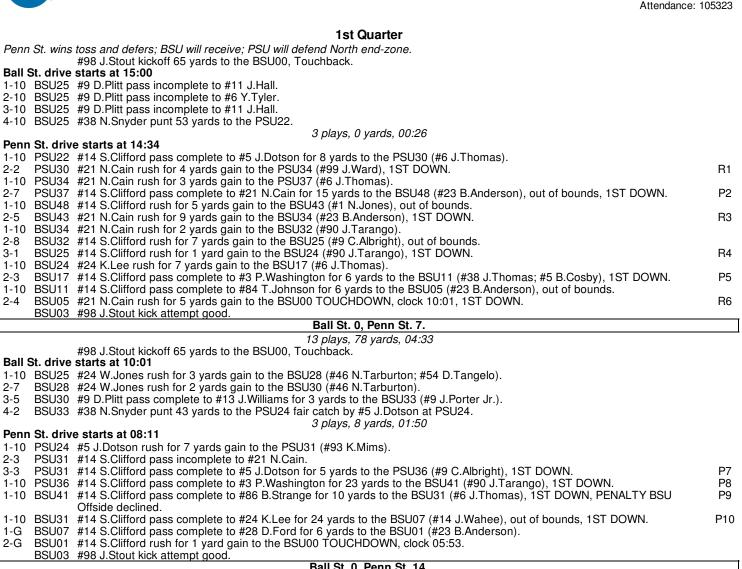
Ball St.

0-McGaughy, Jalen, 1-Jones, Nic, 2-Lee, Malcom, 4-Hohlt, Trevor, 5-Paddock, John, 10-McCulley, Derin, 13-Williams, Jordan, 16-Littles, Hassan, 18-Riley-Scott, Jordan, 19-Hagee, Jonathan, 20-Marcus, Donny, 22-Blanco, Jack, 25-Newson, Keionte, 26-Hatfield, Trenton, 33-Steele, Carson, 38-Thomas, Jerwuan, 38-Snyder, Nathan, 40-Pearce, Cole, 41-Egenolf, Ben, 42-Chanove, Jake, 44-Burns, Brock, 49-Seiler, Dylan, 50-Wiegold, Jackson, 51-Berger, Brandon, 52-Woodard, Tavion, 54-Lozen, Kyle, 63-Lorincz, Tommy, 71-Meeder, Kevin, 74-Haught, Porter, 75-Stewart, Corey, 81-Lezon, Ryan, 84-Brenson, Chevalier, 88-Koch, Dylan, 90-Tarango, Joshua, 93-Mims, Kyron, 95-Jillani, Emeka, 97-Harris, John, 99-Ward, Jordan

Penn St.

0-Sutherland, Jonathan, 2-Roberson, Ta'Quan, 3-Washington, Parker, 3-Dixon, Johnny, 4-King, Kalen, 6-Sullivan-Brown, Cam, 7-Reed, Jaylen, 8-Wilson, Marquis, 11-George, Daniel, 13-Brooks, Ellis, 14-Lytton, A.J., 20-Isaac, Adisa, 21-Rudolph, Tyler, 24-Lee, Keyvone, 25-Hardy, Daequan, 26-Holmes, Caziah, 28-Ford, Devyn, 29-Costantini, Sebastian, 30-Brown, Kaleb, 34-DeLuca, Dominic, 36-Fisher, Zuriah, 37-Hartlaub, Drew, 41-King, Kobe, 42-Buddin, Jamari, 43-Elsdon, Tyler, 44-Warren, Tyler, 45-Katshir, Charlie, 50-Chizmar, Max, 52-van den Berg, Jordan, 53-Hansard, Fred, 55-Mulbah, Fatorma, 66-Dawkins, Nick, 72-Effner, Bryce, 74-Fashanu, Olumuyiwa, 75-Holmes, Des, 85-Wallace III, Harrison, 87-Wilson, Benjamin, 90-Checa, Rafael, 91-Stoll, Chris, 91-Ellies, Dvon, 92-Vilbert, Smith, 98-Stout, Jordan, 99-Izzard, Coziah





Date: Sep 11, 2021 Site: University Park, Pa., Pennsylvania

Stadium: Beaver Stadium

Play By Play report Ball St. vs Penn St. (Sep 11, 2021)

C

		Dan St. 0, Fenn St. 14.	
		8 plays, 76 yards, 02:18	
		#98 J.Stout kickoff 65 yards to the BSU00, Touchback.	
Ball S	St. drive	starts at 05:53	
1-10	BSU25	#9 D.Plitt pass complete to #11 J.Hall for 12 yards to the BSU37 (#9 J.Porter Jr.), out of bounds, 1ST DOWN.	P1
1-10	BSU37	#20 D.Marcus rush for 3 yards gain to the BSU40 (#12 B.Smith; #0 J.Sutherland).	
2-7	BSU40	#9 D.Plitt pass complete to #11 J.Hall for 0 yards to the BSU40 (#25 D.Hardy).	
3-7	BSU40	#9 D.Plitt rush for 11 yards gain to the PSU49, End Of Play, 1ST DOWN.	R2
1-10	PSU49	#9 D.Plitt pass complete to #11 J.Hall for 5 yards to the PSU44 (#0 J.Sutherland).	
2-5	PSU44	#33 C.Steele rush for 2 yards gain to the PSU42 (#40 J.Luketa).	
3-3	PSU42	#33 C.Steele rush for 1 yard loss to the PSU43 (#17 A.Ebiketie).	
4-4	PSU43	#9 D.Plitt pass complete to #33 C.Steele for 21 yards to the PSU22 (#1 J.Brisker), 1ST DOWN.	P3
1-10	PSU22	#24 W.Jones rush for 1 yard gain to the PSU21 (#99 C.Izzard; #54 D.Tangelo).	
2-9	PSU21	#9 D.Plitt pass complete to #8 C.Rudy for 6 yards to the PSU15 (#12 B.Smith; #5 T.Castro-Fields).	
3-3	PSU15	#24 W.Jones rush for 4 yards gain to the PSU11 (#12 B.Smith), 1ST DOWN.	R4
1-10	PSU11	#9 D.Plitt pass complete to #12 J.Jackson for 2 yards to the PSU09 (#23 C.Jacobs).	

		Time		1st D	owns		Conve	ersions			
Summary	Score	Poss	R	Р	Х	Т	3rd	4td	Rushing	Passing	Penalties
Ball St.	0	08:09	2	2	0	4	2-5	1-1	8-25	7-10-0-49	0-0
Penn St.	14	06:51	4	6	0	10	2-2	0-0	11-51	9-10-0-103	0-0





0-14

FIRST QUARTER									BSU				PSU		
Score									0				14		
FIRST DOWNS									4				10		
RUSHES-YARDS (NE	Т)								8-25				11-51		
PASSING YDS (NET)									49				103		
Passes Cmp-Att-Int								7	7-10-0				9-10-0)	
TOTAL OFFENSE PL	AYS-YA	RDS							18-74				21-15	4	
Fumble Returns-Yards									0-0				0-0		
Punt Returns-Yards									0-0				0-0		
Kickoff Returns-Yards									0-0				0-0		
Interception Returns-Y	ards								0-0				0-0		
Punts (Number-Avg)								2	2-48.0				0-0.0		
Fumbles-Lost									0-0				0-0		
Penalties-Yards									0-0				0-0		
Possession Time									08:09				06:51		
Third-Down Conversior	is							2	2 of 5				2 of 2	2	
Fourth-Down Conversion	ons								1 of 1				0 of 0)	
Red-Zone Scores-Char	nces								1-1				2-2		
		BALL	ST.							PENN	I ST.				
Rushing	No.	Gain	Loss	Net	TD	Lg	Avg	Rushing	No.	Gain	Loss	Net	TD	Lg	A
Drew Plitt	1	11	0	11	0	11	11.0	Noah Cain	5	23	0	23	1	9	4
Will Jones	4	10	0	10	0	4	2.5	Sean Clifford	4	14	0	14	1	7	3
Donny Marcus	1	3	0	3	0	3	3.0	Keyvone Lee	1	7	0	7	0	7	7
Carson Steele	2	2	1	1	0	2	0.5	Jahan Dotson	1	7	0	7	0	7	7
Passing	C-A-	I	Yds	TD	Lon	g	Sack	Passing	C-A	-1	Yds	TD	Long	9	Sac
Drew Plitt	7-10-	0	49	0	21	-	0	Sean Clifford	9-10	-0	103	0	24	_	0
Receiving	TAR	No.	Yards	s YA	AC	TD	Long	Receiving	TAR	No.	Yards	YA	AC '	TD	Lor
Justin Hall	5	3	17	1	7	0	12	Parker Washington	2	2	29	2	2	0	23
Carson Steele	1	1	21	1	9	0	21	Jahan Dotson	2	2	13	1	7	0	8
Cody Rudy	1	1	6	Ę	5	0	6	Keyvone Lee	1	1	24	2	2	0	24
Jordan Williams	1	1	3		1	0	3	Noah Cain	2	1	15	1	5	0	15
Punting	No.	Yds	Avg	Loi	ng	In20	тв	Punting	No.	Yds	Avg	Lor	ng	In20	Т
Nathan Snyder	2	96	48.0	53	•	0	0				Ū		-		_
Punt Returns	No.		Yards		TD	L	.ong	Punt Returns	No.		Yards	•	TD	L	.ong
Kick Returns	No.		Yards		TD		.ong	Kick Returns	No.		Yards		TD		.ong
Tackles	UA-	A	Total		Sacks		TFL	Tackles	UA-	A	Total		Sacks		TF
Brett Anderson	4-0		4		0.0		0.0	Brandon Smith	1-2	2	3		0.0		0.0
Jaylin Thomas	4-0		4		0.0		0.0	Derrick Tangelo	0-2		2		0.0		0.0
Joshua Tarango	3-0		3		0.0		0.0	Joey Porter Jr.	2-0		2		0.0		0.0
Christian Albright	2-0		2		0.0		0.0	Jonathan Sutherland	1-1		2		0.0		0.0
Qtr Time Scoring F			_								_				V

1st 05:53 PSU - #14 S.Clifford 1 yd rush (#98 J.Stout kick), 8-76, 02:18



Play By Play report Ball St. vs Penn St. (Sep 11, 2021) **C**AA

2nd Quarter

2-8	PSU09	#9 D.Plitt pass incomplete to #11 J.Hall.
-----	-------	---

3-8	PSU09	#9 D.Plitt pass	s complete to #24	24 W.Jones for 3 yards to the PSU06 (#12 B.Smith), out of bounds.

			#9 D.Plitt pass complete to #24 W.Jones for 3 yards to the PSU06 (#12 B.Smith), out of bounds.	
Г	4-5	PS006	#42 J.Chanove field goal attempt from 24 yards GOOD, clock 14:25. Ball St. 3, Penn St. 14.	
L			15 plays, 69 yards, 06:28	
	Penn	St. driv	#19 J.Hagee kickoff 65 yards to the PSU00 #28 D.Ford return 31 yards to the PSU31 (#40 C.Pearce).	
			#24 K.Lee rush for 2 yards gain to the PSU33 (#9 C.Albright; #95 E.Jillani).	
	2-8	PSU33	#14 S.Clifford pass complete to #8 M.Wilson for 3 yards to the PSU36 (#6 J.Thomas), out of bounds.	
			#14 S.Clifford pass complete to #3 P.Washington for 8 yards to the PSU44 (#14 J.Wahee), 1ST DOWN.	P11
			#14 S.Clifford pass complete to #5 J.Dotson for 15 yards to the BSU41 (#23 B.Anderson), 1ST DOWN.	P12
			#24 K.Lee rush for 7 yards gain to the BSU34 (#6 J.Thomas; #32 C.Coll).	D10
			#24 K.Lee rush for 6 yards gain to the BSU28 (#5 B.Cosby), 1ST DOWN. #14 S.Clifford pass incomplete to #5 J.Dotson.	R13
			#14 S.Clifford pass incomplete to #13 K.Lambert-Smith broken up by #3 A.Uzodinma.	
			#14 S.Clifford pass incomplete to #13 K.Lambert-Smith.	
			#98 J.Stout field goal attempt from 45 yards GOOD, clock 11:22.	
			Ball St. 3, Penn St. 17.	
			10 plays, 41 yards, 02:56	
			#98 J.Stout kickoff 65 yards to the BSU00, Touchback PENALTY BSU UNS: Unsportsmanlike Conduct 12 yards from BSU25	
	Rall 9	St drive	to BSU13. starts at 11:22	
			#11 J.Hall rush for 5 yards gain to the BSU18 (#16 J.Brown).	
	2-5	BSU18	#9 D.Plitt pass incomplete to #0 J.McGaughy broken up by #4 K.King PENALTY PSU Holding 10 yards from BSU18 to	X5
			BSU28, 1ST DOWN. NO PLAY.	
	1-10	BSU28	#9 D.Plitt pass incomplete to #11 J.Hall.	
			#20 D.Marcus rush for 5 yards gain to the BSU33 (#45 C.Katshir).	
	3-5	BSU33	#9 D.Plitt pass complete to #12 J.Jackson for 14 yards to the BSU47 (#4 K.King; #0 J.Sutherland), out of bounds PENALTY	
	3 20	BCI 11 0	BSU Pass Interference 15 yards from BSU33 to BSU18. NO PLAY. #9 D.Plitt pass complete to #11 J.Hall for 1 yard loss to the BSU17 (#1 J.Brisker; #0 J.Sutherland).	
			#38 N.Snyder punt 37 yards to the PSU46 fair catch by #5 J.Dotson at PSU46.	
		20017	4 plays, 4 yards, 02:48	
			e starts at 08:34	
	1-10	PSU46	#21 N.Cain rush for 2 yards gain to the PSU48 (#98 J.Ramsey).	
			#14 S.Clifford pass complete to #3 P.Washington for 2 yards loss to the PSU46 (#5 B.Cosby).	
			#14 S.Clifford rush for 2 yards gain to the PSU48 (#98 J.Ramsey).	
	4-0	P3040	#98 J.Stout punt 52 yards to the BSU00, Touchback PENALTY PSU UNR: Unnecessary Roughness 15 yards from BSU35 to BSU35.	
			3 plays, -13 yards, 01:43	
	Ball S	St. drive	starts at 06:51	
	1-10	BSU35	#33 C.Steele rush for 1 yard gain to the BSU36 (#12 B.Smith).	
			#9 D.Plitt pass incomplete to #11 J.Hall.	
			#9 D.Plitt sacked for loss of 9 yards to the BSU27 (#23 C.Jacobs).	
	4-18	BSU27	#38 N.Snyder punt 37 yards to the PSU36 PENALTY PSU Offside declined. 3 plays8 yards. 01:20	
	Penn	St. driv	e starts at 05:31	
			#14 S.Clifford pass complete to #21 N.Cain for 10 yards to the PSU46 (#44 B.Burns), 1ST DOWN.	P14
			#14 S.Clifford pass incomplete to #5 J.Dotson broken up by #14 J.Wahee.	
	2-10	PSU46	#21 N.Cain rush for 3 yards gain to the PSU49 (#97 J.Harris).	
	3-7	PSU49	#14 S.Clifford rush for 16 yards gain to the BSU35, End Of Play, 1ST DOWN.	R15
	1-10	BSU35	#14 S.Clifford sacked for loss of 6 yards to the BSU41 (#52 T.Woodard).	DIC
			#14 S.Clifford pass complete to #6 C.Sullivan-Brown for 16 yards to the BSU25 (#32 C.Coll), 1ST DOWN. #21 N.Cain rush for 0 yards to the BSU25 (#5 B.Cosby).	P16
			#14 S.Clifford pass complete to #5 J.Dotson for 25 yards to the BSU00 TOUCHDOWN, clock 02:50, 1ST DOWN.	P17
	2 10	BSU03	#98 J.Stout kick attempt good.	1 17
Γ			Ball St. 3, Penn St. 24.	
			8 plays, 64 yards, 02:41	
	D - 11 4		#98 J.Stout kickoff 65 yards to the BSU00, Touchback.	
			starts at 02:50	DC
			#9 D.Plitt pass complete to #6 Y.Tyler for 10 yards to the BSU35 (#21 T.Rudolph; #25 D.Hardy), 1ST DOWN. #9 D.Plitt pass complete to #88 D.Koch for 3 yards to the BSU38 (#12 B.Smith; #5 T.Castro-Fields).	P6
	2-7		#12 J.Jackson rush for 2 yards loss to the BSU36 (#8 M.Wilson).	
	- '	20000	(01:43) Timeout by PSU.	
	3-9	BSU36	#9 D.Plitt pass complete to #6 Y.Tyler for 11 yards to the BSU47 (#21 T.Rudolph), 1ST DOWN.	P7
	1-10	BSU47	#9 D.Plitt pass complete to #8 C.Rudy for 15 yards to the PSU38 (#5 T.Castro-Fields), out of bounds, 1ST DOWN.	P8

unds, 1ST DOWN. 1-10 BSU47 #9 D.Plitt pass complete to #8 C.Rudy for 15 yards to the PSU38 (#5 1.Castro-Fields), out of b 1-10 PSU38 #9 D.Plitt pass complete to #11 J.Hall for 6 yards to the PSU32 (#8 M.Wilson; #21 T.Rudolph).

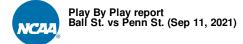
PSU32 #24 W.Jones rush for 5 yards gain to the PSU27 (#17 A.Ebiketie; #12 B.Smith), 1ST DOWN. (00:47) Timeout by BSU. 2-4 R9

1-10 PSU27 #9 D.Plitt pass complete to #12 J.Jackson for 23 yards to the PSU04, out of bounds, 1ST DOWN. The previous play is under P10 review. The ruling on the field is confirmed.

1-G PSU04 #9 D.Plitt pass incomplete to #12 J.Jackson.

2-G PSU04 #33 C.Steele rush for 3 yards loss to the PSU07 (#40 J.Luketa; #0 J.Sutherland). (00:14) Timeout by BSU.





3-G PSU07 PENALTY BSU False Start 5 yards from PSU07 to PSU12. NO PLAY.

3-G PSU12 #9 D.Plitt rush for 7 yards gain to the PSU05 (#40 J.Luketa).

(00:04) Timeout by BSU.

4-G PSU05 #	#42 J.Chanov	e field goa	l attemp	ot from 2			lock 00:00. Penn St. 24				
					12 p	olays, 70	yards, 02:	50			
		Time		1st Downs			Conve	rsions			
Summary	Score	Poss	R	Р	Х	Т	3rd	4td	Rushing	Passing	Penalties
Summary Ball St.	Score 6	Poss 07:33	R 1	P 4	X 1	<u>т</u> 6	3rd 1-5	4td 0-0	Rushing 8-9	Passing 8-12-0-70	Penalties 3-32





SECOND QUARTER									BSU				PSU		
Score									6				10		
FIRST DOWNS									6				7		
RUSHES-YARDS (NE	ET)								8-9				9-32		
PASSING YDS (NET))								70				75		
Passes Cmp-Att-Int								8	-12-0				7-11-()	
TOTAL OFFENSE PL	LAYS-YA	RDS						2	0-79				20-10	7	
Fumble Returns-Yards	S								0-0				0-0		
Punt Returns-Yards									0-0				0-0		
Kickoff Returns-Yards	6								0-0				1-31		
Interception Returns-	rards								0-0				0-0		
Punts (Number-Avg)								2	-37.0				1-52.0)	
Fumbles-Lost									0-0				0-0		
Penalties-Yards								;	3-32				2-25		
Possession Time								0	7:33				07:27	7	
Third-Down Conversio	ons							1	of 5				2 of 4	ŀ	
Fourth-Down Convers	ions							0	of 0				0 of 0)	
Red-Zone Scores-Cha	ances								1-1				0-0		
		BALL	ST.							PENN	IST.				
Rushing	No.	Gain	Loss	Net	TD	Lg	Avg	Rushing	No.	Gain	Loss	Net	TD	Lg	Av
Justin Hall	1	5	0	5	0	5	5.0	Keyvone Lee	3	15	0	15	0	7	5.
Donny Marcus	1	5	0	5	0	5	5.0	Sean Clifford	3	18	6	12	0	16	4.
Will Jones	1	5	0	5	0	5	5.0	Noah Cain	3	5	0	5	0	3	1.
Carson Steele	2	1	3	-2	0	1	-1.0								
Passing	C-A	-1	Yds	TD	Lon	g	Sack	Passing	C-A	-1	Yds	TD	Long	9	Sack
Drew Plitt	8-12	-0	70	0	23	-	1	Sean Clifford	7-11	-0	75	1	25	_	1
Receiving	TAR	No.	Yards	Y	AC	TD	Long	Receiving	TAR	No.	Yards	YA	NC .	TD	Long
Yo'Heinz Tyler	2	2	21	7	7	0	11	Jahan Dotson	4	2	40	3	2	1	25
Justin Hall	5	2	5	-)	2	0	6	Parker Washington	2	2	6	Ę	5	0	8
Jayshon Jackson	2	1	23	()	0	23	Cam Sullivan-Brown	1	1	16	1		0	16
Cody Rudy	1	1	15	1	7	0	15	Noah Cain	1	1	10	6	6	0	10
Punting	No.	Yds	Avg	Lor	ng	In20	тв	Punting	No.	Yds	Avg	Lor	ng	In20	TE
Nathan Snyder	2	74	37.0	37	7	0	0	Jordan Stout	1	52	52.0	52	2	0	1
Punt Returns	No.		Yards		TD	L	.ong	Punt Returns	No.		Yards		TD	L	.ong
Kick Returns	No.		Yards		TD	L	.ong	Kick Returns	No.		Yards		TD	L	.ong
							<u> </u>	Devyn Ford	1		31		0		31
Tackles	UA-	A	Total	:	Sacks		TFL	Tackles	UA-	A	Total	:	Sacks		TFL
Bryce Cosby	3-0)	3		0.0		1.0	Brandon Smith	2-2		4		0.0		0.0
Clayton Coll	1-1	1	2		0.0		0.0	Tyler Rudolph	1-2		3		0.0		0.0
Jaylin Thomas	1-1		2		0.0		0.0	Jesse Luketa	1-1		2		0.0		0.5
Justen Ramsey	2-0		2		0.0		0.0	Jonathan Sutherland	0-2		2		0.0		1.0
Qtr Time Scoring			_								_				V-I
2nd 14:25 BSU - #4		ove 24	vd FG 15	-69 04	5:28										3-(
2nd 11:22 PSU - #9			-												3-0
2nd 02:50 PSU - #5						rd (#0	8 Stout k	ick) 8-64 02:41							3-1
2nd 02:30 PSU - #5		-				nu (#9		$101(), 0^{-}0^{-}, 0^{-}.41$							
	< J. Ullan	uve 23	yu ru, 12	-70, 02	2.00										6-1





..... _

		3rd Q	uarter	
Penn St. dri	#19 J.Hagee kickoff 61 yards to the starts at 14:54	e PSU04 #28 D.Ford re	eturn 16 yards to the PSU20 (#18 J.Riley-Scott).	
1-10 PSU20 1-10 PSU31 1-10 PSU43	#24 K.Lee rush for 11 yards gain t #24 K.Lee rush for 12 yards gain t #24 K.Lee rush for 12 yards gain t	o the PSU43 (#32 C.Cc o the BSU45 (#1 N.Jon o the BSU34 fumbled b	ll; #5 B.Cosby), 1ST DOWN. es), 1ST DOWN. y #24 K.Lee at forced by #14 J.Wahee recovered by PSU #24	R18 R19 R20 R21
2-5 BSU29 3-4 BSU28	#14 S.Clifford pass complete to #2 #21 N.Cain rush for 1 yard gain to #14 S.Clifford pass incomplete to # #98 J.Stout field goal attempt from	1 N.Cain for 5 yards to the BSU28 (#5 B.Cosb #86 B.Strange QB hurri 45 yards NO GOOD, c	the BSU29 (#5 B.Cosby). y). ed by #52 T.Woodard.	
Ball St. drive	starts at 12:02	0 play3, 52	yarus, 02.02	
2-10 BSU28 3-8 BSU30	#9 D.Plitt pass incomplete to #0 J. #24 W.Jones rush for 2 yards gain #9 D.Plitt pass complete to #8 C.R #38 N.Snyder punt 56 yards to the	to the BSU30 (#97 P.N udy for 0 yards to the E PSU14 #5 J.Dotson re		
Penn St. dri	ve starts at 10:42	0 play0, 2 j		
2-5 PSU19 3-1 PSU23 1-10 PSU28 1-15 PSU23	#21 N.Cain rush for 5 yards gain to #21 N.Cain rush for 4 yards gain to #21 N.Cain rush for 5 yards gain to PENALTY PSU False Start 5 yards #21 N.Cain rush for 7 yards gain to	o the PSU23 (#6 J.Thor o the PSU28 (#40 C.Pe s from PSU28 to PSU23 o the PSU30 (#32 C.Co	naš; #9 C.Albright). arce), 1ST DOWN. 5. NO PLAY. II; #27 J.Daw).	R22
2-8 PSU30	DOWN.	3 K.Lambert-Smith for	13 yards to the PSU43 (#40 C.Pearce; #23 B.Anderson), 1ST	P23
2-10 PSU43 3-8 PSU45	#21 N.Cain rush for 0 yards to the #28 D.Ford rush for 2 yards gain to #14 S.Clifford sacked for loss of 7 #98 J.Stout punt 62 yards to the B	o the PSU45 (#40 C.Pe yards to the PSU38 (#9		
			yards, 04:39	
1-10 BSU20	05:56.	J.Luketa at BSU16 #40	J.Luketa return 16 yards to the BSU00 TOUCHDOWN, clock	
BSU03	#98 J.Stout kick attempt good.	Ball St. 6. [Penn St. 31.	
			vards, 00:07	
Poll Ct. driv	#98 J.Stout kickoff 65 yards to the			
	e starts at 05:56 #20 D.Marcus rush for 2 yards gai	n to the BSI 127 (#13 E	Brooks)	
	#20 D.Marcus rush for 2 yards gai	n to the BSI 129 (#17 A	Ebiketie; #40 J.Luketa).	
2-8 BSU27	"Lo Dimarodo rubir ior L yardo gar	11 10 1110 000000 (#1177.		
3-6 BSU29	#9 D.Plitt pass incomplete to #12 J #38 N.Snyder punt 43 yards to the	I.Jackson broken up by PSU28 fair catch by #	#16 J.Brown. 5 J.Dotson at PSU28.	
3-6 BSU29 4-6 BSU29	#9 D.Plitt pass incomplete to #12 J	I.Jackson broken up by PSU28 fair catch by #	#16 J.Brown.	
3-6 BSU29 4-6 BSU29 Penn St. dri 1-10 PSU28	#9 D.Plitt pass incomplete to #12 J #38 N.Snyder punt 43 yards to the re starts at 04:43 #14 S.Clifford rush for 43 yards ga #14 S.Clifford pass incomplete to #	I.Jackson broken up by PSU28 fair catch by #5 <i>3 plays, 4 y</i> in to the BSU29 (#1 N.	#16 J.Brown. 5 J.Dotson at PSU28. vards, 01:13	R24 X25
3-6 BSU29 4-6 BSU29 Penn St. dri 1-10 PSU28 1-10 BSU29 1-10 BSU14	#9 D.Plitt pass incomplete to #12 J #38 N.Snyder punt 43 yards to the re starts at 04:43 #14 S.Clifford rush for 43 yards ga #14 S.Clifford pass incomplete to # DOWN. NO PLAY. #28 D.Ford rush for 3 yards gain to	I.Jackson broken up by PSU28 fair catch by #5 <i>3 plays, 4</i> y in to the BSU29 (#1 N. ¢21 N.Cain PENALTY B to the BSU11 (#5 B.Cos	#16 J.Brown. 5 J.Dotson at PSU28. <i>vards, 01:13</i> Jones), 1ST DOWN. ISU Roughing The Passer 15 yards from BSU29 to BSU14, 1ST by).	
3-6 BSU29 4-6 BSU29 Penn St. dri 1-10 PSU28 1-10 BSU29 1-10 BSU14 2-7 BSU11 3-9 BSU13	 #9 D.Plitt pass incomplete to #12 J #38 N.Snyder punt 43 yards to the re starts at 04:43 #14 S.Clifford rush for 43 yards ga #14 S.Clifford pass incomplete to # DOWN. NO PLAY. #28 D.Ford rush for 3 yards gain to #14 S.Clifford rush for 2 yards loss #14 S.Clifford pass complete to #3 	I.Jackson broken up by PSU28 fair catch by # <i>3 plays, 4</i> y in to the BSU29 (#1 N. #21 N.Cain PENALTY E to the BSU11 (#5 B.Cos to the BSU13 (#0 C.Ac P.Washington for 4 ya	#16 J.Brown. 5 J.Dotson at PSU28. <i>vards, 01:13</i> Jones), 1ST DOWN. ISU Roughing The Passer 15 yards from BSU29 to BSU14, 1ST by). gyemang; #94 J.Sape). rds to the BSU09 (#3 A.Uzodinma), out of bounds.	
3-6 BSU29 4-6 BSU29 Penn St. dri 1-10 PSU28 1-10 BSU29 1-10 BSU14 2-7 BSU11 3-9 BSU13	#9 D.Plitt pass incomplete to #12 J #38 N.Snyder punt 43 yards to the re starts at 04:43 #14 S.Clifford rush for 43 yards ga #14 S.Clifford pass incomplete to # DOWN. NO PLAY. #28 D.Ford rush for 3 yards gain to #14 S.Clifford rush for 2 yards loss	I.Jackson broken up by PSU28 fair catch by #5 <i>3 plays, 4</i> y in to the BSU29 (#1 N. #21 N.Cain PENALTY E to the BSU11 (#5 B.Cos to the BSU13 (#0 C.Ac P.Washington for 4 ya 26 yards GOOD, clock	#16 J.Brown. 5 J.Dotson at PSU28. <i>vards, 01:13</i> Jones), 1ST DOWN. ISU Roughing The Passer 15 yards from BSU29 to BSU14, 1ST by). gyemang; #94 J.Sape). rds to the BSU09 (#3 A.Uzodinma), out of bounds.	
3-6 BSU29 4-6 BSU29 Penn St. dri 1-10 PSU28 1-10 BSU29 1-10 BSU14 2-7 BSU11 3-9 BSU13 4-5 BSU09	 #9 D.Plitt pass incomplete to #12 J #38 N.Snyder punt 43 yards to the re starts at 04:43 #14 S.Clifford rush for 43 yards ga #14 S.Clifford pass incomplete to # DOWN. NO PLAY. #28 D.Ford rush for 3 yards gain to #14 S.Clifford rush for 2 yards loss #14 S.Clifford pass complete to #3 #98 J.Stout field goal attempt from #98 J.Stout kickoff 65 yards to the 	I.Jackson broken up by PSU28 fair catch by #5 <i>3 plays, 4</i> y in to the BSU29 (#1 N. #21 N.Cain PENALTY E to the BSU11 (#5 B.Cos to the BSU13 (#0 C.Ag P.Washington for 4 ya <u>26 yards GOOD, clock</u> Ball St. 6, F <i>5 plays, 63</i>	#16 J.Brown. 5 J.Dotson at PSU28. <i>vards, 01:13</i> Jones), 1ST DOWN. ISU Roughing The Passer 15 yards from BSU29 to BSU14, 1ST by). gyemang; #94 J.Sape). rds to the BSU09 (#3 A.Uzodinma), out of bounds. c 01:53.	
3-6 BSU29 4-6 BSU29 Penn St. dri 1-10 PSU29 1-10 BSU29 1-10 BSU14 2-7 BSU11 3-9 BSU13 4-5 BSU09 Ball St. drive	 #9 D.Plitt pass incomplete to #12 J #38 N.Snyder punt 43 yards to the re starts at 04:43 #14 S.Clifford rush for 43 yards ga #14 S.Clifford pass incomplete to # DOWN. NO PLAY. #28 D.Ford rush for 3 yards gain to #14 S.Clifford rush for 2 yards loss #14 S.Clifford pass complete to #3 #98 J.Stout field goal attempt from #98 J.Stout kickoff 65 yards to the starts at 01:53 	I.Jackson broken up by PSU28 fair catch by # <i>3 plays, 4 y</i> in to the BSU29 (#1 N., #21 N.Cain PENALTY E to the BSU11 (#5 B.Cos to the BSU13 (#0 C.Ag P.Washington for 4 ya <u>26 yards GOOD, clock</u> Ball St. 6, F <i>5 plays, 63</i> BSU00, Touchback.	#16 J.Brown. 5 J.Dotson at PSU28. <i>vards, 01:13</i> Jones), 1ST DOWN. ISU Roughing The Passer 15 yards from BSU29 to BSU14, 1ST by). gyemang; #94 J.Sape). rds to the BSU09 (#3 A.Uzodinma), out of bounds. (01:53. Penn St. 34.	
3-6 BSU29 4-6 BSU29 Penn St. dri 1-10 PSU28 1-10 BSU29 1-10 BSU14 2-7 BSU11 3-9 BSU13 4-5 BSU09 Ball St. driv 1-10 BSU29 1-10 BSU29 2-6 BSU39 2-16 BSU29	 #9 D.Plitt pass incomplete to #12 J #38 N.Snyder punt 43 yards to the #14 S.Clifford rush for 43 yards ga #14 S.Clifford pass incomplete to # DOWN. NO PLAY. #28 D.Ford rush for 3 yards gain tu #14 S.Clifford rush for 2 yards loss #14 S.Clifford pass complete to #3 #98 J.Stout field goal attempt from #98 J.Stout kickoff 65 yards to the starts at 01:53 #9 D.Plitt pass complete to #8 C.R #9 D.Plitt pass incomplete to #84 C.R 	I.Jackson broken up by PSU28 fair catch by # <i>3 plays, 4</i> y in to the BSU29 (#1 N. #21 N.Cain PENALTY E to the BSU11 (#5 B.Cos to the BSU13 (#0 C.Ac P.Washington for 4 ya <u>26 yards GOOD, clock</u> Ball St. 6, F <i>5 plays, 63</i> BSU00, Touchback. Iackson for 10 yards to udy for 4 yards to the E D.Brenson PENALTY BS udy for 3 yards to the E	 #16 J.Brown. 5 J.Dotson at PSU28. vards, 01:13 Jones), 1ST DOWN. ISU Roughing The Passer 15 yards from BSU29 to BSU14, 1ST by). gyemang; #94 J.Sape). rds to the BSU09 (#3 A.Uzodinma), out of bounds. :01:53. Penn St. 34. yards, 02:50 the BSU35 (#21 T.Rudolph), 1ST DOWN. ISU39 (#45 C.Katshir), out of bounds. SU Holding 10 yards from BSU39 to BSU29. NO PLAY. ISU32 (#9 J.Porter Jr.). 	X25
3-6 BSU29 4-6 BSU29 Penn St. dri 1-10 PSU28 1-10 BSU29 1-10 BSU14 2-7 BSU11 3-9 BSU13 4-5 BSU09 Ball St. driv 1-10 BSU29 1-10 BSU29 2-6 BSU39 2-16 BSU29	 #9 D.Plitt pass incomplete to #12 J #38 N.Snyder punt 43 yards to the #14 S.Clifford rush for 43 yards ga #14 S.Clifford pass incomplete to # DOWN. NO PLAY. #28 D.Ford rush for 3 yards gain tu #14 S.Clifford rush for 2 yards loss #14 S.Clifford pass complete to #3 #98 J.Stout field goal attempt from #98 J.Stout kickoff 65 yards to the starts at 01:53 #9 D.Plitt pass complete to #8 C.R #9 D.Plitt pass incomplete to #84 C.R 	I.Jackson broken up by PSU28 fair catch by # <i>3 plays, 4</i> y in to the BSU29 (#1 N. #21 N.Cain PENALTY E to the BSU11 (#5 B.Cos to the BSU13 (#0 C.Ac P.Washington for 4 ya <u>26 yards GOOD, clock</u> Ball St. 6, F <i>5 plays, 63</i> BSU00, Touchback. Iackson for 10 yards to udy for 4 yards to the E D.Brenson PENALTY BS udy for 3 yards to the E D.Hardy at PSU41 #25	 #16 J.Brown. 5 J.Dotson at PSU28. vards, 01:13 Jones), 1ST DOWN. SU Roughing The Passer 15 yards from BSU29 to BSU14, 1ST by). gyemang; #94 J.Sape). rds to the BSU09 (#3 A.Uzodinma), out of bounds. :01:53. Penn St. 34. yards, 02:50 the BSU35 (#21 T.Rudolph), 1ST DOWN. :SU39 (#45 C.Katshir), out of bounds. :SU Holding 10 yards from BSU39 to BSU29. NO PLAY. :SU32 (#9 J.Porter Jr.). D.Hardy return for 1 yard loss to the PSU40, End Of Play. 	X25
3-6 BSU29 4-6 BSU29 Penn St. dri 1-10 PSU28 1-10 BSU14 2-7 BSU11 3-9 BSU13 4-5 BSU09 Ball St. drive 1-10 BSU25 1-10 BSU35 2-6 BSU39 2-16 BSU29 3-13 BSU32 Penn St. drive	 #9 D.Plitt pass incomplete to #12 J #38 N.Snyder punt 43 yards to the #14 S.Clifford rush for 43 yards ga #14 S.Clifford pass incomplete to # DOWN. NO PLAY. #28 D.Ford rush for 3 yards gain to #14 S.Clifford pass complete to #3 #98 J.Stout field goal attempt from #98 J.Stout kickoff 65 yards to the starts at 01:53 #9 D.Plitt pass complete to #8 C.R #9 D.Plitt pass incomplete to #8 C.R #9 D.Plitt pass incomplete to #8 C.R #9 D.Plitt pass incomplete to #8 C.R #9 D.Plitt pass intercepted by #25 re starts at 00:31 	I.Jackson broken up by PSU28 fair catch by #5 <i>3 plays, 4</i> y in to the BSU29 (#1 N. #21 N.Cain PENALTY E to the BSU11 (#5 B.Cos to the BSU13 (#0 C.Ac P.Washington for 4 ya <u>26 yards GOOD, clock</u> Ball St. 6, F <i>5 plays, 63</i> BSU00, Touchback. lackson for 10 yards to udy for 4 yards to the E C.Brenson PENALTY BS udy for 3 yards to the E D.Hardy at PSU41 #25 <i>4 plays, 7 y</i>	 #16 J.Brown. 5 J.Dotson at PSU28. vards, 01:13 Jones), 1ST DOWN. ISU Roughing The Passer 15 yards from BSU29 to BSU14, 1ST by). gyemang; #94 J.Sape). rds to the BSU09 (#3 A.Uzodinma), out of bounds. :01:53. Penn St. 34. yards, 02:50 the BSU35 (#21 T.Rudolph), 1ST DOWN. ISU39 (#45 C.Katshir), out of bounds. SU Holding 10 yards from BSU39 to BSU29. NO PLAY. ISU32 (#9 J.Porter Jr.). 	X25
3-6 BSU29 4-6 BSU29 Penn St. dri 1-10 PSU28 1-10 BSU29 1-10 BSU14 2-7 BSU11 3-9 BSU13 4-5 BSU09 Ball St. drive 1-10 BSU25 1-10 BSU25 2-6 BSU39 2-16 BSU29 3-13 BSU32 Penn St. dri 1-10 PSU40	 #9 D.Plitt pass incomplete to #12 J #38 N.Snyder punt 43 yards to the #14 S.Clifford rush for 43 yards ga #14 S.Clifford pass incomplete to # DOWN. NO PLAY. #28 D.Ford rush for 3 yards gain to #14 S.Clifford rush for 2 yards loss #14 S.Clifford pass complete to #3 #98 J.Stout field goal attempt from #98 J.Stout kickoff 65 yards to the starts at 01:53 #9 D.Plitt pass complete to #8 C.R #9 D.Plitt pass incomplete to #84 C #9 D.Plitt pass incomplete to #8 C.R #9 D.Plitt pass intercepted by #25 re starts at 00:31 #14 S.Clifford pass incomplete to # 	I.Jackson broken up by PSU28 fair catch by # <i>3 plays, 4</i> y in to the BSU29 (#1 N. 21 N.Cain PENALTY E to the BSU11 (#5 B.Cos to the BSU13 (#0 C.Ag P.Washington for 4 ya <u>26 yards GOOD, clock</u> Ball St. 6, f <i>5 plays, 63</i> BSU00, Touchback. lackson for 10 yards to udy for 4 yards to the E D.Brenson PENALTY B udy for 3 yards to the E D.Hardy at PSU41 #25 <i>4 plays, 7</i> y #13 K.Lambert-Smith.	 #16 J.Brown. 5 J.Dotson at PSU28. vards, 01:13 Jones), 1ST DOWN. SU Roughing The Passer 15 yards from BSU29 to BSU14, 1ST by). gyemang; #94 J.Sape). rds to the BSU09 (#3 A.Uzodinma), out of bounds. :01:53. Penn St. 34. yards, 02:50 the BSU35 (#21 T.Rudolph), 1ST DOWN. :SU39 (#45 C.Katshir), out of bounds. :SU Holding 10 yards from BSU39 to BSU29. NO PLAY. :SU32 (#9 J.Porter Jr.). D.Hardy return for 1 yard loss to the PSU40, End Of Play. 	X25

		rime		ISLD	owns		Conve	rsions				
Summary	Score	Poss	R	Р	Х	т	3rd	4td	Rushing	Passing	Penalties	
Ball St.	0	04:02	0	1	0	1	0-3	0-0	3-6	4-8-2-17	2-25	
Penn St.	10	10:58	6	2	1	9	1-4	0-0	15-107	4-6-0-40	1-5	





							BS	50				PSU		
Score							C)				10		
FIRST DOWNS							1		9					
RUSHES-YARDS (N	ET)						3-	6			15-107			
PASSING YDS (NET)						1	7				40		
Passes Cmp-Att-Int							4-8	8-2				4-6-0)	
TOTAL OFFENSE P	LAYS-YAI	RDS					11-	23				21-14	7	
Fumble Returns-Yard	s						0-	0				0-0		
Punt Returns-Yards							0-	0				1-0		
Kickoff Returns-Yard	s						0-	0				1-16		
Interception Returns-	Yards						0-	0				2-15		
Punts (Number-Avg)							2-4	9.5				1-62.0	C	
Fumbles-Lost							0-	0				1-0		
Penalties-Yards							2-2	25				1-5		
Possession Time							04:	02				10:58	3	
Third-Down Conversion	ons						0 o	f 3				1 of 4	1	
Fourth-Down Convers	sions						0 o	f 0				0 of ()	
Red-Zone Scores-Ch	ances						0-	0				2-2		
		BALL	ST.						PENN	ST.				
Rushing	No.	Gain	Loss	Net TI	D Lg	Avg	Rushing		Gain	Loss	Net	TD	Lg	Av
Donny Marcus	2	4	0	4 0		2.0	Keyvone Lee	4	46	0	46	0	12	11.
Will Jones	1	2	0	2 0	2	2.0	Sean Clifford	3	43	9	34	0	43	11.
							Noah Cain	6	22	0	22	0	7	3.7
							Devyn Ford	2	5	0	5	0	3	2.5
Passing	C-A-I	Y	ds Ti	D Lo	ng	Sack	Devyn Ford Passing	2 C-A-I	-	0 ds T	-	0 Long	-	
	C-A-I 4-8-2		' ds T I 17 C		•	Sack 0			Y	-	D		-	
Drew Plitt					•	0	Passing	C-A-I	Y	ds T	D)	Long 18	-	Sack
Receiving	4-8-2	•	17 0) 1	0		Passing Sean Clifford	C-A-I 4-6-0	Y	ds T 10 (D) Y.	Long 18]	2.5 Sack 1 Long 18
Drew Plitt Receiving Cody Rudy	4-8-2 TAR	No.	17 0 Yards) 1 YAC	0 TD	0 Long	Passing Sean Clifford Receiving	C-A-I 4-6-0 TAR 2	Y 4 No.	ds T 40 (Yards	D) Y.	Long 18 AC	TD	Sack 1 Long
Drew Plitt Receiving Cody Rudy Jayshon Jackson	4-8-2 TAR 3	No. 3	17 0 Yards 7	9 1 YAC 8	0 TD 0	0 Long 4	Passing Sean Clifford Receiving Parker Washington	C-A-I 4-6-0 TAR 2	Y 4 No. 2	ds T 40 (C Yards 22	D) Y,	Long 18 AC 4	TD	Sack 1 Long 18
Drew Plitt Receiving Cody Rudy Jayshon Jackson Jalen McGaughy	4-8-2 TAR 3 3	No. 3 1	17 0 Yards 7 10	9 1 YAC 8 2	0 TD 0 0	0 Long 4 10	Passing Sean Clifford Receiving Parker Washington KeAndre Lambert-Smith	C-A-I 4-6-0 TAR 2 2	Y 4 No. 2 1	ds T 40 (C Yards 22 13	D) Y,	Long 18 AC 4 7	TD 0 0	Sack 1 Long 18 13
Drew Plitt Receiving Cody Rudy Jayshon Jackson Jalen McGaughy Donny Marcus	4-8-2 TAR 3 3 1	No. 3 1 0	17 0 Yards 7 10 0 0	0 1 YAC 8 2 0 0 0	0 TD 0 0 0	0 Long 4 10 0	Passing Sean Clifford Receiving Parker Washington KeAndre Lambert-Smith Noah Cain	C-A-I 4-6-0 TAR 2 2 1	Y 4 No. 2 1 1	ds T 0 (0 Yards 22 13 5 0	D) Y.	Long 18 AC 4 7 7 0	TD 0 0 0	Sack 1 Long 18 13 5 0
Drew Plitt Receiving Cody Rudy Jayshon Jackson Jalen McGaughy Donny Marcus Punting	4-8-2 TAR 3 3 1 1	No. 3 1 0 0	17 0 Yards 7 10 0 0 Avg	1 YAC 8 2 0 0 Long	0 TD 0 0 0 0 0	0 Long 4 10 0 0	PassingSean CliffordReceivingParker WashingtonKeAndre Lambert-SmithNoah CainBrenton Strange	C-A-I 4-6-0 TAR 2 2 1 1	No. 2 1 1 0	ds T 10 0 22 13 5 0 Avg	D Y Y	Long 18 AC 4 7 7 0 0	TD 0 0 0 0 0	Sack 1 Long 18 13 5 0
Drew Plitt Receiving Cody Rudy Jayshon Jackson Jalen McGaughy Donny Marcus Punting Nathan Snyder	4-8-2 TAR 3 1 1 No.	No. 3 1 0 0 Yds	17 0 Yards 7 10 0 0	1 YAC 8 2 0 0 0 Long 56	0 TD 0 0 0 0 0 In20 1	0 Long 4 10 0 0 TB 0	PassingSean CliffordReceivingParker WashingtonKeAndre Lambert-SmithNoah CainBrenton StrangePunting	C-A-I 4-6-0 7AR 2 2 1 1 1 No.	Y 4 No. 2 1 1 0 Yds 62	ds T 0 (0 Yards 22 13 5 0	D Y Y Lor 62	Long 18 AC 4 7 7 0 0 ng 2	TD 0 0 0 0 0 1 1 1 2 0 0 0 0 0 0 0 0 0 0 0	Sack 1 Long 18 13 5 0 0 TE
Drew Plitt Receiving Cody Rudy Jayshon Jackson Jalen McGaughy Donny Marcus Punting	4-8-2 TAR 3 3 1 1 No. 2	No. 3 1 0 0 Yds	17 0 Yards 7 10 0 0 Avg 49.5	1 YAC 8 2 0 0 Long	0 TD 0 0 0 0 0 in20 1	0 Long 4 10 0 0 TB	PassingSean CliffordReceivingParker WashingtonKeAndre Lambert-SmithNoah CainBrenton StrangePuntingJordan Stout	C-A-I 4-6-0 2 2 1 1 No. 1 No.	Y 4 No. 2 1 1 0 Yds 62	ds T 40 0 Yards 22 13 5 0 Avg 62.0 Yards	D Y Y Lor 62	Long 18 AC 4 7 0 9 9 2 TD	TD 0 0 0 0 0 1 1 1 2 0 0 0 0 0 0 0 0 0 0 0	Sack 1 Long 18 13 5 0 TE
Drew Plitt Receiving Cody Rudy Jayshon Jackson Jalen McGaughy Donny Marcus Punting Nathan Snyder	4-8-2 TAR 3 3 1 1 No. 2	No. 3 1 0 0 Yds	17 0 Yards 7 10 0 0 Avg 49.5	1 YAC 8 2 0 0 0 Long 56	0 TD 0 0 0 0 0 In20 1 L	0 Long 4 10 0 0 TB 0 .ong	PassingSean CliffordReceivingParker WashingtonKeAndre Lambert-SmithNoah CainBrenton StrangePuntingJordan StoutPunt Returns	C-A-I 4-6-0 7AR 2 2 1 1 1 No. 1	Y 4 No. 2 1 1 0 Yds 62	ds T 40 0 22 13 5 0 Avg 62.0	D Y Y Lor 62	Long 18 AC 4 7 7 0 0 ng 2	TD 0 0 0 0 In20 0 L	Sack 1 Long 18 13 5 0 TE 1 0 0
Drew Plitt Receiving Cody Rudy Jayshon Jackson Jalen McGaughy Donny Marcus Punting Nathan Snyder Punt Returns	4-8-2 TAR 3 1 1 No. 2 No.	No. 3 1 0 0 Yds	17 0 Yards 7 10 0 0 Avg 49.5 Yards	1 YAC 8 2 0 0 Long 56 TD	0 TD 0 0 0 0 0 In20 1 L	0 Long 4 10 0 0 TB 0	PassingSean CliffordReceivingParker WashingtonKeAndre Lambert-SmithNoah CainBrenton StrangePuntingJordan StoutPunt ReturnsJahan DotsonKick Returns	C-A-I 4-6-0 7AR 2 2 1 1 No. 1 No. 1 No. 1	Y 4 No. 2 1 1 0 Yds 62	ds T 40 0 Yards 22 13 5 0 Avg 62.0 Yards 0 Yards 0 Yards	D Y Y Lor 62	Long 18 AC 4 7 7 0 9 9 7 0 2 TD 0	TD 0 0 0 0 0 0 0 0 0 0 0 0 0 0 0 0 0	Sack 1 Long 18 13 5 0 TE 1 0 0 0 0 0
Drew Plitt Receiving Cody Rudy Jayshon Jackson Jalen McGaughy Donny Marcus Punting Nathan Snyder Punt Returns	4-8-2 TAR 3 1 1 No. 2 No.	No. 3 1 0 0 Yds 99	17 0 Yards 7 10 0 0 Avg 49.5 Yards	1 YAC 8 2 0 0 Long 56 TD	0 TD 0 0 0 0 0 in20 1 L	0 Long 4 10 0 0 TB 0 .ong	PassingSean CliffordReceivingParker WashingtonKeAndre Lambert-SmithNoah CainBrenton StrangePuntingJordan StoutPunt ReturnsJahan Dotson	C-A-I 4-6-0 7AR 2 2 1 1 No. 1 No. 1 No. 1 No.	Y No. 2 1 1 0 Yds 62	ds T 40 0 Yards 22 13 5 0 Avg 62.0 Yards 0 O	D Y Y Lor 62	Long 18 AC 4 7 7 0 ng 2 TD 0 TD	TD 0 0 0 0 0 0 0 0 0 0 0 0 0 0 0 0 0	Sack 1 Long 18 13 5 0 TE 1 0 0
Drew Plitt Receiving Cody Rudy Jayshon Jackson Jalen McGaughy Donny Marcus Punting Nathan Snyder Punt Returns Kick Returns Tackles	4-8-2 TAR 3 3 1 1 No. 2 No. No.	No. 3 1 0 Yds 99	17 0 Yards 7 10 0 0 Avg 49.5 Yards Yards	1 YAC 8 2 0 0 Long 56 TD TD	0 TD 0 0 0 0 1 1 L ks	0 Long 4 10 0 TB 0 .ong	PassingSean CliffordReceivingParker WashingtonKeAndre Lambert-SmithNoah CainBrenton StrangePuntingJordan StoutPunt ReturnsJahan DotsonKick ReturnsDevyn Ford	C-A-I 4-6-0 2 2 1 1 No. 1 No. 1 No. 1 No. 1 UA-A	Y 4 No. 2 1 1 0 Yds 62	ds T 40 0 Yards 22 13 5 0 Avg 62.0 Yards 0 Yards 13 5 0 Avg 62.0 Yards 16 16	D Y Y Lor 62	Long 18 AC 4 7 0 9 7 0 9 7 0 7 0 7 0 7 0 7 0 7 0 7 0 7 0 7 0 7 0 7 0 7 0 7 0 7 0 7 7 0 7 7 0 7 7 0 7 7 7 0 7 7 7 0 7 7 7 7 7 7 7 7 7 7 7 7 7	TD 0 0 0 0 0 0 0 0 0 0 0 0 0 0 0 0 0	Sack 1 Long 18 13 5 0 TE 1 0 0 0 0 0 0 0 0
Tackles Bryce Cosby	4-8-2 TAR 3 3 1 1 No. 2 No. No. UA-	No. 3 1 0 Yds 99 A	17 0 Yards 7 10 0 0 Avg 49.5 Yards Yards Yards Total	1 YAC 8 2 0 0 Long 56 TD TD Sacl	0 TD 0 0 0 0 1 n20 1 L cs	0 Long 4 10 0 TB 0 .ong .ong TFL 0.0	PassingSean CliffordReceivingParker WashingtonKeAndre Lambert-SmithNoah CainBrenton StrangePuntingJordan StoutPunt ReturnsJahan DotsonKick ReturnsDevyn FordTacklesArnold Ebiketie	C-A-I 4-6-0 7AR 2 2 1 1 No. 1 No. 1 No. 1 No. 1 UA-A 0-2	Y A No. 2 1 1 0 Yds 62 A	ds T 40 0 Yards 22 13 5 0 Avg 62.0 Yards 0 Yards 0 Yards 16 Total	D Y Y Lor 62	Long 18 AC 4 7 0 9 9 7 0 7 0 7 0 7 0 7 0 7 0 7 0 7 0 7 0 7 0 7 0 7 0 0 7 0 0 7 0 0 0 7 0 0 0 0 0 0 0 0 0 0 0 0 0	TD 0 0 0 0 0 0 0 0 0 0 0 0 0 0 0 0 0	Sack 1 Lon 18 13 5 0 TF 0 0 0 0 0 0 0 0 0 0 0 0 0
Drew Plitt Receiving Cody Rudy Jayshon Jackson Jalen McGaughy Donny Marcus Punting Nathan Snyder Punt Returns Kick Returns Tackles Bryce Cosby Cole Pearce	4-8-2 TAR 3 1 1 No. 2 No. No. UA-1 3-1 3-1	No. 3 1 0 Yds 99	17 0 Yards 7 10 0 49.5 Yards Yards Yards 4 4 4 4	1 YAC 8 2 0 0 Long 56 TD TD Sacl 0.0 0.0	0 TD 0 0 0 0 0 1 1 L cs	0 Long 4 10 0 TB 0 .ong .ong TFL 0.0 0.0	PassingSean CliffordReceivingParker WashingtonKeAndre Lambert-SmithNoah CainBrenton StrangePuntingJordan StoutPunt ReturnsJahan DotsonKick ReturnsDevyn FordTacklesArnold EbiketieCharlie Katshir	C-A-I 4-6-0 TAR 2 2 1 1 No. 1 No. 1 No. 1 No. 1 No. 1 UA- <i>I</i> 0-2 1-0	Y A No. 2 1 1 0 Yds 62 A	ds T 40 0 Yards 22 13 5 0 Avg 62.0 Yards 0 Yards 0 Yards 16 Total 2 2	D Y Y Lor 62	Long 18 AC 4 7 7 0 ng 2 TD 0 TD 0 Sacks 0.0 0.0	TD 0 0 0 0 0 0 0 0 0 0 0 0 0 0 0 0 0	Sack 1 Lon 18 13 5 0 TI 1 0 0 0 0 0 0 0 0 0 0 0 0 0
Drew Plitt Receiving Cody Rudy Jayshon Jackson Jalen McGaughy Donny Marcus Punting Nathan Snyder Punt Returns Kick Returns Tackles Bryce Cosby Cole Pearce J.T. Wahee	4-8-2 TAR 3 1 1 No. 2 No. 2 No. UA-J 3-1 3-1 2-1	No. 3 1 0 Yds 99 A	17 0 Yards 7 10 0 49.5 Yards Yards Yards 4 4 4 4 3	1 YAC 8 2 0 0 Long 56 TD TD Sacl 0.0 0.0 0.0	0 TD 0 0 0 0 0 0 1 1 L cs s 0	0 Long 4 10 0 TB 0 .ong .ong .ong TFL 0.0 0.0 0.0	PassingSean CliffordReceivingParker WashingtonKeAndre Lambert-SmithNoah CainBrenton StrangePuntingJordan StoutPunt ReturnsJahan DotsonKick ReturnsDevyn FordTacklesArnold EbiketieCharlie KatshirDaequan Hardy	C-A-I 4-6-0 TAR 2 2 1 1 No. 1 No. 1 No. 1 No. 1 UA- <i>I</i> 0-2 1-0 1-0	Y A No. 2 1 1 0 Yds 62 A	ds T 40 0 Yards 22 13 5 0 4vg 62.0 4vg 7 62.0 Yards 0 Yards 16 Total 2 1 1	D Y Y Lor 62	Long 18 AC 4 7 7 0 9 9 7 0 7 0 7 0 7 0 7 0 7 0 7 0 7 0 7 0 0 7 0 0 0 0 0 0 0 0 0 0 0 0 0	TD 0 0 0 0 0 0 0 0 0 0 0 0 0 0 0 0 0	Sack 1 Long 18 13 5 0 TE 0 0 0 0 0 0 0 0 0 0 0 0 0
Drew Plitt Receiving Cody Rudy Jayshon Jackson Jalen McGaughy Donny Marcus Punting Nathan Snyder Punt Returns Kick Returns Tackles Bryce Cosby Cole Pearce J.T. Wahee Brett Anderson	4-8-2 TAR 3 1 1 No. 2 No. 2 No. UA- <i>I</i> 3-1 3-1 2-1 0-2	No. 3 1 0 Yds 99 A	17 0 Yards 7 10 0 49.5 Yards Yards Yards 4 4 4 4	1 YAC 8 2 0 0 Long 56 TD TD Sacl 0.0 0.0	0 TD 0 0 0 0 0 0 1 1 L cs s 0	0 Long 4 10 0 TB 0 .ong .ong TFL 0.0 0.0	PassingSean CliffordReceivingParker WashingtonKeAndre Lambert-SmithNoah CainBrenton StrangePuntingJordan StoutPunt ReturnsJahan DotsonKick ReturnsDevyn FordTacklesArnold EbiketieCharlie Katshir	C-A-I 4-6-0 TAR 2 2 1 1 No. 1 No. 1 No. 1 No. 1 No. 1 UA- <i>I</i> 0-2 1-0	Y A No. 2 1 1 0 Yds 62 A	ds T 40 0 40 0 Yards 22 13 5 0 Avg 62.0 Yards 0 Yards 16 Total 2 1	D Y Y Lor 62	Long 18 AC 4 7 7 0 ng 2 TD 0 TD 0 Sacks 0.0 0.0	TD 0 0 0 0 0 0 0 0 0 0 0 0 0 0 0 0 0	Sack 1 Long 18 13 5 0 TE 10 0 0 0 0 0 0 0 0 0 0 0 0 0
Drew Plitt Receiving Cody Rudy Jayshon Jackson Jalen McGaughy Donny Marcus Punting Nathan Snyder Punt Returns Kick Returns Tackles Bryce Cosby Cole Pearce J.T. Wahee	4-8-2 TAR 3 1 1 2 No. 2 No. 2 No. 2 No. 2 No. 2 1 3-1 3-1 2-1 0-2 Play	No. 3 1 0 Yds 99 A	17 0 Yards 7 10 0 49.5 Yards Yards Total 4 3 2	1 YAC 8 2 0 0 Long 56 TD TD Sack 0.0 0.0 0.0	0 TD 0 0 0 0 0 1 1 L cs 0 0	0 Long 4 10 0 TB 0 cong TFL 0.0 0.0 0.0 0.0	PassingSean CliffordReceivingParker WashingtonKeAndre Lambert-SmithNoah CainBrenton StrangePuntingJordan StoutPunt ReturnsJahan DotsonKick ReturnsDevyn FordTacklesArnold EbiketieCharlie KatshirDaequan HardyEllis Brooks	C-A-I 4-6-0 TAR 2 2 1 1 No. 1 No. 1 No. 1 No. 1 UA- <i>I</i> 0-2 1-0 1-0	Y A No. 2 1 1 0 Yds 62 A	ds T 40 0 Yards 22 13 5 0 4vg 62.0 4vg 7 62.0 Yards 0 Yards 16 Total 2 1 1	D Y Y Lor 62	Long 18 AC 4 7 7 0 9 9 7 0 7 0 7 0 7 0 7 0 7 0 7 0 7 0 7 0 0 7 0 0 0 0 0 0 0 0 0 0 0 0 0	TD 0 0 0 0 0 0 0 0 0 0 0 0 0 0 0 0 0	Sack 1 Long 18 13 5 0 TE 0 0 0 0 0 0 0 0 0 0 0 0 0





4th Quarter	
1-10 BSU42 #14 S.Clifford pass complete to #5 J.Dotson for 12 yards to the BSU30 (#23 B.Anderson; #90 J.Tarango), 1ST DOWN.	P27
 1-10 BSU30 #21 N.Cain rush for 6 yards gain to the BSU24 (#40 C.Pearce). 2-4 BSU24 #21 N.Cain rush for 8 yards gain to the BSU16 (#94 J.Sape; #40 C.Pearce), 1ST DOWN. 	R28
1-10 BSU16 #21 N.Cain rush for 2 yards gain to the BSU14 (#52 T.Woodard).	
 2-8 BSU14 #21 N.Cain rush for 3 yards gain to the BSU11 (#27 J.Daw). 3-5 BSU11 #14 S.Clifford rush for 6 yards gain to the BSU05 (#14 J.Wahee), 1ST DOWN. 	R29
1-G BSU05 #21 N.Cain rush for 1 yard gain to the BSU04 (#5 B.Cosby; #23 B.Anderson), out of bounds.	
2-G BSU04 #14 S.Clifford pass incomplete to #21 N.Cain. 3-G BSU04 #21 N.Cain rush for 1 yard loss to the BSU05 (#23 B.Anderson).	
4-G BSU05 #98 J.Stout field goal attempt from 22 yards GOOD, clock 09:59. Ball St. 6, Penn St. 37.	
12 plays, 55 yards, 05:32	
#98 J.Stout kickoff 65 yards to the BSU00, Touchback.	
Ball St. drive starts at 09:59 1-10 BSU25 #24 W.Jones rush for 0 yards to the BSU25 (#55 F.Mulbah).	
2-10 BSU25 #24 W.Jones rush for 1 yard loss to the BSU24 (#92 S.Vilbert).	
3-11 BSU24 #9 D.Plitt pass complete to #11 J.Hall for 13 yards to the BSU37 (#21 T.Rudolph), 1ST DOWN, PENALTY PSU Targeting (#21 T.Rudolph) 15 yards from BSU37 to PSU48, 1ST DOWN.	PX13
1-10 PSU48 #9 D.Plitt pass complete to #13 J.Williams for 2 yards to the PSU46 fumbled by #13 J.Williams at forced by #4 K.King recovered by BSU #12 J.Jackson at PSU46, End Of Play.	
2-8 PSU46 #9 D.Plitt pass complete to #84 C.Brenson for 12 yards to the PSU34 (#4 K.King), 1ST DOWN.	P14
 1-10 PSU34 #9 D.Plitt pass complete to #12 J.Jackson for 7 yards to the PSU27 (#45 C.Katshir; #3 J.Dixon), out of bounds. 2-3 PSU27 #9 D.Plitt pass incomplete to #84 C.Brenson PENALTY PSU Pass Interference 12 yards from PSU27 to PSU15, 1ST 	X15
2-3 PS027 #9 D.Fill pass incomplete to #64 C.Breitson PENALTY PS0 Pass interference 12 yards from PS027 to PS015, 151 DOWN. NO PLAY.	X12
1-10 PSU15 #9 D.Plitt pass incomplete to #84 C.Brenson broken up by #29 S.Costantini. 2-10 PSU15 #11 J.Hall rush for 9 yards gain to the PSU06 (#43 T.Elsdon; #41 K.King).	
3-1 PSU06 #9 D.Plitt pass incomplete to #84 C.Brenson.	
4-1 PSU06 #33 C.Steele rush for 6 yards gain to the PSU00 TOUCHDOWN, clock 06:54, 1ST DOWN. PSU03 #42 J.Chanove kick attempt good.	R16
Ball St. 13, Penn St. 37.	
10 plays, 75 yards, 03:05 #10 L Hagaa kiskoff 65 varda ta tha PSLI00 #28 D Eard rature 20 varda ta tha PSLI00 (#81 D Lazan)	
#19 J.Hagee kickoff 65 yards to the PSU00 #28 D.Ford return 20 yards to the PSU20 (#81 R.Lezon). Penn St. drive starts at 06:54	
1-10 PSU20 #26 C.Holmes rush for 3 yards gain to the PSU23 (#5 B.Cosby).	
 2-7 PSU23 #2 T.Roberson pass incomplete to #3 P.Washington. 3-7 PSU23 #2 T.Roberson sacked for loss of 5 yards to the PSU18 (#5 B.Cosby). 	
4-12 PSU18 #98 J.Stout punt 40 yards to the BSU42 fair catch by #11 J.Hall at BSU42. <i>3 plays, -2 yards, 01:37</i>	
Ball St. drive starts at 05:17	
 1-10 BSU42 #11 J.Hall rush for 2 yards gain to the BSU44 (#42 J.Buddin). 2-8 BSU44 #9 D.Plitt pass complete to #20 D.Marcus for 1 yard to the BSU45, out of bounds. 	
3-7 BSU45 #9 D.Plitt pass complete to #20 D.Marcus for 1 yard to the BSU45, but of bounds.	
4-7 BSU45 #9 D.Plitt pass complete to #24 W.Jones for 5 yards to the BSU50 (#3 J.Dixon). 4 plays, 8 yards, 00:52	
Penn St. drive starts at 04:25	
1-10 BSU50 #28 D.Ford rush for 9 yards gain to the BSU41 (#10 D.McCulley; #40 C.Pearce).	D 20
 2-1 BSU41 #28 D.Ford rush for 5 yards gain to the BSU36 (#90 J.Tarango), 1ST DOWN. 1-10 BSU36 #28 D.Ford rush for 9 yards gain to the BSU27 (#10 D.McCulley), out of bounds. 	R30
2-1 BSU27 #28 D.Ford rush for 4 yards gain to the BSU23 (#25 K.Newson), 1ST DOWN.	R31
1-10 BSU23 #2 T.Roberson pass complete to #84 T.Johnson for 23 yards to the BSU00 TOUCHDOWN, clock 02:10, 1ST DOWN. BSU03 #98 J.Stout kick attempt good.	P32
Ball St. 13, Penn St. 44.	
<i>5 plays, 50 yards, 02:15</i> #98 J.Stout kickoff 65 yards to the BSU00, Touchback.	
Ball St. drive starts at 02:10	
 1-10 BSU25 #33 C.Steele rush for 4 yards gain to the BSU29 (#42 J.Buddin; #43 T.Elsdon). 2-6 BSU29 #5 J.Paddock pass complete to #81 R.Lezon for 6 yards to the BSU35 (#43 T.Elsdon), 1ST DOWN. 	P17
1-10 BSU35 #5 J.Paddock pass complete to #4 T.Hohlt for 2 yards to the BSU37, End Of Play.	D40
2-8 BSU37 #33 C.Steele rush for 9 yards gain to the BSU46 (#4 K.King), 1ST DOWN. 1-10 BSU46 #5 J.Paddock pass complete to #16 H.Littles for 8 yards to the PSU46 (#42 J.Buddin).	R18
2-2 PSU46 #5 J.Paddock pass complete to #4 T.Hohlt for 6 yards to the PSU40 (#3 J.Dixon), 1ST DOWN.	P19
1-10 PSU40 #5 J.Paddock pass complete to #88 D.Koch for 28 yards to the PSU12 (#3 J.Dixon), 1ST DOWN. (00:06) Timeout by BSU.	P20
1-10 PSU12 #5 J.Paddock pass incomplete to #16 H.Littles PENALTY PSU Offside 5 yards from PSU12 to PSU07. NO PLAY.	
(00:02) Timeout by BSU. 1-5 PSU07 #5 J.Paddock pass incomplete to #84 C.Brenson.	
8 plays, 68 yards, 02:10	

	Time			1st D	owns		Conve	rsions			
Summary	Score	Poss	R	Р	Х	Т	3rd	4td	Rushing	Passing	Penalties
Ball St.	7	06:07	2	5	2	9	1-3	1-2	7-29	11-15-0-90	0-0
Penn St.	10	08:53	4	2	0	6	1-3	0-0	13-50	2-4-0-35	3-32





FOURTH QUARTER								BSU				PSU			
Score								7				10			
FIRST DOWNS								9				6			
RUSHES-YARDS (NE	T)							7-29							
PASSING YDS (NET)								90				35			
Passes Cmp-Att-Int								11-15-0				2-4-0)		
TOTAL OFFENSE PL	AYS-YAF	RDS						22-119				17-8	5		
Fumble Returns-Yards	6							0-0				0-0			
Punt Returns-Yards								0-0				0-0			
Kickoff Returns-Yards							0-0				1-20)			
Interception Returns-Y	'ards							0-0				0-0			
Punts (Number-Avg)								0-0.0				1-40.	0		
Fumbles-Lost								1-0				0-0			
Penalties-Yards								0-0				3-32	!		
Possession Time								06:07				08:53	3		
Third-Down Conversio	ns							1 of 3				1 of 3	3		
Fourth-Down Conversi	ons							1 of 2				0 of (0		
Red-Zone Scores-Cha	nces							1-2				0-0			
		BALL	ST.						PENN	ST.					
Rushing	No.	Gain	Loss	Net	TD L	g Avg	Rushing	No.	Gain	Loss	Net	TD	Lg	Av	
Carson Steele	3	19	0	19	1 9		Devyn Ford	4	27	0	27	0	9	6.	
Justin Hall	2	11	0	11	0 9		Noah Cain	6	20	1	19	0	8	3.	
Will Jones	2	0	1	-1	0 0		Sean Clifford	1	6	0	6	0	6	6.	
		-			-		Caziah Holmes	1	3	0	3	0	3	3.	
Passing	C-A-I	Y	ds T	D L	.ong	Sack	Passing	C-A-	I Y	′ds 1	D	Long	3	Sack	
John Paddock	5-6-0	5	50	0	28	0	Ta'Quan Roberson	1-2-0 23		23	1 23		3 1		
Drew Plitt	6-9-0	4	10	0	13	0	Sean Clifford	1-2-0)	12 0				0	
Receiving	TAR	No.	Yards	YAC	TD	Long	Receiving	TAR	No.	Yards	YA	с	TD	Long	
Trevor Hohlt	2	2	8	0	0	6	Theo Johnson	1	1	23	0		1	23	
Dylan Koch	1	1	28	8	0	28	Jahan Dotson	1	1	12	14		0	12	
Justin Hall	1	1	13	2	0	13	Noah Cain	1	0	0	0		0	0	
Chevalier Brenson	4	1	12	4	0	12	Parker Washington	1	0	0	0		0	0	
Punting	No.	Yds	Avg	Long	In2	о тв	Punting	No.	Yds	Avg	Lon	a	In20	TE	
g				_09			Jordan Stout	1	40	40.0	40	9	0	0	
Punt Returns	No.		Yards	тр)	Long	Punt Returns	No.		Yards	-	D		ong	
Kick Returns			3				Kick Returns				Yards TD Long				
						9	Devyn Ford	1		20		0		20	
Tackles	UA-A	4	Total	Sa	cks	TFL	Tackles	UA-	A	Total		acks		TFL	
Brett Anderson			1.0	Johnny Dixon	3-1		4				0.0				
Bryce Cosby	2-1		3		.0	1.0	Jamari Buddin	2-1		3		0.0		0.0	
Cole Pearce	1-2		3		.0	0.0	Kalen King	3-0		3		0.0		0.0	
Derin McCulley	1-2		2		0.0	0.0	Tyler Elsdon	1-2		3		0.0		0.0	
Qtr Time Scoring			2	0		0.0		1-2	-	5		0.0		0.0 V-	
		00	0 10 55	05:00											
4th 09:59 PSU - #98 4th 06:54 BSU - #33					(ما داما	10.75.00								0-3	
/ITD [1 U. Steele	b vd ri	usn (#42 -	J. Unanov	Ze KICK).	10-75, 03	10							7-3	

