

SCORE BY QUARTERS

Team	1st	2nd	3rd	4th	Total
UTEP	3	10	0	0	13
Boise St.	10	31	10	3	54

SCORING SUMMARY

Qtr	Time	Scoring Play	V-H
1st	10:36	TEP - #40 G.Baechle 33 yd FG, 9-59, 04:24	3-0
1st	09:08	BSU - #35 J.Dalmas 39 yd FG, 6-58, 01:21	3-3
1st	06:42	BSU - #5 S.Cobbs 81 yd punt return (#35 J.Dalmas kick), 02:26	3-10
2nd	13:26	TEP - #40 G.Baechle 21 yd FG, 15-72, 08:16	6-10
2nd	11:33	BSU - #24 G.Holani 10 yd rush (#35 J.Dalmas kick), 6-75, 01:53	6-17
2nd	11:15	BSU - #21 A.Van Buren 3 yd rush (#35 J.Dalmas kick), 1-3, 00:04	6-24
2nd	08:43	BSU - #5 S.Cobbs 61 yd pass from #19 H.Bachmeier (#35 J.Dalmas kick), 1-61, 00:10	6-31
2nd	06:21	TEP - #6 J.Cowing 48 yd pass from #12 G.Hardison (#40 G.Baechle kick), 5-75, 02:22	13-31
2nd	03:00	BSU - #35 J.Dalmas 27 yd FG, 9-69, 03:15	13-34
2nd	00:14	BSU - #21 A.Van Buren 1 yd rush (#35 J.Dalmas kick), 5-48, 00:33	13-41
3rd	13:50	BSU - #88 T.Hopper 23 yd pass from #19 H.Bachmeier (#35 J.Dalmas kick), 3-38, 01:02	13-48
3rd	04:19	BSU - #35 J.Dalmas 29 yd FG, 4-7, 01:52	13-51
4th	04:20	BSU - #35 J.Dalmas 34 yd FG, 8-33, 03:23	13-54

TIME DETAILS

Kickoff time: 07:40 PM End of Game: 11:00 PM Total elapsed: 03:20

OFFICIALS

Referee: Rodney Burnette Umpire: Stephan Marshall Linesman: Bryan Baker Line judge: Keegan Ashbee Back judge: T.J. Riley Field judge: Stephen Hrdlicka Side judge: Parker Anderson Center judge: Brian Bordelon Replay Official: Rimas Kozica

WEATHER

Weather: Cloudy 68 F Wind: East 4 mph





FULL GAME	TEP	BSU
FIRST DOWNS	20	21
Rushing	5	7
Passing	10	11
Penalty	5	3
NET YARDS RUSHING	104	121
Rushing Attempts	40	37
Average Per Rush	2.6	3.3
Rushing Touchdowns	0	3
Yards Gained Rushing	124	136
Yards Lost Rushing	20	15
NET YARDS PASSING	232	340
Completions-Attempts-Int	16-26-3	17-25-0
Average Per Attempt	8.9	13.6
Average Per Completion	14.5	20.0
Passing Touchdowns	1	2
TOTAL OFFENSE YARDS	336	461
Total offense plays	66	62
Average Gain Per Play	5.1	7.4
Fumbles: Number-Lost	3-3	2-1
Penalties: Number-Yards	8-80	7-103
PUNTS-YARDS		2-74
	5-212	
Average Yards Per Punt	42.4	37.0
Net Yards Per Punt	26.2	37
Inside 20	1	2
50+ Yards	1	0
Touchbacks	0	0
Fair catch	3	0
KICKOFF-YARDS	4-257	11-716
Average Yards Per Kickoff	64.2	65.1
Net Yards Per Kickoff	36.8	42.5
Touchbacks	1	7
Fair Catch Yards	0	0
Punt returns: Number-Yards-TD	0-0-0	2-81-1
Average Per Return	0.0	40.5
Kickoff returns: Number-Yds-TD	4-73-0	3-85-0
Average Per Return	18.2	28.3
nterceptions: Number-Yds-TD	0-0-0	3-89-0
umble Returns: Number-Yds-TD	1-3-0	3-34-0
/iscellaneous Yards	0	0
Possession Time	34:36	25:24
1st Quarter	13:32	01:28
2nd Quarter	08:48	06:12
3rd Quarter	08:11	06:49
4th Quarter	04:05	10:55
hird-Down Conversions	5-13	5-12
Fourth-Down Conversions	0-0	0-1
Red-Zone Scores-Chances	2-3	6-7
Touchdowns	0-3	3-7
Field goals	2-3	3-7
Sacks By: Number-Yards	1-6	1-0
PAT Kicks	1-1	6-6
Field Goals	2-2	4-4
Points off Turnover	0	4-4





FULL GAME

UTEP

RUSHING	No.	Gain	Loss	Net	TD	Lg	Avg
Ronald Awatt	15	51	7	44	0	13	2.9
Reynaldo Flores	5	38	0	38	0	18	7.6
Jalen Joseph	3	11	0	11	0	5	3.7
Calvin Brownholtz	5	10	0	10	0	4	2.0
James Tupou	3	7	0	7	0	6	2.3
Willie Eldridge	5	4	3	1	0	2	0.2
TEAM	1	0	1	-1	0	0	-1.0
Gavin Hardison	3	3	9	-6	0	2	-2.0
Totals:	40	124	20	104	0	18	2.6

PASSING		C-A	-I	Yds	Т	DL	ong	Sack
Gavin Hardison		15-24	4-3	223	1		48	1
Calvin Brownholtz		1-2-	-0	9	0)	9	0
	Totals:	16-2	6-3	232	1		48	1
RECEIVING		TAR	No.	Yard	s	YAC	TD	Long
Jacob Cowing		12	6	112	2	60	1	48
Justin Garrett		4	2	35		22	0	31
Walter Dawn Jr.		3	2	21		5	0	14
Tyrin Smith		3	2	17		0	0	12
Forest McKee		1	1	18		18	0	18
Trent Thompson		1	1	11		6	0	11
Reynaldo Flores		1	1	9		8	0	9
Nick Ast		1	1	9		2	0	9
	Totals:	26	16	232	2	121	1	48

PUNTING			No.	Yds	Avg	Lo	ng	In20	тв
Joshua Sloan			5	212	42.4	5	1	1	0
	Tot	als:	5	212	42.4	5	1	1	0
RETURNS	RETURNS			H	Kickof	f	I	nterce	pt
	No	Yds	Lg	No	Yds	Lg	No	Yds	Lg
Walter Dawn Jr.	0	0	0	4	73	37	0	0	0
Totals:	0	0	0	4	73	37	0	0	0

FIELD GOALS	Qtr	Time	Dist	Result
Gavin Baechle	1st	10:36	33	GOOD
Gavin Baechle	2nd	13:26	21	GOOD

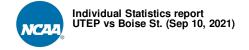
KICKOFFS	No.	Yard	s .	Avg	тв	OB
Gavin Baechle	4	257		64.2	1	0
ALL-PURPOSE	Rush	Rcv	KR	PR	IR	Total
Jacob Cowing	0	112	0	0	0	112
Walter Dawn Jr.	0	21	73	0	0	94
Reynaldo Flores	38	9	0	0	0	47
Ronald Awatt	44	0	0	0	0	44
FUMBLES						

UTEP - Gavin Hardison 1-1, Walter Dawn Jr. 1-1, Tyrin Smith 1-1

BOISE ST.

RUSHING			No.	Ga	ain	Lo	SS	Net	Т) Lį	g	Avg
Tyler Crowe			7	4	45	()	45	0	10	6	6.4
Taequan Tyler			5	3	31	3	3	28	0	2	1	5.6
George Holani			5	2	22	()	22	1	1	С	4.4
Cyrus Habibi-Likio			3	1	1	(0	11	0	10	С	3.7
Jack Sears			2	1	0	()	10	0	5	,	5.0
Danny Smith			3		7	(0	7	0	4		2.3
Andrew Van Buren			5		5	2	2	3	2	З	;	0.6
Stefan Cobbs			1		0	-	1	-1	0	C)	-1.0
Hank Bachmeier			3		5	6	6	-1	0	З	;	-0.3
TEAM			3		0	3	3	-3	0	C)	-1.0
	Tota	ls:	37	1	36	1	5	121	3	2	1	3.3
PASSING		·	C	;-A-	ł	Yc	ls	TD	Lo	ong	S	ack
Hank Bachmeier			17	'-24	-0	34	10	2	(61		1
Jack Sears			C)-1-(0	C)	0		0		0
	Tot	als:	17	-25	-0	34	1 0	2	(61		1
RECEIVING			TA	R	No.	Y	ards	s Y	AC	TD	L	.ong
Khalil Shakir			8		7		166	7	'1	0		36
Octavius Evans			4		3		51		9	0		22
Cyrus Habibi-Likio			3		3		28	2	25	0		17
Stefan Cobbs			1		1		61	2	5	1		61
Tyneil Hopper			1		1		23		3	1		23
Riley Smith			2		1		7		3	0		7
CT Thomas			2		1		4		1	0		4
George Holani			1		0		0		0	0		0
Davis Koetter			2		0		0		0	0		0
Taequan Tyler			1		0		0		0	0		0
	Tot	als:	2	5	17		340	1	57	2		61
PUNTING			No		Yds	4	٩vg	Lo	ng	In2)	ТВ
Joel Velazquez			2		74	3	37.0	3	9	2		0
	Tot	als:	2		74		37.0	3	9	2		0
RETURNS		Pu	-			Kic	ckof	f		Inter	се	pt
	No	Yd	s L	g	No	Y	ds	Lg	No	o Yo	ls	Lg
Latrell Caples	1	0		0	0		0	0	0	0)	0
Stefan Cobbs	1	81		1	2		38	21	0			0
CT Thomas	0	0	_	0	1	_	47	47	0			0
Tyreque Jones	0	0		0	0		0	0	1			6
Seyi Oladipo	0	0		0	0	_	0	0	2	-		52
Totals:	2	81		1	3		B5	47	3			52
FIELD GOALS			-	tr	1	Tim		Di		1		ult
Jonah Dalmas				st)9:0		3				DD
Jonah Dalmas				nd)3:0			7			DD
Jonah Dalmas				rd		04:1		2				DD
Jonah Dalmas			1	th)4:2	-		4			DD
KICKOFFS			No	-		ard		Avç		TB	T	OB
Joel Velazquez			1			716		65.°		7	-	0 Iotol
ALL-PURPOSE			1	sh	Ro		KR	1		IR	-	otal
Stefan Cobbs				1	6		38			0		179
Khalil Shakir				2		66	0)	0		166
Seyi Oladipo			1)	10)	0)	83		83
Octavius Evans)	5	1	0)	0		51





Boise St. - Octavius Evans 1-1, Seyi Oladipo 1-0





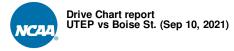
FULL GAME

# Name		Solo	Ast	Total	Sacks-Yds	TFL-Yds	FF	FR-Yds	Int-Yds	BrUp	Blks	QBH
17 Breon Hayward		8	1	9	0.0-0	1.0-1	0	0-0	0-0	0	0	2
13 Dennis Barnes		5	2	7	0.0-0	0.0-0	1	0-0	0-0	0	0	0
10 Tyrice Knight		4	3	7	0.0-0	0.0-0	0	1-3	0-0	0	0	0
5 Dy'vonne Inyang		4	0	4	0.0-0	1.0-1	0	0-0	0-0	1	0	0
15 Walter Neil Jr.		3	0	3	0.0-0	0.0-0	0	0-0	0-0	0	0	0
99 Sione Tonga'uiha		2	1	3	0.0-0	1.0-3	0	0-0	0-0	0	0	0
54 Keenan Stewart		1	2	3	1.0-6	1.5-6	0	0-0	0-0	0	0	0
6 Gary Theard		1	2	3	0.0-0	0.5-1	0	0-0	0-0	0	0	0
26 Walter Dawn Jr.		2	0	2	0.0-0	0.0-0	0	0-0	0-0	0	0	0
14 Connor Helsius		1	1	2	0.0-0	0.0-0	0	0-0	0-0	0	0	0
8 Torey Richardson		1	1	2	0.0-0	0.0-0	0	0-0	0-0	0	0	0
50 Tevita Tafuna		0	2	2	0.0-0	0.0-0	0	0-0	0-0	0	0	1
23 Praise Amaewhule		1	0	1	0.0-0	0.0-0	0	0-0	0-0	0	0	0
12 Gavin Hardison		1	0	1	0.0-0	0.0-0	0	0-0	0-0	0	0	0
28 Darius Baptist		1	0	1	0.0-0	0.0-0	0	0-0	0-0	0	0	0
40 Gavin Baechle		1	0	1	0.0-0	0.0-0	0	0-0	0-0	0	0	0
76 Darta Lee		1	0	1	0.0-0	0.0-0	1	0-0	0-0	0	0	0
31 Carrington Mitchell		1	0	1	0.0-0	0.0-0	0	0-0	0-0	0	0	0
24 McKel Broussard		1	0	1	0.0-0	0.0-0	0	0-0	0-0	0	0	0
48 Blake Thompson		1	0	1	0.0-0	0.0-0	0	0-0	0-0	0	0	0
30 Cal Wallerstedt		1	0	1	0.0-0	0.0-0	0	0-0	0-0	0	0	0
12 Trejon Hugue		1	0	1	0.0-0	0.0-0	0	0-0	0-0	0	0	0
97 Josh Ortega		0	1	1	0.0-0	0.0-0	0	0-0	0-0	0	0	0
	Totals	42	16	58	1.0-6	5.0-12	2	1-3	0-0	1	0	3

BOISE ST.

#	Name		Solo	Ast	Total	Sacks-Yds	TFL-Yds	FF	FR-Yds	Int-Yds	BrUp	Blks	QBH
0	JL Skinner		7	2	9	0.0-0	0.0-0	2	0-0	0-0	0	0	0
44	Riley Whimpey		3	5	8	0.0-0	0.5-1	0	0-0	0-0	1	0	0
4	Rodney Robinson		4	1	5	0.0-0	0.0-0	0	0-0	0-0	0	0	0
7	Ezekiel Noa		3	2	5	0.0-0	1.0-1	0	2-32	0-0	0	0	0
52	DJ Schramm		3	2	5	0.0-0	0.0-0	0	0-0	0-0	0	0	0
8	Markel Reed		4	0	4	0.0-0	0.0-0	0	0-0	0-0	0	0	0
24	Damon Cole		3	1	4	0.0-0	0.0-0	0	0-0	0-0	0	0	0
21	Tyreque Jones		2	2	4	0.0-0	1.0-2	0	0-0	1-6	0	0	0
92	Michael Callahan		1	3	4	0.0-0	0.0-0	0	0-0	0-0	0	0	0
94	Jackson Cravens		2	0	2	0.0-0	0.0-0	0	0-0	0-0	0	0	0
55	Shane Irwin		2	0	2	1.0-0	1.0-0	1	0-0	0-0	0	0	1
22	Tyric LeBeauf		1	1	2	0.0-0	0.0-0	0	0-0	0-0	0	0	0
28	Kekaula Kaniho		1	1	2	0.0-0	0.0-0	0	0-0	0-0	0	0	0
38	Demitri Washington		0	2	2	0.0-0	0.5-1	0	0-0	0-0	0	0	0
95	Divine Obichere		0	2	2	0.0-0	0.0-0	0	0-0	0-0	0	0	0
99	Scott Matlock		1	0	1	0.0-0	0.0-0	0	1-2	0-0	0	0	0
1	Octavius Evans		1	0	1	0.0-0	0.0-0	0	0-0	0-0	0	0	0
23	Seyi Oladipo		1	0	1	0.0-0	1.0-5	0	0-0	2-83	1	0	0
46	Joel Velazquez		1	0	1	0.0-0	0.0-0	0	0-0	0-0	0	0	0
31	Zion Washington		0	1	1	0.0-0	0.0-0	0	0-0	0-0	0	0	0
30	Isaiah Bagnah		0	1	1	0.0-0	0.0-0	0	0-0	0-0	0	0	0
3	Brandon Hawkins		0	1	1	0.0-0	0.0-0	0	0-0	0-0	0	0	0
34	Alexander Teubner		0	1	1	0.0-0	0.0-0	0	0-0	0-0	0	0	0
26	Caleb Biggers		0	0	0	0.0-0	0.0-0	0	0-0	0-0	2	0	0
		Totals	40	28	68	1.0-0	5.0-10	3	3-34	3-89	4	0	1





UTEP

			Drive Sta	arted			Dri	ve Ended	l	Consu	umed
Team	Qtr	Spot	Time	Obtained	l '	Spot	Time		How lost	PI - Yds	TOP
TEP	1st	TEP25	15:00	Kickoff		BSU16	10:36		*FIELD GOAL	9 - 59	04:24
TEP		TEP25	09:08	Kickoff		TEP30	06:42		Punt	3 - 5	02:26
TEP		TEP25	06:42	Kickoff		BSU03	13:26		*FIELD GOAL	15 - 72	08:16
TEP	2nd	TEP14	11:28	Kickoff		TEP05	11:19		Fumble	19	00:09
TEP		TEP13	11:10	Kickoff		TEP22	08:53		Punt	3 - 9	02:17
TEP		TEP25	08:43	Kickoff		BSU00	06:21		*TOUCHDOWN	5 - 75	02:22
TEP		TEP25	03:00	Kickoff		TEP29	02:18		Interception	3 - 4	00:42
TEP		TEP43	02:07	Fumble		BSU08	00:47		Interception	5 - 49	01:20
TEP		TEP23	00:07	Kickoff		TEP22	00:00		End of half	11	00:07
TEP	3rd	TEP25	13:50	Kickoff		BSU30	11:13		Fumble	6 - 45	02:37
TEP		TEP10	09:24	Punt		TEP11	09:02		Interception	2 - 0	00:22
TEP		TEP02	07:10	Downs		TEP44	06:11		Fumble	3 - 42	00:59
TEP		TEP37	04:10	Kickoff		BSU46	00:06		Punt	6 - 17	04:04
TEP	4th	TEP03	09:27	Punt		TEP09	07:43		Punt	3 - 6	01:44
TEP		TEP25	04:20	Kickoff		TEP34	01:59		Punt	3 - 9	02:21
UTEP				Q1	Q2		Q3	Q4	H1	H2	Total
Time of po	ossession			13:32	08:48		08:11	04:05	22:20	12:16	34:36
3rd down o	conversions			3-6	1-3		1-3	0-2	4-9	1-5	5-14
Average fi	eld position			TEP25	TEP24	٦	TEP19	TEP14	TEP24	TEP17	TEP21
4th down o	conversions			0-0	0-0		0-0	0-0	0-0	0-0	0-0

BOISE ST.

			Drive Sta	rted		Drive E	Ended	Consu	med
Team	Qtr	Spot	Time	Obtained	Spot	Time	How lost	PI - Yds	TOP
BSU	1st	BSU20	10:29	Kickoff	TEP22	09:08	*FIELD GOAL	6 - 58	01:21
BSU	2nd	BSU25	13:26	Kickoff	TEP00	11:33	*TOUCHDOWN	6 - 75	01:53
BSU		TEP03	11:19	Fumble	TEP00	11:15	*TOUCHDOWN	1 - 3	00:04
BSU		BSU39	08:53	Punt	TEP00	08:43	*TOUCHDOWN	1 - 61	00:10
BSU		BSU21	06:15	Kickoff	TEP10	03:00	*FIELD GOAL	9 - 69	03:15
BSU		BSU40	02:18	Interception	TEP40	02:07	Fumble	1 - 20	00:11
BSU		TEP48	00:47	Interception	TEP00	00:14	*TOUCHDOWN	5 - 48	00:33
BSU	3rd	TEP38	14:52	Kickoff	TEP00	13:50	*TOUCHDOWN	3 - 38	01:02
BSU		BSU37	11:13	Fumble	TEP50	09:24	Punt	4 - 13	01:49
BSU		TEP07	09:02	Interception	TEP02	07:10	Downs	4 - 5	01:52
BSU		TEP19	06:11	Fumble	TEP12	04:19	*FIELD GOAL	4 - 7	01:52
BSU		BSU05	00:06	Punt	TEP38	09:27	Punt	11 - 57	05:39
BSU	4th	TEP50	07:43	Punt	TEP17	04:20	*FIELD GOAL	8 - 33	03:23
BSU		BSU26	01:59	Punt	BSU23	00:00	End of half	33	01:59

Boise St.	Q1	Q2	Q3	Q4	H1	H2	Total
Time of possession	01:28	06:12	06:49	10:55	07:40	17:44	25:24
3rd down conversions	0-1	2-3	2-5	1-3	2-4	3-8	5-12
Average field position	BSU20	BSU46	TEP44	BSU38	BSU42	TEP49	BSU46
4th down conversions	0-0	0-0	0-1	0-0	0-0	0-1	0-1





	Drive Star		rted		Drive E	Ended	Consumed		
Team	Qtr	Spot	Time	Obtained	Spot	Time	How lost	PI - Yds	TOP
TEP	1st	TEP25	15:00	Kickoff	BSU16	10:36	*FIELD GOAL	9 - 59	04:24
BSU		BSU20	10:29	Kickoff	TEP22	09:08	*FIELD GOAL	6 - 58	01:21
TEP		TEP25	09:08	Kickoff	TEP30	06:42	Punt	3 - 5	02:26
TEP		TEP25	06:42	Kickoff	BSU03	13:26	*FIELD GOAL	15 - 72	08:16
BSU	2nd	BSU25	13:26	Kickoff	TEP00	11:33	*TOUCHDOWN	6 - 75	01:53
TEP		TEP14	11:28	Kickoff	TEP05	11:19	Fumble	19	00:09
BSU		TEP03	11:19	Fumble	TEP00	11:15	*TOUCHDOWN	1 - 3	00:04
TEP		TEP13	11:10	Kickoff	TEP22	08:53	Punt	3 - 9	02:17
BSU		BSU39	08:53	Punt	TEP00	08:43	*TOUCHDOWN	1 - 61	00:10
TEP		TEP25	08:43	Kickoff	BSU00	06:21	*TOUCHDOWN	5 - 75	02:22
BSU		BSU21	06:15	Kickoff	TEP10	03:00	*FIELD GOAL	9 - 69	03:15
TEP		TEP25	03:00	Kickoff	TEP29	02:18	Interception	3 - 4	00:42
BSU		BSU40	02:18	Interception	TEP40	02:07	Fumble	1 - 20	00:11
TEP		TEP43	02:07	Fumble	BSU08	00:47	Interception	5 - 49	01:20
BSU		TEP48	00:47	Interception	TEP00	00:14	*TOUCHDOWN	5 - 48	00:33
TEP		TEP23	00:07	Kickoff	TEP22	00:00	End of half	11	00:07
BSU	3rd	TEP38	14:52	Kickoff	TEP00	13:50	*TOUCHDOWN	3 - 38	01:02
TEP		TEP25	13:50	Kickoff	BSU30	11:13	Fumble	6 - 45	02:37
BSU		BSU37	11:13	Fumble	TEP50	09:24	Punt	4 - 13	01:49
TEP		TEP10	09:24	Punt	TEP11	09:02	Interception	2 - 0	00:22
BSU		TEP07	09:02	Interception	TEP02	07:10	Downs	4 - 5	01:52
TEP		TEP02	07:10	Downs	TEP44	06:11	Fumble	3 - 42	00:59
BSU		TEP19	06:11	Fumble	TEP12	04:19	*FIELD GOAL	4 - 7	01:52
TEP		TEP37	04:10	Kickoff	BSU46	00:06	Punt	6 - 17	04:04
BSU		BSU05	00:06	Punt	TEP38	09:27	Punt	11 - 57	05:39
TEP	4th	TEP03	09:27	Punt	TEP09	07:43	Punt	3 - 6	01:44
BSU		TEP50	07:43	Punt	TEP17	04:20	*FIELD GOAL	8 - 33	03:23
TEP		TEP25	04:20	Kickoff	TEP34	01:59	Punt	3 - 9	02:21
BSU		BSU26	01:59	Punt	BSU23	00:00	End of half	33	01:59





UTEP			BOISE	ST.	
Pos	##	OFFENSE	Pos	##	OFFENSE
WR	2	Garrett, Justin	WR	1	Evans, Octavius
WR	6	Cowing, Jacob	WR	2	Shakir, Khalil
QB	12	Hardison, Gavin	TE	3	Smith, Riley
RB	22	Awatt, Ronald	RB	4	Habibi-Likio, Cyrus
FB	35	McKee, Forest	WR	5	Cobbs, Stefan
TE	45	Thompson, Trent	QB	19	Bachmeier, Hank
OL	63	Byers, Jeremiah	OL	66	Dooley, Ben
OL	73	Deharo, Bobby	OL	69	Curran, Garrett
OL	75	Meyer, Andrew	OL	70	Ojukwu, John
OL	76	Lee, Darta	OL	71	Harrington, Donte
OL	79	Klein, Elijah	OL	75	Farrar, Will
Pos	##	DEFENSE	Pos	##	DEFENSE
S	3	James, Ty'reke	S	0	Skinner, JL
DB	5	Inyang, Dy'vonne	S	4	Robinson, Rodney
DL	7	Moss, Kelton	LB	7	Noa, Ezekiel
CB	8	Richardson, Torey	CB	8	Reed, Markel
LB	10	Knight, Tyrice	S	21	Jones, Tyreque
DE	11	Taylor, Jadrian	CB	22	LeBeauf, Tyric
DB	13	Barnes, Dennis	DE	38	Washington, Demitri
CB	15	Neil Jr., Walter	LB	44	Whimpey, Riley
LB	17	Hayward, Breon	DE	55	Irwin, Shane
DL	23	Amaewhule, Praise	ТК	94	Cravens, Jackson
DL	54	Stewart, Keenan	ТК	99	Matlock, Scott

UTEP

1-Wilson, Tyson, 1-Smith, Tyrin, 3-McIver-Brown, Dresden, 3-Flores, Reynaldo, 5-Eldridge, Willie, 6-Theard, Gary, 7-Brownholtz, Calvin, 8-Banks, Miles, 12-Hugue, Trejon, 13-Sloan, Joshua, 14-Helsius, Connor, 17-Ast, Nick, 18-Burris, John, 19-Trotter, Deshaun, 24-Broussard, McKel, 25-Joseph, Jalen, 26-Dawn Jr., Walter, 28-Baptist, Darius, 29-Neal, James, 30-Wallerstedt, Cal, 31-Tupou, James, 31-Mitchell, Carrington, 37-Tejada, Angelo, 40-Baechle, Gavin, 42-Williams, Deylon, 43-Taueli, Osaiasi, 44-Robinson, Elijah, 48-Thompson, Blake, 49-Ramos, Mark, 50-Tafuna, Tevita, 54-Hubbard, Steven, 65-Garnett, Jagves, 66-Mayers, Justin, 67-Mervin, Robert, 68-Henry, Zuri, 71-Tuialuuluu, Tristin, 78-Perales, Jaime, 80-Clarke, Jostein, 81-Ballard, Jeremiah, 83-Farr, Josh, 84-Soto, Luke, 87-Fryar, Zach, 97-Ortega, Josh, 99-Tonga'uiha, Sione

Boise St.

3-Hawkins, Brandon, 6-Thomas, CT, 7-Caples, Latrell, 14-Kaniho, Kaonohi, 15-Griffin, Maclaine, 16-Sears, Jack, 17-Koetter, Davis, 18-Bowens, Billy, 19-Kelemete, Aisa, 21-Van Buren, Andrew, 23-Oladipo, Seyi, 24-Holani, George, 24-Cole, Damon, 25-Tyler, Taequan, 26-Biggers, Caleb, 27-Whiting, Shea, 28-Kaniho, Kekaula, 30-Bagnah, Isaiah, 31-Washington, Zion, 33-Crowe, Tyler, 34-Teubner, Alexander, 35-Dalmas, Jonah, 37-Smith, Danny, 41-Clark, Jaylen, 42-Cantrell, Daniel, 46-Velazquez, Joel, 51-Lins, Dalton, 52-Schramm, DJ, 56-Kline, Casey, 74-Golden, Jacob, 77-Osuji, Uzo, 81-Bolt, Austin, 86-Eiguran, Tyler, 87-Rafdal, Kurt, 88-Hopper, Tyneil, 89-Riddle, Connor, 92-Callahan, Michael, 95-Obichere, Divine





1et Quarter

					1st	Quarter					
Boise St. wins to	ss and defers	s; TEP will re	eceive; E	BSU will de	fend North	end-zone.					
	46 J.Velazque	z kickoff 65	yards t	o the TEP0	0, Touchb	ack.					
UTEP drive star					a far 10	varda ta tha TC			A / N I	П	74
1-10 TEP25 #1 1-10 TEP43 #2	12 G.Hardisor	n pass comp		#35 F.IVICK		ards to the IE	243 (#8 IVI.I	Reed), ISI DOV	/VIN.		P1 72
1-10 BSU46 #3	22 R.Awall Iu	silior i ya	lius gain t		12 (#0 IVI	(inner)	JVVIN.			п	12
2-6 BSU42 #1							SU35 out o	f bounds 1ST [P	23
1-10 BSU35 #2											34
1-10 BSU22 #2	22 R.Awatt rus	sh for 2 var	ds gain i	to the BSU	20 (#92 M	Callahan).	Dom.				
2-8 BSU20 #3	3 R.Flores rus	sh for 4 varc	ds dain t	o the BSU1	16 (#21 T.,	Jones: #7 E.No	a).				
	0:45) Timeou		- J		- (,	/				
	12 G.Hardisor		nplete to	o #2 J.Garr	rett.						
4-4 BSU16 #4						clock 10:36.					
						Boise St. 0.					
						9 yards, 04:24					
			ards to	the BSU03	#5 S.Cob	bs return 17 ya	rds to the B	SU20 (#14 C.He	elsius; #13 D.Ba	rnes).	
Boise St. drive										_	
1-10 BSU20 #1											21
1-10 BSU31 #1				to #5 S.Co	bbs PENA	LIY IEP Pass	Interferenc	e (#15 W.Neil J	r.) 15 yards from	BSU31 to X	〈2
	SU46, 1ST DO				ldin fan Offis	anda ta tha TCI			VN I	П	20
1-10 BSU46 #1 1-10 TEP23 #4								i Play, 151 DOV	VIN.	P	23
2-9 TEP22 #1	19 H Bachmai	ior nass inc	n yaru y omoloto	to #24 G F	Iolani OB	burried by #17	;). R Hayward				
3-9 TEP22 #1	19 H Bachmei	ier pass inc	omplete	to #3 B Sn	nith		D.Hayward.				
<u>4-9 TEP22 #3</u>	35 J.Dalmas fi	ield goal att	empt fro	om 39 vard	s GOOD. (clock 09:08.					
		iola goal all	<u></u>			Boise St. 3.					
						8 yards, 01:21					
#4	46 J.Velazque	z kickoff 65	yards t	o the TEP0							
UTEP drive star					,						
1-10 TEP25 #1	12 G.Hardisor	n pass incor	nplete to	o #31 J.Tup	pou PENA	LTY TEP Perso	nal Foul 12	yards from TEP	P25 to TEP13. N	O PLAY.	
1-22 TEP13 #2	22 R.Awatt rus	sh for 1 yar	d gain to	o the TEP1	4 (#94 J.C	ravens).					
2-21 TEP14 #3	3 R.Flores rus	sh for 2 yarc	ls gain t	o the TEP1	6 (#44 R.	Whimpey; #31_	Z.Washingto	on).			
3-19 TEP16 #1											
4-5 TEP30 #1				85019 #5 5	Cobbs re	turn 81 yards to	o the TEPU	J TOUCHDOWN	I, CIOCK 06:42.		
	ENALTY TEP 35 J.Dalmas k										
IEF03 #3	55 J.Daimas K	Nok allempt	goou.		LITEP 3	Boise St. 10.					
						5 yards, 02:26					
#4	46 J.Velazque	z kickoff 65	vards t	o the TFP0							
UTEP drive star			jaidet	00 0							
1-10 TEP25 #2	22 R.Awatt rus	sh for 1 yar	d gain to	the TEP2	6 (#55 S.Ir	win).					
2-9 TEP26 #1	12 G.Hardisor	n pass incor	nplete to	o #2 J.Garr	rett, 1ST D	OWN, PENALT	Y BSU Pas	s Interference (a	#8 M.Reed) 13 y	ards from X	〈 5
	EP26 to TEP3										
1-10 TEP39 #5											
2-8 TEP41 PI											
2-13 TEP36 PI						TEP36 to TEP3	31. NO PLA	Υ.			
2-18 TEP31 #1									A / h 1	-	
3-18 TEP31 #1								inner), 1ST DOV	WN.	_	26 27
1-10 BSU38 #2 1-10 BSU27 #2								۵		R	77
	5 W.Eldridge r						n.wiiiiipey	/).			
							6 (#21 T.Jo	ones), 1ST DOW	/N	P	-8
1-10 BSU16 #5										, i	0
	22 R.Awatt rus										
)5 (#0 J.Skir	nner), 1ST DOW	/N.	Р	-9
1-G BSU05 #2								,			
		-									
-		Time	_	1st Down		Conver					
Summary	Score	Poss	R		<u>х т</u>	3rd	4td	Rushing	Passing	Penalties	
UTEP Boise St	3	13:32	3	5	1 9 1 3	3-5 0-1	0-0	15-58 1-1	6-8-0-85	4-37 1-13	



9 3

1 1

3-5 0-1

0-0

1-1

2-4-0-42

1-13

5 2

3 0

01:28

10

Boise St.



3-10

FIRST QUARTER									TEP				BSI	J	
Score									3				10		
FIRST DOWNS									9				3		
RUSHES-YARDS (NE	T)								15-58				1-1		
PASSING YDS (NET)									85				42		
Passes Cmp-Att-Int									6-8-0				2-4-	0	
TOTAL OFFENSE PL	AYS-YAF	RDS							23-143				5-43	3	
Fumble Returns-Yards	3								0-0				0-0		
Punt Returns-Yards									0-0				1-81	1	
Kickoff Returns-Yards									0-0				1-17	7	
Interception Returns-Y	'ards								0-0				0-0		
Punts (Number-Avg)									1-51.0				0-0.	0	
Fumbles-Lost									0-0				0-0		
Penalties-Yards									4-37				1-13	3	
Possession Time									13:32				01:2		
Third-Down Conversio	ns								3 of 5				0 of	1	
Fourth-Down Conversi	ons								0 of 0				0 of		
Red-Zone Scores-Cha	nces								2-2				0-0		
		UTE	EP							BOISE	EST.				
Rushing	No.	Gain	Loss	Net	TD	Lg	Avg	Rushing	No.	Gain	Loss	Net	TD	Lg	A۱
Ronald Awatt	9	45	0	45	0	13	5.0	Cyrus Habibi-Likio	1	1	0	1	0	1	1.
Reynaldo Flores	3	10	0	10	0	4	3.3								
Willie Eldridge	3	4	1	3	0	2	1.0								
Passing	C-A-I	Y	′ds T	D	Long		Sack	Passing	C-A-I	Ŷ	′ds 1	D	Lon	g	Sac
Gavin Hardison	6-8-0		85	0	31		0	Hank Bachmeier	2-4-0	4	42	0	31		0
Receiving	TAR	No.	Yards	YA	с т	D	Long	Receiving	TAR	No.	Yards	Y	AC	TD	Lon
Jacob Cowing	4	3	29	8	}	0	14	Khalil Shakir	2	2	42	5	3	0	31
Justin Garrett	2	1	31	10	6	0	31	George Holani	1	0	0	(C	0	0
Forest McKee	1	1	18	18	В	0	18	Riley Smith	1	0	0	(C	0	0
Walter Dawn Jr.	1	1	7	1		0	7								
Punting	No.	Yds	Avg	Lon	ig l	n20	тв	Punting	No.	Yds	Avg	Lo	ng	In20	Т
Joshua Sloan	1	51	51.0	51		0	0								
Punt Returns	No.		Yards	٦	ГD	L	ong	Punt Returns	No.		Yards		TD	L	ong
								Stefan Cobbs	1		81		1		81
Kick Returns	No.		Yards	٦	ΓD	L	ong	Kick Returns	No.		Yards		TD	L	.ong
							-	Stefan Cobbs	1		17		0		17
Tackles	UA-A	4	Total	5	Sacks		TFL	Tackles	UA-	4	Total		Sacks	;	TFL
Dennis Barnes	1-1		2		0.0		0.0	JL Skinner	5-0		5		0.0		0.0
Connor Helsius	0-1		1		0.0		0.0	Ezekiel Noa	1-2		3		0.0		1.0
Praise Amaewhule	1-0		1		0.0		0.0	Markel Reed	3-0		3		0.0		0.0
	-							Riley Whimpey	1-2		3		0.0		0.0
Qtr Time Scoring I	Plav										,				٧-
1st 10:36 TEP - #40	-	10.33 1	/d FG_ Q_F	9 04.0	24										3-
1st 09:08 BSU - #3															3-
	o a Daima	5 39 VI	uru, o-5i	5,01.2	1										.1-

1st 06:42 BSU - #5 S.Cobbs 81 yd punt return (#35 J.Dalmas kick), 02:26





4-G

2nd Quarter

- BSU05 #31 J.Tupou rush for 0 yards to the BSU05 (#7 E.Noa). 2-G
- 3-G BSU05 #22 R.Awatt rush for 2 yards gain to the BSU03 (#0 J.Skinner; #44 R.Whimpey).

BSU03 #40 G.Baechle field goal attempt from 21 yards GOOD, clock 13:26

UTEP 6, Boise St. 10.

15 plays, 72 yards, 08:16

#40 G.Baechle kickoff 65 yards to the BSU00, Touchback.

Boise St. drive starts at 13:26

		IITED 6 Boise St 17	
	TEP03	#35 J.Dalmas kick attempt good.	
2-G	TEP10	#24 G.Holani rush for 10 yards gain to the TEP00 TOUCHDOWN, clock 11:33.	
		#19 H.Bachmeier pass incomplete to #17 D.Koetter.	
		#19 H.Bachmeier pass complete to #2 K.Shakir for 36 yards to the TEP10 (#15 W.Neil Jr.), 1ST DOWN.	P6
		#4 C.Habibi-Likio rush for 10 yards gain to the TEP46 (#17 B.Hayward), 1ST DOWN.	R5
		#19 H.Bachmeier pass complete to #2 K.Shakir for 19 yards to the BSU44, End Of Play, 1ST DOWN.	P4
		#4 C.Habibi-Likio rush for 0 yards to the BSU25 (#10 T.Knight).	

JIEP 6, BOISE St. 17 6 plays, 75 yards, 01:53

#46 J.Velazquez kickoff 62 yards to the TEP03 #26 W.Dawn Jr. return 11 yards to the TEP14 (#52 D.Schramm; #24

D.Cole). UTEP drive starts at 11:28

1-10 TEP14 #12 G.Hardison sacked for loss of 9 yards to the TEP05 (#55 S.Irwin), fumble by #12 G.Hardison recovered by BSU #99 S.Matlock at TEP05 #99 S.Matlock return 2 yards to the TEP03 (#12 G.Hardison). The previous play is under review. The ruling on the field stands.

1 plays, -9 yards, 00:09

Boise St. drive starts at 11:19

1-G TEP03 #21 A.Van Buren rush for 3 yards gain to the TEP00 TOUCHDOWN, clock 11:15.

	TEP03	#35 J.Dalmas kick attempt good.	
		UTEP 6, Boise St. 24.	
-		1 plays, 3 yards, 00:04	
		#46 J.Velazquez kickoff 65 yards to the TEP00 #26 W.Dawn Jr. return 13 yards to the TEP13 (#52 D.Schramm).	
		starts at 11:10	
		#22 R.Awatt rush for 2 yards loss to the TEP11 (#21 T.Jones).	
		#12 G.Hardison pass complete to #6 J.Cowing for 11 yards to the TEP22 QB hurried by #55 S.Irwin (#22 T.LeBeauf).	
		#22 R.Awatt rush for 0 yards to the TEP22 (#21 T.Jones; #22 T.LeBeauf).	
4-1	TEP22	#13 J.Sloan punt 39 yards to the BSU39 fair catch by #5 S.Cobbs at BSU39.	
- ·	.	3 plays, 9 yards, 02:17	
		ve starts at 08:53	
1-10		#19 H.Bachmeier pass complete to #5 S.Cobbs for 61 yards to the TEP00 TOUCHDOWN, clock 08:43, 1ST DOWN.	P7
	TEP03	#35 J.Dalmas kick attempt good.	
		UTEP 6, Boise St. 31.	
		1 plays, 61 yards, 00:10	
		#46 J.Velazquez kickoff 65 yards to the TEP00, Touchback.	
-		starts at 08:43	
		#5 W.Eldridge rush for 0 yards to the TEP25 (#4 R.Robinson; #0 J.Skinner).	V/1 0
2-10	TEP25	#12 G.Hardison pass incomplete to #6 J.Cowing QB hurried by #92 M.Callahan PENALTY BSU Face Mask (#22	X10
1 10	TEDIO	T.LeBeauf) 15 yards from TEP25 to TEP40, 1ST DOWN. NO PLAY.	D11
		#3 R.Flores rush for 10 yards gain to the TEP50 (#44 R.Whimpey), 1ST DOWN.	R11
		#12 G.Hardison rush for 2 yards gain to the BSU48, End Of Play.	
2-8	BSU48	#12 G.Hardison pass incomplete to #6 J.Cowing broken up by #44 R.Whimpey.	
3-8	DCI140	(06:32) Timeout by TEP. #12 G.Hardison pass complete to #6 J.Cowing for 48 yards to the BSU00 TOUCHDOWN, clock 06:21, 1ST DOWN.	P12
3-0		#12 G. Hardison pass complete to #6 5.Cowing for 46 yards to the BS000 TOOCHDOWN, clock 06.21, TST DOWN. #40 G.Baechle kick attempt good.	F12
	B3003	UTEP 13, Boise St. 31.	
		5 plays, 75 yards, 02:22	
		#40 G.Baechle kickoff 65 yards to the BSU00 #5 S.Cobbs return 21 yards to the BSU21 (#28 D.Baptist).	
Rois	s St dri	π ve starts at 06:15	
		#19 H.Bachmeier pass complete to #2 K.Shakir for 29 yards to the BSU50 (#5 D.Inyang), out of bounds, 1ST DOWN.	P8
		#19 H.Bachmeier pass incomplete to #1 O.Evans QB hurried by #17 B.Hayward.	10
		#19 H.Bachmeier pass incomplete to #18 B.Bowens PENALTY TEP Pass Interference (#8 T.Richardson) 15 yards from	X9
210	DOODO	BSU50 to TEP35, 1ST DOWN. NO PLAY.	7.0
1-10	TEP35	#5 S.Cobbs rush for 1 yard loss to the TEP36 (#5 D.Inyang).	
		#21 A.Van Buren rush for 1 yard gain to the TEP35 (#17 B.Hayward; #54 K.Stewart).	
		#19 H.Bachmeier pass complete to #1 O.Evans for 22 yards to the TEP13 (#15 W.Neil Jr.), 1ST DOWN.	P10
		#19 H.Bachmeier pass incomplete to #6 C.Thomas broken up by #5 D.Inyang.	
		#24 G.Holani rush for 3 yards gain to the TEP10 (#17 B.Hayward).	

B.Hayward).

TEP10 #19 H.Bachmeier pass incomplete to #2 K.Shakir. 3-7 4-7

TEP10 #35 J.Dalmas field goal attempt from 27 yards GOOD, clock 03:00.

UTEP 13, Boise St. 34.

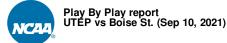
9 plays, 69 yards, 03:15

#46 J.Velazguez kickoff 65 yards to the TEP00, Touchback.

UTEP drive starts at 03:00 (03:00) Timeout by TEP.

1-10 TEP25 #12 G.Hardison pass complete to #2 J.Garrett for 4 yards to the TEP29, out of bounds.
 2-6 TEP29 #12 G.Hardison pass incomplete to #1 T.Smith broken up by #26 C.Biggers.

POWERED BY Zenius sports



3-6	TEP29	#12 G.Hardison pass intercepted by #21 T.Jones at BSU34 #21 T.Jones return 6 yards to the BSU40 (#26 W.Dawn Jr.). 3 plays, 4 yards, 00:42	
Bois	e St. driv	ve starts at 02:18	
1-10	BSU40	#19 H.Bachmeier pass complete to #1 O.Evans for 20 yards to the TEP40 fumbled by #1 O.Evans at TEP46 forced by #13 D.Barnes recovered by TEP #10 T.Knight at TEP40 #10 T.Knight return 3 yards to the TEP43 (#1 O.Evans). <i>1 plays, 20 yards, 00:11</i>	
UTE	P drive s	tarts at 02:07	
1-10	TEP43	#12 G.Hardison pass complete to #6 J.Cowing for 24 yards to the BSU33 (#7 E.Noa), 1ST DOWN.	P13
1-10		#12 G.Hardison rush for 1 yard gain to the BSU32, out of bounds.	
2-9	BSU32	#12 G.Hardison pass incomplete to #2 J.Garrett broken up by #8 M.Reed PENALTY BSU Roughing The Passer (#55 S.Irwin) 15 yards from BSU32 to BSU17, 1ST DOWN. NO PLAY.	X14
1-10	BSU17	#12 G.Hardison pass complete to #45 T.Thompson for 11 yards to the BSU06 (#8 M.Reed), 1ST DOWN.	P15
1-G	BSU06	#5 W.Eldridge rush for 2 yards loss to the BSU08 (#44 R.Whimpey; #38 D.Washington).	
_		(01:03) Timeout by BSU.	
2-G	BSU08	#12 G.Hardison pass intercepted by #23 S.Oladipo at BSU00 #23 S.Oladipo return 52 yards to the TEP48 fumbled by #23	
		S.Oladipo at TEP48 forced by #76 D.Lee, out of bounds.	
		5 plays, 49 yards, 01:20	
		ve starts at 00:47	
		#19 H.Bachmeier pass complete to #6 C.Thomas for 4 yards to the TEP44, out of bounds.	
2-6	TEP44	#19 H.Bachmeier sacked for loss of 6 yards to the TEP50 (#54 K.Stewart) PENALTY BSU Illegal Formation declined.	
3-12	TEP50	#19 H.Bachmeier pass complete to #2 K.Shakir for 34 yards to the TEP16 (#13 D.Barnes), 1ST DOWN, PENALTY TEP Holding declined TEP Roughing The Passer (#3 D.McIver-Brown) 8 yards from TEP16 to TEP08, 1ST DOWN.	PX12
1-G	TEP08	#19 H.Bachmeier pass complete to #3 R.Smith for 7 yards to the TEP01 (#5 D.Inyang).	

- 2-G TEP01
- (00:18) Timeout by BSU.
 TEP01 #21 A.Van Buren rush for 1 yard gain to the TEP00 TOUCHDOWN, clock 00:14.
 TEP03 #35 J.Dalmas kick attempt good PENALTY BSU UNS: Unsportsmanlike Conduct (#66 B.Dooley) 15 yards from TEP00 to BSU20.

UTEP 13, Boise St. 41. 5 plays, 48 yards, 00:33

#46 J.Velazquez kickoff 69 yards to the TEP11 #26 W.Dawn Jr. return 12 yards to the TEP23 (#24 D.Cole). UTEP drive starts at 00:07

1-10 TEP23 Kneel down by #12 G.Hardison at TEP22 for loss of 1 yard.

1 plays, -1 yards, 00:07

	1st D	owns		Conve	Conversions						
Summary	Score	Poss	R	Р	Х	Т	3rd	4td	Rushing	Passing	Penalties
UTEP	10	08:48	1	3	2	6	1-4	0-0	11-1	5-9-2-98	2-23
Boise St.	31	06:12	1	6	2	9	2-3	0-0	9-21	9-13-0-232	3-45





Score								TEP				BSU		
								10				31		
FIRST DOWNS								6				9		
RUSHES-YARDS (NET)							11-1				9-21		
PASSING YDS (NET)								98				232		
Passes Cmp-Att-Int								5-9-2				9-13-0)	
TOTAL OFFENSE PLA	YS-YAF	RDS						20-99				22-253	3	
Fumble Returns-Yards								1-3				1-2		
Punt Returns-Yards								0-0				0-0		
Kickoff Returns-Yards								3-36				1-21		
Interception Returns-Ya	rds							0-0				2-58		
Punts (Number-Avg)								1-39.0				0-0.0		
Fumbles-Lost								1-1				2-1		
Penalties-Yards								2-23				3-45		
Possession Time								08:48				06:12		
Third-Down Conversions	5							1 of 4				2 of 3		
Fourth-Down Conversion	-							0 of 0				0 of 0		
Red-Zone Scores-Chan	-							0-1				4-4		
		UTE	P						BOISI	FST				
Rushing	No.	Gain	Loss	Net	TD Lg	Avg	Rushing	No.	Gain	Loss	Net	TD	Lg	Avg
Reynaldo Flores	1	10	0	10	0 10		George Holani	2	13	0	13	1	10	6.5
Ronald Awatt	3	2	2	0	0 2	0.0	Cyrus Habibi-Likio	2	10	0	10	0	10	5.0
James Tupou	1	2	0	0	0 2	0.0	Andrew Van Buren	2	5	0	5	2	3	1.7
TEAM	1	0	1	-1	0 0	-1.0	Stefan Cobbs	1	0	1	-1	0	0	-1.0
	C-A-I	-	-			Sack		C-A	-	-	TD		-	Sack
Passing	5-9-2			1 1	Long 48		Passing	9-13		232	1	Long 61	1	
Gavin Hardison Receiving	5-9-2	No.	Vards	YAC	-	1 Long	Hank Bachmeier Receiving	9-13- TAR	-0 No.	Z3Z Yards			TD	1 Long
Jacob Cowing	6	3	83	52	1	48	Khalil Shakir	5	4	118	5		0	36
Trent Thompson	0	0	00	52		40		0	-	110	0			22
	1	1	11	6	0	11	Octavius Evans	3	2	42	7	/	0	
•	1	1	11	6	0	11	Octavius Evans	3	2	42 61	7 //		0	
Justin Garrett	1	1	4	6	0	4	Stefan Cobbs	1	1	61	4	5	1	61
Justin Garrett Tyrin Smith	1 1	1 0	4 0	6 0	0	4 0	Stefan Cobbs Riley Smith	1 1	1 1	61 7	4	5	1 0	61 7
Justin Garrett Tyrin Smith Punting	1 1 No.	1 0 Yds	4 0 Avg	6 0 Long	0 0 J In20	4 0 TB	Stefan Cobbs	1	1	61	4	5	1	61
Justin Garrett Tyrin Smith Punting Joshua Sloan	1 1 No. 1	1 0 Yds 39	4 0 Avg 39.0	6 0 Long 39	0 0 1 In20 0	4 0 TB 0	Stefan Cobbs Riley Smith Punting	1 1 No.	1 1	61 7 Avg	4! 3 Lor	5 } 1 g	1 0 In20	61 7 TB
Justin Garrett Tyrin Smith Punting Joshua Sloan Punt Returns	1 1 No. 1 No.	1 0 Yds 39	4 0 Avg 39.0 Yards	6 0 Long 39 TI	0 0 1 In20 0 D	4 0 TB 0 Long	Stefan Cobbs Riley Smith Punting Punt Returns	1 1 No. No.	1 1	61 7 Avg Yards	49 3 Lor	5 3 1g TD	1 0 In20	61 7 TB ong
Justin Garrett Tyrin Smith Punting Joshua Sloan Punt Returns Kick Returns	1 1 No. 1 No.	1 0 Yds 39	4 0 Avg 39.0 Yards Yards	6 0 Long 39 TE	0 0 1 In20 0 D 1	4 0 TB 0 Long	Stefan Cobbs Riley Smith Punting Punt Returns Kick Returns	1 1 No. No. No.	1 1	61 7 Avg Yards Yards	4! 3 Lor	5 3 1g TD TD	1 0 In20 La	61 7 TB ong ong
Justin Garrett Tyrin Smith Punting Joshua Sloan Punt Returns Kick Returns Walter Dawn Jr.	1 1 No. 1 No. 3	1 0 Yds 39	4 0 Avg 39.0 Yards Yards 36	6 0 Long 39 TE TE	0 0 1 In20 0 D 1	4 0 TB 0 Long 13	Stefan Cobbs Riley Smith Punting Punt Returns Kick Returns Stefan Cobbs	1 1 No. No. 1	1 1 Yds	61 7 Avg Yards Yards 21	43 3 Lon	5 3 19 TD TD 0	1 0 In20 La	61 7 TB ong 21
Justin Garrett Tyrin Smith Punting Joshua Sloan Punt Returns Kick Returns Walter Dawn Jr. Tackles	1 1 No. 1 No. 3 UA-A	1 0 Yds 39	4 0 39.0 Yards Yards 36 Total	6 0 Long 39 TI TI 0 Sa	0 0 1 In20 0 0 1 0 0	4 0 TB 0 Long 13 TFL	Stefan Cobbs Riley Smith Punting Punt Returns Kick Returns Stefan Cobbs Tackles	1 1 No. No. 1 UA-	1 1 Yds	61 7 Avg Yards Yards 21 Total	43 3 Lon	5 3 ng TD TD 0 Sacks	1 0 In20 La	61 7 TB ong 21 TFL
Justin Garrett Tyrin Smith Punting Joshua Sloan Punt Returns Kick Returns Walter Dawn Jr. Tackles Breon Hayward	1 1 No. 1 No. 3 UA-A 2-1	1 0 Yds 39	4 0 Avg 39.0 Yards Yards 36 Total 3	6 0 Long 39 TI 70 0 Sa	0 0 1 In20 0 0 0 0 1 0 0 0	4 0 TB 0 Long 13 TFL 0.0	Stefan Cobbs Riley Smith Punting Punt Returns Kick Returns Stefan Cobbs Tackles Riley Whimpey	1 1 No. No. 1 UA- 1-2	1 1 Yds	61 7 Avg Yards 21 Total 3	43 3 Lon	5 3 TD TD 0 Sacks 0.0	1 0 In20 La	61 7 TB ong 21 TFL 0.5
Justin Garrett Tyrin Smith Punting Joshua Sloan Punt Returns Kick Returns Walter Dawn Jr. Tackles Breon Hayward Dy'vonne Inyang	1 No. 1 No. 3 UA-A 2-1 3-0	1 0 Yds 39	4 0 Avg 39.0 Yards 36 Total 3 3	6 0 Long 39 TE TE 0 0 Sa	0 0 1 In20 0 0 0 0 1 0 0 0 0 0.0	4 0 TB 0 Long 13 TFL 0.0 1.0	Stefan Cobbs Riley Smith Punting Punt Returns Kick Returns Stefan Cobbs Tackles Riley Whimpey Damon Cole	1 1 No. No. 1 UA- 1-2 1-1	1 1 Yds	61 7 Avg Yards 21 21 Total 3 2	43 3 Lon	5 hg TD TD 5 acks 0.0 0.0	1 0 In20 La	61 7 TB ong 21 TFL 0.5 0.0
Justin Garrett Tyrin Smith Punting Joshua Sloan Punt Returns Kick Returns Walter Dawn Jr. Tackles Breon Hayward Dy'vonne Inyang Dennis Barnes	1 No. 1 No. 3 UA-A 2-1 3-0 2-0	1 0 Yds 39	4 0 Avg 39.0 Yards 36 Total 3 3 3 2	6 0 Long 39 TE 0 0 Sa (((((()	0 0 1 In20 0 0 0 0 1 1 0 0 0 0 0 0 0 0 0 0 0 0 0	4 0 TB 0 Long 13 TFL 0.0 1.0 0.0	Stefan Cobbs Riley Smith Punting Punt Returns Kick Returns Stefan Cobbs Tackles Riley Whimpey Damon Cole DJ Schramm	1 1 No. No. 1 UA- 1-2 1-1 1-1	1 1 Yds A 2	61 7 Avg Yards 21 Total 3 2 2 2	43 3 Lon	5 3 10 10 10 10 10 10 10 10 10 10	1 0 In20 La	61 7 TB ong 21 21 TFL 0.5 0.0
Justin Garrett Tyrin Smith Punting Joshua Sloan Punt Returns Kick Returns Walter Dawn Jr. Tackles Breon Hayward Dy'vonne Inyang Dennis Barnes Keenan Stewart	1 No. 1 No. 3 UA-A 2-1 3-0 2-0 1-1	1 0 Yds 39	4 0 Avg 39.0 Yards 36 Total 3 3	6 0 Long 39 TE 0 0 Sa (((((()	0 0 1 In20 0 0 0 0 1 0 0 0 0 0.0	4 0 TB 0 Long 13 TFL 0.0 1.0	Stefan Cobbs Riley Smith Punting Punt Returns Kick Returns Stefan Cobbs Tackles Riley Whimpey Damon Cole	1 1 No. No. 1 UA- 1-2 1-1	1 1 Yds A 2	61 7 Avg Yards 21 21 Total 3 2	43 3 Lon	5 hg TD TD 5 acks 0.0 0.0	1 0 In20 La	61 7 TB ong 21 TFL 0.5 0.0 0.0 0.0
Justin Garrett Tyrin Smith Punting Joshua Sloan Punt Returns Kick Returns Walter Dawn Jr. Tackles Breon Hayward Dy'vonne Inyang Dennis Barnes Keenan Stewart Qtr Time Scoring Pl	1 No. 1 No. No. 3 UA-A 2-1 3-0 2-0 1-1 lay	1 0 Yds 39	4 0 39.0 Yards Yards 36 Total 3 3 2 2 2	6 0 Long 39 TE 0 0 Sa (((() ()	0 0 0 0 0 0 0 0 0 0 0 0 0 0 0 0 0 0 0	4 0 TB 0 Long 13 TFL 0.0 1.0 0.0	Stefan Cobbs Riley Smith Punting Punt Returns Kick Returns Stefan Cobbs Tackles Riley Whimpey Damon Cole DJ Schramm	1 1 No. No. 1 UA- 1-2 1-1 1-1	1 1 Yds A 2	61 7 Avg Yards 21 Total 3 2 2 2	43 3 Lon	5 3 10 10 10 10 10 10 10 10 10 10	1 0 In20 La	61 7 TB 0ng 21 TFL 0.5 0.0 0.0 0.0 0.0 V-H
Justin Garrett Tyrin Smith Punting Joshua Sloan Punt Returns Walter Dawn Jr. Tackles Breon Hayward Dy'vonne Inyang Dennis Barnes Keenan Stewart Qtr Time Scoring Pl 2nd 13:26	1 No. 1 No. 3 UA-A 2-1 3-0 2-0 1-1 lay G.Baech	1 0 Yds 39	4 0 Avg 39.0 Yards 36 Total 3 3 2 2 2 2 d FG, 15	6 0 Long 39 TE 0 Sa (((((((((((((((((((0 0 1 1n20 0 0 0 0 0 0 0 0 0 0 0 0 0 0 0 0 0 0	4 0 TB 0 Long 13 TFL 0.0 1.0 0.0 1.0	Stefan Cobbs Riley Smith Punting Punt Returns Kick Returns Stefan Cobbs Tackles Riley Whimpey Damon Cole DJ Schramm Ezekiel Noa	1 1 No. No. 1 UA- 1-2 1-1 1-1	1 1 Yds A 2	61 7 Avg Yards 21 Total 3 2 2 2	43 3 Lon	5 3 10 10 10 10 10 10 10 10 10 10	1 0 In20 La	61 7 TB 0ng 21 TFL 0.5 0.0 0.0 0.0 0.0 0.0 V-H 3-0
Justin Garrett Tyrin Smith Punting Joshua Sloan Punt Returns Kick Returns Walter Dawn Jr. Tackles Breon Hayward Dy'vonne Inyang Dennis Barnes Keenan Stewart Qtr Time Scoring Pl 2nd 13:26 TEP - #40 (2) 2nd 11:33 BSU - #24	1 No. 1 No. 3 UA-A 2-1 3-0 2-0 1-1 ay G.Baech G.Holani	1 0 Yds 39 A	4 0 Avg 39.0 Yards 36 Total 3 3 2 2 2 d FG, 15 rush (#35	6 0 Long 39 TE 0 Sa ((((() () () () () () () (0 0 1 In20 0 0 0 0 0 0 0 0 0 0 0 0 0 0 0 0 0 0	4 0 TB 0 Long 13 TFL 0.0 1.0 0.0 1.0 0.0 1.0	Stefan Cobbs Riley Smith Punting Punt Returns Kick Returns Stefan Cobbs Tackles Riley Whimpey Damon Cole DJ Schramm Ezekiel Noa	1 1 No. No. 1 UA- 1-2 1-1 1-1	1 1 Yds A 2	61 7 Avg Yards 21 Total 3 2 2 2	43 3 Lon	5 3 10 10 10 10 10 10 10 10 10 10	1 0 In20 La	61 7 TB ong 21 TFL 0.5 0.0 0.0 0.0 0.0 0.0 0.0 0.0 0.0 0.0
Justin Garrett Tyrin Smith Punting Joshua Sloan Punt Returns Kick Returns Walter Dawn Jr. Tackles Breon Hayward Dy'vonne Inyang Dennis Barnes Keenan Stewart Qtr Time Scoring Pl 2nd 13:26 TEP - #400 2nd 11:33 BSU - #21	1 No. 1 No. 3 UA-A 2-1 3-0 2-0 1-1 Bay G.Baech G.Holani A.Van B	1 0 Yds 39 A	4 0 Avg 39.0 Yards 36 Total 3 3 2 2 2 d FG, 15 rush (#35 yd rush (*	6 0 Long 39 TE 0 0 Sa (((() () 5 J.Dalm #35 J.Da	0 0 1 In20 0 0 0 0 0 0 0 0 0 0 0 0 0 0 0 0 0 0	4 0 TB 0 Long 13 TFL 0.0 1.0 0.0 1.0 0.0 1.0	Stefan Cobbs Riley Smith Punting Punt Returns Kick Returns Stefan Cobbs Tackles Riley Whimpey Damon Cole DJ Schramm Ezekiel Noa	1 1 No. No. 1 UA- 1-2 1-1 1-1	1 1 Yds A 2	61 7 Avg Yards 21 Total 3 2 2 2	43 3 Lon	5 3 10 10 10 10 10 10 10 10 10 10	1 0 In20 La	61 7 TB 0ng 21 TFL 0.5 0.0 0.0 0.0 0.0 0.0 0.0 V-H 3-0 3-7 3-14
Justin Garrett Tyrin Smith Punting Joshua Sloan Punt Returns Kick Returns Walter Dawn Jr. Tackles Breon Hayward Dy'vonne Inyang Dennis Barnes Keenan Steward Off Time Scoring Pl 2nd 11:33 BSU - #24 2nd 11:15 BSU - #24 2nd 08:43 BSU - #5	1 No. 1 No. 3 UA-A 2-1 3-0 2-0 1-1 ay G.Baech G.Holani A.Van B S.Cobbs 6	1 0 Yds 39 A A ule 21 y i 10 yd uren 3 61 yd p	4 0 Avg 39.0 Yards 36 Total 3 3 2 2 2 d FG, 15 rush (#35 yd rush (ass from	6 0 Long 39 TE 0 Sa ((((((72, 08:1 5 J.Dalm #35 J.Da #19 H.E	0 0 1 In20 0 D 1 D 1 D 1	4 0 TB 0 Long 13 TFL 0.0 1.0 1.0 0.0 1.0 6-75, 01:5 c), 1-3, 000 (#35 J.Da	Stefan Cobbs Riley Smith Punting Punt Returns Kick Returns Stefan Cobbs Tackles Riley Whimpey Damon Cole DJ Schramm Ezekiel Noa	1 1 No. No. 1 UA- 1-2 1-1 1-1	1 1 Yds A 2	61 7 Avg Yards 21 Total 3 2 2 2	43 3 Lon	5 3 10 10 10 10 10 10 10 10 10 10	1 0 In20 La	61 7 TB 0ng 21 TFL 0.5 0.0 0.0 0.0 0.0 0.0 0.0 V-H 3-0 3-7 3-14 3-21
Justin Garrett Tyrin Smith Punting Joshua Sloan Punt Returns Maiter Dawn Jr. Tackles Breon Hayward Dy'vone Inyang Dennis Barres Kick Time Scoring Pl 2nd 11:33 Aguat BSU - #24 2nd 11:15 Aguat BSU - #21 2nd 08:43 BSU - #25 2nd 06:21	1 No. No. No. 3 UA-A 2-1 3-0 2-0 1-1 ay G.Baech G.Baech G.Holani A.Van Bi S.Cobbs 6 .Cobbs 6	1 0 Yds 39 A A i 10 yd uren 3 61 yd p 48 yd p	4 0 Avg 39.0 Yards 36 Total 3 3 2 2 2 d FG, 15 rush (#38 yd rush (# ass from pass from	6 0 Long 39 TE 0 Sa (((((() () () () () () ()	0 0 1 In20 0 D 1 D 1 D 1	4 0 TB 0 Long 13 TFL 0.0 1.0 1.0 0.0 1.0 6-75, 01:5 c), 1-3, 000 (#35 J.Da	Stefan Cobbs Riley Smith Punting Punt Returns Kick Returns Stefan Cobbs Tackles Riley Whimpey Damon Cole DJ Schramm Ezekiel Noa	1 1 No. No. 1 UA- 1-2 1-1 1-1	1 1 Yds A 2	61 7 Avg Yards 21 Total 3 2 2 2	43 3 Lon	5 3 10 10 10 10 10 10 10 10 10 10	1 0 In20 La	61 7 TB 0ng 21 TFL 0.5 0.0 0.0 0.0 0.0 0.0 V-H 3-0 3-14 3-21 10-21
Justin Garrett Tyrin Smith Punting Joshua Sloan Punt Returns Kick Returns Walter Dawn Jr. Tackles Breon Hayward Dy'vonne Inyang Dennis Barnes Keenan Steward Off Time Scoring Pl 2nd 11:33 BSU - #24 2nd 11:15 BSU - #24 2nd 08:43 BSU - #5	1 No. No. No. No. 3 UA-A 2-1 3-0 2-0 1-1 3-0 2-0 1-1 S.Cobbs 6 Cowing - J.Dalmas	1 0 Yds 39 A ile 21 y i 10 yd uren 3 61 yd p 48 yd p s 27 yd	4 0 Avg 39.0 Yards 36 Total 3 3 2 2 d FG, 15 rush (#35 yd rush (* ass from ass from I FG, 9-6	6 0 Long 39 TE 0 0 Sa ((((((72, 08:1 ; J.Dalm #35 J.Da #19 H.E #12 G.F 9, 03:15	0 0 0 0 0 0 0 0 0 0 0 0 0 0 0 0 0 0 0	4 0 TB 0 Long 13 TFL 0.0 1.0 0.0 1.0 6-75, 01:5 (), 1-3, 00: (#35 J.Da #40 G.Bad	Stefan Cobbs Riley Smith Punting Punt Returns Kick Returns Stefan Cobbs Tackles Riley Whimpey Damon Cole DJ Schramm Ezekiel Noa	1 1 No. No. 1 UA- 1-2 1-1 1-1	1 1 Yds A 2	61 7 Avg Yards 21 Total 3 2 2 2	43 3 Lon	5 3 10 10 10 10 10 10 10 10 10 10	1 0 In20 La	61 7 TB 0ng 21 TFL 0.5 0.0 0.0 0.0 0.0 0.0 0.0 0.0 0.0 0.0





P13

P20

R16

3rd Quarter

#40 G.Baechle kickoff 65 yards to the BSU00 #6 C.Thomas return 47 yards to the BSU47 (#40 G.Baechle) PENALTY TEP Personal Foul (#23 P.Amaewhule) 15 yards from BSU47 to TEP38.

Boise St. drive starts at 14:52

- 1-10 TEP38 #19 H.Bachmeier pass complete to #1 O.Evans for 9 yards to the TEP29 (#8 T.Richardson).
- 2-1 TEP29 #19 H.Bachmeier pass complete to #2 K.Shakir for 6 yards to the TEP23 (#13 D.Barnes), 1ST DOWN.
- 1-10 TEP23 #19 H.Bachmeier pass complete to #88 T.Hopper for 23 yards to the TEP00 TOUCHDOWN, clock 13:50, 1ST DOWN. P14

TEP03 #35 J.Dalmas kick attempt good. UTEP 13. Boise St. 48. 3 plays, 38 yards, 01:02 #46 J.Velazquez kickoff 65 yards to the TEP00, Touchback. UTEP drive starts at 13:50 1-10 TEP25 #22 R.Awatt rush for 0 yards to the TEP25 (#94 J.Cravens). 2-10 TEP25 #22 R.Awatt rush for 5 yards loss to the TEP20 (#23 S.Oladipo). 3-15 TEP20 #12 G.Hardison pass complete to #3 R.Flores for 9 yards to the TEP29 (#44 R.Whimpey) PENALTY BSU Roughing The X16 Passer (#38 D.Washington) 15 yards from TEP29 to TEP44, 1ST DOWN. 1-10 TEP44 #12 G.Hardison pass complete to #1 T.Smith for 12 yards to the BSU44, End Of Play, 1ST DOWN. P17 1-10 BSU44 #12 G.Hardison pass incomplete to #6 J.Cowing broken up by #26 C.Biggers. 2-10 BSU44 #12 G.Hardison pass complete to #26 W.Dawn Jr. for 14 yards to the BSU30 fumbled by #26 W.Dawn Jr. at BSU30 forced by #0 J.Skinner recovered by BSU #7 E.Noa at BSU30 #7 E.Noa return 7 yards to the BSU37 (#26 W.Dawn Jr.). 6 plays, 45 yards, 02:37 Boise St. drive starts at 11:13 1-10 BSU37 #19 H.Bachmeier pass complete to #4 C.Habibi-Likio for 17 yards to the TEP46 (#15 W.Neil Jr.), 1ST DOWN. P15 1-10 TEP46 #19 H.Bachmeier pass incomplete to #17 D.Koetter QB hurried by #50 T.Tafuna. 2-10 TEP46 #19 H.Bachmeier pass complete to #4 C.Habibi-Likio for 5 yards to the TEP41 (#17 B.Hayward) PENALTY BSU Personal Foul (#69 G.Curran) 15 yards from TEP41 to BSU44. 2-20 BSU44 #19 H.Bachmeier pass complete to #4 C.Habibi-Likio for 6 yards to the BSU50 (#17 B.Hayward). 3-14 TEP50 #46 J.Velazquez punt 39 yards to the TEP11.

4 plays, 13 yards, 01:49

UTEP drive starts at 09:24

- 1-10 TEP10 #12 G.Hardison pass incomplete to #2 J.Garrett.
- TEP11 #12 G.Hardison pass intercepted by #23 S.Oladipo at TEP38 #23 S.Oladipo return 31 yards to the TEP07 (#76 D.Lee). 2-9
 - 2 plays, 0 yards, 00:22

Boise St. drive starts at 09:02

- TEP07 #21 A.Van Buren rush for 1 yard loss to the TEP08 (#17 B.Hayward). 1-G
- TEP08 #24 G.Holani rush for 4 yards gain to the TEP04 (#10 T.Knight). 2-G
- TEP04 #19 H.Bachmeier rush for 3 yards gain to the TEP01 (#5 D.Inyang). 3-G
- TEP01 #21 A.Van Buren rush for 1 yard loss to the TEP02 (#6 G.Theard; #54 K.Stewart). 4-G 4 plays, 5 yards, 01:52

UTEP drive starts at 07:10

- 1-10 TEP02 #3 R.Flores rush for 18 yards gain to the TEP20 (#28 K.Kaniho), 1ST DOWN.
- R18 1-10 TEP20 #22 R.Awatt rush for 4 yards gain to the TEP24 (#28 K.Kaniho; #44 R.Whimpey) PENALTY BSU Targeting (#44 R.Whimpey) X19 15 yards from TEP24 to TEP39, 1ST DOWN. The previous play is under review. The ruling on the field is confirmed.
- 1-10 TEP39 #12 G.Hardison pass complete to #1 T.Smith for 5 yards to the TEP44 fumbled by #1 T.Smith at TEP44 forced by #0 J.Skinner recovered by BSU #7 E.Noa at TEP44 #7 E.Noa return 25 yards to the TEP19 (#31 C.Mitchell).
 - 3 plays, 42 yards, 00:59

Boise St. drive starts at 06:11

- 1-10 TEP19 #24 G.Holani rush for 5 yards gain to the TEP14 (#17 B.Hayward).
- TEP14 #24 G.Holani rush for 0 yards to the TEP14 (#10 T.Knight; #13 D.Barnes). 2-5
- TEP14 #19 H.Bachmeier rush for 2 yards gain to the TEP12 (#50 T.Tafuna; #99 S.Tonga'uiha). 3 - 5
- TEP12 #35 J.Dalmas field goal attempt from 29 yards GOOD, clock 04:19 4-3

UTEP 13, Boise St. 51.

4 plays, 7 yards, 01:52 #46 J.Velazquez kickoff 65 yards to the TEP00 #26 W.Dawn Jr. return 37 yards to the TEP37 (#46 J.Velazquez).

UTEP drive starts at 04:10

- 1-10 TEP37 PENALTY TEP False Start (#54 S.Hubbard) 5 yards from TEP37 to TEP32. NO PLAY. 1-15 TEP32 #25 J.Joseph rush for 2 yards gain to the TEP34 (#30 I.Bagnah; #92 M.Callahan).
- 2-13 TEP34 #7 C.Brownholtz rush for 4 yards gain to the TEP38 (#3 B.Hawkins; #95 D.Obichere).
- TEP38 #7 C.Brownholtz pass complete to #17 N.Ast for 9 yards to the TEP47 (#24 D.Cole), 1ST DOWN. 3-9
- TEP47 #31 J.Tupou rush for 6 yards gain to the BSU47 (#52 D.Schramm). 1-10
- BSU47 #7 C.Brownholtz rush for 0 yards to the BSU47 (#4 R.Robinson). 2-4
- 3-4 BSU47 #31 J.Tupou rush for 1 yard gain to the BSU46 (#52 D.Schramm).
- BSU46 #13 J.Sloan punt 41 yards to the BSU05 fair catch by #6 C.Thomas at BSU05. 4-3
 - 6 plays, 17 yards, 04:04

Boise St. drive starts at 00:06

1-10 BSU05 #33 T.Crowe rush for 16 yards gain to the BSU21 (#10 T.Knight), 1ST DOWN.

		Time		1st D	owns		Conve	ersions			
Summary	Score	Poss	R	Р	Х	Т	3rd	4td	Rushing	Passing	Penalties
UTEP	0	08:11	1	2	2	5	1-2	0-0	9-30	5-8-1-49	2-20
Boise St.	10	06:49	1	3	0	4	0-2	0-1	8-28	6-7-0-66	3-45





THIRD QUARTER										TEP				BSL	J	
Score										0				10		
FIRST DOWNS										5				4		
RUSHES-YARDS (NE	ET)									9-30				8-28	3	
PASSING YDS (NET))									49				66		
Passes Cmp-Att-Int										5-8-1				6-7-0	0	
TOTAL OFFENSE PL	AYS-YAF	RDS								17-79				15-9	4	
Fumble Returns-Yards	5									0-0				2-32	2	
Punt Returns-Yards										0-0				0-0		
Kickoff Returns-Yards	5									1-37				1-47	7	
Interception Returns-Y	/ards									0-0				1-31		
Punts (Number-Avg)										1-41.0				1-39.	0	
Fumbles-Lost										2-2				0-0		
Penalties-Yards										2-20				3-45	5	
Possession Time										08:11				06:4		
Third-Down Conversio	ons									1 of 2				0 of		
Fourth-Down Conversi	-									0 of 0				0 of		
Red-Zone Scores-Cha										0-0				1-2		
		UTE	ΞP								BOISE	E ST.		. –		
Rushing	No.	Gain	Loss	Net	TD	Lg	Avg		Rushing	No.	Gain	Loss	Net	TD	Lg	Avg
Reynaldo Flores	1	18	0	18	0	18	18.0		Tyler Crowe	1	16	0	16	0	16	16.0
James Tupou	2	7	0	7	0	6	3.5		George Holani	3	9	0	9	0	5	3.0
Calvin Brownholtz	2	4	0	4	0	4	2.0		Hank Bachmeier	2	5	0	5	0	3	2.5
Jalen Joseph	1	2	0	2	0	2	2.0		Andrew Van Buren	2	0	2	-2	0	0	-1.0
Passing	C-A-I	Y	/ds 1	ГD	Long		Sack		Passing	C-A-	I Y	′ds ⁻	ГD	Lon	g	Sack
Gavin Hardison	4-7-1		40	0	14		0		Hank Bachmeier	6-7-0)	66	1	23		0
Calvin Brownholtz	1-1-0		9	0	9		0									
Receiving	TAR	No.	Yards	YA		ГD	Long		Receiving	TAR	No.	Yards	i Y	AC	TD	Long
Tyrin Smith	2	2	17	C)	0	12		Cyrus Habibi-Likio	3	3	28	2	:5	0	17
Walter Dawn Jr.	1	1	14	4	Ļ	0	14		Tyneil Hopper	1	1	23	;	3	1	23
Reynaldo Flores	1	1	9	8	5	0	9		Octavius Evans	1	1	9	:	2	0	9
Nick Ast	1	1	9	2	2	0	9		Khalil Shakir	1	1	6	!	5	0	6
Punting	No.	Yds	Avg	Lor	ıg	In20	тв		Punting	No.	Yds	Avg	Lo	ng	In20	тв
Joshua Sloan	1	41	41.0	41	-	1	0		Joel Velazquez	1	39	39.0	3	9	1	0
Punt Returns	No.		Yards	-	TD	L	ong		Punt Returns	No.		Yards		TD	L	ong
Kick Returns	No.		Yards	-	TD	L	ong		Kick Returns	No.		Yards		TD	L	.ong
Walter Dawn Jr.	1		37		0		37		CT Thomas	1		47		0		47
Tackles	UA-A	4	Total	5	Sacks		TFL		Tackles	UA-	Α	Total		Sacks	;	TFL
Breon Hayward	4-0		4		0.0		1.0		DJ Schramm	2-0)	2		0.0		0.0
Tyrice Knight	2-1		3		0.0		0.0		JL Skinner	2-0)	2		0.0		0.0
Dennis Barnes	1-1		2		0.0		0.0		Kekaula Kaniho	1-1		2		0.0		0.0
Carrington Mitchell	1-0		1		0.0		0.0		Riley Whimpey	1-1		2		0.0		0.0
Qtr Time Scoring																V-H
3rd 13:50 BSU - #8		r 23 vo	pass fro	m #19	H.Bacl	nmeie	r (#35 Ј.Г	Dalma	s kick), 3-38, 01:02							0-7
3rd 04:19 BSU - #3			•				、		,,							0-10
		. ,	, .													-





... -

		4th Quarter	
1-10	BSU21	#33 T.Crowe rush for 6 yards gain to the BSU27 (#6 G.Theard).	
2-4	BSU27	#33 T.Crowe rush for 1 yard gain to the BSU28 (#10 T.Knight; #6 G.Theard).	
3-3	BSU28	#33 T.Crowe rush for 6 yards gain to the BSU34 (#10 T.Knight; #8 T.Richardson), 1ST DOWN.	R17
1-10	BSU34	#33 T.Crowe rush for 10 yards gain to the BSU44 (#13 D.Barnes), 1ST DOWN.	R18
1-10	BSU44	#33 T.Crowe rush for 6 yards gain to the BSU50 (#99 S.Tonga'uiha).	
2-4	BSU50	#33 T.Crowe rush for 0 yards to the BSU50 (#17 B.Hayward).	
3-4	BSU50	#37 D.Smith rush for 4 yards gain to the TEP46 (#50 T.Tafuna; #97 J.Ortega), 1ST DOWN.	R19
1-10	TEP46	#37 D.Smith rush for 1 yard gain to the TEP45 (#17 B.Hayward).	
2-9	TEP45	#16 J.Sears rush for 5 yards gain to the TEP40, End Of Play.	
3-4	TEP40	#37 D.Smith rush for 2 yards gain to the TEP38 (#10 T.Knight).	
4-2	TEP38	#46 J.Velazquez punt 35 yards to the TEP03.	
		11 plays, 57 yards, 05:39	
		rts at 09:27	
1-10	TEP03	#7 C.Brownholtz rush for 4 yards gain to the TEP07 (#24 D.Cole).	
2-6	TEP07	#7 C.Brownholtz rush for 2 yards gain to the TEP09 (#34 A.Teubner; #95 D.Obichere).	
3-4	TEP09	#7 C.Brownholtz pass incomplete to #26 W.Dawn Jr. broken up by #23 S.Oladipo.	
4-4	TEP09	#13 J.Sloan punt 41 yards to the TEP50 fair catch by #6 C.Thomas at TEP50.	
	0	3 plays, 6 yards, 01:44	
Boise	St. drive	starts at 07:43	
	TEDEO	(07:43) Timeout by TEP.	Doo
1-10	TEP50	#25 T.Tyler rush for 21 yards gain to the TEP29 (#24 M.Broussard), out of bounds, 1ST DOWN.	R20
1-10	TEP29	#16 J.Sears rush for 5 yards gain to the TEP24, out of bounds.	
2-5	TEP24	#25 T.Tyler rush for 2 yards gain to the TEP22 (#48 B.Thompson).	DOI
3-3 1-10	TEP22	#25 T.Tyler rush for 3 yards gain to the TEP19 (#30 C.Wallerstedt), 1ST DOWN.	R21
-	TEP19 TEP14	#25 T.Tyler rush for 5 yards gain to the TEP14 (#12 T.Hugue).	
2-5 3-5		#16 J.Sears pass incomplete to #25 T.Tyler.	
3-5 4-8	TEP14 TEP17	#25 T.Tyler rush for 3 yards loss to the TEP17 (#99 S.Tonga'uiha). #35 J.Dalmas field goal attempt from 34 yards GOOD, clock 04:20.	
4-0	IEFI/	UTEP 13, Boise St. 54.	
		8 plays, 33 yards, 03:23	
UTEP	drive sta	#46 J.Velazquez kickoff 65 yards to the TEP00, Touchback. rts at 04:20	
-	TEP25	#25 J.Joseph rush for 4 yards gain to the TEP29 (#4 R.Robinson).	

- 2-6 TEP29
- 3-1 TEP34
- #25 J.Joseph rush for 5 yards gain to the TEP34 (#4 R.Robinson).
 #7 C.Brownholtz rush for 0 yards to the TEP34 (#92 M.Callahan; #52 D.Schramm).
 #13 J.Sloan punt 40 yards to the BSU26 #7 L.Caples return 0 yards to the BSU26 (#14 C.Helsius). 3 plays, 9 yards, 02:21 TEP34 4-1

Boise St. drive starts at 01:59

- 1-10 BSU26 Kneel down by Boise St. at BSU25 for loss of 1 yard.
- BSU25 Kneel down by Boise St. at BSU24 for loss of 1 yard. 2-11
- 3-12 BSU24 Kneel down by Boise St. at BSU23 for loss of 1 yard.

3 plays, -3 yards, 01:59

		Time	1st Downs				Conve	rsions			
Summary	Score	Poss	R	Р	Х	Т	3rd	4td	Rushing	Passing	Penalties
UTEP	0	04:05	0	0	0	0	0-2	0-0	5-15	0-1-0-0	0-0
Boise St.	3	10:55	5	0	0	5	3-6	0-0	19-71	0-1-0-0	0-0





FOURTH QUARTER									TEP				BSU	I	
Score									0				3		
FIRST DOWNS									0				5		
RUSHES-YARDS (NE	ET)								5-15				19-7 ⁻	1	
PASSING YDS (NET))								0				0		
Passes Cmp-Att-Int									0-1-0				0-1-0)	
TOTAL OFFENSE PL	AYS-YAR	DS							6-15				20-7	1	
Fumble Returns-Yards	3								0-0				0-0		
Punt Returns-Yards									0-0				1-0		
Kickoff Returns-Yards	;								0-0				0-0		
Interception Returns-Y	ards								0-0				0-0		
Punts (Number-Avg)									2-40.5				1-35.	0	
Fumbles-Lost									0-0				0-0		
Penalties-Yards									0-0				0-0		
Possession Time									04:05				10:5	5	
Third-Down Conversio	ns								0 of 2				3 of	6	
Fourth-Down Conversi	ions								0 of 0				0 of (0	
Red-Zone Scores-Cha	inces								0-0				1-1		
		UTE	EP							BOISE	E ST.				
Rushing	No.	Gain	Loss	Net	TD	Lg	Avg	Rushing	No.	Gain	Loss	Net	TD	Lg	Av
Jalen Joseph	2	9	0	9	0	5	4.5	Tyler Crowe	6	29	0	29	0	10	4.
Calvin Brownholtz	3	6	0	6	0	4	2.0	Taequan Tyler	5	31	3	28	0	21	5.
								Jack Sears	2	10	0	10	0	5	5.
								Danny Smith	3	7	0	7	0	4	2.
Passing	C-A-I	Y	′ds [·]	TD	Long	g	Sack	Passing	C-A-I	Y	′ds	TD	Long	3	Sack
Calvin Brownholtz	0-1-0		0	0	0		0	Jack Sears	0-1-0		0	0	0		0
Receiving	TAR	No.	Yards	s YA	AC	TD	Long	Receiving	TAR	No.	Yards	s Y	AC	TD	Lon
Walter Dawn Jr.	1	0	0	()	0	0	Taequan Tyler	1	0	0		0	0	0
Punting	No.	Yds	Avg	Lor	ng	In20	ТВ	Punting	No.	Yds	Avg	Lo	ng	In20	Т
Joshua Sloan	2	81	40.5	41	-	0	0	Joel Velazquez	1	35	35.0	3	5	1	(
Punt Returns	No.		Yards		TD	L	.ong	Punt Returns	No.		Yards		TD	L	Long
							-	Latrell Caples	1		0		0		0
Kick Returns	No.		Yards		TD	L	ong	Kick Returns	No.		Yards		TD	L	Long
Tackles	UA-A	1	Total	;	Sacks	;	TFL	Tackles	UA-	A	Total		Sacks		TFL
Tyrice Knight	1-2		3		0.0		0.0	Rodney Robinson	2-0		2		0.0		0.0
Para la sul	2-0		2		0.0		0.0	Alexander Teubner	0-1		1		0.0		0.0
Breon Hayward	•		0.0	0.0		Damon Cole	1-0		1	0.0		0.0			
Breon Hayward Gary Theard	1-1		2												-
•	1-1 2-0		2		0.0		1.0	Divine Obichere	0-1		1		0.0		0.0



