

SCORE BY QUARTERS

Team	1st	2nd	3rd	4th	Total
Northern Arizona	0	7	7	7	21
Arizona	10	3	0	6	19

SCORING SUMMARY

Qtr	Time	Scoring Play	V-H
1st	05:13	ARI - #43 L.Havrisik 31 yd FG, 4-5, 01:51	0-3
1st	02:05	ARI - #2 B.Curry 49 yd pass from #15 W.Plummer (#43 L.Havrisik kick), 4-68, 01:01	0-10
2nd	13:05	ARI - #43 L.Havrisik 24 yd FG, 7-18, 02:20	0-13
2nd	01:48	NAU - #43 B.Shough 28 yd interception return (#41 L.Aguilar kick), 00:08	7-13
3rd	04:16	NAU - #22 K.Daniels 12 yd rush (#41 L.Aguilar kick), 7-65, 03:05	14-13
4th	07:53	NAU - #10 H.Johnson 9 yd pass from #15 R.Martinez (#41 L.Aguilar kick), 10-60, 05:00	21-13
4th	02:16	ARI - #2 B.Curry 3 yd pass from #4 J.McCloud (#5 B.Casteel pass from #4 J.McCloud failed), 7-85, 02:14	21-19

TIME DETAILS

Kickoff time: 07:07 PM End of Game: 10:17 PM Total elapsed: 03:10

OFFICIALS

Referee: Mike McCabe Umpire: Tom Finch Linesman: John Fallman Line judge: Rodney Burnette Back judge: Justin Nelson Field judge: Michael Standley Side judge: Gary Reed Center judge: Trenton Crawford

WEATHER

Weather: Sunny





FULL GAME	NAU	ARI
FIRST DOWNS	15	19
Rushing	8	8
Passing	3	10
Penalty	4	1
NET YARDS RUSHING	148	106
Rushing Attempts	45	27
Average Per Rush	3.3	3.9
Rushing Touchdowns	1	0
Yards Gained Rushing	188	142
Yards Lost Rushing	40	36
NET YARDS PASSING	92	257
Completions-Attempts-Int	12-20-2	25-41-2
Average Per Attempt	4.6	6.3
Average Per Completion	7.7	10.3
Passing Touchdowns	1	2
TOTAL OFFENSE YARDS	240	363
Total offense plays	65	68
Average Gain Per Play	3.7	5.3
Fumbles: Number-Lost	3-1	3-1
Penalties: Number-Yards	4-30	7-70
PUNTS-YARDS	9-464	8-390
Average Yards Per Punt	51.6	48.8
Net Yards Per Punt	43.4	38.5
Inside 20	3	3
50+ Yards	6	2
Touchbacks	0	- 4
Fair catch	0	1
KICKOFF-YARDS	4-258	4-260
Average Yards Per Kickoff	64.5	65.0
Net Yards Per Kickoff	36.8	40
Touchbacks	1	3
Fair Catch Yards	0	0
Punt returns: Number-Yards-TD	1-2-0	5-73-0
Average Per Return	2.0	14.6
Kickoff returns: Number-Yds-TD	1-25-0	2-53-0
Average Per Return	25.0	26.5
Interceptions: Number-Yds-TD	2-28-1	2-52-0
Fumble Returns: Number-Yds-TD	1-2-0	0-0-0
Miscellaneous Yards	0	0
Possession Time	34:41	24:51
1st Quarter	07:27	07:23
2nd Quarter	07:13	07:38
3rd Quarter	09:26	05:28
4th Quarter	10:35	04:22
Third-Down Conversions	4-15	3-14
Fourth-Down Conversions	4-15 0-0	0-1
Red-Zone Scores-Chances	2-3	3-3
Touchdowns	2-3	3-3 1-3
		2-3
Field goals	0-3	
Sacks By: Number-Yards	2-21	1-9
PAT Kicks	3-3	1-1
Field Goals	0-0	2-2
Points off Turnover	14	3





FULL GAME

NORTHERN ARIZONA

RUSHING	No.	Gain	Loss	Net	TD	Lg	Avg
Kevin Daniels	27	128	1	127	1	19	4.7
RJ Martinez	6	44	1	43	0	18	7.2
Draycen Hall	2	6	2	4	0	6	2.0
Jeff Widener	2	6	9	-3	0	6	-1.5
Cale Millen	2	4	8	-4	0	4	-2.0
George Robinson	1	0	4	-4	0	0	-4.0
ТЕАМ	5	0	15	-15	0	0	-3.0
Totals:	45	188	40	148	1	19	3.3

PASSING			C-A	-I	Yds	TD	Lo	ng	Sac	k
RJ Martinez			11-1	6-1	88	1	2	26	0	
Jeff Widener			1-4	-1	4	0	4		1	
	Tot	als:	12-2	0-2	92	1	2	26	1	
RECEIVING			TAR	No.	Yard	s Y/	AC	TD	Lon	g
Draycen Hall			4	4	48	4	.5	0	26	6
Coleman Owen			5	4	18	1	4	0	13	5
Kevin Daniels			4	2	10	1	1	0	6	
Hendrix Johnson			3	1	9	(0	1	9	
Matthew Kempton			1	1	7		7	0	7	
Brandon Porter			1	0	0	(0	0	0	
Stacy Chukwumezie		2	0	0	(0	0	0		
	Tot	als:	20	12	92	7	7	1	26	5
PUNTING			No.	Yds	Avg	Lo	ng	In20) ТІ	в
Derek Arnson			9	464	51.6	6	2	3	0)
	Tot	als:	9	464	51.6	6	2	3	0)
RETURNS		Pun	t		Kicko	ff		Inter	cept	
	No	Yds	5 Lg	No	Yds	Lg	No	Yd	s L	.g
Coleman Owen	1	2	2	1	25	25	0	0	(0
Brady Shough	0	0	0	0	0	0	1	28	3 2	28
Devontae Ingram	0	0	0	0	0	0	1	0	(0
Totals:	1	2	2	1	25	25	2	28	3 2	8
FIELD GOALS			Qtr	-	ïme	Di	ot	P	esult	
FIELD GOALS			Qtr		me	DI	รเ	R	sult	

No.	Yard	s	Avg	тв	OB
4	258		64.5	1	1
Rush	Rcv	KR	PR	IR	Total
127	10	0	0	0	137
4	48	0	0	0	52
0	18	25	2	0	45
43	0	0	0	0	43
	4 Rush 127 4 0	4 258 Rush Rcv 127 10 4 48 0 18	4 258 Rush Rcv KR 127 10 0 4 48 0 0 18 25	4 258 64.5 Rush Rcv KR PR 127 10 0 0 4 48 0 0 0 18 25 2	4 258 64.5 1 Rush Rcv KR PR IR 127 10 0 0 0 4 48 0 0 0 0 18 255 2 0

FUMBLES

Northern Arizona - Cale Millen 1-0,RJ Martinez 1-0,Draycen Hall 1-1 Arizona - Michael Wiley 1-1,TEAM 1-0,Will Plummer 1-0

Date: Sep 18, 2021 Site: Tucson, Arizona Stadium: Arizona Stadium Attendance: 33481

ARIZONA

RUSHING		N	lo. (Gain	Lo	ss	Ne	t	TD	Lg	Avg
Drake Anderson		-	12	80	8	8	72	2	0	19	6.0
Jalen John			5	37	(0	37	7	0	15	7.4
Stanley Berryhill III			2	20	(0	20)	0	14	10.0
Tayvian Cunningham			1	3	(0	3		0	3	3.0
Michael Wiley		3	2	:	3	-1		0	2	-0.3	
Stevie Rocker Jr.		1	0	1	2	-2	2	0	0	-2.0	
Jordan McCloud			1	0	1	0	-1(C	0	0	-10.0
Will Plummer			2	0	1	3	-13	3	0	0	-6.5
-	Fotals	s: 2	27	142	3	6	10	6	0	19	3.9
PASSING		•	c	-A-I	Ŷ	′ds	Т	D	Lo	ong	Sack
Will Plummer			19	34-2	1	91	•	1	4	19	1
Jordan McCloud			6	-7-0		66		1		16	1
	Tot	als:	25	41-2	2	257	2	2	4	19	2
RECEIVING			TA	R No	o. `	Yarc	ls	YA	C	TD	Long
Stanley Berryhill III			17	1	1	94		5	2	0	16
BJ Casteel			7	4	1	49		2	5	0	29
Boobie Curry			3	3	3	55		1	3	2	49
Tayvian Cunningham			7	3	3	28		C)	0	14
Jalen Johnson			2	2	2	15		1	7	0	19
Drake Anderson			2	1		9		6	6	0	9
Bryce Wolma			2	1		7		0)	0	7
	Tot	als:	40	2	5	257	7	11	13	2	49
PUNTING			No	Yc	ls	Avg		Loi	ng	In20) ТВ
Kyle Ostendorp			8	39	90	48.8	3	64	4	3	4
	Tot		8	39		48.8		64	4	3	4
RETURNS		Pun	-			icko	ff			Inter	•
	No	Yds	- <u>r</u>	5	r	Yds	L	g	No) Yc	ls Lg
Stanley Berryhill III	5	73	5		0	0		0	0	C	-
Tayvian Cunningham	0	0	0		2	53		33	0	C	_
Kenny Hebert	0	0	0		0	0		0	1	1	
Christian Roland-Wallace	0	0	0		C	0	_	0	1	3	
Totals:	5	73	5		2	53	3	3	2	5	1
FIELD GOALS			Q	-		me	1	Dis			esult
Lucas Havrisik			15			:13		3			OOD
Lucas Havrisik			2r			:05		24			OOD
KICKOFFS			NO	•	Yare			avg	-	IR	OB
Lucas Havrisik ALL-PURPOSE			4 Ru	-h	26 Rcv			5.0 PI		3 IR	0 Total
Stanley Berryhill III			пu 2		94			7		0	187
Tayvian Cunningham			3	_	28	5		0		0	84
					-0	0	-				
Drake Anderson			7	>	9	()	0		0	81
Drake Anderson Boobie Curry			7	_	9 55			0		0 0	81 55





FULL GAME NORTHERN ARIZONA

#	Name		Solo	Ast	Total	Sacks-Yds	TFL-Yds	FF	FR-Yds	Int-Yds	BrUp	Blks	QBH
11	Harrison Beemiller		8	2	10	0.0-0	4.5-13	1	0-0	0-0	0	0	1
7	Morgan Vest		6	2	8	0.0-0	1.0-2	0	1-2	0-0	0	0	0
4	Brenndan Johnson		5	2	7	0.0-0	0.0-0	0	0-0	0-0	1	0	0
33	Tristen Vance		3	2	5	0.0-0	0.5-1	0	0-0	0-0	0	0	0
1	Carson Taylor		2	3	5	1.0-10	1.5-11	0	0-0	0-0	0	0	0
29	Cejai Parrish		4	0	4	0.0-0	0.0-0	0	0-0	0-0	0	0	0
15	Devontae Ingram		4	0	4	0.0-0	0.0-0	0	0-0	1-0	0	0	0
36	Eloi Kwete		3	1	4	1.0-11	1.5-12	0	0-0	0-0	0	0	0
3	Jacob Mpungi		2	1	3	0.0-0	0.0-0	0	0-0	0-0	3	0	0
38	Malik Johnson		2	1	3	0.0-0	1.0-1	0	0-0	0-0	0	0	0
35	Jake Schmitt		2	0	2	0.0-0	0.0-0	0	0-0	0-0	0	0	0
19	Derek Arnson		1	0	1	0.0-0	0.0-0	0	0-0	0-0	0	0	0
43	Brady Shough		1	0	1	0.0-0	0.0-0	0	0-0	1-28	0	0	0
9	Jeff Widener		1	0	1	0.0-0	0.0-0	0	0-0	0-0	0	0	0
87	Jorim Powell		1	0	1	0.0-0	0.0-0	0	0-0	0-0	0	0	0
3	Jamal Glaspie		1	0	1	0.0-0	0.0-0	0	0-0	0-0	0	0	0
26	Colby Humphrey		0	1	1	0.0-0	0.0-0	0	0-0	0-0	0	0	0
31	Jhasi Wilson		0	1	1	0.0-0	0.0-0	0	0-0	0-0	0	0	0
		Totals	46	16	62	2.0-21	10.0-40	1	1-2	2-28	4	0	1
AR	ZONA												

#	Name	Solo	o Ast	Total	Sacks-Yds	TFL-Yds	FF	FR-Yds	Int-Yds	BrUp	Blks	QBH
24	Treshaun Hayward	6	2	8	0.0-0	2.0-5	0	0-0	0-0	0	0	0
4	Christian Roland-Wallac	e 5	2	7	0.0-0	1.0-3	0	0-0	1-36	0	0	0
5	Christian Young	3	4	7	0.0-0	1.0-1	0	0-0	0-0	0	0	0
8	Anthony Pandy	5	1	6	0.0-0	0.0-0	1	0-0	0-0	0	0	0
1	Jalen Harris	3	2	5	0.0-0	1.0-8	0	0-0	0-0	0	0	0
92	Kyon Barrs	3	2	5	1.0-9	1.0-9	0	0-0	0-0	0	0	0
21	Jaxen Turner	4	0	4	0.0-0	0.0-0	1	0-0	0-0	0	0	0
2	Isaiah Rutherford	2	2	4	0.0-0	0.0-0	0	1-0	0-0	1	0	0
9	Gunner Maldonado	3	0	3	0.0-0	0.0-0	0	0-0	0-0	1	0	0
3	Jaydin Young	2	0	2	0.0-0	0.0-0	0	0-0	0-0	0	0	0
97	Leevel Tatum III	1	1	2	0.0-0	0.0-0	0	0-0	0-0	0	0	0
56	Josh Donovan	1	0	1	0.0-0	0.0-0	0	0-0	0-0	0	0	0
95	Paris Shand	1	0	1	0.0-0	0.0-0	0	0-0	0-0	0	0	0
20	Treydan Stukes	1	0	1	0.0-0	0.0-0	0	0-0	0-0	0	0	0
35	Rashie Hodge Jr.	1	0	1	0.0-0	0.0-0	0	0-0	0-0	0	0	0
12	JB Brown	1	0	1	0.0-0	1.0-2	0	0-0	0-0	0	0	0
26	Mo Diallo	0	1	1	0.0-0	0.0-0	0	0-0	0-0	0	0	0
18	Kenny Hebert	0	1	1	0.0-0	0.0-0	0	0-0	1-16	0	0	0
	То	tals 42	18	60	1.0-9	7.0-28	2	1-0	2-52	2	0	0





0-0

0-0

NORTHERN ARIZONA

			Drive S	Started			Dri	ive Ende	ed	Cons	umed
Team	Qtr	Spot	Time	Obt	ained	Spot	Time		How lost	PI - Yds	TOP
NAU	1st	NAU36	13:26	Р	unt	NAU41	12:00		Punt	3 - 5	01:26
NAU		NAU12	09:18	Р	unt	NAU16	07:04		Punt	4 - 4	02:14
NAU		NAU25	05:13	Kic	koff	NAU27	03:06		Punt	3 - 2	02:07
NAU		NAU25	02:05	Kic	koff	NAU37	00:25		Interception	4 - 12	01:40
NAU	2nd	NAU25	13:05	Kic	koff	ARI30	11:15		Fumble	4 - 63	01:50
NAU		NAU20	10:01	Р	unt	NAU26	08:26		Punt	3 - 6	01:35
NAU		ARI20	08:17	Fu	mble	ARI20	06:54		Interception	3 - 0	01:23
NAU		NAU20	04:10	Р	unt	NAU28	01:56		Punt	3 - 8	02:14
NAU		NAU20	00:20	Р	unt					12	00:00
NAU	3rd	NAU25	14:54	Kic	koff	NAU39	10:46		Punt	5 - 14	04:08
NAU		NAU35	07:21	Do	wns	ARI00	04:16		*TOUCHDOWN	7 - 65	03:05
NAU		NAU08	02:26	Р	unt	NAU18	00:13		Punt	4 - 10	02:13
VAU	4th	NAU20	14:47	Р	unt	NAU26	13:12		Punt	3 - 6	01:35
NAU		NAU40	12:53	Interd	eption	ARI00	07:53		*TOUCHDOWN	10 - 60	05:00
NAU		NAU18	06:17	Р	unt	NAU23	04:30		Punt	3 - 5	01:47
VAU		NAU46	02:16	Kic	koff					5 - 12	00:00
Northern A	Arizona			Q1	Q2	Q3		Q4	H1	H2	Total
Time of pos	ssession			07:27	07:13	09:26		10:35	14:40	20:01	34:41
Brd down c	onversions			1-4	0-3	1-3		2-5	1-7	3-8	4-15
Average fie	eld position			NAU25	NAU33	NAU23		NAU31	NAU29	NAU27	NAU28

0-0

0-0

0-0

0-0

0-0

ARI43

0-0

ARIZONA

4th down conversions

Average field position

4th down conversions

			Drive St	arted			Dri	ve Ende	d	Consu	imed
Team	Qtr	Spot	Time	Obtained		Spot	Time		How lost	PI - Yds	TOP
ARI	1st	ARI20	14:55	Kickoff		ARI20	13:26		Punt	3 - 0	01:29
ARI		ARI07	12:00	Punt		ARI24	09:18		Punt	6 - 17	02:42
ARI		NAU18	07:04	Punt		NAU13	05:13		*FIELD GOAL	4 - 5	01:51
ARI		ARI32	03:06	Punt		NAU00	02:05		*TOUCHDOWN	4 - 68	01:01
ARI		NAU24	00:25	Interception		NAU06	13:05		*FIELD GOAL	7 - 18	02:20
ARI	2nd	ARI30	11:15	Fumble		NAU49	10:01		Punt	5 - 21	01:14
ARI		ARI20	08:26	Punt		ARI22	08:17		Fumble	1 - 2	00:09
ARI		ARI37	06:54	Interception		NAU43	04:10		Punt	4 - 20	02:44
ARI		ARI26	01:56	Punt		ARI26	01:48		Interception	1 - 0	00:08
ARI		ARI33	01:41	Kickoff		NAU42	00:20		Punt	7 - 25	01:21
ARI	3rd	ARI07	10:46	Punt		NAU35	07:21		Downs	9 - 58	03:25
ARI		ARI25	04:16	Kickoff		ARI44	02:26		Punt	4 - 19	01:50
ARI		ARI48	00:13	Punt		ARI48	14:47		Punt	3 - 0	00:26
ARI	4th	ARI28	13:12	Punt		ARI42	12:53		Interception	2 - 14	00:19
ARI		ARI35	07:53	Kickoff		ARI36	06:17		Punt	3 - 1	01:36
ARI		ARI15	04:30	Punt		NAU00	02:16		*TOUCHDOWN	7 - 85	02:14
Arizona				Q1	Q2		Q3	Q4	H1	H2	Total
Time of pos	ssession			07:23	07:38		05:28	04:22	15:01	09:50	24:51
3rd down c	onversions			3-7	0-3		0-3	0-1	3-10	0-4	3-14



ARI27

0-1

ARI26

0-0

ARI36

0-0

ARI26

0-1

ARI33

0-1

ARI29

0-0



			Drive Sta	rted		Drive E	Ended	Consumed		
Team	Qtr	Spot	Time	Obtained	Spot	Time	How lost	PI - Yds	TOP	
ARI	1st	ARI20	14:55	Kickoff	ARI20	13:26	Punt	3 - 0	01:29	
NAU		NAU36	13:26	Punt	NAU41	12:00	Punt	3 - 5	01:26	
ARI		ARI07	12:00	Punt	ARI24	09:18	Punt	6 - 17	02:42	
NAU		NAU12	09:18	Punt	NAU16	07:04	Punt	4 - 4	02:14	
ARI		NAU18	07:04	Punt	NAU13	05:13	*FIELD GOAL	4 - 5	01:51	
NAU		NAU25	05:13	Kickoff	NAU27	03:06	Punt	3 - 2	02:07	
ARI		ARI32	03:06	Punt	NAU00	02:05	*TOUCHDOWN	4 - 68	01:01	
NAU		NAU25	02:05	Kickoff	NAU37	00:25	Interception	4 - 12	01:40	
ARI		NAU24	00:25	Interception	NAU06	13:05	*FIELD GOAL	7 - 18	02:20	
NAU	2nd	NAU25	13:05	Kickoff	ARI30	11:15	Fumble	4 - 63	01:50	
ARI		ARI30	11:15	Fumble	NAU49	10:01	Punt	5 - 21	01:14	
NAU		NAU20	10:01	Punt	NAU26	08:26	Punt	3 - 6	01:35	
ARI		ARI20	08:26	Punt	ARI22	08:17	Fumble	1 - 2	00:09	
NAU		ARI20	08:17	Fumble	ARI20	06:54	Interception	3 - 0	01:23	
ARI		ARI37	06:54	Interception	NAU43	04:10	Punt	4 - 20	02:44	
NAU		NAU20	04:10	Punt	NAU28	01:56	Punt	3 - 8	02:14	
ARI		ARI26	01:56	Punt	ARI26	01:48	Interception	1 - 0	80:00	
ARI		ARI33	01:41	Kickoff	NAU42	00:20	Punt	7 - 25	01:21	
NAU		NAU20	00:20	Punt				12	00:00	
NAU	3rd	NAU25	14:54	Kickoff	NAU39	10:46	Punt	5 - 14	04:08	
ARI		ARI07	10:46	Punt	NAU35	07:21	Downs	9 - 58	03:25	
NAU		NAU35	07:21	Downs	ARI00	04:16	*TOUCHDOWN	7 - 65	03:05	
ARI		ARI25	04:16	Kickoff	ARI44	02:26	Punt	4 - 19	01:50	
NAU		NAU08	02:26	Punt	NAU18	00:13	Punt	4 - 10	02:13	
ARI		ARI48	00:13	Punt	ARI48	14:47	Punt	3 - 0	00:26	
NAU	4th	NAU20	14:47	Punt	NAU26	13:12	Punt	3 - 6	01:35	
ARI		ARI28	13:12	Punt	ARI42	12:53	Interception	2 - 14	00:19	
NAU		NAU40	12:53	Interception	ARI00	07:53	*TOUCHDOWN	10 - 60	05:00	
ARI		ARI35	07:53	Kickoff	ARI36	06:17	Punt	3 - 1	01:36	
NAU		NAU18	06:17	Punt	NAU23	04:30	Punt	3 - 5	01:47	
ARI		ARI15	04:30	Punt	NAU00	02:16	*TOUCHDOWN	7 - 85	02:14	
NAU		NAU46	02:16	Kickoff				5 - 12	00:00	





NORTHERN ARIZONA

Pos	##	OFFENSE	Pos	##	OFFENSE
WR	8	Chukwumezie, Stacy	WR	1	Berryhill III, Stanley
QB	9	Widener, Jeff	WR	5	Casteel, BJ
WR	10	Johnson, Hendrix	RB	6	Wiley, Michael
WR	18	Porter, Brandon	WR	11	Cunningham, Tayvian
RB	22	Daniels, Kevin	QB	15	Plummer, Will
OL	63	Outlaw, Donovan	OL	50	McCauley, Josh
OL	68	Barta, Noah	OL	56	Donovan, Josh
OL	69	Leader, Jonas	OL	74	Fears, Paiton
OL	71	Poutasi, Poutasi	OL	77	Morgan, Jordan
OL	79	Hooper, Jalen	OL	78	Laie, Donovan
TE	85	Kempton, Matthew	TE	88	Lines, Alex
Pos	##	DEFENSE	Pos	##	DEFENSE
		DEFENSE	FU3	$\pi\pi$	
DL	1	Taylor, Carson	DL	1	Harris, Jalen
DL DB					
	1	Taylor, Carson	DL	1	Harris, Jalen
DB	1 3	Taylor, Carson Mpungi, Jacob	DL CB	1 2	Harris, Jalen Rutherford, Isaiah
DB DB	1 3 4	Taylor, Carson Mpungi, Jacob Johnson, Brenndan	DL CB DB	1 2 4	Harris, Jalen Rutherford, Isaiah Roland-Wallace, Christian
DB DB DB	1 3 4 7	Taylor, Carson Mpungi, Jacob Johnson, Brenndan Vest, Morgan	DL CB DB DB	1 2 4 5	Harris, Jalen Rutherford, Isaiah Roland-Wallace, Christian Young, Christian
DB DB DB LB	1 3 4 7 11	Taylor, Carson Mpungi, Jacob Johnson, Brenndan Vest, Morgan Beemiller, Harrison	DL CB DB DB LB	1 2 4 5 8	Harris, Jalen Rutherford, Isaiah Roland-Wallace, Christian Young, Christian Pandy, Anthony
DB DB DB LB DB	1 3 4 7 11 15	Taylor, Carson Mpungi, Jacob Johnson, Brenndan Vest, Morgan Beemiller, Harrison Ingram, Devontae	DL CB DB DB LB DB	1 2 4 5 8 9	Harris, Jalen Rutherford, Isaiah Roland-Wallace, Christian Young, Christian Pandy, Anthony Maldonado, Gunner
DB DB DB LB DB DB	1 3 4 7 11 15 29	Taylor, Carson Mpungi, Jacob Johnson, Brenndan Vest, Morgan Beemiller, Harrison Ingram, Devontae Parrish, Cejai	DL CB DB DB LB DB DB DB	1 2 4 5 8 9 21	Harris, Jalen Rutherford, Isaiah Roland-Wallace, Christian Young, Christian Pandy, Anthony Maldonado, Gunner Turner, Jaxen
DB DB DB LB DB DB LB	1 3 4 7 11 15 29 33	Taylor, Carson Mpungi, Jacob Johnson, Brenndan Vest, Morgan Beemiller, Harrison Ingram, Devontae Parrish, Cejai Vance, Tristen	DL CB DB DB LB DB DB LB	1 2 4 5 8 9 21 24	Harris, Jalen Rutherford, Isaiah Roland-Wallace, Christian Young, Christian Pandy, Anthony Maldonado, Gunner Turner, Jaxen Hayward, Treshaun

Northern Arizona

1-Grubbs, Tyson, 2-Robinson, George, 2-Hightower, Kamdan, 3-Glaspie, Jamal, 6-Owen, Coleman, 7-Millen, Cale, 8-Clark, Kieran, 10-Apodaca, Trejan, 15-Martinez, RJ, 17-Montgomery, Tavian, 19-Arnson, Derek, 20-Walton, Jakobe, 23-McClendon, Eddie, 25-Maignan, Joshua, 25-Juntunen, Amelec, 26-Humphrey, Colby, 26-Hall, Draycen, 31-Wilson, Jhasi, 35-Schmitt, Jake, 38-Johnson, Malik, 41-Aguilar, Luis, 43-Shough, Brady, 64-Hathoot, Justin, 87-Powell, Jorim, 98-Newton, Sheldon

Arizona

2-Curry, Boobie, 3-Young, Jaydin, 3-Johnson, Jalen, 4-McCloud, Jordan, 7-Mitchell, Jaden, 8-Anderson, Drake, 10-Triplett, Jabar, 12-Brown, JB, 16-Reid III, Thomas, 18-Hebert, Kenny, 19-Ostendorp, Kyle, 20-Stukes, Treydan, 20-Smith, Bam, 21-John, Jalen, 23-Rocker Jr., Stevie, 32-Meeker-Hackett, Jacob, 34-Burton, John, 35-Hodge Jr., Rashie, 36-Edwards, RJ, 38-Smith, Dante, 41-Siaumau-Sanitoa, Eddie, 43-Havrisik, Lucas, 44-Markoff, Clay, 45-Johnson, Issaiah, 47-Freeburg, Rourke, 54-Stefanski Jr., Matthew, 64-MacKellar, Seth, 75-Baker, Josh, 81-Wolma, Bryce, 87-Marshall, Stacey, 97-Tatum III, Leevel





1st Quarter

1st Quarter	
Northern Arizona wins toss and defers; ARI will receive; NAU will defend North end-zone. #41 L.Aguilar kickoff 65 yards to the ARI00 #11 T.Cunningham return 20 yards to the ARI20 (#35 J.Schmitt). Arizona drive starts at 14:55	
 1-10 ARI20 (14:53) #1 S.Berryhill III rush for 6 yards gain to the ARI26 (#7 M.Vest). 2-4 ARI26 (14:23) #8 D.Anderson rush for 6 yards loss to the ARI20 (#11 H.Beemiller). 3-10 ARI20 (13:42) #15 W.Plummer pass incomplete to #5 B.Casteel broken up by #3 J.Mpungi. 4-10 ARI20 (13:35) #19 K.Ostendorp punt 46 yards to the NAU34 #6 C.Owen return 2 yards to the NAU36 (#3 J.Young). <i>3 plays, 0 yards, 01:29</i> 	
 Northern Arizona drive starts at 13:26 1-10 NAU36 (13:24) #9 J.Widener pass complete to #22 K.Daniels for 4 yards to the NAU40 (#2 I.Rutherford; #26 M.Diallo). 2-6 NAU40 (12:51) #22 K.Daniels rush for 1 yard gain to the NAU41 (#1 J.Harris). 3-5 NAU41 (12:14) #9 J.Widener pass incomplete to #18 B.Porter broken up by #9 G.Maldonado. 4-5 NAU41 (12:08) #19 D.Arnson punt 54 yards to the ARI05 #1 S.Berryhill III return 2 yards to the ARI07 (#3 J.Mpungi). 3 plays, 5 yards, 01:26 	
 Arizona drive starts at 12:00 1-10 ARI07 (11:58) #6 M.Wiley rush for 1 yard loss to the ARI06 (#36 E.Kwete; #11 H.Beemiller). 2-11 ARI06 (11:14) #15 W.Plummer pass complete to #5 B.Casteel for 8 yards to the ARI14 (#33 T.Vance). 3-3 ARI14 (10:43) #15 W.Plummer pass complete to #1 S.Berryhill III for 12 yards to the ARI26 (#7 M.Vest), 1ST DOWN. 1-10 ARI26 (10:22) #15 W.Plummer pass incomplete. 2-10 ARI26 (10:15) #6 M.Wiley rush for 2 yards loss to the ARI24 (#11 H.Beemiller). 3-12 ARI24 (09:35) #15 W.Plummer pass incomplete to #1 S.Berryhill III QB hurried by #11 H.Beemiller. 4-12 ARI24 (09:27) #19 K.Ostendorp punt 64 yards to the NAU12. 	P1
6 plays, 17 yards, 02:42 Northern Arizona drive starts at 09:18 1-10 NAU12 PENALTY NAU False Start (#71 P.Poutasi) 5 yards from NAU12 to NAU07. NO PLAY. 1-15 NAU07 (09:17) #22 K.Daniels rush for 15 yards gain to the NAU22 (#9 G.Maldonado), 1ST DOWN. 1-10 NAU22 (08:42) #9 J.Widener pass incomplete to #10 H.Johnson. 2-10 NAU22 (08:37) #22 K.Daniels rush for 3 yards gain to the NAU25 (#2 I.Rutherford). 3-7 NAU25 (08:06) #9 J.Widener sacked for loss of 9 yards to the NAU16 (#92 K.Barrs). 4-16 NAU16 (07:22) #19 D.Arnson punt 53 yards to the ARI31 #1 S.Berryhill III return 51 yards to the NAU18 (#19 D.Arnson). <i>4 plays, 4 yards, 02:14</i>	R1
Arizona drive starts at 07:04 1-10 NAU18 (07:03) #15 W.Plummer pass complete to #1 S.Berryhill III for 1 yard to the NAU17 (#43 B.Shough). 2-9 NAU17 (06:21) #15 W.Plummer rush for 4 yards gain to the NAU13 (#31 J.Wilson) PENALTY ARI Holding (#56 J.Donovan) 10 yards from NAU17 to NAU27. NO PLAY.	6
 2-19 NAU27 (05:55) #15 W.Plummer pass incomplete to #11 T.Cunningham. 3-19 NAU27 (05:54) #15 W.Plummer pass complete to #1 S.Berryhill III for 14 yards to the NAU13 (#4 B.Johnson). 4-5 NAU13 (05:13) #43 L.Havrisik field goal attempt from 31 yards GOOD, clock 05:13. 	
Northern Arizona 0, Arizona 3.	
 4 plays, 5 yards, 01:51 #43 L.Havrisik kickoff 65 yards to the NAU00, Touchback. Northern Arizona drive starts at 05:13 1-10 NAU25 (05:12) #26 D.Hall rush for 6 yards gain to the NAU31 (#24 T.Hayward; #1 J.Harris). 2-4 NAU31 (04:41) #7 C.Millen rush for 8 yards loss to the NAU23 fumbled by #7 C.Millen at NAU26 recovered by NAU #7 C.Millen at NAU25 (#1 J.Harris). (03:54) Timeout by NAU. 3-12 NAU23 (03:53) #7 C.Millen rush for 4 yards gain to the NAU27 (#4 C.Roland-Wallace). 	
4-8 NAU27 (03:15) #19 D.Arnson punt 45 yards to the ARI28 #1 S.Berryhill III return 4 yards to the ARI32 (#35 J.Schmitt). 3 plays, 2 yards, 02:07 Arizona drive starts at 03:06	
 1-10 ARI32 (03:05) #15 W.Plummer pass complete to #2 B.Curry for 3 yards to the ARI35, End Of Play. 2-7 ARI35 (02:42) #8 D.Anderson rush for 6 yards gain to the ARI41 (#7 M.Vest). 3-1 ARI41 (02:22) #8 D.Anderson rush for 10 yards gain to the NAU49 (#4 B.Johnson), 1ST DOWN. 1-10 NAU49 (02:11) #15 W.Plummer pass complete to #2 B.Curry for 49 yards to the NAU00 TOUCHDOWN, clock 02:05, 1ST DOWN. NAU03 #43 L.Havrisik kick attempt good. 	R2 P3
Northern Arizona 0, Arizona 10.	
 4 plays, 68 yards, 01:01 #43 L.Havrisik kickoff 65 yards to the NAU00, Touchback. Northern Arizona drive starts at 02:05 1-10 NAU25 (02:00) #22 K.Daniels rush for 4 yards gain to the NAU29 (#5 C.Young). 2-6 NAU29 (01:42) #22 K.Daniels rush for 2 yards gain to the NAU31 (#1 J.Harris). 3-4 NAU31 (01:07) #9 J.Widener rush for 6 yards gain to the NAU37 (#4 C.Roland-Wallace), 1ST DOWN. 1-10 NAU37 (00:32) #9 J.Widener pass intercepted by #18 K.Hebert at NAU40 #18 K.Hebert return 16 yards to the NAU24 (#9 J.Widener). 	R2
4 plays, 12 yards, 01:40	
Arizona drive starts at 00:25 1-10 NAU24 (00:21) #15 W.Plummer pass incomplete to #11 T.Cunningham. 2-10 NAU24 (00:17) #11 T.Cunningham rush for 3 yards gain to the NAU21 (#1 C.Taylor; #26 C.Humphrey). (14:47) Timeout by NAU.	
Time 1st Downs Conversions	
SummaryScorePossRPXT3rd4tdRushingPassingPenalNorthern Arizona007:2720021-40-010-241-4-1-41-5	
	,

POWERED BY **Senius sports**







0-3

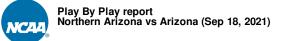
0-10

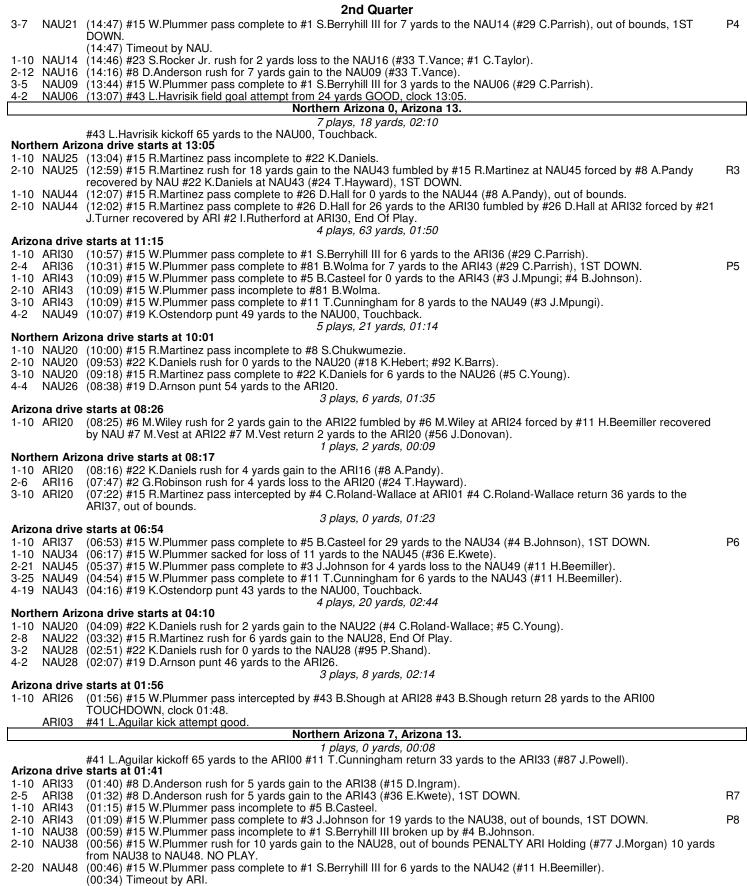
FIRST QUARTER									N	AU				ARI		
Score										0				10		
FIRST DOWNS										2				3		
RUSHES-YARDS (NE	ET)								1()-24				7-16		
PASSING YDS (NET))									4				87		
Passes Cmp-Att-Int									1.	4-1				6-11-0)	
TOTAL OFFENSE PL	AYS-YAF	RDS							14	1-28				18-103	3	
Fumble Returns-Yards	5								()-0				0-0		
Punt Returns-Yards										-2				3-57		
Kickoff Returns-Yards	;								()-0				1-20		
Interception Returns-Y	/ards								()-0				1-16		
Punts (Number-Avg)									3-	50.7				2-55.0)	
Fumbles-Lost										I-0				0-0		
Penalties-Yards										-5				1-10		
Possession Time									07	7:27				07:23		
Third-Down Conversio	ons								1	of 4				2 of 5	;	
Fourth-Down Conversi	ions								0	of 0				0 of 0)	
Red-Zone Scores-Cha	ances								()-0				2-2		
	NORTH	IERN	ARIZO	NA							ARIZ	ONA				
Rushing	No.	Gain	Loss	Net	TD	Lg	Avg		Rushing	No.	Gain	Loss	Net	TD	Lg	Avg
Kevin Daniels	5	25	0	25	0	15	5.0		Drake Anderson	3	16	6	10	0	10	3.3
Draycen Hall	1	6	0	6	0	6	6.0		Stanley Berryhill III	1	6	0	6	0	6	6.0
Jeff Widener	2	6	9	-3	0	6	-1.5		Tayvian Cunningham	1	3	0	3	0	3	3.0
Cale Millen	2	4	8	-4	0	4	-2.0		Michael Wiley	2	0	3	-3	0	0	-1.5
Passing	C-A-I	Y	′ds ⁻	TD	Long	9	Sack		Passing	C-A	- I	Yds	TD	Long	3	Sack
Jeff Widener	1-4-1		4	0	4		1	•	Will Plummer	6-11	-0	87	1	49		0
Receiving	TAR	No.	Yards	s YA	AC	TD	Long		Receiving	TAR	No.	Yards	Y/	AC T	TD	Long
Kevin Daniels	1	1	4	1	0	0	4		Stanley Berryhill III	4	3	27	1	2	0	14
Brandon Porter	1	0	0	()	0	0		Boobie Curry	2	2	52	1	3	1	49
Hendrix Johnson	1	0	0	()	0	0		BJ Casteel	2	1	8	9	Э	0	8
Coleman Owen	1	0	0	()	0	0		Tayvian Cunningham	2	0	0	(C	0	0
Punting	No.	Yds	Avg	Lor	ng	In20	тв		Punting	No.	Yds	Avg	Lo	ng	In20	тв
Derek Arnson	3	152	50.7	54	1	1	0		Kyle Ostendorp	2	110	55.0	64	4	1	0
Punt Returns	No.		Yards	•	TD	L	.ong		Punt Returns	No.		Yards		TD	L	ong
Coleman Owen	1		2		0		2		Stanley Berryhill III	3		57		0		51
Kick Returns	No.		Yards		TD	L	.ong		Kick Returns	No.		Yards		TD	L	ong
									Tayvian Cunningham	1		20		0		20
Tackles	UA-A	1	Total	;	Sacks		TFL		Tackles	ι	JA-A	Total		Sacks		TFL
Harrison Beemiller	2-1		3		0.0		2.5		Jalen Harris		3-1	4		0.0		1.0
Morgan Vest	3-0		3		0.0		0.0		Christian Roland-Walla	се	2-0	2		0.0		0.0
Brenndan Johnson	2-0		2		0.0		0.0		Isaiah Rutherford		1-1	2		0.0		0.0
Jake Schmitt	2-0		2		0.0		0.0		Christian Young		1-0	1		0.0		0.0
Qtr Time Scoring	Play															V-H

1st 05:13 ARI - #43 L.Havrisik 31 yd FG, 4-5, 01:51

1st 02:05 ARI - #2 B.Curry 49 yd pass from #15 W.Plummer (#43 L.Havrisik kick), 4-68, 01:01







3-14 NAU42 (00:33) #15 W.Plummer pass incomplete to #1 S.Berryhill III.

4-14 NAU42 (00:20) #19 K.Ostendorp punt 42 yards to the NAU00, Touchback.

POWERED BY genius sports



Northern Arizona drive starts at 00:20

7 plays, 25 yards, 01:21

1-10 NAU20 Kneel down by #9 J.Widener at NAU18 for loss of 2 yards.

1 plays, -2 yards, 00:11

		Time		1st D	owns		Conve	ersions			
Summary	Score	Poss	R	Р	Х	т	3rd	4td	Rushing	Passing	Penalties
Northern Arizona	7	07:13	1	0	0	1	0-3	0-0	8-43	3-6-1-32	0-0
Arizona	3	07:38	1	4	0	5	1-5	0-0	6-6	11-16-1-87	1-10





SECOND QUARTER									1	UAU				AR		
Score										7				3		
FIRST DOWNS										1				5		
RUSHES-YARDS (NE	Т)								8	3-43				6-6		
PASSING YDS (NET)										32				87		
Passes Cmp-Att-Int									3	-6-1				11-16	6-1	
TOTAL OFFENSE PL	AYS-YAF	RDS							1	4-75				22-9	3	
Fumble Returns-Yards										1-2				0-0		
Punt Returns-Yards										0-0				0-0		
Kickoff Returns-Yards										0-0				1-33	3	
Interception Returns-Y	ards								1	-28				1-36	6	
Punts (Number-Avg)									2-	50.0				3-44	.7	
Fumbles-Lost										2-1				1-1		
Penalties-Yards										0-0				1-1()	
Possession Time									0	7:13				07:3	8	
Third-Down Conversion	IS								0	of 3				1 of	5	
Fourth-Down Conversion	ons								0	of 0				0 of	0	
Red-Zone Scores-Char	nces									0-1				0-0		
	NORTH	IERN	I ARIZOI	NA							ARIZ	ONA				
Rushing	No.	Gain	Loss	Net	TD	Lg	Avg		Rushing	No.	Gain	Loss	Net	TD	Lg	Avg
Kevin Daniels	4	25	0	25	0	19	6.2		Drake Anderson	3	17	0	17	0	7	5.7
RJ Martinez	2	24	0	24	0	18	12.0		Michael Wiley	1	2	0	2	0	2	2.0
TEAM	1	0	2	-2	0	0	-2.0		Stevie Rocker Jr.	1	0	2	-2	0	0	-2.0
George Robinson	1	0	4	-4	0	0	-4.0		Will Plummer	1	0	11	-11	0	0	-11.0
Passing	C-A-I	Y	/ds T	D	Lon	g	Sack		Passing	C-,	A-I	Yds	TD	Lo	ng	Sack
RJ Martinez	3-6-1	:	32 (0	26		0		Will Plummer	11-1	16-1	87	0	2	9	1
Receiving	TAR	No.	Yards	Y	AC	TD	Long		Receiving	TAR	No.	Yards	Y	AC	TD	Long
Draycen Hall	2	2	26	2	!1	0	26		Stanley Berryhill III	7	4	22		11	0	7
Kevin Daniels	2	1	6		1	0	6		BJ Casteel	3	2	29		11	0	29
Stacy Chukwumezie	1	0	0	(C	0	0		Jalen Johnson	2	2	15		17	0	19
Hendrix Johnson	1	0	0	(C	0	0		Tayvian Cunningham	2	2	14		0	0	8
Punting	No.	Yds	Avg	Lo	ng	In20	тв		Punting	No.	Yds	Avg	Lo	ng	In20	тв
Derek Arnson	2	100	50.0	54	4	0	0		Kyle Ostendorp	3	134	44.7	4	9	0	3
Punt Returns	No.		Yards		TD	L	.ong		Punt Returns	No		Yards		TD	I	ong
Kick Returns	No.		Yards		TD	L	.ong		Kick Returns	No.		Yards		TD	I	ong
									Tayvian Cunningham	1		33		0		33
Tackles	UA-A	4	Total		Sacks	3	TFL		Tackles	ι	JA-A	Total		Sack	s	TFL
Cejai Parrish	4-0		4		0.0		0.0		Anthony Pandy		3-0	3		0.0		0.0
Harrison Beemiller	4-0		4		0.0		1.0		Christian Young		1-1	2		0.0		0.0
Brenndan Johnson	1-1		2		0.0		0.0		Treshaun Hayward		2-0	2		0.0		1.0
Eloi Kwete	2-0		2		1.0		1.0		Christian Roland-Walla	ice	0-1	1		0.0		0.0
Qtr Time Scoring P	lay															V-H
2nd 13:05 ARI - #43	-	< 24 yc	d FG, 7-18	3, 02:2	0											0-3
2nd 01:48 NAU - #43						#411./	Aquilar kic	k). 0):08							7-3





2rd Quarter

		3rd Quarter	
		#43 L.Havrisik kickoff 65 yards to the NAU00 #6 C.Owen return 25 yards to the NAU25 (#4 C.Roland-Wallace).	
		cona drive starts at 14:54	
		(14:47) #22 K.Daniels rush for 4 yards gain to the NAU29 (#24 T.Hayward).	
2-6		(14:13) PENALTY NAU False Start (#63 D.Outlaw) 5 yards from NAU29 to NAU24. NO PLAY.	
3-8		(13:46) #22 K.Daniels rush for 3 yards gain to the NAU27 (#21 J.Turner).	X4
3-0	NAUZ/	(13:05) #15 R.Martinez pass incomplete to #22 K.Daniels PENALTY ARI Targeting (#26 M.Diallo) 15 yards from NAU27 to NAU42, 1ST DOWN. NO PLAY.	A4
1-10	NAU42	(13:01) #22 K.Daniels rush for 2 yards gain to the NAU44 (#92 K.Barrs).	
2-8		(12:19) Northern Arizona rush for 7 yards loss to the NAU37, End Of Play.	
		(11:39) #22 K.Daniels rush for 2 yards gain to the NAU39 (#20 T.Stukes).	
		(10:59) #19 D.Arnson punt 54 yards to the ARI07.	
		5 plays, 14 yards, 04:08	
		starts at 10:46	Do
-	ARI07	(10:45) #8 D.Anderson rush for 19 yards gain to the ARI26 (#4 B.Johnson), 1ST DOWN.	R9
	ARI26 ARI25	(10:20) #8 D.Anderson rush for 1 yard loss to the ARI25 (#11 H.Beemiller). (09:47) #21 J.John rush for 15 yards gain to the ARI40 (#33 T.Vance; #4 B.Johnson), 1ST DOWN.	R10
	ARI25 ARI40	(09:23) #21 J.John rush for 4 yards gain to the ARI44 (#1 C.Taylor; #31 J.Wilson).	пIU
	ARI44	(08:59) #21 J.John rush for 15 yards gain to the NAU41 (#15 D.Ingram), 1ST DOWN.	R11
		(08:43) #15 W.Plummer pass incomplete to #1 S.Berryhill III.	
2-10	NAU41	(08:40) #21 J.John rush for 3 yards gain to the NAU38 (#36 E.Kwete).	
3-7		(08:04) #15 W.Plummer pass complete to #1 S.Berryhill III for 3 yards to the NAU35 (#7 M.Vest).	
4-4	NAU35	(07:22) #15 W.Plummer pass incomplete to #8 D.Anderson.	
N	I a a una A ulta	9 plays, 58 yards, 03:25	
		iona drive starts at 07:21	
2-2		(07:20) #15 R.Martinez pass complete to #26 D.Hall for 8 yards to the NAU43 (#9 G.Maldonado). (06:56) #15 R.Martinez rush for 8 yards gain to the ARI49 (#24 T.Hayward), 1ST DOWN.	R5
	ARI49	(06:35) #15 R.Martinez pass complete to #6 C.Owen for 0 yards to the ARI49 (#21 J.Turner).	115
	ARI49	(05:46) #15 R.Martinez pass complete to #6 C.Owen for 13 yards to the ARI36 (#21 J.Turner), 1ST DOWN, PENALTY ARI	PX7
		Targeting (#21 J.Turner) 15 yards from ARI36 to ARI21, 1ST DOWN.	
1-10	ARI21	(05:26) #22 K.Daniels rush for 6 yards gain to the ARI15 (#9 G.Maldonado).	
2-4	ARI15	(05:10) #22 K.Daniels rush for 3 yards gain to the ARI12 (#92 K.Barrs).	_
3-1		(04:22) #22 K.Daniels rush for 12 yards gain to the ARI00 TOUCHDOWN, clock 04:16, 1ST DOWN.	R8
	ARI03	#41 L.Aguilar kick attempt good.	
		Northern Arizona 14, Arizona 13.	
		<i>7 plays, 65 yards, 03:05</i> #41 L.Aguilar kickoff 65 yards to the ARI00, Touchback.	
Ariz	ona drive	starts at 04:16	
	ARI25	(04:14) #15 W.Plummer pass complete to #11 T.Cunningham for 14 yards to the ARI39, End Of Play, 1ST DOWN.	P12
	ARI39	(03:46) #8 D.Anderson rush for 1 yard loss to the ARI38 (#38 M.Johnson).	
2-11	ARI38	(03:18) #8 D.Anderson rush for 8 yards gain to the ARI46 (#11 H.Beemiller; #7 M.Vest).	
3-3	ARI46	(02:54) #15 W.Plummer rush for 2 yards loss to the ARI44 fumbled by #15 W.Plummer at ARI36 recovered by ARI #15	
		W.Plummer at ARI36 (#7 M.Vest).	
4-5	ARI44	(02:29) #19 K.Ostendorp punt 48 yards to the NAU08 fair catch by #6 C.Owen at NAU08.	
Nort	horn Ariz	ona drive starts at 02:26	
		(02:24) #15 R.Martinez pass complete to #6 C.Owen for 8 yards to the NAU16 (#1 J.Harris; #5 C.Young).	
		PENALTY ARI Offside (#97 L.Tatum III) 5 yards from NAU16 to NAU21, 1ST DOWN. NO PLAY.	X9
		(01:45) #15 R.Martinez pass incomplete to #8 S.Chukwumezie broken up by #2 I.Rutherford.	
		(01:37) #15 R.Martinez pass complete to #6 C.Owen for 3 yards loss to the NAU18 (#4 C.Roland-Wallace).	
		(00:55) PENALTY NAU False Start (#8 S.Chukwumezie) 5 yards from NAU18 to NAU13. NO PLAY.	
		(00:54) #22 K.Daniels rush for 5 yards gain to the NAU18 (#35 R.Hodge Jr.).	
4-13	NAU18	(00:24) #19 D.Arnson punt 45 yards to the ARI37 #1 S.Berryhill III return 11 yards to the ARI48, out of bounds.	
Δriz	ona drive	4 plays, 10 yards, 02:13 • starts at 00:13	
AUZ			

1-10 ARI48

(00:11) #15 W.Plummer pass incomplete to #1 S.Berryhill III. (00:04) #21 J.John rush for 0 yards to the ARI48 (#38 M.Johnson; #7 M.Vest). 2-10 ARI48

		Time		1st D	owns		Conve	ersions			
Summary	Score	Poss	R	Р	Х	Т	3rd	4td	Rushing	Passing	Penalties
Northern Arizona	7	09:26	2	1	3	6	1-3	0-0	10-38	5-6-0-26	2-10
Arizona	0	05:28	3	1	0	4	0-2	0-1	10-60	2-5-0-17	3-35





THIRD QUARTER								N.	AU				ARI		
Score									7				0		
FIRST DOWNS									6				4		
RUSHES-YARDS (NE	Т)							10	-38				10-60)	
PASSING YDS (NET)								2	26				17		
Passes Cmp-Att-Int								5-	6-0				2-5-0)	
TOTAL OFFENSE PL	AYS-YA	RDS						16	-64				15-77	7	
Fumble Returns-Yards								0	-0				0-0		
Punt Returns-Yards								0	-0				1-11		
Kickoff Returns-Yards								1.	-25				0-0		
Interception Returns-Y	ards							0	-0				0-0		
Punts (Number-Avg)								2-4	19.5				1-48.	0	
Fumbles-Lost								C	-0				2-0		
Penalties-Yards								2-	-10				3-35		
Possession Time								09	:26				05:28	3	
Third-Down Conversion	ıs							1 (of 3				0 of 2	2	
Fourth-Down Conversion	ons							0 (of 0				0 of ⁻	1	
Red-Zone Scores-Char	nces							1	-1				0-0		
	NORT	HERN		NA						ARIZO	ONA				
Rushing	No.	Gain	Loss	Net	TD	Lg	Avg	Rushing	No.	Gain	Loss	Net	TD	Lg	Av
Kevin Daniels	8	37	0	37	1	12	4.6	Jalen John	5	37	0	37	0	15	7.
RJ Martinez	1	8	0	8	0	8	8.0	Drake Anderson	4	27	2	25	0	19	6.
TEAM	1	0	7	-7	0	0	-7.0	Will Plummer	1	0	2	-2	0	0	-2.
Passing	C-A-I	Y	′ds T	D	Long	3	Sack	Passing	C-A-	I Y	′ds 1	D	Long	3	Sack
RJ Martinez	5-6-0	. :	26	0	13		0	Will Plummer	2-5-0)	17	0	14		0
Receiving	TAR	No.	Yards	YA	C	TD	Long	Receiving	TAR	No.	Yards	YA	C	TD	Lon
Coleman Owen	4	4	18	1	4	0	13	Tayvian Cunningham	1	1	14	0)	0	14
Draycen Hall	1	1	8	1	3	0	8	Stanley Berryhill III	3	1	3	0)	0	3
Stacy Chukwumezie	1	0	0	C)	0	0	Drake Anderson	1	0	0	C)	0	0
Punting	No.	Yds	Avg	Lor	ng	In20	ТВ	Punting	No.	Yds	Avg	Lon	ng	In20	TE
Derek Arnson	2	99	49.5	54	Ļ	1	0	Kyle Ostendorp	1	48	48.0	48	}	1	0
Punt Returns	No.		Yards	-	TD	L	.ong	Punt Returns	No.		Yards	-	TD	L	Long
							<u> </u>	Stanley Berryhill III	1		11		0		11
Kick Returns	No.		Yards	-	TD	L	.ong	Kick Returns	No.		Yards	-	TD	L	Long
Coleman Owen	1		25		0		25								
Tackles	UA-	Α	Total		Sacks		TFL	Tackles	U	A-A	Total		Sacks	3	TFL
Morgan Vest	2-2		4		0.0		1.0	Jaxen Turner	-	3-0	3		0.0		0.0
Brenndan Johnson	1-1		2		0.0		0.0	Christian Roland-Wallac		2-0	2		0.0		1.0
	1-1		2		0.0		1.0	Gunner Maldonado		_ 0 2-0	2		0.0		0.0
Harrison Beemiller			-		0.0								0.0		
Harrison Beemiller Malik Johnson	1-1		2		0.0		1.0	Kyon Barrs		2-0	2		0.0		0.0



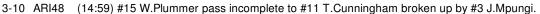
R14

X15

P16

R17

4th Quarter



4-10 ARI48 (14:53) #19 K.Ostendorp punt 52 yards to the NAU00, Touchback. 3 plays, 0 yards, 00:26

Northern Arizona drive starts at 14:47

1-10 NAU20 (14:46) #22 K.Daniels rush for 1 yard loss to the NAU19 (#24 T.Hayward).

2-11 NAU19 (14:08) #15 R.Martinez pass complete to #85 M.Kempton for 7 yards to the NAU26 (#4 C.Roland-Wallace).

3-4 NAU26 (13:25) #15 R.Martinez pass incomplete to #22 K.Daniels.

4-4 NAU26 (13:20) #19 D.Arnson punt 51 yards to the ARI23 #1 S.Berryhill III return 5 yards to the ARI28 (#3 J.Glaspie).

Arizona drive starts at 13:12

1-10 ARI28 (13:11) #1 S.Berryhill III rush for 14 yards gain to the ARI42 (#15 D.Ingram), 1ST DOWN. R13 1-10 ARI42 (12:59) #15 W.Plummer pass intercepted by #15 D.Ingram at NAU40 #15 D.Ingram return 0 yards to the NAU40, End Of Play. 2 plays, 14 yards, 00:19

3 plays, 6 yards, 01:35

Northern Arizona drive starts at 12:53

nonne			
1-10 N	VAU40	(12:51) #26 D.Hall rush for 2 yards loss to the NAU38 (#12 J.Brown).	
2-12 N	VAU38	(12:16) #15 R.Martinez pass complete to #26 D.Hall for 14 yards to the ARI48 (#8 A.Pandy), 1ST DOWN.	P10
1-10 A	ARI48	(11:50) #15 R.Martinez rush for 1 yard loss to the ARI49 (#5 C.Young).	
2-11 A	RI49	(11:14) #22 K.Daniels rush for 2 yards gain to the ARI47 (#97 L.Tatum III; #8 A.Pandy).	
3-9 A	RI47	(10:34) #15 R.Martinez rush for 11 yards gain to the ARI36, End Of Play, 1ST DOWN.	R11
1-10 A	RI36	(10:05) #15 R.Martinez rush for 1 yard gain to the ARI35 (#97 L.Tatum III).	
2-9 A	ARI35	(09:34) #22 K.Daniels rush for 0 yards to the ARI35 (#8 A.Pandy).	
3-9 A	ARI35	(08:52) #22 K.Daniels rush for 14 yards gain to the ARI21 (#3 J.Young), 1ST DOWN, PENALTY ARI UNS:	RX13
		Unsportsmanlike Conduct (#4 C.Roland-Wallace) 10 yards from ARI21 to ARI11, 1ST DOWN.	
1-10 A	RI11	(08:33) #22 K.Daniels rush for 2 yards gain to the ARI09 (#92 K.Barrs; #2 I.Rutherford).	
2-8 A	ARI09	(07:58) #15 R.Martinez pass complete to #10 H.Johnson for 9 yards to the ARI00 TOUCHDOWN, clock 07:53, 1ST	P14
		DOWN.	
A	ARI03	#41 L.Aguilar kick attempt good.	

Northern Arizona 21, Arizona 13.

10 plays, 60 yards, 05:00

- #41 L.Aguilar kickoff 63 yards to the ARI02, out of bounds. Arizona drive starts at 07:53 1-10 ARI35 (07:52) #4 J.McCloud sacked for loss of 10 yards to the ARI25 (#1 C.Taylor). (07:24) #4 J.McCloud pass incomplete to #11 T.Cunningham broken up by #3 J.Mpungi. 2-20 ARI25 3-20 ARI25 (07:18) #4 J.McCloud pass complete to #1 S.Berryhill III for 16 yards to the ARI41 (#38 M.Johnson). 4-4 ARI41 PENALTY ARI Delay Of Game 5 yards from ARI41 to ARI36. NO PLAY. ARI36 (06:21) #19 K.Ostendorp punt 46 yards to the NAU18, out of bounds. 4-9 3 plays, 1 yards, 01:36 Northern Arizona drive starts at 06:17 1-10 NAU18 (06:16) #22 K.Daniels rush for 0 yards to the NAU18, End Of Play. 2-10 NAU18 (05:34) #22 K.Daniels rush for 1 yard gain to the NAU19 (#24 T.Hayward). (04:49) Timeout by NAU. 3-9 NAU19 (04:48) #22 K.Daniels rush for 4 yards gain to the NAU23 (#4 C.Roland-Wallace; #5 C.Young). (04:42) Timeout by ARI. NAU23 (04:40) #19 D.Arnson punt 62 yards to the ARI15. 4-5 3 plays, 5 yards, 01:47 Arizona drive starts at 04:30 1-10 ARI15 (04:28) #8 D.Anderson rush for 12 yards gain to the ARI27 (#33 T.Vance), 1ST DOWN. (04:04) #4 J.McCloud pass incomplete to #1 S.Berryhill III PENALTY NAU Pass Interference (#15 D.Ingram) 15 yards from 1-10 ARI27 ARI27 to ARI42, 1ST DOWN. NO PLAY. (03:58) #4 J.McCloud pass complete to #1 S.Berryhill III for 14 yards to the NAU44 (#15 D.Ingram), 1ST DOWN. 1-10 ARI42 1-10 NAU44 (03:38) #4 J.McCloud pass complete to #8 D.Anderson for 9 yards to the NAU35 (#7 M.Vest). (03:11) #8 D.Anderson rush for 8 yards gain to the NAU27 (#1 C.Taylor), 1ST DOWN. NAU35 2-1
- 1-10 NAU27 (02:55) #4 J.McCloud pass complete to #5 B.Casteel for 12 yards to the NAU15 (#11 H.Beemiller), 1ST DOWN.
 1-10 NAU15 (02:36) #4 J.McCloud pass complete to #1 S.Berryhill III for 12 yards to the NAU03 (#4 B.Johnson), 1ST DOWN.
 1-G NAU03 (02:20) #4 J.McCloud pass complete to #2 B.Curry for 3 yards to the NAU00 TOUCHDOWN, clock 02:16.
 - (02:16) Timeout by ARI. (02:16) Timeout by NAU.

NAU03 #4 J.McCloud pass attempt Failed.

Northern Arizona 21, Arizona 19.

7 plays, 85 yards, 02:14

Summary	Score	Poss	R	Р	Х	Т	3rd	4td	Rushing	Passing	Penalties
		Time		1st D	owns		Conve	ersions			
				5	plays, 1	2 yards	, 02:13				
3-14 ARI40	Kneel down by #15 R.	Martinez	at ARI4								
2-12 ARI38	Kneel down by #15 R.										
1-10 ARI36	Kneel down by #15 R.								0,,		
2-5 ARI49	(02:10) #22 K.Daniels	rush for 1	13 yards	s gain to	the ARI	36 (#24	T.Haywar	d; #5 C.Yo	ung), 1ST DOW	/N.	R15
	(02:11) Timeout by Al	RI.		0		,					
1-10 NAU46	(02:15) #22 K.Daniels	rush for 5	5 yards	gain to t	he ARI4	9 (#2 1.1	Rutherford).			
Northern Aria	zona drive starts at 02	2:16									
	#43 L.Havrisik onside) yards t	o the N/	4045 fai	r catch i	by #3 J.Gla	aspie at NA	VU46.		

POWERED BY genius sports

Play By Play report Northern Arizona vs	Arizo	na (Sep 18	3, 2021)							Site: T Stadium: A	e: Sep 18, 2021 ucson, Arizona rizona Stadium endance: 33481
Northern Arizona	7	10:35	3	2	1	6	2-5	0-0	17-43	3-4-0-30	1-15
Arizona	6	04:22	3	3	1	7	0-2	0-0	4-24	6-9-1-66	2-15





7-6

FOURTH QUARTER								Ν	IAU				AR	I	
Score									7				6		
FIRST DOWNS									6				7		
RUSHES-YARDS (NE	T)							1	7-43				4-2-	4	
PASSING YDS (NET)									30				66		
Passes Cmp-Att-Int								3	-4-0				6-9-	1	
TOTAL OFFENSE PL	AYS-YAR	DS						2	1-73				13-9	0	
Fumble Returns-Yards									0-0				0-0)	
Punt Returns-Yards								(0-0				1-5	5	
Kickoff Returns-Yards									0-0				0-0)	
Interception Returns-Y	ards								1-0				0-0)	
Punts (Number-Avg)								2-	56.5				2-49	.0	
Fumbles-Lost								(0-0				0-0)	
Penalties-Yards								1	-15				2-1	5	
Possession Time								10	0:35				04:2	22	
Third-Down Conversion	ns							2	of 5				0 of	2	
Fourth-Down Conversion	ons							0	of 0				0 of	0	
Red-Zone Scores-Cha	nces								1-1				1-1		
	NORTH	IERN	ARIZOI	NA						ARIZ	ONA				
Rushing	No.	Gain	Loss	Net	TD	Lg	Avg	Rushing	No.	Gain	Loss	Net	TD	Lg	Avg
Kevin Daniels	10	41	1	40	0	14	4.0	Drake Anderson	2	20	0	20	0	12	10.0
RJ Martinez	3	12	1	11	0	11	3.7	Stanley Berryhill III	1	14	0	14	0	14	14.(
Draycen Hall	1	0	2	-2	0	0	-2.0	Jordan McCloud	1	0	10	-10	0	0	-10.0
TEAM	3	0	6	-6	0	0	-2.0								
Passing	C-A-I	Y	′ds T	D	Long	g	Sack	Passing	C-A-	I Y	′ds	TD	Lon	g	Sack
RJ Martinez	3-4-0	;	30	1	14		0	Jordan McCloud	6-7-0)	66	1	16		1
								Will Plummer	0-2-1		0	0	0		0
Receiving	TAR	No.	Yards	YA	AC	TD	Long	Receiving	TAR	No.	Yard	s ۱	AC	TD	Long
Draycen Hall	1	1	14	1	1	0	14	Stanley Berryhill III	3	3	42		29	0	16
Hendrix Johnson	1	1	9	()	1	9	BJ Casteel	2	1	12		5	0	12
Matthew Kempton	1	1	7	7	7	0	7	Drake Anderson	1	1	9		6	0	9
Kevin Daniels	1	0	0	()	0	0	Boobie Curry	1	1	3		0	1	3
Punting	No.	Yds	Avg	Lor	ng	In20	тв	Punting	No.	Yds	Avg	L	ong	In20	тв
Derek Arnson	2	113	56.5	62	•	1	0	Kyle Ostendorp	2	98	49.0		52	1	1
Punt Returns	No.		Yards		TD	L	ong	Punt Returns	No.		Yards		TD	1	Long
						-	g	Stanley Berryhill III	1		5		0		5
Kick Returns	No.		Yards		TD	I	ong	Kick Returns	No.		Yards		TD		Long
Tackles	UA-A		Total		Sacks		TFL	Tackles		A-A	Tota	1	Sack		TFL
Carson Taylor	2-0		2		1.0		1.0	Anthony Pandy		2-1	3		0.0	-	0.0
Devontae Ingram	2-0		2		0.0		0.0	Christian Young		1-2	3		0.0		1.0
Brenndan Johnson	1-0		1		0.0		0.0	Treshaun Hayward		2-1	3		0.0		1.0
Harrison Beemiller	1-0		1		0.0		0.0	Christian Roland-Walla		1-1	2		0.0		0.0
Qtr Time Scoring F					0.0		0.0	onnotian rioland-Walla	.00		2		0.0		0.0 V-Н
WHITTING SCOTTING F	- IdV														V-I
4th 07:53 NAU - #10	-	on ()	d page fre	m #1 F	D M-	dina-	(#11] ^~	lor kick) 10 60 05:00							7-(

4th 02:16 ARI - #2 B.Curry 3 yd pass from #4 J.McCloud (#5 B.Casteel pass from #4 J.McCloud failed), 7-85, 02:14

