

SCORE BY QUARTERS

Team	1st	2nd	3rd	4th	Total
Troy	0	3	7	6	16
ULM	7	3	10	9	29

SCORING SUMMARY

Qtr	Time	Scoring Play	V-H
1st	08:03	ULM - #7 Z.Jackson 23 yd pass from #4 R.Rodriguez (#31 C.Sutherland kick), 8-83, 03:55	0-7
2nd	10:14	ULM - #31 C.Sutherland 26 yd FG, 9-43, 04:41	0-10
2nd	01:31	TRY - #13 B.Buce 32 yd FG, 4-7, 02:13	3-10
3rd	11:56	ULM - #1 A.Henry 40 yd rush (#31 C.Sutherland kick), 8-75, 03:04	3-17
3rd	08:57	TRY - #10 L.Whittemore 49 yd pass from #7 T.Powell (#13 B.Buce kick), 7-77, 02:56	10-17
3rd	05:19	ULM - #31 C.Sutherland 32 yd FG, 8-60, 03:38	10-20
4th	13:52	ULM - #44 T.Shelby SAFETY, 00:44	10-22
4th	09:40	ULM - #12 J.Williams 96 yd interception return (#31 C.Sutherland kick), 01:46	10-29
4th	00:36	TRY - #1 J.Woods 4 yd pass from #7 T.Powell (#5 J.Barber pass from #7 T.Powell failed), 11-80, 02:45	16-29

TIME DETAILS

Kickoff time: 07:05 PM End of Game: 10:22 PM Total elapsed: 03:17

OFFICIALS

Referee: Jeremy Parker Umpire: Ryan Aulds Linesman: Mike Boles Line judge: Chris Snuggs Back judge: Lance Bobbitt Field judge: Barry Blackwell Side judge: Keythric Merriweather Center judge: William Bonet Replay Official: John Allmond

WEATHER

Weather: Sunny 78 F Wind: North East 0 mph





Field Goals

Points off Turnover

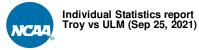
2-2

7

FULL GAME	TRY	ULM
FIRST DOWNS	18	15
Rushing	4	5
Passing	14	7
Penalty	0	3
NET YARDS RUSHING	67	122
Rushing Attempts	23	41
Average Per Rush	2.9	3.0
Rushing Touchdowns	0	1
Yards Gained Rushing	92	166
Yards Lost Rushing	25	44
NET YARDS PASSING	311	168
Completions-Attempts-Int	35-49-1	11-19-0
Average Per Attempt	6.3	8.8
Average Per Completion	8.9	15.3
Passing Touchdowns	2	1
TOTAL OFFENSE YARDS	378	290
Total offense plays	72	60
Average Gain Per Play	5.2	4.8
Fumbles: Number-Lost	0-0	3-1
Penalties: Number-Yards	10-90	7-50
PUNTS-YARDS	7-292	7-320
Average Yards Per Punt	41.7	45.7
Net Yards Per Punt	36.9	39.9
Inside 20	0	2
50+ Yards	1	2
Touchbacks	1	- 1
Fair catch	4	2
KICKOFF-YARDS	4-257	6-382
Average Yards Per Kickoff	64.2	63.7
Net Yards Per Kickoff	43	41.5
Touchbacks	1	2
Fair Catch Yards	46	44
Punt returns: Number-Yards-TD	3-21-0	2-14-0
Average Per Return	7.0	7.0
Kickoff returns: Number-Yds-TD	2-39-0	1-14-0
Average Per Return	19.5	14.0
0	0-0-0	1-96-1
nterceptions: Number-Yds-TD		
Fumble Returns: Number-Yds-TD	0-0-0	0-0-0
Miscellaneous Yards	0	0
Possession Time	31:32	28:28
1st Quarter	09:04	05:56
2nd Quarter	08:06	06:54
3rd Quarter	06:07	08:53
4th Quarter	08:15	06:45
Third-Down Conversions	5-15	2-12
Fourth-Down Conversions	0-1	1-1
Red-Zone Scores-Chances	2-3	2-2
Touchdowns	2-3	0-2
Field goals	1-3	2-2
Sacks By: Number-Yards	2-9	3-23
PAT Kicks	1-1	3-3



1-1 3



FULL GAME

RUSHING	No.	Gain	Loss	Net	TD	Lg	Avg
Kimani Vidal	12	60	0	60	0	12	5.0
Jamontez Woods	2	18	0	18	0	15	9.0
B.J. Smith	4	7	2	5	0	3	1.2
Taylor Powell	5	7	23	-16	0	5	-3.2
Totals:	23	92	25	67	0	15	2.9

PASSING			C-A	-I	Yds	Т	D	Lo	ong	S	ack
Taylor Powell			35-4	9-1	311	2	2		49		3
	Tot	als:	35-4	9-1	311	1	2	4	49		3
			_	•							
RECEIVING			TAR	No.	Yard	s	YA	C	TD	L	ong
Jabre Barber			13	9	58		1	0	0		10
Reggie Todd			7	6	83		2	3	0		29
Tez Johnson			7	6	27		1	7	0		17
B.J. Smith			5	5	34		2	3	0		14
Jamontez Woods			6	4	15		1	7	1		6
Luke Whittemore			6	2	72		4	2	1		49
Deshon Stoudemire			4	2	18		1	0	0		11
AJ Lewis			1	1	4		C)	0		4
	Tot	als:	49	35	311		14	2	2		49
PUNTING			No.	Yds	Avg		Lor	ng	In20	Ď	тв
Luke Magliozzi			7	292	41.7	'	5	1	0		1
	Tot	als:	7	292	41.7	,	5	1	0		1
RETURNS		Pun	t		Kicko	ff			Inter	ce	ot
	No	Yds	s Lg	No	Yds	L	.g	No	o Yo	ls	Lg
Tez Johnson	3	21	8	0	0	(0	0	C)	0
Markeis Colvin	0	0	0	2	39	2	21	0	C)	0
Totals:	3	21	8	2	39	2	21	0	0	(0
FIELD GOALS			Qtr	٦	ime		Dist		R	esi	ılt
Brooks Buce		2nd	C	1:31		32	2	G	00	D	
KICKOFFS			No.	Va	rds	,	١va		тв		ов

KICKOFFS	NO.	Yard	s /	Avg	IR	OB
Brooks Buce	4	257	6	64.2	1	0
ALL-PURPOSE	Rush	Rcv	KR	PR	IR	Total
Reggie Todd	0	83	0	0	0	83
Luke Whittemore	0	72	0	0	0	72
Kimani Vidal	60	0	0	0	0	60
Jabre Barber	0	58	0	0	0	58

FUMBLES

Troy - None ULM - Rhett Rodriguez 1-0, Chandler Rogers 1-1, TEAM 1-0

ULM

RUSHING			No.	Gai	n	Loss	Ne	ət	тс) Lį	g	Avg
Andrew Henry			19	11	1	3	10)8	1	4	0	5.7
Chandler Rogers			8	34	ŀ	4	3	0	0	1	1	3.8
Malik Jackson			2	7		1	6	5	0	7	,	3.0
Abraham Alce			3	3		1	2	2	0	3	3	0.7
Kadyn Roach			1	1		0	1		0	1		1.0
TEAM			2	0		12	-1	2	0	C)	-6.0
Rhett Rodriguez			6	10)	23	-1	3	0	З	3	-2.2
	Tota	ls:	41	16	6	44	12	22	1	4	0	3.0
PASSING			С	-A-I		Yds	Т	D	Lo	ong	S	ack
Rhett Rodriguez			10	-16-0)	131	1		3	31		1
Chandler Rogers			1	-3-0		37	0)	3	37		1
	Tot	als:	11	-19-0)	168	1			37		2
RECEIVING			TA	RN	lo.	Yard	s	YA	C	TD	L	ong
Zach Jackson			6		4	80		4	ŀ	1		31
Jared Sparks			4		3	63		1	2	0		37
Andrew Henry			3		2	12		1	9	0		10
Jevin Frett			1		1	8		1		0		8
Kadyn Roach			1		1	5		6	6	0		5
Fred Lloyd Jr.			1		0	0		C)	0		0
Dariyan Wiley			2		0	0		C)	0		0
Boogie Knight			1		0	0		C)	0		0
	Tot	als:	19	-	11	168		4	2	1		37
PUNTING			No	. Y	ds	Avg	L	_or	ng	In2	0	тв
Devyn McCormick			7	3	20	45.7		55	5	2		1
	Tot	als:	7	3	20	45.7		55	5	2		1
RETURNS		Pur	nt		I	Kicko	ff			Inter	ce	pt
	No	Yd	s L	g I	No	Yds	L	g	No	Yo	ls	Lg
Boogie Knight	2	14	. 9)	1	14	1.	4	0	()	0
Ja'Cquez Williams	0	0	C)	0	0	C)	1	9	6	96
Totals:	2	14	9)	1	14	1		1	9	6	96
FIELD GOALS			Q	tr	Т	ïme		Dis	st	R	esı	ult
Calum Sutherland			2r	nd	1	0:14		26	6	G	00	DD
Calum Sutherland			Зr	d	0	5:19		32	2	G	00	D
KICKOFFS			No		Ya	rds	Α	vg		ΤВ		ОВ
Calum Sutherland			6		3	82	6	3.7		2		0
ALL-PURPOSE			Ru	sh	Rc	v Kl	2	PF	2	IR	Т	otal
Andrew Henry			10	8	12	2 0		0		0	1	120
Ja'Cquez Williams			C)	0	0		0		96		96
Zach Jackson			C)	80	0 0		0		0		80





FULL GAME

#	Name	Solo	Ast	Total	Sacks-Yds	TFL-Yds	FF	FR-Yds	Int-Yds	BrUp	Blks	QBH
2	Carlton Martial	5	7	12	0.0-0	1.0-2	1	0-0	0-0	0	0	2
41	Javon Solomon	4	3	7	2.0-9	3.5-14	0	1-0	0-0	0	0	0
10	Jayden McDonald	0	6	6	0.0-0	1.0-0	0	0-0	0-0	0	0	0
22	Kyle Nixon	2	3	5	0.0-0	1.0-1	0	0-0	0-0	0	0	0
8	TJ Harris	1	4	5	0.0-0	0.0-0	0	0-0	0-0	0	0	0
1	Elijah Culp	2	2	4	0.0-0	0.0-0	0	0-0	0-0	0	0	0
5	Will Choloh	2	2	4	0.0-0	1.0-1	0	0-0	0-0	0	0	0
7	KJ Robertson	1	3	4	0.0-0	0.0-0	0	0-0	0-0	1	0	0
30	John Hines	1	2	3	0.0-0	0.0-0	0	0-0	0-0	0	0	0
90	Elgin Griffin	1	2	3	0.0-0	0.0-0	0	0-0	0-0	0	0	0
15	Jordan Anthony	0	3	3	0.0-0	0.0-0	0	0-0	0-0	0	0	0
99	Cherokee Glasgow	0	3	3	0.0-0	0.0-0	0	0-0	0-0	0	0	0
4	Craig Slocum	1	1	2	0.0-0	0.5-1	0	0-0	0-0	0	0	0
12	Markeis Colvin	1	1	2	0.0-0	0.0-0	0	0-0	0-0	0	0	0
13	Zion Williams	0	2	2	0.0-0	0.0-0	0	0-0	0-0	0	0	0
35	Navy Harris	1	0	1	0.0-0	0.0-0	0	0-0	0-0	0	0	0
18	Reddy Steward	1	0	1	0.0-0	0.0-0	0	0-0	0-0	0	0	0
6	Taiyon Palmer	0	1	1	0.0-0	0.0-0	0	0-0	0-0	1	0	0
98	T.J. Jackson	0	1	1	0.0-0	0.0-0	0	0-0	0-0	0	0	0
28	Charles Strong	0	1	1	0.0-0	0.0-0	0	0-0	0-0	0	0	0
23	Keyshawn Swanson	0	1	1	0.0-0	0.0-0	0	0-0	0-0	0	0	0
	Tot	als 23	48	71	2.0-9	8.0-19	1	1-0	0-0	2	0	2

ULM

#	Name		Solo	Ast	Total	Sacks-Yds	TFL-Yds	FF	FR-Yds	Int-Yds	BrUp	Blks	QBH
22	Adam Sparks		4	6	10	0.0-0	0.0-0	0	0-0	0-0	1	0	0
10	Traveion Webster		3	6	9	0.5-5	0.5-5	0	0-0	0-0	0	0	0
32	Quae Drake		2	6	8	0.0-0	0.0-0	0	0-0	0-0	1	0	0
2	Jabari Johnson		5	1	6	0.0-0	0.0-0	0	0-0	0-0	0	0	0
7	Keyshawn Johnson		2	4	6	1.0-7	2.0-9	0	0-0	0-0	0	0	0
44	Ty Shelby		3	1	4	1.0-7	1.5-8	0	0-0	0-0	0	0	1
9	Zack Woodard		3	1	4	0.0-0	0.0-0	0	0-0	0-0	0	0	0
4	Nick Roberts		2	2	4	0.0-0	0.0-0	0	0-0	0-0	0	0	0
6	Keilos Swinney		2	2	4	0.0-0	0.0-0	0	0-0	0-0	1	0	0
21	Mark Williams		2	1	3	0.0-0	0.0-0	0	0-0	0-0	0	0	0
26	Tre Odom		1	2	3	0.0-0	0.0-0	0	0-0	0-0	0	0	0
0	Josh Newton		0	3	3	0.0-0	0.0-0	0	0-0	0-0	0	0	0
52	Tralon Thomas		2	0	2	0.0-0	0.0-0	0	0-0	0-0	0	0	0
69	Quincy Ledet		1	1	2	0.0-0	0.0-0	0	0-0	0-0	0	0	0
23	Tavier Williams		1	1	2	0.0-0	0.0-0	0	0-0	0-0	0	0	0
91	Caleb Thomas		0	2	2	0.5-4	0.5-4	0	0-0	0-0	0	0	0
90	Sir'Darrius Ellis		0	2	2	0.0-0	0.5-1	0	0-0	0-0	0	0	0
15	Austin Hawley		0	2	2	0.0-0	0.0-0	0	0-0	0-0	0	0	0
94	Seth Mason		1	0	1	0.0-0	0.0-0	0	0-0	0-0	0	0	1
20	Jordyn Riley		1	0	1	0.0-0	0.0-0	0	0-0	0-0	0	0	0
19	Lucius Tillery		0	1	1	0.0-0	0.0-0	0	0-0	0-0	0	0	0
1	Andrew Henry		0	1	1	0.0-0	0.0-0	0	0-0	0-0	0	0	0
12	Ja'Cquez Williams		0	1	1	0.0-0	0.0-0	0	0-0	1-96	0	0	0
1	Tyler Glass		0	0	0	0.0-0	0.0-0	0	0-0	0-0	1	0	0
8	Myles Cole		0	0	0	0.0-0	0.0-0	0	0-0	0-0	0	0	1
		Totals	35	46	81	3.0-23	5.0-27	0	0-0	1-96	4	0	3





TROY

			Drive Sta	rted			Dri	ve Ended		Consu	umed
Team	Qtr	Spot	Time	Obtained	1	Spot	Time		How lost	PI - Yds	TOP
TRY	1st	TRY25	15:00	Kickoff		ULM45	11:58		Punt	8 - 30	03:02
TRY		TRY25	08:03	Kickoff		TRY46	04:26		Punt	6 - 21	03:37
TRY		TRY35	02:25	Punt		ULM48	14:55		Downs	5 - 17	02:30
TRY	2nd	TRY18	10:09	Kickoff		TRY21	08:34		Punt	3 - 3	01:35
TRY		TRY13	07:43	Punt		TRY29	04:16		Punt	6 - 16	03:27
TRY		ULM22	03:44	Fumble		ULM15	01:31	*F	FIELD GOAL	4 - 7	02:13
TRY		TRY32	00:41	Punt		TRY39	00:00		End of half	3 - 7	00:41
TRY	3rd	TRY23	11:53	Kickoff		ULM00	08:57	*T	OUCHDOWN	7 - 77	02:56
TRY		TRY25	05:19	Kickoff		TRY31	03:50		Punt	3 - 6	01:29
TRY		TRY20	02:13	Punt		TRY26	00:34		Punt	3 - 6	01:39
TRY	4th	TRY04	14:36	Punt		TRY00	13:52		*SAFETY	24	00:44
TRY		TRY39	11:26	Punt		ULM06	09:40		nterception	6 - 55	01:46
TRY		TRY25	09:40	Kickoff		TRY23	06:40		Punt	6 - 12	03:00
TRY		TRY20	03:21	Punt		ULM00	00:36	*Т	OUCHDOWN	11 - 80	02:45
Troy				Q1	Q2		Q3	Q4	H1	H2	Total
Time of po	ssession			09:04	08:06	0	6:07	08:15	17:10	14:22	31:32
3rd down c	conversions			2-5	1-5		2-4	0-1	3-10	2-5	5-15
Average fi	eld position			TRY28	TRY35	TF	RY23	TRY22	TRY32	TRY22	TRY27
4th down c	conversions			0-1	0-0		0-0	0-0	0-1	0-0	0-1

ULM

			Drive Starte	d		Dr	ive Ended		Consu	Imed
Team	Qtr	Spot	Time	Obtained	Spot	Time		How lost	PI - Yds	TOP
ULM	1st	ULM20	11:58	Punt	TRY00	08:03	*	TOUCHDOWN	8 - 83	03:55
ULM		ULM20	04:26	Punt	ULM29	02:25		Punt	3 - 9	02:01
ULM	2nd	ULM48	14:55	Downs	TRY09	10:14		*FIELD GOAL	9 - 43	04:41
ULM		ULM43	08:34	Punt	TRY49	07:43		Punt	3 - 8	00:51
ULM		ULM30	04:16	Punt	ULM22	03:44		Fumble	28	00:32
ULM		ULM25	01:31	Kickoff	ULM34	00:41		Punt	3 - 9	00:50
ULM	3rd	ULM25	15:00	Kickoff	TRY00	11:56	*	TOUCHDOWN	8 - 75	03:04
ULM		ULM25	08:57	Kickoff	TRY15	05:19		*FIELD GOAL	8 - 60	03:38
ULM		ULM23	03:50	Punt	ULM34	02:13		Punt	5 - 11	01:37
ULM		ULM40	00:34	Punt	ULM41	14:36		Punt	3 - 1	00:58
ULM	4th	ULM18	13:44	Kickoff	ULM16	11:26		Punt	32	02:18
ULM		ULM35	06:40	Punt	TRY47	03:21		Punt	6 - 8	03:19
ULM		ULM41	00:35	Kickoff	ULM39	00:00		End of half	12	00:35
ULM			G	1 (Q2	Q3	Q4	H1	H2	Total
Time of pos	ssession		05	56 06	6:54	08:53	06:45	12:50	15:38	28:28
3rd down c	onversions		1-	-3 ()-3	0-4	1-3	1-6	1-7	2-13
Average fie	eld position		ULN	/120 UL	.M37	ULM28	ULM31	ULM31	ULM30	ULM30
4th down c	onversions		0-	0 0)-0	1-1	0-0	0-0	1-1	1-1





			Drive Start	ed		Drive I	Ended	Consu	ned
Team	Qtr	Spot	Time	Obtained	Spot	Time	How lost	PI - Yds	TOP
TRY	1st	TRY25	15:00	Kickoff	ULM45	11:58	Punt	8 - 30	03:02
ULM		ULM20	11:58	Punt	TRY00	08:03	*TOUCHDOWN	8 - 83	03:55
TRY		TRY25	08:03	Kickoff	TRY46	04:26	Punt	6 - 21	03:37
ULM		ULM20	04:26	Punt	ULM29	02:25	Punt	3 - 9	02:01
TRY		TRY35	02:25	Punt	ULM48	14:55	Downs	5 - 17	02:30
ULM	2nd	ULM48	14:55	Downs	TRY09	10:14	*FIELD GOAL	9 - 43	04:41
TRY		TRY18	10:09	Kickoff	TRY21	08:34	Punt	3 - 3	01:35
ULM		ULM43	08:34	Punt	TRY49	07:43	Punt	3 - 8	00:51
TRY		TRY13	07:43	Punt	TRY29	04:16	Punt	6 - 16	03:27
ULM		ULM30	04:16	Punt	ULM22	03:44	Fumble	28	00:32
TRY		ULM22	03:44	Fumble	ULM15	01:31	*FIELD GOAL	4 - 7	02:13
ULM		ULM25	01:31	Kickoff	ULM34	00:41	Punt	3 - 9	00:50
TRY		TRY32	00:41	Punt	TRY39	00:00	End of half	3 - 7	00:41
ULM	3rd	ULM25	15:00	Kickoff	TRY00	11:56	*TOUCHDOWN	8 - 75	03:04
TRY		TRY23	11:53	Kickoff	ULM00	08:57	*TOUCHDOWN	7 - 77	02:56
ULM		ULM25	08:57	Kickoff	TRY15	05:19	*FIELD GOAL	8 - 60	03:38
TRY		TRY25	05:19	Kickoff	TRY31	03:50	Punt	3 - 6	01:29
ULM		ULM23	03:50	Punt	ULM34	02:13	Punt	5 - 11	01:37
TRY		TRY20	02:13	Punt	TRY26	00:34	Punt	3 - 6	01:39
ULM		ULM40	00:34	Punt	ULM41	14:36	Punt	3 - 1	00:58
TRY	4th	TRY04	14:36	Punt	TRY00	13:52	*SAFETY	24	00:44
ULM		ULM18	13:44	Kickoff	ULM16	11:26	Punt	32	02:18
TRY		TRY39	11:26	Punt	ULM06	09:40	Interception	6 - 55	01:46
TRY		TRY25	09:40	Kickoff	TRY23	06:40	Punt	6 - 12	03:00
ULM		ULM35	06:40	Punt	TRY47	03:21	Punt	6 - 8	03:19
TRY		TRY20	03:21	Punt	ULM00	00:36	*TOUCHDOWN	11 - 80	02:45
ULM		ULM41	00:35	Kickoff	ULM39	00:00	End of half	12	00:35
ULM		ULM41	00:35	Kickoff	ULM39	00:00	End of half	12	C





TROY			ULM		
Pos	##	OFFENSE	Pos	##	OFFENSE
RB	0	Vidal, Kimani	RB	1	Henry, Andrew
WR	2	Todd, Reggie	QB	4	Rodriguez, Rhett
WR	5	Barber, Jabre	WR	5	Frett, Jevin
QB	7	Powell, Taylor	WR	7	Jackson, Zach
WR	10	Whittemore, Luke	WR	8	Sparks, Jared
WR	15	Johnson, Tez	WR	17	Knight, Boogie
OL	55	Andrews, Jake	OC	59	Cutler, Victor
OL	64	Butler, Deandre	OG	66	Dunn, Peyton
OL	65	Bradshaw, Dylan	ОТ	67	Lewis, Keydrell
OL	67	Betts, Grant	OT	73	Davis, Aries
OL	79	Stidham, Austin	ОТ	77	Tyler, Willie
Pos	##	DEFENSE	Pos	##	DEFENSE
CB	1	Culp, Elijah	S	6	Swinney, Keilos
LB	2	Martial, Carlton	LB	9	Woodard, Zack
ТК	5	Choloh, Will	LB	10	Webster, Traveion
LB	7	Robertson, KJ	CB	21	Williams, Mark
S	8	Harris, TJ	CB	22	Sparks, Adam
CB	18	Steward, Reddy	S	23	Williams, Tavier
S	22	Nixon, Kyle	S	26	Odom, Tre
DE	30	Hines, John	LB	32	Drake, Quae
S	31	Pettus, Dell	DE	44	Shelby, Ty
DE	4.4	Solomon Joyon	ТК	91	Thomas, Caleb
DE	41	Solomon, Javon		51	momuo, ouico

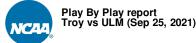
Troy

1-Woods, Jamontez, 3-Smith, B.J., 4-Slocum, Craig, 6-Palmer, Taiyon, 6-Coale, Kyle, 8-Brown, Demontrez, 10-McDonald, Jayden, 11-Stoudemire, Deshon, 11-Fletcher, O'shai, 12-Colvin, Markeis, 13-Williams, Zion, 13-Buce, Brooks, 14-Ransaw, Caleb, 14-Lacey, Orlando, 15-Anthony, Jordan, 16-Barrett, Devan, 19-Starling, Darrell, 20-Weeks, Brooks, 20-Billingsley, DK, 23-Swanson, Keyshawn, 28-Strong, Charles, 35-Harris, Navy, 44-Magliozzi, Luke, 47-Reaves, Devon, 51-Little, Chase, 53-Hudson, Bubba, 63-Burt, Carson, 70-Burnsed, Tyler, 74-Kaye, Cameron, 75-Biggs, Kannon, 84-Lewis, AJ, 85-Lewis, Deyunkrea, 89-Ollendieck, Clayton, 90-Griffin, Elgin, 97-Pierce, AJ, 98-Jackson, T.J., 99-Glasgow, Cherokee

ULM

0-Newton, Josh, 1-Glass, Tyler, 2-Johnson, Jabari, 2-Jackson, Malik, 4-Roberts, Nick, 6-Rogers, Chandler, 7-Johnson, Keyshawn, 8-Cole, Myles, 12-Williams, Ja'Cquez, 13-Godsey Jr, David, 15-Hawley, Austin, 19-Tillery, Lucius, 20-Riley, Jordyn, 20-Garcia, Brian, 24-Roach, Kadyn, 25-Nettles, Brandon, 27-Norman, Charles, 29-Bloomfield, Jahquan, 31-Sutherland, Calum, 34-McCormick, Devyn, 47-Gardner, Fitzroy, 48-Alce, Abraham, 52-Thomas, Tralon, 57-Hirsch, Garrett, 61-Corley, Trey, 69-Ledet, Quincy, 70-Lodes, Blake, 80-Derrick, Will, 81-Carroll, Jordan, 82-Rasmussen, Zach, 84-Lloyd Jr., Fred, 88-Wiley, Dariyan, 90-Ellis, Sir'Darrius, 99-Lee, Jahaziel





P3

1st Quarter

ULM wins toss and defers; TRY will receive; ULM will defend North end-zone.
#31 C.Sutherland kickoff 65 yards to the TRY00, Touchback.

Troy drive starts at 15:00

1-10 TRY25 #0 K.Vidal rush for 3 yards gain to the TRY28 (#44 T.Shelby).

2-7	TRY28	#7 T.Powell pass incomplete to #10 L.Whittemore.	
3-7	TRY28	#7 T.Powell pass complete to #5 J.Barber for 10 yards to the TRY38 (#9 Z.Woodard), 1ST DOWN.	P1
1-10	TRY38	#0 K.Vidal rush for 3 yards gain to the TRY41 (#9 Z.Woodard).	
2-7	TRY41	#0 K.Vidal rush for 12 yards gain to the ULM47 (#44 T.Shelby), 1ST DOWN.	R2
		#0 K.Vidal rush for 0 yards to the ULM47 (#91 C.Thomas; #0 J.Newton).	
		#7 T.Powell pass complete to #15 T.Johnson for 2 yards to the ULM45 (#26 T.Odom; #32 Q.Drake).	
		#7 T.Powell pass incomplete to #5 J.Barber broken up by #32 Q.Drake.	
4-8	ULM45	#44 L.Magliozzi punt 45 yards to the ULM00, Touchback.	
		8 plays, 30 yards, 03:02	
ULM	drive sta	arts at 11:58	
		(11:58) Timeout.	
1-10	ULM20	#4 R.Rodriguez rush for 3 yards gain to the ULM23 fumbled by #4 R.Rodriguez at ULM24 forced by #2 C.Martial recovered	
o =		by ULM #1 A.Henry at ULM23, End Of Play.	.
		#4 R.Rodriguez pass complete to #7 Z.Jackson for 31 yards to the TRY46, End Of Play, 1ST DOWN.	P1
		#1 A.Henry rush for 3 yards gain to the TRY43 (#2 C.Martial).	
		#1 A.Henry rush for 4 yards gain to the TRY39 (#2 C.Martial).	
		PENALTY ULM False Start (#17 B.Knight) 5 yards from TRY39 to TRY44. NO PLAY.	
3-8	IRY44	#4 R.Rodriguez rush for 3 yards gain to the TRY41, out of bounds PENALTY TRY Personal Foul (#10 J.McDonald) 15 yards	X2
		from TRY41 to TRY26, 1ST DOWN.	
		#48 A.Alce rush for 1 yard loss to the TRY27 (#2 C.Martial; #41 J.Solomon).	
		#1 A.Henry rush for 4 yards gain to the TRY23 (#7 K.Robertson).	D 0
3-7		#4 R.Rodriguez pass complete to #7 Z.Jackson for 23 yards to the TRY00 TOUCHDOWN, clock 08:03, 1ST DOWN.	P3
	TRY03	#31 C.Sutherland kick attempt good.	
		Troy 0, ULM 7.	

8 plays, 83 yards, 03:55

#31 C.Sutherland kickoff 65 yards to the TRY00, Touchback. Troy drive starts at 08:03

- 1-10 TRY25 #7 T.Powell pass incomplete to #1 J.Woods QB hurried by #8 M.Cole.
- 2-10 TRY25 #7 T.Powell rush for 2 yards gain to the TRY27, out of bounds.
- 3-8 TRY27 #7 T.Powell pass complete to #2 R.Todd for 26 yards to the ULM47 (#22 A.Sparks; #26 T.Odom), 1ST DOWN.

1-10 ULM47 #0 K.Vidal rush for 8 yards gain to the ULM39 (#9 Z.Woodard; #21 M.Williams) PENALTY TRY Illegal Formation 5 yards from ULM47 to TRY48. NO PLAY.

- 1-15 TRY48 #0 K.Vidal rush for 6 yards gain to the ULM46 (#32 Q.Drake).
- 2-9 ULM46 #0 K.Vidal rush for 3 yards gain to the ULM43 (#22 A.Sparks; #10 T.Webster) PENALTY TRY Holding (#64 D.Butler) 10 yards from ULM46 to TRY44. NO PLAY.
- 2-19 TRY44 #7 T.Powell pass complete to #5 J.Barber for 7 yards to the ULM49 (#4 N.Roberts).
- 3-12 ULM49 PENALTY TRY False Start (#79 A.Stidham) 5 yards from ULM49 to TRY46. NO PLAY.
- 3-17 TRY46 #7 T.Powell pass incomplete to #1 J.Woods.

4-17 TRY46 #44 L.Magliozzi punt 34 yards to the ULM20 fair catch by #17 B.Knight at ULM20.

6 plays, 21 yards, 03:37

ULM drive starts at 04:26

(04:26) Timeout.

- 1-10 ULM20 #1 A.Henry rush for 1 yard loss to the ULM19 (#4 C.Slocum; #10 J.McDonald).
- 2-11 ULM19 #4 R.Rodriguez pass complete to #5 J.Frett for 8 yards to the ULM27 (#1 E.Culp; #2 C.Martial).
- 3-3 ULM27 #4 R.Rodriguez pass complete to #1 A.Henry for 2 yards to the ULM29 (#35 N.Harris).
- 4-1 ULM29 #34 D.McCormick punt 44 yards to the TRY27 #15 T.Johnson return 8 yards to the TRY35 (#32 Q.Drake; #19 L.Tillery).

3 plays, 9 yards, 02:01

Troy drive starts at 02:25

1-10 TRY35 #7 T.Powell pass complete to #10 L.Whittemore for 23 yards to the ULM42 (#22 A.Sparks), out of bounds, 1ST DOWN. P4

1-10 ULM42 #3 B.Smith rush for 3 yards gain to the ULM39 (#10 T.Webster; #4 N.Roberts).

2-7 ULM39 #7 T.Powell pass complete to #3 B.Smith for 2 yards to the ULM37 (#32 Q.Drake; #21 M.Williams).

3-5 ULM37 #7 T.Powell pass complete to #15 T.Johnson for 2 yards loss to the ULM39 (#7 K.Johnson).

		Time		1st D	owns		Conve	ersions			
Summary	Score	Poss	R	Р	Х	Т	3rd	4td	Rushing	Passing	Penalties
Troy	0	09:04	1	3	0	4	2-5	0-0	7-29	7-11-0-68	4-35
ULŃ	7	05:56	0	2	1	3	1-2	0-0	7-18	4-4-0-64	1-5





0-7

FIRST QUARTER									TRY				ULN	1			
Score									0				7				
FIRST DOWNS									4				3				
RUSHES-YARDS (NE	ET)								7-29				7-18	3			
PASSING YDS (NET))								68					64			
Passes Cmp-Att-Int									7-11-0				4-4-(0			
TOTAL OFFENSE PL	AYS-YA	RDS							18-97				11-8	2			
Fumble Returns-Yards	5								0-0				0-0				
Punt Returns-Yards									1-8				0-0				
Kickoff Returns-Yards	;								0-0				0-0				
Interception Returns-Y	ards								0-0				0-0				
Punts (Number-Avg)								:	2-39.5				1-44.	0			
Fumbles-Lost									0-0				1-0				
Penalties-Yards									4-35				1-5				
Possession Time									09:04				05:5	6			
Third-Down Conversio	ns								2 of 5				1 of	2			
Fourth-Down Conversi	ions								0 of 0				0 of	0			
Red-Zone Scores-Cha	inces								0-0				0-0				
		TR	ΟY							UL	М						
Rushing	No.	Gain	Loss	Net	TD	Lg	Avg	Rushing	No.	Gain	Loss	Net	TD	Lg	Avg		
Kimani Vidal	5	24	0	24	0	12	4.8	Andrew Henry	4	14	1	13	0	4	3.2		
B.J. Smith	1	3	0	3	0	3	3.0	Rhett Rodriguez	2	6	0	6	0	3	3.0		
Taylor Powell	1	2	0	2	0	2	2.0	Abraham Alce	1	0	1	-1	0	0	-1.0		
Passing	C-A-	l	Yds	TD	Long	1	Sack	Passing	C-A-I	۲	′ds 1	D	Lon	g	Sack		
Taylor Powell	7-11-	0	68	0	26		0	Rhett Rodriguez	4-4-0		64	1	31		0		
Receiving	TAR	No.	Yard	s YA		ΓD	Long	Receiving	TAR	No.	Yards	YA	AC	TD	Long		
Jabre Barber	3	2	17	5	5	0	10	Zach Jackson	2	2	54	()	1	31		
Tez Johnson	2	2	0	2	2	0	2	Jevin Frett	1	1	8	1	I	0	8		
Reggie Todd	1	1	26	1	0	0	26	Andrew Henry	1	1	2	ę)	0	2		
Luke Whittemore	2	1	23	1	0	0	23										
Punting	No.	Yds	Avg	Lor	ng	In20	тв	Punting	No.	Yds	Avg	Lor	ng	In20	TB		
Luke Magliozzi	2	79	39.5	45	5	0	1	Devyn McCormick	1	44	44.0	44	1	0	0		
Punt Returns	No.		Yards	•	TD	L	.ong	Punt Returns	No.		Yards		TD	L	.ong		
Tez Johnson	1		8		0		8								-		
Kick Returns	No.		Yards	-	TD	L	.ong	Kick Returns	No.		Yards		TD	L	.ong		
Tackles	UA-/	4	Total	:	Sacks		TFL	Tackles	UA-A	4	Total	:	Sacks	;	TFL		
Carlton Martial	3-2		5		0.0		0.5	Quae Drake	1-3		4		0.0		0.0		
Craig Slocum	0-1		1		0.0		0.5	Adam Sparks	1-1		2		0.0		0.0		
Elijah Culp	0-1		1		0.0		0.0	Nick Roberts	1-1		2		0.0		0.0		
Javon Solomon	0-1		1		0.0		0.5	Tre Odom	0-2		2		0.0		0.0		
Qtr Time Scoring															V-H		

1st 08:03 ULM - #7 Z.Jackson 23 yd pass from #4 R.Rodriguez (#31 C.Sutherland kick), 8-83, 03:55



R5

2nd Quarter

ULM39 #7 T.Powell sacked for loss of 9 yards to the ULM48 (#10 T.Webster, #91 C.Thomas). 4-7 5 plays, 17 yards, 02:30

M drivo starts at 14.55

ULM	drive sta	irts at 14:55	
1-10	ULM48	#6 C.Rogers rush for 5 yards gain to the TRY47 (#22 K.Nixon; #8 T.Harris).	
2-5	TRY47	#6 C.Rogers pass complete to #1 A.Henry for 4 yards to the TRY43 (#13 Z.Williams; #8 T.Harris) PENALTY ULM Illegal	
		Formation 5 yards from TRY47 to ULM48. NO PLAY.	
2-10	ULM48	#6 C.Rogers pass complete to #8 J.Sparks for 37 yards to the TRY15 (#6 T.Palmer; #8 T.Harris), 1ST DOWN, PENALTY	P4
		ULM Personal Foul (#88 D.Wiley) 15 yards from TRY15 to TRY30.	
1-10	TRY30	PENALTY ULM Personal Foul declined.	
1-10	TRY30	#6 C.Rogers rush for 11 yards gain to the TRY19 (#5 W.Choloh), 1ST DOWN.	R5
1-10	TRY19	#6 C.Rogers rush for 4 yards gain to the TRY15 (#2 C.Martial; #8 T.Harris).	
2-6	TRY15	#6 C.Rogers rush for 7 yards gain to the TRY08 (#5 W.Choloh; #22 K.Nixon), 1ST DOWN.	R6
1-G	TRY08	#2 M.Jackson rush for 1 yard loss to the TRY09 (#22 K.Nixon).	
2-G	TRY09	#1 A.Henry rush for 1 yard gain to the TRY08 (#2 C.Martial).	
		#6 C.Rogers sacked for loss of 1 yard to the TRY09 (#41 J.Solomon).	
		#31 C.Sutherland field goal attempt from 26 yards GOOD, clock 10:14.	
		Trov 0. ULM 10.	

9 plays, 43 yards, 04:41

#31 C.Sutherland kickoff 65 yards to the TRY00 #12 M.Colvin return 18 yards to the TRY18 (#10 T.Webster). Troy drive starts at 10:09

1-10 TRY18 #0 K.Vidal rush for 3 yards gain to the TRY21 (#22 A.Sparks; #2 J.Johnson).

- TRY21 #7 T.Powell pass incomplete to #2 R.Todd. 2-7
- 3-7 TRY21 PENALTY TRY False Start (#64 D.Butler) 5 yards from TRY21 to TRY16. NO PLAY.
- 3-12 TRY16 #7 T.Powell rush for 5 yards gain to the TRY21 (#22 A.Sparks).
- 4-7 TRY21 #44 L.Magliozzi punt 36 yards to the ULM43 fair catch by #17 B.Knight at ULM43.
 - 3 plays, 3 yards, 01:35

ULM drive starts at 08:34

- 1-10 ULM43 #1 A.Henry rush for 1 yard gain to the ULM44 (#41 J.Solomon; #10 J.McDonald).
- ULM44 #6 C.Rogers rush for 7 yards gain to the TRY49 (#2 C.Martial; #10 J.McDonald). 2-9
- 3-2 TRY49 #6 C.Rogers pass incomplete to #84 F.Lloyd Jr. broken up by #6 T.Palmer.
- 4-2 TRY49 #34 D.McCormick punt 36 yards to the TRY13 fair catch by #15 T.Johnson at TRY13.

3 plays, 8 yards, 00:51

Troy drive starts at 07:43

- (07:43) Timeout.
- 1-10 TRY13 #0 K.Vidal rush for 6 yards gain to the TRY19 (#7 K.Johnson; #90 S.Ellis).
- #0 K.Vidal rush for 3 yards gain to the TRY22 (#69 Q.Ledet; #7 K.Johnson). TRY19 2-4 (06:25) Timeout by TRY.
- #0 K.Vidal rush for 6 yards gain to the TRY28 (#4 N.Roberts; #15 A.Hawley), 1ST DOWN. 3-1 TRY22
- 1-10 TRY28 #7 T.Powell pass complete to #15 T.Johnson for 3 yards to the TRY31, out of bounds.
- 2-7 TRY31 #3 B.Smith rush for 2 yards loss to the TRY29 (#44 T.Shelby; #90 S.Ellis).
- TRY29 3-9 #7 T.Powell pass incomplete to #5 J.Barber.
- TRY29 #44 L.Magliozzi punt 46 yards to the ULM25 #17 B.Knight return 5 yards to the ULM30 (#13 Z.Williams; #15 J.Anthony). 4-9 6 plays, 16 yards, 03:27

ULM drive starts at 04:16

- 1-10 ULM30 PENALTY ULM Delay Of Game (#6 C.Rogers) 5 yards from ULM30 to ULM25. NO PLAY.
- 1-15 ULM25 #6 C.Rogers pass incomplete to #1 A.Henry broken up by #7 K.Robertson.
- 2-15 ULM25 #6 C.Rogers rush for 3 yards loss to the ULM22 fumbled by #6 C.Rogers at ULM20 recovered by TRY #41 J.Solomon at ULM22, End Of Play. The previous play is under review. The ruling on the field has been overturned. The fumble was clearly recovered (OVERTURNED PLAY: #6 C.Rogers rush for 2 yards loss to the ULM23 fumbled by #6 C.Rogers at ULM20 recovered by ULM #6 C.Rogers at ULM23, End Of Play). 2 plays, -8 yards, 00:32

Troy drive starts at 03:44

- 1-10 ULM22 #3 B.Smith rush for 3 yards gain to the ULM19 (#15 A.Hawley; #32 Q.Drake).
- 2-7 ULM19 #7 T.Powell pass complete to #3 B.Smith for 4 yards to the ULM15 (#22 A.Sparks; #10 T.Webster).
- 3-3 ULM15 PENALTY TRY False Start (#64 D.Butler) 5 yards from ULM15 to ULM20. NO PLAY.
- ULM20 #7 T.Powell pass complete to #2 R.Todd for 5 yards to the ULM15 (#6 K.Swinney). 3-8
- ULM15 #13 B.Buce field goal attempt from 32 yards GOOD, clock 01:31 4-3

Troy 3, ULM 10.

4 plays, 7 yards, 02:13 #13 B.Buce kickoff 63 yards to the ULM02 fair catch by #17 B.Knight at ULM02.

ULM drive starts at 01:31

- 1-10 ULM25 #1 A.Henry rush for 3 yards gain to the ULM28 (#99 C.Glasgow; #10 J.McDonald).
- 2-7 ULM28 #6 C.Rogers rush for 0 yards to the ULM28 (#2 C.Martial; #30 J.Hines).
- (01:01) Timeout by TRY.
- ULM28 #1 A.Henry rush for 6 yards gain to the ULM34 (#30 J.Hines). 3-7 (00:50) Timeout by TRY.
- ULM34 #34 D.McCormick punt 41 yards to the TRY25 #15 T.Johnson return 7 yards to the TRY32 (#52 T.Thomas). 4-1
 - 3 plays, 9 yards, 00:50

Troy drive starts at 00:41

- 1-10 TRY32 #7 T.Powell pass complete to #5 J.Barber for 7 yards to the TRY39 (#22 A.Sparks; #10 T.Webster).
- 2-3 TRY39 #7 T.Powell pass incomplete to #5 J.Barber.
- 3-3 TRY39 PENALTY TRY False Start (#55 J.Andrews) 5 yards from TRY39 to TRY34. NO PLAY.
- 3-8 TRY34 #7 T.Powell pass complete to #2 R.Todd for 5 yards to the TRY39 (#6 K.Swinney).
 - 3 plays, 7 yards, 00:41



		Time		1st D	owns		Conve	ersions							
Summary	Score	Poss	R	Р	Х	т	3rd	4td	Rushing	Passing	Penalties				
Troy	3	08:06	1	0	0	1	1-5	0-1	8-15	5-8-0-24	3-15				
ULŃ	3	06:54	2	1	0	3	0-3	0-0	13-40	1-3-0-37	3-25				





SECOND QUARTER									TRY				ULN	Λ	
Score									3				3		
FIRST DOWNS									1				3		
RUSHES-YARDS (NE	ET)								8-15				13-4	-0	
PASSING YDS (NET))								24				37		
Passes Cmp-Att-Int									5-8-0				1-3-	0	
TOTAL OFFENSE PL	LAYS-YAF	RDS							16-39				16-7	7	
Fumble Returns-Yards	S								0-0				0-0)	
Punt Returns-Yards									1-7				1-5	;	
Kickoff Returns-Yards	3								1-18				0-0)	
Interception Returns-Y	rards								0-0				0-0)	
Punts (Number-Avg)									2-41.0				2-38	.5	
Fumbles-Lost									0-0				1-1		
Penalties-Yards									3-15				3-2	5	
Possession Time									08:06				06:5	4	
Third-Down Conversion	ons								1 of 5				0 of	3	
Fourth-Down Convers	ions								0 of 1				0 of	0	
Red-Zone Scores-Cha	ances								1-1				1-1		
		TRO	γ							UL	М				
Rushing	No.	Gain	Loss	Net	TD	Lg	Avg	Rushing	No.	Gain	Loss	Net	TD	Lg	Avg
Kimani Vidal	4	18	0	18	0	6	4.5	Chandler Rogers	8	34	4	30	0	11	3.8
B.J. Smith	2	3	2	1	0	3	0.5	Andrew Henry	4	11	0	11	0	6	2.8
Taylor Powell	2	5	9	-4	0	5	-2.0	Malik Jackson	1	0	1	-1	0	0	-1.0
Passing	C-A-I	Y	ds '	TD	Long	J	Sack	Passing	C-A-I	Y	′ds T	ГD	Lon	g	Sack
Taylor Powell	5-8-0	2	24	0	7		1	Chandler Rogers	1-3-0	;	37	0	37		1
Receiving	TAR	No.	Yards	5 Y/	AC	TD	Long	Receiving	TAR	No.	Yards	S YA	AC	TD	Long
Reggie Todd	3	2	10	ļ	5	0	5	Jared Sparks	1	1	37	1	0	0	37
Jabre Barber	3	1	7	(C	0	7	Fred Lloyd Jr.	1	0	0	(0	0	0
B.J. Smith	1	1	4	;	3	0	4	Andrew Henry	1	0	0	(0	0	0
Tez Johnson	1	1	3	8	8	0	3								
Punting	No.	Yds	Avg	Lo	ng	In20	ТВ	Punting	No.	Yds	Avg	Lo	ng	In20	ТВ
Luke Magliozzi	2	82	41.0	40	6	0	0	Devyn McCormick	2	77	38.5	4	1	1	0
Punt Returns	No.		Yards		TD	L	.ong	Punt Returns	No.		Yards		TD	I	Long
Tez Johnson	1		7		0		7	Boogie Knight	1		5		0		5
Kick Returns	No.		Yards		TD	L	.ong	Kick Returns	No.		Yards TD		I	Long	
Markeis Colvin	1		18		0		18								
Tackles	UA-A	۱	Total		Sacks		TFL	Tackles	UA-	4	Total		Sacks	6	TFL
Carlton Martial	1-3		4		0.0		0.0	Adam Sparks	1-3		4		0.0		0.0
Jayden McDonald	0-3		3		0.0		0.0	Traveion Webster			0.5		0.5		
Kyle Nixon	ixon 1-2 3 0.0 1.0 Austin Hawley 0-2					2 0.0				0.0					
-			-								-				

 Otr
 Time
 Scoring Play

 2nd
 10:14
 ULM - #31 C.Sutherland 26 yd FG, 9-43, 04:41

0-3

3

0.0

0.0

Keilos Swinney

2-0

2

0.0

0.0

V-H

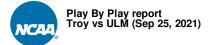
0-3

3-3

2nd 01:31 TRY - #13 B.Buce 32 yd FG, 4-7, 02:13

TJ Harris



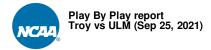


3rd Quarter

	3rd Quarter	
	#13 B.Buce kickoff 63 yards to the ULM02 fair catch by #17 B.Knight at ULM02.	
ULM drive st 1-10 ULM25	#1 A.Henry rush for 1 yard gain to the ULM26 (#90 E.Griffin; #8 T.Harris).	
	(14:51) Timeout. #4 R.Rodriguez pass complete to #7 Z.Jackson for 11 yards to the ULM37 (#1 E.Culp), 1ST DOWN. #4 R.Rodriguez pass incomplete to #7 Z.Jackson.	P7
2-10 ULM37	#1 A.Henry rush for 1 yard loss to the ULM36 (#2 C.Martial; #10 J.McDonald).	X8
	TRY49, 1ST DOWN. NO PLAY. #1 A.Henry rush for 2 yards gain to the TRY47 (#41 J.Solomon; #2 C.Martial).	
2-8 TRY47	#4 R.Rodriguez sacked for loss of 8 yards to the ULM45 (#41 J.Solomon). #4 R.Rodriguez pass complete to #8 J.Sparks for 15 yards to the TRY40 (#1 E.Culp).	
4-1 TRY40	#1 A.Henry rush for 40 yards gain to the TRY00 TOUCHDOWN, clock 11:56, 1ST DOWN.	R9
TRY03	#31 C.Sutherland kick attempt good. Troy 3, ULM 17.	—
	8 plays, 75 yards, 03:04	
Troy drive s	#31 C.Sutherland kickoff 63 yards to the TRY02 #12 M.Colvin return 21 yards to the TRY23 (#1 A.Henry; #6 K.Swinney).	
1-10 TRY23	#0 K.Vidal rush for 7 yards gain to the TRY30 (#23 T.Williams; #22 A.Sparks).	
2-3 TRY30	#3 B.Smith rush for 1 yard gain to the TRY31 (#9 Z.Woodard).	
	#0 K.Vidal rush for 9 yards gain to the TRY40 (#10 T.Webster; #22 A.Sparks), 1ST DOWN. #7 T.Powell pass incomplete to #10 L.Whittemore broken up by #6 K.Swinney.	R6
2-10 TRY40	#7 T.Powell pass complete to #11 D.Stoudemire for 7 yards to the TRY47 (#21 M.Williams).	
		P7 P8
	(08:57) Timeout by ULM.	-0
ULM03	#13 B.Buce kick attempt good.	
	Troy 10, ULM 17. 7 plays, 77 yards, 02:56	
	#13 B.Buce kickoff 65 yards to the ULM00, Touchback.	
ULM drive st		P10
1-10 ULM35		211
1-10 ULM50	#4 R.Rodriguez pass incomplete to #5 J.Frett broken up by #4 C.Slocum PENALTY TRY Pass Interference (#4 C.Slocum) X	(12
1-10 TRY35	15 yards from ULM50 to TRY35, 1ST DOWN. NO PLAY. #1 A.Henry rush for 3 yards gain to the TRY32 (#4 C.Slocum).	
2-7 TRY32	#4 R.Rodriguez pass complete to #8 J.Sparks for 11 yards to the TRY21 (#7 K.Robertson; #12 M.Colvin), 1ST DOWN.	°13
1-10 TRY21	#24 K.Roach rush for 1 yard gain to the TRY20 (#5 W.Choloh; #99 C.Glasgow). #4 R.Rodriguez pass incomplete to #88 D.Wiley QB hurried by #2 C.Martial.	
	#4 R.Rodriguez pass complete to #24 K.Roach for 5 yards to the TRY15, End Of Play.	
4-4 TRY15	#31 C.Sutherland field goal attempt from 32 yards GOOD, clock 05:19.	
	Troy 10, ULM 20. 8 plays, 60 yards, 03:38	
Troy drive s	#31 C.Sutherland kickoff 60 yards to the TRY05 fair catch by #12 M.Colvin at TRY05.	
	#0 K.Vidal rush for 2 yards gain to the TRY27 (#9 Z.Woodard; #12 J.Williams).	
2-8 TRY27	#7 T.Powell pass complete to #84 A.Lewis for 4 yards to the TRY31 (#26 T.Odom).	
	#7 T.Powell pass incomplete to #10 L.Whittemore QB hurried by #44 T.Shelby. #44 L.Magliozzi punt 46 yards to the ULM23 fair catch by #17 B.Knight at ULM23.	
	3 plays, 6 yards, 01:29	
ULM drive st		
	#2 M.Jackson rush for 7 yards gain to the ULM30 (#1 E.Culp; #22 K.Nixon). #48 A.Alce rush for 3 yards gain to the ULM33 (#10 J.McDonald; #30 J.Hines), 1ST DOWN.	R14
1-10 ULM33	#4 R.Rodriguez rush for 1 yard gain to the ULM34 (#2 C.Martial).	
	#4 R.Rodriguez pass incomplete to #8 J.Sparks. #4 R.Rodriguez pass incomplete to #7 Z.Jackson.	
	#34 D.McCormick punt 46 yards to the TRY20 fair catch by #15 T.Johnson at TRY20.	
Troy drive st	5 plays, 11 yards, 01:37	
1-10 TRY20	#7 T.Powell pass incomplete to #10 L.Whittemore.	
2-10 TRY20	#7 T.Powell pass complete to #5 J.Barber for 3 yards to the TRY23 (#21 M.Williams), out of bounds.	
	#7 T.Powell pass complete to #15 T.Johnson for 3 yards to the TRY26 (#2 J.Johnson). #44 L.Magliozzi punt 34 yards to the ULM40 fair catch by #17 B.Knight at ULM40.	
	3 plays, 6 yards, 01:39	
ULM drive st 1-10 ULM40	rts at 00:34 #4 R.Rodriguez pass incomplete to #7 Z.Jackson PENALTY ULM Ineligible Downfield on Pass 5 yards from ULM40 to	
	ULM35. NO PLAY.	
1-15 ULM35	#1 A.Henry rush for 6 yards gain to the ULM41 (#13 Z.Williams; #99 C.Glasgow).	
Summary	Time 1st Downs Conversions Score Poss R P X T 3rd 4td Rushing Passing Penalties	

Summary Troy ULM **P** 2 4 **T** 3 8 Poss **X** 0 2 Score 3rd 4td Rushing Passing Penalties R 2-4 0-3 1 0-0 6-9-0-70 06:07 4-19 2-30 7 10 1-1 11-55 6-10-0-67 1-5 08:53



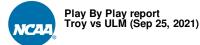






								TRY				ULM		
Score								7				10		
FIRST DOWNS								3				8		
RUSHES-YARDS (NE	ET)							4-19				11-55	5	
PASSING YDS (NET))							70				67		
Passes Cmp-Att-Int							(6-9-0				6-10-0	C	
TOTAL OFFENSE PL	AYS-YAF	rds					1	3-89				21-12	2	
Fumble Returns-Yards	3							0-0				0-0		
Punt Returns-Yards								0-0				0-0		
Kickoff Returns-Yards	;							1-21				0-0		
Interception Returns-Y	ards							0-0				0-0		
Punts (Number-Avg)							2	-40.0				1-46.0	C	
Fumbles-Lost								0-0				0-0		
Penalties-Yards								2-30				1-5		
Possession Time							(06:07				08:53	3	
Third-Down Conversio	ns						2	2 of 4				0 of 3	3	
Fourth-Down Conversi	ions						C) of 0				1 of 1		
Red-Zone Scores-Cha	inces							0-0				1-1		
		TRC	γ						UL	м				
Rushing	No.	Gain	Loss	Net TI	D Lg	Avg	Rushing	No.	Gain	Loss	Net	TD	Lg	Av
Kimani Vidal	3	18	0	18 0		6.0	Andrew Henry	6	52	1	51	1	40	8.
B.J. Smith	1	1	0	1 0	1	1.0	Malik Jackson	1	7	0	7	0	7	7.
							Abraham Alce	1	3	0	3	0	3	3.0
							Abraham Alce Kadyn Roach	1	3 1	0	3 1	0 0	3 1	
Passing	C-A-I	Y	ds TI	D Lo	ng	Sack			1	0	-		1	1.0
Passing Taylor Powell	C-A-I 6-9-0		ds TI 70 1	-	ng 9	Sack 0	Kadyn Roach	1	1 -I	0	1	0	1	3.0 1.0 Sack 1
Taylor Powell				-	•		Kadyn Roach Passing	1 C-A	1 -I	0 Yds	1 TD 0	0 Lon g 15	1	1.0 Sack
Taylor Powell Receiving	6-9-0	7	70 1	4	9	0	Kadyn Roach Passing Rhett Rodriguez	1 C-A 6-10	1 -I -0	0 Yds 67	1 TD 0	0 Long 15	1 g	1.0 Sack 1
Taylor Powell Receiving Jabre Barber	6-9-0 TAR	7 No.	70 1 Yards	4 YAC	9 TD	0 Long	Kadyn Roach Passing Rhett Rodriguez Receiving Zach Jackson	1 C-A 6-10 TAR	1 -1 -0 No.	0 Yds 67 Yards	1 TD 0 YA	0 Long 15 AC	1 g TD	1.0 Sack 1 Long
Taylor Powell Receiving Jabre Barber	6-9-0 TAR 2	7 No. 2	70 1 Yards 7	4 YAC 1	9 TD 0	0 Long 4	Kadyn Roach Passing Rhett Rodriguez Receiving	1 C-A 6-10 TAR 4	1 -0 <u>No.</u> 2	0 Yds 67 Yards 26	1 TD 0 YA 4	0 Long 15 AC	1 g TD 0	1.0 Sack 1 Long 15
Taylor Powell Receiving Jabre Barber Luke Whittemore Deshon Stoudemire	6-9-0 TAR 2 4	7 No. 2 1	70 1 Yards 7 49	4 YAC 1 32	9 TD 0 1	0 Long 4 49	Kadyn Roach Passing Rhett Rodriguez Receiving Zach Jackson Jared Sparks Andrew Henry	1 C-A 6-10 TAR 4 3	1 -0 No. 2 2	0 Yds 67 Yards 26 26	1 TD 0 YA 4 2	0 Long 15 AC	1 g TD 0 0	1.0 Sack 1 Long 15 15
Taylor Powell Receiving Jabre Barber Luke Whittemore Deshon Stoudemire AJ Lewis	6-9-0 TAR 2 4 1	7 No. 2 1 1	70 1 Yards 7 49 7 4	4 YAC 1 32 10 0	9 TD 0 1 0	0 Long 4 49 7	Kadyn Roach Passing Rhett Rodriguez Receiving Zach Jackson Jared Sparks Andrew Henry Kadyn Roach	1 6-10 TAR 4 3 1	1 -0 No. 2 2 1	0 Yds 67 26 26 10 5	1 TD 0 YA 2 11 6	0 Long 15 AC	1 g TD 0 0 0	1.0 Sack 1 Long 15 15 10 5
Taylor Powell Receiving Jabre Barber Luke Whittemore Deshon Stoudemire AJ Lewis Punting	6-9-0 TAR 2 4 1 1	7 No. 2 1 1 1 1	70 1 Yards 7 49 7	4 YAC 1 32 10	9 TD 0 1 0 0 0	0 Long 4 49 7 4	Kadyn Roach Passing Rhett Rodriguez Receiving Zach Jackson Jared Sparks Andrew Henry Kadyn Roach Punting	1 C-A 6-10 TAR 4 3 1 1	1 -0 2 2 1 1	0 Yds 67 Yards 26 26 10	1 TD 0 YA 2 1	0 Long 15 AC	1 g TD 0 0 0 0 0	1.0 Sack 1 Long 15 15 10 5
Taylor Powell Receiving Jabre Barber Luke Whittemore Deshon Stoudemire AJ Lewis Punting	6-9-0 TAR 2 4 1 1 No.	7 No. 2 1 1 1 1 Yds 80	70 1 Yards 7 49 7 4 4 4 Avg	4 YAC 1 32 10 0 Long	9 TD 0 1 0 0 0 in20 0	0 Long 4 49 7 4 4 TB	Kadyn Roach Passing Rhett Rodriguez Receiving Zach Jackson Jared Sparks Andrew Henry Kadyn Roach	1 6-10 TAR 4 3 1 1 1 No.	1 -0 No. 2 2 1 1 1 Yds	0 Yds 67 26 26 10 5 Avg	1 TD 0 YA 2 10 6 Lor 46	0 Long 15 AC	1 g TD 0 0 0 0 0 0 In20 0	1.0 Sack 1 Long 15 15 10 5 TE
Taylor Powell Receiving Jabre Barber Luke Whittemore Deshon Stoudemire AJ Lewis Punting Luke Magliozzi	6-9-0 TAR 2 4 1 1 No. 2	7 No. 2 1 1 1 1 Yds 80	70 1 Yards 7 49 7 4 Avg 40.0	4 YAC 1 32 10 0 Long 46	9 TD 0 1 0 0 In20 0 L	0 Long 4 49 7 4 TB 0	Kadyn Roach Passing Rhett Rodriguez Receiving Zach Jackson Jared Sparks Andrew Henry Kadyn Roach Punting Devyn McCormick	1 6-10 TAR 4 3 1 1 1 No. 1	1 -0 No. 2 2 1 1 1 Yds	0 Yds 67 26 26 26 10 5 5 Avg 46.0	1 7D 0 4 2 10 6 Lor 46	0 Long 15 C	1 g TD 0 0 0 0 In20 0 U	1.0 Sack 1 Long 15 15 10 5 TE 0
Taylor Powell Receiving Jabre Barber Luke Whittemore Deshon Stoudemire AJ Lewis Punting Luke Magliozzi Punt Returns	6-9-0 TAR 2 4 1 1 No. 2 No.	7 No. 2 1 1 1 1 Yds 80	70 1 Yards 7 49 7 4 4 Avg 40.0 Yards	4 YAC 1 32 10 0 Long 46 TD	9 TD 0 1 0 0 In20 0 L	0 Long 4 49 7 4 TB 0 Long	Kadyn Roach Passing Rhett Rodriguez Receiving Zach Jackson Jared Sparks Andrew Henry Kadyn Roach Punting Devyn McCormick Punt Returns	1 C-A 6-10 TAR 4 3 1 1 1 No. 1 No.	1 -0 No. 2 2 1 1 1 Yds	0 Yds 67 26 26 26 10 5 Avg 46.0 Yards	1 7D 0 4 2 10 6 Lor 46	0 Long 15 AC 0 9 9 9 9 7 0	1 g TD 0 0 0 0 In20 0 U	1.0 Sack 1 Long 15 15 15 10 5 TE 0 ong
Taylor Powell Receiving Jabre Barber Luke Whittemore Deshon Stoudemire AJ Lewis Punting Luke Magliozzi Punt Returns Kick Returns	6-9-0 TAR 2 4 1 1 No. 2 No. No.	7 No. 2 1 1 1 1 Yds 80	70 1 Yards 7 49 7 4 Avg 40.0 Yards Yards	4 YAC 1 32 10 0 Long 46 TD TD	9 TD 0 1 0 1 0 1 0 1 0 1 0 1 0 1 1 0 1 0 1 0 1 0 1 0 1 0 1 0 1 0 1 0 1 0 1 0 1 0 1 0 1 0 1 0 1 0 0 1 0 0 1 0 1 0 1 0 1 0 0 1 1 0 0 1 1 0 1 1 0 0 1 1 0 1 1 0 0 1 1 0 1 1 0 1 1 0 1 1 1 1 1 1 1 1 1 1 1 1 1	0 Long 4 49 7 4 TB 0 .ong .ong	Kadyn Roach Passing Rhett Rodriguez Receiving Zach Jackson Jared Sparks Andrew Henry Kadyn Roach Punting Devyn McCormick Punt Returns	1 C-A 6-10 TAR 4 3 1 1 1 No. 1 No.	1 -0 No. 2 2 1 1 1 Yds 46	0 Yds 67 26 26 26 10 5 Avg 46.0 Yards	1 TD 0 YA 2 10 6 Lor 46	0 Long 15 AC 0 9 9 9 9 7 0	1 g TD 0 0 0 0 In20 0 U	1.0 Sack 1 Long 15 15 10 5 TE 0 ong
Taylor Powell Receiving Jabre Barber Luke Whittemore Deshon Stoudemire AJ Lewis Punting Luke Magliozzi Punt Returns Kick Returns Markeis Colvin Tackles	6-9-0 TAR 2 4 1 1 No. 2 No. No. 1	7 No. 2 1 1 1 1 Yds 80	70 1 Yards 7 49 7 4 4 Avg 40.0 Yards Yards 21	4 YAC 1 32 10 0 Long 46 TD TD	9 TD 0 1 0 0 in20 0 i L k s	0 Long 4 49 7 4 TB 0 -ong -ong 21	Kadyn Roach Passing Rhett Rodriguez Receiving Zach Jackson Jared Sparks Andrew Henry Kadyn Roach Punting Devyn McCormick Punt Returns Kick Returns	1 C-A 6-10 TAR 4 3 1 1 No. 1 No. No.	1 -0 2 2 1 1 1 Yds 46	0 Yds 67 Yards 26 26 10 5 Avg 46.0 Yards Yards	1 TD 0 YA 2 10 6 Lor 46	0 Long 15 AC 	1 g TD 0 0 0 0 In20 0 U	1.0 Sack 1 Long 15 15 10 5 TE 0 ong ong
Taylor Powell Receiving Jabre Barber Luke Whittemore Deshon Stoudemire AJ Lewis Punting Luke Magliozzi Punt Returns Kick Returns Markeis Colvin Tackles Carlton Martial	6-9-0 TAR 2 4 1 1 No. 2 No. 2 No. 1 UA-A	7 No. 2 1 1 1 1 Yds 80	70 1 Yards 7 49 7 4 40.0 Yards Yards 21 Total	4 YAC 1 32 10 0 Long 46 TD 0 Sack	9 TD 0 1 0 1 0 In20 0 L K 0	0 Long 4 49 7 4 TB 0 . ong 21 TFL	Kadyn Roach Passing Rhett Rodriguez Receiving Zach Jackson Jared Sparks Andrew Henry Kadyn Roach Punting Devyn McCormick Punt Returns Kick Returns Tackles	1 C-A 6-10 TAR 4 3 1 No. 1 No. No. UA-	1 -0 2 2 1 1 Yds 46	0 Yds 67 26 26 10 5 Avg 46.0 Yards Yards Total	1 TD 0 YA 2 10 6 Lor 46	0 Long 15 AC 9 9 9 9 9 9 9 9 9 9 9 9 9 9 9 9 9 9	1 g TD 0 0 0 0 In20 0 U	1.0 Sack 1 Long 15 15 10 5 TE 0 ong ong TFL
Taylor Powell Receiving Jabre Barber Luke Whittemore Deshon Stoudemire AJ Lewis Punting Luke Magliozzi Punt Returns Kick Returns Markeis Colvin Tackles Carlton Martial Elijah Culp	6-9-0 TAR 2 4 1 1 No. 2 No. 1 UA-A 1-2	7 No. 2 1 1 1 1 Yds 80	70 1 Yards 7 49 7 4 40.0 Yards Yards 21 Total 3	4 YAC 1 32 10 0 Long 46 TD 0 Sacl 0.0	9 TD 0 1 0 In20 0 L K 0	0 Long 4 49 7 4 TB 0 .ong 21 TFL 0.5	Kadyn Roach Passing Rhett Rodriguez Receiving Zach Jackson Jared Sparks Andrew Henry Kadyn Roach Punting Devyn McCormick Punt Returns Kick Returns Tackles Adam Sparks	1 C-A 6-10 TAR 4 3 1 1 No. 1 No. No. UA- 0-2	1 -0 No. 2 2 1 1 Yds 46 -0 -0 -0 -0 -0 -0 -0 -0 -0 -0	0 Yds 67 26 26 10 5 Avg 46.0 Yards Yards Yards	1 TD 0 YA 2 10 6 Lor 46	0 Long 15 AC 9 9 9 9 9 9 9 9 9 9 9 9 9 9 9 9 9 9	1 g TD 0 0 0 0 In20 0 U	1.0 Sack 1 Long 15 15 10 5 TE 0 ong ong TFL 0.0
Taylor Powell Receiving Jabre Barber Luke Whittemore Deshon Stoudemire AJ Lewis Punting Luke Magliozzi Punt Returns Kick Returns Markeis Colvin Tackles Carlton Martial Elijah Culp Cherokee Glasgow	6-9-0 TAR 2 4 1 1 No. 2 No. 2 No. 1 UA-A 1-2 2-1	7 No. 2 1 1 1 1 Yds 80	70 1 Yards 7 49 7 4 40.0 Yards Yards 21 Total 3 3 3	4 YAC 1 32 10 0 Long 46 TD 0 Sacl 0.0 0.0 0.0	9 TD 0 1 0 1 0 1 0 1 0 L cs 0 0 0 0 0 0 0 0 0 0 0 0 0	0 Long 4 49 7 4 TB 0 .ong 21 TFL 0.5 0.0 0.0	Kadyn Roach Passing Rhett Rodriguez Receiving Zach Jackson Jared Sparks Andrew Henry Kadyn Roach Punting Devyn McCormick Punt Returns Kick Returns Tackles Adam Sparks Mark Williams	1 C-A 6-10 TAR 4 3 1 1 No. 1 No. 1 No. UA- 0-2 2-0	1 -0 No. 2 2 1 1 Yds 46 -0 -0 -0 -0 -0 -0 -0 -0 -0 -0	0 Yds 67 26 26 26 10 5 Avg 46.0 Yards Yards Yards 2 2 2	1 TD 0 YA 2 10 6 Lor 46	0 Long 15 AC 9 9 9 7 7 7 7 7 7 7 7 7 7 7 7 7 7 7 7	1 g TD 0 0 0 0 In20 0 U	1.0 Sack 1 15 15 15 5 TE 00 ong 0 ng 0.0 0.0 0.0
Taylor Powell Receiving Jabre Barber Luke Whittemore Deshon Stoudemire AJ Lewis Punting Luke Magliozzi Punt Returns Kick Returns Markeis Colvin Tackles Carlton Martial Elijah Culp Cherokee Glasgow Javon Solomon	6-9-0 TAR 2 4 1 1 No. 2 No. No. 1 UA-A 1-2 2-1 0-2 1-1	7 No. 2 1 1 1 1 Yds 80	70 1 Yards 7 49 7 4 4 Avg 40.0 Yards 21 Yards 21 Total 3 3 2	4 YAC 1 32 10 0 Long 46 TD 0 Sacl 0.0 0.0 0.0 0.0	9 TD 0 1 0 1 0 1 0 1 0 L cs 0 0 0 0 0 0 0 0 0 0 0 0 0	0 Long 4 49 7 4 TB 0	Kadyn Roach Passing Rhett Rodriguez Receiving Zach Jackson Jared Sparks Andrew Henry Kadyn Roach Punting Devyn McCormick Punt Returns Kick Returns Tackles Adam Sparks Mark Williams Tavier Williams	1 C-A 6-10 TAR 4 3 1 1 No. 1 No. 1 No. 0-2 2-0 2-0 1-1	1 -0 No. 2 2 1 1 Yds 46 -0 -0 -0 -0 -0 -0 -0 -0 -0 -0	0 Yds 67 26 26 26 10 5 Avg 46.0 Yards Yards Yards 2 2	1 TD 0 YA 2 10 6 Lor 46	0 Long 15 AC 9 9 9 7 0 5 7 7 7 7 7 7 7 7 7 7 7 7 7 7 7 7 7	1 g TD 0 0 0 0 In20 0 U	1.0 Sack 1 15 15 15 15 0 0 0 0 0 0 0 0 0 0 0 0 0
Taylor Powell Receiving Jabre Barber Luke Whittemore Deshon Stoudemire AJ Lewis Punting Luke Magliozzi Punt Returns Kick Returns Markeis Colvin Tackles Carlton Martial Elijah Culp Cherokee Glasgow Javon Solomon Qtr Time Scoring	6-9-0 TAR 2 4 1 1 No. 2 No. 1 No. 1 UA- 4 1-2 2-1 0-2 1-1 Play	7 No. 2 1 1 1 1 Yds 80	70 1 Yards 7 49 7 4 4 40.0 Yards 21 Yards 21 Total 3 3 2 2 2	4 YAC 1 32 10 0 Long 46 TD 0 Sacl 0.0 0.0 0.0 0.0 1.0	9 TD 0 1 0 1 0 1 0 1 0 1 0 1 0 1 0 0 1 0 0 1 0 0 1 0 0 1 0 0 0 1 0 0 0 0 1 0 0 0 0 0 0 0 0 0 0 0 0 0	0 Long 4 49 7 4 TB 0 cong 21 TFL 0.5 0.0 0.0 1.0	Kadyn Roach Passing Rhett Rodriguez Receiving Zach Jackson Jared Sparks Andrew Henry Kadyn Roach Punting Devyn McCormick Punt Returns Kick Returns Tackles Adam Sparks Mark Williams Tavier Williams Zack Woodard	1 C-A 6-10 TAR 4 3 1 1 No. 1 No. 1 No. 0-2 2-0 2-0 1-1	1 -0 No. 2 2 1 1 Yds 46 -0 -0 -0 -0 -0 -0 -0 -0 -0 -0	0 Yds 67 26 26 26 10 5 Avg 46.0 Yards Yards Yards 2 2 2	1 TD 0 YA 2 10 6 Lor 46	0 Long 15 AC 9 9 9 7 0 5 7 7 7 7 7 7 7 7 7 7 7 7 7 7 7 7 7	1 g TD 0 0 0 0 In20 0 U	1.0 Sack 1 Long 15 15 15 0 5 TE 0 ong ong TFL 0.0 0.0 0.0 0.0 0.0 V-H
Taylor Powell Receiving Jabre Barber Luke Whittemore Deshon Stoudemire AJ Lewis Punting Luke Magliozzi Punt Returns Kick Returns Markeis Colvin Tackles Carlton Martial Elijah Culp Cherokee Glasgow Javon Solomon Qtr Time Scoring 3rd 11:56 ULM - #1	6-9-0 TAR 2 4 1 1 No. 2 No. 1 No. 1 UA-4 1-2 2-1 0-2 1-1 Play A.Henry 4	7 No. 2 1 1 1 1 Yds 80	70 1 Yards 7 49 7 4 40.0 Yards 21 Total 3 3 2 2 2 ish (#31 C	4 YAC 1 32 10 0 Long 46 TD 0 Sacl 0.0 0.0 0.0 0.0 0.0 0.0 0.0 0.	9 TD 0 1 0 0 in20 0 L ks 0 0 0 0 1 0 0 1 0 0 1 0 0 0 0 0 0 0 0 0 0 0 0 0	0 Long 4 49 7 4 TB 0 .ong 21 TFL 0.5 0.0 0.0 1.0 8-75, 03:04	Kadyn Roach Passing Rhett Rodriguez Receiving Zach Jackson Jared Sparks Andrew Henry Kadyn Roach Punting Devyn McCormick Punt Returns Kick Returns Tackles Adam Sparks Mark Williams Tavier Williams Zack Woodard	1 C-A 6-10 TAR 4 3 1 1 No. 1 No. 1 No. 0-2 2-0 2-0 1-1	1 -0 No. 2 2 1 1 Yds 46 -0 -0 -0 -0 -0 -0 -0 -0 -0 -0	0 Yds 67 26 26 26 10 5 Avg 46.0 Yards Yards Yards 2 2 2	1 TD 0 YA 2 10 6 Lor 46	0 Long 15 AC 9 9 9 7 0 5 7 7 7 7 7 7 7 7 7 7 7 7 7 7 7 7 7	1 g TD 0 0 0 0 In20 0 U	1.0 Sack 1 15 15 15 0 5 TE 0 0 0 0 0 0 0 0 0 0 0 0 0 0 0 0 0 0





4th Quarter

2-9 ULM41 #4 R.Rodriguez pass incomplete to #17 B.Knight QB hurried by #2 C.Martial.

- 3-9 ULM41 #4 R.Rodriguez pass incomplete to #88 D.Wiley.
- 4-9 ULM41 #34 D.McCormick punt 55 yards to the TRY04.

3 plays, 1 yards, 00:58

 Troy drive starts at 14:36

 1-10
 TRY04
 #1 J.Woods rush for 3 yards gain to the TRY07 (#94 S.Mason).

 2-7
 TRY07
 #7 T.Powell sacked for loss of 7 yards to the TRY00 (#44 T.Shelby). #44 T.Shelby SAFETY, clock 13:52

 Troy 10, ULM 22.

 2-7

		Troy 10, ULM 22.	
		2 plays, -4 yards, 00:44	
		#13 B.Buce kickoff 66 yards to the ULM14 #17 B.Knight return 14 yards to the ULM28 (#28 C.Strong; #23 K.Swanson)	
		PENALTY ULM Holding (#27 C.Norman) 10 yards from ULM28 to ULM18.	
		arts at 13:44	
		#48 A.Alce rush for 0 yards to the ULM18 (#98 T.Jackson; #15 J.Anthony).	
		#4 R.Rodriguez rush for 5 yards loss to the ULM13 (#41 J.Solomon).	
3-15	ULM13	#4 R.Rodriguez rush for 3 yards gain to the ULM16 (#18 R.Steward).	
		(11:41) Timeout by TRY.	
4-12	ULM16	#34 D.McCormick punt 51 yards to the TRY33 #15 T.Johnson return 6 yards to the TRY39 (#52 T.Thomas). The previous	
		play is under review. The ruling on the field has been overturned. The runner was down by contact (OVERTURNED PLAY:	
		#34 D.McCormick punt 51 yards to the TRY33 #15 T.Johnson return 6 yards to the TRY39 fumbled by #15 T.Johnson at	
		TRY39 forced by #52 T.Thomas recovered by ULM #19 L.Tillery at TRY39, End Of Play).	
Trov	drive et	3 plays, -2 yards, 02:18	
		arts at 11:26	
		#7 T.Powell pass complete to #3 B.Smith for 9 yards to the TRY48 (#69 Q.Ledet).	DO
		#7 T.Powell pass complete to #5 J.Barber for 7 yards to the ULM45 (#32 Q.Drake; #0 J.Newton), 1ST DOWN.	P9
		#7 T.Powell pass incomplete to #5 J.Barber.	DIO
2-10	ULIVI45	#7 T.Powell pass complete to #2 R.Todd for 10 yards to the ULM35 (#32 Q.Drake), 1ST DOWN.	P10 P11
		#7 T.Powell pass complete to #2 R.Todd for 29 yards to the ULM06 (#22 A.Sparks), 1ST DOWN.	FII
1-G	ULIVIUO	#7 T.Powell pass intercepted by #12 J.Williams at ULM04 broken up by #22 A.Sparks #12 J.Williams return 96 yards to the	
	TDV02	TRY00 TOUCHDOWN, clock 09:40. #31 C.Sutherland kick attempt good.	
	10103	Troy 10, ULM 29.	
		6 plays, 55 yards, 01:46	
		#31 C.Sutherland kickoff 64 yards to the TRY01 fair catch by #2 C.Martial at TRY01.	
Trov	drive st	arts at 09:40	
		#7 T.Powell pass complete to #1 J.Woods for 6 yards to the TRY31 (#20 J.Riley), out of bounds.	
		#7 T.Powell pass complete to #2 R.Todd for 8 yards to the TRY39 (#2 J.Johnson), 1ST DOWN.	P12
		#7 T.Powell pass incomplete to #11 D.Stoudemire broken up by #1 T.Glass.	• •
		#7 T.Powell pass complete to #3 B.Smith for 14 yards to the ULM47 (#2 J.Johnson) PENALTY TRY Illegal Block in Back 10	
		yards from TRY39 to TRY29.	
2-20	TRY29	#7 T.Powell sacked for loss of 7 yards to the TRY22 (#7 K.Johnson).	
		#7 T.Powell pass complete to #1 J.Woods for 1 yard to the TRY23 (#32 Q.Drake; #7 K.Johnson).	
		#44 L.Magliozzi punt 51 yards to the ULM26 #17 B.Knight return 9 yards to the ÚLM35 (#22 K.Ńixon).	
		6 plays, 12 yards, 03:00	
ULM	drive st	arts at 06:40	
1-10	ULM35	#1 A.Henry rush for 4 yards gain to the ULM39 (#7 K.Robertson; #90 E.Griffin).	
2-6	ULM39	#1 A.Henry rush for 1 yard loss to the ULM38 (#5 W.Choloh).	
		(05:56) Timeout by TRY.	
3-7	ULM38	#1 A.Henry rush for 26 yards gain to the TRY36 (#41 J.Solomon), 1ST DOWN.	R15
1-10	TRY36	#1 A.Henry rush for 3 yards gain to the TRY33 (#8 T.Harris).	
2-7	TRY33	ULM rush for 10 yards loss to the TRY43 fumbled by ULM at TRY40 recovered by ULM #4 R.Rodriguez at TRY43, End Of	
		Play.	
		(04:19) Timeout by TRY.	
3-17	TRY43	#1 A.Henry rush for 1 yard gain to the TRY42 (#90 E.Griffin).	
		PENALTY ULM Delay Of Game 5 yards from TRY42 to TRY47. NO PLAY.	
4-21	TRY47	#34 D.McCormick punt 47 yards to the TRY00, Touchback.	
T	الم منابية	6 plays, 8 yards, 03:19	
		arts at 03:21	
		#7 T.Powell pass complete to #15 T.Johnson for 4 yards to the TRY24 (#4 N.Roberts).	D10
2-6		#7 T.Powell pass complete to #5 J.Barber for 7 yards to the TRY31 (#10 T.Webster; #0 J.Newton), 1ST DOWN.	P13
		#7 T.Powell pass incomplete to #11 D.Stoudemire QB hurried by #94 S.Mason.	
		#7 T.Powell pass complete to #11 D.Stoudemire for 11 yards to the TRY42, out of bounds, 1ST DOWN.	P14
		#7 T.Powell pass complete to #1 J.Woods for 4 yards to the TRY46 (#10 T.Webster).	
2-6		#7 T.Powell pass complete to #5 J.Barber for 6 yards to the ULM48 (#10 T.Webster), 1ST DOWN.	P15
		#7 T.Powell pass complete to #5 J.Barber for 7 yards to the ULM41 (#2 J.Johnson), out of bounds.	DIC
2-3		#7 T.Powell pass complete to #3 B.Smith for 5 yards to the ULM36 (#2 J.Johnson), 1ST DOWN.	P16
		#7 T.Powell pass complete to #15 T.Johnson for 17 yards to the ULM19 (#22 A.Sparks), out of bounds, 1ST DOWN.	P17
		#1 J.Woods rush for 15 yards gain to the ULM04 (#6 K.Swinney; #7 K.Johnson), 1ST DOWN.	R18
1-G		#7 T.Powell pass complete to #1 J.Woods for 4 yards to the ULM00 TOUCHDOWN, clock 00:36. (00:36) Timeout by ULM.	

(00:36) Timeout by ULM. ULM03 #7 T.Powell pass attempt Failed.

Troy 16, ULM 29. 11 plays, 80 yards, 02:45

(00:36) Timeout by ULM.

POWERED BY genius sports



#6 K.Coale onside kickoff 24 yards to the ULM41, End Of Play. ULM drive starts at $00{:}35$

1-10 ULM41 Kneel down by ULM at ULM39 for loss of 2 yards. 1 plays, -2 yards, 00:35

		Time		1st D	owns		Conve	rsions			
Summary	Score	Poss	R	Р	Х	Т	3rd	4td	Rushing	Passing	Penalties
Troy	6	08:15	1	9	0	10	0-1	0-0	4-4	17-21-1-149	1-10
ULM	9	06:45	1	0	0	1	1-4	0-0	10-9	0-2-0-0	2-15





6-9

FOURTH QUARTER							T	RY				ULN	1	
Score								6				9		
FIRST DOWNS								10				1		
RUSHES-YARDS (N	ET)							4-4				10-9)	
PASSING YDS (NET	Γ)						-	149				0		
Passes Cmp-Att-Int							17	-21-1				0-2-0)	
TOTAL OFFENSE P	LAYS-YA	RDS					25	-153				12-9)	
Fumble Returns-Yard	ls						(0-0				0-0		
Punt Returns-Yards							· · · · · · · · · · · · · · · · · · ·	1-6				1-9		
Kickoff Returns-Yard	S							0-0				1-14	Ļ	
Interception Returns-	(0-0				1-96								
Punts (Number-Avg)	1-	1-51.0				3-51.0								
Fumbles-Lost							(0-0				1-0		
Penalties-Yards							1	-10				2-15	5	
Possession Time	08	08:15				06:45								
Third-Down Conversi	0	0 of 1				1 of 4								
Fourth-Down Convers	0	0 of 0				0 of 0								
Red-Zone Scores-Ch	ances							1-2				0-0		
		TR	ΟΥ						UL	М				
Rushing	No.	Gain	Loss	Net	TD I	.g Av	g Rushing	No.	Gain	Loss	Net	TD	Lg	Av
Jamontez Woods	2	18	0	18	0 .	15 9.0	Andrew Henry	5	34	1	33	0	26	6.6
Taylor Powell	2	0	14	-14	0	0 -7.	0 Abraham Alce	1	0	0	0	0	0	0.0
							Rhett Rodriguez	2	3	15	-12	0	3	-6.0
							TEAM	2	0	12	-12	0	0	-6.0
Passing	ng C-A-I		Yds	TD	Long	Sack	Passing	C-A-I	I Y	′ds 1	D	Long	g	Sack
Taylor Powell	17-2	17-21-1		1	29	2	Rhett Rodriguez	0-2-0		0	0 0		0	
Receiving	TAR	No.	Yards	YAC	C TD	Long	Receiving	TAR	No.	Yards	YA	AC	TD	Long
Jabre Barber	5	4	27	4	0	7	Boogie Knight	1	0	0	()	0	0
Jamontez Woods	4	4	15	17	1	6	Dariyan Wiley	1	0	0	()	0	0
Reggie Todd	3	3	47	8	0	29								
B.J. Smith	3	3	28	15	0	14								
Punting	No.	Yds	Avg	Long	g In2	20 ТЕ	B Punting	No.	Yds	Avg	Lor	ng	In20	TE
Luke Magliozzi	1	51	51.0	51	0	0	Devyn McCormick	3	153	51.0	55	5	1	1
Punt Returns	No.		Yards	Т	D	Long	Punt Returns	No.		Yards	ls TD		Long	
Tez Johnson	1	1		6 0		6	Boogie Knight	1		9 0		0	9	
Kick Returns	Returns No.		Yards TD		D	Long	Kick Returns	No.		Yards	s TD		Long	
							Boogie Knight	1		14		0		14
Tackles	UA-A		Total	tal Sack		TFL	Tackles	UA-A		Total	Sacks		s TFL	
Elgin Griffin	1-1	1-1 2 0.0		0.0	0.0	Jabari Johnson	4-0		4	0.0		0.0		
Javon Solomon	2-0 2 0.0		0.0	1.0	Keyshawn Johnson	1-2		3	1.0		1.0			
Charles Strong	arles Strong 0-1		1		0.0	0.0	Quae Drake	1-2		3	0.0		0.0	
Jordan Anthony	Anthony 0-1 1		0.0		0.0	Traveion Webster	2-1		3	0.0		0.0		
Qtr Time Scoring	Play													V-H
4th 13:52 ULM - #4	-	v SAF	ETY. 00:4	4										0-2
4th 09:40 ULM - #1		•			urn (#31	C.Suthe	rland kick), 01:46							0-9
			,		(- //							

4th 00:36 TRY - #1 J.Woods 4 yd pass from #7 T.Powell (#5 J.Barber pass from #7 T.Powell failed), 11-80, 02:45

