

SCORE BY QUARTERS

Team	1st	2nd	3rd	4th	Total
Texas	13	10	3	6	32
TCU	14	3	3	7	27

SCORING SUMMARY

Qtr	Time	Scoring Play	V-H
1st	14:08	TCU - #6 Z.Evans 12 yd rush (#39 G.Kell kick), 2-13, 00:40	0-7
1st	10:02	TEX - #17 C.Dicker 38 yd FG, 10-36, 03:57	3-7
1st	04:57	TEX - #5 B.Robinson 27 yd rush (#17 C.Dicker kick), 8-99, 04:00	10-7
1st	02:50	TEX - #17 C.Dicker 38 yd FG, 4-3, 01:00	13-7
1st	00:33	TCU - #10 J.Spielman 11 yd pass from #15 M.Duggan (#39 G.Kell kick), 6-75, 02:17	13-14
2nd	13:22	TEX - #17 C.Dicker 26 yd FG, 4-1, 00:55	16-14
2nd	07:19	TCU - #39 G.Kell 25 yd FG, 15-67, 05:56	16-17
2nd	04:01	TEX - #5 B.Robinson 4 yd rush (#17 C.Dicker kick), 7-55, 03:12	23-17
3rd	07:19	TEX - #17 C.Dicker 28 yd FG, 7-56, 03:10	26-17
3rd	03:45	TCU - #39 G.Kell 36 yd FG, 7-56, 03:34	26-20
4th	13:46	TEX - #4 J.Whittington 32 yd pass from #11 C.Thompson (#6 J.Moore pass from #11 C.Thompson failed), 12-75, 04:59	32-20
4th	04:23	TCU - #33 K.Miller 2 yd rush (#39 G.Kell kick), 13-99, 05:09	32-27

TIME DETAILS

Kickoff time: 11:06 AM End of Game: 02:31 PM Total elapsed: 03:24

OFFICIALS

Referee: Tuta Salaam Umpire: Bill Bishop Linesman: Matt Burks Line judge: Kelly Deterding Back judge: Chris Alston Field judge: Rich Almeroth Side judge: Lo van Pham Center judge: Dan Scanlan Replay Official: Jack McDonald

WEATHER

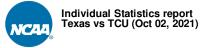
Weather: Cloudy 75 F Wind: South West 6 mph





FULL GAME	ТЕХ	TCU
FIRST DOWNS	25	24
Rushing	16	11
Passing	6	9
Penalty	3	4
NET YARDS RUSHING	272	169
Rushing Attempts	53	41
Average Per Rush	5.1	4.1
Rushing Touchdowns	2	2
Yards Gained Rushing	295	197
Yards Lost Rushing	23	28
NET YARDS PASSING	142	182
Completions-Attempts-Int	12-22-1	20-28-0
Average Per Attempt	6.5	6.5
Average Per Completion	11.8	9.1
Passing Touchdowns	1	1
TOTAL OFFENSE YARDS	414	351
Total offense plays	75	69
Average Gain Per Play	5.5	5.1
Fumbles: Number-Lost	1-0	3-3
Penalties: Number-Yards	9-97	7-80
PUNTS-YARDS	2-93	3-144
Average Yards Per Punt	46.5	48.0
Net Yards Per Punt	45.5	48
Inside 20	1	2
50+ Yards	1	2
Touchbacks	0	0
Fair catch	1	1
KICKOFF-YARDS	8-514	6-347
Average Yards Per Kickoff	64.2	57.8
Net Yards Per Kickoff	33.1	32
Touchbacks	4	2
Fair Catch Yards	25	0
Punt returns: Number-Yards-TD	0-0-0	1-2-0
Average Per Return	0.0	2.0
Kickoff returns: Number-Yds-TD	4-105-0	3-124-0
Average Per Return	26.2	41.3
Interceptions: Number-Yds-TD	0-0-0	1-0-0
Fumble Returns: Number-Yds-TD	2-19-0	0-0-0
Miscellaneous Yards	0	0
Possession Time	32:48	27:12
1st Quarter	09:39	05:21
2nd Quarter	05:47	09:13
3rd Quarter	08:28	06:32
4th Quarter	08:54	06:06
Third-Down Conversions	6-15	6-12
Fourth-Down Conversions	1-2	1-1
Red-Zone Scores-Chances	5-6	5-5
Touchdowns	1-6	3-5
Field goals	4-6	2-5
Sacks By: Number-Yards	1-7	2-21
PAT Kicks	2-2	3-3
Field Goals	4-4	2-2
Points off Turnover	6	0





FULL GAME

TEXAS

RUSHING	No.	Gain	Loss	Net	TD	Lg	Avg
Bijan Robinson	35	217	1	216	2	27	6.2
Casey Thompson	8	56	21	35	0	41	4.4
Roschon Johnson	7	22	0	22	0	6	3.1
TEAM	3	0	1	-1	0	0	-0.3
Totals:	53	295	23	272	2	41	5.1

PASSING		C-A	-I	Yds	TD	L	ong	Sack
Casey Thompson		12-2	2-1	142	1		37	2
	Totals:	12-2	2-1	142	1		37	2
RECEIVING		TAR	No.	Yard	s Y	AC	TD	Long
Jordan Whittington		4	3	79		21	1	37
Joshua Moore		5	3	13		2	0	11
Bijan Robinson		3	2	22		31	0	16
Keilan Robinson		2	2	13		18	0	12
Roschon Johnson		1	1	8		9	0	8
Xavier Worthy		6	1	7		10	0	7
Marcus Washington		1	0	0		0	0	0
	Totals:	22	12	142	: ! !	91	1	37

PUNTING			No.	Yds	Avg	Lo	ng	In20	ΤВ
Cameron Dicker			2	93	46.5	5	2	1	0
	Tot	als:	2	93	46.5	5	2	1	0
RETURNS		Punt		I	Kickof	f	lı İr	nterce	pt
	No	Yds	Lg	No	Yds	Lg	No	Yds	Lg
D'Shawn Jamison	0	0	0	2	76	38	0	0	0
Luke Brockermeyer	0	0	0	1	14	14	0	0	0
Xavier Worthy	0	0	0	1	15	15	0	0	0
Totals:	0	0	0	4	105	38	0	0	0

Qtr	Tim	ie	Dist	R	esult
1st	10:0)2	38	G	OOD
1st	02:5	50	38	G	OOD
2nd 13:22		26	G	OOD	
3rd	07:	19	28	G	OOD
No.	Yard	s	Avg	тв	OB
8	514		64.2	4	0
Rush	Rcv	KR	PR	IR	Total
216	22	0	0	0	238
0	79	0	0	0	79
0	0	76	0	0	76
35	0	0	0	0	35
	1st 1st 2nd 3rd No. 8 Rush 216 0 0	1st 10:0 1st 02:1 2nd 13:2 3rd 07: No. Yard 8 514 Rush Rcv 216 22 0 79 0 0	1st 10:02 1st 02:50 2nd 13:22 3rd 07:19 No. Yards 8 514 Rush Rcv KR 216 22 0 0 79 0 0 0 76	1st 10:02 38 1st 02:50 38 2nd 13:22 26 3rd 07:19 28 No. Yards Avg 8 514 64.2 Rush Rcv K 216 22 0 0 0 79 0 0 0 79 0 7	1st 10:02 38 G 1st 02:50 38 G 2nd 13:22 26 G 3rd 07:19 28 G No. Yards Avg TB 8 514 64.2 4 Rush Rcv KR PR IR 216 22 0 0 0 0 79 0 0 0 0 75 0 0

FUMBLES

Texas - Casey Thompson 1-0 TCU - Derius Davis 2-2,Max Duggan 1-1

TCU

RUSHING			No). G	iain	Loss	Net	Т) I	.g	Avg
Zach Evans			15	5 -	113	0	113	1	:	33	7.5
Max Duggan			16	6	52	19	33	0		10	2.1
Kendre Miller			5		18	0	18	1		7	3.6
Emari Demercado			4		14	0	14	0		7	3.5
Derius Davis			1		0	9	-9	0		0	-9.0
	Tota	ls:	41	1 1	197	28	169	2	;	33	4.1
PASSING				C-A	- I	Yds	TD	Lo	ong		Sack
Max Duggan			2	20-28	8-0	182	1	1	25		1
	Tot	als:	1	20-2	8-0	182	1	1	25		1
RECEIVING			Т	AR	No.	Yard	s Y	AC	TD	l	ong
Derius Davis				8	6	35	1	4	0		18
Taye Barber				4	3	37		5	0		23
Quentin Johnston				3	3	37		2	0		22
Zach Evans				5	3	11	1	7	0		5
JD Spielman				2	2	36	1	7	1		25
Kendre Miller				2	2	20	1	8	0		15
Quincy Brown				3	1	6		0	0		6
Savion Williams				1	0	0		0	0		0
	Tot	als:		28	20	182	7	'3	1		25
PUNTING			N	lo.	Yds	Avg	Lo	ng	In	20	ΤВ
Jordy Sandy				3	144	48.0	6	2	2	2	0
	Tot	als:		3	144	48.0	6	2	2	2	0
RETURNS		Pu	nt			Kicko	ff		Inte	rce	ept
	No	Yd	s	Lg	No	Yds	Lg	No) Y	′ds	Lg
Derius Davis	1	2		2	0	0	0	0		0	0
JD Spielman	0	0		0	2	105	87	0		0	0
Emari Demercado	0	0		0	1	19	19	0		0	0
Nook Bradford	0	0		0	0	0	0	1		0	0
Totals:	1	2		2	3	124	87	1		0	0
FIELD GOALS				Qtr		Time	Di	st		Res	ult
Griffin Kell				2nd		07:19	2	5			OD
Griffin Kell				3rd		03:45	3	6	(GO	OD

KICKOFFS	No.	Yard	s /	Avg	ΤВ	OB
Griffin Kell	6	347	:	57.8	2	0
ALL-PURPOSE	Rush	Rcv	KR	PR	IR	Total
JD Spielman	0	36	105	0	0	141
Zach Evans	113	11	0	0	0	124
Kendre Miller	18	20	0	0	0	38
Taye Barber	0	37	0	0	0	37






FULL GAME TEXAS

#	Name		Solo	Ast	Total	Sacks-Yds	TFL-Yds	FF	FR-Yds	Int-Yds	BrUp	Blks	QBH
0	DeMarvion Overshow	/n	8	2	10	0.0-0	0.0-0	0	1-0	0-0	0	0	0
47	Luke Brockermeyer		5	4	9	0.0-0	0.0-0	0	0-0	0-0	0	0	0
11	Anthony Cook		6	2	8	1.0-7	2.0-9	1	1-4	0-0	0	0	0
3	Jacoby Jones		4	1	5	0.0-0	0.0-0	0	0-0	0-0	0	0	0
25	B.J. Foster		3	2	5	0.0-0	0.0-0	0	0-0	0-0	0	0	0
28	Jerrin Thompson		1	4	5	0.0-0	0.0-0	0	0-0	0-0	0	0	0
93	T'Vondre Sweat		2	2	4	0.0-0	0.0-0	0	0-0	0-0	1	0	0
21	Kitan Crawford		3	0	3	0.0-0	0.0-0	0	0-0	0-0	0	0	0
41	Jaylan Ford		3	0	3	0.0-0	0.0-0	0	0-0	0-0	0	0	0
5	D'Shawn Jamison		2	1	3	0.0-0	0.0-0	0	1-15	0-0	0	0	0
90	Byron Murphy II		1	1	2	0.0-0	1.0-3	0	0-0	0-0	0	0	0
46	Ray Thornton		1	1	2	0.0-0	0.0-0	0	0-0	0-0	0	0	0
18	Ovie Oghoufo		0	2	2	0.0-0	0.0-0	0	0-0	0-0	0	0	0
7	Keilan Robinson		1	0	1	0.0-0	0.0-0	0	0-0	0-0	0	0	0
31	Jamier Johnson		1	0	1	0.0-0	0.0-0	0	0-0	0-0	0	0	0
45	Vernon Broughton		1	0	1	0.0-0	0.0-0	0	0-0	0-0	0	0	0
98	Moro Ojomo		1	0	1	0.0-0	0.0-0	0	0-0	0-0	0	0	0
43	Jett Bush		0	1	1	0.0-0	0.0-0	0	0-0	0-0	0	0	0
4	Darion Dunn		0	1	1	0.0-0	0.0-0	0	0-0	0-0	0	0	0
		Totals	43	24	67	1.0-7	3.0-12	1	3-19	0-0	1	0	0

тси

#	Name	Solo	Ast	Total	Sacks-Yds	TFL-Yds	FF	FR-Yds	Int-Yds	BrUp	Blks	QBH
1	Tre'Vius Hodges-Tomlinson	6	3	9	0.0-0	0.0-0	1	0-0	0-0	0	0	0
98	Dylan Horton	3	6	9	2.0-21	2.0-21	0	0-0	0-0	0	0	1
28	Nook Bradford	6	2	8	0.0-0	1.0-1	0	0-0	1-0	0	0	0
6	Jamoi Hodge	5	3	8	0.0-0	0.0-0	0	0-0	0-0	0	0	0
25	Wyatt Harris	5	0	5	0.0-0	0.0-0	0	0-0	0-0	1	0	0
20	La'Kendrick VanZandt	4	1	5	0.0-0	0.0-0	0	0-0	0-0	0	0	0
32	Ochaun Mathis	3	2	5	0.0-0	0.0-0	0	0-0	0-0	0	0	1
91	Patrick Jenkins	3	1	4	0.0-0	0.0-0	0	0-0	0-0	0	0	0
15	Josh Foster	2	2	4	0.0-0	0.0-0	0	0-0	0-0	0	0	0
13	Dee Winters	1	2	3	0.0-0	0.0-0	0	0-0	0-0	1	0	0
95	Terrell Cooper	1	2	3	0.0-0	0.0-0	0	0-0	0-0	0	0	1
9	C.J. Ceasar	1	1	2	0.0-0	1.0-1	0	0-0	0-0	0	0	0
10	Da'Veawn Armstead	0	2	2	0.0-0	0.0-0	0	0-0	0-0	0	0	0
11	Derius Davis	1	0	1	0.0-0	0.0-0	0	0-0	0-0	0	0	0
39	Griffin Kell	1	0	1	0.0-0	0.0-0	0	0-0	0-0	0	0	0
24	Deryl Reynolds	1	0	1	0.0-0	0.0-0	0	0-0	0-0	0	0	0
4	Michael Onyemaobi	1	0	1	0.0-0	0.0-0	0	0-0	0-0	0	0	0
87	Blake Nowell	1	0	1	0.0-0	0.0-0	0	0-0	0-0	0	0	0
11	Khari Coleman	1	0	1	0.0-0	0.0-0	0	0-0	0-0	0	0	0
16	D'Arco Perkins-McAllister	0	1	1	0.0-0	0.0-0	0	0-0	0-0	0	0	0
7	TJ Carter	0	1	1	0.0-0	0.0-0	0	0-0	0-0	0	0	0
21	Noah Daniels	0	1	1	0.0-0	0.0-0	0	0-0	0-0	0	0	0
97	Earl Barquet	0	0	0	0.0-0	0.0-0	0	0-0	0-0	0	0	1
	Totals	46	30	76	2.0-21	4.0-23	1	0-0	1-0	2	0	4





TEXAS

			Drive Start	ed		Drive I	Ended	Consu	ned
Team	Qtr	Spot	Time	Obtained	Spot	Time	How lost	PI - Yds	TOP
TEX	1st	TEX44	13:59	Kickoff	TCU20	10:02	*FIELD GOAL	10 - 36	03:57
TEX		TEX01	08:57	Punt	TCU00	04:57	*TOUCHDOWN	8 - 99	04:00
TEX		TCU23	03:50	Fumble	TCU20	02:50	*FIELD GOAL	4 - 3	01:00
TEX		TEX26	00:26	Kickoff	TEX41	14:17	Punt	5 - 15	01:09
TEX	2nd	TCU09	14:17	Punt	TCU08	13:22	*FIELD GOAL	4 - 1	00:55
TEX		TEX45	07:13	Kickoff	TCU00	04:01	*TOUCHDOWN	7 - 55	03:12
TEX		TEX10	01:52	Punt	TEX31	01:01	Interception	3 - 21	00:51
TEX	3rd	TEX23	14:52	Kickoff	TEX15	13:27	Punt	38	01:25
TEX		TEX34	10:29	Fumble	TCU10	07:19	*FIELD GOAL	7 - 56	03:10
TEX		TEX25	03:45	Kickoff	TCU00	13:46	*TOUCHDOWN	12 - 75	04:59
TEX	4th	TEX42	12:49	Punt	TCU01	09:32	Downs	7 - 57	03:17
TEX		TEX30	04:23	Kickoff	TCU36	00:00	End of half	9 - 34	04:23

Texas	Q1	Q2	Q3	Q4	H1	H2	Total
Time of possession	09:39	05:47	08:28	08:54	15:26	17:22	32:48
3rd down conversions	1-5	1-2	3-5	1-3	2-7	4-8	6-15
Average field position	TEX37	TEX49	TEX27	TEX36	TEX42	TEX31	TEX37
4th down conversions	1-1	0-0	0-0	0-1	1-1	0-1	1-2

TCU

			Drive Sta	rted		Drive I	Ended	Consumed			
Team	Qtr	Spot	Time	Obtained	Spot	Time	How lost	PI - Yds	TOP		
TCU	1st	TEX13	14:48	Kickoff	TEX00	14:08	*TOUCHDOWN	2 - 13	00:40		
TCU		TCU25	10:02	Kickoff	TCU37	08:57	Punt	3 - 12	01:05		
TCU		TCU25	04:57	Kickoff	TCU38	03:50	Fumble	4 - 13	01:07		
TCU		TCU25	02:50	Kickoff	TEX00	00:33	*TOUCHDOWN	6 - 75	02:17		
TCU	2nd	TCU25	13:15	Kickoff	TEX08	07:19	*FIELD GOAL	15 - 67	05:56		
TCU		TCU18	03:56	Kickoff	TCU39	01:52	Punt	6 - 21	02:04		
TCU		TCU24	01:01	Interception	TCU33	00:00	End of half	5 - 9	01:01		
TCU	3rd	TCU44	13:27	Punt	TEX45	10:29	Fumble	7 - 11	02:58		
TCU		TCU25	07:19	Kickoff	TEX19	03:45	*FIELD GOAL	7 - 56	03:34		
TCU	4th	TCU25	13:46	Kickoff	TCU27	12:49	Punt	3 - 2	00:57		
TCU		TCU01	09:32	Downs	TEX00	04:23	*TOUCHDOWN	13 - 99	05:09		


TCU	Q1	Q2	Q3	Q4	H1	H2	Total
Time of possession	05:21	09:13	06:32	06:06	14:34	12:38	27:12
3rd down conversions	1-2	1-5	2-3	2-3	2-7	4-6	6-13
Average field position	TCU41	TCU22	TCU35	TCU13	TCU33	TCU24	TCU29
4th down conversions	0-0	1-1	0-0	0-0	1-1	0-0	1-1





		Drive Started			1	Drive I	Ended	Consumed			
Team	Qtr	Spot	Time	Obtained	Spot	Time	How lost	PI - Yds	TOP		
TCU	1st	TEX13	14:48	Kickoff	TEX00	14:08	*TOUCHDOWN	2 - 13	00:40		
TEX		TEX44	13:59	Kickoff	TCU20	10:02	*FIELD GOAL	10 - 36	03:57		
TCU		TCU25	10:02	Kickoff	TCU37	08:57	Punt	3 - 12	01:05		
TEX		TEX01	08:57	Punt	TCU00	04:57	*TOUCHDOWN	8 - 99	04:00		
TCU		TCU25	04:57	Kickoff	TCU38	03:50	Fumble	4 - 13	01:07		
TEX		TCU23	03:50	Fumble	TCU20	02:50	*FIELD GOAL	4 - 3	01:00		
TCU		TCU25	02:50	Kickoff	TEX00	00:33	*TOUCHDOWN	6 - 75	02:17		
TEX		TEX26	00:26	Kickoff	TEX41	14:17	Punt	5 - 15	01:09		
TEX	2nd	TCU09	14:17	Punt	TCU08	13:22	*FIELD GOAL	4 - 1	00:55		
TCU		TCU25	13:15	Kickoff	TEX08	07:19	*FIELD GOAL	15 - 67	05:56		
TEX		TEX45	07:13	Kickoff	TCU00	04:01	*TOUCHDOWN	7 - 55	03:12		
TCU		TCU18	03:56	Kickoff	TCU39	01:52	Punt	6 - 21	02:04		
TEX		TEX10	01:52	Punt	TEX31	01:01	Interception	3 - 21	00:51		
TCU		TCU24	01:01	Interception	TCU33	00:00	End of half	5 - 9	01:01		
TEX	3rd	TEX23	14:52	Kickoff	TEX15	13:27	Punt	38	01:25		
TCU		TCU44	13:27	Punt	TEX45	10:29	Fumble	7 - 11	02:58		
TEX		TEX34	10:29	Fumble	TCU10	07:19	*FIELD GOAL	7 - 56	03:10		
TCU		TCU25	07:19	Kickoff	TEX19	03:45	*FIELD GOAL	7 - 56	03:34		
TEX		TEX25	03:45	Kickoff	TCU00	13:46	*TOUCHDOWN	12 - 75	04:59		
TCU	4th	TCU25	13:46	Kickoff	TCU27	12:49	Punt	3 - 2	00:57		
TEX		TEX42	12:49	Punt	TCU01	09:32	Downs	7 - 57	03:17		
TCU		TCU01	09:32	Downs	TEX00	04:23	*TOUCHDOWN	13 - 99	05:09		
TEX		TEX30	04:23	Kickoff	TCU36	00:00	End of half	9 - 34	04:23		





TEXAS

-					
Pos	##	OFFENSE	Pos	##	OFFENSE
WR	4	Whittington, Jordan	WR	1	Johnston, Quentin
RB	5	Robinson, Bijan	RB	6	Evans, Zach
WR	6	Moore, Joshua	WR	11	Davis, Derius
WR	8	Worthy, Xavier	QB	15	Duggan, Max
QB	11	Thompson, Casey	WR	22	Conwright, Blair
OL	65	Majors, Jake	OG	53	Lanz, John
OL	68	Kerstetter, Derek	OT	55	Eze, Obinna
OL	70	Jones, Christian	OC	69	McMillon, Coy
OL	75	Angilau, Junior	OT	74	Coker, Andrew
OL	78	Okafor, Denzel	OT	77	Coleman, Brandon
TE	80	Brewer, Cade	WR	88	Brown, Quincy
Pos	##	DEFENSE	Pos	##	DEFENSE
Pos LB	## 0	DEFENSE Overshown, DeMarvion	Pos CB	## 1	DEFENSE Hodges-Tomlinson, Tre'Vius
		-			
LB	0	Overshown, DeMarvion	СВ	1	Hodges-Tomlinson, Tre'Vius
LB DL	0 3	Overshown, DeMarvion Jones, Jacoby	CB S	1 7	Hodges-Tomlinson, Tre'Vius Carter, TJ
LB DL DB	0 3 4	Overshown, DeMarvion Jones, Jacoby Dunn, Darion	CB S CB	1 7 9	Hodges-Tomlinson, Tre'Vius Carter, TJ Ceasar, C.J.
LB DL DB DB	0 3 4 5	Overshown, DeMarvion Jones, Jacoby Dunn, Darion Jamison, D'Shawn	CB S CB LB	1 7 9 13	Hodges-Tomlinson, Tre'Vius Carter, TJ Ceasar, C.J. Winters, Dee
LB DL DB DB DB	0 3 4 5 11	Overshown, DeMarvion Jones, Jacoby Dunn, Darion Jamison, D'Shawn Cook, Anthony	CB S CB LB S	1 7 9 13 20	Hodges-Tomlinson, Tre'Vius Carter, TJ Ceasar, C.J. Winters, Dee VanZandt, La'Kendrick
LB DL DB DB DB DB	0 3 4 5 11 25	Overshown, DeMarvion Jones, Jacoby Dunn, Darion Jamison, D'Shawn Cook, Anthony Foster, B.J.	CB S CB LB S LB	1 7 9 13 20 25	Hodges-Tomlinson, Tre'Vius Carter, TJ Ceasar, C.J. Winters, Dee VanZandt, La'Kendrick Harris, Wyatt
LB DL DB DB DB DB DB	0 3 4 5 11 25 28	Overshown, DeMarvion Jones, Jacoby Dunn, Darion Jamison, D'Shawn Cook, Anthony Foster, B.J. Thompson, Jerrin	CB S CB LB S LB S S	1 7 9 13 20 25 28	Hodges-Tomlinson, Tre'Vius Carter, TJ Ceasar, C.J. Winters, Dee VanZandt, La'Kendrick Harris, Wyatt Bradford, Nook
LB DL DB DB DB DB DB LB	0 3 4 5 11 25 28 46	Overshown, DeMarvionJones, JacobyDunn, DarionJamison, D'ShawnCook, AnthonyFoster, B.J.Thompson, JerrinThornton, Ray	CB S CB LB S LB S S DE	1 7 9 13 20 25 28 32	Hodges-Tomlinson, Tre'Vius Carter, TJ Ceasar, C.J. Winters, Dee VanZandt, La'Kendrick Harris, Wyatt Bradford, Nook Mathis, Ochaun

TCU

Texas

2-Johnson, Roschon, 7-Robinson, Keilan, 14-Schooler, Brenden, 15-Washington, Marcus, 16-Dixon, Kelvontay, 17-Dicker, Cameron, 18-Wiley, Jared, 18-Oghoufo, Ovie, 21-Crawford, Kitan, 31-Johnson, Jamier, 37-Blackwell Jr., Morice, 41-Ford, Jaylan, 43-Edwards, Zach, 43-Bush, Jett, 44-Owens, Tyler, 45-Broughton, Vernon, 54-Mader, Justin, 67-Imade, Tope, 69-Karic, Andrej, 85-Helm, Gunnar, 90-Murphy II, Byron, 93-Sweat, T'Vondre, 95-Collins, Alfred

TCU

0-Brooks, Marcel, 3-Demercado, Emari, 4-Onyemaobi, Michael, 4-Barber, Taye, 6-Hodge, Jamoi, 10-Spielman, JD, 10-Armstead, Da'Veawn, 11-Coleman, Khari, 12-Spivey, Geor'quarius, 13-Neufeld, Jake, 15-Foster, Josh, 16-Perkins-McAllister, D'Arco, 18-Williams, Savion, 21-Daniels, Noah, 23-Jenkins, Keontae, 24-Reynolds, Deryl, 27-McMillan, Jaionte, 27-Henderson, Gunnar, 31-Sandy, Jordy, 33-Miller, Kendre, 33-Armstrong, Thomas, 34-Marcheselli, Zach, 35-Harris, Hilton, 39-Kell, Griffin, 42-Matiscik, Brent, 44-Ellison, Colt, 47-Ware, Carter, 49-Ortiz, Antonio, 65-Altman, Colson, 76-Hayes, Garrett, 79-Avila, Steve, 80-Rogers, D'Andre, 84-DiNunzio, Dominic, 87-Nowell, Blake, 89-Powers, Jack, 93-Ellis, George, 97-Barquet, Earl

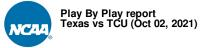




1 et Ouartor

1st Quarter	
Texas wins toss and defers; TCU will receive; TEX will defend South end-zone. #17 C.Dicker kickoff 65 yards to the TCU00 #10 J.Spielman return 87 yards to the TEX13 (#7 K.Robinson).	
TCU drive starts at 14:48	
1-10 TEX13 #15 M.Duggan rush for 1 yard gain to the TEX12 (#3 J.Jones).	D 4
2-9 TEX12 #6 Z.Evans rush for 12 yards gain to the TEX00 TOUCHDOWN, clock 14:08, 1ST DOWN. TEX03 #39 G.Kell kick attempt good.	R1
Texas 0, TCU 7.	
<i>2 plays, 13 yards, 00:40</i> #39 G.Kell kickoff 59 yards to the TEX06 #5 D.Jamison return 38 yards to the TEX44 (#10 D.Armstead; #16 D.Perkins-	
McAllister).	
Texas drive starts at 13:59 1-10 TEX44 #11 C.Thompson pass incomplete to #6 J.Moore.	
2-10 TEX44 #5 B.Robinson rush for 9 yards gain to the TCU47 (#28 N.Bradford).	_
3-1 TCU47 #11 C.Thompson rush for 2 yards gain to the TCU45 (#25 W.Harris), 1ST DOWN. 1-10 TCU45 #11 C.Thompson pass complete to #5 B.Robinson for 16 yards to the TCU29 (#28 N.Bradford), 1ST DOWN.	R1 P2
1-10 TCU29 #5 B.Robinson rush for 8 yards gain to the TCU21 (#28 N.Bradford).	
2-2 TCU21 #5 B.Robinson rush for 7 yards gain to the TCU14 (#28 N.Bradford), 1ST DOWN.1-10 TCU14 #5 B.Robinson rush for 3 yards gain to the TCU11 (#25 W.Harris).	R3
2-7 TCU11 #2 R.Johnson rush for 6 yards gain to the TCU05 (#91 P.Jenkins).	
3-1 TCU05 PENALTY TEX False Start (#18 J.Wiley) 5 yards from TCU05 to TCU10. NO PLAY. 3-6 TCU10 #11 C.Thompson sacked for loss of 10 yards to the TCU20 (#98 D.Horton).	
4-16 TCU20 #17 C.Dicker field goal attempt from 38 yards GOOD, clock 10:02.	
Texas 3, TCU 7. 10 plays, 36 yards, 03:57	
#17 C.Dicker kickoff 65 yards to the TCU00, Touchback.	
TCU drive starts at 10:02	Vo
1-10 TCU25 #15 M.Duggan pass incomplete to #4 T.Barber, 1ST DOWN, PENALTY TEX Pass Interference (#28 J.Thompson) 7 yards from TCU25 to TCU32, 1ST DOWN. NO PLAY.	X2
1-10 TCU32 #15 M.Duggan pass complete to #6 Z.Evans for 3 yards to the TCU35 (#0 D.Overshown).	
 2-7 TCU35 #15 M.Duggan pass complete to #4 T.Barber for 2 yards to the TCU37 (#11 A.Cook; #28 J.Thompson). 3-5 TCU37 #15 M.Duggan pass incomplete to #6 Z.Evans. 	
4-5 TCU37 #31 J.Sandy punt 62 yards to the TEX01.	
3 plays, 12 yards, 01:05 Texas drive starts at 08:57	
1-10 TEX01 #5 B.Robinson rush for 4 yards gain to the TEX05 (#7 T.Carter; #20 L.VanZandt).	
2-6 TEX05 #5 B.Robinson rush for 2 yards gain to the TEX07 (#25 W.Harris). 3-4 TEX07 #11 C.Thompson pass incomplete to #4 J.Whittington broken up by #7 T.Carter QB hurried by #11 K.Coleman PENALTY	X4
TCU Targeting (#7 T.Carter) 15 yards from TEX07 to TEX22, 1ST DOWN. NO PLAY.	DE
1-10 TEX22 #11 C.Thompson rush for 41 yards gain to the TCU37 fumbled by #11 C.Thompson at TCU37 forced by #1 T.Hodges- Tomlinson (#1 T.Hodges-Tomlinson), out of bounds, 1ST DOWN.	R5
1-10 TCU37 #11 C.Thompson pass complete to #6 J.Moore for 1 yard loss to the TCU38 (#9 C.Ceasar).	
2-11 TCU38 #5 B.Robinson rush for 1 yard loss to the TCU39 (#28 N.Bradford). 3-12 TCU39 #11 C.Thompson pass complete to #6 J.Moore for 11 yards to the TCU28 (#20 L.VanZandt).	
4-1 TCU28 #2 R.Johnson rush for 1 yard gain to the TCU27 (#32 O.Mathis; #98 D.Horton), 1ST DOWN.	R6
1-10 TCU27 #5 B.Robinson rush for 27 yards gain to the TCU00 TOUCHDOWN, clock 04:57, 1ST DOWN. TCU03 #17 C.Dicker kick attempt good.	R7
Texas 10, TCU 7.	
<i>8 plays, 99 yards, 04:00</i> #17 C.Dicker kickoff 65 yards to the TCU00, Touchback.	
TCU drive starts at 04:57	
1-10 TCU25 #6 Z.Evans rush for 6 yards gain to the TCU31 (#47 L.Brockermeyer; #93 T.Sweat). 2-4 TCU31 #6 Z.Evans rush for 15 yards gain to the TCU46 (#0 D.Overshown; #28 J.Thompson), 1ST DOWN.	R3
1-10 TCU46 #6 Z.Evans rush for 1 yard gain to the TCU47 (#93 T.Sweat).	
2-9 TCU47 #11 D.Davis rush for 9 yards loss to the TCU38 fumbled by #11 D.Davis at TCU40 recovered by TEX #5 D.Jamison at TCU38 #5 D.Jamison return 15 yards to the TCU23 (#11 D.Davis).	
4 plays, 13 yards, 01:07	
Texas drive starts at 03:50 1-10 TCU23 #11 C.Thompson pass incomplete to #4 J.Whittington QB hurried by #95 T.Cooper.	
2-10 TCU23 #5 B.Robinson rush for 3 yards gain to the TCU20 (#98 D.Horton).	
 3-7 TCU20 #11 C.Thompson pass incomplete to #5 B.Robinson. 4-7 TCU20 #17 C.Dicker field goal attempt from 38 yards GOOD, clock 02:50. 	
Texas 13, TCU 7.	
<i>4 plays, 3 yards, 01:00</i> #17 C.Dicker kickoff 65 yards to the TCU00, Touchback.	
TCU drive starts at 02:50	D)/-
1-10 TCU25 #15 M.Duggan pass complete to #1 Q.Johnston for 22 yards to the TCU47 (#11 A.Cook), 1ST DOWN, PENALTY TEX Personal Foul (#43 J.Bush) 15 yards from TCU47 to TEX38, 1ST DOWN.	PX5
1-10 TEX38 #15 M.Duggan rush for 0 yards to the TEX38 (#93 T.Sweat; #18 O.Oghoufo).	5-
2-10 TEX38 #15 M.Duggan pass complete to #4 T.Barber for 23 yards to the TEX15 (#25 B.Foster), 1ST DOWN. 1-10 TEX15 #3 E.Demercado rush for 2 yards gain to the TEX13 (#28 J.Thompson).	P6
2-8 TEX13 #6 Z.Evans rush for 2 yards gain to the TEX11 (#93 T.Sweat).	
3-6 TEX11 #15 M.Duggan pass complete to #10 J.Spielman for 11 yards to the TEX00 TOUCHDOWN, clock 00:33, 1ST DOWN. TEX03 #39 G.Kell kick attempt good.	P7

POWERED BY genius sports



P8

Texas 13, TCU 14.

6 plays, 75 yards, 02:17 #39 G.Kell kickoff 62 yards to the TEX03 #5 D.Jamison return 38 yards to the TEX41 (#39 G.Kell) PENALTY TEX Personal Foul (#18 O.Oghoufo) 15 yards from TEX41 to TEX26.

Texas drive starts at 00:26

1-10 TEX26 PENALTY TEX False Start (#69 A.Karic) 5 yards from TEX26 to TEX21. NO PLAY.
1-15 TEX21 #5 B.Robinson rush for 7 yards gain to the TEX28 (#20 L.VanZandt).
2-8 TEX28 #11 C.Thompson pass complete to #4 J.Whittington for 10 yards to the TEX38, End Of Play, 1ST DOWN.

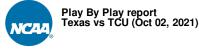
	Time 1st D				owns		Conve	ersions					
Summary	Score	Poss	R	Р	Х	Т	3rd	4td	Rushing	Passing	Penalties		
Texas	13	09:39	5	2	1	8	1-4	1-1	15-109	4-7-0-36	5-47		
TCU	14	05:21	2	3	2	7	1-2	0-0	9-30	5-6-0-61	1-15		





FIRST QUARTER								ΈX				TCU		
Score								13				14		
FIRST DOWNS								8				7		
RUSHES-YARDS (NE	T)						15	-109				9-30		
PASSING YDS (NET)								36				61		
Passes Cmp-Att-Int							4	-7-0				5-6-0)	
TOTAL OFFENSE PL	AYS-YA	RDS					22	-145				15-91		
Fumble Returns-Yards							1	-15				0-0		
Punt Returns-Yards							(0-0				0-0		
Kickoff Returns-Yards							2	-76				1-87		
Interception Returns-Y	ards						(0-0				0-0		
Punts (Number-Avg)							0	-0.0				1-62.0	C	
Fumbles-Lost								1-0				1-1		
Penalties-Yards							5	-47				1-15		
Possession Time							09	9:39				05:21		
Third-Down Conversion	าร						1	of 4				1 of 2	2	
Fourth-Down Conversi	ons						1	of 1				0 of 0)	
Red-Zone Scores-Cha	nces						2	2-2				2-2		
		TEX	AS						TC	U				
Rushing	No.	Gain	Loss	Net	TD	Lg Avg	Rushing	No.	Gain	Loss	Net	TD	Lg	Av
Bijan Robinson	10	70	1	69	1	27 6.9	Zach Evans	5	36	0	36	1	15	7.
Casey Thompson	3	43	10	33	0	41 11.0	Emari Demercado	1	2	0	2	0	2	2.0
Roschon Johnson	2	7	0	7	0	6 3.5	Max Duggan	2	1	0	1	0	1	0.5
							Derius Davis	1	0	9	-9	0	0	-9.
Passing	C-A-	I Y	Yds T	D	Long	Sack	Passing	C-A-	I Y	′ds T	D	Long	I	Sack
Casey Thompson	4-7-0)	36	0	16	1	Max Duggan	5-6-0) (61	1	23		0
Receiving	TAR	No.	Yards	YA	с то	Long	Receiving	TAR	No.	Yards	YA	AC	TD	Long
Joshua Moore	3	2	10	2	0	11	Taye Barber	2	2	25	4	1	0	23
Bijan Robinson	2	1	16	22	0	16	Quentin Johnston	1	1	22	()	0	22
Jordan Whittington	2	1	10	0	0	10	JD Spielman	1	1	11	8	3	1	11
							Zach Evans	2	1	3	5	5	0	3
Punting	No.	Yds	Avg	Lon	g In	20 TB	Punting	No.	Yds	Avg	Lor	ng	In20	TE
							Jordy Sandy	1	62	62.0	62	2	1	0
Punt Returns	No.		Yards	Т	D	Long	Punt Returns	No.		Yards		TD	L	.ong
Kick Returns	No.		Yards	Т	D	Long	Kick Returns	No.		Yards		TD	L	.ong
D'Shawn Jamison	2		76		C	38	JD Spielman	1		87		0		87
Tackles	UA	A	Total	S	acks	TFL	Tackles	UA	A	Total	:	Sacks		TFL
T'Vondre Sweat	2-2	2	4		0.0	0.0	Nook Bradford	5-()	5		0.0		1.0
Jerrin Thompson	1-2	2	3		0.0	0.0	Dylan Horton	2-1	1	3		1.0		1.0
Anthony Cook	1-1	1	2		0.0	0.0	La'Kendrick VanZandt	2-*	1	3		0.0		0.0
	ı 1-	1	2		0.0	0.0	Wyatt Harris	3-0)	3		0.0		0.0
														V-H
DeMarvion Overshowr	lay													0-7
DeMarvion Overshowr Qtr Time Scoring I		12 vd i	rush (#39	G.Kell k	ick). 2-1	3, 00:40								
DeMarvion Overshowr Qtr Time Scoring I 1st 14:08 TCU - #6	Z.Evans					3, 00:40								3-7
Demarvion Overshowr Qtr Time Scoring I 1st 14:08 TCU - #6 1st 10:02 TEX - #17	Z.Evans C.Dicke	er 38 yd	FG, 10-3	6, 03:57	7)							
DeMarvion Overshowr Qtr Time Scoring I	Z.Evans C.Dicke B.Robins	er 38 yd son 27 y	l FG, 10-3 yd rush (#	6, 03:57 17 C.Di	7)							3-7 10-7 13-7





2nd Quarter

- 1-10 TEX38 #5 B.Robinson rush for 3 yards gain to the TEX41 (#32 O.Mathis).
- TEX41 #11 C.Thompson pass incomplete to #6 J.Moore broken up by #13 D.Winters QB hurried by #32 O.Mathis. 2-7
- #11 C.Thompson pass incomplete to #8 X.Worthy 3-7 TEX41
- #17 C.Dicker punt 52 yards to the TCU07 muffed by #11 D.Davis at TCU07 recovered by TEX #0 D.Overshown at TCU09, 4-7 TEX41 End Of Play.

5 plays, 15 yards, 01:09

Texas drive starts at 14:17

- 1-G TCU09 #5 B.Robinson rush for 1 yard gain to the TCU08 (#13 D.Winters).
- TCU08 #11 C.Thompson pass incomplete to #8 X.Worthy. 2-G
- TCU08 #11 C.Thompson pass incomplete to #15 M.Washington broken up by #25 W.Harris. 3-G
- TCU08 #17 C.Dicker field goal attempt from 26 yards GOOD, clock 13:22 4-G
- Texas 16, TCU 14. 4 plays, 1 yards, 00:55

#17 C.Dicker kickoff 59 yards to the TCU06 #3 E.Demercado return 19 yards to the TCU25 (#21 K.Crawford). TCU drive starts at 13:15 1-10 TCU25 #6 Z.Evans rush for 3 yards gain to the TCU28 (#3 J.Jones). TCU28 #15 M.Duggan pass complete to #1 Q.Johnston for 4 yards to the TCU32 (#47 L.Brockermeyer). 2-7 3-3 TCU32 #6 Z.Evans rush for 6 yards gain to the TCU38 (#3 J.Jones; #47 L.Brockermeyer), 1ST DOWN. R8 1-10 TCU38 #15 M.Duggan pass complete to #11 D.Davis for 2 yards loss to the TCU36 (#11 A.Cook). 2-12 TCU36 #15 M.Duggan pass complete to #11 D.Davis for 18 yards to the TEX46, End Of Play, 1ST DOWN. P9 1-10 TEX46 #15 M.Duggan pass complete to #6 Z.Evans for 3 yards to the TEX43 (#0 D.Overshown; #18 O.Oghoufo). TEX43 #15 M.Duggan rush for 10 yards gain to the TEX33, End Of Play, 1ST DOWN. R10 2-7 1-10 TEX33 #15 M.Duggan pass incomplete to #6 Z.Evans. 2-10 TEX33 #3 E.Demercado rush for 7 yards gain to the TEX26 (#0 D.Overshown). 3-3 TEX26 #15 M.Duggan rush for 2 yards gain to the TEX24 (#0 D.Overshown). (08:58) Timeout by TCU. TFX24 #15 M.Duggan rush for 9 yards gain to the TEX15 (#11 A.Cook), 1ST DOWN. R11 4-1 1-10 TEX15 #15 M.Duggan pass complete to #11 D.Davis for 4 yards to the TEX11 (#47 L.Brockermeyer). #15 M.Duggan pass incomplete to #18 S.Williams. 2-6 TFX11 TEX11 #6 Z.Evans rush for 3 yards gain to the TEX08 (#0 D.Overshown). 3-6 TEX08 #39 G.Kell field goal attempt from 25 yards GOOD, clock 07:19 4-3 Texas 16, TCU 17. 15 plays, 67 yards, 05:56 #39 G.Kell kickoff 39 yards to the TEX26 #47 L.Brockermeyer return 14 yards to the TEX40 (#24 D.Reynolds) PENALTY TCU Offside (#10 D.Armstead) 5 yards from TEX40 to TEX45.

Texas drive starts at 07:13

	exas unve		
1	-10 TEX45	#11 C.Thompson pass incomplete to #18 J.Wiley PENALTY TCU Pass Interference (#9 C.Ceasar) 15 yards from TEX45 to	X9
		TCU40, 1ST DOWN. NO PLAY.	
1	-10 TCU4) #5 B.Robinson rush for 6 yards gain to the TCU34 (#91 P.Jenkins).	
2	-4 TCU3	# #5 B.Robinson rush for 11 yards gain to the TCU23 (#1 T.Hodges-Tomlinson; #28 N.Bradford), 1ST DOWN.	R10
1	-10 TCU2	B #5 B.Robinson rush for 6 yards gain to the TCU17 (#28 N.Bradford).	
		⁷ #11 C.Thompson pass complete to #2 R.Johnson for 8 yards to the TCU09 (#98 D.Horton; #10 D.Armstead), 1ST DOWN.	P11
1	-G TCU0	#2 R.Johnson rush for 3 yards gain to the TCU06 (#25 W.Harris).	
2	-G TCU0	#2 R.Johnson rush for 2 yards gain to the TCU04 (#15 J.Foster).	
3	-G TCU04	# #5 B.Robinson rush for 4 yards gain to the TCU00 TOUCHDOWN, clock 04:01.	
	TCU0	#17 C.Dicker kick attempt good.	
		Texas 23, TCU 17.	
-		Zinlaure EE wande 00:10	

7 plays, 55 yards, 03:12

#17 C Dicker kickoff 65 yards to the TCU00 #10 J Spielman return 18 yards to the TCU18 (#31 J Johnson).

TCU drive starts at 03:56

- 1-10 TCU18 #15 M.Duggan pass incomplete to #4 T.Barber.
- 2-10 TCU18 #33 K.Miller rush for 1 yard gain to the TCU19 (#45 V.Broughton).
- 3-9 TCU19 #15 M.Duggan pass complete to #11 D.Davis for 0 yards to the TCU19 (#47 L.Brockermeyer) PENALTY TEX UNS: X12 Unsportsmanlike Conduct (#0 D.Overshown) 15 yards from TCU19 to TCU34, 1ST DOWN.
- 1-10 TCU34 #15 M.Duggan rush for 5 yards gain to the TCU39 (#0 D.Overshown).
- 2 5TCU39 #3 E.Demercado rush for 3 yards gain to the TCU42 (#41 J.Ford).
- 3-2 TCU42 #15 M.Duggan rush for 3 yards loss to the TCU39 (#90 B.Murphy II). (02:02) Timeout by TEX.
- TCU39 #31 J.Sandy punt 51 yards to the TEX10. 4-5

6 plays, 21 yards, 02:04

Texas drive starts at 01:52

- 1-10 TEX10 #5 B.Robinson rush for 3 yards gain to the TEX13 (#13 D.Winters; #15 J.Foster).
- 2-7 TEX13 #11 C.Thompson pass complete to #6 J.Moore for 3 yards to the TEX16 (#20 L.VanZandt).
- TEX16 PENALTY TCU UNR: Unnecessary Roughness (#32 O.Mathis) 15 yards from TEX16 to TEX31, 1ST DOWN. NO PLAY. X12 3-4 1-10 TEX31 #11 C.Thompson pass intercepted by #28 N.Bradford at TCU24 QB hurried by #98 D.Horton, End Of Play.
- 3 plays, 21 yards, 00:51

TCU drive starts at 01:01

- 1-10 TCU24 #15 M.Duggan rush for 0 yards to the TCU24 (#3 J.Jones).
- 2-10 TCU24 #15 M.Duggan pass complete to #11 D.Davis for 10 yards to the TCU34 (#46 R.Thornton), 1ST DOWN. P13 P14
- 1-10 TCU34 #15 M.Duggan pass complete to #1 Q.Johnston for 11 yards to the TCU45 (#11 A.Cook), 1ST DOWN. 1-10 TCU45 #15 M.Duggan rush for 3 yards gain to the TCU48 (#0 D.Overshown).
- (00:16) Timeout by TCU.
- 2-7 TCU48 #15 M.Duggan pass complete to #1 Q.Johnston for 13 yards to the TEX39 (#0 D.Overshown) PENALTY TCU Face Mask





(#74 A.Coker) 15 yards from TCU48 to TCU33. NO PLAY. 2-22 TCU33 #15 M.Duggan pass incomplete to #88 Q.Brown.

5 plays, 9 yards, 01:01

		Time		1st D	owns		Conve	ersions			
Summary	Score	Poss	R	Р	Х	т	3rd	4td	Rushing	Passing	Penalties
Texas	10	05:47	1	1	2	4	1-3	0-0	9-39	2-7-1-11	1-15
TCU	3	09:13	3	3	1	7	1-4	1-1	13-49	8-12-0-48	4-50





SECOND QUARTER								TEX				TCU		
Score								10				3		
FIRST DOWNS								4				7		
RUSHES-YARDS (NET))						ę	9-39				13-49)	
PASSING YDS (NET)								11				48		
Passes Cmp-Att-Int							2	2-7-1				8-12-0)	
TOTAL OFFENSE PLA	YS-YA	RDS					1	6-50				25-97	7	
Fumble Returns-Yards								0-0				0-0		
Punt Returns-Yards								0-0				1-2		
Kickoff Returns-Yards								1-14				2-37		
Interception Returns-Yar	rds							0-0				1-0		
Punts (Number-Avg)							1	-52.0				1-51.0	D	
Fumbles-Lost								0-0				1-1		
Penalties-Yards								1-15				4-50		
Possession Time							0	5:47				09:13	3	
Third-Down Conversions							1	of 3				1 of 4	ł	
Fourth-Down Conversior	IS						0	of 0				1 of 1		
Red-Zone Scores-Chanc	es							2-2				1-1		
		TEX	AS						тс	U				
Rushing	No.	Gain	Loss	Net T) Lg	Avg	Rushing	No.	Gain	Loss	Net	TD	Lg	Av
Bijan Robinson	7	34	0	34 1	11	4.9	Max Duggan	7	29	3	26	0	10	3.
Roschon Johnson	2	5	0	5 0	3	2.5	Zach Evans	3	12	0	12	0	6	4.
							Emari Demercado	2	10	0	10	0	7	5.
							Kendre Miller	1	1	0	1	0	1	1.0
Passing	C-A-I	Y	/ds TI	D Lo	ng	Sack	Passing	C-A-	·I	Yds 1	ГD	Long	9	Sack
Casey Thompson	2-7-1		11 0	8	}	0	Max Duggan	8-12-	0	48	0	18		0
Receiving														Lon
	TAR	No.	Yards	YAC	TD	Long	Receiving	TAR	No.	Yards	YA		TD	LOU
	TAR 1	No.	Yards 8	YAC 9	TD 0	Long 8	Receiving Derius Davis	TAR 5	No. 5	Yards 30	4 Y 8		TD 0	18
Roschon Johnson						•						}		
Roschon Johnson Joshua Moore	1	1	8	9	0	8	Derius Davis	5	5	30	8	3	0	18
Roschon Johnson Joshua Moore Xavier Worthy	1 2	1 1	8 3	9 0	0 0	8 3	Derius Davis Quentin Johnston	5 2	5 2	30 15	8 2	3 2 1	0 0	18 11
Roschon Johnson Joshua Moore Xavier Worthy Marcus Washington	1 2 3	1 1 0	8 3 0	9 0 0	0 0 0	8 3 0	Derius Davis Quentin Johnston Zach Evans	5 2 2	5 2 1	30 15 3	8 2 4	3 2 1)	0 0 0	18 11 3 0
Roschon Johnson Joshua Moore Xavier Worthy Marcus Washington Punting	1 2 3 1	1 1 0 0	8 3 0 0	9 0 0 0	0 0 0 0	8 3 0 0	Derius Davis Quentin Johnston Zach Evans Savion Williams Punting	5 2 2 1	5 2 1 0	30 15 3 0	8 2 4 0	3 2 1) 1 g	0 0 0 0	18 11 3 0 TE
Roschon Johnson Joshua Moore Xavier Worthy Marcus Washington Punting Cameron Dicker	1 2 3 1 No.	1 1 0 0 Yds	8 3 0 0 Avg	9 0 0 0 Long	0 0 0 In20 1	8 3 0 0 TB	Derius Davis Quentin Johnston Zach Evans Savion Williams	5 2 2 1 No.	5 2 1 0 Yds	30 15 3 0 Avg	8 2 4 0 Lor 51	3 2 1) 1 g	0 0 0 In20 1	18 11 3 0 TE 0
Roschon Johnson Joshua Moore Xavier Worthy Marcus Washington Punting Cameron Dicker	1 2 3 1 No. 1	1 1 0 0 Yds	8 3 0 0 Avg 52.0	9 0 0 Long 52	0 0 0 In20 1	8 3 0 0 TB 0	Derius Davis Quentin Johnston Zach Evans Savion Williams Punting Jordy Sandy	5 2 2 1 No.	5 2 1 0 Yds	30 15 3 0 Avg 51.0	8 2 4 0 Lor 51	} 2 	0 0 0 In20 1	18 11 3 0 TE
Roschon Johnson Joshua Moore Xavier Worthy Marcus Washington Punting Cameron Dicker Punt Returns	1 2 3 1 No. 1	1 1 0 0 Yds	8 3 0 0 Avg 52.0	9 0 0 Long 52	0 0 0 In20 1	8 3 0 0 TB 0	Derius Davis Quentin Johnston Zach Evans Savion Williams Punting Jordy Sandy Punt Returns	5 2 1 No. 1 No.	5 2 1 0 Yds	30 15 3 0 Avg 51.0 Yards	8 2 4 0 Lor 51	3 2 4 9 9 9 9 9 9 9 9 9 9 9 9 9 9 9 9 9 9	0 0 0 In20 1	18 11 3 0 TE 0 ong 2
Roschon Johnson Joshua Moore Xavier Worthy Marcus Washington Punting Cameron Dicker Punt Returns Kick Returns	1 2 3 1 No. No.	1 1 0 0 Yds	8 3 0 Avg 52.0 Yards Yards	9 0 0 Long 52 TD	0 0 0 In20 1	8 3 0 0 TB 0 .ong	Derius Davis Quentin Johnston Zach Evans Savion Williams Punting Jordy Sandy Punt Returns Derius Davis Kick Returns	5 2 1 No. 1 No. 1 No.	5 2 1 0 Yds	30 15 3 0 Avg 51.0 Yards 2 Yards	8 2 4 0 Lor 51	3 2 9 9 9 9 9 7 0 7 0 7 0 7 0	0 0 0 In20 1 L	18 11 3 0 TI 0 ong 2 ong
Roschon Johnson Joshua Moore Xavier Worthy Marcus Washington Punting Cameron Dicker Punt Returns Kick Returns	1 2 3 1 No. No.	1 1 0 0 Yds	8 3 0 Avg 52.0 Yards	9 0 0 Long 52 TD	0 0 0 In20 1	8 3 0 0 TB 0	Derius Davis Quentin Johnston Zach Evans Savion Williams Punting Jordy Sandy Punt Returns Derius Davis Kick Returns Emari Demercado	5 2 1 No. 1 No. 1 No. 1	5 2 1 0 Yds	30 15 3 0 Avg 51.0 Yards 2 Yards 19	8 2 4 0 Lor 51	3 2 4 9 9 9 9 9 9 7 0 7 0 7 0 7 0 0	0 0 0 In20 1 L	18 11 3 0 T 0 0 2 0 ng 19
Roschon Johnson Joshua Moore Xavier Worthy Marcus Washington Punting Cameron Dicker Punt Returns Kick Returns Luke Brockermeyer	1 2 3 1 No. 1 No. 1	1 1 0 Yds 52	8 3 0 52.0 Yards Yards 14	9 0 0 Long 52 TD 0	0 0 0 In20 1 L	8 3 0 0 TB 0 .ong 14	Derius Davis Quentin Johnston Zach Evans Savion Williams Punting Jordy Sandy Punt Returns Derius Davis Kick Returns Emari Demercado JD Spielman	5 2 1 No. 1 No. 1 No. 1 1	5 2 1 0 Yds 51	30 15 3 0 Avg 51.0 Yards 2 Yards 19 18	8 2 4 0 Lor 51	3 2 4 9 9 9 9 9 9 9 9 9 9 9 9 9 9 9 9 9 9	0 0 0 In20 1 L	18 11 3 0 TI 0 0 2 0 9 19 18
Roschon Johnson Joshua Moore Kavier Worthy Marcus Washington Punting Cameron Dicker Punt Returns Kick Returns Luke Brockermeyer	1 2 3 1 No. 1 No. 1 UA-	1 1 0 Yds 52	8 3 0 52.0 Yards Yards 14	9 0 0 Long 52 TD 0 Sack	0 0 0 1n20 1 L	8 3 0 0 TB 0 .ong 14 TFL	Derius Davis Quentin Johnston Zach Evans Savion Williams Punting Jordy Sandy Punt Returns Derius Davis Kick Returns Emari Demercado JD Spielman Tackles	5 2 1 No. 1 No. 1 No. 1 1 UA-	5 2 1 0 Yds 51	30 15 3 0 Avg 51.0 Yards 2 Yards 19 18 18 Total	8 2 4 0 Lor 51	3 2 4 9 9 9 9 9 9 9 9 9 9 9 9 9 9 9 9 9 9	0 0 0 In20 1 L	18 11 3 0 TI 0 0 0 0 0 0 0 19 18 18 TFL
Roschon Johnson Joshua Moore Kavier Worthy Marcus Washington Punting Cameron Dicker Punt Returns Kick Returns Luke Brockermeyer Tackles DeMarvion Overshown	1 2 3 1 No. 1 No. 1 UA- 5-1	1 1 0 Yds 52	8 3 0 52.0 Yards Yards 14 Total 6	9 0 0 Long 52 TD 0 Sack 0.0	0 0 0 1 1 1 4 5 5 5 5 5 5 5 5 5 5 5 5 5 5 5 5	8 3 0 0 TB 0 .ong 14 TFL 0.0	Derius Davis Quentin Johnston Zach Evans Savion Williams Punting Jordy Sandy Punt Returns Derius Davis Kick Returns Emari Demercado JD Spielman Tackles Dee Winters	5 2 1 No. 1 No. 1 No. 1 1 UA- 1-1	5 2 1 0 Yds 51	30 15 3 0 Avg 51.0 Yards 2 Yards 19 18 18 Total 2	8 2 4 0 Lor 51	B B C D <t< td=""><td>0 0 0 In20 1 L</td><td>18 11 3 0 TI 0 ong 2 ong 19 18 TFL 0.0</td></t<>	0 0 0 In20 1 L	18 11 3 0 TI 0 ong 2 ong 19 18 TFL 0.0
Roschon Johnson Joshua Moore Kavier Worthy Marcus Washington Punting Cameron Dicker Punt Returns Kick Returns Luke Brockermeyer Tackles DeMarvion Overshown Luke Brockermeyer	1 2 3 1 No. 1 No. 1 No. 1 UA- 5-1 3-1	1 1 0 Yds 52 A	8 3 0 Avg 52.0 Yards 14 14 Total 6 4	9 0 0 Long 52 TD 0 Sack 0.0	0 0 0 1 1 L cs	8 3 0 0 TB 0 .ong 14 TFL 0.0 0.0	Derius Davis Quentin Johnston Zach Evans Savion Williams Punting Jordy Sandy Punt Returns Derius Davis Kick Returns Emari Demercado JD Spielman Tackles Dee Winters Josh Foster	5 2 1 No. 1 No. 1 No. 1 1 UA - 1-1	5 2 1 0 Yds 51	30 15 3 0 Avg 51.0 Yards 19 18 18 Total 2 2 2	8 2 4 0 Lor 51	B B <t< td=""><td>0 0 0 In20 1 L</td><td>18 11 3 0 0ng 2 0ng 19 18 TFL 0.0 0.0</td></t<>	0 0 0 In20 1 L	18 11 3 0 0ng 2 0ng 19 18 TFL 0.0 0.0
Roschon Johnson Joshua Moore Xavier Worthy Marcus Washington Punting Cameron Dicker Punt Returns Kick Returns Luke Brockermeyer Tackles DeMarvion Overshown Luke Brockermeyer Anthony Cook	1 2 3 1 No. 1 No. 1 No. 1 UA- 5-1 3-1 3-0	1 1 0 Yds 52	8 3 0 52.0 Yards Yards 14 14 14 6 4 3	9 0 0 Long 52 TD 0 Sack 0.0 0.0	0 0 0 1 1 L C C S	8 3 0 0 TB 0 .ong 14 TFL 0.0 0.0 1.0	Derius Davis Quentin Johnston Zach Evans Savion Williams Punting Jordy Sandy Punt Returns Derius Davis Kick Returns Emari Demercado JD Spielman Tackles Dee Winters Josh Foster Nook Bradford	5 2 2 1 No. 1 No. 1 1 No. 1 1 UA- 1-1 1-1	5 2 1 0 Yds 51	30 15 3 0 Avg 51.0 Yards 2 Yards 19 18 18 Total 2 2 2 2	8 2 4 0 Lor 51	B B C D <t< td=""><td>0 0 0 In20 1 L</td><td>18 11 3 0 T 0 0 0 0 19 19 18 TFL 0.0 0.0 0.0</td></t<>	0 0 0 In20 1 L	18 11 3 0 T 0 0 0 0 19 19 18 TFL 0.0 0.0 0.0
Roschon Johnson Joshua Moore Xavier Worthy Marcus Washington Punting Cameron Dicker Punt Returns Kick Returns Luke Brockermeyer Tackles DeMarvion Overshown Luke Brockermeyer Anthony Cook Jacoby Jones	1 2 3 1 No. 1 No. 1 No. 1 UA- 5-1 3-1 3-0 2-1	1 1 0 Yds 52	8 3 0 Avg 52.0 Yards 14 14 Total 6 4	9 0 0 Long 52 TD 0 Sack 0.0	0 0 0 1 1 L C C S	8 3 0 0 TB 0 .ong 14 TFL 0.0 0.0	Derius Davis Quentin Johnston Zach Evans Savion Williams Punting Jordy Sandy Punt Returns Derius Davis Kick Returns Emari Demercado JD Spielman Tackles Dee Winters Josh Foster	5 2 1 No. 1 No. 1 No. 1 1 UA - 1-1	5 2 1 0 Yds 51	30 15 3 0 Avg 51.0 Yards 19 18 18 Total 2 2 2	8 2 4 0 Lor 51	B B <t< td=""><td>0 0 0 In20 1 L</td><td>18 11 3 0 TI 2 ong 19 18 TFL 0.0 0.0 0.0 0.0</td></t<>	0 0 0 In20 1 L	18 11 3 0 T I 2 ong 19 18 TFL 0.0 0.0 0.0 0.0
Roschon Johnson Joshua Moore Xavier Worthy Marcus Washington Punting Cameron Dicker Punt Returns Kick Returns Luke Brockermeyer Tackles DeMarvion Overshown Luke Brockermeyer Anthony Cook Jacoby Jones Qtr Time Scoring Pla	1 2 3 1 No. 1 No. 1 UA- 5-1 3-1 3-0 2-1 ay	1 1 0 Yds 52 A	8 3 0 52.0 Yards Yards 14 14 6 6 4 3 3 3	9 0 0 52 TD 0 Sack 0.0 0.0 0.0	0 0 0 1 1 L C C S	8 3 0 0 TB 0 .ong 14 TFL 0.0 0.0 1.0	Derius Davis Quentin Johnston Zach Evans Savion Williams Punting Jordy Sandy Punt Returns Derius Davis Kick Returns Emari Demercado JD Spielman Tackles Dee Winters Josh Foster Nook Bradford	5 2 2 1 No. 1 No. 1 1 No. 1 1 UA- 1-1 1-1	5 2 1 0 Yds 51	30 15 3 0 Avg 51.0 Yards 2 Yards 19 18 18 Total 2 2 2 2	8 2 4 0 Lor 51	B B C D <t< td=""><td>0 0 0 In20 1 L</td><td>18 11 3 0 TI 2 ong 19 18 TFL 0.0 0.0 0.0 0.0 0.0 0.0 V-I</td></t<>	0 0 0 In20 1 L	18 11 3 0 TI 2 ong 19 18 TFL 0.0 0.0 0.0 0.0 0.0 0.0 V-I
Roschon Johnson Joshua Moore Kavier Worthy Marcus Washington Punting Cameron Dicker Punt Returns Kick Returns Luke Brockermeyer Tackles DeMarvion Overshown Luke Brockermeyer Anthony Cook Jacoby Jones Qtr Time Scoring Pla 2nd 13:22 TEX - #17 (2000)	1 2 3 1 No. 1 No. 1 No. 1 UA- 5-1 3-1 3-1 3-2 2-1 ay 2.Dicke	1 1 0 Yds 52 A r 26 yd	8 3 0 52.0 Yards Yards 14 14 5 6 4 3 3 5 FG, 4-1, 0	9 0 0 52 TD 0 Sack 0.0 0.0 0.0 0.0	0 0 0 1 1 L C C S	8 3 0 0 TB 0 .ong 14 TFL 0.0 0.0 1.0	Derius Davis Quentin Johnston Zach Evans Savion Williams Punting Jordy Sandy Punt Returns Derius Davis Kick Returns Emari Demercado JD Spielman Tackles Dee Winters Josh Foster Nook Bradford	5 2 2 1 No. 1 No. 1 1 No. 1 1 UA- 1-1 1-1	5 2 1 0 Yds 51	30 15 3 0 Avg 51.0 Yards 2 Yards 19 18 18 Total 2 2 2 2	8 2 4 0 Lor 51	B B C D <t< td=""><td>0 0 0 In20 1 L</td><td>18 111 3 0 C C Ong 2 0ng 19 18 TFL 0.0 0.0 0.0 0.0 0.0 0.0 0.0 0.0 3-0</td></t<>	0 0 0 In20 1 L	18 111 3 0 C C Ong 2 0ng 19 18 TFL 0.0 0.0 0.0 0.0 0.0 0.0 0.0 0.0 3-0
Roschon Johnson Joshua Moore Xavier Worthy Marcus Washington Punting Cameron Dicker Punt Returns Kick Returns Luke Brockermeyer Tackles DeMarvion Overshown Luke Brockermeyer Anthony Cook Jacoby Jones Qtr Time Scoring Pla 2nd 13:22 TEX - #17 (2nd 07:19 TCU - #39 (2nd 04:01 TEX - #5 B.	1 2 3 1 No. 1 No. 1 UA- 5-1 3-1 3-1 3-2 2-1 ay 2. Dicke 3. Kell 2	1 1 0 Yds 52 A r 26 yd 5 yd F(8 3 0 0 Avg 52.0 Yards 14 14 Total 6 4 3 3 FG, 4-1, 0 G, 15-67, 0	9 0 0 52 TD 0 Sack 0.0 0.0 0.0 0.0 0.0	0 0 1 1 1 4 5 5 5 5 5 5 5 5 5 5 5 5 5 5 5 5	8 3 0 0 TB 0 .ong 14 14 TFL 0.0 0.0 1.0 0.0	Derius Davis Quentin Johnston Zach Evans Savion Williams Punting Jordy Sandy Punt Returns Derius Davis Kick Returns Emari Demercado JD Spielman Tackles Dee Winters Josh Foster Nook Bradford	5 2 2 1 No. 1 No. 1 1 No. 1 1 UA- 1-1 1-1	5 2 1 0 Yds 51	30 15 3 0 Avg 51.0 Yards 2 Yards 19 18 18 Total 2 2 2 2	8 2 4 0 Lor 51	B B C D <t< td=""><td>0 0 0 In20 1 L</td><td>11 3 0 TE 0 ong 2 ong 19 18 TFL 0.0 0.0</td></t<>	0 0 0 In20 1 L	11 3 0 TE 0 ong 2 ong 19 18 TFL 0.0 0.0





3rd Quarter

							310 G	luarter								
Теха	s drive s	#39 G.Kell kicl starts at 14:52	koff 57 yar	rds to the T	TEX08	#8 X.Wo	orthy ret	urn 15 yards	to the TEX	23 (#4 M.Onyer	naobi).					
1-10	TEX23	#5 B.Robinsor						.Winters; #32	2 O.Mathis)							
2-7 3-7	TEX26	#11 C.Thomps #11 C.Thomps	son pass ii son sacker	ncomplete	to #8)	X.Worth	y. ho TEX1		ton)							
		#17 C.Dicker p														
тон	drivo ota		-			3 р	lays, -8	yards, 01:25								
		arts at 13:27 #6 Z.Evans ru	sh for 4 va	ards gain t	o the T	CU48 (#	#47 L.Br	ockermever).								
2-6	TCU48	#15 M.Duggar	n pass con	nplete to #	11 D.D	avis for	5 yards	to the TEX47		nison).			_			
3-1		#6 Z.Evans ru #15 M.Duggar					0 D.Ove	ershown), 1S	F DOWN.				R15			
		#6 Z.Evans ru					47 L.Bro	ockermeyer).								
3-1			5 M.Duggan rush for 2 yards gain to the TEX29, out of bounds, 1ST DOWN. 5 M.Duggan sacked for loss of 16 yards to the TEX45 (#11 A.Cook), fumble by #15 M.Duggan recovered by TEX #11													
1-10	TEX29	A.Cook at TEX	15 M.Duggan sacked for loss of 16 yards to the TEX45 (#11 A.Cook), fumble by #15 M.Duggan recovered by TEX #11 .Cook at TEX45 #11 A.Cook return 4 yards to the TEX49 (#87 B.Nowell) PENALTY TEX UNS: Unsportsmanlike Conduct 5 yards from TEX49 to TEX34.													
		15 yards from	I EA49 (0	1 EA34.		7 p	lavs. 11	yards, 02:58								
		tarts at 10:29				,										
1-10 2-5		#5 B.Robinsor #5 B.Robinsor							NOWN				R13			
1-10	TEX44	#11 C.Thomps	son pass c	complete to	o #4 J.\	Whitting	ton for 3	7 yards to the	e TCU19 (#	t T.Hodges-To	mlinson), 1ST E	OWN.	P14			
		#5 B.Robinsor							J.Foster).							
2-7 3-3	TCU12	#2 R.Johnson #11 C.Thomps	son rush fo	or 2 vards	gain to	the TC	: (#6 J.⊓ U10 (#1	T.Hodaes-To	omlinson).							
		#17 C.Dicker f				ards GC	OD, clo	ck 07:19.	,							
								5, TCU 17. yards, 03:10								
		#17 C.Dicker I	kickoff 65 y	yards to th	e TCU				an at TCUC	00.						
		arts at 07:19	-				-									
1-10 2-5		#15 M.Duggar #15 M.Duggar									y Roughness (#	11 A.Cook)	X17			
-		15 yards from	TCU31 to	TCU46, 1	ST DO	WN.					, 1003					
		#6 Z.Evans ru									Coleman) 10 ya	rde from	R18			
1-10	ILAZI	TEX21 to TEX				LX17 (#	10 0.0				Coleman) to ya					
		#33 K.Miller ru														
3-10	TEX24 TEX21	#33 K.Miller ru #15 M.Duggar	ish for 3 ya n rush for 2	aros gain t 2 vards da	in to th	EX21 (7	725 B.F0 9 (#43 J	oster). "Bush: #46 R	Thornton)							
4-8	TEX19	#39 G.Kell fiel	d goal atte	empt from	36 yard	ds GOO	D, clock	03:45.								
								5, TCU 20. yards, 03:34								
		#39 G.Kell kicl	koff 65 yar	ds to the T	TEX00,	Touchb	ays, 50 ack.	yalus, 05.54								
		starts at 03:45														
1-10 2-4		#11 C.Thomps #5 B.Robinsor														
3-3		#11 C.Thomps							ST DOWN.				R15			
		#5 B.Robinsor									Llertere)					
2-7 3-1										J.Hodge; #98 D. er), 1ST DOWN.			R16			
	TEX46	#2 R.Johnson	rush for 0	yards to t	he TEX	(46 (#91	P.Jenk	ins).		,.						
2-10	IEX46	#11 C.Thomps	son pass c	complete to	o #7 K.	Robinso	on for 12	yards to the	I CU42 (#1	I.Hodges-Tom	nlinson), 1ST DC	OWN.	P17			
			Time		1st D	owns		Conve	rsions							
Sum		Score	Poss	R	Р	Х	Т	3rd	4td	Rushing	Passing	Penalti	es			
Texa: TCU	S	3 3	08:28 06:32	3 3	2 0	0 1	5 4	2-4 2-3	0-0 0-0	13-26 10-52	3-4-0-55 2-3-0-10	2-30 1-10				
		0	20.0-	•	•	•	•									



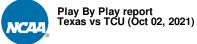


3-3

THIRD QUARTER									TEX				TCI	J	
Score									3				3		
FIRST DOWNS									5				4		
RUSHES-YARDS (NET)								13-26				10-5	2	
PASSING YDS (NET)									55				10		
Passes Cmp-Att-Int									3-4-0				2-3-	0	
TOTAL OFFENSE PLA	YS-YA	RDS							17-81				13-6	2	
Fumble Returns-Yards									1-4				0-0	1	
Punt Returns-Yards									0-0				0-0	1	
Kickoff Returns-Yards									1-15				0-0	1	
Interception Returns-Ya	rds								0-0				0-0	1	
Punts (Number-Avg)									1-41.0				0-0.	0	
Fumbles-Lost									0-0				1-1		
Penalties-Yards									2-30				1-1()	
Possession Time									08:28				06:3	2	
Third-Down Conversions	5								2 of 4				2 of	3	
Fourth-Down Conversion	ns								0 of 0				0 of	0	
Red-Zone Scores-Chano	ces								1-1				1-1		
		TEX	AS							тс	U				
Rushing	No.	Gain	Loss	Net	TD	Lg	Avg	Rushing	No.	Gain	Loss	Net	TD	Lg	Av
Bijan Robinson	6	20	0	20	0	5	3.3	Zach Evans	4	53	0	53	0	33	13.
Roschon Johnson	2	4	0	4	0	4	2.0	Kendre Miller	2	10	0	10	0	7	5.
Casey Thompson	5	13	11	2	0	6	0.4	Max Duggan	4	5	16	-11	0	2	-2.
Passing	C-A-I	Y	′ds T	D	Long	J	Sack	Passing	C-A-	I Y	′ds 1	D	Lon	g	Sack
Casey Thompson	3-4-0		55	0	37		1	Max Duggan	2-3-0)	10	0	5		1
Receiving	TAR	No.	Yards	Y	AC	TD	Long	Receiving	TAR	No.	Yards	Y	AC	TD	Long
Jordan Whittington	1	1	37	()	0	37	Derius Davis	1	1	5	(6	0	5
Keilan Robinson	1	1	12	1	4	0	12	Zach Evans	1	1	5	8	3	0	5
Bijan Robinson	1	1	6	ç	Э	0	6	Quincy Brown	1	0	0	()	0	0
Xavier Worthy	1	0	0	()	0	0								
Punting	No.	Yds	Avg	Loi	ng	In20	ТВ	Punting	No.	Yds	Avg	Loi	ng	In20	TE
Cameron Dicker	1	41	41.0	4		0	0								
Punt Returns	No.		Yards		TD		ong	Punt Returns	No.		Yards		TD		ong
Kick Returns	No.		Yards		TD		ong	Kick Returns	No.		Yards		TD	L	ong
Xavier Worthy	1		15		0		15								
Tackles	UA-	A	Total		Sacks		TFL	Tackles		UA-A	Tota	al	Sac	-	TFL
DeMarvion Overshown	2-0		2		0.0		0.0	Jamoi Hodge		3-2	5		0.0		0.0
Kitan Crawford	2-0		2		0.0		0.0	Dylan Horton		1-3	4		1.(1.0
Luke Brockermeyer	2-0		2		0.0		0.0	Tre'Vius Hodges-To	mlinson	3-0	3		0.0		0.0
Anthony Cook	1-0		1		1.0		1.0	Patrick Jenkins		1-1	2		0.0)	0.0
Qtr Time Scoring Pl	ay														V-H
3rd 07:19 TEX - #17 (C.Dicke	r 28 yd	FG, 7-56	, 03:10)										3-0
			-												

3rd 03:45 TCU - #39 G.Kell 36 yd FG, 7-56, 03:34





4th Quarter

1-10 TCU42 #11 C.Thompson pass incomplete to #8 X.Worthy QB hurried by #97 E.Barquet.	
2-10 TCU42 #11 C.Thompson pass complete to #7 K.Robinson for 1 yard to the TCU41, End Of Play.	
3-9 TCU41 #5 B.Robinson rush for 9 yards gain to the TCU32 (#15 J.Foster), 1ST DOWN.	R18
1-10 TCU32 #11 C.Thompson pass complete to #4 J.Whittington for 32 yards to the TCU00 TOUCHDOWN, clock 13:46, 1ST DOWN.	P19
TCU03 #11 C.Thompson pass attempt Failed.	110
Texas 32, TCU 20.	
12 plays, 75 yards, 04:59	
#17 C.Dicker kickoff 65 yards to the TCU00, Touchback.	
TCU drive starts at 13:46	
1-10 TCU25 #15 M.Duggan pass incomplete to #11 D.Davis.	
2-10 TCU25 #3 E.Demercado rush for 2 yards gain to the TCU27 (#98 M.Ojomo).	
3-8 TCU27 #15 M.Duggan pass incomplete to #11 D.Davis broken up by #93 T.Sweat.	
4-8 TCU27 #31 J.Sandy punt 31 yards to the TEX42 fair catch by #5 D.Jamison at TEX42.	
3 plays, 2 yards, 00:57 Texas drive starts at 12:49	
	R20
1-10 TEX42 #5 B.Robinson rush for 17 yards gain to the TCU41 (#1 T.Hodges-Tomlinson), 1ST DOWN.	-
1-10 TCU41 #5 B.Robinson rush for 14 yards gain to the TCU27 (#9 C.Ceasar; #28 N.Bradford), 1ST DOWN.	R21
1-10 TCU27 #5 B.Robinson rush for 17 yards gain to the TCU10 (#1 T.Hodges-Tomlinson), out of bounds, 1ST DOWN.	R22
1-G TCU10 #2 R.Johnson rush for 6 yards gain to the TCU04 (#6 J.Hodge).	
2-G TCU04 PENALTY TEX False Start (#65 J.Majors) 5 yards from TCU04 to TCU09. NO PLAY.	
2-G TCU09 #11 C.Thompson pass complete to #8 X.Worthy for 7 yards to the TCU02 (#6 J.Hodge).	
(10:24) Timeout by TCU.	
3-G TCU02 #5 B.Robinson rush for 1 yard gain to the TCU01 (#95 T.Cooper).	
4-G TCU01 #5 B.Robinson rush for 0 yards to the TCU01 (#6 J.Hodge; #95 T.Cooper).	
7 plays, 57 yards, 03:17	
TCU drive starts at 09:32	
1-10 TCU01 #6 Z.Evans rush for 9 yards gain to the TCU10 (#5 D.Jamison; #25 B.Foster).	
2-1 TCU10 #6 Z.Evans rush for 1 yard gain to the TCU11 (#47 L.Brockermeyer; #90 B.Murphy II), 1ST DOWN.	R19
1-10 TCU11 #6 Z.Evans rush for 2 yards gain to the TCU13 (#11 A.Cook).	
2-8 TCU13 #15 M Duggan pass complete to #88 Q Brown for 6 yards to the TCU19, End Of Play.	
3-2 TCU19 #15 M.Duggan rush for 7 yards gain to the TCU26 (#47 L.Brockermeyer; #4 D.Dunn), 1ST DOWN.	R20
1-10 TCU26 #15 M.Duggan rush for 6 yards gain to the TCU32 (#3 J.Jones).	
2-4 TCU32 #15 M.Duggan pass complete to #10 J.Spielman for 25 yards to the TEX43 (#28 J.Thompson; #25 B.Foster), 1ST DOWI	
1-10 TEX43 #15 M.Duggan pass complete to #4 T.Barber for 12 yards to the TEX31 (#11 A.Cook; #28 J.Thompson), 1ST DOWN.	P22
1-10 TEX31 #15 M.Duggan pass complete to #33 K.Miller for 5 yards to the TEX26 (#41 J.Ford).	
2-5 TEX26 #15 M.Duggan pass complete to #33 K.Miller for 15 yards to the TEX11 (#5 D.Jamison), 1ST DOWN.	P23
1-10 TEX11 #15 M.Duggan rush for 4 yards gain to the TEX07 (#41 J.Ford).	
2-6 TEX07 #33 K.Miller rush for 5 yards gain to the TEX02 (#25 B.Foster).	
3-1 TEX02 #33 K.Miller rush for 2 yards gain to the TEX00 TOUCHDOWN, clock 04:23, 1ST DOWN.	R24
TEX03 #39 G.Kell kick attempt good.	
Texas 32, TCU 27.	
13 plays, 99 yards, 05:09	<u> </u>
#39 G.Kell kickoff 65 yards to the TEX00, Touchback PENALTY TCU Offside (#22 B.Conwright) 5 yards from TEX25 to	
TEX30.	
Texas drive starts at 04:23	
1-10 TEX30 #5 B.Robinson rush for 8 yards gain to the TEX38 (#1 T.Hodges-Tomlinson; #98 D.Horton).	
2-2 TEX38 #5 B.Robinson rush for 4 yards gain to the TEX42 (#32 O.Mathis), 1ST DOWN.	R23

2-2	TEX38	#5 B.Robinson rush for 4 yards gain to the TEX42 (#32 O.Mathis), 1ST DOWN.	R23
1-10	TEX42	#5 B.Robinson rush for 0 yards to the TEX42 (#32 O.Mathis).	
		(02:59) Timeout by TCU.	
2-10	TEX42	#5 B.Robinson rush for 4 yards gain to the TEX46 (#25 W.Harris).	
		(02:53) Timeout by TCU.	
3-6	TEX46	#5 B.Robinson rush for 6 yards gain to the TCU48 (#1 T.Hodges-Tomlinson; #21 N.Daniels), 1ST DOWN.	R24
1-10	TCU48	#5 B.Robinson rush for 13 yards gain to the TCU35 (#20 L.VanZandt), 1ST DOWN.	R25
1-10	TCU35	Kneel down by Texas at TCU35 for loss of 0 yards.	
2-10	TCU35	Kneel down by Texas at TCU36 for loss of 1 yard.	

3-11 TCU36 Kneel down by Texas at TCU36 for loss of 0 yards.

9 plays, 34 yards, 04:23

		Time		1st D	owns		Conve	rsions			
Summary	Score	Poss	R	Р	Х	Т	3rd	4td	Rushing	Passing	Penalties
Texas	6	08:54	7	1	0	8	2-4	0-1	16-98	3-4-0-40	1-5
TCU	7	06:06	3	3	0	6	2-3	0-0	9-38	5-7-0-63	1-5





FOURTH QUARTER										TEX				TCU			
Score										6				7			
FIRST DOWNS										8				6			
RUSHES-YARDS (NE	T)									16-98				9-38	}		
PASSING YDS (NET))									40				63			
Passes Cmp-Att-Int										3-4-0				5-7-0)		
TOTAL OFFENSE PL	AYS-YAF	RDS								20-138				16-10)1		
Fumble Returns-Yards	3									0-0				0-0			
Punt Returns-Yards										0-0				0-0			
Kickoff Returns-Yards	;									0-0				0-0			
Interception Returns-Y	ards									0-0				0-0			
Punts (Number-Avg)										0-0.0				1-31.	0		
Fumbles-Lost										0-0				0-0			
Penalties-Yards										1-5				1-5			
Possession Time										08:54				06:0	6		
Third-Down Conversio	ns									2 of 4				2 of 3	3		
Fourth-Down Conversi	ions									0 of 1				0 of	0		
Red-Zone Scores-Cha	inces									0-1				1-1			
		TEX	AS								TC	U					
Rushing	No.	Gain	Loss	Net	TD	Lg	Avg	1	Rushing	No.	Gain	Loss	Net	TD	Lg	Avg	
Bijan Robinson	12	93	0	93	0	17	7.8		Max Duggan	3	17	0	17	0	7	5.7	
Roschon Johnson	1	6	0	6	0	6	6.0	2	Zach Evans	3	12	0	12	0	9	4.0	
TEAM	3	0	1	-1	0	0	-0.3	1	Kendre Miller	2	7	0	7	1	5	3.5	
								1	Emari Demercado	1	2	0	2	0	2	2.0	
Passing	C-A-I	Y	ds 1	D	Long	ong Sack			Passing		C-A-I		٦D) Long		Sack	
Casey Thompson	3-4-0	4	40	1	32		0	I	Max Duggan	5-7-0		63	0	25		0	
Receiving	TAR	No.	Yards	YA	۰ AC	TD	Long	1	Receiving	TAR	No.	Yards	Y/	AC	TD	Long	
Jordan Whittington	1	1	32	2	1	1	32	I	Kendre Miller	2	2	20	1	8	0	15	
Xavier Worthy	2	1	7	1	0	0	7		JD Spielman	1	1	25	9	9	0	25	
Keilan Robinson	1	1	1	2	1	0	1	-	Taye Barber	1	1	12		1	0	12	
								0	Quincy Brown	1	1	6	(0	0	6	
Punting	No.	Yds	Avg	Lor	ng	In20	тв	1	Punting	No.	Yds	Avg	Lo	ng	In20	тв	
									Jordy Sandy	1	31	31.0	3	1	0	0	
Punt Returns	No.		Yards	•	TD	L	.ong	1	Punt Returns	No		Yards		TD	L	ong	
Kick Returns	No.		Yards		TD	L	.ong	1	Kick Returns	No		Yards		TD	L	ong	
Tackles	UA-A	4	Total	:	Sacks		TFL		Tackles		UA-A	Tot	al	Sacl	s	TFL	
B.J. Foster	1-2		3		0.0		0.0	-	Tre'Vius Hodges-To	omlinson	2-2	4		0.0)	0.0	
Anthony Cook	1-1		2		0.0		0.0		Jamoi Hodge		2-1	3		0.0)	0.0	
D'Shawn Jamison	1-1		2		0.0		0.0		Ochaun Mathis		2-0	2		0.0		0.0	
Jaylan Ford	2-0		2		0.0		0.0		Terrell Cooper		1-1	2		0.0)	0.0	
Qtr Time Scoring	Play															V-H	
4th 13:46 TEX - #4	-	gton 32	yd pass	from #	11 C.T	homp	son (#6 J.I	Moore	pass from #11 C.T	hompson fa	ailed), 12	2-75, 04:5	9			6-0	
4th 04:23 TCU - #33	-		• •				,			•	<i>,</i> .	-				6-7	

