

### SCORE BY QUARTERS

Team	1st	2nd	3rd	4th	Total
Michigan	0	13	6	13	32
Nebraska	0	0	22	7	29

## SCORING SUMMARY

Qtr	Time	Scoring Play	V-H
2nd	09:52	U-M - #13 J.Moody 35 yd FG, 6-18, 02:55	3-0
2nd	03:19	U-M - #13 J.Moody 21 yd FG, 11-87, 05:18	6-0
2nd	00:09	U-M - #25 H.Haskins 3 yd rush (#13 J.Moody kick), 11-76, 01:28	13-0
3rd	12:49	NEB - #11 A.Allen 46 yd pass from #2 A.Martinez (#33 C.Culp kick), 6-75, 02:11	13-7
3rd	03:36	U-M - #25 H.Haskins 3 yd rush (#6 C.Johnson pass from #12 C.McNamara failed), 10-91, 04:31	19-7
3rd	01:24	NEB - #14 R.Johnson 41 yd pass from #2 A.Martinez (#33 C.Culp kick), 5-75, 02:12	19-14
3rd	00:52	NEB - #88 L.Falck 13 yd pass from #2 A.Martinez (#2 A.Martinez rush), 1-13, 00:07	19-22
4th	11:21	U-M - #2 B.Corum 29 yd rush (#13 J.Moody kick), 10-75, 04:31	26-22
4th	07:08	NEB - #2 A.Martinez 5 yd rush (#33 C.Culp kick), 8-75, 04:13	26-29
4th	03:00	U-M - #13 J.Moody 31 yd FG, 9-69, 04:01	29-29
4th	01:24	U-M - #13 J.Moody 39 yd FG, 43, 00:21	32-29

#### TIME DETAILS

Kickoff time: 06:44 PM End of Game: 10:22 PM Total elapsed: 03:37

## OFFICIALS

Referee: Reggie Smith Umpire: Ed Feaster Linesman: John Wiercinski Line judge: Sergio DeHoyos Back judge: Dennis Morris Field judge: Matt Kukar Side judge: Steven Thielen Center judge: Ron Kay Replay Official: David Nowak

#### WEATHER

Weather: Cloudy 77 F Wind: South 6 mph





FULL GAME	U-M	NEB
FIRST DOWNS	26	19
Rushing	12	5
Passing	12	12
Penalty	2	2
NET YARDS RUSHING	204	140
Rushing Attempts	42	32
Average Per Rush	4.9	4.4
Rushing Touchdowns	3	1
Yards Gained Rushing	232	144
Yards Lost Rushing	28	4
NET YARDS PASSING	255	291
Completions-Attempts-Int	22-39-1	18-28-1
Average Per Attempt	6.5	10.4
Average Per Completion	11.6	16.2
Passing Touchdowns	0	3
TOTAL OFFENSE YARDS	459	431
Total offense plays	81	60
Average Gain Per Play	5.7	7.2
Fumbles: Number-Lost	1-0	2-1
Penalties: Number-Yards	6-55	6-47
PUNTS-YARDS	4-203	4-190
Average Yards Per Punt	50.8	47.5
Net Yards Per Punt	50.8	44.5
Inside 20	3	2
50+ Yards	3	- 3
Touchbacks	0	1
Fair catch	3	1
KICKOFF-YARDS	8-520	5-324
Average Yards Per Kickoff	65.0	64.8
Net Yards Per Kickoff	40	43.4
Touchbacks	8	2
Fair Catch Yards	0	0
Punt returns: Number-Yards-TD	28-0	0-0-0
Average Per Return	-4.0	0.0
Kickoff returns: Number-Yds-TD	3-57-0	0-0-0
Average Per Return	19.0	0.0
Interceptions: Number-Yds-TD	1-0-0	1-20-0
Fumble Returns: Number-Yds-TD	1-19-0	0-0-0
Miscellaneous Yards	0	0
Possession Time	34:24	25:36
1st Quarter	07:49	07:11
2nd Quarter	09:41	05:19
3rd Quarter	07:52	07:08
4th Quarter	09:02	05:58
Third-Down Conversions	6-15	3-11
Fourth-Down Conversions	0-0	1-3
Red-Zone Scores-Chances	6-6	2-3
Touchdowns	2-6	2-3
Field goals	4-6	0-3
Sacks By: Number-Yards	1-2	1-13
PAT Kicks	2-2	3-3
Field Goals	4-4	0-0
Points off Turnover	6	8
	U	Ö





## FULL GAME

### MICHIGAN

RUSHING			No.	Ga	ain	Loss	Net	Т	וכ	_g	Avg
Hassan Haskins			21	1	23	0	123	2	: !	50	5.9
Blake Corum			13	8	39	0	89	1	2	29	6.8
J.J. McCarthy			3	1	17	7	10	0		11	3.3
Donovan Edwards			1	;	3	0	3	0	1	3	3.0
TEAM			2		0	6	-6	0	1	0	-3.0
Cade McNamara			2		0	15	-15	0	1	0	-7.5
	Tota	ls:	42	2	32	28	204	3		50	4.9
PASSING			C	-A-	i i	Yds	TD	Ĺ	ong	;	Sack
Cade McNamara			22	2-38	-1	255	0		48		1
J.J. McCarthy			C	)-1-(	0	0	0		0		0
	Tot	als:	22	-39	-1	255	0	1	48		1
RECEIVING			TA	R	No.	Yard	s Y	AC	TD	)	Long
Daylen Baldwin			14	1	6	64		31	0		35
Blake Corum			6		5	37		30	0		13
Cornelius Johnson			8		4	37		8	0		22
Mike Sainristil			3		2	52		6	0		48
Luke Schoonmaker			2		2	29		21	0		24
Erick All			4		2	26		16	0		14
Joel Honigford			1		1	10		4	0		10
Hassan Haskins			1		0	0		0	0		0
	Tot	als:	39	)	22	255	1	16	0		48
PUNTING			No	. '	Yds	Avg	Lo	ong	In	20	ΤВ
Brad Robbins			4		203	50.8	ł	57	3	3	0
	Tot	als:	4		203	50.8		57	3	3	0
RETURNS		Pu	nt			Kicko	ff		Inte	erce	ept
	No	Yd	s L	g	No	Yds	Lg	NI.			
A.J. Henning				3			-9	N	οY	/ds	Lg
7	2	-8	-	0	0	0	-9		1	<b>ds</b>	<b>Lg</b>
Blake Corum	2 0	-8 0	3 (	-		1	· · ·	-			
Ŭ			3	0	0	0	0	0	)	0	0
Blake Corum	0	0	3	0	0 3	0 57	0 20	0		0 0	0
Blake Corum Daxton Hill	0 0	0	3 ( ) 3 ( 3 (	0 0 0	0 3 0 <b>3</b>	0 57 0	0 20 0 <b>20</b>	0 0 1		0 0 0 0	0 0 0
Blake Corum Daxton Hill Totals:	0 0	0		D D D D	0 3 0 <b>3</b> 1	0 57 0 <b>57</b>	0 20 0 <b>20</b> <b>D</b>	0 0 1 <b>1</b>		0 0 0 0 Res	0 0 0 0
Blake Corum Daxton Hill Totals: FIELD GOALS	0 0	0	3 ( 6 3 ( 7 3 ( 7 3 ( 7 3 ( 7) 3 ( 7) 3 ( 7) 3 ( 7) 3 ( 7) 3 ( 7) 3 ( 3) ( 7) 3 ( 7) ( 7)	0 0 0 0 0	0 3 0 <b>3</b> <b>T</b>	0 57 0 57 ime	0 20 0 20 D	0 0 1 1 ist		0 0 0 <b>0</b> Res	0 0 0 0 0 sult
Blake Corum Daxton Hill Totals: FIELD GOALS Jake Moody	0 0	0	3 ( 3 ( 3 ( 3 ( 3 ( 3 ( 4 ( 4 ( 4 ( 4 ( 4 ( 4 ( 4 ( 4	0 0 0 0 0 0 0 0	0 3 0 3 1 0 0 0	0 57 0 <b>57</b> <b>57</b> <b>57</b> 09:52	0 20 0 20 0 20	0 0 1 <b>1</b> ist		0 0 0 <b>Res</b> GO	0 0 0 0 sult
Blake Corum Daxton Hill Totals: FIELD GOALS Jake Moody Jake Moody	0 0	0	3 ( 3 ( 3 ( 3 ( 4 ( 3 ( 4 ( 4 ( 4 ( 4 ( 4 ( 4 ( 4 ( 4	0 0 0 0 0 0 0 0 0 0 0 0 0 0 0	0 3 3 3 1 0 0 0 0 0 0 0	0 57 0 57 <b>57</b> 09:52 03:19	0 20 0 20 0 20 0 20	0 0 1 <b>1</b> <b>1</b> <b>1</b> <b>1</b> <b>3</b> 5		0 0 0 <b>Res</b> GO GO	0 0 0 0 0 0 0 0 0 0 0 0 0 0 0
Blake Corum Daxton Hill Totals: FIELD GOALS Jake Moody Jake Moody Jake Moody	0 0	0	3 ( 3 ( 3 ( 3 ( 4 ( 3 ( 4 ( 4 ( 4 ( 4 ( 4 ( 4 ( 4 ( 4	D D D D D D D D D D D D D D D D D D D	0 3 3 7 0 0 0 0 0 0 0 0 0 0 0 0 0 0	0 57 57 57 57 57 99:52 93:19 03:00	0 20 0 20 0 20 0 20	0 1 1 1 1 1 35 21 31 39		0 0 0 <b>Res</b> GO GO GO	0 0 0 0 0 0 0 0 0 0 0 0 0 0 0 0 0
Blake Corum Daxton Hill Totals: FIELD GOALS Jake Moody Jake Moody Jake Moody Jake Moody	0 0	0	3 ( 6 ( 7	0 0 0 0 0 0 0 0 0 0 0 0 0 0 0 0 0 0 0	0 3 3 7 0 0 0 0 0 0 0 7 4	0 57 0 57 <b>57</b> 09:52 03:19 03:00 01:24	0 20 0 20 0 20 0 20 20 20 20 20 20 20 20	0 0 1 <b>ist</b> 35 21 31 39 <b>g</b>		0 0 0 <b>Res</b> GO GO GO	0 0 0 0 0 0 0 0 0 0 0 0 0 0 0 0 0
Blake Corum Daxton Hill Totals: FIELD GOALS Jake Moody Jake Moody Jake Moody Jake Moody KICKOFFS	0 0	0	3     0       3     0       4       4       No	0 0 0 0 0 0 0 0 0 0 0 0 0 0 0 0 0 0 0	0 3 3 7 0 0 0 0 0 0 0 7 4	0 57 0 57 57 57 59:52 03:19 03:00 01:24 ards 20	0 20 0 20 0 20 0 20 0 20 20 20 20 20 20	0 0 1 <b>ist</b> 35 21 31 39 <b>g</b>		0 0 0 <b>Res</b> GO GO GO	0 0 0 0 0 0 0 0 0 0 0 0 0 0 0 0 0 0 0
Blake Corum Daxton Hill Totals: FIELD GOALS Jake Moody Jake Moody Jake Moody Jake Moody KICKOFFS Jake Moody	0 0	0	3 ( 4 ( 3 ( 4 ( 4 ( 4 ( 4 ( 4 ( 4 ( 1 ( 8 ( 1 ( 1 ( 1 ( 1 ( 1 ( 1 ( 1 ( 1	0 0 0 0 0 0 0 0 0 0 0 0 0 0 0 0 0 0 0	0 3 3 1 0 0 0 0 0 7 4 5	0 57 0 57 57 57 57 57 57 57 53 93:52 93:19 93:52 93:19 93:20 91:24 910 91:24 9	0 20 0 20 0 20 0 20 20 20 20 20 20 20 20	00 01 1 1 1 35 21 33 39 9 9 0		0 0 0 <b>Res</b> GO GO GO	0 0 0 0 0 0 0 0 0 0 0 0 0 0 0 0 0
Blake Corum Daxton Hill Totals: FIELD GOALS Jake Moody Jake Moody Jake Moody Jake Moody KICKOFFS Jake Moody ALL-PURPOSE	0 0	0	3     0       4     4       4     4       8     8	20 00 00 00 00 00 00 00 00 00 00 00 00 0	0 3 3 7 0 0 0 0 0 0 0 0 7 4 8 7 8 7	0 57 0 57 57 57 57 57 57 57 57 57 57 57 57 57	0 20 0 20 0 20 0 20 20 20 20 20 20 20 20	0 1 1 1 1 1 1 1 1 1 1 1 1 1	I I I I I B I R	0 0 0 <b>Res</b> GO GO GO	0 0 0 0 0 0 0 0 0 0 0 0 0 0 0 0 0 0 0
Blake Corum Daxton Hill Totals: FIELD GOALS Jake Moody Jake Moody Jake Moody Jake Moody KICKOFFS Jake Moody Blake Corum	0 0	0	3         0           4         4           4         4           Na         8           12         21           21         21           21         21           21         21           21         21           21         21           21         21           21         21           21         21           21         21           21         21           21         21           21         21           21         21           21         21           21         21           21         21           22         21           23         21           24         8           12         8           12         12	20 20 20 20 20 20 20 20 20 20	0 3 7 0 0 0 0 0 0 0 0 0 0 0 0 0 0 0 0 0	0 57 0 57 57 57 57 57 99:52 93:19 93:00 01:24 ards 20 57 57 0 0 0 57 57 0 0 57 57 57 0 57 57 57 57 57 57 57 57 57 57 57 57 57	0 20 0 20 0 20 0 20 20 20 20 20 20 20 20	0 1 1 1 1 1 1 1 1 1 1 1 1 1	1 1 1 1 1 1 1 1 1 1 1 1 1 1 1 1 1 1 1	0 0 0 <b>Res</b> GO GO GO	0 0 0 0 0 0 0 0 0 0 0 0 0 0 0 0 0 0 0
Blake Corum Daxton Hill Totals: FIELD GOALS Jake Moody Jake Moody Jake Moody Jake Moody KICKOFFS Jake Moody Blake Corum Hassan Haskins	0 0	0	3     0       4     4       4     4       4     4       8     12       1     12	20 00 00 00 00 00 00 00 00 00 00 00 00 0	0 3 3 1 0 0 0 0 0 0 7 4 8 7 8 7 8 0 0	0 57 0 57 7 99:52 93:19 93:50 93:00 91:24 93:00 91:24 93:00 91:24 93:00 91:24 93:00 91:24 93:00 91:24 93:00 91:24 93:00 91:24 93:00 91:24 93:00 91:25 93:00 91:24 93:00 91:25 93:00 91:25 93:00 91:25 93:00 91:25 93:00 91:25 93:00 91:25 93:00 91:25 93:00 91:25 93:00 91:25 93:00 91:25 93:00 91:25 93:00 91:25	0 20 0 20 0 20 0 20 20 2 2 3 3 3 5 5 5 7 7	0 0 1 1 1 1 35 21 33 33 33 39 9 0 0 0 0 0	1 1 1 1 1 1 1 1 1 1 1 1 1 1 1 1 1 1 1	0 0 0 <b>Res</b> GO GO GO	0 0 0 0 0 0 0 0 0 0 0 0 0 0 0 0 0 0 0

# NEBRASKA

RUSHING		No.	Gain	Loss	Net	TD	Lg	Avg
Rahmir Johnson		17	67	0	67	0	24	3.9
Adrian Martinez		8	41	3	38	1	20	4.8
Samori Toure		1	16	0	16	0	16	16.0
Jaquez Yant		4	14	0	14	0	8	3.5
Levi Falck		1	6	0	6	0	6	6.0
Zavier Betts		1	0	1	-1	0	0	-1.0
	Totals:	32	144	4	140	1	24	4.4
PASSING		C	C-A-I	Yds	TD	Lor	ng	Sack
Adrian Martinez		18	3-28-1	291	3	46	3	1
	Totals:	18	8-28-1	291	3	46	5	1

RECEIVING	TAR	No.	Yards	YAC	TD	Long
Rahmir Johnson	7	6	105	70	1	43
Samori Toure	5	3	37	15	0	25
Levi Falck	5	3	31	17	1	13
Austin Allen	4	2	59	30	1	46
Oliver Martin	4	2	39	11	0	30
Omar Manning	2	2	20	4	0	24
Totals:	27	18	291	147	3	46

PUNTING			No.	Yds	Avg	Lo	ng	In20	тв
William Przystup			4	190	47.5	5	5	2	1
	Tot	als:	4	190	47.5	5	5	2	1
RETURNS		Punt	t	1	Kickof	f	h	nterce	pt
	No	Yds	Lg	No	Yds	Lg	No	Yds	Lg
Deontai Williams	0	0	0	0	0	0	1	20	20
Totals:	0	0	0	0	0	0	1	20	20
			•	•				•	•

FIELD GOALS Qtr	Time	Dist	Result
-----------------	------	------	--------

KICKOFFS	No.	Yard	s	Avg	тв	OB
Brendan Franke	5	324		64.8	2	0
ALL-PURPOSE	Rush	Rcv	KR	PR	IR	Total
Rahmir Johnson	67	105	0	0	0	172
Austin Allen	0	59	0	0	0	59
Samori Toure	16	37	0	0	0	53
Oliver Martin	0	39	0	0	0	39

FUMBLES

Michigan - A.J. Henning 1-0 Nebraska - Zavier Betts 1-0,Adrian Martinez 1-1





## FULL GAME MICHIGAN

# Name		Solo	Ast	Total	Sacks-Yds	TFL-Yds	FF	FR-Yds	Int-Yds	BrUp	Blks	QBH
12 Josh Ross		1	7	8	0.0-0	0.5-1	0	0-0	0-0	0	0	0
58 Mazi Smith		3	3	6	0.0-0	0.0-0	0	0-0	0-0	0	0	0
97 Aidan Hutchinson		3	3	6	0.0-0	0.0-0	0	0-0	0-0	0	0	0
2 Brad Hawkins		4	1	5	0.0-0	1.0-1	1	1-19	0-0	0	0	0
15 Christopher Hinton		3	2	5	0.0-0	0.0-0	0	0-0	0-0	1	0	0
30 Daxton Hill		2	3	5	0.0-0	0.5-1	0	0-0	1-0	0	0	0
25 Junior Colson		1	4	5	0.0-0	0.0-0	0	0-0	0-0	0	0	0
41 Nikhai Hill-Green		4	0	4	0.0-0	0.0-0	0	0-0	0-0	0	0	0
22 Gemon Green		2	2	4	0.0-0	0.0-0	0	0-0	0-0	0	0	0
6 R.J. Moten		2	1	3	0.0-0	0.0-0	0	0-0	0-0	0	0	0
94 Kris Jenkins		1	1	2	0.0-0	0.0-0	0	0-0	0-0	0	0	0
4 Vincent Gray		1	1	2	0.0-0	1.0-4	0	0-0	0-0	0	0	0
55 David Ojabo		1	0	1	1.0-2	1.0-2	0	0-0	0-0	0	0	0
12 Cade McNamara		1	0	1	0.0-0	0.0-0	0	0-0	0-0	0	0	0
	Totals	29	28	57	1.0-2	4.0-9	1	1-19	1-0	1	0	0

## NEBRASKA

#	Name		Solo	Ast	Total	Sacks-Yds	TFL-Yds	FF	FR-Yds	Int-Yds	BrUp	Blks	QBH
42	Nick Henrich		3	12	15	0.0-0	0.0-0	0	0-0	0-0	0	0	0
28	Luke Reimer		6	6	12	0.0-0	1.0-7	0	0-0	0-0	1	0	0
5	Cam Taylor-Britt		3	8	11	0.0-0	0.0-0	0	0-0	0-0	3	0	0
8	Deontai Williams		1	7	8	0.0-0	0.0-0	0	0-0	1-20	0	0	0
6	Quinton Newsome		5	2	7	0.0-0	0.0-0	0	0-0	0-0	1	0	0
44	Garrett Nelson		2	4	6	0.0-0	0.0-0	0	0-0	0-0	0	0	0
13	JoJo Domann		2	3	5	0.0-0	0.0-0	0	0-0	0-0	0	0	0
99	Ty Robinson		1	3	4	1.0-13	1.0-13	0	0-0	0-0	1	0	1
93	Damion Daniels		1	3	4	0.0-0	0.0-0	0	0-0	0-0	0	0	0
31	Chris Kolarevic		3	0	3	0.0-0	0.0-0	0	0-0	0-0	0	0	0
97	Deontre Thomas		1	2	3	0.0-0	0.0-0	0	0-0	0-0	0	0	1
95	Ben Stille		1	1	2	0.0-0	0.0-0	0	0-0	0-0	1	0	0
0	Pheldarius Payne		0	2	2	0.0-0	0.0-0	0	0-0	0-0	0	0	0
16	Zach Weinmaster		1	0	1	0.0-0	0.0-0	0	0-0	0-0	0	0	0
89	Oliver Martin		1	0	1	0.0-0	0.0-0	0	0-0	0-0	0	0	0
9	Marquel Dismuke		0	1	1	0.0-0	0.0-0	0	0-0	0-0	0	0	0
12	Marques Buford Jr.		0	1	1	0.0-0	0.0-0	0	0-0	0-0	0	0	0
23	Isaac Gifford		0	1	1	0.0-0	0.0-0	0	0-0	0-0	0	0	0
4	Myles Farmer		0	1	1	0.0-0	0.0-0	0	0-0	0-0	0	0	0
2	Caleb Tannor		0	1	1	0.0-0	0.0-0	0	0-0	0-0	0	0	2
		Totals	31	58	89	1.0-13	2.0-20	0	0-0	1-20	7	0	4





## MICHIGAN

			Drive S	tarted			Dri	ve Ended		Consu	umed
Team	Qtr	Spot	Time	Obtained	·	Spot	Time		How lost	PI - Yds	TOP
U-M	1st	U-M20	14:55	Kickoff		U-M25	13:26		Punt	3 - 5	01:29
U-M		U-M04	08:40	Downs		U-M26	06:48		Punt	6 - 22	01:52
U-M		U-M20	04:29	Punt		U-M43	00:06		Punt	7 - 23	04:23
U-M	2nd	NEB35	12:47	Interceptio	n	NEB17	09:52	*F	FIELD GOAL	6 - 18	02:55
U-M		U-M10	08:37	Punt		NEB03	03:19	*F	FIELD GOAL	11 - 87	05:18
U-M		U-M24	01:37	Punt		NEB00	00:09	*T	OUCHDOWN	11 - 76	01:28
U-M	3rd	U-M25	12:49	Kickoff		U-M34	10:45		Punt	3 - 9	02:04
U-M		U-M09	08:07	Punt		NEB00	03:36	*T	OUCHDOWN	10 - 91	04:31
U-M		U-M20	01:18	Kickoff		U-M20	00:59	I	nterception	3 - 0	00:19
U-M		U-M25	00:52	Kickoff		NEB00	11:21	*T	OUCHDOWN	10 - 75	04:31
U-M	4th	U-M18	07:01	Kickoff		NEB13	03:00	*F	FIELD GOAL	9 - 69	04:01
U-M		NEB18	01:45	Fumble		NEB21	01:24	*F	FIELD GOAL	43	00:21
U-M		U-M35	00:54	Downs		U-M29	00:00		End of half	26	00:54
Michigan				Q1	Q2	Q3		Q4	H1	H2	Total
Time of po	ossession			07:49	09:41	07:52		09:02	17:30	16:54	34:24
3rd down o	conversions			1-4	2-4	2-4		1-3	3-8	3-7	6-15
Average fi	eld position			U-M15	U-M33	U-M20	)	U-M45	U-M24	U-M31	U-M27
4th down c	conversions			0-0	0-0	0-0		0-0	0-0	0-0	0-0

## NEBRASKA

4th down conversions

		Drive Started					Dri	d	Consumed			
Team	Qtr	Spot	Time	Obta	ained	Spot	Time		How lost	PI - Yds	TOP	
NEB	1st	NEB18	13:26	Р	Punt		08:40		Downs	9 - 78	04:46	
NEB		NEB35	06:48	P	unt	U-M50	04:29		Punt	5 - 15	02:19	
NEB		NEB06	00:06	P	unt	NEB16	12:47		Interception	5 - 10	02:19	
NEB	2nd	NEB25	09:52	Kic	koff	NEB32	08:37		Punt	3 - 7	01:15	
NEB		NEB25	03:19	Kic	Kickoff		01:37		Punt	5 - 19	01:42	
NEB		NEB25	00:09	Kic	koff	NEB29	00:00		End of half	1 - 4	00:09	
NEB	3rd	NEB25	15:00	Kic	koff	U-M00	12:49		*TOUCHDOWN	6 - 75	02:11	
NEB		NEB10	10:45	P	unt	NEB33	08:07		Punt	4 - 23	02:38	
NEB		NEB25	03:36	Kic	koff	U-M00	01:24		*TOUCHDOWN	5 - 75	02:12	
NEB		U-M13	00:59	Interc	eption	U-M00	00:52		*TOUCHDOWN	1 - 13	00:07	
NEB	4th	NEB25	11:21	Kic	koff	U-M00	07:08		*TOUCHDOWN	8 - 75	04:13	
NEB		NEB25	03:00	Kic	koff	NEB37	01:45		Fumble	3 - 12	01:15	
NEB		NEB25	01:24	Kic	koff	NEB50	00:54		Downs	5 - 40	00:30	
Nebraska	raska Q1 Q2		Q2	Q3		Q4	H1	H2	Total			
Time of po	ssession			07:11	05:19	07:08		05:58	12:30	13:06	25:36	
3rd down c	onversions			1-4	0-2	1-2		1-3	1-6	2-5	3-11	
Average fie	eld position			NEB20	NEB25	NEB37		NEB25	NEB22	NEB32	NEB27	

0-0

0-1

1-2

0-1

1-3



1-2

0-0



			Drive Sta	rted		Drive E	Ended	Consumed			
Team	Qtr	Spot	Time	Obtained	Spot	Time	How lost	PI - Yds	TOP		
U-M	1st	U-M20	14:55	Kickoff	U-M25	13:26	Punt	3 - 5	01:29		
NEB		NEB18	13:26	Punt	U-M04	08:40	Downs	9 - 78	04:46		
U-M		U-M04	08:40	Downs	U-M26	06:48	Punt	6 - 22	01:52		
NEB		NEB35	06:48	Punt	U-M50	04:29	Punt	5 - 15	02:19		
U-M		U-M20	04:29	Punt	U-M43	00:06	Punt	7 - 23	04:23		
NEB		NEB06	00:06	Punt	NEB16	12:47	Interception	5 - 10	02:19		
U-M	2nd	NEB35	12:47	Interception	NEB17	09:52	*FIELD GOAL	6 - 18	02:55		
NEB		NEB25	09:52	Kickoff	NEB32	08:37	Punt	3 - 7	01:15		
U-M		U-M10	08:37	Punt	NEB03	03:19	*FIELD GOAL	11 - 87	05:18		
NEB		NEB25	03:19	Kickoff	NEB44	01:37	Punt	5 - 19	01:42		
U-M		U-M24	01:37	Punt	NEB00	00:09	<b>*TOUCHDOWN</b>	11 - 76	01:28		
NEB		NEB25	00:09	Kickoff	NEB29	00:00	End of half	1 - 4	00:09		
NEB	3rd	NEB25	15:00	Kickoff	U-M00	12:49	<b>*TOUCHDOWN</b>	6 - 75	02:11		
U-M		U-M25	12:49	Kickoff	U-M34	10:45	Punt	3 - 9	02:04		
NEB		NEB10	10:45	Punt	NEB33	08:07	Punt	4 - 23	02:38		
U-M		U-M09	08:07	Punt	NEB00	03:36	<b>*TOUCHDOWN</b>	10 - 91	04:31		
NEB		NEB25	03:36	Kickoff	U-M00	01:24	<b>*TOUCHDOWN</b>	5 - 75	02:12		
U-M		U-M20	01:18	Kickoff	U-M20	00:59	Interception	3 - 0	00:19		
NEB		U-M13	00:59	Interception	U-M00	00:52	<b>*TOUCHDOWN</b>	1 - 13	00:07		
U-M		U-M25	00:52	Kickoff	NEB00	11:21	<b>*TOUCHDOWN</b>	10 - 75	04:31		
NEB	4th	NEB25	11:21	Kickoff	U-M00	07:08	<b>*TOUCHDOWN</b>	8 - 75	04:13		
U-M		U-M18	07:01	Kickoff	NEB13	03:00	*FIELD GOAL	9 - 69	04:01		
NEB		NEB25	03:00	Kickoff	NEB37	01:45	Fumble	3 - 12	01:15		
U-M		NEB18	01:45	Fumble	NEB21	01:24	*FIELD GOAL	43	00:21		
NEB		NEB25	01:24	Kickoff	NEB50	00:54	Downs	5 - 40	00:30		
U-M		U-M35	00:54	Downs	U-M29	00:00	End of half	26	00:54		





#### MICHIGAN

Pos	##	OFFENSE	Pos	##	OFFENSE
WR	5	Sainristil, Mike	QB	2	Martinez, Adrian
WR	6	Johnson, Cornelius	WR	3	Toure, Samori
QB	12	McNamara, Cade	WR	5	Manning, Omar
RB	25	Haskins, Hassan	TE	11	Allen, Austin
OL	66	Filiaga, Chuck	RB	14	Johnson, Rahmir
OL	68	Vastardis, Andrew	OC	51	Jurgens, Cameron
OL	71	Stueber, Andrew	OL	63	Nouili, Nouredin
OL	76	Hayes, Ryan	OL	65	Prochazka, Teddy
OL	77	Keegan, Trevor	OL	69	Corcoran, Turner
TE	83	All, Erick	OL	70	Sichterman, Matt
WR	85	Baldwin, Daylen	WR	89	Martin, Oliver
Pos	##	DEFENSE	Pos	##	DEFENSE
103	##	DEFENSE	FUS	##	DEFENSE
DB	## 2	Hawkins, Brad	LB	## 2	Tannor, Caleb
DB	2	Hawkins, Brad	LB	2	Tannor, Caleb
DB DB	2 4	Hawkins, Brad Gray, Vincent	LB DB	2 5	Tannor, Caleb Taylor-Britt, Cam
DB DB DB	2 4 6	Hawkins, Brad Gray, Vincent Moten, R.J.	LB DB DB	2 5 6	Tannor, Caleb Taylor-Britt, Cam Newsome, Quinton
DB DB DB LB	2 4 6 12	Hawkins, Brad Gray, Vincent Moten, R.J. Ross, Josh	LB DB DB DB	2 5 6 8	Tannor, Caleb Taylor-Britt, Cam Newsome, Quinton Williams, Deontai
DB DB DB LB DL	2 4 6 12 15	Hawkins, Brad Gray, Vincent Moten, R.J. Ross, Josh Hinton, Christopher	LB DB DB DB DB	2 5 6 8 9	Tannor, Caleb Taylor-Britt, Cam Newsome, Quinton Williams, Deontai Dismuke, Marquel
DB DB DB LB DL DB	2 4 6 12 15 22	Hawkins, Brad Gray, Vincent Moten, R.J. Ross, Josh Hinton, Christopher Green, Gemon	LB DB DB DB DB LB	2 5 6 8 9 13	Tannor, Caleb Taylor-Britt, Cam Newsome, Quinton Williams, Deontai Dismuke, Marquel Domann, JoJo
DB DB DB LB DL DB DB	2 4 6 12 15 22 30	Hawkins, Brad Gray, Vincent Moten, R.J. Ross, Josh Hinton, Christopher Green, Gemon Hill, Daxton	LB DB DB DB DB LB LB	2 5 6 8 9 13 28	Tannor, Caleb Taylor-Britt, Cam Newsome, Quinton Williams, Deontai Dismuke, Marquel Domann, JoJo Reimer, Luke
DB DB DB LB DL DB DB LB	2 4 6 12 15 22 30 41	Hawkins, Brad Gray, Vincent Moten, R.J. Ross, Josh Hinton, Christopher Green, Gemon Hill, Daxton Hill-Green, Nikhai	LB DB DB DB DB LB LB LB	2 5 6 8 9 13 28 42	Tannor, Caleb Taylor-Britt, Cam Newsome, Quinton Williams, Deontai Dismuke, Marquel Domann, JoJo Reimer, Luke Henrich, Nick

**NEBRASKA** 

#### Michigan

2-Corum, Blake, 3-Henning, A.J., 5-Turner, DJ, 7-Edwards, Donovan, 9-McCarthy, J.J., 10-Solomon, Anthony, 13-Moody, Jake, 14-Johnson, Quinten, 17-McGregor, Braiden, 18-Harris, Keshaun, 20-Mullings, Kalel, 23-Barrett, Michael, 24-Hughes, Danny, 25-Colson, Junior, 32-Harrell, Jaylen, 33-Green, German, 35-Kolesar, Caden, 40-Franklin, Leon, 49-Wagner, William, 52-Barnhart, Karsen, 53-Jones, Trente, 65-Zinter, Zak, 67-Speight, Jess, 74-Atteberry, Reece, 84-Honigford, Joel, 86-Schoonmaker, Luke, 88-Hibner, Matthew, 89-Selzer, Carter, 90-Morris, Mike, 91-Upshaw, Taylor, 91-Robbins, Brad, 94-Jenkins, Kris, 95-Jeter, Donovan, 96-Welschof, Julius

#### Nebraska

0-Yant, Jaquez, 0-Payne, Pheldarius, 4-Farmer, Myles, 4-Brown, Alante, 10-Hannah, Jackson, 12-Buford Jr., Marques, 15-Betts, Zavier, 16-Weinmaster, Zach, 22-Mauga-Clements, Eteva, 23-Gifford, Isaac, 31-Kolarevic, Chris, 33-Culp, Connor, 35-Bullock, John, 37-Sanford, Phalen, 38-Jackson, Damian, 48-McCallum, Lane, 56-Tagge, Grant, 72-Hutmacher, Nash, 82-Brewington, Chancellor, 83-Vokolek, Travis, 85-Liewer, Wyatt, 88-Falck, Levi, 90-Przystup, William, 91-Pieper, Cameron, 92-Franke, Brendan, 94-Mueller, Cade, 97-Thomas, Deontre, 98-Rogers, Casey, 99-Robinson, Ty





## **1st Quarter**

Nebraska wins toss and defers; U-M will receive; NEB will defend South end-zone.

#92 B.Franke kickoff 64 yards to the U-M01 #2 B.Corum return 19 yards to the U-M20 (#31 C.Kolarevic).

#### Michigan drive starts at 14:55

- 1-10 U-M20 #12 C.McNamara pass complete to #85 D.Baldwin for 4 yards to the U-M24 (#5 C.Taylor-Britt; #28 L.Reimer).
- 2-6 U-M24 PENALTY U-M False Start (#76 R.Hayes) 5 yards from U-M24 to U-M19. NO PLAY.
- 2-11 U-M19 #25 H.Haskins rush for 6 yards gain to the U-M25 (#5 C.Taylor-Britt; #8 D.Williams).
- 3-5 U-M25 #12 C.McNamara pass incomplete to #5 M.Sainristil QB hurried by #2 C.Tannor.
- 4-5 U-M25 #91 B.Robbins punt 57 yards to the NEB18 fair catch by #89 O.Martin at NEB18.

		3 plays, 5 yards, 01:29	
Nebra	aska driv	ve starts at 13:26	
		#2 A.Martinez pass complete to #14 R.Johnson for 43 yards to the U-M39 (#41 N.Hill-Green), 1ST DOWN.	P1
		#14 R.Johnson rush for 4 yards gain to the U-M35 (#58 M.Smith; #15 C.Hinton).	
		#14 R.Johnson rush for 0 yards to the U-M35 (#97 A.Hutchinson).	
		#14 R.Johnson rush for 0 yards to the U-M35 (#15 C.Hinton).	
		#2 A.Martinez pass complete to #5 O.Manning for 24 yards to the U-M11 (#2 B.Hawkins), 1ST DOWN.	P2
		#14 R.Johnson rush for 2 yards gain to the U-M09 (#12 J.Ross).	• =
		#2 A.Martinez rush for 6 yards gain to the U-M03, out of bounds.	
		#2 A.Martinez rush for 0 yards to the U-M03 (#94 K.Jenkins).	
		#2 A.Martinez rush for 1 yard loss to the U-M04 (#2 B.Hawkins), out of bounds.	
• =	0 11100	9 plays. 78 yards, 04:46	
Michi	igan driv	ve starts at 08:40	
		#25 H.Haskins rush for 4 yards gain to the U-M08 (#99 T.Robinson; #28 L.Reimer).	
		#12 C.McNamara pass complete to #85 D.Baldwin for 7 yards to the U-M15 (#6 Q.Newsome), 1ST DOWN.	P1
		#9 J.McCarthy rush for 11 yards gain to the U-M26 (#42 N.Henrich), 1ST DOWN.	R2
		#12 C.McNamara pass incomplete to #6 C.Johnson broken up by #5 C.Taylor-Britt.	
		#12 C.McNamara pass incomplete to #83 E.All broken up by #28 L.Reimer.	
		#12 C.McNamara pass incomplete to #6 C.Johnson broken up by #95 B.Stille.	
		#91 B.Robbins punt 39 yards to the NEB35 fair catch by #89 O.Martin at NEB35.	
		6 plays, 22 yards, 01:52	
Nebra	aska driv	ve starts at 06:48	
1-10	NEB35	#0 J.Yant rush for 3 yards gain to the NEB38 (#25 J.Colson; #12 J.Ross).	
2-7	NEB38	#2 A.Martinez pass incomplete to #3 S.Toure PENALTY U-M Holding (#4 V.Gray) 10 yards from NEB38 to NEB48, 1ST	X3
		DOWN. NO PLAY.	
1-10	NEB48	#88 L.Falck rush for 6 yards gain to the U-M46 (#97 A.Hutchinson; #12 J.Ross) PENALTY NEB Block Below Waist (#51	
		C.Jurgens) 15 yards from U-M46 to NEB39.	
1-19	NEB39	#14 R Johnson rush for 4 yards gain to the NEB43 (#15 C Hinton).	
2-15	NEB43	#2 A.Martinez pass complete to #14 R.Johnson for 7 yards to the NEB50 (#97 A.Hutchinson; #22 G.Green).	
3-8	U-M50	#2 A.Martinez pass incomplete to #88 L.Falck.	
4-8	U-M50	#90 W.Przystup punt 50 yards to the U-M00, Touchback.	
		5 plays, 15 yards, 02:19	
		ve starts at 04:29	
		#2 B.Corum rush for 5 yards gain to the U-M25 (#42 N.Henrich; #99 T.Robinson).	
		#2 B.Corum rush for 0 yards to the U-M25 (#93 D.Daniels; #97 D.Thomas).	
		PENALTY U-M False Start (#77 T.Keegan) 5 yards from U-M25 to U-M20. NO PLAY.	
		#12 C.McNamara pass complete to #86 L.Schoonmaker for 24 yards to the U-M44 (#8 D.Williams), 1ST DOWN.	P3
		#12 C.McNamara pass complete to #84 J.Honigford for 10 yards to the NEB46 (#42 N.Henrich), 1ST DOWN.	P4
		#25 H.Haskins rush for 2 yards gain to the NEB44 (#44 G.Nelson; #9 M.Dismuke).	
00		#12 C MoNamara paga incomplete to #95 D Paldwin broken up by #5 C Taylor Pritt	

- NEB44 #12 C.McNamara pass incomplete to #85 D.Baldwin broken up by #5 C.Taylor-Britt. 2-8
- NEB44 #12 C.McNamara sacked for loss of 13 yards to the U-M43 (#99 T.Robinson). 3-8

4-21 U-M43 #91 B.Robbins punt 51 yards to the NEB06 fair catch by #89 O.Martin at NEB06.

7 plays, 23 yards, 04:23

#### Nebraska drive starts at 00:06

1-10 NEB06 #14 R.Johnson rush for 3 yards gain to the NEB09 (#12 J.Ross; #15 C.Hinton). (12:54) Timeout by NEB.

		Time	1st Downs				Conve	ersions			
Summary	Score	Poss	R	Р	Х	Т	3rd	4td	Rushing	Passing	Penalties
Michigan	0	07:49	1	3	0	4	1-4	0-0	7-15	4-9-0-45	3-20
Nebraska	0	07:11	0	2	1	3	0-3	1-2	11-27	3-4-0-74	1-15





Yds

147

Avg

49.0

Yards

Yards

19

Total

4

4

3

2

Long

57

TD

TD

0

Sacks

0.0

0.0

0.0

0.0

No.

3

No.

No.

1

UA-A

2-2

1-3

1-2

2-0

ΤВ

1

Long

Long

TFL

0.0

1.0

0.0

0.0

V-H

In20

0

FIRST QUARTER										U-M				NEB		
Score										0				0		
FIRST DOWNS										4				3		
RUSHES-YARDS (NE	T)									7-15				11-27		
PASSING YDS (NET)										45				74		
Passes Cmp-Att-Int										4-9-0				3-4-0		
TOTAL OFFENSE PL	AYS-YA	RDS								16-60				15-101		
Fumble Returns-Yards										0-0				0-0		
Punt Returns-Yards										0-0				0-0		
Kickoff Returns-Yards										1-19				0-0		
Interception Returns-Y	ards									0-0				0-0		
Punts (Number-Avg)										3-49.0				1-50.0		
Fumbles-Lost										0-0				0-0		
Penalties-Yards										3-20				1-15		
Possession Time										07:49				07:11		
Third-Down Conversion	าร									1 of 4				0 of 3		
Fourth-Down Conversion	ons									0 of 0				1 of 2		
Red-Zone Scores-Cha	nces									0-0				0-1		
		MICHI	GAN							1						
Rushing	No.	Gain	Loss	Net	TD	Lg	Avg		Rushing	No.	Gain	Loss	Net	TD	Lg	-
Hassan Haskins	3	12	0	12	0	6	4.0		Rahmir Johnson	6	13	0	13	0	4	2.2
J.J. McCarthy	1	11	0	11	0	11	11.0		Levi Falck	1	6	0	6	0	6	6.0
Blake Corum	2	5	0	5	0	5	2.5		Adrian Martinez	3	6	1	5	0	6	1.7
Cade McNamara	1	0	13	-13	0	0	-13.0		Jaquez Yant	1	3	0	3	0	3	3.0
Passing	C-A-			TD	Lon	•	Sack		Passing	C-A-			D	Long		Sack
Cade McNamara	4-9-0	) 4	45	0	24		1		Adrian Martinez	3-4-0	) 7	74	0	43		0
Receiving	TAR	No.	Yard	s Y	AC	TD	Long	_	Receiving	TAR	No.	Yards	Y/	AC 1	D	Long
Daylen Baldwin	3	2	11		5	0	7		Rahmir Johnson	2	2	50	5	50	0	43
Luke Schoonmaker	1	1	24		19	0	24		Omar Manning	1	1	24	(	0	0	24
Joel Honigford	1	1	10		4	0	10		Levi Falck	1	0	0	(	0	0	0
Mike Sainristil	1	0	0		0	0	0									

In20

2

ΤВ

0

Long

Long

19

TFL

0.0

0.0

0.0

1.0

Punting

Tackles

William Przystup

**Punt Returns** 

**Kick Returns** 

Nick Henrich

Ty Robinson

Cam Taylor-Britt

Deontai Williams

No.

1

No.

No.

UA-A

2-1

1-2

0-2

1-1

Yds

50

Avg

50.0

Yards

Yards

Total

3

3

2

2

Long

50

TD

TD

Sacks

0.0

1.0

0.0

0.0

Qtr Time Scoring Play

Punting

Brad Robbins

**Punt Returns** 

**Kick Returns** 

Blake Corum

Christopher Hinton

Aidan Hutchinson

Brad Hawkins

Tackles

Josh Ross





R5

## 2nd Quarter

- NEB09 #14 R.Johnson rush for 1 yard gain to the NEB10 (#41 N.Hill-Green). 2-7
- NEB10 #2 A.Martinez pass complete to #89 O.Martin for 9 yards to the NEB19 (#30 D.Hill; #12 J.Ross), 1ST DOWN. 3-6 P4
- 1-10 NEB19 #0 J.Yant rush for 2 yards gain to the NEB21 (#12 J.Ross; #2 B.Hawkins).
- #2 A.Martinez pass complete to #0 J.Yant for 12 yards to the NEB33 (#30 D.Hill) PENALTY NEB Illegal Formation 5 yards 2-8 NEB21 from NEB21 to NEB16. NO PLAY.
- (12:54) Timeout by NEB. 2-13 NEB16 #2 A.Martinez pass intercepted by #30 D.Hill at NEB35, End Of Play.
- 5 plays, 10 yards, 02:19

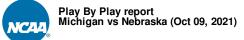
#### Michigan drive starts at 12:47

- 1-10 NEB35 #25 H.Haskins rush for 5 yards gain to the NEB30 (#28 L.Reimer; #42 N.Henrich).
- 2-5 NEB30 #25 H.Haskins rush for 6 yards gain to the NEB24 (#42 N.Henrich; #6 Q.Newsome), 1ST DOWN.
- 1-10 NEB24 #25 H.Haskins rush for 3 yards gain to the NEB21 (#13 J.Domann; #42 N.Henrich).

2-7		#2 B.Corum rush for 3 yards gain to the NEB18 (#28 L.Reimer; #99 T.Robinson).	
3-4	NEB18	#25 H.Haskins rush for 1 yard gain to the NEB17 (#93 D.Daniels; #97 D.Thomas).	
4-3	NEB17	#13 J.Moody field goal attempt from 35 yards GOOD, clock 09:52.	
		Michigan 3, Nebraska 0.	
		6 plays, 18 yards, 02:55	
		#13 J.Moody kickoff 65 yards to the NEB00, Touchback.	
Nobr	acka dri	ve starts at 09:52	
		#14 R.Johnson rush for 3 yards gain to the NEB28 (#25 J.Colson; #58 M.Smith).	
		#14 R.Johnson rush for 4 yards gain to the NEB32 (#15 C.Hinton).	
3-3		#2 A.Martinez pass incomplete to #14 R.Johnson.	
4-3	NEB32	#90 W.Przystup punt 53 yards to the U-M15 #3 A.Henning return for 5 yards loss to the U-M10 (#12 M.Buford Jr.; #23	
		I.Gifford).	
		3 plays, 7 yards, 01:15	
Mich	igan dri	ve starts at 08:37	
		#12 C.McNamara pass complete to #2 B.Corum for 9 yards to the U-M19 (#28 L.Reimer).	
		#2 B.Corum rush for 5 yards gain to the U-M24 (#0 P.Payne; #4 M.Farmer), 1ST DOWN.	R6
1 10		#12 C.McNamara pass complete to #6 C.Johnson for 5 yards to the U-M29 (#6 Q.Newsome).	110
			X7
		PENALTY NEB Delay Of Game (#28 L.Reimer) 5 yards from U-M29 to U-M34, 1ST DOWN. NO PLAY.	~/
		#25 H.Haskins rush for 3 yards gain to the U-M37 (#95 B.Stille).	
	U-M37	#12 C.McNamara pass complete to #6 C.Johnson for 6 yards to the U-M43 (#6 Q.Newsome).	
3-1	U-M43	#25 H.Haskins rush for 3 yards gain to the U-M46 (#93 D.Daniels; #5 C.Taylor-Britt), 1ST DOWN. The previous play is	R8
		under review. The ruling on the field has been overturned. The ball was not short of the line to gain (OVERTURNED PLAY:	
		#25 H.Haskins rush for 0 yards to the U-M43 (#93 D.Daniels; #5 C.Taylor-Britt)).	
1-10	U-M46	#12 C.McNamara pass complete to #5 M.Sainristil for 48 yards to the NEB06, End Of Play, 1ST DOWN.	P9
		#12 C.McNamara pass incomplete to #85 D.Baldwin broken up by #5 C.Taylor-Britt.	
		#25 H.Haskins rush for 5 yards gain to the NEB01 (#44 G.Nelson). The previous play is under review. The ruling on the field	
- 0.		has been overturned. The player didn't cross the goalline (OVERTURNED PLAY: #25 H.Haskins rush for 6 yards gain to the	
		NEB00 TOUCHDOWN, clock 04:06).	
3-6	NEB01	#12 C.McNamara rush for 2 yards loss to the NEB03, End Of Play. The previous play is under review. The ruling on the field	
J-U	NLDOI	has been overturned. The player didn't cross the goalline (OVERTURNED PLAY: #25 H.Haskins rush for 1 yard gain to the	
		NEB00 TOUCHDOWN, clock 03:42).	
10		NEDU TOCHDOWN, Clote 03.42).	
4-G	NEB03	#13 J.Moody field goal attempt from 21 yards GOOD, clock 03:19.	
		Michigan 6, Nebraska 0.	
		11 plays, 87 yards, 05:18	
		#13 J.Moody kickoff 65 yards to the NEB00, Touchback.	
Nebr	aska dri	ve starts at 03:19	
1-10	NEB25	#2 A.Martinez pass incomplete. The previous play is under review. The ruling on the field has been overturned. The pass	
		was incomplete (OVERTURNED PLAY: #2 A.Martinez sacked for loss of 1 yard to the NEB26 (#58 M.Smith), fumble by #2	
		A.Martinez recovered by U-M #55 D.Ojabo at NEB26, End Of Play).	
2-10	NFB25	#2 A.Martinez pass incomplete to #89 O.Martin PENALTY U-M Pass Interference (#5 D.Turner) 15 yards from NEB25 to	X5
		NEB40, 1ST DOWN. NO PLAY.	
1-10	NEB40	#2 A.Martinez pass complete to #88 L.Falck for 11 yards to the U-M49 (#30 D.Hill), 1ST DOWN.	P6
		#2 A.Martinez pass incomplete to #89 O.Martin.	10
		#2 A.Martinez pass incomplete to #89 O.Martin.	
		#2 A.Martinez sacked for loss of 2 yards to the NEB49 (#55 D.Ojabo).	
4-12		PENALTY NEB Delay Of Game 5 yards from NEB49 to NEB44. NO PLAY.	
4-1/	INEB44	#90 W.Przystup punt 32 yards to the U-M24 fair catch by #3 A.Henning at U-M24.	
		5 plays, 19 yards, 01:42	
Mich	idan dri	ve starts at 01:37	

- 1-10 U-M24 (01:37) #12 C.McNamara pass incomplete to #85 D.Baldwin. 2-10 U-M24 #12 C.McNamara pass complete to #2 B.Corum for 13 yards to the U-M37 (#6 Q.Newsome; #8 D.Williams), 1ST DOWN. P10 1-10 U-M37 #12 C.McNamara pass complete to #6 C.Johnson for 4 yards to the U-M41, End Of Play. (01:13) Timeout by U-M. 2-6 U-M41 #12 C.McNamara pass complete to #2 B.Corum for 6 yards to the U-M47 (#8 D.Williams; #0 P.Payne), 1ST DOWN. P11 1-10 U-M47 #12 C.McNamara pass complete to #2 B.Corum for 7 yards to the NEB46 (#28 L.Reimer). (00:53) Timeout by U-M. 2-3 NEB46 #12 C.McNamara pass complete to #85 D.Baldwin for 5 yards to the NEB41, out of bounds, 1ST DOWN. P12 1-10 NEB41 #12 C.McNamara pass incomplete to #2 B.Corum QB hurried by #2 C.Tannor. 2-10 NEB41 #12 C.McNamara pass incomplete to #6 C.Johnson QB hurried by #99 T.Robinson. 3-10 NEB41 #2 B.Corum rush for 26 yards gain to the NEB15 (#5 C.Taylor-Britt), 1ST DOWN. **R13** 1-10 NEB15 #12 C.McNamara pass incomplete to #85 D.Baldwin. 2-10 NEB15 #12 C.McNamara pass incomplete to #3 A.Henning, 1ST DOWN, PENALTY NEB Pass Interference (#13 J.Domann) 12 X14

POWERED BY Zenius sports



yards from NEB15 to NEB03, 1ST DOWN. NO PLAY.

(00:13) Timeout by NEB. 1-G NEB03 #25 H.Haskins rush for 3 yards gain to the NEB00 TOUCHDOWN, clock 00:09.

NEB03 #13 J.Moody kick attempt good.

#### Michigan 13, Nebraska 0.

## 11 plays, 76 yards, 01:28

#13 J.Moody kickoff 65 yards to the NEB00, Touchback.

#### Nebraska drive starts at 00:09 (00:09) Timeout by U-M.

1-10 NEB25 #14 R.Johnson rush for 4 yards gain to the NEB29 (#58 M.Smith).

1 plays, 4 yards, 00:09

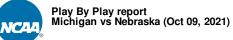
		Time 1st Downs					Conve	rsions			
Summary	Score	Poss	R	Р	Х	Т	3rd	4td	Rushing	Passing	Penalties
Michigan	13	09:41	4	4	2	10	2-4	0-0	12-61	9-14-0-103	1-15
Nebraska	0	05:19	0	2	1	3	1-3	0-0	6-12	2-7-1-20	4-27





SECOND QUARTER									U-M				NEE	3	
Score									13				0		
FIRST DOWNS									10				3		
RUSHES-YARDS (NE	T)								12-61				6-12	2	
PASSING YDS (NET)									103				20		
Passes Cmp-Att-Int									9-14-0				2-7-	1	
TOTAL OFFENSE PL	AYS-YAF	RDS							26-164				13-3	2	
Fumble Returns-Yards									0-0				0-0		
Punt Returns-Yards									15				0-0		
Kickoff Returns-Yards									0-0				0-0		
Interception Returns-Y	ards								1-0				0-0		
Punts (Number-Avg)									0-0.0				2-42.	5	
Fumbles-Lost									0-0				0-0		
Penalties-Yards									1-15				4-27	,	
Possession Time									09:41				05:1	9	
Third-Down Conversion	ns								2 of 4				1 of	3	
Fourth-Down Conversi	ons								0 of 0				0 of	0	
Red-Zone Scores-Cha	nces								3-3				0-0		
	ſ	ИСН	IGAN						Ν	EBR/	ASKA				
Rushing	No.	Gain	Loss	Net	TD	Lg	Avg	Rushing	No.	Gain	Loss	Net	TD	Lg	A١
Blake Corum	3	34	0	34	0	26	11.3	Rahmir Johnson	4	12	0	12	0	4	3.
Hassan Haskins	8	29	0	29	1	6	3.6	Jaquez Yant	1	2	0	2	0	2	2.
Cade McNamara	1	0	2	-2	0	0	-2.0	Adrian Martinez	1	0	2	-2	0	0	-2.
Passing	C-A-	I	Yds	TD	Lon	g	Sack	Passing	C-A-I	Y	′ds <sup>·</sup>	TD	Long	g	Sack
Cade McNamara	9-14-	0	103	0	48		0	Adrian Martinez	2-7-1	1	20	0	11		1
Receiving	TAR	No.	Yards	Y A	AC	TD	Long	Receiving	TAR	No.	Yards	s Y/	AC	TD	Long
Blake Corum	5	4	35	2	8	0	13	Levi Falck	1	1	11	-	1	0	11
Cornelius Johnson	4	3	15	(	)	0	6	Oliver Martin	3	1	9		4	0	9
Mike Sainristil	1	1	48	(	)	0	48	Austin Allen	1	0	0	(	0	0	0
Daylen Baldwin	4	1	5	(	)	0	5	Rahmir Johnson	1	0	0	(	0	0	0
Punting	No.	Yds	Avg	Lor	ng	In20	тв	Punting	No.	Yds	Avg	Lo	ng	In20	Т
-					-			William Przystup	2	85	42.5	5	3	1	0
Punt Returns	No.		Yards		TD		Long	Punt Returns	No.		Yards		TD	L	ong
A.J. Henning	1		-5		0		0								
Kick Returns	No.		Yards	•	TD		Long	Kick Returns	No.		Yards		TD	L	ong
Tackles	UA-A	4	Total		Sacks		TFL	Tackles	UA-A	4	Total		Sacks		TFL
Daxton Hill	1-1		2		0.0		0.0	Luke Reimer	2-2		4		0.0		0.0
Josh Ross	0-2		2		0.0		0.0	Quinton Newsome	2-2		4		0.0		0.0
Mazi Smith	1-1		2		0.0		0.0	Nick Henrich	0-3		3		0.0		0.0
Brad Hawkins	0-1		- 1		0.0		0.0	Cam Taylor-Britt	1-1		2		0.0		0.0
Qtr Time Scoring I											-				V-
2nd 09:52 U-M - #13		35 vd	FG 6-19	02.55											3-
2nd 03:19 U-M - #13	J. WOOdy		rG, 11-8 1 rush (#1:		0										6-0





# 3rd Quarter

					3rd	Quarter				
Nobraska dri	#13 J.Moody ive starts at 15		ards to	the NEB00, To	ouchback					
1-10 NEB25 2-10 NEB25	#2 A.Martinez	pass incor pass com	plete to	#14 R.Johnso	n for 10 y	ards to the	NEB35 (#25 J	I.Colson), 1ST D	OWN.	P7
2-7 NEB38	#2 A.Martinez #2 A.Martinez	pass com	plete to	#5 O.Manning	for 4 yar	ds loss to th	e NEB34 (#4	V.Gray).		R8
1-10 U-M46	#2 A.Martinez #2 A.Martinez #33 C.Culp ki	pass comp	plete to	#11 A.Allen fo	r 46 yard	s to the U-M	00 TOUCHDO	OWN, clock 12:49	9, 1ST DOWN.	P9
0-10103	#33 C.Culp Ki	σκαιισπρι	yoou.	М	ichigan 1	13, Nebrask	a 7.			
		kiekeff CE .	vordo to			5 yards, 02:	11			
•	#92 B.Franke ve starts at 12	:49								
	#25 H.Haskins #12 C.McNam							). 2 (#28 L.Reimer)		
3-3 U-M32 4-1 U-M34	#12 C.McNam #91 B.Robbin	nara pass c	complete	to #2 B.Coru	m for 2 ya	ards to the L	J-M34 (#42 N	.Henrich; #5 C.Ta	aylor-Britt).	
			aius iu			9 yards, 02:0	04			
	i <b>ve starts at 10</b> #2 A.Martinez		olete to	#3 S.Toure fo	r 14 vard	s to the NEB	24 (#41 N.Hil	I-Green), 1ST DC	OWN.	P10
1-10 NEB24	#0 J.Yant rusł	n for 8 yard	ls gain t	o the NEB32 (	#22 G.Gr	een; #6 R.M				
	#0 J.Yant rush #14 R.Johnso						J.Colson).			
	#90 W.Przystu	up punt 55	yards to	o the U-M12 #	3 A.Henn	ing return fo		to the U-M12 fu	mbled by #3 A.Hen	ning at
	U-M12 recove	-	/1 #33 G			3 yards, 02:	38			
Michigan dri	ve starts at 08 #12 C.McNam	<b>:07</b> hara nass ir	ncomple	ate to #25 H H	askins bri	oken un hv #	499 T Robins	n		
2-10 U-M09	#12 C.McNam	nara pass c							it of bounds, 1ST D	OWN. P15
	n <i>injured on the</i> #2 B.Corum ri		ards gai	n to the U-M3	6 (#5 C.T	aylor-Britt).				
2-5 U-M36	#7 D.Edwards	rush for 3	yards g	ain to the U-N	139 (#93	D.Daniels).	2 C Tannar)			R16
1-10 U-M42	#25 H.Haskins #12 C.McNam	nara pass c	complete	e to #85 D.Bal	dwin for 3	yards to the	e U-M45 (#13	J.Domann).		
								ich), 1ST DOWN. 2 N Henrich: #5	C.Taylor-Britt), 1ST	. R17 . P18
	DOWN.	•	·							
	#12 C.McNam #25 H.Haskins							Q.Newsome), 1	ST DOWN.	P19
	#12 C.McNam			Failed.		19, Nebrask				ı
						91 yards, 04				I
Nebraska dri	#13 J.Moody ive starts at 03		ards to	the NEB00, To	ouchback	-				
1-10 NEB25	#2 A.Martinez	pass com	plete to	#14 R.Johnso	n for 4 ya	rds to the N	EB29, End Of	f Play.		Dit
2-6 NEB29 1-10 NEB36	#2 A.Martinez #3 S.Toure ru	sh for 16 y	yaros g ards ga	ain to the NEE in to the U-M4	836 (#41   8 (#2 B.H	N.Hill-Green ławkins), 1S	), out of boun T DOWN.	ds, 1ST DOWN.		R11 R12
1-10 U-M48	#14 R.Johnso	n rush for 7	7 yards	gain to the U-I	M41 (#97	A.Hutchinse	on).		1:24, 1ST DOWN.	P13
	#2 A.Martinez #33 C.Culp ki								1.24, 131 DOWN.	F13
						<b>9, Nebraska</b> 5 yards, 02:				
<b></b>			yards to	the U-M00 #2	2 B.Corun	n return 20 y	/ards to the U	-M20 (#31 C.Kol	arevic).	
	ve starts at 01 #9 J.McCarthy		molete	to #85 D.Baldy	win.					
2-10 U-M20	#12 C.McNam	nara pass ir	ncomple	ete to #85 D.Ba	aldwin.	LI MOO #0 D	\A/:11:		- 11 M40 (#10	
3-10 0-10120	C.McNamara)		ntercep	ed by #8 D.W	illiams at	U-M33 #8 D	.williams retu	rn 20 yards to th	e U-M13 (#12	
Nebraska dri	ive starts at 00	:59			3 plays, (	) yards, 00:1	9			
1-10 U-M13	#2 A.Martinez	pass comp			r 13 yard	s to the U-N	100 TOUCHD	OWN, clock 00:5	2, 1ST DOWN.	P14
U-M03	#2 A.Martinez	rush attem	npt Suco		chigan 1	9, Nebraska	a 22.			
L		kiele-# of	ا را- برمان		1 plays, 1	3 yards, 00:				1
	#92 B.Franke ve starts at 00	:52								
1-10 U-M25	#2 B.Corum ri #2 B.Corum ri	ush for 7 ya	ards gai ards gai	n to the U-M3	2 (#31 C. 5 (#8 D M	Kolarevic). /illiams: #5 (	Taylor-Britt)			R20
2-0 0-10102	(14:22) Timec				J (#0 D.V	illianis, π5 (	J. Taylor-Dritt)	, 101 DOWN.		1120
		Time		1st Downs		Conv	ersions			
Summary	Score	Poss	R	P X	Т	3rd	4td	Rushing	Passing	Penalties
Michigan	6	07:52	3	3 0	6	1-3	0-0	8-33	6-10-1-77	0-0
				POWERED B		genius	s sports	5		

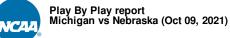


POWERED BY **genius sports** 



THIRD QUARTER								U-M				NEE	3	
Score								6				22		
FIRST DOWNS								6				8		
RUSHES-YARDS (NET	<b>[</b> )							8-33				8-62	2	
PASSING YDS (NET)								77				124		
Passes Cmp-Att-Int								6-10-1				7-8-0	)	
TOTAL OFFENSE PLA	AYS-YAF	<b>IDS</b>						18-110				16-18	6	
Fumble Returns-Yards								0-0				0-0		
Punt Returns-Yards								13				0-0		
Kickoff Returns-Yards								1-20				0-0		
Interception Returns-Ya	ards							0-0				1-20	)	
Punts (Number-Avg)								1-56.0				1-55.	0	
Fumbles-Lost								1-0				0-0		
Penalties-Yards								0-0				0-0		
Possession Time								07:52				07:08	8	
Third-Down Conversion	s							1 of 3				1 of	2	
Fourth-Down Conversion	ns							0 of 0				0 of	0	
Red-Zone Scores-Char	ces							1-1				1-1		
	Ν	ЛСН	IGAN					Ν	EBR	ASKA				
Rushing		Gain	Loss	Net	TD I	Lg Avg	Rushing	No.	Gain	Loss	Net	TD	Lg	Avg
Hassan Haskins	4	15	0	15		7 3.8	Adrian Martinez	2	27	0	27	0	20	13.5
Blake Corum	3	15	0	15	0	7 5.0	Samori Toure	1	16	0	16	0	16	16.0
Donovan Edwards	1	3	0	3	0	3 3.0	Rahmir Johnson	3	10	0	10	0	7	3.3
							Jaquez Yant	2	9	0	9	0	8	4.5
Passing	C-A-I	,	Yds T	D	Long	Sack	Passing	C-A-I	Y	′ds T	D	Long	g	Sack
Cade McNamara	6-9-1		77	0	35	0	Adrian Martinez	7-8-0	1	24	3	46		0
J.J. McCarthy	0-1-0		0	0	0	0								
Receiving	TAR	No.	Yards	YA	С ТД	Long	Receiving	TAR	No.	Yards	YA	C	TD	Long
Daylen Baldwin	5	3	48	26	0	35	Rahmir Johnson	3	3	55	2	0	1	41
Cornelius Johnson	1	1	22	8	0	22	Austin Allen	2	1	46	3	0	1	46
Luke Schoonmaker	1	1	5	2	0	5	Samori Toure	1	1	14	1	0	0	14
Blake Corum	1	1	2	2	0	2	Levi Falck	1	1	13	18	8	1	13
Punting	No.	Yds	Avg	Long	g In:	20 ТВ	Punting	No.	Yds	Avg	Lor	ng	In20	тв
Brad Robbins	1	56	56.0	56	1	0	William Przystup	1	55	55.0	55	5	1	0
Punt Returns	No.		Yards	Т	D	Long	Punt Returns	No.		Yards	-	TD	L	ong
A.J. Henning	1		-3	(	)	0								
Kick Returns	No.		Yards	Т	D	Long	Kick Returns	No.		Yards	-	TD	L	ong
Blake Corum	1		20		)	20								•
Tackles	UA-A	4	Total	S	acks	TFL	Tackles	UA-A	4	Total		Sacks		TFL
Aidan Hutchinson	2-1		3		0.0	0.0	Cam Taylor-Britt	1-4		5		0.0		0.0
	1-2		3		0.0	0.0	Nick Henrich	0-4		4		0.0		0.0
Junior Colson			2		0.0	0.0	Chris Kolarevic	2-0		2		0.0		0.0
	2-0				-			0-2						0.0
Junior Colson Nikhai Hill-Green Brad Hawkins	2-0 1-0		1		0.0	0.0	Deontal Williams	U-7		2		0.0		
Nikhai Hill-Green Brad Hawkins	1-0		1		0.0	0.0	Deontai Williams	0-2		2		0.0		
Nikhai Hill-Green Brad Hawkins <b>Qtr Time Scoring P</b>	1-0 <b>lay</b>							0-2		2		0.0		V-H
Nikhai Hill-Green Brad Hawkins <b>Qtr Time Scoring P</b> 3rd 12:49 NEB - #11	1-0 <b>lay</b> A.Allen 4	46 yd	pass from	#2 A.M	artinez (	#33 C.Cul	kick), 6-75, 02:11			2		0.0		<b>V-Н</b> 0-7
Nikhai Hill-Green Brad Hawkins <b>Qtr Time Scoring P</b> 3rd 12:49 NEB - #11 3rd 03:36 U-M - #25	1-0 <b>Iay</b> A.Allen 4 H.Haskin	46 yd   is 3 yc	pass from d rush (#6	#2 A.M C.Johns	artinez ( son pass	#33 C.Cul from #12				2		0.0		V-H



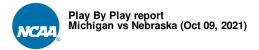


<b>4th Quarter</b> 1-10 U-M35 #2 B.Corum rush for 2 yards gain to the U-M37 (#42 N.Henrich; #95 B.Stille).	
(14:22) Timeout by U-M.	
<ul> <li>2-8 U-M37 #12 C.McNamara pass incomplete to #85 D.Baldwin.</li> <li>3-8 U-M37 #12 C.McNamara pass complete to #83 E.All for 14 yards to the NEB49 (#8 D.Williams; #5 C.Taylor-Britt), 1ST DOWN.</li> </ul>	P21
1-10 NEB49 #12 C.McNamara pass intercepted by #13 J.Domann at NEB00 PENALTY NEB Offside (#93 D.Daniels) 5 yards from NEB49	
to NEB44. NO PLAY. 1-5 NEB44 #25 H.Haskins rush for 3 yards gain to the NEB41 (#44 G.Nelson).	
2-2 NEB41 #25 H.Haskins rush for 2 yards gain to the NEB39 (#97 D.Thomas), 1ST DOWN.	R22
1-10 NEB39 #12 C.McNamara pass complete to #5 M.Sainristil for 4 yards to the NEB35 (#42 N.Henrich). 2-6 NEB35 #9 J.McCarthy rush for 6 yards gain to the NEB29 (#5 C.Taylor-Britt), 1ST DOWN.	R23
1-10 NEB29 #2 B.Corum rush for 29 yards gain to the NEB00 TOUCHDOWN, clock 11:21, 1ST DOWN.	R24
NEB03 #13 J.Moody kick attempt good. Michigan 26, Nebraska 22.	
10 plays, 75 yards, 04:31	
#13 J.Moody kickoff 65 yards to the NEB00, Touchback. Nebraska drive starts at 11:21	
1-10 NEB25 #15 Z.Betts rush for 1 yard loss to the NEB24 fumbled by #15 Z.Betts at NEB20 recovered by NEB #15 Z.Betts at NEB24,	
End Of Play. 2-11 NEB24 #2 A.Martinez pass complete to #89 O.Martin for 30 yards to the U-M46 (#6 R.Moten), 1ST DOWN.	P15
1-10 U-M46 #2 A.Martinez pass complete to #3 S.Toure for 2 yards loss to the U-M48 (#30 D.Hill; #12 J.Ross).	F15
2-12 U-M48 #14 R.Johnson rush for 24 yards gain to the U-M24 (#30 D.Hill), 1ST DOWN. 1-10 U-M24 #2 A.Martinez pass complete to #11 A.Allen for 13 yards to the U-M11 (#6 R.Moten), 1ST DOWN.	R16 P17
1-10 U-M11 #14 R.Johnson rush for 4 yards gain to the U-M07 (#58 M.Smith).	F17
2-6 U-M07 #14 R.Johnson rush for 2 yards gain to the U-M05 (#58 M.Smith).	R18
3-4 U-M05 #2 A.Martinez rush for 5 yards gain to the U-M00 TOUCHDOWN, clock 07:08, 1ST DOWN. U-M03 #33 C.Culp kick attempt good.	пю
Michigan 26, Nebraska 29.	
<i>8 plays, 75 yards, 04:13</i> #92 B.Franke kickoff 65 yards to the U-M00 #2 B.Corum return 18 yards to the U-M18 (#16 Z.Weinmaster).	
Michigan drive starts at 07:01	
<ul> <li>1-10 U-M18 #25 H.Haskins rush for 7 yards gain to the U-M25 (#28 L.Reimer).</li> <li>2-3 U-M25 #25 H.Haskins rush for 50 yards gain to the NEB25 (#42 N.Henrich; #13 J.Domann), 1ST DOWN.</li> </ul>	R25
1-10 NEB25 #2 B.Corum rush for 1 yard gain to the NEB24 (#28 L.Reimer).	0
<ul> <li>2-9 NEB24 #12 C.McNamara pass incomplete to #6 C.Johnson broken up by #6 Q.Newsome QB hurried by #97 D.Thomas.</li> <li>3-9 NEB24 #12 C.McNamara pass complete to #83 E.All for 12 yards to the NEB12 (#8 D.Williams; #13 J.Domann), 1ST DOWN.</li> </ul>	P26
1-10 NEB12 #2 B.Corum rush for 3 yards gain to the NEB09 (#28 L.Reimer; #42 N.Henrich).	. 20
2-7 NEB09 #25 H.Haskins rush for 1 yard gain to the NEB08 (#13 J.Domann). #66 C.Filiaga injured on the play.	
3-6 NEB08 PENALTY U-M False Start 5 yards from NEB08 to NEB13. NO PLAY.	
3-11 NEB13 #12 C.McNamara pass incomplete to #85 D.Baldwin. #95 B.Stille injured on the play.	
4-11 NEB13 #13 J.Moody field goal attempt from 31 yards GOOD, clock 03:00.	
Michigan 29, Nebraska 29. 9 plays, 69 yards, 04:01	
#13 J.Moody kickoff 65 yards to the NEB00, Touchback.	
<b>Nebraska drive starts at 03:00</b> 1-10 NEB25 #2 A.Martinez pass complete to #88 L.Falck for 7 yards to the NEB32 (#30 D.Hill; #4 V.Gray).	
2-3 NEB32 #14 R.Johnson rush for 2 yards gain to the NEB34 (#12 J.Ross; #58 M.Smith).	
3-1 NEB34 #2 A.Martinez rush for 3 yards gain to the NEB37 fumbled by #2 A.Martinez at NEB37 forced by #2 B.Hawkins recovered by U-M #2 B.Hawkins at NEB37 #2 B.Hawkins return 19 yards to the NEB18 (#89 O.Martin).	
3 plays, 12 yards, 01:15	
Michigan drive starts at 01:45 1-10 NEB18 #25 H.Haskins rush for 4 yards gain to the NEB14 (#42 N.Henrich; #44 G.Nelson).	
(01:39) Timeout by NEB.	
2-6 NEB14 #2 B.Corum rush for 0 yards to the NEB14 (#28 L.Reimer; #44 G.Nelson). (01:32) Timeout by NEB.	
3-6 NEB14 #9 J.McCarthy rush for 7 yards loss to the NEB21 (#28 L.Reimer).	
(01:28) Timeout by NEB.	
4-13 NEB21 #13 J.Moody field goal attempt from 39 yards GOOD, clock 01:24. Michigan 32, Nebraska 29.	
4 plays, -3 yards, 00:21	
#13 J.Moody kickoff 65 yards to the NEB00, Touchback. Nebraska drive starts at 01:24	
1-10 NEB25 #2 A.Martinez pass complete to #3 S.Toure for 25 yards to the NEB50 (#22 G.Green), out of bounds, 1ST DOWN.	P19
1-10 NEB50 #2 A.Martinez pass incomplete to #3 S.Toure. 2-10 NEB50 #2 A.Martinez pass incomplete to #88 L.Falck.	
3-10 NEB50 #2 A.Martinez pass complete to #14 R.Johnson for 0 yards to the NEB50 (#22 G.Green).	
4-10 NEB50 #2 A.Martinez pass incomplete to #3 S.Toure PENALTY U-M UNS: Unsportsmanlike Conduct (#30 D.Hill) 15 yards from NEB50 to U-M35.	
5 plays, 40 yards, 00:30	
Michigan drive starts at 00:54	

#### Michigan drive starts at 00:54

1-10 U-M35 Kneel down by Michigan at U-M33 for loss of 2 yards. 2-12 U-M33 Kneel down by Michigan at U-M29 for loss of 4 yards.

POWERED BY genius sports



## 2 plays, -6 yards, 00:54

		Time		1st D	owns		Conve	rsions			
Summary	Score	Poss	R	Р	Х	Т	3rd	4td	Rushing	Passing	Penalties
Michigan	13	09:02	4	2	0	6	2-4	0-0	15-95	3-6-0-30	2-20
Nebraska	7	05:58	2	3	0	5	1-3	0-1	7-39	6-9-0-73	1-5





Date: Oct 09, 2021 Site: Lincoln, Nebraska Stadium: Memorial Stadium Attendance: 87380

13-7

													Aller	luance	8. 87380	
FOURTH QUARTER									U-M				NEE	;		
Score									13				7			
FIRST DOWNS									6				5			
RUSHES-YARDS (NET	<b>[</b> )								15-95				7-39	)		
PASSING YDS (NET)									30				73			
Passes Cmp-Att-Int									3-6-0				6-9-0	)		
TOTAL OFFENSE PLA	AYS-YAF	RDS							21-125				16-11	2		
Fumble Returns-Yards									1-19				0-0			
Punt Returns-Yards									0-0				0-0			
Kickoff Returns-Yards									1-18				0-0			
Interception Returns-Ya	ards								0-0				0-0			
Punts (Number-Avg)									0-0.0				0-0.0	)		
Fumbles-Lost									0-0				2-1			
Penalties-Yards									2-20				1-5			
Possession Time									09:02				05:5	3		
Third-Down Conversion	s								2 of 4				1 of	3		
Fourth-Down Conversio	ns								0 of 0				0 of	1		
Red-Zone Scores-Chan	ces								2-2				1-1			
	MICHIGAN							NEBRASKA								
Rushing	No.	Gain	Loss	Net	TD	Lg	Avg	Rushing	No.	Gain	Loss	Net	TD	Lg	Avg	
Hassan Haskins	6	67	0	67	0	50	11.2	Rahmir Johnson	4	32	0	32	0	24	8.0	
Blake Corum	5	35	0	35	1	29	7.0	Adrian Martinez	2	8	0	8	1	5	4.0	
J.J. McCarthy	2	6	7	-1	0	6	-0.5	Zavier Betts	1	0	1	-1	0	0	-1.0	
TEAM	2	0	6	-6	0	0	-3.0									
Passing	C-A-I	Y	Yds TD Lon		Lon	ng Sack		Passing	C-A-I Yds		′ds T	TD Loi		ng Sack		
Cade McNamara	ara 3-6-0 30		0 14			0	Adrian Martinez	6-9-0	-	73	0	30		0		
Receiving	TAR	No.	Yards	Y/	AC	TD	Long	Receiving	TAR	No.	Yards	Y	AC	TD	Long	
Erick All	2	2	26	1	6	0	14	Samori Toure	4	2	23	Ę	5	0	25	
Mike Sainristil	1	1	4	6	6	0	4	Oliver Martin	1	1	30	7	7	0	30	
Daylen Baldwin	2	0	0	0		0	0	Austin Allen	1	1	13	(	)	0	13	
Cornelius Johnson	1	0 0		(	0 0		0	Levi Falck	2	1	7	(	)	0	7	
Punting	No.	Yds	Avg	Loi	ng	In20	тв	Punting	No.	Yds	Avg	Loi	ng	In20	тв	
Punt Returns	No.		Yards		TD	L	ong	Punt Returns	No.		Yards		TD	L	.ong	
Kick Returns	No.		Yards		TD		ong	Kick Returns	No.		Yards		TD	L	.ong	
Blake Corum	1		18		0		18									
Tackles	UA-A		Total		Sacks		TFL	Tackles	UA-	Α	Total		Sacks		s TFL	
Daxton Hill	1-2		3		0.0		0.5	Luke Reimer	3-2		5		0.0		1.0	
Mazi Smith	2-1		3		0.0		0.0	Nick Henrich	1-4		5		0.0		0.0	
Gemon Green			0.0	Garrett Nelson 1-2 3		3	0.0			0.0						
	sh Ross 0-2 2		0.0				1.0	1-2 3		0.0		0.0				
Josh Ross	0-2		2		0.0		0.5	JoJo Domann	1-2		3		0.0		0.0	
Josh Ross Qtr Time Scoring Pl			2		0.0		0.5	JoJo Domann	1-2		3		0.0		0.0 V-H	
	lay	29 yd ri		J.Moo		k), 10-		Jojo Domann	1-2		3		0.0			
Qtr Time Scoring P	lay .Corum 2		ush (#13		dy kic	,	75, 04:31	Jojo Domann	1-2		3		0.0		V-H	

4th 01:24 U-M - #13 J.Moody 39 yd FG, 4--3, 00:21

