

SCORE BY QUARTERS

Team	1st	2nd	3rd	4th	Total
Oklahoma	7	13	10	25	55
Texas	28	10	3	7	48

SCORING SUMMARY

Qtr	Time	Scoring Play	V-H
1st	14:46	TEX - #8 X.Worthy 75 yd pass from #11 C.Thompson (#17 C.Dicker kick), 1-75, 00:14	0-7
1st	13:07	TEX - #5 B.Robinson 2 yd rush (#17 C.Dicker kick), 2-2, 00:09	0-14
1st	09:14	OKL - #7 S.Rattler 2 yd rush (#47 G.Brkic kick), 10-75, 03:53	7-14
1st	04:39	TEX - #6 J.Moore 10 yd pass from #11 C.Thompson (#17 C.Dicker kick), 3-51, 01:14	7-21
1st	01:02	TEX - #6 J.Moore 48 yd pass from #11 C.Thompson (#17 C.Dicker kick), 6-80, 01:55	7-28
2nd	14:45	OKL - #13 C.Williams 66 yd rush (#47 G.Brkic kick), 4-75, 01:17	14-28
2nd	12:00	OKL - #47 G.Brkic 40 yd FG, 5-52, 01:17	17-28
2nd	06:41	TEX - #18 J.Wiley 2 yd pass from #11 C.Thompson (#17 C.Dicker kick), 3-55, 01:29	17-35
2nd	03:02	OKL - #47 G.Brkic 35 yd FG, 10-58, 03:39	20-35
2nd	00:00	TEX - #17 C.Dicker 38 yd FG, 9-55, 03:02	20-38
3rd	06:22	OKL - #47 G.Brkic 29 yd FG, 9-30, 04:53	23-38
3rd	02:45	TEX - #17 C.Dicker 41 yd FG, 8-53, 03:31	23-41
3rd	01:02	OKL - #17 M.Mims 14 yd pass from #13 C.Williams (#47 G.Brkic kick), 4-78, 01:36	30-41
4th	11:44	OKL - #47 G.Brkic 26 yd FG, 9-71, 02:59	33-41
4th	07:25	OKL - #17 M.Mims 52 yd pass from #13 C.Williams (#12 D.Stoops pass from #7 S.Rattler), 5-60, 03:11	41-41
4th	07:10	OKL - #26 K.Brooks 18 yd rush (#47 G.Brkic kick), 1-18, 00:07	48-41
4th	01:23	TEX - #8 X.Worthy 31 yd pass from #11 C.Thompson (#17 C.Dicker kick), 6-60, 01:32	48-48
4th	00:03	OKL - #26 K.Brooks 33 yd rush (#47 G.Brkic kick), 6-75, 01:20	55-48

TIME DETAILS

Kickoff time: 11:10 AM End of Game: 03:18 PM Total elapsed: 04:07

OFFICIALS

Referee: Scott Campbell Umpire: Rick Podraza Linesman: Andy Warner Line judge: Keith Garmond Back judge: Tyree Walton Field judge: Matt Mills Side judge: Matro Seneca Center judge: Corey Long Replay Official: Jeff Hansen

WEATHER

Weather: Sunny





FULL GAME	OKL	TEX
FIRST DOWNS	26	19
Rushing	14	6
Passing	12	13
Penalty	0	0
NET YARDS RUSHING	339	128
Rushing Attempts	41	27
Average Per Rush	8.3	4.7
Rushing Touchdowns	4	1
Yards Gained Rushing	357	161
Yards Lost Rushing	18	33
NET YARDS PASSING	323	388
Completions-Attempts-Int	24-40-1	20-34-0
Average Per Attempt	8.1	11.4
Average Per Completion	13.5	19.4
Passing Touchdowns	2	5
TOTAL OFFENSE YARDS	662	516
Total offense plays	81	61
Average Gain Per Play	8.2	8.5
Fumbles: Number-Lost	1-1	1-1
Penalties: Number-Yards	2-15	6-28
PUNTS-YARDS	4-174	6-297
Average Yards Per Punt	43.5	49.5
Net Yards Per Punt	32	46.2
Inside 20	1	1
50+ Yards	1	3
Touchbacks	1	1
Fair catch	1	3
KICKOFF-YARDS	11-677	8-487
Average Yards Per Kickoff	61.5	60.9
Net Yards Per Kickoff	39.4	40.4
Touchbacks	5	3
Fair Catch Yards	46	70
Punt returns: Number-Yards-TD	0-0-0	2-26-0
Average Per Return	0.0	13.0
Kickoff returns: Number-Yds-TD	1-19-0	4-73-0
Average Per Return	19.0	18.2
Interceptions: Number-Yds-TD	0-0-0	1-0-0
Fumble Returns: Number-Yds-TD	0-0-0	0-0-0
Miscellaneous Yards	0	0
Possession Time	35:23	24:37
1st Quarter	09:25	05:35
2nd Quarter	08:03	06:57
3rd Quarter	08:34	06:26
4th Quarter	09:21	05:39
Third-Down Conversions	9-19	4-12
Fourth-Down Conversions	1-1	0-1
Red-Zone Scores-Chances	6-6	4-4
Touchdowns	3-6	3-4
Field goals	3-6	1-4
Sacks By: Number-Yards	3-23	2-16
PAT Kicks	5-5	6-6
Field Goals	4-4	2-2
Points off Turnover	0	14





FULL GAME

OKLAHOMA

RUSHING			No.	G	ain	Loss	Net	Т)	Lg	Avg
Kennedy Brooks			25	2	17	0	217	2		65	8.7
Caleb Williams			4	8	88	0	88	1		66	22.0
Eric Gray			6	;	38	1	37	0		15	6.2
Jeremiah Hall			1 6		6	0	6	0	6		6.0
Spencer Rattler			5		8	17	-9	1		6	-1.8
	Total	ls:	41	3	57	18	339	4		66	8.3
PASSING			C)-A	-1	Yds	TD	L	on	g :	Sack
Caleb Williams			16	5-2	5-0	212	2		52		0
Spencer Rattler			8-	-15	i-1	111	0		48		2
	Tot	als:	24	-40	0-1	323	2		52		2
RECEIVING			TA	R	No.	Yard	ls Y	AC	Т	DI	Long
Marvin Mims			5		5	136	5	9	2	2	52
Jeremiah Hall			5		3	69		40	()	48
Mario Williams			4		3	30		6	()	13
Jadon Haselwood			7	'	3	16		2	()	9
Mike Woods			6		2	32		0	()	29
Eric Gray			3		2	19		17	()	14
Trevon West			2		2	13		9	()	8
Austin Stogner			2		2	12		10)	11
Kennedy Brooks			2		2	-4		6)	1
Drake Stoops			2		0	0		0	()	0
Brayden Willis			1		0	0		0	()	0
	Tot	als:	39	Э	24	323	3	99	2	2	52
PUNTING			No		Yds	Avg	L	ong	Ir	n20	ТВ
Michael Turk			3		174	58.0)	85		1	1
TEAM			1		0	0.0		0		0	0
	Tot	als:	4		174	43.5	5	85		1	1
RETURNS		Pu	nt			Kicko	ff		Int	terce	ept
	No	Yd	s L	.g	No	Yds	Lg	N	0	Yds	Lg
Mario Williams	0	0	(0	1	19	19	C)	0	0
Totals:	0	0	(0	1	19	19	0) [0	0

Date: Oct 09, 2021 Site: Dallas, Texas Stadium: Cotton Bowl Attendance: 92100

TEXAS

RUSHING		No.	Gain	Loss	Net	TD	Lg	Avg
Bijan Robinson		20	143	6	137	1	50	6.8
Jordan Whittington		1	8	0	8	0	8	8.0
Xavier Worthy		1	7	0	7	0	7	7.0
Casey Thompson		5	3	27	-24	0	3	-4.8
	Totals:	27	161	33	128	1	50	4.7
PASSING	PASSING					Loi	ng	Sack
Casey Thompson		20-	34-0	388	5	7	5	3
	Totals:	20-	20-34-0		5	7	5	3
RECEIVING		TAF	R No.	Yard	s Y/	AC .	TD	Long
RECEIVING Xavier Worthy		TAF	R No. 9	Yard 261		AC	TD 2	Long
					g			
Xavier Worthy		11	9	261	9	95	2	75
Xavier Worthy Joshua Moore		11	9	261 70	9 2 2	95 21	2 2	75 48
Xavier Worthy Joshua Moore Jordan Whittington		11 7 5	9 4 3	261 70 35	9 2 2 1	95 21 20	2 2 0	75 48 16
Xavier Worthy Joshua Moore Jordan Whittington Cade Brewer		11 7 5 2	9 4 3 2	261 70 35 18	9 2 2 1	95 21 20 0	2 2 0 0	75 48 16 11
Xavier Worthy Joshua Moore Jordan Whittington Cade Brewer Jared Wiley		11 7 5 2 2	9 4 3 2 1	261 70 35 18 2		95 21 20 0	2 2 0 0	75 48 16 11 2

PUNTING	No.	Yds	Avg	Long	In20	ΤВ
Cameron Dicker	6	297	49.5	78	1	1
Totals:	6	297	49.5	78	1	1

RETURNS		Punt		I	Kickof	f	Ir	Intercept			
	No	Yds	Lg	No	Yds	Lg	No	Yds	Lg		
DeMarvion Overshown	1	17	17	0	0	0	0	0	0		
D'Shawn Jamison	1	9	9	1	18	18	0	0	0		
Roschon Johnson	0	0	0	1	18	18	0	0	0		
Xavier Worthy	0	0	0	1	18	18	0	0	0		
Cade Brewer	0	0	0	1	19	19	0	0	0		
B.J. Foster	0	0	0	0	0	0	1	0	0		
Totals:	2	26	17	4	73	19	1	0	0		
FIELD GOALS	-	Qtr	Т	ime	Di	st	Resi	ult			
Cameron Dicker			2nd	0	0:00	3	8	GOC	D		
Cameron Dicker			3rd	0	2:45	4	1	GOC	D		

KICKOFFS	No.	Yard	s .	Avg	тв	OB
Cameron Dicker	8	487		60.9	3	0
ALL-PURPOSE	Rush	Rcv	KR	PR	IR	Total
Xavier Worthy	7	261	18	0	0	286
Bijan Robinson	137	2	0	0	0	139
Joshua Moore	0	70	0	0	0	70
Jordan Whittington	8	35	0	0	0	43

FIELD GOALS	Qtr	Tim	e	Dist	R	esult
Gabe Brkic	2nd	12:0	00	40	G	OOD
Gabe Brkic	2nd	03:0	03:02		G	OOD
Gabe Brkic	3rd	06:2	22	29	G	OOD
Gabe Brkic	4th	11:4	14	26	G	OOD
KICKOFFS	No.	Yard	s	Avg	тв	OB
Gabe Brkic	11	677		61.5	5	0
ALL-PURPOSE	Rush	Rcv	KR	PR	IR	Total
Kennedy Brooks	217	-4	0	0	0	213
Marvin Mims	0	136	0	0	0	136
Caleb Williams	88	0	0	0	0	88
Jeremiah Hall	6	69	0	0	0	75
FUMBLES						

Oklahoma - Spencer Rattler 1-1 Texas - Xavier Worthy 1-1

POWERED BY **Senius sports**



FULL GAME

#	Name		Solo	Ast	Total	Sacks-Yds	TFL-Yds	FF	FR-Yds	Int-Yds	BrUp	Blks	QBH
24	Brian Asamoah		6	1	7	0.0-0	0.0-0	0	0-0	0-0	0	0	1
11	Nik Bonitto		3	2	5	1.5-15	1.5-15	0	0-0	0-0	0	0	3
95	Isaiah Thomas		3	1	4	0.0-0	2.0-8	0	0-0	0-0	0	0	1
25	Justin Broiles		3	1	4	0.0-0	0.0-0	0	0-0	0-0	0	0	0
4	Jaden Davis		3	0	3	0.0-0	0.0-0	0	0-0	0-0	0	0	0
8	Perrion Winfrey		3	0	3	1.0-4	2.0-6	0	0-0	0-0	0	0	1
5	Billy Bowman		3	0	3	0.0-0	0.0-0	0	0-0	0-0	0	0	0
28	Danny Stutsman		1	2	3	0.5-4	0.5-4	0	0-0	0-0	0	0	0
10	Patrick Fields		2	0	2	0.0-0	0.0-0	0	0-0	0-0	0	0	0
9	D.J. Graham		1	1	2	0.0-0	0.0-0	0	0-0	0-0	0	0	0
19	Caleb Kelly		1	1	2	0.0-0	0.0-0	1	1-0	0-0	0	0	0
90	Josh Ellison		1	0	1	0.0-0	0.0-0	0	0-0	0-0	0	0	0
92	Kori Roberson		1	0	1	0.0-0	0.0-0	0	0-0	0-0	0	0	0
14	Reggie Grimes		1	0	1	0.0-0	0.0-0	0	0-0	0-0	0	0	1
12	Key Lawrence		1	0	1	0.0-0	0.0-0	0	0-0	0-0	0	0	0
88	Jordan Kelley		1	0	1	0.0-0	0.0-0	0	0-0	0-0	0	0	0
30	Brynden Walker		1	0	1	0.0-0	0.0-0	0	0-0	0-0	0	0	0
36	Ty Taylor		1	0	1	0.0-0	0.0-0	0	0-0	0-0	0	0	0
7	Latrell McCutchin		1	0	1	0.0-0	0.0-0	0	0-0	0-0	0	0	0
2	David Ugwoegbu		1	0	1	0.0-0	0.0-0	0	0-0	0-0	0	0	0
23	DaShaun White		0	1	1	0.0-0	0.0-0	0	0-0	0-0	0	0	0
		Totals	38	10	48	3.0-23	6.0-33	1	1-0	0-0	0	0	7

TEXAS

#	Name		Solo	Ast	Total	Sacks-Yds	TFL-Yds	FF	FR-Yds	Int-Yds	BrUp	Blks	QBH
47	Luke Brockermeyer		6	6	12	0.0-0	0.0-0	0	0-0	0-0	1	0	0
25	B.J. Foster		6	2	8	0.0-0	1.0-5	0	0-0	1-0	0	0	0
0	DeMarvion Overshown	ı	5	3	8	1.0-9	2.0-10	0	1-0	0-0	0	1	2
5	D'Shawn Jamison		5	2	7	0.0-0	0.0-0	0	0-0	0-0	1	0	0
9	Josh Thompson		2	2	4	0.0-0	0.0-0	0	0-0	0-0	0	0	0
46	Ray Thornton		1	3	4	0.0-0	0.0-0	0	0-0	0-0	0	0	0
11	Anthony Cook		3	0	3	0.0-0	1.0-3	0	0-0	0-0	0	0	0
28	Jerrin Thompson		3	0	3	0.0-0	0.0-0	0	0-0	0-0	0	0	1
18	Ovie Oghoufo		2	1	3	0.0-0	0.0-0	0	0-0	0-0	1	0	0
95	Alfred Collins		1	2	3	1.0-7	1.0-7	0	0-0	0-0	0	0	1
14	Brenden Schooler		0	3	3	0.0-0	0.0-0	0	0-0	0-0	0	0	0
6	Ben Davis		2	0	2	0.0-0	1.0-1	1	0-0	0-0	0	0	0
99	Keondre Coburn		1	1	2	0.0-0	0.0-0	0	0-0	0-0	0	0	0
4	Darion Dunn		0	2	2	0.0-0	0.0-0	0	0-0	0-0	0	0	0
43	Jett Bush		1	0	1	0.0-0	0.0-0	0	0-0	0-0	0	0	0
41	Jaylan Ford		1	0	1	0.0-0	0.0-0	0	0-0	0-0	0	0	0
23	Jahdae Barron		1	0	1	0.0-0	0.0-0	0	0-0	0-0	0	0	0
3	Jacoby Jones		0	1	1	0.0-0	0.0-0	0	0-0	0-0	0	0	0
40	Ayodele Adeoye		0	1	1	0.0-0	0.0-0	0	0-0	0-0	0	0	0
98	Moro Ojomo		0	1	1	0.0-0	0.0-0	0	0-0	0-0	0	0	0
	Т	otals	40	30	70	2.0-16	6.0-26	1	1-0	1-0	3	1	4





OKLAHOMA

			Drive St	arted			Dri		Consi	Consumed		
Team	Qtr	Spot	Time	Obtained	i i	Spot	Time		How lost	PI - Yds	TOP	
OKL	1st	OKL25	14:46	Kickoff		OKL19	13:16		Punt	36	01:30	
OKL		OKL25	13:07	Kickoff		TEX00	09:14	*T	OUCHDOWN	10 - 75	03:53	
OKL		OKL33	07:11	Punt		OKL40	05:53		Interception	3 - 7	01:18	
OKL		OKL25	04:39	Kickoff		OKL15	02:57		Punt	310	01:42	
OKL		OKL25	01:02	Kickoff		TEX00	14:45	*T	OUCHDOWN	4 - 75	01:17	
OKL	2nd	OKL26	13:17	Punt		TEX22	12:00	*	FIELD GOAL	5 - 52	01:17	
OKL		OKL14	11:02	Punt		TEX45	08:10		Fumble	6 - 41	02:52	
OKL		OKL25	06:41	Kickoff		TEX17	03:02	*	FIELD GOAL	10 - 58	03:39	
OKL	3rd	OKL25	15:00	Kickoff		OKL47	13:02		Punt	4 - 22	01:58	
OKL		TEX42	11:15	Punt		TEX12	06:22	*	FIELD GOAL	9 - 30	04:53	
OKL		OKL22	02:38	Kickoff		TEX00	01:02	*T	OUCHDOWN	4 - 78	01:36	
OKL	4th	OKL20	14:43	Punt		TEX09	11:44	*	FIELD GOAL	9 - 71	02:59	
OKL		OKL40	10:36	Punt		TEX00	07:25	*T	OUCHDOWN	5 - 60	03:11	
OKL		TEX18	07:17	Kickoff		TEX00	07:10	*T	OUCHDOWN	1 - 18	00:07	
OKL		OKL24	04:39	Downs		OKL25	02:55		Punt	3 - 1	01:44	
OKL		OKL25	01:23	Kickoff		TEX00	00:03	*T	OUCHDOWN	6 - 75	01:20	
Oklahoma				Q1	Q2		Q3	Q4	H1	H2	Total	
Time of pos	session			09:25	08:03	0	8:34	09:21	17:28	17:55	35:23	
3rd down co	nversions			2-6	2-4		2-4	3-5	4-10	5-9	9-19	
Average field	d position			OKL27	OKL22	0	KL35	OKL38	OKL25	OKL37	OKL31	
4th down co	nversions			1-1	0-0		0-0	0-0	1-1	0-0	1-1	

TEXAS

			Drive S	tarted	Ì	Dri	Consumed			
Team	Qtr	Spot	Time	Obtained	Spot	Time		How lost	PI - Yds	TOP
TEX	1st	TEX25	15:00	Kickoff	OKL00	14:46		*TOUCHDOWN	1 - 75	00:14
TEX		OKL02	13:16	Punt	OKL00	13:07		*TOUCHDOWN	2 - 2	00:09
TEX		TEX25	09:14	Kickoff	TEX26	07:11		Punt	3 - 1	02:03
TEX		TEX49	05:53	Interception	OKL00	04:39		*TOUCHDOWN	3 - 51	01:14
TEX		TEX20	02:57	Punt	OKL00	01:02		*TOUCHDOWN	6 - 80	01:55
TEX	2nd	TEX25	14:45	Kickoff	TEX24	13:17		Punt	31	01:28
TEX		TEX25	12:00	Kickoff	TEX47	11:02		Punt	4 - 22	00:58
TEX		TEX45	08:10	Fumble	OKL00	06:41		*TOUCHDOWN	3 - 55	01:29
TEX		TEX25	03:02	Kickoff	OKL20	00:00		*FIELD GOAL	9 - 55	03:02
TEX	3rd	TEX08	13:02	Punt	TEX03	11:15		Punt	35	01:47
TEX		TEX24	06:16	Kickoff	OKL23	02:45		*FIELD GOAL	8 - 53	03:31
TEX		TEX25	01:02	Kickoff	TEX22	14:43		Punt	33	01:19
TEX	4th	TEX18	11:38	Kickoff	TEX10	10:36		Punt	38	01:02
TEX		TEX25	07:10	Kickoff	OKL24	04:39		Downs	6 - 51	02:31
TEX		TEX40	02:55	Punt	OKLOC	01:23		*TOUCHDOWN	6 - 60	01:32
Texas				Q1	Q2	Q3	Q4	H1	H2	Total

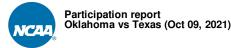
Texas	Q1	Q2	Q3	Q4	H1	H2	Total
Time of possession	05:35	06:57	06:26	05:39	12:32	12:05	24:37
3rd down conversions	1-2	2-4	0-3	1-3	3-6	1-6	4-12
Average field position	TEX43	TEX30	TEX19	TEX28	TEX37	TEX23	TEX32
4th down conversions	0-0	0-0	0-0	0-1	0-0	0-1	0-1





			Drive Started			Drive I	Ended	Consu	ned
Team	Qtr	Spot	Time	Obtained	Spot	Time	How lost	PI - Yds	TOP
TEX	1st	TEX25	15:00	Kickoff	OKL00	14:46	*TOUCHDOWN	1 - 75	00:14
OKL		OKL25	14:46	Kickoff	OKL19	13:16	Punt	36	01:30
TEX		OKL02	13:16	Punt	OKL00	13:07	*TOUCHDOWN	2 - 2	00:09
OKL		OKL25	13:07	Kickoff	TEX00	09:14	*TOUCHDOWN	10 - 75	03:53
TEX		TEX25	09:14	Kickoff	TEX26	07:11	Punt	3 - 1	02:03
OKL		OKL33	07:11	Punt	OKL40	05:53	Interception	3 - 7	01:18
TEX		TEX49	05:53	Interception	OKL00	04:39	*TOUCHDOWN	3 - 51	01:14
OKL		OKL25	04:39	Kickoff	OKL15	02:57	Punt	310	01:42
TEX		TEX20	02:57	Punt	OKL00	01:02	*TOUCHDOWN	6 - 80	01:55
OKL		OKL25	01:02	Kickoff	TEX00	14:45	*TOUCHDOWN	4 - 75	01:17
TEX	2nd	TEX25	14:45	Kickoff	TEX24	13:17	Punt	31	01:28
OKL		OKL26	13:17	Punt	TEX22	12:00	*FIELD GOAL	5 - 52	01:17
TEX		TEX25	12:00	Kickoff	TEX47	11:02	Punt	4 - 22	00:58
OKL		OKL14	11:02	Punt	TEX45	08:10	Fumble	6 - 41	02:52
TEX		TEX45	08:10	Fumble	OKL00	06:41	*TOUCHDOWN	3 - 55	01:29
OKL		OKL25	06:41	Kickoff	TEX17	03:02	*FIELD GOAL	10 - 58	03:39
TEX		TEX25	03:02	Kickoff	OKL20	00:00	*FIELD GOAL	9 - 55	03:02
OKL	3rd	OKL25	15:00	Kickoff	OKL47	13:02	Punt	4 - 22	01:58
TEX		TEX08	13:02	Punt	TEX03	11:15	Punt	35	01:47
OKL		TEX42	11:15	Punt	TEX12	06:22	*FIELD GOAL	9 - 30	04:53
TEX		TEX24	06:16	Kickoff	OKL23	02:45	*FIELD GOAL	8 - 53	03:31
OKL		OKL22	02:38	Kickoff	TEX00	01:02	*TOUCHDOWN	4 - 78	01:36
TEX		TEX25	01:02	Kickoff	TEX22	14:43	Punt	33	01:19
OKL	4th	OKL20	14:43	Punt	TEX09	11:44	*FIELD GOAL	9 - 71	02:59
TEX		TEX18	11:38	Kickoff	TEX10	10:36	Punt	38	01:02
OKL		OKL40	10:36	Punt	TEX00	07:25	*TOUCHDOWN	5 - 60	03:11
OKL		TEX18	07:17	Kickoff	TEX00	07:10	*TOUCHDOWN	1 - 18	00:07
TEX		TEX25	07:10	Kickoff	OKL24	04:39	Downs	6 - 51	02:31
OKL		OKL24	04:39	Downs	OKL25	02:55	Punt	3 - 1	01:44
TEX		TEX40	02:55	Punt	OKL00	01:23	*TOUCHDOWN	6 - 60	01:32
OKL		OKL25	01:23	Kickoff	TEX00	00:03	*TOUCHDOWN	6 - 75	01:20





OKLAHOMA

•••••					
Pos	##	OFFENSE	Pos	##	OFFENSE
QB	7	Rattler, Spencer	RB	5	Robinson, Bijan
WR	8	Woods, Mike	WR	8	Worthy, Xavier
TE	9	Willis, Brayden	QB	11	Thompson, Casey
WR	11	Haselwood, Jadon	WR	15	Washington, Marcus
WR	17	Mims, Marvin	TE	18	Wiley, Jared
RB	26	Brooks, Kennedy	OL	65	Majors, Jake
OL	52	Robinson, Tyrese	OL	68	Kerstetter, Derek
OL	54	Hayes, Marquis	OL	69	Karic, Andrej
OL	56	Murray, Chris	OL	70	Jones, Christian
OL	71	Harrison, Anton	OL	75	Angilau, Junior
OL	73	Raym, Andrew	TE	80	Brewer, Cade
Pos	##	DEFENSE	Pos	##	DEFENSE
СВ	4	Davis, Jaden	LB	0	Overshown, DeMarvion
DB	5	Bowman, Billy	DL	3	Jones, Jacoby
DL	8	Winfrey, Perrion	DB	5	Jamison, D'Shawn
CB	9	Graham, D.J.	DB	9	Thompson, Josh
S	10	Fields, Patrick	DB	11	Cook, Anthony
LB	11	Bonitto, Nik	DB	25	Foster, B.J.
LB	23	White, DaShaun	DB	28	Thompson, Jerrin
LB	24	Asamoah, Brian	LB	46	Thornton, Ray
S	32	Turner-Yell, Delarrin	LB	47	Brockermeyer, Luke
DL	90	Ellison, Josh	DL	98	Ojomo, Moro
DL	95	Thomas, Isaiah	DL	99	Coburn, Keondre

TEXAS

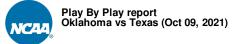
Oklahoma

0-Gray, Eric, 1-Eaton, Joshua, 2-Ugwoegbu, David, 3-Morris, Jamal, 4-Williams, Mario, 7-McCutchin, Latrell, 12-Stoops, Drake, 12-Lawrence, Key, 13-Williams, Caleb, 13-Whitter, Shane, 14-Grimes, Reggie, 15-Washington, Bryson, 17-Harmon, Damond, 18-Stogner, Austin, 19-Kelly, Caleb, 25-Knowles, Jaden, 25-Broiles, Justin, 27-Hall, Jeremiah, 28-Stutsman, Danny, 29-Mukes, Jordan, 30-Walker, Brynden, 31-Sumlin, Jackson, 33-Stripling, Marcus, 36-Taylor, Ty, 37-Turk, Michael, 38-Mead, Bryan, 40-Downs, Ethan, 41-McCoy, Jake, 47-Brkic, Gabe, 51-Kelleher, Kasey, 64-Morris, Wanya, 70-Walker, Brey, 77-Swenson, Erik, 81-West, Trevon, 86-Atkinson, Colt, 87-Jones, Spencer, 88-Kelley, Jordan, 92-Roberson, Kori

Texas

2-Johnson, Roschon, 3-Sanders, Ja'Tavion, 4-Whittington, Jordan, 4-Dunn, Darion, 6-Moore, Joshua, 6-Davis, Ben, 7-Robinson, Keilan, 14-Schooler, Brenden, 16-Dixon, Kelvontay, 17-Dicker, Cameron, 18-Oghoufo, Ovie, 21-Crawford, Kitan, 23-Barron, Jahdae, 30-Harrison, Dajon, 31-Johnson, Jamier, 37-Blackwell Jr., Morice, 40-Adeoye, Ayodele, 41-Ford, Jaylan, 43-Edwards, Zach, 43-Bush, Jett, 44-Owens, Tyler, 45-Broughton, Vernon, 54-Mader, Justin, 67-Imade, Tope, 85-Helm, Gunnar, 88-Sorrell, Barryn, 90-Murphy II, Byron, 93-Sweat, TVondre, 95-Collins, Alfred





P2

R5

1st Quarter

Texas wins toss and will receive; OKL will defend North end-zone.

#47 G.Brkic kickoff 61 yards to the TEX04 fair catch by #2 R.Johnson at TEX04.

Texas drive starts at 15:00

P1 1-10 TEX25 #11 C.Thompson pass complete to #8 X.Worthy for 75 yards to the OKL00 TOUCHDOWN, clock 14:46, 1ST DOWN. OKL03 #17 C.Dicker kick attempt good

Oklahoma 0, Texas 7.

1 plays, 75 yards, 00:14 #17 C.Dicker kickoff 64 yards to the OKL01 fair catch by #0 E.Gray at OKL01.

Oklahoma drive starts at 14:46

1-10 OKL25 #26 K.Brooks rush for 0 yards to the OKL25 (#99 K.Coburn; #3 J.Jones)

2-10 OKL25 #7 S.Rattler pass complete to #8 M.Woods for 3 yards to the OKL28 (#5 D.Jamison).

3-7 OKL28 #7 S.Rattler sacked for loss of 9 yards to the OKL19 (#0 D.Overshown).

4-16 OKL19 #37 M.Turk punt 0 yards to the OKL19 blocked by #0 D.Overshown recovered by TEX #14 B.Schooler at OKL02, End Of

Play.

3 plays, -6 yards, 01:30

Texas drive starts at 13:16

1-G OKL02 #11 C.Thompson pass incomplete to #18 J.Wiley.

OKL02 #5 B.Robinson rush for 2 yards gain to the OKL00 TOUCHDOWN, clock 13:07. 2-G OKL03 #17 C.Dicker kick attempt good

Oklahoma 0, Texas 14.

2 plays, 2 yards, 00:09 #17 C.Dicker kickoff 57 yards to the OKL08 fair catch by #0 E.Gray at OKL08.

Oklahoma drive starts at 13:07

Oniai	ionia ui								
		#7 S.Rattler pass incomplete to #12 D.Stoops.							
2-10	OKL25	#7 S.Rattler pass complete to #11 J.Haselwood for 0 yards to the OKL25 (#0 D.Overshown).							
3-10	OKL25	#7 S.Rattler pass complete to #8 M.Woods for 29 yards to the TEX46, out of bounds, 1ST DOWN.	P1						
1-10	TEX46	#26 K.Brooks rush for 15 yards gain to the TEX31 (#4 D.Dunn; #9 J.Thompson), 1ST DOWN.	R2						
1-10	TEX31	#27 J.Hall rush for 6 yards gain to the TEX25 (#47 L.Brockermeyer; #95 A.Collins).							
2-4	TEX25	#7 S.Rattler pass complete to #17 M.Mims for 13 yards to the TEX12 (#25 B.Foster), 1ST DOWN.	P3						
1-10	TEX12	#7 S.Rattler pass complete to #11 J.Haselwood for 7 yards to the TEX05 (#4 D.Dunn; #47 L.Brockermeyer).							
2-3	TEX05	#7 S.Rattler pass incomplete to #27 J.Hall QB hurried by #28 J.Thompson.							
3-3	TEX05	#26 K.Brooks rush for 3 yards gain to the TEX02 (#47 L.Brockermeyer), 1ST DOWN.	R4						
1-G	TEX02	#7 S.Rattler rush for 2 yards gain to the TEX00 TOUCHDOWN, clock 09:14.							
	TEX03	#47 G.Brkic kick attempt good.							
Oklahoma 7. Texas 14.									

10 plays, 75 yards, 03:53

#47 G.Brkic kickoff 65 yards to the TEX00, Touchback. Texas drive starts at 09:14

1-10 TEX25 PENALTY TEX False Start (#70 C.Jones) 5 yards from TEX25 to TEX20. NO PLAY.

1-15 TEX20 #11 C.Thompson rush for 3 yards gain to the TEX23 (#24 B.Asamoah)

2-12 TEX23 #11 C.Thompson pass complete to #80 C.Brewer for 7 yards to the TEX30 (#24 B.Asamoah).

TEX30 #11 C.Thompson rush for 4 yards loss to the TEX26 (#95 I.Thomas). 3 - 5

TEX26 #17 C.Dicker punt 41 yards to the OKL33. 4-9

3 plays, 1 yards, 02:03

Oklahoma drive starts at 07:11

1-10 OKL33 #26 K.Brooks rush for 1 yard gain to the OKL34 (#0 D.Overshown).

OKL34 #7 S.Rattler rush for 6 yards gain to the OKL40, out of bounds. 2-9 3-3

OKL40 #7 S.Rattler pass intercepted by #25 B.Foster at TEX49, End Of Play.

3 plays, 7 yards, 01:18

Texas drive starts at 05:53

1-10 TEX49 #11 C.Thompson pass complete to #8 X.Worthy for 27 yards to the OKL24 (#4 J.Davis), 1ST DOWN.

1-10 OKL24 #5 B.Robinson rush for 14 yards gain to the OKL10 (#4 J.Davis), out of bounds, 1ST DOWN.

R3 1-G OKL10 #11 C.Thompson pass complete to #6 J.Moore for 10 yards to the OKL00 TOUCHDOWN, clock 04:39, 1ST DOWN. P4 OKL03 #17 C.Dicker kick attempt good

Oklahoma 7, Texas 21. 3 plays, 51 yards, 01:14

#17 C.Dicker kickoff 54 yards to the OKL11 fair catch by #0 E.Gray at OKL11.	
Oklahoma drive starts at 04:39	
1-10 OKL25 #7 S.Rattler pass incomplete to #8 M.Woods.	
2-10 OKL25 #7 S.Rattler pass complete to #27 J.Hall for 3 yards loss to the OKL22 (#11 A.Cook).	
3-13 OKL22 #7 S.Rattler sacked for loss of 7 yards to the OKL15 (#95 A.Collins).	
4-20 OKL15 #37 M.Turk punt 85 yards to the TEX00, Touchback.	
3 plays, -10 yards, 01:42	

Texas drive starts at 02:57

1-10 TEX20 #11 C.Thompson pass complete to #6 J.Moore for 9 yards to the TEX29 (#25 J.Broiles).

- TEX29 #11 C.Thompson pass incomplete to #4 J.Whittington QB hurried by #11 N.Bonitto. 2-1
- 3-1 TEX29 #4 J.Whittington rush for 8 yards gain to the TEX37 (#24 B.Asamoah), 1ST DOWN.
- TEX37 #5 B.Robinson rush for 9 yards gain to the TEX46 (#28 D.Stutsman), out of bounds. 1-10
- TEX46 #5 B.Robinson rush for 6 yards gain to the OKL48 (#24 B.Asamoah; #28 D.Stutsman), 1ST DOWN. 2-1 R6 1-10 OKL48 #11 C.Thompson pass complete to #6 J.Moore for 48 yards to the OKL00 TOUCHDOWN, clock 01:02, 1ST DOWN. P7
- OKL03 #17 C.Dicker kick attempt good.

Oklahoma 7, Texas 28. 6 plays, 80 yards, 01:55

POWERED BY genius sports



#17 C.Dicker kickoff 55 yards to the OKL10 fair catch by #0 E.Gray at OKL10. Oklahoma drive starts at 01:02

1-10 OKL25 #26 K.Brooks rush for 1 yard gain to the OKL26 (#5 D.Jamison; #18 O.Oghoufo).

2-9 OKL26 #7 S.Rattler pass incomplete to #8 M.Woods QB hurried by #0 D.Overshown.
3-9 OKL26 #0 E.Gray rush for 8 yards gain to the OKL34 (#28 J.Thompson).

(15:00) Timeout by TEX.

		Time		1st D	owns		Conve	ersions			
Summary	Score	Poss	R	Р	Х	Т	3rd	4td	Rushing	Passing	Penalties
Oklahoma	7	09:25	2	2	0	4	2-6	0-0	11-26	6-11-1-49	0-0
Texas	28	05:35	3	4	0	7	1-2	0-0	7-38	6-8-0-176	1-5





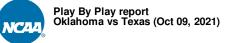
7-28

												Allei	luance	. 9210
FIRST QUARTER							0	KL				TEX		
Score								7				28		
FIRST DOWNS								4				7		
RUSHES-YARDS (NE	T)						11	-26				7-38	i	
PASSING YDS (NET)							4	9				176		
Passes Cmp-Att-Int							6-1	1-1				6-8-0)	
TOTAL OFFENSE PL	AYS-YA	RDS					22	-75				15-21	4	
Fumble Returns-Yards	6						0	-0				0-0		
Punt Returns-Yards							0	-0				1-17		
Kickoff Returns-Yards							0	-0				0-0		
Interception Returns-Y	'ards						0	-0				1-0		
Punts (Number-Avg)							2-4	2.5				1-41.0	0	
Fumbles-Lost							0	-0				0-0		
Penalties-Yards							0	-0				1-5		
Possession Time							09	:25				05:35	5	
Third-Down Conversion	ns							of 6				1 of 2		
Fourth-Down Conversi	ons						0 0	of 0				0 of (C	
Red-Zone Scores-Cha	nces						1	-1				2-2		
	c		НОМА						TEX	AS				
Rushing	No.	Gain	Loss	Net	TD L	g Avg	Rushing	No.	Gain	Loss	Net	TD	Lg	Ave
Kennedy Brooks	5	20	0	20		5 4.0	Bijan Robinson	4	31	0	31	1	14	7.8
Eric Gray	1	8	0	8	0	8 8.0	Jordan Whittington	1	8	0	8	0	8	8.0
Jeremiah Hall	1	6	0	6	0	6.0	Casey Thompson	2	3	4	-1	0	3	-0.
Spencer Rattler	4	8	16	-8	1 (6 -2.0								
Passing	C-A	-1	Yds	TD	Long	Sack	Passing	C-A-	I Y	/ds 1	ГD	Long]	Sack
Spencer Rattler	6-11	-1	49	0	29	2	Casey Thompson	6-8-0	D 1	176	3	75		0
Receiving	TAR	No.	Yards	YA	с тр	Long	Receiving	TAR	No.	Yards	S YA	۱C	TD	Long
Vike Woods	4	2	32	0	0	29	Joshua Moore	3	3	67	1	4	2	48
Jadon Haselwood	2	2	7	2	0	7	Xavier Worthy	2	2	102	8	6	1	75
Marvin Mims	1	1	13	8	0	13	Cade Brewer	1	1	7	5	5	0	7
Jeremiah Hall	2	1	-3	0	0	0	Jared Wiley	1	0	0	()	0	0
Punting	No.	Yds	Avg	Long	g In2	0 ТВ	Punting	No.	Yds	Avg	Lor	ng	In20	тв
Michael Turk	1	85	85.0	85	0	1	Cameron Dicker	1	41	41.0	41]	0	0
TEAM	1	0	0.0	0	0	0								
Punt Returns	No.		Yards	Т	D	Long	Punt Returns	No.		Yards		TD	L	ong
							DeMarvion Overshown	1		17		0		17
Kick Returns	No.		Yards	т	D	Long	Kick Returns	No.		Yards		TD	L	ong
Tackles	UA-	A	Total	S	acks	TFL	Tackles	UA	-A	Total	:	Sacks		TFL
Brian Asamoah	3-1	i	4		0.0	0.0	DeMarvion Overshown	3-	0	3		1.0		1.0
Danny Stutsman	1-1	i	2		0.0	0.0	Luke Brockermeyer	1-3	2	3		0.0		0.0
laden Davis	2-0)	2		0.0	0.0	Alfred Collins	1-	1	2		1.0		1.0
saiah Thomas	1-0)	1		0.0	1.0	D'Shawn Jamison	1-	1	2		0.0		0.0
Qtr Time Scoring I	Play													V-H
		/ 75 yd	pass from	1 #11 C.	Thompso	on (#17 C.Die	cker kick), 1-75, 00:14							0-7
1st 13:07 TEX - #5														0-14
1st 09:14 OKL - #7					,									7-14
1st 04:39 TEX - #6							ker kick), 3-51, 01:14							7-21
1at 01:00 TEV #0	1 Maart	40 yel		#11 0 7	-									7.00

 1st
 04:39
 TEX - #6 J.Moore 10 yd pass from #11 C.Thompson (#17 C.Dicker kick), 3-51, 01:14

 1st
 01:02
 TEX - #6 J.Moore 48 yd pass from #11 C.Thompson (#17 C.Dicker kick), 6-80, 01:55

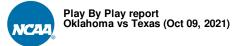




2nd Quarter

2nd Quarter	
 (15:00) Timeout by TEX. 4-1 OKL34 #13 C.Williams rush for 66 yards gain to the TEX00 TOUCHDOWN, clock 14:45, 1ST DOWN. TEX03 #47 G.Brkic kick attempt good. 	R5
Oklahoma 14, Texas 28.	
<i>4 plays, 75 yards, 01:17</i> #47 G.Brkic kickoff 65 yards to the TEX00, Touchback. Texas drive starts at 14:45	
 1-10 TEX25 #5 B.Robinson rush for 3 yards gain to the TEX28 (#9 D.Graham). 2-7 TEX28 #11 C.Thompson sacked for loss of 4 yards to the TEX24 (#8 P.Winfrey). 3-11 TEX24 #11 C.Thompson pass incomplete to #5 B.Robinson QB hurried by #11 N.Bonitto. 4-11 TEX24 #17 C.Dicker punt 50 yards to the OKL26. 	
Oklahoma drive starts at 13:17	
 1-10 OKL26 #7 S.Rattler pass complete to #27 J.Hall for 48 yards to the TEX26 (#14 B.Schooler; #25 B.Foster), 1ST DOWN. 1-10 TEX26 #26 K.Brooks rush for 4 yards gain to the TEX22 (#95 A.Collins; #9 J.Thompson). 2-6 TEX22 #7 S.Rattler pass incomplete to #0 E.Gray. 3-6 TEX22 #7 S.Rattler pass incomplete broken up by #47 L.Brockermeyer. 4-6 TEX22 #47 G.Brkic field goal attempt from 40 yards GOOD, clock 12:00. Oklahoma 17, Texas 28. 	P6
5 plays, 52 yards, 01:17	
 #47 G.Brkic kickoff 65 yards to the TEX00, Touchback. Texas drive starts at 12:00 1-10 TEX25 #11 C.Thompson pass complete to #4 J.Whittington for 16 yards to the TEX41 (#5 B.Bowman), 1ST DOWN. 1-10 TEX41 #5 B.Robinson rush for 6 yards gain to the TEX47 (#5 B.Bowman). 2-4 TEX47 #11 C.Thompson pass incomplete to #5 B.Robinson QB hurried by #24 B.Asamoah. 	P8
 3-4 TEX47 #11 C.Thompson pass incomplete QB hurried by #8 P.Winfrey. 4-4 TEX47 #17 C.Dicker punt 39 yards to the OKL14 fair catch by #17 M.Mims at OKL14. 4 plays, 22 yards, 00:58 	
Oklahoma drive starts at 11:02 1-10 OKL14 #26 K.Brooks rush for 17 yards gain to the OKL31 (#25 B.Foster), 1ST DOWN. 1-10 OKL31 #26 K.Brooks rush for 9 yards gain to the OKL40 (#14 B.Schooler; #40 A.Adeoye).	R7
 2-1 OKL40 #26 K.Brooks rush for 0 yards to the OKL40 (#11 A.Cook). 3-1 OKL40 #26 K.Brooks rush for 2 yards gain to the OKL42 (#5 D.Jamison), 1ST DOWN. 1-10 OKL42 #7 S.Rattler pass complete to #0 E.Gray for 14 yards to the TEX44 (#6 B.Davis), 1ST DOWN. 1-10 TEX44 #7 S.Rattler rush for 1 yard loss to the TEX45 fumbled by #7 S.Rattler at TEX45 forced by #6 B.Davis recovered by TEX #0 D.Overshown at TEX45, End Of Play. 	R8 P9
6 plays, 41 yards, 02:52 Texas drive starts at 08:10	
 1-10 TEX45 #5 B.Robinson rush for 3 yards gain to the TEX48 (#92 K.Roberson). 2-7 TEX48 #5 B.Robinson rush for 50 yards gain to the OKL02 (#90 J.Ellison), out of bounds, 1ST DOWN. 1-G OKL02 #11 C.Thompson pass complete to #18 J.Wiley for 2 yards to the OKL00 TOUCHDOWN, clock 06:41. OKL03 #17 C.Dicker kick attempt good. 	R9
Oklahoma 17, Texas 35.	
<i>3 plays, 55 yards, 01:29</i> #17 C.Dicker kickoff 65 yards to the OKL00, Touchback. Oklahoma drive starts at 06:41	
 1-10 OKL25 #13 C.Williams pass incomplete to #27 J.Hall. 2-10 OKL25 #13 C.Williams pass complete to #27 J.Hall for 24 yards to the OKL49 (#5 D.Jamison; #25 B.Foster), 1ST DOWN. 1-10 OKL49 #0 E.Gray rush for 15 yards gain to the TEX36 (#28 J.Thompson), 1ST DOWN. 1-10 TEX36 #13 C.Williams pass complete to #81 T.West for 8 yards to the TEX28 (#5 D.Jamison). 	P10 R11
 2-2 TEX28 #0 E.Gray rush for 1 yard gain to the TEX27 (#47 L.Brockermeyer). 3-1 TEX27 #26 K.Brooks rush for 5 yards gain to the TEX22 (#47 L.Brockermeyer; #0 D.Overshown), 1ST DOWN. 1-10 TEX22 #26 K.Brooks rush for 5 yards gain to the TEX17 (#43 J.Bush). 2-5 TEX17 #13 C.Williams pass incomplete to #9 B.Willis. 	R12
 3-5 TEX17 #13 C.Williams pass incomplete to #11 J.Haselwood broken up by #5 D.Jamison. 4-5 TEX17 #47 G.Brkic field goal attempt from 35 yards GOOD, clock 03:02. 	
Oklahoma 20, Texas 35.	
10 plays, 58 yards, 03:39 #47 C. Prkia kiakoff 65 yarda ta tha TEX00, Tayabbaak	
#47 G.Brkic kickoff 65 yards to the TEX00, Touchback. Texas drive starts at 03:02 1-10 TEX25 #5 B.Robinson rush for 5 yards gain to the TEX30 (#14 R.Grimes).	
2-5 TEX30 #5 B.Robinson rush for 3 yards gain to the TEX33 (#11 N.Bonitto; #95 I.Thomas).	
3-2 TEX33 #8 X.Worthy rush for 7 yards gain to the TEX40 (#12 K.Lawrence), 1ST DOWN. 1-10 TEX40 #11 C.Thompson pass incomplete QB hurried by #11 N.Bonitto PENALTY TEX Intentional Grounding (#11 C.Thompson).	R10
 2-21 TEX29 #11 C.Thompson pass incomplete to #8 X.Worthy for 39 yards to the OKL32, End Of Play, 1ST DOWN. 1-10 OKL32 #11 C.Thompson pass incomplete to #8 X.Worthy. 2-10 OKL32 #5 B.Robinson rush for 1 yard gain to the OKL31 (#88 J.Kelley). 	P11
(00:14) Timeout by TEX.	
 3-9 OKL31 #11 C.Thompson pass complete to #4 J.Whittington for 11 yards to the OKL20 (#5 B.Bowman), 1ST DOWN. (00:02) Timeout by TEX. 1-10 OKL20 #17 C.Dicker field goal attempt from 38 yards GOOD, clock 00:00. 	P12
Oklahoma 20, Texas 38.	
9 plays, 55 yards, 03:02	4

POWERED BY genius sports



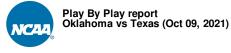
		Time		1st D	owns		Conve	ersions			
Summary	Score	Poss	R	Р	Х	Т	3rd	4td	Rushing	Passing	Penalties
Oklahoma	13	08:03	5	3	0	8	2-4	1-1	11-123	4-9-0-94	0-0
Texas	10	06:57	2	3	0	5	2-4	0-0	10-63	4-8-0-68	1-0





SECOND QUARTER								OKL				TEX		
Score								13				10		
FIRST DOWNS								8				5		
RUSHES-YARDS (NET	Г)							11-123				10-63		
PASSING YDS (NET)								94				68		
Passes Cmp-Att-Int								4-9-0				4-8-0		
TOTAL OFFENSE PLA	AYS-YAR	RDS						20-217				18-13	1	
Fumble Returns-Yards								0-0				0-0		
Punt Returns-Yards								0-0				0-0		
Kickoff Returns-Yards								0-0				0-0		
Interception Returns-Ya	ards							0-0				0-0		
Punts (Number-Avg)								0-0.0				2-44.5	5	
Fumbles-Lost								1-1				0-0		
Penalties-Yards								0-0				1-0		
Possession Time								08:03				06:57		
Third-Down Conversion								2 of 4				2 of 4		
Fourth-Down Conversio								1 of 1				0 of 0		
Red-Zone Scores-Chan		KLAH						1-1	тех	٨٩		2-2		
Rushing	No.	Gain	Loss	Net TE) Lg	Avg	Rushing	No.	Gain	Loss	Net	TD	Lg	Avg
Caleb Williams	1	66	0	66 1	0	66.0	Bijan Robinson	7	71	0	71	0	50	10.1
Kennedy Brooks	7	42	0	42 0		6.0	Xavier Worthy	1	7	0	7	0	7	7.0
Eric Gray	2	16	0	16 0	15	8.0	Casey Thompson	2	0	15	-15	0	0	-7.5
Spencer Rattler	1	0	1	-1 0	0	-1.0								
Passing	C-A-I	Y	/ds T	D Lo	ng	Sack	Passing	C-A-	I Y	′ds T	D	Long		Sack
Spencer Rattler	2-4-0	6	62 (0 4	8	0	Casey Thompson	4-8-0)	68	1	39		2
Caleb Williams	2-5-0	3	32 (0 2	4	0								
Receiving	TAR	No.	Yards	YAC	TD	Long	Receiving	TAR	No.	Yards	YA	c ·	٢D	Long
Jeremiah Hall	3	2	72	40	0	48	Jordan Whittington	2	2	27	10)	0	16
Eric Gray	2	1	14	10	0	14	Xavier Worthy	2	1	39	0		0	39
T	1	1	8	4	0	8	Jared Wiley	1	1	2	0		1	2
Trevon West	-				-	•	Bijan Robinson	2	0	0	0		0	0
Trevon West Jadon Haselwood	1	0	0	0	0	0	Dijan nobinson	-	-	0	-			-
Jadon Haselwood		0 Yds	0 Avg	0 Long	0 In20	0 TB	Punting	No.	Yds	Avg	Lon	g	In20	тв
Jadon Haselwood	1	-			-	-			-		-	•	In20 1	0
	1	-			In20	-	Punting	No.	Yds	Avg	Lon 50	•	1	
Jadon Haselwood Punting	1 No.	-	Avg	Long	In20 L	ТВ	Punting Cameron Dicker	No.	Yds	Avg 44.5	Lon 50 T		1 L	0
Jadon Haselwood Punting Punt Returns Kick Returns	1 No. No.	Yds	Avg Yards	Long	In20 L	TB	Punting Cameron Dicker Punt Returns	No. 2 No.	Yds 89	Avg 44.5 Yards	Lon 50 T	D	1 L	0 ong
Jadon Haselwood Punting Punt Returns Kick Returns Tackles	1 No. No. No.	Yds	Avg Yards Yards	Long TD TD	In20 L L (s	TB ong ong	PuntingCameron DickerPunt ReturnsKick Returns	No. 2 No. No.	Yds 89 A	Avg 44.5 Yards Yards	Lon 50 T	TD TD	1 L	0 ong ong
Jadon Haselwood Punting Punt Returns Kick Returns Tackles Billy Bowman	1 No. No. No. UA-/	Yds	Avg Yards Yards Total	Long TD TD Sack	In20 L L (S	TB ong ong TFL	PuntingCameron DickerPunt ReturnsKick ReturnsTackles	No. 2 No. No. UA-	Yds 89 A	Avg 44.5 Yards Yards Total	Lon 50 T	TD TD Sacks	1 L	0 ong ong TFL
Jadon Haselwood Punting Punt Returns Kick Returns Tackles Billy Bowman Nik Bonitto	1 No. No. UA-/ 3-0	Yds	Avg Yards Yards Total 3	Long TD TD Sack 0.0	In20 L (s	TB ong ong TFL 0.0	PuntingCameron DickerPunt ReturnsKick ReturnsTacklesB.J. Foster	No. 2 No. No. UA- 1-2	Yds 89 A	Avg 44.5 Yards Yards Total 3	Lon 50 T	D D Sacks 0.0	1 L	0 ong ong TFL 0.0
Jadon Haselwood Punting Punt Returns Kick Returns Tackles Billy Bowman Nik Bonitto D.J. Graham	1 No. No. UA-/ 3-0 1-1	Yds	Avg Yards Yards Total 3 2	Long TD TD Sack 0.0 1.0	In20 L (s	TB ong ong TFL 0.0 1.0	PuntingCameron DickerPunt ReturnsKick ReturnsTacklesB.J. FosterD'Shawn Jamison	No. 2 No. No. UA- 1-2 2-1	Yds 89 A	Avg 44.5 Yards Yards 3 3	Lon 50 T	D D Sacks 0.0 0.0	1 L	0 ong ong TFL 0.0 0.0
Jadon Haselwood Punting Punt Returns Kick Returns Tackles Billy Bowman Nik Bonitto D.J. Graham Isaiah Thomas	1 No. No. UA-J 3-0 1-1 1-0 0-1	Yds	Avg Yards Yards Total 3 2 1	Long TD TD Sack 0.0 1.0 0.0	In20 L (s	TB ong ong TFL 0.0 1.0 0.0	PuntingCameron DickerPunt ReturnsKick ReturnsTacklesB.J. FosterD'Shawn JamisonBen Davis	No. 2 No. 0. UA- 1-2 2-1 2-0	Yds 89 A	Avg 44.5 Yards Yards 3 3 2	Lon 50 T	D D Sacks 0.0 0.0 0.0	1 L	0 0 ng 0 ng 1 FL 0.0 0.0 1.0
Jadon Haselwood Punting Punt Returns Kick Returns Tackles Billy Bowman Nik Bonitto D.J. Graham Isaiah Thomas	1 No. No. UA-J 3-0 1-1 1-0 0-1 2/lay	Yds	Avg Yards Yards Total 3 2 1 1 1	Long TD TD Sack 0.0 1.0 0.0 0.0	In20 L (ss)	TB ong ong TFL 0.0 1.0 0.0 0.0	PuntingCameron DickerPunt ReturnsKick ReturnsTacklesB.J. FosterD'Shawn JamisonBen Davis	No. 2 No. 0. UA- 1-2 2-1 2-0	Yds 89 A	Avg 44.5 Yards Yards 3 3 2	Lon 50 T	D D Sacks 0.0 0.0 0.0	1 L	0 0 0 0 0 0 0 0 0 0 0 0 0 0
Jadon Haselwood Punting Punt Returns Kick Returns Tackles Billy Bowman Nik Bonitto D.J. Graham Isaiah Thomas Qtr Time Scoring P	1 No. No. UA-J 3-0 1-1 1-0 0-1 'lay C.Williar	Yds A ms 66 y	Avg Yards Yards Total 3 2 1 1 1 yd rush (#4	Long TD TD Sack 0.0 1.0 0.0 0.0 47 G.Brkic	In20 L (ss)	TB ong ong TFL 0.0 1.0 0.0 0.0	PuntingCameron DickerPunt ReturnsKick ReturnsTacklesB.J. FosterD'Shawn JamisonBen Davis	No. 2 No. 0. UA- 1-2 2-1 2-0	Yds 89 A	Avg 44.5 Yards Yards 3 3 2	Lon 50 T	D D Sacks 0.0 0.0 0.0	1 L	0 0 0 0 0 0 0 0 0 0 0 0 0 0
Jadon Haselwood Punting Punt Returns Kick Returns Tackles Billy Bowman Nik Bonitto D.J. Graham Isaiah Thomas Qtr Time Scoring P 2nd 14:45 OKL - #13 2nd 12:00 OKL - #47	1 No. No. UA-7 3-0 1-1 1-0 0-1 Play C.Williar G.Brkic	Yds A ms 66 y 40 yd F	Avg Yards Yards Total 3 2 1 1 yd rush (#* FG, 5-52, 0	Long TD TD Sack 0.0 1.0 0.0 0.0 47 G.Brkic 01:17	In20 L (s)))) kick), 4	TB ong TFL 0.0 1.0 0.0 0.0 -75, 01:17	PuntingCameron DickerPunt ReturnsKick ReturnsTacklesB.J. FosterD'Shawn JamisonBen Davis	No. 2 No. 0. UA- 1-2 2-1 2-0	Yds 89 A	Avg 44.5 Yards Yards 3 3 2	Lon 50 T	D D Sacks 0.0 0.0 0.0	1 L	0 0 0 0 0 0 0 0 0 0 0 0 0 0
Jadon Haselwood Punting Punt Returns Kick Returns Tackles Billy Bowman Nik Bonitto D.J. Graham Isaiah Thomas Qtr Time Scoring P 2nd 14:45 OKL - #13 2nd 12:00 OKL - #47	1 No. No. UA-J 3-0 1-1 1-0 0-1 *Iay C.Williar G.Brkic J.Wiley	Yds A ms 66 y 40 yd F 2 yd pa	Avg Yards Yards Total 3 2 1 1 FG, 5-52, ass from #	Long TD TD Sack 0.0 1.0 0.0 0.0 47 G.Brkic 01:17 #11 C.Thon	In20 L (s)))) kick), 4	TB ong TFL 0.0 1.0 0.0 0.0 -75, 01:17	PuntingCameron DickerPunt ReturnsKick ReturnsB.J. FosterD'Shawn JamisonBen DavisBrenden Schooler	No. 2 No. 0. UA- 1-2 2-1 2-0	Yds 89 A	Avg 44.5 Yards Yards 0 3 3 3 2	Lon 50 T	D D Sacks 0.0 0.0 0.0	1 L	0 ong TFL 0.0 0.0 1.0 0.0 V-H 7-0 10-0





3rd Quarter

Siu Qualter	
#17 C.Dicker kickoff 65 yards to the OKL00, Touchback.	
Oklahoma drive starts at 15:00	DIO
1-10 OKL25 #13 C.Williams rush for 17 yards gain to the OKL42, out of bounds, 1ST DOWN.	R13
1-10 OKL42 #26 K.Brooks rush for 0 yards to the OKL42 (#46 R.Thornton; #0 D.Overshown). 2-10 OKL42 #26 K.Brooks rush for 5 yards gain to the OKL47 (#11 A.Cook).	
3-5 OKL47 #13 C.Williams pass incomplete to #8 M.Woods.	
4-5 OKL47 #37 M.Turk punt 45 yards to the TEX08 fair catch by #5 D.Jamison at TEX08.	
4 plays, 22 yards, 01:58	
Texas drive starts at 13:02	
1-10 TEX08 #5 B.Robinson rush for 4 yards loss to the TEX04 (#95 I.Thomas).	
2-14 TEX04 #11 C.Thompson pass complete to #5 B.Robinson for 2 yards to the TEX06 (#11 N.Bonitto).	
3-12 TEX06 PENALTY TEX False Start (#68 D.Kerstetter) 3 yards from TEX06 to TEX03. NO PLAY.	
3-15 TEX03 #11 C.Thompson pass incomplete to #8 X.Worthy.	
4-15 TEX03 #17 C.Dicker punt 39 yards to the TEX42 fair catch by #17 M.Mims at TEX42.	
3 plays, -5 yards, 01:47 Oklahoma drive starts at 11:15	
1-10 TEX42 #26 K.Brooks rush for 9 yards gain to the TEX33 (#25 B.Foster).	
2-1 TEX33 #26 K.Brooks rush for 0 yards to the TEX33 (#99 K.Coburn).	
3-1 TEX33 #13 C.Williams rush for 2 yards gain to the TEX31 (#9 J.Thompson), 1ST DOWN.	R14
1-10 TEX31 #26 K.Brooks rush for 1 yard gain to the TEX30 (#47 L.Brockermeyer; #46 R.Thornton).	
2-9 TEX30 #13 C.Williams pass complete to #4 M.Williams for 11 yards to the TEX19 (#9 J.Thompson), 1ST DOWN.	P15
1-10 TEX19 #26 K.Brooks rush for 1 yard gain to the TEX18 (#47 L.Brockermeyer).	
2-9 TEX18 #13 C.Williams pass complete to #0 E.Gray for 5 yards to the TEX13 (#0 D.Overshown).	
3-4 TEX13 #13 C.Williams pass complete to #18 A.Stogner for 1 yard to the TEX12 QB hurried by #0 D.Overshown (#46 R.Thornton).	
4-3 TEX12 #47 G.Brkic field goal attempt from 29 yards GOOD, clock 06:22.	
Oklahoma 23, Texas 38.	
9 plays, 30 yards, 04:53	
#47 G.Brkic kickoff 59 yards to the TEX06 #5 D.Jamison return 18 yards to the TEX24 (#30 B.Walker). Texas drive starts at 06:16	
1-10 TEX24 #11 C.Thompson pass complete to #8 X.Worthy for 17 yards to the TEX41, End Of Play, 1ST DOWN.	P13
1-10 TEX41 #11 C.Thompson pass incomplete to #6 J.Moore QB hurried by #24 B.Asamoah PENALTY TEX Holding (#75 J.Angilau) 10	110
yards from TEX41 to TEX31. NO PLAY.	
1-20 TEX31 #5 B.Robinson rush for 33 yards gain to the OKL36 (#25 J.Broiles), out of bounds, 1ST DOWN.	R14
1-10 OKL36 #5 B.Robinson rush for 2 yards gain to the OKL34 (#24 B.Asamoah).	
2-8 OKL34 #11 C.Thompson pass complete to #4 J.Whittington for 8 yards to the OKL26 (#25 J.Broiles; #9 D.Graham), 1ST DOWN.	P15
1-10 OKL26 #11 C.Thompson pass complete to #6 J.Moore for 3 yards to the OKL23 (#25 J.Broiles).	
2-7 OKL23 #5 B.Robinson rush for 0 yards to the OKL23 (#23 D.White; #19 C.Kelly).	
3-7 OKL23 #11 C.Thompson pass incomplete to #15 M.Washington.	
4-7 OKL23 #17 C.Dicker field goal attempt from 41 yards GOOD, clock 02:45.	
Oklahoma 23, Texas 41. 8 plays, 53 yards, 03:31	
#17 C.Dicker kickoff 62 yards to the OKL03 #4 M.Williams return 19 yards to the OKL22 (#41 J.Ford).	
Oklahoma drive starts at 02:38	
1-10 OKL22 #26 K.Brooks rush for 65 yards gain to the TEX13 (#5 D.Jamison), 1ST DOWN.	R16
(01:52) Timeout by OKL.	
1-10 TEX13 #0 E.Gray rush for 1 yard loss to the TEX14 (#0 D.Overshown).	
2-11 TEX14 #13 C.Williams pass incomplete to #11 J.Haselwood.	
3-11 TEX14 #13 C.Williams pass complete to #17 M.Mims for 14 yards to the TEX00 TOUCHDOWN, clock 01:02, 1ST DOWN.	P17
TEX03 #47 G.Brkic kick attempt good.	
Oklahoma 30, Texas 41.	
4 plays, 78 yards, 01:36	
#47 G.Brkic kickoff 65 yards to the TEX00, Touchback. Texas drive starts at 01:02	
1-10 TEX25 #5 B.Robinson rush for 2 yards gain to the TEX27 (#8 P.Winfrey).	
2-8 TEX27 PENALTY TEX False Start (#65 J.Majors) 5 yards from TEX27 to TEX22. NO PLAY.	
2-13 TEX22 #5 B.Robinson rush for 0 yards to the TEX22 (#95 I.Thomas).	

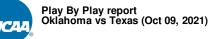
		Time		1st D	owns		Conve	ersions			
Summary	Score	Poss	R	Р	Х	т	3rd	4td	Rushing	Passing	Penalties
Oklahoma	10	08:34	3	2	0	5	2-4	0-0	10-99	4-6-0-31	0-0
Texas	3	06:26	1	2	0	3	0-2	0-0	6-33	4-6-0-30	3-18





THIRD QUARTER								C	KL				TEX		
Score									10				3		
FIRST DOWNS									5				3		
RUSHES-YARDS (NET	Г)							10)-99				6-33		
PASSING YDS (NET)								;	31				30		
Passes Cmp-Att-Int								4-	6-0				4-6-0)	
TOTAL OFFENSE PL	AYS-YAF	RDS						16	-130				12-63	3	
Fumble Returns-Yards								()-0				0-0		
Punt Returns-Yards								()-0				0-0		
Kickoff Returns-Yards								1	-19				1-18	;	
Interception Returns-Ya	ards							()-0				0-0		
Punts (Number-Avg)								1-	45.0				1-39.	0	
Fumbles-Lost								()-0				0-0		
Penalties-Yards								()-0				3-18	1	
Possession Time								30	3:34				06:20	6	
Third-Down Conversion	IS							2	of 4				0 of 2	2	
Fourth-Down Conversion	ons							0	of 0				0 of (0	
Red-Zone Scores-Char	nces							2	2-2				0-0		
	0	KLAH	IOMA							TEX/	AS				
Rushing	No.	Gain	Loss	Net	TD	Lg	Avg	Rushing	No.	Gain	Loss	Net	TD	Lg	Avg
Kennedy Brooks	7	81	0	81	0	65	11.6	Bijan Robinson	6	37	4	33	0	33	5.5
Caleb Williams	2	19	0	19	0	17	9.5								
Eric Gray	1	0	1	-1	0	0	-1.0								
Passing	C-A-I	١	/ds T	D	Long	g	Sack	Passing	C-A-I	Y	ds T	D	Long	3	Sack
Caleb Williams	4-6-0		31	1	14		0	Casey Thompson	4-6-0	3	30	0	17		0
Receiving	TAR	No.	Yards	YA	C	TD	Long	Receiving	TAR	No.	Yards	Y/	AC	TD	Long
Marvin Mims	1	1	14	0)	1	14	Xavier Worthy	2	1	17	()	0	17
Mario Williams	1	1	11	0)	0	11	Jordan Whittington	1	1	8	1	0	0	8
Eric Gray	1	1	5	7	,	0	5	Joshua Moore	1	1	3	7	7	0	3
Austin Stogner	1	1	1	1		0	1	Bijan Robinson	1	1	2	6	6	0	2
Punting	No.	Yds	Avg	Lon	ıg	In20	ТВ	Punting	No.	Yds	Avg	Lor	ng	In20	ТВ
Michael Turk	1	45	45.0	45	5	1	0	Cameron Dicker	1	39	39.0	39)	0	0
Punt Returns	No.		Yards	٦	ΓD	L	.ong	Punt Returns	No.		Yards		TD	L	ong
Kick Returns	No.		Yards	٦	ГD	L	.ong	Kick Returns	No.		Yards		TD	L	ong
Mario Williams	1		19		0		19	D'Shawn Jamison	1		18		0		18
Tackles	UA-A	4	Total	5	Sacks	;	TFL	Tackles	UA-	Α	Total	:	Sacks		TFL
Justin Broiles	2-1		3		0.0		0.0	DeMarvion Overshown	2-1		3		0.0		1.0
Isaiah Thomas	2-0		2		0.0		1.0	Ray Thornton	1-2		3		0.0		0.0
Brian Asamoah	1-0		1		0.0		0.0	Josh Thompson	2-0		2		0.0		0.0
Brynden Walker	1-0		1		0.0		0.0	Luke Brockermeyer	1-1		2		0.0		0.0
Qtr Time Scoring P	Play														V-H
3rd 06:22 OKL - #47	G.Brkic	29 yd	FG, 9-30,	04:53											3-0
3rd 02:45 TEX - #17	C.Dicker	41 yd	I FG, 8-53	, 03:31											3-3





4th Quarter

3-13 TEX22 #11 C.Thompson pass incomplete to #6 J.Moore.

4-13 TEX22 #17 C.Dicker punt 78 yards to the OKL00, Touchback.

3 plays, -3 yards, 01:19	
Oklahoma drive starts at 14:43	
1-10 OKL20 #13 C.Williams pass incomplete to #4 M.Williams broken up by #18 O.Oghoufo.	
2-10 OKL20 #26 K.Brooks rush for 5 yards gain to the OKL25 (#18 O.Oghoufo).	
	P18
1-10 TEX28 #0 E.Gray rush for 9 yards gain to the TEX19 (#28 J.Thompson).	
2-1 TEX19 #0 E.Gray rush for 5 yards gain to the TEX14 (#47 L.Brockermeyer), 1ST DOWN.	R19
1-10 TEX14 #13 C.Williams pass complete to #81 T.West for 5 yards to the TEX09 (#25 B.Foster).	
2-5 TEX09 #13 C.Williams pass incomplete to #8 M.Woods.	
3-5 TEX09 #13 C.Williams pass incomplete to #11 J.Haselwood.	
4-5 TEX09 #47 G.Brkic field goal attempt from 26 yards GOOD, clock 11:44.	
Oklahoma 33, Texas 41.	
9 plays, 71 yards, 02:59	
#47 G.Brkic kickoff 65 yards to the TEX00 #2 R.Johnson return 18 yards to the TEX18 (#36 T.Taylor).	
Texas drive starts at 11:38	
1-10 TEX18 #11 C.Thompson sacked for loss of 8 yards to the TEX10 (#28 D.Stutsman, #11 N.Bonitto).	
2-18 TEX10 #11 C.Thompson pass incomplete to #6 J.Moore QB hurried by #14 R.Grimes.	
3-18 TEX10 #11 C.Thompson pass incomplete to #4 J.Whittington QB hurried by #11 N.Bonitto.	
4-18 TEX10 #17 C.Dicker punt 50 yards to the OKL40 fair catch by #17 M.Mims at OKL40.	
3 plays, -8 yards, 01:02	
Oklahoma drive starts at 10:36	
1-10 OKL40 #26 K.Brooks rush for 4 yards gain to the OKL44 (#47 L.Brockermeyer).	
2-6 OKL44 #13 C.Williams pass complete to #4 M.Williams for 13 yards to the TEX43, out of bounds, 1ST DOWN.	P20
1-10 TEX43 #13 C.Williams pass complete to #4 M.Williams for 6 yards to the TEX37 (#46 R.Thornton; #14 B.Schooler).	
2-4 TEX37 #13 C.Williams rush for 7 yards gain to the TEX30, out of bounds PENALTY OKL Holding (#56 C.Murray) 10 yards from	
TEX37 to TEX47. NO PLAY.	
2-14 TEX47 #13 C.Williams pass complete to #26 K.Brooks for 5 yards loss to the OKL48 QB hurried by #95 A.Collins (#25 B.Foster).	
	P21
TEX03 #12 D.Stoops pass attempt Successful.	

Oklahoma 41, Texas 41.

5 plays, 60 yards, 03:11 #47 G.Brkic kickoff 65 yards to the TEX00 #8 X.Worthy return 18 yards to the TEX18 fumbled by #8 X.Worthy at TEX18 forced by #19 C.Kelly recovered by OKL #19 C.Kelly at TEX18, End Of Play.

Oklahoma drive starts at 07:17

1-10 TEX18 #26 K.Brooks rush for 18 yards gain to the TEX00 TOUCHDOWN, clock 07:10, 1ST DOWN.	R22
TEX03 #47 G.Brkic kick attempt good.	
Oklahoma 48, Texas 41.	
1 plays, 18 yards, 00:07	
#47 G.Brkic kickoff 65 yards to the TEX00 fair catch by #2 R.Johnson at TEX00.	
Texas drive starts at 07:10	

1-10 TEX25 #11 C.Thompson pass complete to #8 X.Worthy for 4 yards to the TEX29 (#7 L.McCutchin). TEX29 #11 C.Thompson pass complete to #8 X.Worthy for 48 yards to the OKL23 (#10 P.Fields), 1ST DOWN. P16 2-6 1-10 OKL23 #5 B.Robinson rush for 2 yards loss to the OKL25 (#8 P.Winfrey). 2-12 OKL25 #5 B.Robinson rush for 1 yard gain to the OKL24 (#24 B.Asamoah). 3-11 OKL24 #11 C.Thompson pass incomplete to #15 M.Washington. (04:44) Timeout by TEX. 4-11 OKL24 #11 C.Thompson pass incomplete to #5 B.Robinson QB hurried by #95 I.Thomas. 6 plays, 51 yards, 02:31 Oklahoma drive starts at 04:39 1-10 OKL24 PENALTY OKL False Start (#54 M.Hayes) 5 yards from OKL24 to OKL19. NO PLAY. 1-15 OKL19 #13 C.Williams rush for 3 yards gain to the OKL22 (#0 D.Overshown; #47 L.Brockermeyer). 2-12 OKL22 #26 K.Brooks rush for 2 yards gain to the OKL24 (#47 L.Brockermeyer; #98 M.Ojomo). 3-10 OKL24 #13 C.Williams pass complete to #26 K.Brooks for 1 yard to the OKL25 (#23 J.Barron). (03:04) Timeout by TEX. OKL25 #37 M.Turk punt 44 yards to the TEX31 #5 D.Jamison return 9 yards to the TEX40 (#24 B.Asamoah). 4-9 3 plays, 1 yards, 01:44 Texas drive starts at 02:55 1-10 TEX40 #5 B.Robinson rush for 3 yards gain to the TEX43 (#10 P.Fields). TEX43 #11 C.Thompson pass complete to #8 X.Worthy for 6 yards to the TEX49 (#11 N.Bonitto). 2-7 3-1 TEX49 PENALTY TEX False Start (#65 J.Majors) 5 yards from TEX49 to TEX44. NO PLAY. 3-6 TEX44 #11 C.Thompson pass complete to #80 C.Brewer for 11 yards to the OKL45 (#2 D.Ugwoegbu), 1ST DOWN. P17 1-10 OKL45 #11 C.Thompson pass complete to #8 X.Worthy for 14 yards to the OKL31, out of bounds, 1ST DOWN. P18

1-10 OKL31 #11 C.Thompson pass incomplete to #6 J.Moore.

2-10 OKL31 #11 C.Thompson pass complete to #8 X.Worthy for 31 yards to the OKL00 TOUCHDOWN, clock 01:23, 1ST DOWN. P19 OKL03 #17 C.Dicker kick attempt good.

Oklahoma 48, Texas 48.

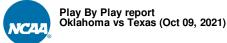
6 plays, 60 yards, 01:32

#17 C.Dicker kickoff 65 yards to the OKL00, Touchback. Oklahoma drive starts at 01:23

1-10 OKL25 #13 C.Williams pass complete to #11 J.Haselwood for 9 yards to the OKL34, End Of Play.

2-1 OKL34 #13 C.Williams pass incomplete to #11 J.Haselwood.





R23

3-1	OKL34	#26 K.Brooks rush for	12 yards gain to the OKL46 (#18 O.Oghoufo), 1ST DOWN.	
	O 1 (1 1 0			

1-10	OKL46	#13 C.Williams pass complete to #17 M.Mims for 10 yards to the TEX44 (#47 L.Brockermeyer), 1ST DOWN.	P24
1-10	TEX44	#13 C.Williams pass complete to #18 A.Stogner for 11 yards to the TEX33 (#5 D.Jamison), 1ST DOWN.	P25
		(00:10) Timeout by OKL.	
1-10) TEX33	#26 K.Brooks rush for 33 yards gain to the TEX00 TOUCHDOWN, clock 00:03, 1ST DOWN.	R26
	TEX03	#47 G.Brkic kick attempt good.	

Oklahoma 55, Texas 48.

6 plays, 75 yards, 01:20 #47 G.Brkic kickoff 37 yards to the TEX28 #80 C.Brewer return 19 yards to the TEX47 (#4 J.Davis).

		Time		1st D	owns		Conve	rsions			
Summary	Score	Poss	R	Р	Х	Т	3rd	4td	Rushing	Passing	Penalties
Oklahoma	25	09:21	4	5	0	9	3-5	0-0	9-91	10-14-0-149	2-15
Texas	7	05:39	0	4	0	4	1-4	0-1	46	6-12-0-114	1-5





FOURTH QUARTER								OKL				TEX	[
Score								25				7		
FIRST DOWNS								9				4		
RUSHES-YARDS (NET	T)							9-91				46		
PASSING YDS (NET)								149				114		
Passes Cmp-Att-Int								10-14-0				6-12-	0	
TOTAL OFFENSE PLA	AYS-YAI	RDS						23-240				16-10	8	
Fumble Returns-Yards								0-0				0-0		
Punt Returns-Yards								0-0				1-9		
Kickoff Returns-Yards								0-0				3-55	5	
Interception Returns-Ya	ards							0-0				0-0		
Punts (Number-Avg)								1-44.0				2-64.	0	
Fumbles-Lost								0-0				1-1		
Penalties-Yards								2-15				1-5		
Possession Time								09:21				05:39	9	
Third-Down Conversion	າຣ							3 of 5				1 of 4	4	
Fourth-Down Conversion	ons							0 of 0				0 of	1	
Red-Zone Scores-Char	nces							2-2				0-0		
	0	KLAH	ЮМА						TEX	AS				
Rushing	No.	Gain	Loss	Net 7	TD Lg	Avg	Rushing	No.	Gain	Loss	Net	TD	Lg	Avg
Kennedy Brooks	6	74	0	74	2 33	12.3	Bijan Robinson	3	4	2	2	0	3	0.7
Eric Gray	2	14	0	14	0 9	7.0	Casey Thompson	1	0	8	-8	0	0	-8.0
Caleb Williams	1	3	0	3	0 3	3.0								
Passing	C-A	-I	Yds	TD	Long	Sack	Passing	C-A-	ł	Yds	TD	Lon	g	Sack
Caleb Williams	10-14	1-0	149	1	52	0	Casey Thompson	6-12-	0	114	1	48	-	1
Receiving	TAR	No.	Yards	YAC	TD	Long	Receiving	TAR	No.	Yards	YA	C	TD	Long
Marvin Mims	3	3	109	1	1	52	Xavier Worthy	5	5	103	g)	1	48
	•										-	:	0	11
Mario Williams	3	2	19	6	0	13	Cade Brewer	1	1	11	5	,	•	
Mario Williams Kennedy Brooks		2 2	19 -4	6 6	0 0	13 1	Cade Brewer Joshua Moore	1 3	1 0	11 0	0		0	0
	3		-	-)		0 0
Kennedy Brooks	3 2	2	-4	6	0	1	Joshua Moore	3	0	0	C)	0	
Kennedy Brooks Austin Stogner	3 2 1	2 1	-4 11	6 9	0 0	1 11	Joshua Moore Jordan Whittington	3 1	0 0	0	C)) 1g	0 0	0
Kennedy Brooks Austin Stogner Punting	3 2 1 No.	2 1 Yds	-4 11 Avg	6 9 Long	0 0 In20 0	1 11 TB	Joshua Moore Jordan Whittington Punting	3 1 No.	0 0 Yds	0 0 Avg	0 0 Lor 78)) 1g	0 0 In20 0	0 TB 1
Kennedy Brooks Austin Stogner Punting Michael Turk	3 2 1 No. 1	2 1 Yds	-4 11 Avg 44.0	6 9 Long 44	0 0 In20 0	1 11 TB 0	Joshua Moore Jordan Whittington Punting Cameron Dicker	3 1 No. 2	0 0 Yds	0 0 Avg 64.0	0 0 Lor 78)) 1g }	0 0 In20 0	0 TB
Kennedy Brooks Austin Stogner Punting Michael Turk Punt Returns	3 2 1 No. 1 No.	2 1 Yds	-4 11 Avg 44.0 Yards	6 9 Long 44 TD	0 0 In20 0 L	1 11 TB 0 .ong	Joshua Moore Jordan Whittington Punting Cameron Dicker Punt Returns D'Shawn Jamison	3 1 No. 2 No. 1	0 0 Yds	0 0 Avg 64.0 Yards 9	0 0 Lor 78)) 19 3 7 D 0	0 0 In20 0 L	0 TB 1 ong 9
Kennedy Brooks Austin Stogner Punting Michael Turk	3 2 1 No. 1	2 1 Yds	-4 11 Avg 44.0	6 9 Long 44	0 0 In20 0 L	1 11 TB 0	Joshua Moore Jordan Whittington Punting Cameron Dicker Punt Returns D'Shawn Jamison Kick Returns	3 1 No. 2 No. 1 No.	0 0 Yds	0 0 Avg 64.0 Yards Yards	0 0 Lor 78) ig ig TD 0 TD	0 0 In20 0 L	0 TB 1 ong 9 ong
Kennedy Brooks Austin Stogner Punting Michael Turk Punt Returns	3 2 1 No. 1 No.	2 1 Yds	-4 11 Avg 44.0 Yards	6 9 Long 44 TD	0 0 In20 0 L	1 11 TB 0 .ong	Joshua Moore Jordan Whittington Punting Cameron Dicker Punt Returns D'Shawn Jamison Kick Returns Cade Brewer	3 1 No. 2 No. 1 No. 1	0 0 Yds	0 0 Avg 64.0 Yards Yards 19	0 0 Lor 78)))))))))))))))))))	0 0 in20 0 L	0 TB 1 ong 9 ong 19
Kennedy Brooks Austin Stogner Punting Michael Turk Punt Returns Kick Returns	3 2 1 No. No.	2 1 Yds 44	-4 11 Avg 44.0 Yards Yards	6 9 44 TD TD	0 0 1n20 0 L	1 11 TB 0 .ong	Joshua Moore Jordan Whittington Punting Cameron Dicker Punt Returns D'Shawn Jamison Kick Returns Cade Brewer Roschon Johnson	3 1 No. 2 No. 1 No. 1 1	0 0 Yds 128	0 0 Avg 64.0 Yards 9 Yards 19	0 0 Lon 78) ng TD 0 TD 0 0 0 0 0	0 0 in20 0 L	0 TB 1 ong 9 ong 19 18
Kennedy Brooks Austin Stogner Punting Michael Turk Punt Returns Kick Returns Tackles	3 2 1 No. No. UA-	2 1 Yds 44	-4 11 Avg 44.0 Yards Yards	6 9 Long 44 TD TD Sa	0 0 1n20 0 L	1 11 TB 0 .ong .ong	Joshua Moore Jordan Whittington Punting Cameron Dicker Punt Returns D'Shawn Jamison Kick Returns Cade Brewer Roschon Johnson Tackles	3 1 No. 2 No. 1 No. 1 1 UA-	0 0 Yds 128	0 0 Avg 64.0 Yards Yards 19 18 18	0 0 Lon 78) ig TD 0 TD 0 0 0 Sacks	0 0 in20 0 L	0 TB 1 ong 9 ong 19 18 TFL
Kennedy Brooks Austin Stogner Punting Michael Turk Punt Returns Kick Returns Tackles Brian Asamoah	3 2 1 No. No. UA-7 2-0	2 1 Yds 44	-4 11 Avg 44.0 Yards Yards Total 2	6 9 44 TD TD Sa 0	0 0 1n20 0 L 0 L cks	1 11 TB 0 .ong .ong	Joshua Moore Jordan Whittington Punting Cameron Dicker Punt Returns D'Shawn Jamison Kick Returns Cade Brewer Roschon Johnson Tackles Luke Brockermeyer	3 1 No. 2 No. 1 No. 1 1 UA-, 3-2	0 Yds 128 A	0 0 Avg 64.0 Yards 19 18 18 18 Total	0 0 Lon 78	9 9 9 7 7 7 7 7 7 7 7 7 7 7 7 7	0 0 in20 0 L	0 TB 0 0 0 0 0 0 0 19 18 TFL 0.0
Kennedy Brooks Austin Stogner Punting Michael Turk Punt Returns Kick Returns Tackles Brian Asamoah Nik Bonitto	3 2 1 No. 1 No. Vo. 2-0 1-1	2 1 Yds 44	-4 11 Avg 44.0 Yards Yards Total 2 2	6 9 Long 44 TD TD Sa 0 0	0 0 0 0 0 0 0 0 0 0 0 0 0 0 0 0 0 0 0	1 11 TB 0 .ong .ong	Joshua Moore Jordan Whittington Punting Cameron Dicker Punt Returns D'Shawn Jamison Kick Returns Cade Brewer Roschon Johnson Tackles Luke Brockermeyer B.J. Foster	3 1 No. 2 No. 1 No. 1 1 UA- 3-2 3-0	0 Yds 128 A	0 0 Avg 64.0 Yards 19 18 18 18 Total 5 3	0 0 Lon 78) ig ig TD 0 TD 0 0 Sacks 0.0 0.0	0 0 in20 0 L	0 TB 0ng 9 0ng 19 18 TFL 0.0 1.0
Kennedy Brooks Austin Stogner Punting Michael Turk Punt Returns Kick Returns Tackles Brian Asamoah Nik Bonitto Patrick Fields	3 2 1 No. 1 No. 2-0 1-1 2-0	2 1 Yds 44	-4 11 Avg 44.0 Yards Yards Total 2 2 2 2	6 9 44 TD TD Sa 0 0 0	0 0 1n20 0 L 0 L 0 L 0 .0	1 11 0 .ong .ong .ong .ong .ong .ong .ong .o.o .o.o	Joshua Moore Jordan Whittington Punting Cameron Dicker Punt Returns D'Shawn Jamison Kick Returns Cade Brewer Roschon Johnson Tackles Luke Brockermeyer B.J. Foster Ovie Oghoufo	3 1 No. 2 No. 1 No. 1 1 1 UA- 3-2 3-0 2-0	0 Yds 128 A	0 0 Avg 64.0 Yards 19 18 19 18 Total 5 3 3 2	0 0 Lon 78	ng ng <td>0 0 in20 0 L</td> <td>0 TB 0 0 0 0 0 0 0 0 0 1 0 0 0 0 0 0 0 0 0</td>	0 0 in20 0 L	0 TB 0 0 0 0 0 0 0 0 0 1 0 0 0 0 0 0 0 0 0
Kennedy Brooks Austin Stogner Punting Michael Turk Punt Returns Kick Returns Tackles Brian Asamoah Nik Bonitto Patrick Fields Caleb Kelly	3 2 1 No. No. UA- 2-0 1-1 2-0 1-0	2 1 Yds 44	-4 11 Avg 44.0 Yards Yards Total 2 2	6 9 44 TD TD Sa 0 0 0	0 0 0 0 0 0 0 0 0 0 0 0 0 0 0 0 0 0 0	1 11 TB 0 .ong .ong	Joshua Moore Jordan Whittington Punting Cameron Dicker Punt Returns D'Shawn Jamison Kick Returns Cade Brewer Roschon Johnson Tackles Luke Brockermeyer B.J. Foster	3 1 No. 2 No. 1 No. 1 1 UA- 3-2 3-0	0 Yds 128 A	0 0 Avg 64.0 Yards 19 18 18 18 Total 5 3	0 0 Lon 78) ig ig TD 0 TD 0 0 Sacks 0.0 0.0	0 0 in20 0 L	0 TB 0ng 9 0ng 19 18 TFL 0.0 1.0 0.0 0.0
Kennedy Brooks Austin Stogner Punting Michael Turk Punt Returns Kick Returns Kick Returns Brian Asamoah Nik Bonitto Patrick Fields Caleb Kelly Qtr Time Scoring P	3 2 1 No. 1 No. VA 2-0 1-1 2-0 1-0 Play	2 1 Yds 44	-4 11 Avg 44.0 Yards Yards 2 2 2 2 1	6 9 44 TD TD Sa 0 0 0 0	0 0 1n20 0 L 0 L 0 L 0 .0	1 11 0 .ong .ong .ong .ong .ong .ong .ong .o.o .o.o	Joshua Moore Jordan Whittington Punting Cameron Dicker Punt Returns D'Shawn Jamison Kick Returns Cade Brewer Roschon Johnson Tackles Luke Brockermeyer B.J. Foster Ovie Oghoufo	3 1 No. 2 No. 1 No. 1 1 1 UA- 3-2 3-0 2-0	0 Yds 128 A	0 0 Avg 64.0 Yards 19 18 19 18 Total 5 3 3 2	0 0 Lon 78	ng ng <td>0 0 in20 0 L</td> <td>0 TB 0 0 0 0 0 0 0 0 0 0 0 0 0 0 0 0 0 0</td>	0 0 in20 0 L	0 TB 0 0 0 0 0 0 0 0 0 0 0 0 0 0 0 0 0 0
Kennedy Brooks Austin Stogner Punting Michael Turk Punt Returns Kick Returns Kick Returns Brian Asamoah Nik Bonitto Patrick Fields Qat Time Scoring P 4th 11:44	3 2 1 No. No. UA- 2-0 1-1 2-0 1-0 'lay G.Brkic	2 1 Yds 44	-4 11 Avg 44.0 Yards Yards <u>Yards</u> 2 2 2 2 1	6 9 44 TD TD Sa 0 0 0 0 00	0 0 1n20 0 L 0 L 0 L 0 .0 .0 .0	1 11 TB 0 .ong .ong .ong .ong 0.0 0.5 0.0 0.0 0.0	Joshua Moore Jordan Whittington Punting Cameron Dicker Punt Returns D'Shawn Jamison Kick Returns Cade Brewer Roschon Johnson Tackles Luke Brockermeyer B.J. Foster Ovie Oghoufo Brenden Schooler	3 1 No. 2 No. 1 No. 1 1 1 UA- 3-2 3-0 2-0 0-1	0 0 Yds 128	0 0 Avg 64.0 Yards 19 18 19 18 Total 5 3 3 2	0 0 Lon 78	ng ng <td>0 0 in20 0 L</td> <td>0 TB 0ng 0ng 19 18 TFL 0.0 1.0 0.0 1.0 0.0 0.0 V-H 3-0</td>	0 0 in20 0 L	0 TB 0ng 0ng 19 18 TFL 0.0 1.0 0.0 1.0 0.0 0.0 V-H 3-0
Kennedy Brooks Austin Stogner Punting Michael Turk Punt Returns Kick Returns Kick Returns Brian Asamoan Nik Bonitto Patrick Fields Caleb Kelly Mit 11:44 OKL - #47 4th 07:25	3 2 1 No. No. No. UA- 2-0 1-1 2-0 1-0 Play G.Brkic M.Mims	2 1 Yds 44 A 26 yd 1 52 yd	-4 11 Avg 44.0 Yards Yards Total 2 2 2 2 1 FG, 9-71, pass from	6 9 44 TD TD Sa 0 0 0 0 0 0 0 0 0 0 0 0 0 0 0 0 0 0	0 0 1n20 0 L 0 L Cks .0 .0 .0 .0 .0	1 11 TB 0 .ong .ong .ong .ong .ong 0.0 0.5 0.0 0.0 0.0	Joshua Moore Jordan Whittington Punting Cameron Dicker Punt Returns D'Shawn Jamison Kick Returns Cade Brewer Roschon Johnson Tackles Luke Brockermeyer B.J. Foster Ovie Oghoufo Brenden Schooler	3 1 No. 2 No. 1 No. 1 1 1 UA- 3-2 3-0 2-0 0-1	0 0 Yds 128	0 0 Avg 64.0 Yards 19 18 19 18 Total 5 3 3 2	0 0 Lon 78	ng ng <td>0 0 in20 0 L</td> <td>0 TB 0ng 0ng 19 18 TFL 0.0 1.0 0.0 0.0 0.0 0.0 V-H 3-0 11-0</td>	0 0 in20 0 L	0 TB 0ng 0ng 19 18 TFL 0.0 1.0 0.0 0.0 0.0 0.0 V-H 3-0 11-0
Kennedy Brooks Austin Stogner Punting Michael Turk Punt Returns Kick Returns Kick Returns Brian Asamon Nik Bonitto Patrick Fields Caleb Kelly 4th 11:44 0KL - #47 4th 07:25 4th 07:10 4th 07:10	3 2 1 No. 1 No. No. UA- 2-0 1-1 2-0 1-1 2-0 1-0 Play G.Brkic M.Mims K.Brook	2 1 Yds 44 A 26 yd 1 52 yd s 18 yd	-4 11 Avg 44.0 Yards Yards Yards Yards Total 2 2 2 2 1 FG, 9-71, pass from d rush (#4	6 9 44 TD TD 58 0 0 0 0 0 0 0 0 0 0 0 0 0 0 0 0 0 0	0 0 1n20 0 L 0 L Cks .0 .0 .0 .0 Villiams (#	1 11 TB 0 .ong .ong .TFL 0.0 0.5 0.0 0.0 12 D.Stoo 18, 00:07	Joshua Moore Jordan Whittington Punting Cameron Dicker Punt Returns D'Shawn Jamison Kick Returns Cade Brewer Roschon Johnson Tackles Luke Brockermeyer B.J. Foster Ovie Oghoufo Brenden Schooler	3 1 No. 2 No. 1 No. 1 1 1 UA- 3-2 3-0 2-0 0-1	0 0 Yds 128	0 0 Avg 64.0 Yards 19 18 19 18 Total 5 3 3 2	0 0 Lon 78	ng ng <td>0 0 in20 0 L</td> <td>0 TB 0ng 19 19 18 TFL 0.0 1.0 0.0 0.0 0.0 0.0 0.0 0.0 0.0 0.0</td>	0 0 in20 0 L	0 TB 0ng 19 19 18 TFL 0.0 1.0 0.0 0.0 0.0 0.0 0.0 0.0 0.0 0.0
Kennedy Brooks Austin Stogner Punting Michael Turk Punt Returns Kick Returns Kick Returns Brian Asamoan Nik Bonitto Patrick Fields Caleb Kelly 4th 11:44 OKL - #47 4th 07:25 4th 07:10 0KL - #26	3 2 1 No. 1 No. No. UA- 2-0 1-1 2-0 1-0 Play G.Brkic M.Mims K.Brook X.Worthy	2 1 Yds 44 A 26 yd 1 52 yd 3 18 yd 31 yd	-4 11 Avg 44.0 Yards Yards Yards Total 2 2 2 2 1 FG, 9-71, pass from d rush (#4 pass from	6 9 44 TD TD 5a 0 0 0 0 0 0 0 0 0 0 0 0 0 0 0 0 0 0	0 0 1n20 0 L 0 L 0 L 0 .0 .0 .0 .0 .0 .0 .0 .0 .0 .0 .0 .0	1 11 TB 0 .ong .ong .TFL 0.0 0.5 0.0 0.0 0.0 12 D.Stoo 18, 00:07 (#17 C.Di	Joshua Moore Jordan Whittington Punting Cameron Dicker Punt Returns D'Shawn Jamison Kick Returns Cade Brewer Roschon Johnson Tackles Luke Brockermeyer B.J. Foster Ovie Oghoufo Brenden Schooler	3 1 No. 2 No. 1 No. 1 1 1 UA- 3-2 3-0 2-0 0-1	0 0 Yds 128	0 0 Avg 64.0 Yards 19 18 19 18 Total 5 3 3 2	0 0 Lon 78	ng ng <td>0 0 in20 0 L</td> <td>0 TB 0ng 0ng 19 18 TFL 0.0 1.0 0.0 0.0 0.0 0.0 V-H 3-0 11-0</td>	0 0 in20 0 L	0 TB 0ng 0ng 19 18 TFL 0.0 1.0 0.0 0.0 0.0 0.0 V-H 3-0 11-0

