SCORE BY QUARTERS

Team	1st	2nd	3rd	4th	Total
Penn St.	14	3	3	0	20
Iowa	3	7	3	10	23

SCORING SUMMARY

_			
Qtr	Time	Scoring Play	V-H
1st	11:08	IOW - #10 C.Shudak 34 yd FG, 48, 01:26	0-3
1st	08:37	PSU - #21 N.Cain 2 yd rush (#98 J.Stout kick), 9-75, 02:31	7-3
1st	03:21	PSU - #14 S.Clifford 4 yd rush (#98 J.Stout kick), 4-39, 01:23	14-3
2nd	12:31	PSU - #98 J.Stout 32 yd FG, 14-66, 03:25	17-3
2nd	07:08	IOW - #16 C.Jones 9 yd pass from #7 S.Petras (#10 C.Shudak kick), 11-75, 05:23	17-10
3rd	06:40	PSU - #98 J.Stout 44 yd FG, 11-42, 03:19	20-10
3rd	01:36	IOW - #10 C.Shudak 48 yd FG, 10-45, 05:04	20-13
4th	80:80	IOW - #10 C.Shudak 36 yd FG, 6-32, 02:27	20-16
4th	06:26	IOW - #89 N.Ragaini 44 yd pass from #7 S.Petras (#10 C.Shudak kick), 1-44, 00:09	20-23

TIME DETAILS

Kickoff time: 03:05 PM End of Game: 06:44 PM Total elapsed: 03:39

OFFICIALS

Referee: John O'Neill Umpire: Brad Hudak Linesman: Kris Van Meter Line judge: Vincent Winters Back judge: Michael Elliott Field judge: Gary Powers Side judge: LaShell Nelson Center judge: Greg Blum Replay Official: Thomas Kissinger

WEATHER

Weather: Cloudy 82 F Wind: South East 12 mph



FIRST DOWNS 18 Rushing 6 Passing 11 Penalty 1 NET YARDS RUSHING 107 Rushing Touchdowns 2 Lyards Gained Rushing 127 Yards Gained Rushing 20 NET YARDS PASSING 180 Completions Attempts-Int 22.46-4 Average Per Attempt 3.9 Average Per Completion 8.2 Passing Touchdowns 0 TOTAL OFFENSE YARDS 287 Total offense plays 79 Average Per Autempt 3.6 Fumbles: Number-Lost 10-0 Penalties: Number-Vards 10-59 PUNTS-YARDS 5-252 Average Yards Per Punt 51-4 Inside 20 2 50- Yards 3 Touchbacks 0 Fair catch 2 KICKOFF-YARDS 5-252 Average Yards Per Kickoff 40 Net Yards Per Kickoff 40 Net Yards Per Kickoff	IOW
Passing 11 Penalty 1 NET YARDS RUSHING 107 Rushing Attempts 33 Average Per Rush 32 Rushing Touchdowns 2 Yards Gained Rushing 127 Yards Casined Rushing 20 NET YARDS PASSING 180 Completions-Attempts-Int 22.46-4 Average Per Attempt 3.9 Average Per Completion 8.2 Passing Touchdowns 0 O TOTAL OFFENSE YARDS 287 Total offense plays 39 Average Gain Per Play 3.6 Fumbles: Number-Lost 1-0 Penalties: Number-Lost 1-0 Penalties: Number-Vards 10.59 PUNTS-YARDS 5-252 Average Yards Per Punt 50.4 Net Yards Per Punt 50.4 Net Yards Per Flow 3 Net Yards Per Kickoff 65.0 Net Yards Per Kickoff 65.0 Net Yards Per Kickoff 40 Touchbacks 5	18
Penalty 1 NET YARDS RUSHING 107 Rushing Attempts 33 Average Per Rush 3.2 Rushing Touchdowns 2 Yards Gained Rushing 20 Yards Lost Rushing 20 NET YARDS PASSING 180 Completions-Attempts-Int 22-46-4 Average Per Attempt 3.9 Average Per Completion 8.2 Passing Touchdowns 0 TOTAL OFFENSE YARDS 287 Total Offense plays 79 Average Aim Per Play 3.6 Fumbles: Number-Lost 1.0 Penalties: Number-Vards 1.0 Ponalties: Number-Vards 10-59 PUNTS-YARDS 5-252 Average Yards Per Punt 5.14 Inside 20 2 50+ Yards 3 Touchbacks 0 Fair catch 2 KCKOFF-YARDS 5-325 Average Yards Per Kickoff 65.0 Net Yards Per Kickoff 40 <td< td=""><td>8</td></td<>	8
NET YARDS RUSHING 107 Rushing Attempts 33 Average Per Rush 3.2 Rushing Touchdowns 2 Yards Gained Rushing 127 Yards Lost Rushing 20 NET YARDS PASSING 180 Completions-Attempts-Int 22-46-4 Average Per Completion 3.9 Average Per Completion 8.2 Passing Touchdowns 0 TOTAL OFFENSE YARDS 287 Total offense plays 79 Average Gain Per Play 3.6 Fumbles: Number-Lost 1-0 Penalties: Number-Lost 1-0 Penalties: Number-Lost 1-5 PUNTS-YARDS 5-252 Average Yards Per Punt 50.4 Net Yards Per Punt 50.4 Net Yards Per Punt 50.4 Inside 20 2 So-4 Yards 3 Fair catch 2 KICKOFF-YARDS 5-325 Average Yards Per Kickoff 65.0 Net Yards Per Kickoff 60.0	9
Rushing Attempts 33 Average Per Rush 3.2 Rushing Touchdowns 2 Yards Gained Rushing 127 Yards Dar Rushing 20 NET YARDS PASSING 180 Completions-Attempts-Int 22-46-4 Average Per Attempt 3.9 Average Per Completion 8.2 Passing Touchdowns 0 TOTAL OFFENSE YARDS 287 Total offense plays 79 Average Gain Per Play 3.6 Fumbles: Number-Lost 1-0 Fumbles: Number-Yards 10-59 PUNTS-YARDS 5-252 Average Yards Per Punt 51.4 Inside 20 2 50+ Yards 3 50+ Yards 3 50+ Yards 3 70uchbacks 0 Fair catch 2 KICKOFF-YARDS 5-325 Average Yards Per Kickoff 65.0 Net Yards Per Kickoff 65.0 Net Yards Per Kickoff 0 Punt retu	1
Average Per Rush 3.2 Rushing Touchdowns 2 Yards Gained Rushing 127 Yards Lost Rushing 20 NET YARDS PASSING 180 Completions-Attempts-Int 22-46-4 Average Per Attempt 3.9 Average Per Completion 8.2 Passing Touchdowns 0 TOTAL OFFENSE YARDS 287 Total offense plays 79 Average Gain Per Play 3.6 Fumbles: Number-Lost 1-0 Penalties: Number-Yards 10-59 PUNTS-YARDS 5-252 Average Yards Per Punt 50.4 Net Yards Per Punt 51.4 Inside 20 2 50+ Yards 3 Touchbacks 0 Fair catch 2 KICKOFF-YARDS 5-325 Average Yards Per Kickoff 65.0 Net Yards Per Kickoff 65.0 Net Yards Per Kickoff 65.0 Net Yards Per Kickoff 0 7eair Catch Yards 0	110
Rushing Touchdowns 2 Yards Cained Rushing 20 NET YARDS PASSING 180 Completions-Attempts-Int 22-46-4 Average Per Attempt 3.9 Average Per Completion 8.2 Passing Touchdowns 0 TOTAL OFFENSE YARDS 287 Total offense plays 79 Average Gain Per Play 3.6 Fumbles: Number-Lost 1-0 Penalties: Number-Yards 10-59 PUNTS-YARDS 5-252 Average Yards Per Punt 50.4 Net Yards Per Punt 51.4 Inside 20 2 50+ Yards 3 Touchbacks 0 Fair catch 2 KICKOFF-YARDS 5-325 Average Yards Per Kickoff 65.0 Net Yards Per Kickoff 40 Touchbacks 5 Fair Catch Yards 0 Punt returns: Number-Yds-TD 1-1-0 Average Per Return 0.0 Kickoff returns: Number-Yds-TD 0-0-0	45
Yards Gained Rushing 20 NET YARDS PASSING 180 Completions-Attempts-int 22.46-4 Average Per Attempt 3.9 Average Per Completion 8.2 Passing Touchdowns 0 TOTAL OFFENSE YARDS 287 Total offense plays 79 Average Gain Per Play 3.6 Fumbles: Number-Lost 10-9 Penalties: Number-Yards 10-59 PUNTS-YARDS 5-252 Average Yards Per Punt 50.4 Net Yards Per Punt 51.4 Inside 20 2 50+ Yards 3 10uchbacks 0 Fair catch 2 KICKOFF-YARDS 5-325 Average Yards Per Kickoff 65.0 Net Yards Per Kickoff 40 Touchbacks 5 Fair catch Yards 0 Net Yards Per Kickoff 40 Touchbacks 5 Fair Catch Yards 0 Net Yards Per Kickoff 0 Net	2.4
Yards Lost Rushing 20 NET YARDS PASSING 180 Completions-Attempts-Int 22-46-4 Average Per Attempt 3.9 Average Per Completion 8.2 Passing Touchdowns 0 TOTAL OFFENSE YARDS 287 Total offense plays 79 Average Gain Per Play 3.6 Fumbles: Number-Lost 1-0 Penalities: Number-Yards 10-59 PUNTS-YARDS 5-252 Average Yards Per Punt 50.4 Net Yards Per Punt 51.4 Inside 20 2 50+ Yards 3 Touchbacks 0 Fair catch 2 KICKOFF-YARDS 5-325 Average Yards Per Kickoff 65.0 Net Yards Per Kickoff 65.0 Net Yards Per Kickoff 40 Touchbacks 5 Fair Catch Yards 0 Punt returns: Number-Yads-TD 1-1-0 Average Per Return 0.0 Kickoff returns: Number-Yds-TD 0-0 <td>0</td>	0
NET YARDS PASSING 180 Completions-Attempts-Int 22-46-4 Average Per Attempt 3.9 Average Per Completion 8.2 Passing Touchdowns 0 TOTAL OFFENSE YARDS 287 Total offense plays 79 Average Gain Per Play 3.6 Fumbles: Number-Lost 1-0 Penalties: Number-Yards 10-59 PUNTS-YARDS 5-252 Average Yards Per Punt 50.4 Net Yards Per Punt 50.4 Inside 20 2 50+ Yards 3 Touchbacks 0 Fair catch 2 KICKOFF-YARDS 5-325 Average Yards Per Kickoff 65.0 Net Yards Per Kickoff 66.0 Net Yards Per Kickoff 40 Touchbacks 5 Fair Catch Yards 0 Punt returns: Number-Yards-TD 1-1-0 Average Per Return 0 Kickoff returns: Number-Yds-TD 0-0 Fumble Returns: Number-Yds-TD	156
Completions-Attempts-Int 22-46-4 Average Per Attempt 3.9 Average Per Completion 8.2 Passing Touchdowns 0 TOTAL OFFENSE YARDS 287 Total offense plays 79 Average Gain Per Play 3.6 Fumbles: Number-Lost 10-0 Penalties: Number-Yards 10-59 PUNTS-YARDS 5-252 Average Yards Per Punt 50.4 Net Yards Per Punt 51.4 Inside 20 2 50+ Yards 3 Touchbacks 0 Fair catch 2 KICKOFF-YARDS 5-325 Average Yards Per Kickoff 65.0 Net Yards Per Kickoff 40 Touchbacks 5 Fair Catch Yards 0 Punt returns: Number-Yards-TD 1-1-0 Average Per Return 1.0 Kickoff returns: Number-Yds-TD 0-0 Miscellaneous Yards 0 Possession Time 24-0 1st Quarter 05:02 </td <td>46</td>	46
Average Per Completion 8.2 Passing Touchdowns 0 TOTAL OFFENSE YARDS 287 Total offense plays 79 Average Gain Per Play 3.6 Fumbles: Number-Lost 1-0 Penalties: Number-Yards 10-59 PUNTS-YARDS 5-252 Average Yards Per Punt 51.4 Inside 20 2 50+ Yards 3 Touchbacks 0 Fair catch 2 KICKOFF-YARDS 5-325 Average Yards Per Kickoff 65.0 Net Yards Per Kickoff 65.0 Net Yards Per Kickoff 65.0 Net Yards Per Kickoff 40 Touchbacks 5 Fair Catch Yards 0 Punt returns: Number-Yards-TD 1-1-0 Average Per Return 1.0 Kickoff returns: Number-Yds-TD 0-0 Average Per Returns: Number-Yds-TD 0-0 Miscellaneous Yards 0 Opssession Time 24.07 1st Quarter 06:22	195
Average Per Completion 8.2 Passing Touchdowns 0 TOTAL OFFENSE YARDS 287 Total offense plays 79 Average Gain Per Play 3.6 Fumbles: Number-Lost 1-0 Penalties: Number-Vards 10-59 PUNTS-YARDS 5-252 Average Yards Per Punt 51.4 Inside 20 2 50+ Yards 3 Touchbacks 0 Fair catch 2 KICKOFF-YARDS 5-325 Average Yards Per Kickoff 65.0 Net Yards Per Kickoff 65.0 Net Yards Per Kickoff 40 Touchbacks 5 Fair Catch Yards 0 Punt returns: Number-Yards-TD 1-1-0 Average Per Return 1.0 Kickoff returns: Number-Yds-TD 0-0-0 Average Per Return 0.0 Interceptions: Number-Yds-TD 0-0-0 Miscellaneous Yards 0 O 0 Possession Time 24.07	17-31-1
Average Per Completion 8.2 Passing Touchdowns 0 TOTAL OFFENSE YARDS 287 Total offense plays 79 Average Gain Per Play 3.6 Fumbles: Number-Lost 1-0 Penalties: Number-Yards 10-59 PUNTS-YARDS 5-252 Average Yards Per Punt 50.4 Net Yards Per Punt 51.4 Inside 20 2 50+ Yards 3 Touchbacks 0 Fair catch 2 KICKOFF-YARDS 5-325 Average Yards Per Kickoff 65.0 Net Yards Per Kickoff 65.0 Net Yards Per Kickoff 40 Touchbacks 5 Fair Catch Yards 0 Punt returns: Number-Yards-TD 1-1-0 Average Per Return 0.0 Kickoff returns: Number-Yds-TD 0-0 Average Per Return 0.0 Interceptions: Number-Yds-TD 0-0 Miscellaneous Yards 0 O 0 <t< td=""><td>6.3</td></t<>	6.3
Passing Touchdowns 0 TOTAL OFFENSE YARDS 287 Total offense plays 79 Average Gain Per Play 3.6 Fumbles: Number-Lost 1-0 Penalties: Number-Yards 10-59 PUNTS-YARDS 5-252 Average Yards Per Punt 50-4 Net Yards Per Punt 51-4 Inside 20 2 50+ Yards 3 Touchbacks 0 Fair catch 2 KICKOFF-YARDS 5-325 Average Yards Per Kickoff 40 Net Yards Per Kickoff 40 Net Yards Per Kickoff 40 Touchbacks 5 Fair Catch Yards 0 Punt returns: Number-Yards-TD 1-1-0 Average Per Return 0 Average Per Return 0.0 Interceptions: Number-Yds-TD 0-0 Average Per Return 0 Miscellaneous Yards 0 Possession Time 24-07 1st Quarter 06-22	11.5
TOTAL OFFENSE YARDS 287 Total offense plays 79 Average Gain Per Play 3.6 Fumbles: Number-Lost 1-0 Penalties: Number-Yards 10-59 PUNTS-YARDS 5-252 Average Yards Per Punt 51.4 Inside 20 2 50+ Yards 3 Touchbacks 0 Fair catch 2 KICKOFF-YARDS 5325 Average Yards Per Kickoff 40 Yourd Yards Per Kickoff 65.0 Net Yards Per Kickoff 40 Touchbacks 5 Fair Catch Yards 1-1 Veverage Per Return 1.0 Kickoff returns: Number-Yards-TD 1-1 Average Per Return 0.0 Interceptions: Number-Yds-TD 1-2 Improved Futures: Number-Yds-TD 0-0-0 Miscellaneous Yards 0 Possession Time 24.07 1st Quarter 05:52 4th Quarter 06:52 2nd Quarter 06:52	2
Average Gain Per Play 3.6 Fumbles: Number-Lost 1-0 Penalties: Number-Yards 10-59 PUNTS-YARDS 5-252 Average Yards Per Punt 50.4 Net Yards Per Punt 51.4 Inside 20 2 50-4 Yards 3 Touchbacks 0 Fair catch 2 KICKOFF-YARDS 5-325 Average Yards Per Kickoff 40 Net Yards Per Kickoff 40 Touchbacks 5 Fair Catch Yards 0 Punt returns: Number-Yards-TD 1-1-0 Average Per Return 1.0 Kickoff returns: Number-Yds-TD 0-0 Average Per Return 0 Interceptions: Number-Yds-TD 0-0 Miscellaneous Yards 0 Possession Time 24.07 1st Quarter 05.08 3rd Quarter 05.52 4th Quarter 06.45 Third-Down Conversions 5-16 Fourth-Down Conversions 2-4	305
Average Gain Per Play 3.6 Fumbles: Number-Lost 1-0 Penalties: Number-Yards 10-59 PUNTS-YARDS 5-252 Average Yards Per Punt 50.4 Net Yards Per Punt 51.4 Inside 20 2 50+ Yards 3 Touchbacks 0 Fair catch 2 KICKOFF-YARDS 5-325 Average Yards Per Kickoff 40 Net Yards Per Kickoff 40 Touchbacks 5 Fair Catch Yards 0 Punt returns: Number-Yards-TD 1-1-0 Average Per Return 1.0 Kickoff returns: Number-Yds-TD 0-0 Average Per Return 0.0 Interceptions: Number-Yds-TD 0-0 Miscellaneous Yards 0 Possession Time 24.07 1st Quarter 05.08 3rd Quarter 05.52 4th Quarter 06.45 Third-Down Conversions 5-16 Fourth-Down Conversions 2-4	76
Fumbles: Number-Lost 1-0 Penalties: Number-Yards 10-59 PUNTS-YARDS 5-252 Average Yards Per Punt 50.4 Net Yards Per Punt 51.4 Inside 20 2 50+ Yards 3 Touchbacks 0 Fair catch 2 KICKOFF-YARDS 5325 Average Yards Per Kickoff 40 Touchbacks 5 Fair Catch Yards 0 Punt returns: Number-Yards-TD 1-1-0 Average Per Return 1.0 Kickoff returns: Number-Yds-TD 0-0 Average Per Return 0.0 Interceptions: Number-Yds-TD 1-2-0 Fumble Returns: Number-Yds-TD 0-0 Miscellaneous Yards 0 Possession Time 24-07 1st Quarter 05:08 3rd Quarter 05:52 4th Quarter 06:45 Third-Down Conversions 5-16 Fourth-Down Conversions 6-4 Feld-Zone Scores-Chances 4-4	4.0
Penalties: Number-Yards 10-59 PUNTS-YARDS 5-252 Average Yards Per Punt 50.4 Net Yards Per Punt 51.4 Inside 20 2 50+ Yards 3 Touchbacks 0 Fair catch 2 KICKOFF-YARDS 5-325 Average Yards Per Kickoff 40 Net Yards Per Kickoff 40 Touchbacks 5 Fair Catch Yards 0 Punt returns: Number-Yards-TD 1-1-0 Average Per Return 1.0 Kickoff returns: Number-Yds-TD 0-0 Average Per Return 0.0 Interceptions: Number-Yds-TD 1-2-0 Fumble Returns: Number-Yds-TD 0-0 Miscellaneous Yards 0 Possession Time 24.07 1st Quarter 05:08 3rd Quarter 05:08 3rd Quarter 05:08 4th Quarter 06:45 Third-Down Conversions 5-16 Fourth-Down Conversions 9-3	0-0
PUNTS-YARDS 5-252 Average Yards Per Punt 50.4 Net Yards Per Punt 51.4 Inside 20 2 50+ Yards 3 Touchbacks 0 Fair catch 2 KICKOFF-YARDS 5-325 Average Yards Per Kickoff 65.0 Net Yards Per Kickoff 40 Touchbacks 5 Fair Catch Yards 0 Punt returns: Number-Yards-TD 1-1-0 Average Per Return 0.0 Kickoff returns: Number-Yds-TD 0-0 Average Per Return 0.0 Interceptions: Number-Yds-TD 1-2-0 Fumble Returns: Number-Yds-TD 0-0 Possession Time 24:07 1st Quarter 06:22 2nd Quarter 05:08 3rd Quarter 05:52 4th Quarter 06:45 Third-Down Conversions 5-16 Fourth-Down Conversions 5-16 Fourth-Down Conversions 24 Red-Zone Scores-Chances 4-4	4-42
Average Yards Per Punt 50.4 Net Yards Per Punt 51.4 Inside 20 2 50+ Yards 3 Touchbacks 0 Fair catch 2 KICKOFF-YARDS 5-325 Average Yards Per Kickoff 40 Touchbacks 5 Fair Catch Yards 0 Punt returns: Number-Yards-TD 1-1-0 Average Per Return 1.0 Kickoff returns: Number-Yds-TD 0-0 Average Per Returns: Number-Yds-TD 0-0 Interceptions: Number-Yds-TD 0-0 Miscellaneous Yards 0 Possession Time 24:07 1st Quarter 06:22 2nd Quarter 05:08 3rd Quarter 05:08 3rd Quarter 05:08 3rd Quarter 06:45 Third-Down Conversions 5-16 Fourth-Down Conversions 0-3 Red-Zone Scores-Chances 4-4 Touchdowns 2-4 Field goals 2-4	9-398
Net Yards Per Punt 51.4 Inside 20 2 50+ Yards 3 Touchbacks 0 Fair catch 2 KICKOFF-YARDS 5-325 Average Yards Per Kickoff 40 Net Yards Per Kickoff 40 Touchbacks 5 Fair Catch Yards 0 Punt returns: Number-Yards-TD 1-1-0 Average Per Return 0.0 Kickoff returns: Number-Yds-TD 0-0-0 Average Per Return 0.0 Interceptions: Number-Yds-TD 0-0-0 Miscellaneous Yards 0 Possession Time 24:07 1st Quarter 06:22 2nd Quarter 05:08 3rd Quarter 06:22 4th Quarter 06:45 Third-Down Conversions 5-16 Fourth-Down Conversions 5-16 Fourth-Down Conversions 2-4 Field goals 2-4	44.2
Inside 20 2 50+ Yards 3 Touchbacks 0 Fair catch 2 KICKOFF-YARDS 5-325 Average Yards Per Kickoff 65.0 Net Yards Per Kickoff 40 Touchbacks 5 Fair Catch Yards 0 Punt returns: Number-Yards-TD 1-1-0 Average Per Return 0.0 Kickoff returns: Number-Yds-TD 0-0 Average Per Return 0.0 Interceptions: Number-Yds-TD 0-0 Miscellaneous Yards 0 Possession Time 24:07 1st Quarter 06:22 2nd Quarter 05:08 3rd Quarter 06:45 4th Quarter 06:45 Third-Down Conversions 5-16 Fourth-Down Conversions 5-16 Fourth-Down Conversions 2-4 Field goals 2-4	41.9
50+ Yards 3 Touchbacks 0 Fair catch 2 KICKOFF-YARDS 5-325 Average Yards Per Kickoff 65.0 Net Yards Per Kickoff 40 Touchbacks 5 Fair Catch Yards 0 Punt returns: Number-Yards-TD 1-1-0 Average Per Return 0.0 Kickoff returns: Number-Yds-TD 0-0-0 Average Per Return 0.0 Interceptions: Number-Yds-TD 1-2-0 Fumble Returns: Number-Yds-TD 0-0-0 Miscellaneous Yards 0 Possession Time 24:07 1st Quarter 06:22 2nd Quarter 05:08 3rd Quarter 05:52 4th Quarter 06:45 Third-Down Conversions 5-16 Fourth-Down Conversions 0-3 Red-Zone Scores-Chances 4-4 Touchdowns 2-4 Field goals 2-4	6
Touchbacks 0 Fair catch 2 KICKOFF-YARDS 5-325 Average Yards Per Kickoff 65.0 Net Yards Per Kickoff 40 Touchbacks 5 Fair Catch Yards 0 Punt returns: Number-Yards-TD 1-1-0 Average Per Return 0.0 Kickoff returns: Number-Yds-TD 0-0-0 Average Per Return 0.0 Interceptions: Number-Yds-TD 1-2-0 Fumble Returns: Number-Yds-TD 0 Miscellaneous Yards 0 Possession Time 24:07 1st Quarter 06:22 2nd Quarter 05:08 3rd Quarter 05:52 4th Quarter 06:45 Third-Down Conversions 5-16 Fourth-Down Conversions 5-16 Fourth-Down Conversions 4-4 Touchdowns 2-4 Field goals 2-4	1
Fair catch 2 KICKOFF-YARDS 5-325 Average Yards Per Kickoff 65.0 Net Yards Per Kickoff 40 Touchbacks 5 Fair Catch Yards 0 Punt returns: Number-Yards-TD 1-1-0 Average Per Return 0.0 Kickoff returns: Number-Yds-TD 0-0-0 Average Per Return 0.0 Interceptions: Number-Yds-TD 1-2-0 Fumble Returns: Number-Yds-TD 0 Miscellaneous Yards 0 Possession Time 24:07 1st Quarter 05:08 3rd Quarter 05:08 4th Quarter 05:52 4th Quarter 06:45 Third-Down Conversions 5-16 Fourth-Down Conversions 0-3 Red-Zone Scores-Chances 4-4 Touchdowns 2-4 Field goals 2-4	1
KICKOFF-YARDS 5-325 Average Yards Per Kickoff 65.0 Net Yards Per Kickoff 40 Touchbacks 5 Fair Catch Yards 0 Punt returns: Number-Yards-TD 1-1-0 Average Per Return 1.0 Kickoff returns: Number-Yds-TD 0-0-0 Average Per Return 0.0 Interceptions: Number-Yds-TD 0-0-0 Fumble Returns: Number-Yds-TD 0-0-0 Miscellaneous Yards 0 Possession Time 24:07 1st Quarter 06:22 2nd Quarter 05:08 3rd Quarter 05:52 4th Quarter 06:45 Third-Down Conversions 5-16 Fourth-Down Conversions 0-3 Red-Zone Scores-Chances 4-4 Touchdowns 2-4 Field goals 2-4	4
Average Yards Per Kickoff 40 Net Yards Per Kickoff 40 Touchbacks 5 Fair Catch Yards 0 Punt returns: Number-Yards-TD 1-1-0 Average Per Return 1.0 Kickoff returns: Number-Yds-TD 0-0-0 Average Per Return 0.0 Interceptions: Number-Yds-TD 1-2-0 Fumble Returns: Number-Yds-TD 0 Miscellaneous Yards 0 Possession Time 24:07 1st Quarter 06:22 2nd Quarter 05:08 3rd Quarter 05:52 4th Quarter 06:45 Third-Down Conversions 5-16 Fourth-Down Conversions 0-3 Red-Zone Scores-Chances 4-4 Touchdowns 2-4 Field goals 2-4	6-383
Net Yards Per Kickoff 40 Touchbacks 5 Fair Catch Yards 0 Punt returns: Number-Yards-TD 1-1-0 Average Per Return 1.0 Kickoff returns: Number-Yds-TD 0-0-0 Average Per Return 0.0 Interceptions: Number-Yds-TD 12-0 Fumble Returns: Number-Yds-TD 0-0-0 Miscellaneous Yards 0 Possession Time 24:07 1st Quarter 06:22 2nd Quarter 05:08 3rd Quarter 05:52 4th Quarter 06:45 Third-Down Conversions 5-16 Fourth-Down Conversions 0-3 Red-Zone Scores-Chances 4-4 Touchdowns 2-4 Field goals 2-4	63.8
Touchbacks 5 Fair Catch Yards 0 Punt returns: Number-Yards-TD 1-1-0 Average Per Return 1.0 Kickoff returns: Number-Yds-TD 0-0-0 Average Per Return 0.0 Interceptions: Number-Yds-TD 12-0 Fumble Returns: Number-Yds-TD 0-0-0 Miscellaneous Yards 0 Possession Time 24:07 1st Quarter 06:22 2nd Quarter 05:08 3rd Quarter 05:52 4th Quarter 06:45 Third-Down Conversions 5-16 Fourth-Down Conversions 0-3 Red-Zone Scores-Chances 4-4 Touchdowns 2-4 Field goals 2-4	40
Fair Catch Yards 0 Punt returns: Number-Yards-TD 1-1-0 Average Per Return 1.0 Kickoff returns: Number-Yds-TD 0-0-0 Average Per Return 0.0 Interceptions: Number-Yds-TD 1-2-0 Fumble Returns: Number-Yds-TD 0-0-0 Miscellaneous Yards 0 Possession Time 24:07 1st Quarter 06:22 2nd Quarter 05:08 3rd Quarter 05:52 4th Quarter 06:45 Third-Down Conversions 5-16 Fourth-Down Conversions 0-3 Red-Zone Scores-Chances 4-4 Touchdowns 2-4 Field goals 2-4	4
Punt returns: Number-Yards-TD 1-1-0 Average Per Return 1.0 Kickoff returns: Number-Yds-TD 0-0-0 Average Per Return 0.0 Interceptions: Number-Yds-TD 12-0 Fumble Returns: Number-Yds-TD 0-0-0 Miscellaneous Yards 0 Possession Time 24:07 1st Quarter 06:22 2nd Quarter 05:08 3rd Quarter 05:52 4th Quarter 06:45 Third-Down Conversions 5-16 Fourth-Down Conversions 0-3 Red-Zone Scores-Chances 4-4 Touchdowns 2-4 Field goals 2-4	43
Average Per Return 1.0 Kickoff returns: Number-Yds-TD 0-0-0 Average Per Return 0.0 Interceptions: Number-Yds-TD 12-0 Fumble Returns: Number-Yds-TD 0-0-0 Miscellaneous Yards 0 Possession Time 24:07 1st Quarter 06:22 2nd Quarter 05:08 3rd Quarter 05:52 4th Quarter 06:45 Third-Down Conversions 5-16 Fourth-Down Conversions 0-3 Red-Zone Scores-Chances 4-4 Touchdowns 2-4 Field goals 2-4	2-2-0
Kickoff returns: Number-Yds-TD 0-0-0 Average Per Return 0.0 Interceptions: Number-Yds-TD 12-0 Fumble Returns: Number-Yds-TD 0-0-0 Miscellaneous Yards 0 Possession Time 24:07 1st Quarter 06:22 2nd Quarter 05:08 3rd Quarter 05:52 4th Quarter 06:45 Third-Down Conversions 5-16 Fourth-Down Conversions 0-3 Red-Zone Scores-Chances 4-4 Touchdowns 2-4 Field goals 2-4	1.0
Average Per Return 0.0 Interceptions: Number-Yds-TD 12-0 Fumble Returns: Number-Yds-TD 0-0-0 Miscellaneous Yards 0 Possession Time 24:07 1st Quarter 06:22 2nd Quarter 05:08 3rd Quarter 05:52 4th Quarter 06:45 Third-Down Conversions 5-16 Fourth-Down Conversions 0-3 Red-Zone Scores-Chances 4-4 Touchdowns 2-4 Field goals 2-4	0-0-0
Interceptions: Number-Yds-TD 12-0 Fumble Returns: Number-Yds-TD 0-0-0 Miscellaneous Yards 0 Possession Time 24:07 1st Quarter 06:22 2nd Quarter 05:08 3rd Quarter 05:52 4th Quarter 06:45 Third-Down Conversions 5-16 Fourth-Down Conversions 0-3 Red-Zone Scores-Chances 4-4 Touchdowns 2-4 Field goals 2-4	0.0
Fumble Returns: Number-Yds-TD 0-0-0 Miscellaneous Yards 0 Possession Time 24:07 1st Quarter 06:22 2nd Quarter 05:08 3rd Quarter 05:52 4th Quarter 06:45 Third-Down Conversions 5-16 Fourth-Down Conversions 0-3 Red-Zone Scores-Chances 4-4 Touchdowns 2-4 Field goals 2-4	4-0-0
Miscellaneous Yards 0 Possession Time 24:07 1st Quarter 06:22 2nd Quarter 05:08 3rd Quarter 05:52 4th Quarter 06:45 Third-Down Conversions 5-16 Fourth-Down Conversions 0-3 Red-Zone Scores-Chances 4-4 Touchdowns 2-4 Field goals 2-4	0-0-0
Possession Time 24:07 1st Quarter 06:22 2nd Quarter 05:08 3rd Quarter 05:52 4th Quarter 06:45 Third-Down Conversions 5-16 Fourth-Down Conversions 0-3 Red-Zone Scores-Chances 4-4 Touchdowns 2-4 Field goals 2-4	0
1st Quarter 06:22 2nd Quarter 05:08 3rd Quarter 05:52 4th Quarter 06:45 Third-Down Conversions 5-16 Fourth-Down Conversions 0-3 Red-Zone Scores-Chances 4-4 Touchdowns 2-4 Field goals 2-4	35:53
2nd Quarter 05:08 3rd Quarter 05:52 4th Quarter 06:45 Third-Down Conversions 5-16 Fourth-Down Conversions 0-3 Red-Zone Scores-Chances 4-4 Touchdowns 2-4 Field goals 2-4	08:38
3rd Quarter 05:52 4th Quarter 06:45 Third-Down Conversions 5-16 Fourth-Down Conversions 0-3 Red-Zone Scores-Chances 4-4 Touchdowns 2-4 Field goals 2-4	
4th Quarter 06:45 Third-Down Conversions 5-16 Fourth-Down Conversions 0-3 Red-Zone Scores-Chances 4-4 Touchdowns 2-4 Field goals 2-4	09:52
Third-Down Conversions 5-16 Fourth-Down Conversions 0-3 Red-Zone Scores-Chances 4-4 Touchdowns 2-4 Field goals 5-16	09:08
Fourth-Down Conversions 0-3 Red-Zone Scores-Chances 4-4 Touchdowns 2-4 Field goals 2-4	08:15 7.10
Red-Zone Scores-Chances4-4Touchdowns2-4Field goals2-4	7-19
Touchdowns 2-4 Field goals 2-4	0-0
Field goals 2-4	3-4
•	1-4
E DOMO PAR NUMBER VERGE	2-4
Sacks By: Number-Yards 3-19	1-11
PAT Kicks 2-2	2-2
Field Goals 2-2 Points off Turnover 7	3-3 3



FULL GAME

PENN ST.

RUSHING	No.	Gain	Loss	Net	TD	Lg	Avg
Sean Clifford	3	36	0	36	1	22	12.0
Keyvone Lee	10	30	0	30	0	6	3.0
Ta'Quan Roberson	10	42	15	27	0	10	2.7
Noah Cain	8	18	3	15	1	3	1.9
Devyn Ford	1	1	0	1	0	1	1.0
TEAM	1	0	2	-2	0	0	-2.0
Totals:	33	127	20	107	2	22	3.2

PASSING			C-A	I	Yds	TD	Lo	ong	Sack
Sean Clifford			15-25-2		146	0	,	30	0
Ta'Quan Roberson			7-21	-2	34	0		12	1
	Tot	als:	22-4	6-4	180	0		30	1
RECEIVING			TAR	No.	Yard	s Y	AC	TD	Long
Jahan Dotson			17	8	48	;	39	0	12
KeAndre Lambert-Smith			7	5	61	2	21	0	30
Parker Washington			5	3	26		5	0	16
Cam Sullivan-Brown			5	2	16		4	0	12
Brenton Strange			7	1	15		15	0	15
Noah Cain			2	1	9		10	0	9
Devyn Ford			1	1	3		2	0	3
Keyvone Lee			1	1	2		0	0	2
Theo Johnson			1	0	0		0	0	0
	Tot	als:	46	22	180	, ,	96	0	30
PUNTING			No.	Yds	Avg	Lo	ng	In20	тв
Jordan Stout			5	252	50.4	. 5	8	2	0
	Tot	als:	5	252	50.4	. 5	8	2	0
RETURNS		Pun	t		Kicko	ff		Inter	cept
	No	Yds	Lg	No	Yds	Lg	No	Yo	ls Lg
Jahan Dotson	1	1	1	0	0	0	0	C	0
Jaquan Brisker	0	0	0	0	0	0	1	-2	2 0
Totals:	1	1	1	0	0	0	1	-2	2 0

FIELD GOALS	Qtr	Time	Dist	Result
Jordan Stout	2nd	12:31	32	GOOD
Jordan Stout	3rd	06:40	44	GOOD

KICKOFFS	No.	Yard	s	Avg	ТВ	ОВ
Jordan Stout	5	325		65.0	5	0
ALL-PURPOSE	Rush	Rcv	KR	PR	IR	Total
KeAndre Lambert-Smith	0	61	0	0	0	61
Jahan Dotson	0	48	0	1	0	49
Sean Clifford	36	0	0	0	0	36
Keyvone Lee	30	2	0	0	0	32

FUMBLES

Penn St. - Ta'Quan Roberson 1-0

Iowa - None

IOWA

RUSHING		No.	Gain	Loss	Net	TD	Lg	Avg
Tyler Goodson		25	103	15	88	0	20	3.5
Ivory Kelly-Martin		5	15	0	15	0	7	3.0
Charlie Jones		2	14	0	14	0	7	7.0
Monte Pottebaum		1	8	0	8	0	8	8.0
Tyrone Tracy Jr.		1	3	0	3	0	3	3.0
TEAM		3	0	8	-8	0	0	-2.7
Spencer Petras		8	13	23	-10	0	4	-1.2
	Totals:	45	156	46	110	0	20	2.4
PASSING		C	-A-I	Yds	TD	Lon	ıg :	Sack
Spencer Petras			-31-1	195	2	44		3
	Totals:	17	-31-1	195	2	44		3

RECEIVING			TAR	No.	Yards	Y	AC	TD	Long
Nico Ragaini			7	4	73	3	4	1	44
Charlie Jones			4	3	13	1	1	1	9
Keagan Johnson			2	2	45	3	6	0	42
Luke Lachey			3	2	25	8	3	0	14
Tyler Goodson			4	2	16	1	1	0	8
Arland Bruce IV			3	2	11	1	1	0	11
Sam LaPorta			3	1	8	()	0	8
Tyrone Tracy Jr.			4	1	4	-	1	0	4
Ivory Kelly-Martin			1	0	0	()	0	0
	Tot	als:	31	17	195	11	12	2	44
PUNTING			No.	Yds	Avg	Lo	ng	In20) TB
Tory Taylor			9	398	44.2	5	3	6	1
	Totals:		9	398	44.2	5	53 6		1
RETURNS	t	ı	Kickoff			Inter	cept		
	No	Yds	s Lg	No	Yds	Lg	No	Yd	ls Lg
Charlie Jones	2	2	2	0	0	0	0	0	0
Jestin Jacobs	0	0	0	0	0	0	1	0	0
Jack Koerner	0	0	0	0	0	0	1	0	0
Riley Moss	0	0	0	0	0	0	1	0	0
Matt Hankins	0	0	0	0	0	0	1	0	0
Totals:	2	2	2	0	0	0	4	0	0
FIELD GOALS			Qtr	Т	ime	Di	st	Re	esult
Caleb Shudak			1st	1	1:08	34	4	G	OOD
Caleb Shudak			3rd	0	1:36	48	3		OOD
Caleb Shudak			4th	0	8:08	36	6	G	OOD
KICKOFFS			No.	Ya	rds	Avg		ТВ	ОВ
Caleb Shudak			6	3	83	63.8	3	4	0
ALL-PURPOSE			Rush	Rc	v KR	P	R	IR	Total
Tyler Goodson			88	16	0	C)	0	104
Nico Ragaini			0	73	3 0	C)	0	73
Keagan Johnson			0	45	5 0	C)	0	45
Charlie Jones			14	13	0	2	2	0	29



FULL GAME **PENN ST**.

Name Solo Ast Total Sacks-Yds TFL-Yds FF FR-Yds Int-Yds BrUp **Blks** QBH 8 6 14 0 0 0 13 Ellis Brooks 0.0-0 0.0-0 0 0-0 0-0 Jaquan Brisker 7 2 9 0.0-0 0.5-0 0 0-0 1--2 0 0 1 17 Arnold Ebiketie 5 4 9 1.0-9 3.5-15 0 0-0 0 0 0 0-0 5 0 5 0.0-0 0 0-0 0 0 16 Ji'Ayir Brown 0.0-0 0-0 0 Jesse Luketa 4 1 5 0.0-0 2.5-6 0 0-0 0-0 0 0 2 12 Brandon Smith 3 2 5 0.0-0 0.0-0 0 0-0 0-0 0 0 0 23 Curtis Jacobs 3 1 4 1.0-2 2.0-4 0 0-0 0-0 0 0 1 9 Joey Porter Jr. 3 0 3 0.0-0 0.0-0 0 0-0 0-0 0 0 5 Tariq Castro-Fields 2 1 3 0.0-0 0.0-0 0 0-0 0-0 0 2 2 46 Nick Tarburton 0 0.0-0 0.0-0 0 0-0 0-0 0 0 1 25 Daequan Hardy 2 0 2 1.0-8 2.0-12 0 0-0 0-0 0 0 0 2 1 1 0.0-0 0 0-0 0 0 54 Derrick Tangelo 0.5-1 0-0 0 1 0 1 0 0-0 0-0 0 0 91 Dvon Ellies 0.0-0 0.0-0 1 0 1 0 0-0 0 0 0 14 A.J. Lytton 0.0-0 0.0-0 0-0 0 0 0 0.0-0 0 0 0 0 Jonathan Sutherland 0.0-0 0-0 0-0 1 0 0 99 Coziah Izzard 0 0.0-0 0.0-0 0 0-0 0-0 0 0 1 Totals 47 18 65 3.0-19 11.0-38 0 0-0 1--2 3 0 6

IOWA

# Name	Solo	Ast	Total	Sacks-Yds	TFL-Yds	FF	FR-Yds	Int-Yds	BrUp	Blks	QBH
31 Jack Campbell	7	2	9	0.0-0	0.0-0	0	0-0	0-0	0	0	1
28 Jack Koerner	4	3	7	0.0-0	0.0-0	0	0-0	1-0	0	0	0
85 Logan Lee	3	4	7	0.0-0	0.5-1	0	0-0	0-0	0	0	0
8 Matt Hankins	3	2	5	0.0-0	0.0-0	0	0-0	1-0	0	0	0
44 Seth Benson	3	2	5	0.0-0	0.0-0	0	0-0	0-0	0	0	2
4 Dane Belton	2	3	5	0.0-0	0.5-2	0	0-0	0-0	0	0	2
97 Zach VanValkenburg	1	4	5	0.0-0	0.0-0	0	0-0	0-0	0	0	1
13 Joe Evans	2	2	4	0.0-0	0.0-0	0	0-0	0-0	0	0	1
99 Noah Shannon	0	4	4	0.0-0	0.0-0	0	0-0	0-0	0	0	0
26 Kaevon Merriweather	2	1	3	0.0-0	0.0-0	0	0-0	0-0	1	0	0
5 Jestin Jacobs	2	1	3	0.0-0	0.0-0	0	0-0	1-0	0	0	0
94 Yahya Black	1	2	3	0.0-0	0.0-0	0	0-0	0-0	0	0	0
45 Deontae Craig	1	1	2	1.0-11	1.0-11	0	0-0	0-0	0	0	0
92 John Waggoner	0	2	2	0.0-0	0.0-0	0	0-0	0-0	0	0	0
6 Keagan Johnson	1	0	1	0.0-0	0.0-0	0	0-0	0-0	0	0	0
33 Riley Moss	1	0	1	0.0-0	0.0-0	0	0-0	1-0	0	0	0
91 Lukas Van Ness	0	1	1	0.0-0	0.0-0	0	0-0	0-0	0	0	0
10 Arland Bruce IV	0	1	1	0.0-0	0.0-0	0	0-0	0-0	0	0	0
37 Kyler Fisher	0	1	1	0.0-0	0.0-0	0	0-0	0-0	0	0	0
22 Terry Roberts	0	0	0	0.0-0	0.0-0	0	0-0	0-0	1	0	0
Tota	als 33	36	69	1.0-11	2.0-14	0	0-0	4-0	2	0	7



PENN ST.

			Drive Sta	rted		Drive E	Ended	Consu	med
Team	Qtr	Spot	Time	Obtained	Spot	Time	How lost	PI - Yds	TOP
PSU	1st	PSU02	12:39	Punt	PSU02	12:34	Interception	1 - 0	00:05
PSU		PSU25	11:08	Kickoff	IOW00	08:37	*TOUCHDOWN	9 - 75	02:31
PSU		PSU29	07:00	Punt	IOW43	05:33	Interception	6 - 28	01:27
PSU		IOW39	04:44	Interception	IOW00	03:21	*TOUCHDOWN	4 - 39	01:23
PSU		PSU20	00:56	Punt	IOW14	12:31	*FIELD GOAL	14 - 66	03:25
PSU	2nd	PSU25	07:08	Kickoff	PSU09	05:46	Punt	316	01:22
PSU		PSU03	02:11	Punt	PSU08	01:31	Interception	2 - 5	00:40
PSU		PSU12	00:37	Punt	PSU04	00:00	End of half	38	00:37
PSU	3rd	PSU25	15:00	Kickoff	PSU30	13:55	Punt	3 - 5	01:05
PSU		PSU32	09:59	Punt	IOW26	06:40	*FIELD GOAL	11 - 42	03:19
PSU		PSU25	01:36	Kickoff	PSU30	00:08	Punt	3 - 5	01:28
PSU	4th	PSU01	11:58	Punt	PSU04	10:35	Punt	3 - 3	01:23
PSU		PSU25	80:80	Kickoff	PSU06	06:35	Punt	319	01:33
PSU		PSU25	06:26	Kickoff	IOW45	03:39	Downs	8 - 30	02:47
PSU		PSU08	02:38	Punt	PSU08	02:13	Interception	4 - 0	00:25
PSU		PSU08	00:39	Punt	PSU11	00:02	Downs	4 - 3	00:37

Penn St.	Q1	Q2	Q3	Q4	H1	H2	Total
Time of possession	06:22	05:08	05:52	06:45	11:30	12:37	24:07
3rd down conversions	5-6	0-2	0-3	0-5	5-8	0-8	5-16
Average field position	PSU27	PSU13	PSU27	PSU13	PSU22	PSU19	PSU20
4th down conversions	0-0	0-0	0-0	0-3	0-0	0-3	0-3

IOWA

			Drive Sta	rted		Drive I	Ended	Consu	med
Team	Qtr	Spot	Time	Obtained	Spot	Time	How lost	PI - Yds	TOP
IOW	1st	IOW25	15:00	Kickoff	PSU49	12:39	Punt	7 - 26	02:21
IOW		PSU08	12:34	Interception	PSU16	11:08	*FIELD GOAL	48	01:26
IOW		IOW25	08:37	Kickoff	IOW22	07:00	Punt	33	01:37
IOW		IOW20	05:33	Interception	IOW24	04:44	Interception	2 - 4	00:49
IOW		IOW25	03:21	Kickoff	PSU45	00:56	Punt	6 - 30	02:25
IOW	2nd	IOW25	12:31	Kickoff	PSU00	07:08	*TOUCHDOWN	11 - 75	05:23
IOW		IOW36	05:46	Punt	PSU42	02:11	Punt	6 - 22	03:35
IOW		IOW45	01:31	Interception	PSU47	00:37	Punt	3 - 8	00:54
IOW	3rd	IOW07	13:55	Punt	IOW22	09:59	Punt	6 - 15	03:56
IOW		IOW25	06:40	Kickoff	PSU30	01:36	*FIELD GOAL	10 - 45	05:04
IOW		IOW15	80:00	Punt	IOW46	11:58	Punt	7 - 31	03:10
IOW	4th	PSU50	10:35	Punt	PSU18	08:08	*FIELD GOAL	6 - 32	02:27
IOW		PSU44	06:35	Punt	PSU00	06:26	*TOUCHDOWN	1 - 44	00:09
IOW		IOW45	03:39	Downs	IOW48	02:38	Punt	3 - 3	01:01
IOW		PSU40	02:13	Interception	PSU47	00:39	Punt	37	01:34
IOW		PSU11	00:02	Downs	PSU13	00:00	End of half	12	00:02

Iowa	Q1	Q2	Q3	Q4	H1	H2	Total
Time of possession	08:38	09:52	09:08	08:15	18:30	17:23	35:53
3rd down conversions	1-5	3-5	3-6	0-3	4-10	3-9	7-19
Average field position	IOW37	IOW35	IOW16	PSU40	IOW37	IOW43	IOW40
4th down conversions	0-0	0-0	0-0	0-0	0-0	0-0	0-0



			Drive Sta	rted		Drive E	Ended	Consu	med
Team	Qtr	Spot	Time	Obtained	Spot	Time	How lost	PI - Yds	TOP
IOW	1st	IOW25	15:00	Kickoff	PSU49	12:39	Punt	7 - 26	02:21
PSU		PSU02	12:39	Punt	PSU02	12:34	Interception	1 - 0	00:05
IOW		PSU08	12:34	Interception	PSU16	11:08	*FIELD GOAL	48	01:26
PSU		PSU25	11:08	Kickoff	IOW00	08:37	*TOUCHDOWN	9 - 75	02:31
IOW		IOW25	08:37	Kickoff	IOW22	07:00	Punt	33	01:37
PSU		PSU29	07:00	Punt	IOW43	05:33	Interception	6 - 28	01:27
IOW		IOW20	05:33	Interception	IOW24	04:44	Interception	2 - 4	00:49
PSU		IOW39	04:44	Interception	IOW00	03:21	*TOUCHDOWN	4 - 39	01:23
IOW		IOW25	03:21	Kickoff	PSU45	00:56	Punt	6 - 30	02:25
PSU		PSU20	00:56	Punt	IOW14	12:31	*FIELD GOAL	14 - 66	03:25
IOW	2nd	IOW25	12:31	Kickoff	PSU00	07:08	*TOUCHDOWN	11 - 75	05:23
PSU		PSU25	07:08	Kickoff	PSU09	05:46	Punt	316	01:22
IOW		IOW36	05:46	Punt	PSU42	02:11	Punt	6 - 22	03:35
PSU		PSU03	02:11	Punt	PSU08	01:31	Interception	2 - 5	00:40
IOW		IOW45	01:31	Interception	PSU47	00:37	Punt	3 - 8	00:54
PSU		PSU12	00:37	Punt	PSU04	00:00	End of half	38	00:37
PSU	3rd	PSU25	15:00	Kickoff	PSU30	13:55	Punt	3 - 5	01:05
IOW		IOW07	13:55	Punt	IOW22	09:59	Punt	6 - 15	03:56
PSU		PSU32	09:59	Punt	IOW26	06:40	*FIELD GOAL	11 - 42	03:19
IOW		IOW25	06:40	Kickoff	PSU30	01:36	*FIELD GOAL	10 - 45	05:04
PSU		PSU25	01:36	Kickoff	PSU30	00:08	Punt	3 - 5	01:28
IOW		IOW15	80:00	Punt	IOW46	11:58	Punt	7 - 31	03:10
PSU	4th	PSU01	11:58	Punt	PSU04	10:35	Punt	3 - 3	01:23
IOW		PSU50	10:35	Punt	PSU18	08:08	*FIELD GOAL	6 - 32	02:27
PSU		PSU25	80:80	Kickoff	PSU06	06:35	Punt	319	01:33
IOW		PSU44	06:35	Punt	PSU00	06:26	*TOUCHDOWN	1 - 44	00:09
PSU		PSU25	06:26	Kickoff	IOW45	03:39	Downs	8 - 30	02:47
IOW		IOW45	03:39	Downs	IOW48	02:38	Punt	3 - 3	01:01
PSU		PSU08	02:38	Punt	PSU08	02:13	Interception	4 - 0	00:25
IOW		PSU40	02:13	Interception	PSU47	00:39	Punt	37	01:34
PSU		PSU08	00:39	Punt	PSU11	00:02	Downs	4 - 3	00:37
IOW		PSU11	00:02	Downs	PSU13	00:00	End of half	12	00:02



PENN ST.

Pos	##	OFFENSE
WR	5	Dotson, Jahan
WR	13	Lambert-Smith, KeAndre
QB	14	Clifford, Sean
RB	28	Ford, Devyn
OL	53	Walker, Rasheed
OL	68	Wilson, Eric
OL	70	Scruggs, Juice
OL	73	Miranda, Mike
OL	79	Wallace, Caedan
TE	84	Johnson, Theo

Strange, Brenton

IOWA

Pos	##	OFFENSE	
WR	6	Johnson, Keagan	
QB	7	Petras, Spencer	
RB	15	Goodson, Tyler	
WR	16	Jones, Charlie	
OL	56	DeJong, Nick	
OL	64	Schott, Kyler	
OL	65	Linderbaum, Tyler	
OL	77	Colby, Connor	
OL	78	Richman, Mason	
TE	84	LaPorta, Sam	
WR	89	Ragaini, Nico	

		-	
Pos	##	DEFENSE	
S	1	Brisker, Jaquan	
CB	5	Castro-Fields, Tariq	
CB	9	Porter Jr., Joey	
LB	12	Smith, Brandon	
LB	13	Brooks, Ellis	
S	16	Brown, Ji'Ayir	
DE	17	Ebiketie, Arnold	
LB	23	Jacobs, Curtis	
DE	46	Tarburton, Nick	
TK	54	Tangelo, Derrick	
TK	97	Mustipher, PJ	

VVI	09	nagaiii, Nico
Pos	##	DEFENSE
DB	4	Belton, Dane
LB	5	Jacobs, Jestin
DB	8	Hankins, Matt
DB	28	Koerner, Jack
LB	31	Campbell, Jack
DB	33	Moss, Riley
LB	44	Benson, Seth
DL	85	Lee, Logan
DL	92	Waggoner, John
DL	97	VanValkenburg, Zach
DL	99	Shannon, Noah

Penn St.

0-Sutherland, Jonathan, 2-Roberson, Ta'Quan, 3-Washington, Parker, 6-Sullivan-Brown, Cam, 10-Lovett, John, 14-Lytton, A.J., 21-Cain, Noah, 24-Lee, Keyvone, 24-Davis Jr., Jeffrey, 25-Hardy, Daequan, 40-Luketa, Jesse, 90-Checa, Rafael, 91-Stoll, Chris, 91-Ellies, Dvon, 98-Stout, Jordan, 99-Izzard, Coziah

Iowa

TE

86

2-Gersonde, Ryan, 3-Tracy Jr., Tyrone, 9-Taylor, Tory, 10-Shudak, Caleb, 10-Bruce IV, Arland, 13-Evans, Joe, 21-Kelly-Martin, Ivory, 22-Roberts, Terry, 26-Merriweather, Kaevon, 27-Harris, Jermari, 37-Fisher, Kyler, 38-Pottebaum, Monte, 39-Elkin, Luke, 45-Craig, Deontae, 85-Lachey, Luke, 91-Van Ness, Lukas, 94-Black, Yahya



R₁

P2

P1

P2

X5

R6

P7

P8

R3

R4

1st Quarter

Penn St. wins toss and defers; IOW will receive; PSU will defend South end-zone. #98 J.Stout kickoff 65 yards to the IOW00, Touchback.

lowa drive starts at 15:00

- 1-10 IOW25 (15:00) #7 S.Petras pass incomplete to #89 N.Ragaini.
- 2-10 IOW25 (14:54) #15 T.Goodson rush for 9 yards gain to the IOW34 (#16 J.Brown).
- (14:16) #7 S.Petras rush for 4 yards gain to the IOW38 (#54 D.Tangelo), 1ST DOWN. IOW34 3-1
- 1-10 IOW38 (13:49) #7 S.Petras pass complete to #85 L.Lachey for 14 yards to the PSU48 (#13 E.Brooks), 1ST DOWN.
- 1-10 PSU48 (13:14) #15 T.Goodson rush for 1 yard loss to the PSU49 (#54 D.Tangelo: #1 J.Brisker).
- (12:58) #7 S.Petras pass incomplete to #85 L.Lachey QB hurried by #46 N.Tarburton. 2-11 PSU49
- 3-11 PSU49 (12:52) #7 S.Petras pass incomplete to #15 T.Goodson.
- 4-11 PSU49 (12:48) #9 T.Taylor punt 47 yards to the PSU02.

7 plays, 26 yards, 02:21

Penn St. drive starts at 12:39

1-10 PSU02 #14 S.Clifford pass intercepted by #5 J.Jacobs at PSU08 QB hurried by #44 S.Benson, End Of Play.

1 plays, 0 yards, 00:05

- lowa drive starts at 12:34
- PSU08 (12:30) #15 T.Goodson rush for 1 yard gain to the PSU07 (#46 N.Tarburton)
- PSU07 (11:48) #7 S.Petras pass incomplete to #3 T.Tracy Jr. QB hurried by #91 D.Ellies.
- PSU07 (11:47) #7 S.Petras sacked for loss of 9 yards to the PSU16 (#17 A.Ebiketie). 3-G
- 4-G PSU16 (11:11) #10 C.Shudak field goal attempt from 34 yards GOOD, clock 11:08.

Penn St. 0, lowa 3.

4 plays, -8 yards, 01:26

#10 C.Shudak kickoff 64 yards to the PSU01 fair catch by #10 J.Lovett at PSU01. Penn St. drive starts at 11:08

- 1-10 PSU25 (11:08) #14 S.Clifford pass complete to #13 K.Lambert-Smith for 17 yards to the PSU42, End Of Play, 1ST DOWN.
- (10:56) #14 S.Clifford pass complete to #13 K.Lambert-Smith for 4 yards to the PSU46 (#28 J.Koerner), out of bounds. 1-10 PSU42
- PSU46 (10:40) #28 D.Ford rush for 1 yard gain to the PSU47 (#85 L.Lee). 2-6
- PSU47 (10:05) #14 S.Clifford pass complete to #3 P.Washington for 5 yards to the IOW48 (#31 J.Campbell), 1ST DOWN. 3-5
- 1-10 IOW48 (09:43) #14 S.Clifford pass incomplete to #6 C.Sullivan-Brown broken up by #26 K.Merriweather.
- (09:38) #14 S.Clifford pass complete to #3 P.Washington for 16 yards to the IOW32 (#28 J.Koerner), 1ST DOWN. 2-10 IOW48 P3
- (09:22) #14 S.Clifford pass complete to #86 B.Strange for 15 yards to the IOW17 (#8 M.Hankins; #26 K.Merriweather), 1ST 1-10 IOW32 P4 DOWN.
- 1-10 IOW17 (08:50) #14 S.Clifford pass incomplete to #5 J.Dotson.
- 2-10 IOW17 (08:46) #14 S.Clifford pass incomplete to #13 K.Lambert-Smith, 1ST DOWN, PENALTY IOW Pass Interference (#28 J.Koerner) 15 yards from IOW17 to IOW02, 1ST DOWN. NO PLAY.
- IOW02 (08:37) #21 N.Cain rush for 2 yards gain to the IOW00 TOUCHDOWN, clock 08:37.
 - IOW03 #98 J.Stout kick attempt good.

Penn St. 7, Iowa 3.

9 plays, 75 yards, 02:31

#98 J.Stout kickoff 65 yards to the IOW00, Touchback. lowa drive starts at 08:37

- 1-10 IOW25 (08:33) #15 T.Goodson rush for 1 yard loss to the IOW24 (#40 J.Luketa)
- 2-11 IOW24 (07:53) #7 S.Petras sacked for loss of 2 yards to the IOW22 (#23 C.Jacobs)
- 3-13 IOW22 (07:11) #7 S.Petras pass incomplete to #15 T.Goodson QB hurried by #99 C.Izzard.
- 4-13 IOW22 (07:06) #9 T.Taylor punt 49 yards to the PSU29 fair catch by #5 J.Dotson at PSU29.

Penn St. drive starts at 07:00

3 plays, -3 yards, 01:37

- 1-10 PSU29 (07:00) #21 N.Cain rush for 3 yards gain to the PSU32 (#97 Z.VanValkenburg; #91 L.Van Ness).
- PSU32 (06:30) #14 S.Clifford pass incomplete to #5 J.Dotson.
- PSU32 (06:29) #14 S.Clifford rush for 10 yards gain to the PSU42 (#31 J.Campbell), 1ST DOWN. 3-7
- 1-10 PSU42 (06:10) #14 S.Clifford pass complete to #5 J.Dotson for 11 yards to the IOW47 (#26 K.Merriweather), 1ST DOWN. IOW47 (05:49) #14 S.Clifford pass complete to #6 C.Sullivan-Brown for 4 yards to the IOW43 (#8 M.Hankins), out of bounds. 1-10
- (05:33) #14 S.Clifford pass intercepted by #28 J.Koerner at IOW00, Touchback. 2-6 IOW43

6 plays, 28 yards, 01:27

lowa drive starts at 05:33

- 1-10 IOW20 (05:33) #21 I.Kelly-Martin rush for 4 yards gain to the IOW24 (#13 E.Brooks).
- (04:50) #7 S.Petras pass intercepted by #1 J.Brisker at IOW37 #1 J.Brisker return for 2 yards loss to the IOW39 (#6 IOW24 2-6 K.Johnson).

2 plays, 4 yards, 00:49

Penn St. drive starts at 04:44

- 1-10 IOW39 (04:43) #24 K.Lee rush for 2 yards gain to the IOW37 (#31 J.Campbell).
- IOW37 (04:09) #14 S.Clifford pass complete to #13 K.Lambert-Smith for 30 yards to the IOW07 (#33 R.Moss), 1ST DOWN. 2-8
- (03:46) #14 S.Clifford pass complete to #28 D.Ford for 3 yards to the IOW04 (#4 D.Belton). 1-G IOW07
- IOW04 (03:25) #14 S.Clifford rush for 4 yards gain to the IOW00 TOUCHDOWN, clock 03:21. 2-G
 - IOW03 #98 J.Stout kick attempt good.

Penn St. 14, Iowa 3

4 plays, 39 yards, 01:23

#98 J.Stout kickoff 65 yards to the IOW00, Touchback.

lowa drive starts at 03:21

- 1-10 IOW25 (03:20) #15 T.Goodson rush for 20 yards gain to the IOW45 (#1 J.Brisker; #17 A.Ebiketie), 1ST DOWN.
- 1-10 IOW45 (02:57) #15 T.Goodson rush for 6 yards gain to the PSU49 (#12 B.Smith), out of bounds.
- (02:27) #15 T.Goodson rush for 6 yards gain to the PSU43 (#23 C.Jacobs), 1ST DOWN. PSU49
- 1-10 PSU43 (01:49) #15 T.Goodson rush for 2 yards loss to the PSU45 (#23 C.Jacobs).



2-12 PSU45 (01:11) #7 S.Petras pass incomplete to #3 T.Tracy Jr. QB hurried by #40 J.Luketa.

3-12 PSU45 (01:08) #7 S.Petras pass incomplete to #84 S.LaPorta broken up by #0 J.Sutherland.

4-12 PSU45 (01:01) #9 T.Taylor punt 45 yards to the PSU00, Touchback.

6 plays, 30 yards, 02:25

Penn St. drive starts at 00:56

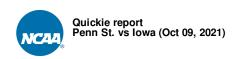
1-10 PSU20 (00:56) #14 S.Clifford pass complete to #5 J.Dotson for 12 yards to the PSU32 (#8 M.Hankins), 1ST DOWN.
1-10 PSU32 (00:41) #14 S.Clifford pass complete to #5 J.Dotson for 7 yards to the PSU39 (#31 J.Campbell; #44 S.Benson). P9

2-3 PSU39 (00:25) #14 S.Clifford pass incomplete to #86 B.Strange.

3-3 PSU39 (00:21) #14 S.Clifford pass complete to #21 N.Cain for 9 yards to the PSU48 (#31 J.Campbell), out of bounds, 1ST DOWN. P10

		Time		1st D	owns		Conve	rsions			
Summary	Score	Poss	R	Р	X	Т	3rd	4td	Rushing	Passing	Penalties
Penn St.	14	06:22	1	8	1	10	3-3	0-0	6-22	12-18-2-133	0-0
Iowa	3	08:38	3	1	0	4	1-5	0-0	12-35	1-9-1-14	1-15





FIRST QUARTER	PSU	IOW
Score	14	3
FIRST DOWNS	10	4
RUSHES-YARDS (NET)	6-22	12-35
PASSING YDS (NET)	133	14
Passes Cmp-Att-Int	12-18-2	1-9-1
TOTAL OFFENSE PLAYS-YARDS	24-155	21-49
Fumble Returns-Yards	0-0	0-0
Punt Returns-Yards	0-0	0-0
Kickoff Returns-Yards	0-0	0-0
Interception Returns-Yards	12	2-0
Punts (Number-Avg)	0-0.0	3-47.0
Fumbles-Lost	0-0	0-0
Penalties-Yards	0-0	1-15
Possession Time	06:22	08:38
Third-Down Conversions	3 of 3	1 of 5
Fourth-Down Conversions	0 of 0	0 of 0
Red-Zone Scores-Chances	3-3	1-1
PENN ST.	IOWA	

		PENN	ST.				
Rushing	No.	Gain	Loss	Net	TD	Lg	Avg
Sean Clifford	2	14	0	14	1	10	7.0
Noah Cain	2	5	0	5	1	3	2.5
Keyvone Lee	1	2	0	2	0	2	2.0
Devyn Ford	1	1	0	1	0	1	1.0
Passing	C-A	-I	Yds	TD	Lon	g	Sack
Sean Clifford	12-18	3-2	133	0	30		0
Receiving	TAR	No.	Yards	S Y	AC	TD	Long
KeAndre Lambert-Smith	3	3	51	1	0	0	30
Jahan Dotson	7	3	30	2	22	0	12
Parker Washington	2	2	21		1	0	16
Brenton Strange	2	1	15	1	5	0	15
Punting	No.	Yds	Avg	Lor	ıg	In20	ТВ

No.	Yards	TD	Long
No.	Yards	TD	Long
UA-A	Total	Sacks	TFL
3-0	3	1.0	2.0
1-1	2	1.0	1.0
1-1	2	0.0	0.5
2-0	2	0.0	0.0
у			
	No. UA-A 3-0 1-1 1-1 2-0 y	No. Yards UA-A Total 3-0 3 1-1 2 1-1 2 2-0 2 y	No. Yards TD UA-A Total Sacks 3-0 3 1.0 1-1 2 1.0 1-1 2 0.0 2-0 2 0.0 y

L			
	1st	11:08	IOW - #10 C.Shudak 34 yd FG, 48, 01:26
	1st	08:37	PSU - #21 N.Cain 2 yd rush (#98 J.Stout kick), 9-75, 02:31
	1st	03:21	PSU - #14 S. Clifford 4 vd rush (#98 J. Stout kick), 4-39, 01:23

		1011	_				
Rushing	No.	Gain	Loss	Net	TD	Lg	Avg
Tyler Goodson	8	42	4	38	0	20	4.8
Ivory Kelly-Martin	1	4	0	4	0	4	4.0
Spencer Petras	3	4	11	-7	0	4	-2.3

Passing	C-A-I	Yo	is TD) Lo	ng	Sack
Spencer Petras	1-9-1	14	4 0	1	4	2
Receiving	TAR	No.	Yards	YAC	TD	Long
Luke Lachey	2	1	14	4	0	14
Nico Ragaini	2	0	0	0	0	0
Tyler Goodson	2	0	0	0	0	0
Tyrone Tracy Jr.	2	0	0	0	0	0
Punting	No.	Yds	Avg	Long	In20	ТВ
Tory Taylor	3	141	47.0	49	1	1

Punt Returns	No.	Yards	TD	Long
Kick Returns	No.	Yards	TD	Long
Tackles	UA-A	Total	Sacks	TFL
Jack Campbell	4-1	5	0.0	0.0
Matt Hankins	2-1	3	0.0	0.0
Jack Koerner	2-0	2	0.0	0.0
Kaevon Merriweather	1-1	2	0.0	0.0
				V-H

0-3
7-3

14-3



2nd Quarter	
1-10 PSU48 (15:00) #14 S.Clifford pass incomplete to #21 N.Cain. 2-10 PSU48 (14:56) #14 S.Clifford pass complete to #5 J.Dotson for 7 yards to the IOW45, out of bounds.	
3-3 IOW45 (14:41) #14 S.Clifford pass complete to #5 J.Dotson for 3 yards to the IOW42 (#44 S.Benson), out of bounds, 1ST DOWN.	P11
1-10 IOW42 (14:20) #21 N.Cain rush for 3 yards gain to the IOW39 (#31 J.Campbell). 2-7 IOW39 (13:45) #14 S.Clifford pass incomplete to #3 P.Washington QB hurried by #13 J.Evans.	
3-7 IOW39 (13:40) #14 S.Clifford rush for 22 yards gain to the IOW17 (#28 J.Koerner), 1ST DOWN. 1-10 IOW17 (13:14) #14 S.Clifford pass complete to #5 J.Dotson for 3 yards to the IOW14 (#44 S.Benson).	R12
2-7 IOW14 (12:45) #14 S.Clifford pass incomplete to #86 B.Strange QB hurried by #97 Z.VanValkenburg.	
3-7 IOW14 (12:38) #14 S.Clifford pass incomplete to #86 B.Strange QB hurried by #31 J.Campbell. 4-7 IOW14 (12:31) #98 J.Stout field goal attempt from 32 yards GOOD, clock 12:31.	
Penn St. 17, Iowa 3.	
14 plays, 66 yards, 03:25 #98 J.Stout kickoff 65 yards to the IOW00, Touchback.	
Iowa drive starts at 12:31 1-10 IOW25 (12:31) #15 T.Goodson rush for 4 yards loss to the IOW21 (#17 A.Ebiketie).	
2-14 IOW21 (11:50) #7 S.Petras pass complete to #15 T.Goodson for 8 yards to the IOW29 (#13 E.Brooks; #5 T.Castro-Fields).	
3-6 IOW29 (11:08) #7 S.Petras pass incomplete to #16 C.Jones PENALTY PSU Pass Interference (#25 D.Hardy) 15 yards from IOW29 to IOW44, 1ST DOWN. NO PLAY.	X5
1-10 IOW44 (11:01) #21 I.Kelly-Martin rush for 2 yards gain to the IOW46 (#13 E.Brooks).	
2-8 IOW46 (10:23) #21 I.Kellý-Martin rush for 7 ýards gain to the PSU47 (#16 J.Brown). (10:05) Timeout by IOW.	
3-1 PSU47 (09:42) #38 M.Pottebaum rush for 8 yards gain to the PSU39 (#5 T.Castro-Fields), 1ST DOWN.	R6
1-10 PSU39 (09:18) #7 S.Petras pass incomplete to #21 I.Kelly-Martin QB hurried by #23 C.Jacobs. 2-10 PSU39 (09:13) #15 T.Goodson rush for 1 yard gain to the PSU38 (#91 D.Ellies).	
3-9 PSU38 (08:30) #7 S.Petras pass complete to #89 N.Ragaini for 22 yards to the PSU16 (#9 J.Porter Jr.), 1ST DOWN.	P7
1-10 PSU16 (08:01) #15 T.Goodson rush for 4 yards gain to the PSU12 (#46 N.Tarburton). 2-6 PSU12 (07:44) #3 T.Tracy Jr. rush for 3 yards gain to the PSU09 (#1 J.Brisker), out of bounds.	
3-3 PSU09 (07:10) #7 S.Petrás pass complete to #16 C.Jones for 9 yards to the PSU00 TOUCHDOWN, clock 07:08, 1ST DOWN. PSU03 #10 C.Shudak kick attempt good.	P8
Penn St. 17, Iowa 10.	
11 plays, 75 yards, 05:23	
#10 C.Shudak kickoff 65 yards to the PSU00, Touchback. Penn St. drive starts at 07:08	
1-10 PSU25 (07:08) #2 T.Roberson rush for 4 yards loss to the PSU21 fumbled by #2 T.Roberson at PSU21 recovered by PSU #2 T.Roberson at PSU21, End Of Play.	
2-14 PSU21 (06:32) #2 T.Roberson pass incomplete to #5 J.Dotson.	
3-14 PSU21 (06:32) PENALTY PSU False Start 5 yards from PSU21 to PSU16. NO PLAY. 3-19 PSU16 PENALTY PSU False Start 5 yards from PSU16 to PSU11. NO PLAY.	
3-24 PSU11 PENALTY PSU False Start 5 yards from PSU11 to PSU06. NO PLAY.	
3-29 PSU06 (06:30) #24 K.Lee rush for 3 yards gain to the PSU09 (#44 S.Benson). 4-26 PSU09 (05:52) #98 J.Stout punt 55 yards to the IOW36 fair catch by #16 C.Jones at IOW36.	
3 plays, -16 yards, 01:22	
lowa drive starts at 05:46 1-10 IOW36 (05:45) #7 S.Petras pass complete to #10 A.Bruce IV for 11 yards to the IOW47 (#12 B.Smith), 1ST DOWN.	P9
1-10 IOW47 (04:59) #7 S.Petras pass incomplete to #89 N.Ragaini.	
2-10 IOW47 (04:53) #7 S.Petras pass complete to #85 L.Lachey for 11 yards to the PSU42 (#13 E.Brooks; #23 C.Jacobs), 1ST DOWN. 1-10 PSU42 (04:21) #15 T.Goodson rush for 2 yards loss to the PSU44 (#40 J.Luketa; #17 A.Ebiketie).	P10
2-12 PSU44 (03:42) #15 T.Goodson rush for 2 yards gain to the PSU42 (#40 J.Luketa).	
3-10 PSU42 (03:02) #7 S.Petras pass complete to #10 A.Bruce IV for 0 yards to the PSU42 (#1 J.Brisker). 4-10 PSU42 (02:17) #9 T.Taylor punt 39 yards to the PSU03.	
6 plays, 22 yards, 03:35	
Penn St. drive starts at 02:11 1-10 PSU03 (02:10) #2 T.Roberson pass complete to #13 K.Lambert-Smith for 5 yards to the PSU08 (#99 N.Shannon; #28 J.Koerner).	
2-5 PSU08 (01:37) #2 T.Roberson pass intercepted by #33 R.Moss at IOW45, End Of Play.	
2 plays, 5 yards, 00:40 lowa drive starts at 01:31	
1-10 IOW45 (01:31) #7 S.Petras pass complete to #16 C.Jones for 0 yards to the IOW45, End Of Play.	
2-10 IOW45 (01:07) #7 S.Petras pass complete to #15 T.Goodson for 8 yards to the PSU47 (#13 E.Brooks). 3-2 PSU47 (00:48) #7 S.Petras pass incomplete to #84 S.LaPorta.	
4-2 PSU47 (00:41) #9 T.Taylor punt 35 yards to the PSU12 fair catch by #5 J.Dotson at PSU12.	
3 plays, 8 yards, 00:54 Penn St. drive starts at 00:37	
1-10 PSU12 (00:37) #21 N.Cain rush for 3 yards loss to the PSU09 (#4 D.Belton; #85 L.Lee).	
(00:34) Timeout by IOW. 2-13 PSU09 Kneel down by Penn St. at PSU07 for loss of 2 yards.	
(00:31) Timeout by IOW. 3-15 PSU07 PENALTY PSU False Start (#73 M.Miranda) 3 yards from PSU07 to PSU04. NO PLAY.	
(00:31) Timeout by PSU.	
3-18 PSU04 (00:28) #2 T.Roberson rush for 0 yards to the PSU04 (#85 L.Lee). 3 plays, -8 yards, 00:37	
ο ριαζό, Ο ζαιαό, Οδ.δ.	



Conversions

Rushing

Passing

Penalties

3rd

1st Downs

Time

Poss

R

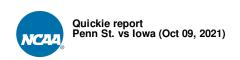
Score

Summary



Penn St. 3 05:08 1 1 0 2 2-5 0-0 7-19 4-10-1-18 5-33 lowa 7 09:52 1 4 1 6 3-5 0-0 9-21 8-11-0-69 0-0





SECOND QUARTER	PSU	IOW
Score	3	7
FIRST DOWNS	2	6
RUSHES-YARDS (NET)	7-19	9-21
PASSING YDS (NET)	18	69
Passes Cmp-Att-Int	4-10-1	8-11-0
TOTAL OFFENSE PLAYS-YARDS	17-37	20-90
Fumble Returns-Yards	0-0	0-0
Punt Returns-Yards	0-0	0-0
Kickoff Returns-Yards	0-0	0-0
Interception Returns-Yards	0-0	1-0
Punts (Number-Avg)	1-55.0	2-37.0
Fumbles-Lost	1-0	0-0
Penalties-Yards	5-33	0-0
Possession Time	05:08	09:52
Third-Down Conversions	2 of 5	3 of 5
Fourth-Down Conversions	0 of 0	0 of 0
Red-Zone Scores-Chances	0-0	1-1
PENN ST.	IOWA	

Red-Zone Scores-Chanc	es								0-0				1-1	
		PENN	ST.							IOV	VA			
Rushing	No.	Gain	Loss	Net	TD	Lg	Avg	Rushing	No.	Gain	Loss	Net	TD L	g Avg
Sean Clifford	1	22	0	22	0	22	22.0	Ivory Kelly-Martin	2	9	0	9	0	7 4.5
Keyvone Lee	1	3	0	3	0	3	3.0	Monte Pottebaum	1	8	0	8	0	8.0
Noah Cain	2	3	3	0	0	3	0.0	Tyrone Tracy Jr.	1	3	0	3	0	3.0
TEAM	1	0	2	-2	0	0	-2.0	Tyler Goodson	5	7	6	1	0	1 0.2
Passing	C-A-I	Υ	ds 1	ΓD	Lon	g	Sack	Passing	C-A	-I	Yds	TD	Long	Sack
Sean Clifford	3-7-0	1	3	0	7		0	Spencer Petras	8-11	-0	69	1	22	0
Ta'Quan Roberson	1-3-1		5	0	5		0							
Receiving	TAR	No.	Yards	s Y	AC	TD	Long	Receiving	TAR	No.	Yards	YAC	; TD	Long
Jahan Dotson	5	3	13		10	0	7	Tyler Goodson	2	2	16	11	0	8
KeAndre Lambert-Smith	1	1	5		6	0	5	Arland Bruce IV	2	2	11	11	0	11
Noah Cain	1	0	0		0	0	0	Charlie Jones	2	2	9	8	1	9
Parker Washington	1	0	0		0	0	0	Nico Ragaini	2	1	22	14	0	22
Punting	No.	Yds	Avg	Lo	ng	In20	ТВ	Punting	No.	Yds	Avg	Long	ln2	0 TB
Jordan Stout	1	55	55.0	5	5	0	0	Tory Taylor	2	74	37.0	39	2	0
Punt Returns	No.		Yards		TD	L	.ong	Punt Returns	No.		Yards	TI)	Long
Kick Returns	No.		Yards		TD	L	.ong	Kick Returns	No.		Yards	TI)	Long
Tackles	UA-A	4	Total		Sacks	\$	TFL	Tackles	UA-	A	Total	Sa	acks	TFL
Ellis Brooks	2-2		4		0.0		0.0	Seth Benson	3-0)	3	(0.0	0.0
Arnold Ebiketie	1-1		2		0.0		1.5	Jack Koerner	1-1		2	(0.0	0.0
Jaquan Brisker	2-0		2		0.0		0.0	Logan Lee	1-1	l	2	(0.0	0.5
Jesse Luketa	1-1		2		0.0		0.5	Dane Belton	0-1	l	1	(0.0	0.5
Qtr Time Scoring Pla	ay													V-H
2nd 12:31 PSU - #98 J	.Stout :	32 yd F	G, 14-66	, 03:25	5									3-0
2nd 07:08 IOW - #16 C	.Jones	9 yd pa	ass from	#7 S.F	Petras	(#10 0	C.Shudak	kick), 11-75, 05:23						3-7



P11

R13

R12

R13

P14

3rd Quarter

#10 C.Shudak kickoff 65 yards to the PSU00, Touchback.

Penn St. drive starts at 15:00

- 1-10 PSU25 (14:59) #21 N.Cain rush for 3 yards gain to the PSU28 (#4 D.Belton; #99 N.Shannon).
- (14:29) #21 N.Cain rush for 2 yards gain to the PSU30 (#85 L.Lee; #97 Z.VanValkenburg). PSU28 2-7
- PSU₃₀ (14:10) #2 T.Roberson pass incomplete to #86 B.Strange.
- (14:07) #98 J.Stout punt 58 yards to the IOW12 #16 C.Jones return 18 yards to the IOW30 (#40 J.Luketa; #23 C.Jacobs) 4-5 PSU30

PENALTY IOW Illegal Block in Back (#27 J.Harris) 7 yards from IOW14 to IOW07. 3 plays, 5 yards, 01:05

lowa drive starts at 13:55

- 1-10 IOW07 (13:40) #15 T.Goodson rush for 4 yards gain to the IOW11 (#13 E.Brooks; #12 B.Smith).
- (13:05) #7 S.Petras rush for 3 yards gain to the IOW14 (#13 E.Brooks; #17 A.Ebiketie). 2-6 IOW11
- (12:28) #7 S.Petras pass complete to #16 C.Jones for 4 yards to the IOW18 (#13 E.Brooks), 1ST DOWN. 3-3 IOW14
- (11:48) #15 T.Goodson rush for 3 yards gain to the IOW21 (#12 B.Smith) PENALTY IOW Illegal Motion (#38 M.Pottebaum) 1-10 IOW18 5 yards from IOW18 to IOW13. NO PLAY
- (11:30) #7 S.Petras pass complete to #3 T.Tracy Jr. for 4 yards to the IOW17 (#5 T.Castro-Fields).
- 2-11 IOW17 (10:51) #7 S.Petras pass complete to #89 N.Ragaini for 5 yards to the IOW22 (#1 J.Brisker).
- 3-6 IOW22 (10:15) #7 S.Petras pass incomplete to #16 C.Jones QB hurried by #40 J.Luketa.
- 4-6 IOW22 (10:09) #9 T.Taylor punt 47 yards to the PSU31 #5 J.Dotson return 1 yard to the PSU32 (#10 A.Bruce IV; #37 K.Fisher).

6 plays, 15 yards, 03:56

Penn St. drive starts at 09:59

- 1-10 PSU32 (09:58) #2 T.Roberson rush for 9 yards gain to the PSU41 (#4 D.Belton).
- PSU41 (09:40) #24 K.Lee rush for 4 yards gain to the PSU45 (#85 L.Lee; #13 J.Evans), 1ST DOWN.
- (09:32) #24 K.Lee rush for 2 yards gain to the PSU47 (#5 J.Jacobs; #99 N.Shannon). 1-10 PSU45
- 2-8 PSU47 (09:12) #2 T.Roberson pass complete to #6 C.Sullivan-Brown for 12 yards to the IOW41 (#5 J.Jacobs), 1ST DOWN. P14 R15
- (09:00) #2 T.Roberson rush for 10 yards gain to the IOW31 (#31 J.Campbell), 1ST DOWN. 1-10 IOW41
- 1-10 IOW31 (08:47) #2 T.Roberson rush for 7 yards gain to the IOW24 (#13 J.Evans)
- IOW24 (08:29) #2 T.Roberson pass complete to #5 J.Dotson for 5 yards to the IOW19 (#31 J.Campbell; #28 J.Koerner), 1ST P16 2-3 DOWŃ.
- 1-10 IOW19 (08:14) #24 K.Lee rush for 4 yards gain to the IOW15 (#85 L.Lee).
- 2-6 IOW15 (07:30) #2 T.Roberson pass incomplete to #84 T.Johnson.
- (07:28) #2 T.Roberson sacked for loss of 11 yards to the IOW26 (#45 D.Craig). 3-6 IOW15
- (06:41) #98 J.Stout field goal attempt from 44 yards GOOD, clock 06:40. 4-17 IOW26

Penn St. 20, Iowa 10.

11 plays, 42 yards, 03:19

#98 J.Stout kickoff 65 yards to the IOW00, Touchback.

lowa drive starts at 06:40

- 1-10 IOW25 (06:39) #15 T.Goodson rush for 8 yards gain to the IOW33 (#13 E.Brooks), out of bounds.
- (06:01) #15 T.Goodson rush for 3 yards gain to the IOW36 (#1 J.Brisker), 1ST DOWN. 2-2 IOW33 1-10 IOW36
 - (05:34) #15 T.Goodson rush for 18 yards gain to the PSU46 (#9 J.Porter Jr.), 1ST DOWN.
- 1-10 PSU46 (05:15) #15 T.Goodson rush for 0 yards to the PSU46 (#40 J.Luketa).
- 2-10 PSU46 (04:42) #7 S.Petras rush for 3 yards gain to the PSU43 (#13 E.Brooks)
- (03:59) #7 S.Petras pass complete to #84 S.LaPorta for 8 yards to the PSU35 (#16 J.Brown), 1ST DOWN. 3-7 PSU43
- 1-10 PSU35 (03:19) #21 I.Kelly-Martin rush for 0 yards to the PSU35 (#13 E.Brooks).
- 2-10 PSU35 (02:40) #21 I.Kelly-Martin rush for 2 yards gain to the PSU33 (#13 E.Brooks; #12 B.Smith).
- 3-8 (02:06) #7 S.Petras pass complete to #6 K.Johnson for 3 yards to the PSU30, out of bounds. PSU33
- (01:39) #10 C.Shudak field goal attempt from 48 yards GOOD, clock 01:36 PSU30 4-5

Penn St. 20, Iowa 13.

10 plays, 45 yards, 05:04 #10 C.Shudak kickoff 59 yards to the PSU06 fair catch by #24 J.Davis Jr. at PSU06

Penn St. drive starts at 01:36

- 1-10 PSU25 (01:36) #21 N.Cain rush for 3 yards gain to the PSU28 (#94 Y.Black).
- 2-7 PSU28 (00:59) #21 N.Cain rush for 2 yards gain to the PSU30 (#28 J.Koerner; #92 J.Waggoner).
- 3-5 PSU30 (00:20) #2 T.Roberson pass incomplete to #86 B.Strange.
- PSU30 (00:17) #98 J.Stout punt 55 yards to the IOW15 #16 C.Jones return 0 yards to the IOW15 (#14 A.Lytton).

3 plays, 5 yards, 01:28 lowa drive starts at 00:08

1-10 IOW15 (00:08) #16 C.Jones rush for 7 yards gain to the IOW22 (#1 J.Brisker), out of bounds.

		Time		1st D	owns		Conve	rsions			
Summary	Score	Poss	R	Р	X	Т	3rd	4td	Rushing	Passing	Penalties
Penn St.	3	05:52	2	2	0	4	0-3	0-0	11-35	2-5-0-17	0-0
lowa	3	09:08	2	2	0	4	2-4	0-0	10-48	5-6-0-24	2-12



3-3



THIRD QUARTER	PSU	IOW
Score	3	3
FIRST DOWNS	4	4
RUSHES-YARDS (NET)	11-35	10-48
PASSING YDS (NET)	17	24
Passes Cmp-Att-Int	2-5-0	5-6-0
TOTAL OFFENSE PLAYS-YARDS	16-52	16-72
Fumble Returns-Yards	0-0	0-0
Punt Returns-Yards	1-1	2-2
Kickoff Returns-Yards	0-0	0-0
Interception Returns-Yards	0-0	0-0
Punts (Number-Avg)	2-56.5	1-47.0
Fumbles-Lost	0-0	0-0
Penalties-Yards	0-0	2-12
Possession Time	05:52	09:08
Third-Down Conversions	0 of 3	2 of 4
Fourth-Down Conversions	0 of 0	0 of 0
Red-Zone Scores-Chances	1-1	0-0
PENN ST.	IOWA	

			51.				
Rushing	No.	Gain	Loss	Net	TD	Lg	Avg
Ta'Quan Roberson	4	26	11	15	0	10	3.8
Noah Cain	4	10	0	10	0	3	2.5
Keyvone Lee	3	10	0	10	0	4	3.3

Passing	C-A-I	Y	ds T	D Lo	ng	Sack
Ta'Quan Roberson	2-5-0	1	7 () 1:	2	1
Receiving	TAR	No.	Yards	YAC	TD	Long
Cam Sullivan-Brown	1	1	12	4	0	12
Jahan Dotson	1	1	5	5	0	5
Brenton Strange	2	0	0	0	0	0
Theo Johnson	1	0	0	0	0	0
Punting	No.	Yds	Avg	Long	In20	ТВ
Jordan Stout	2	113	56.5	58	2	0
Punt Returns	No.		Yards	TD	L	.ong
Jahan Dotson	1		1	0		1
Kick Returns	No.		Yards	TD	L	.ong
Tackles	UA-A	1	Total	Sack	s	TFL
Ellis Brooks	4-3		7	0.0		0.0
Jaquan Brisker	3-0		3	0.0		0.0
Brandon Smith	0-2		2	0.0		0.0
A.J. Lytton	1-0		1	0.0		0.0
Qtr Time Scoring PI	ay					

3rd 06:40 PSU - #98 J.Stout 44 yd FG, 11-42, 03:19 3rd 01:36 IOW - #10 C.Shudak 48 yd FG, 10-45, 05:04

Rushing	No.	Gain	Loss	Net	TD	Lg	Avg
Tyler Goodson	5	33	0	33	0	18	6.6
Charlie Jones	1	7	0	7	0	7	7.0
Spencer Petras	2	6	0	6	0	3	3.0
Ivory Kelly-Martin	2	2	0	2	0	2	1.0
Passing	C-A-I	Υ	'ds T	ΓD	Long	g	Sack
Spencer Petras	5-6-0	:	24	0	8		0
Receiving	TAR	No.	Yards	YA	C	TD	Long
Sam LaPorta	1	1	8	C)	0	8
Nico Ragaini	1	1	5	2	2	0	5
Charlie Jones	2	1	4	3	3	0	4
Tyrone Tracy Jr.	1	1	4	1		0	4
,, -							
Punting	No.	Yds	Avg	Lor	ıg	In20	ТВ
•	No.	Yds 47	Avg 47.0	Lor 47		In20	TB
Punting				47		0	
Punting Tory Taylor	1		47.0	47	,	0	0
Punting Tory Taylor Punt Returns	1 No.		47.0 Yards	47	, TD	0 L	0 ong
Punting Tory Taylor Punt Returns Charlie Jones	1 No. 2	47	47.0 Yards	47	, ГD	0 L	0 ong 2
Punting Tory Taylor Punt Returns Charlie Jones Kick Returns	1 No. 2 No.	47 A	47.0 Yards 2 Yards	47	, T D 0 T D	0 L	0 ong 2 ong
Punting Tory Taylor Punt Returns Charlie Jones Kick Returns Tackles	1 No. 2 No. UA-A	47 A	47.0 Yards 2 Yards Total	47	TD 0 TD Sacks	0 L	0 ong 2 ong TFL
Punting Tory Taylor Punt Returns Charlie Jones Kick Returns Tackles Logan Lee	1 No. 2 No. UA-A	47 A	47.0 Yards 2 Yards Total 3	47	TD 0 FD Sacks	0 L	0 ong 2 ong TFL 0.0
Punting Tory Taylor Punt Returns Charlie Jones Kick Returns Tackles Logan Lee Dane Belton	1 No. 2 No. UA-A 1-2 1-1	47 A	47.0 Yards 2 Yards Total 3 2	47	FD 0 FD Sacks 0.0 0.0	0 L	0 ong 2 ong TFL 0.0 0.0
Punting Tory Taylor Punt Returns Charlie Jones Kick Returns Tackles Logan Lee Dane Belton Jack Campbell	1 No. 2 No. UA-A 1-2 1-1 1-1	47 A	47.0 Yards 2 Yards Total 3 2 2	47	7D 0 7D Sacks 0.0 0.0 0.0	0 L	0 ong 2 ong TFL 0.0 0.0
Punting Tory Taylor Punt Returns Charlie Jones Kick Returns Tackles Logan Lee Dane Belton Jack Campbell	1 No. 2 No. UA-A 1-2 1-1 1-1	47 A	47.0 Yards 2 Yards Total 3 2 2	47	7D 0 7D Sacks 0.0 0.0 0.0	0 L	0 ong 2 ong TFL 0.0 0.0 0.0

			4th Quarter	
	3-1 1-10 1-10 2-10 3-3	IOW24 IOW27 IOW39 IOW46	(15:00) #15 T.Goodson rush for 2 yards gain to the IOW24 (#17 A.Ebiketie). (14:18) #7 S.Petras rush for 3 yards gain to the IOW27 (#17 A.Ebiketie), 1ST DOWN. (13:54) #15 T.Goodson rush for 12 yards gain to the IOW39 (#1 J.Brisker), 1ST DOWN. (13:20) #15 T.Goodson rush for 0 yards to the IOW39 (#17 A.Ebiketie; #13 E.Brooks). (12:36) #16 C.Jones rush for 7 yards gain to the IOW46 (#1 J.Brisker), out of bounds. (12:11) #7 S.Petras pass incomplete to #3 T.Tracy Jr. broken up by #1 J.Brisker. #9 T.Taylor punt 53 yards to the PSU01.	R15 R16
	Damm	Ct aluito	7 plays, 31 yards, 03:10	
	1-10 1-10 2-9 3-9 4-7	PSU01 PSU01 PSU02 PSU02 PSU04	e starts at 11:58 PENALTY PSU False Start . NO PLAY. (11:53) #24 K.Lee rush for 1 yard gain to the PSU02 (#5 J.Jacobs). (11:19) #2 T.Roberson pass incomplete to #13 K.Lambert-Smith broken up by #22 T.Roberts. (11:19) #24 K.Lee rush for 2 yards gain to the PSU04 (#13 J.Evans; #45 D.Craig). (10:38) #98 J.Stout punt 46 yards to the PSU50, out of bounds. 3 plays, 3 yards, 01:23	
			arts at 10:35	
ĺ	2-10 1-G 2-G 3-G	PSU50 PSU08 PSU12 PSU10	(10:35) #7 S.Petras pass incomplete to #10 A.Bruce IV broken up by #9 J.Porter Jr (10:28) #7 S.Petras pass complete to #6 K.Johnson for 42 yards to the PSU08 (#12 B.Smith), 1ST DOWN. (09:56) #15 T.Goodson rush for 4 yards loss to the PSU12 (#25 D.Hardy). (09:24) #7 S.Petras pass complete to #89 N.Ragaini for 2 yards to the PSU10 (#9 J.Porter Jr.). (08:47) #7 S.Petras sacked for loss of 8 yards to the PSU18 (#25 D.Hardy). (08:08) #10 C.Shudak field goal attempt from 36 yards GOOD, clock 08:08. Penn St. 20, lowa 16.	P17
ı			6 plays, 32 yards, 02:27	
			#10 C.Shudak kickoff 65 yards to the PSU00, Touchback. e starts at 08:08	
	1-10	PSU25	(08:08) #21 N.Cain rush for 5 yards gain to the PSU30 (#31 J.Campbell) PENALTY PSU False Start 5 yards from PSU25 to PSU20. NO PLAY.	
	2-13 3-13	PSU22 PSU22	(08:07) #2 T.Roberson rush for 2 yards gain to the PSU22 (#97 Z.VanValkenburg). (07:48) #2 T.Roberson pass complete to #5 J.Dotson for 0 yards to the PSU22 (#97 Z.VanValkenburg; #44 S.Benson). (07:13) #2 T.Roberson rush for 6 yards gain to the PSU28 (#45 D.Craig; #31 J.Campbell) PENALTY PSU Chop Block 11 yard from PSU22 to PSU11. NO PLAY.	
	3-29	PSU06	PENALTY PSU False Start 5 yards from PSU11 to PSU06. NO PLAY. (06:46) #2 T.Roberson pass incomplete to #3 P.Washington QB hurried by #44 S.Benson. (06:39) #98 J.Stout punt 38 yards to the PSU44 fair catch by #16 C.Jones at PSU44. 3 plays, -19 yards, 01:33	
			arts at 06:35	
	1-10		(06:35) #7 S.Petras pass complete to #89 N.Ragaini for 44 yards to the PSU00 TOUCHDOWN, clock 06:26, 1ST DOWN. #10 C.Shudak kick attempt good.	P18
			Penn St. 20, Iowa 23.	
			1 plays, 44 yards, 00:09 #10 C.Shudak kickoff 65 yards to the PSU00, Touchback.	
			e starts at 06:26	
	1-10 2-5	PSU25 PSU30	(06:26) #2 T.Roberson pass complete to #13 K.Lambert-Smith for 5 yards to the PSU30 (#28 J.Koerner), out of bounds. PENALTY PSU False Start 5 yards from PSU30 to PSU25. NO PLAY.	
	2-10	PSU25	(05:51) #2 T.Roberson rush for 10 yards gain to the PSU35 (#85 L.Lee; #99 N.Shannon), 1ST DOWN.	R17
	1-10	PSU35	(05:38) #24 K.Lee rush for 5 yards gain to the PSU40 (#4 D.Belton; #8 M.Hankins).	D10
	2-5 1-10	PSU46	(05:11) #24 K.Lee rush for 6 yards gain to the PSU46 (#26 K.Merriweather), 1ST DOWN. (04:56) #24 K.Lee rush for 1 yard gain to the PSU47 (#92 J.Waggoner; #94 Y.Black).	R18
			(04:35) #2 T.Roberson pass complete to #3 P.Washington for 5 yards to the IOW48 (#31 J.Campbell), out of bounds.	
			(04:16) #2 T.Roberson rush for 1 yard gain to the IOW47 (#94 Y.Black; #97 Z.VanValkenburg). (03:44) #2 T.Roberson pass complete to #24 K.Lee for 2 yards to the IOW45 (#8 M.Hankins). 8 plays, 30 yards, 02:47	
			arts at 03:39	
			(03:36) #15 T.Goodson rush for 7 yards gain to the PSU48 (#16 J.Brown). (02:56) #15 T.Goodson rush for 0 yards to the PSU48 (#16 J.Brown). (02:50) Timeout by PSU.	
	3-3		(02:49) #7 S.Petras rush for 4 yards loss to the IOW48 (#40 J.Luketa). (02:44) Timeout by PSU.	
	4-7		(02:43) #9 T.Taylor punt 44 yards to the PSU08 fair catch by #5 J.Dotson at PSU08. 3 plays, 3 yards, 01:01	
	Donn	C+ Auiv	a atarta at 00:20	

Penn St. drive starts at 02:38

- 1-10 PSU08 (02:38) #2 T.Roberson pass incomplete to #5 J.Dotson.
- 2-10 PSU08 (02:30) #2 T.Roberson pass incomplete to #6 C.Sullivan-Brown.
 3-10 PSU08 (02:24) #2 T.Roberson pass incomplete to #5 J.Dotson QB hurried by #4 D.Belton.
- 4-10 PSU08 (02:18) #2 T.Roberson pass intercepted by #8 M.Hankins at PSU25 PENALTY IOW UNS: Unsportsmanlike Conduct 15 yards from PSU25 to PSU40.

4 plays, 0 yards, 00:25

lowa drive starts at 02:13

- 1-10 PSU40 (01:37) #15 T.Goodson rush for 1 yard loss to the PSU41 (#17 A.Ebiketie). (01:28) Timeout by PSU.
- 2-11 PSU41 Kneel down by lowa at PSU44 for loss of 3 yards.
 3-14 PSU44 Kneel down by lowa at PSU47 for loss of 3 yards.
 4-17 PSU47 PENALTY IOW Delay Of Game declined.



4-17 PSU47 (00:39) #9 T.Taylor punt 39 yards to the PSU08 fair catch by #5 J.Dotson at PSU08.

3 plays, -7 yards, 01:34

Penn St. drive starts at 00:39

1-10 PSU08 (00:39) #2 T.Roberson rush for 3 yards gain to the PSU11 (#13 J.Evans).

PSU11 (00:18) #2 T.Roberson pass incomplete to #13 K.Lambert-Smith. 2-7

PSU11 (00:13) #2 T.Roberson pass incomplete to #86 B.Strange.
PSU11 (00:08) #2 T.Roberson pass incomplete to #5 J.Dotson QB hurried by #4 D.Belton.

4 plays, 3 yards, 00:37

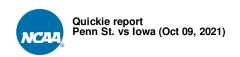
lowa drive starts at 00:02

1-10 PSU11 Kneel down by Iowa at PSU13 for loss of 2 yards.

1 plays, -2 yards, 00:02

		Time		1st Downs			Conve	ersions			
Summary	Score	Poss	R	Р	X	Т	3rd	4td	Rushing	Passing	Penalties
Penn St.	0	06:45	2	0	0	2	0-5	0-3	9-31	4-13-1-12	5-26
lowa	10	08:15	2	2	0	4	1-5	0-0	14-6	3-5-0-88	1-15





FOURTH QUARTER	PSU	IOW
Score	0	10
FIRST DOWNS	2	4
RUSHES-YARDS (NET)	9-31	14-6
PASSING YDS (NET)	12	88
Passes Cmp-Att-Int	4-13-1	3-5-0
TOTAL OFFENSE PLAYS-YARDS	22-43	19-94
Fumble Returns-Yards	0-0	0-0
Punt Returns-Yards	0-0	0-0
Kickoff Returns-Yards	0-0	0-0
Interception Returns-Yards	0-0	1-0
Punts (Number-Avg)	2-42.0	3-45.3
Fumbles-Lost	0-0	0-0
Penalties-Yards	5-26	1-15
Possession Time	06:45	08:15
Third-Down Conversions	0 of 5	1 of 5
Fourth-Down Conversions	0 of 3	0 of 0
Red-Zone Scores-Chances	0-0	1-2
PENN ST.	IOWA	

PENN SI.									
Rushing	No.	Gain	Loss	Net	TD	Lg	Avg		
Ta'Quan Roberson	4	16	0	16	0	10	4.0		
Keyvone Lee	5	15	0	15	0	6	3.0		

Passing	C-A-I Y		Yds T	D Lo	ng	Sack	
Ta'Quan Roberson	4-13-1		12	0 5	5	0	
Receiving	TAR	No.	Yards	YAC	TD	Long	
KeAndre Lambert-Smith	3	1	5	5	0	5	
Parker Washington	2	1	5	4	0	5	
Keyvone Lee	1	1	2	0	0	2	
Jahan Dotson	4	1	0	2	0	0	
Punting	No.	Yds	Avg	Long	In20	ТВ	
Jordan Stout	2	84	42.0	46	0	0	
Punt Returns	No. Ya		Yards	TD	L	.ong	
Kick Returns	No.	No. Yards		TD	L	.ong	
Tackles	UA-A		Total	Sack	s	TFL	
Arnold Ebiketie	3-1		4	0.0		1.0	
Daequan Hardy	2-0	2		1.0		2.0	
Jaquan Brisker	2-0		2	0.0		0.0	
Ji'Ayir Brown	2-0		2	0.0		0.0	
Qtr Time Scoring Play							

Rushing	No.	Gain	Loss	Net	TD	Lg	Avg
Tyler Goodson	7	21	5	16	0	12	2.3
Charlie Jones	1	7	0	7	0	7	7.0
TEAM	3	0	8	-8	0	0	-2.7
Spencer Petras	3	3	12	-9	0	3	-3.0
Passing	C-A-I	,	Yds	TD	Long		Sack
Spencer Petras	3-5-0		88	1	44		1
Receiving	TAR	No.	Yards	s YA	C 7	ΓD	Long
Nico Ragaini	2	2	46	18	8	1	44
Keagan Johnson	1	1	42	3	6	0	42
Tyrone Tracy Jr.	1	0	0	C)	0	0
Arland Bruce IV	1	0	0	C)	0	0
Punting	No.	Yds	Avg	Lor	ng	In20	ТВ
Tory Taylor	3	136	45.3	53	3	3	0
Punt Returns	No.		Yards	-	TD	L	.ong

Punt Returns	No.	Yards	TD	Long	
Kick Returns	No.	Yards	TD	Long	
Tackles	UA-A	Total	Sacks	TFL	
Zach VanValkenburg	1-2	3	0.0	0.0	
Joe Evans	1-1	2	0.0	0.0	
Matt Hankins	1-1	2	0.0	0.0	
Yahya Black	0-2	2	0.0	0.0	
				V-H	
			•	0-3	

 4th
 08:08
 IOW - #10 C.Shudak 36 yd FG, 6-32, 02:27
 0-3

 4th
 06:26
 IOW - #89 N.Ragaini 44 yd pass from #7 S.Petras (#10 C.Shudak kick), 1-44, 00:09
 0-10

