

SCORE BY QUARTERS

Team	1st	2nd	3rd	4th	Total
West Virginia	7	3	3	7	20
Baylor	21	7	14	3	45

SCORING SUMMARY

Qtr	Time	Scoring Play	V-H
1st	14:19	BAY - #9 T.Thornton 75 yd pass from #11 G.Bohanon (#98 I.Hankins kick), 2-75, 00:41	0-7
1st	12:41	WVU - #10 S.Ryan 12 yd pass from #2 J.Doege (#48 C.Legg kick), 6-75, 01:38	7-7
1st	09:22	BAY - #86 B.Sims 10 yd pass from #11 G.Bohanon (#98 I.Hankins kick), 8-75, 03:19	7-14
1st	05:24	BAY - #11 G.Bohanon 1 yd rush (#98 I.Hankins kick), 5-48, 02:09	7-21
2nd	09:52	BAY - #9 T.Thornton 11 yd pass from #11 G.Bohanon (#98 I.Hankins kick), 5-86, 01:48	7-28
2nd	06:17	WVU - #48 C.Legg 29 yd FG, 11-66, 03:30	10-28
3rd	09:17	WVU - #48 C.Legg 27 yd FG, 12-78, 05:43	13-28
3rd	08:43	BAY - #86 B.Sims 29 yd pass from #11 G.Bohanon (#98 I.Hankins kick), 3-47, 00:33	13-35
3rd	04:37	BAY - #7 A.Smith 31 yd rush (#98 I.Hankins kick), 6-69, 01:48	13-42
4th	10:12	BAY - #98 I.Hankins 45 yd FG, 9-46, 03:09	13-45
4th	04:18	WVU - #6 G.Greene 13 yd rush (#48 C.Legg kick), 12-85, 05:48	20-45

TIME DETAILS

Kickoff time: 11:03 AM End of Game: 02:27 PM Total elapsed: 03:24

OFFICIALS

Referee: Kevin Hassell Umpire: Apollo Martin Linesman: Al Green Line judge: David Young Back judge: Joel Wetzel Field judge: Ed Vinzant Side judge: Steve Heiman Center judge: Stacy Hardin Replay Official: Dan Kapral

WEATHER

Weather: Sunny 80 F Wind: South 13 mph





Points off Turnover

7

FULL GAME	WVU	BAY
FIRST DOWNS	24	21
Rushing	9	6
Passing	11	14
Penalty	4	1
NET YARDS RUSHING	90	171
Rushing Attempts	38	32
Average Per Rush	2.4	5.3
Rushing Touchdowns	1	2
Yards Gained Rushing	146	178
Yards Lost Rushing	56	7
NET YARDS PASSING	272	354
Completions-Attempts-Int	24-37-1	20-31-0
Average Per Attempt	7.4	11.4
Average Per Completion	11.3	17.7
Passing Touchdowns	1	4
TOTAL OFFENSE YARDS	362	525
Total offense plays	75	63
Average Gain Per Play	4.8	8.3
Fumbles: Number-Lost	1-0	0-0
Penalties: Number-Yards	8-68	6-59
PUNTS-YARDS	7-336	5-237
Average Yards Per Punt	48.0	47.4
Net Yards Per Punt	42.1	39.4
Inside 20	1	1
50+ Yards	2	2
Touchbacks	1	2
Fair catch	2	3
KICKOFF-YARDS	4-239	8-491
Average Yards Per Kickoff	59.8	61.4
Net Yards Per Kickoff	40.5	40
Touchbacks	2	5
Fair Catch Yards	0	0
Punt returns: Number-Yards-TD	0-0-0	3-21-0
Average Per Return	0.0	7.0
Kickoff returns: Number-Yds-TD	3-46-0	2-27-0
Average Per Return	15.3	13.5
Interceptions: Number-Yds-TD	0-0-0	1-0-0
Fumble Returns: Number-Yds-TD	0-0-0	0-0-0
Miscellaneous Yards	0	0
Possession Time	34:21	25:39
1st Quarter	06:56	08:04
2nd Quarter	06:56	08:04
3rd Quarter	11:24	03:36
4th Quarter	09:05	05:55
Third-Down Conversions	3-15	3-11
Fourth-Down Conversions	0-0	2-2
Red-Zone Scores-Chances	4-4	3-3
Touchdowns	2-4	3-3
Field goals	2-4	0-3
Sacks By: Number-Yards	0-0	6-46
PAT Kicks	2-2	6-6
Field Goals	2-2	1-1
Bointa off Turnovor	0	7



0



FULL GAME

WEST VIRGINIA

RUSHING	No.	Gain	Loss	Net	TD	Lg	Avg
Garrett Greene	10	70	15	55	1	18	5.5
Leddie Brown	12	44	0	44	0	10	3.7
Justin Johnson Jr.	8	18	5	13	0	6	1.6
Winston Wright	1	1	0	1	0	1	1.0
Jarret Doege	7	13	36	-23	0	11	-3.3
Totals:	38	146	56	90	1	18	2.4

PASSING	C-A	-I	Yds	TD	L	ong	Sack
Jarret Doege	20-3	1-1	237	1		53	5
Garrett Greene	4-6	-0	35	0		25	1
Totals:	24-3	7-1	272	1		53	6
RECEIVING	TAR	No.	Yard	s \	AC	TD	Long
Winston Wright	9	6	86		18	0	25
Sam James	6	5	70		42	0	53
Isaiah Esdale	8	5	49		19	0	24
Bryce Ford-Wheaton	6	4	45		26	0	15
Leddie Brown	3	2	8		15	0	5
Sean Ryan	2	1	12		0	1	12
Justin Johnson Jr.	2	1	2		6	0	2
Mike O'Laughlin	1	0	0		0	0	0
Totals:	37	24	272	2	126	1	53

PUNTING			No.	Yds	Avg	Lo	ng	In20	ΤВ
Tyler Sumpter			7	336	48.0	7	2	1	1
	Tot	als:	7	336	48.0	7	2	1	1
RETURNS		Pun	t	1	Kickof	f	l	nterce	pt
	No	Yds	Lg	No	Yds	Lg	No	Yds	Lg
Winston Wright	0	0	0	2	35	23	0	0	0
Graeson Malashevich	0	0	0	1	11	11	0	0	0
Totals:	0	0	0	3	46	23	0	0	0

FIELD GOALS	Qtr	Tim	e	Dist	R	esult
Casey Legg	2nd	06:	17	29	G	OOD
Casey Legg	3rd	09:	17	27	G	OOD
KICKOFFS	No.	Yard	s	Avg	тв	OB
Evan Staley	4	239		59.8	2	0
ALL-PURPOSE	Rush	Rcv	KR	PR	IR	Total
Winston Wright	1	86	35	0	0	122
Sam James	0	70	0	0	0	70
Garrett Greene	55	0	0	0	0	55
Leddie Brown	44	8	0	0	0	52
FUMBLES						

BAYLOR

RUSHING			No.	G	ain	Loss	Ν	et	TD) L	g	Avg
Abram Smith			11	8	88	1	8	7	1	3	1	7.9
Trestan Ebner			8	ļ	53	0	5	3	0	3	0	6.6
Taye McWilliams			5	1	25	0	2	5	0	1	4	5.0
Gerry Bohanon			6		12	6	6	6	1	6	5	1.0
Josh Fleeks			1		0	0	()	0	C)	0.0
R.J. Sneed			1		0	0	(C	0	C)	0.0
	Tota	ls:	32	1	78	7	17	71	2	3	1	5.3
PASSING			С	-A	-1	Yds	Т	D	Lo	ong	S	ack
Gerry Bohanon			18-	-29	9-0	336	4	1	7	75		0
Blake Shapen			2-	-2-	0	18	()	1	15		0
	Tot	als:	20-	-31	1-0	354	4	1	7	75		0
RECEIVING			TAF	R	No.	Yard	ls	YA	C	TD	L	.ong
Tyquan Thornton			13		8	187	7	10)2	2		75
Drew Estrada			6		4	90		3	5	0		58
Ben Sims			3		2	39		1		2		29
Trestan Ebner			2		2	0		1	0	0		0
Hal Presley			1		1	15		З	3	0		15
Gavin Yates			1		1	11		C)	0		11
R.J. Sneed			2		1	9		4	ł	0		9
Jaylen Ellis			1		1	3		C)	0		3
Drake Dabney			1		0	0		C)	0		0
Abram Smith			1		0	0		0)	0		0
	Tot	als:	31		20	354		15	55	4		75
PUNTING			No.		Yds	Avg		Loi	ng	In2	0	ΤВ
Issac Power			5		237	47.4	ŀ	56	6	1		2
	Tot		5		237			5	6	1		2
RETURNS		Pur	nt			Kicko	ff			Inter		pt
	No	Yd		<u> </u>	No		1	g	No) Ye	st	Lg
Trestan Ebner	3	21			1	20		20	0	()	0
Josh Fleeks	0	0	0		1	7		7	0	(0
Jalen Pitre	0	0	0		0	0	_	C	1	(_	0
Totals:	3	21			2	27	2	0	1	0		0
FIELD GOALS			Qt		-	Time	-	Dis				ult
Isaiah Hankins			4t	h	-	10:12	I	45	5	G	iO	DD

KICKOFFS	No.	Yard	s .	Avg	тв	OB
Noah Rauschenberg	8	491		61.4	5	0
ALL-PURPOSE	Rush	Rcv	KR	PR	IR	Total
Tyquan Thornton	0	187	0	0	0	187
Trestan Ebner	53	0	20	21	0	94
Drew Estrada	0	90	0	0	0	90
Abram Smith	87	0	0	0	0	87



Baylor - None





FULL GAME WEST VIRGINIA

# Name	Sc	olo	Ast	Total	Sacks-Yds	TFL-Yds	FF	FR-Yds	Int-Yds	BrUp	Blks	QBH
7 Josh Chandler-S	semedo !	5	1	6	0.0-0	0.5-0	0	0-0	0-0	2	0	0
29 Sean Mahone	ł	5	0	5	0.0-0	0.0-0	0	0-0	0-0	0	0	0
4 Alonzo Addae	ł	5	0	5	0.0-0	0.0-0	0	0-0	0-0	0	0	0
3 Jackie Matthews	6 2	2	3	5	0.0-0	0.5-1	0	0-0	0-0	0	0	0
45 Taurus Simmon	s ž	2	2	4	0.0-0	0.0-0	0	0-0	0-0	0	0	0
5 Lance Dixon	;	3	0	3	0.0-0	0.0-0	0	0-0	0-0	0	0	0
6 Exree Loe	:	2	1	3	0.0-0	0.0-0	0	0-0	0-0	0	0	0
47 Deshawn Stever	าร 2	2	1	3	0.0-0	0.0-0	0	0-0	0-0	0	0	0
15 Reese Smith	:	2	0	2	0.0-0	0.0-0	0	0-0	0-0	0	0	0
23 Charles Woods	:	2	0	2	0.0-0	0.0-0	0	0-0	0-0	0	0	0
55 Dante Stills	:	2	0	2	0.0-0	1.0-5	0	0-0	0-0	0	0	0
2 Darryl Porter Jr.	:	2	0	2	0.0-0	0.0-0	0	0-0	0-0	1	0	0
23 Ja'Corey Hamm	ett 2	2	0	2	0.0-0	0.0-0	0	0-0	0-0	0	0	0
11 Nicktroy Fortune	• · ·	1	1	2	0.0-0	0.0-0	0	0-0	0-0	1	0	0
91 Sean Martin	(0	2	2	0.0-0	0.0-0	0	0-0	0-0	0	0	0
10 Jared Bartlett	(0	2	2	0.0-0	0.0-0	0	0-0	0-0	0	0	0
8 VanDarius Cowa	in [.]	1	0	1	0.0-0	0.0-0	0	0-0	0-0	0	0	0
95 Jordan Jeffersor	י ו	1	0	1	0.0-0	1.0-1	0	0-0	0-0	0	0	0
22 Aubrey Burks		1	0	1	0.0-0	0.0-0	0	0-0	0-0	0	0	0
27 Davis Mallinger		1	0	1	0.0-0	0.0-0	0	0-0	0-0	0	0	0
20 Andrew Wilson-I	amp	1	0	1	0.0-0	0.0-0	0	0-0	0-0	0	0	0
96 Edward Vesterin	ien (0	1	1	0.0-0	0.0-0	0	0-0	0-0	0	0	0
	Totals 4	12	14	56	0.0-0	3.0-7	0	0-0	0-0	4	0	0

BAYLOR

#	Name		Solo	Ast	Total	Sacks-Yds	TFL-Yds	FF	FR-Yds	Int-Yds	BrUp	Blks	QBH
2	Terrel Bernard		9	0	9	1.0-10	1.0-10	0	0-0	0-0	0	0	0
54	Brayden Utley		5	1	6	0.0-0	1.0-5	0	0-0	0-0	0	0	0
8	Jalen Pitre		5	0	5	0.0-0	0.0-0	0	0-0	1-0	0	0	0
22	JT Woods		5	0	5	0.0-0	0.0-0	0	0-0	0-0	0	0	0
3	Raleigh Texada		4	1	5	0.0-0	0.0-0	0	0-0	0-0	0	0	0
13	Al Walcott		4	1	5	0.0-0	0.0-0	0	0-0	0-0	0	0	0
14	Devin Neal		3	2	5	0.0-0	0.0-0	0	0-0	0-0	0	0	0
52	Matt Jones		2	3	5	0.0-0	0.0-0	0	0-0	0-0	0	0	1
55	Garmon Randolph		4	0	4	1.0-4	1.0-4	0	0-0	0-0	0	0	0
4	Christian Morgan		2	1	3	0.0-0	0.0-0	0	0-0	0-0	1	0	0
62	Siaki Ika		2	1	3	2.0-13	2.0-13	0	0-0	0-0	0	0	0
34	Ashton Logan		2	0	2	0.0-0	0.0-0	0	0-0	0-0	1	0	1
93	Victor Obi		2	0	2	1.0-10	1.0-10	0	0-0	0-0	0	0	0
90	TJ Franklin		1	1	2	1.0-9	1.0-9	0	0-0	0-0	0	0	1
95	Gabe Hall		1	0	1	0.0-0	0.0-0	0	0-0	0-0	0	0	1
5	Dillon Doyle		1	0	1	0.0-0	0.0-0	0	0-0	0-0	0	0	0
45	Bryson Jackson		1	0	1	0.0-0	0.0-0	0	0-0	0-0	0	0	0
33	Will Williams		1	0	1	0.0-0	0.0-0	0	0-0	0-0	0	0	0
23	Zeke Brown		1	0	1	0.0-0	0.0-0	0	0-0	0-0	0	0	0
96	Cole Maxwell		0	1	1	0.0-0	0.0-0	0	0-0	0-0	0	0	1
37	Mark Milton		0	0	0	0.0-0	0.0-0	0	0-0	0-0	1	0	0
98	Chidi Ogbonnaya		0	0	0	0.0-0	0.0-0	0	0-0	0-0	0	0	1
		Totals	55	12	67	6.0-46	7.0-51	0	0-0	1-0	3	0	6





WEST VIRGINIA

			Drive Started			Drive End	ed	Cons	umed
Team	Qtr	Spot	Time	Obtained	Spot	Time	How lost	PI - Yds	TOP
WVU	1st	WVU25	14:19	Kickoff	BAY00	12:41	*TOUCHDOWN	6 - 75	01:38
WVU		WVU23	09:17	Kickoff	WVU39	07:33	Interception	5 - 16	01:44
WVU		WVU25	05:24	Kickoff	WVU45	01:55	Punt	7 - 20	03:29
WVU	2nd	WVU20	13:04	Punt	WVU43	11:40	Punt	4 - 23	01:24
WVU		WVU22	09:47	Kickoff	BAY12	06:17	*FIELD GOAL	11 - 66	03:30
WVU		WVU09	04:09	Punt	WVU05	02:33	Punt	34	01:36
WVU		WVU20	00:21	Punt	WVU22	00:00	End of half	1 - 2	00:21
WVU	3rd	WVU12	15:00	Kickoff	BAY10	09:17	*FIELD GOAL	12 - 78	05:43
WVU		WVU25	08:43	Kickoff	WVU31	06:25	Punt	5 - 6	02:18
WVU		WVU25	04:37	Kickoff	WVU40	01:14	Punt	5 - 15	03:23
WVU	4th	WVU23	00:00	Kickoff	WVU30	13:21	Punt	3 - 7	13:21
WVU		WVU15	10:06	Kickoff	BAY00	04:18	*TOUCHDOWN	12 - 85	05:48
WVU		WVU36	02:57	Punt	WVU28	01:25	Punt	3 - 2	01:32
West Virg	inia		Q1	Q2	Q3	Q4	H1	H2	Total
Time of po	ssession		06:56	06:56	11:24	09:05	13:52	20:29	34:21
3rd down c	onversions		1-4	1-4	0-3	1-4	2-8	1-7	3-15
Average fie	eld position		WVU24	WVU18	WVU21	WVU2	5 WVU21	WVU23	WVU22
4th down c	onversions		0-0	0-0	0-0	0-0	0-0	0-0	0-0

BAYLOR

Average field position 4th down conversions

	Í		Drive S	tarted			Driv	e Ende	d	Consu	umed
Team	Qtr	Spot	Time	Obtai	ned	Spot	Time		How lost	PI - Yds	TOP
BAY	1st	BAY25	15:00	Kick	off	WVU00	14:19		*TOUCHDOWN	2 - 75	00:41
BAY		BAY25	12:41	Kick	off	WVU00	09:22		*TOUCHDOWN	8 - 75	03:19
BAY		WVU48	07:33	Interce	ption	WVU00	05:24		*TOUCHDOWN	5 - 48	02:09
BAY		BAY21	01:55	Pu	nt	BAY44	13:04		Punt	8 - 23	03:51
BAY	2nd	BAY14	11:40	Pu	nt	WVU00	09:52		*TOUCHDOWN	5 - 86	01:48
BAY		BAY26	06:10	Kick	off	BAY40	04:09		Punt	5 - 14	02:01
BAY		BAY49	02:33	Pu	nt	WVU45	00:21		Punt	3 - 6	02:12
BAY	3rd	WVU47	09:16	Kick	off	WVU00	08:43		*TOUCHDOWN	3 - 47	00:33
BAY		BAY31	06:25	Pu	nt	WVU00	04:37		*TOUCHDOWN	6 - 69	01:48
BAY		BAY20	01:14	Pu	nt	BAY28	00:00		Punt	3 - 8	01:14
BAY	4th	BAY28	13:21	Pu	nt	WVU26	10:12		*FIELD GOAL	9 - 46	03:09
BAY		BAY22	04:13	Kick	off	BAY28	02:57		Punt	3 - 6	01:16
BAY		BAY10	01:25	Pu	nt	BAY47	00:00		End of half	4 - 37	01:25
Baylor				Q1	Q2	Q3		Q4	H1	H2	Total
Time of po	ssession			08:04	08:04	03:36		05:55	16:08	09:31	25:39
3rd down c	onversions			2-4	0-2	1-2		0-3	2-6	1-5	3-11

BAY35

0-0

BAY20

1-1

BAY30

1-1

BAY27

1-1

BAY29

2-2

BAY31

1-1

BAY30

0-0





			Drive Star	ted		Drive E	Ended	Consu	med
Team	Qtr	Spot	Time	Obtained	Spot	Time	How lost	PI - Yds	TOP
BAY	1st	BAY25	15:00	Kickoff	WVU00	14:19	*TOUCHDOWN	2 - 75	00:41
WVU		WVU25	14:19	Kickoff	BAY00	12:41	*TOUCHDOWN	6 - 75	01:38
BAY		BAY25	12:41	Kickoff	WVU00	09:22	*TOUCHDOWN	8 - 75	03:19
WVU		WVU23	09:17	Kickoff	WVU39	07:33	Interception	5 - 16	01:44
BAY		WVU48	07:33	Interception	WVU00	05:24	*TOUCHDOWN	5 - 48	02:09
WVU		WVU25	05:24	Kickoff	WVU45	01:55	Punt	7 - 20	03:29
BAY		BAY21	01:55	Punt	BAY44	13:04	Punt	8 - 23	03:51
WVU	2nd	WVU20	13:04	Punt	WVU43	11:40	Punt	4 - 23	01:24
BAY		BAY14	11:40	Punt	WVU00	09:52	*TOUCHDOWN	5 - 86	01:48
WVU		WVU22	09:47	Kickoff	BAY12	06:17	*FIELD GOAL	11 - 66	03:30
BAY		BAY26	06:10	Kickoff	BAY40	04:09	Punt	5 - 14	02:01
WVU		WVU09	04:09	Punt	WVU05	02:33	Punt	34	01:36
BAY		BAY49	02:33	Punt	WVU45	00:21	Punt	3 - 6	02:12
WVU		WVU20	00:21	Punt	WVU22	00:00	End of half	1 - 2	00:21
WVU	3rd	WVU12	15:00	Kickoff	BAY10	09:17	*FIELD GOAL	12 - 78	05:43
BAY		WVU47	09:16	Kickoff	WVU00	08:43	*TOUCHDOWN	3 - 47	00:33
WVU		WVU25	08:43	Kickoff	WVU31	06:25	Punt	5 - 6	02:18
BAY		BAY31	06:25	Punt	WVU00	04:37	*TOUCHDOWN	6 - 69	01:48
WVU		WVU25	04:37	Kickoff	WVU40	01:14	Punt	5 - 15	03:23
BAY		BAY20	01:14	Punt	BAY28	00:00	Punt	3 - 8	01:14
WVU	4th	WVU23	00:00	Kickoff	WVU30	13:21	Punt	3 - 7	13:21
BAY		BAY28	13:21	Punt	WVU26	10:12	*FIELD GOAL	9 - 46	03:09
WVU		WVU15	10:06	Kickoff	BAY00	04:18	*TOUCHDOWN	12 - 85	05:48
BAY		BAY22	04:13	Kickoff	BAY28	02:57	Punt	3 - 6	01:16
WVU		WVU36	02:57	Punt	WVU28	01:25	Punt	3 - 2	01:32
BAY		BAY10	01:25	Punt	BAY47	00:00	End of half	4 - 37	01:25



WEST VIRGINIA

Pos	##	OFFENSE	Pos	##	OFFENSE
WR	1	Wright, Winston	RB	7	Smith, Abram
QB	2	Doege, Jarret	WR	9	Thornton, Tyquan
WR	3	Prather, Kaden	QB	11	Bohanon, Gerry
RB	4	Brown, Leddie	WR	18	Estrada, Drew
WR	10	Ryan, Sean	WR	21	Fleeks, Josh
OL	50	Yates, Brandon	OL	55	Newman, Xavier
OL	52	Moorer, Parker	OL	58	Byers, Gavin
OL	54	Frazier, Zach	OL	63	Miller, Grant
OL	72	Nester, Doug	OL	66	Gall, Jacob
DL	74	Gmiter, James	OL	76	Galvin, Connor
TE	87	O'Laughlin, Mike	TE	86	Sims, Ben
Pos	##	DEFENSE	Pos	##	DEFENSE
Pos CB	## 2	DEFENSE Porter Jr., Darryl	Pos LB	## 2	DEFENSE Bernard, Terrel
СВ	2	Porter Jr., Darryl	LB	2	Bernard, Terrel
CB CB	2 3	Porter Jr., Darryl Matthews, Jackie	LB CB	2 3	Bernard, Terrel Texada, Raleigh
CB CB S	2 3 4	Porter Jr., Darryl Matthews, Jackie Addae, Alonzo	LB CB S	2 3 4	Bernard, Terrel Texada, Raleigh Morgan, Christian
CB CB S LB	2 3 4 6	Porter Jr., Darryl Matthews, Jackie Addae, Alonzo Loe, Exree	LB CB S LB	2 3 4 5	Bernard, Terrel Texada, Raleigh Morgan, Christian Doyle, Dillon
CB CB S LB LB	2 3 4 6 7	Porter Jr., Darryl Matthews, Jackie Addae, Alonzo Loe, Exree Chandler-Semedo, Josh	LB CB S LB S	2 3 4 5 8	Bernard, Terrel Texada, Raleigh Morgan, Christian Doyle, Dillon Pitre, Jalen
CB CB S LB LB LB	2 3 4 6 7 10	Porter Jr., Darryl Matthews, Jackie Addae, Alonzo Loe, Exree Chandler-Semedo, Josh Bartlett, Jared	LB CB S LB S CB	2 3 4 5 8 13	Bernard, Terrel Texada, Raleigh Morgan, Christian Doyle, Dillon Pitre, Jalen Walcott, Al
CB CB S LB LB LB CB	2 3 4 6 7 10 11	Porter Jr., Darryl Matthews, Jackie Addae, Alonzo Loe, Exree Chandler-Semedo, Josh Bartlett, Jared Fortune, Nicktroy	LB CB S LB S CB S	2 3 4 5 8 13 22	Bernard, Terrel Texada, Raleigh Morgan, Christian Doyle, Dillon Pitre, Jalen Walcott, Al Woods, JT
CB CB S LB LB LB CB CB DL	2 3 4 6 7 10 11 12	Porter Jr., Darryl Matthews, Jackie Addae, Alonzo Loe, Exree Chandler-Semedo, Josh Bartlett, Jared Fortune, Nicktroy Alston, Taijh	LB CB S LB S CB S S LB	2 3 4 5 8 13 22 55	Bernard, Terrel Texada, Raleigh Morgan, Christian Doyle, Dillon Pitre, Jalen Walcott, Al Woods, JT Randolph, Garmon

BAYLOR

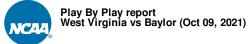
West Virginia

0-Ford-Wheaton, Bryce, 5-Dixon, Lance, 6-Greene, Garrett, 8-Cowan, VanDarius, 9-Esdale, Isaiah, 13-James, Sam, 14-Ruffin, Malachai, 15-Smith, Reese, 20-Wilson-Lamp, Andrew, 22-Burks, Aubrey, 23-Woods, Charles, 23-Hammett, Ja'Corey, 24-Mathis, Tony, 25-McLeod, Saint, 26-Johnson Jr., Justin, 27-Mallinger, Davis, 30-Staley, Evan, 31-Mosby, Quamaezius, 35-Sumpter, Tyler, 40-McGhee, Kolton, 43-Watkins Jr., Eddie, 43-Brinkman, Austin, 44-Carr, Lanell, 45-Simmons, Taurus, 45-Ambrosino, Derek, 47-Stevens, Deshawn, 48-Legg, Casey, 52-Thornton, Jalen, 58-Malone, Nick, 79-Hughes, John, 85-Banks, T.J., 89-Malashevich, Graeson, 91-Martin, Sean, 95-Jefferson, Jordan, 96-Vesterinen, Edward

Baylor

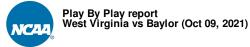
0-Sneed, R.J., 1-Ebner, Trestan, 12-Shapen, Blake, 13-Jones, Qualan, 14-Neal, Devin, 16-Presley, Hal, 19-McCarty, AJ, 21-Reed, Chateau, 22-McWilliams, Taye, 23-Brown, Zeke, 25-Hanspard Jr., Byron, 25-Clarke, Jacoby, 29-Shupp, Jackson, 31-Speaks, Griffin, 33-Williams, Will, 34-Logan, Ashton, 37-Milton, Mark, 39-Delashaw, Colby, 41-Miller, Brooks, 43-Yates, Gavin, 43-Power, Issac, 45-Jackson, Bryson, 47-Rodoni, Thor, 52-Kimble, Jackson, 52-Jones, Matt, 54-Utley, Brayden, 54-Mazzccua, Micah, 57-Valentin, Johncarlo, 72-Jeffery, Mose, 75-Ellis, Elijah, 84-Ellis, Jaylen, 88-Jones, Seth, 89-Dabney, Drake, 90-Franklin, TJ, 93-Obi, Victor, 98-Ogbonnaya, Chidi, 98-Hankins, Isaiah, 99-Rauschenberg, Noah





1st Quarter

1st Quarter	
West Virginia wins toss and defers; BAY will receive; WVU will defend North end-zone.	
#30 E.Staley kickoff 65 yards to the BAY00, Touchback. Baylor drive starts at 15:00	
1-10 BAY25 (14:59) #21 J.Fleeks rush for 0 yards to the BAY25 (#29 S.Mahone), out of bounds. 2-10 BAY25 (14:28) #11 G.Bohanon pass complete to #9 T.Thornton for 75 yards to the WVU00 TOUCHDOWN, clock 14:19, 1ST	P1
DOWN.	
WVU03 #98 I.Hankins kick attempt good. West Virginia 0, Baylor 7.	
2 plays, 75 yards, 00:41	4
#99 N.Rauschenberg kickoff 65 yards to the WVU00, Touchback.	
West Virginia drive starts at 14:19 (14:19) Timeout by WVU.	
1-10 WVU25 (14:19) #4 L.Brown rush for 6 yards gain to the WVU31 (#3 R.Texada).	
2-4 WVU31 (13:51) #2 J.Doege pass complete to #4 L.Brown for 3 yards to the WVU34 (#55 G.Randolph), out of bounds.	D1
3-1 WVU34 (13:29) #4 L.Brown rush for 1 yard gain to the WVU35 (#8 J.Pitre), 1ST DOWN. 1-10 WVU35 (13:07) #2 J.Doege pass complete to #13 S.James for 53 yards to the BAY12 (#22 J.Woods), 1ST DOWN.	R1 P2
1-10 BAY12 (12:46) #2 J.Doege pass incomplete to #10 S.Ryan.	
2-10 BAY12 (12:41) #2 J.Doege pass complete to #10 S.Ryan for 12 yards to the BAY00 TOUCHDOWN, clock 12:41, 1ST DOWN.	P3
BAY03 #48 C.Legg kick attempt good. West Virginia 7, Baylor 7.	
6 plays, 75 yards, 01:38	I
#30 E.Staley kickoff 65 yards to the BAY00, Touchback.	
Baylor drive starts at 12:41 1-10 BAY25 (12:41) #11 G.Bohanon rush for 1 yard loss to the BAY24 (#3 J.Matthews; #7 J.Chandler-Semedo).	
2-11 BAY24 (12:08) #11 G.Bohanon pass incomplete to #9 T.Thornton.	
3-11 BAY24 (12:05) PENALTY WVU Offside (#12 T.Alston) 5 yards from BAY24 to BAY29. NO PLAY.	
 3-6 BAY29 (12:05) #1 T.Ebner rush for 5 yards gain to the BAY34 (#29 S.Mahone). 4-1 BAY34 (11:21) #7 A.Smith rush for 4 yards gain to the BAY38 (#7 J.Chandler-Semedo), 1ST DOWN. 	R2
1-10 BAY38 (11:03) #11 G.Bohanon pass complete to #9 T.Thornton for 44 yards to the WVU18, End Of Play, 1ST DOWN.	P3
1-10 WVU18 (10:34) #11 G.Bohanon rush for 3 yards gain to the WVU15 (#4 A.Addae).	
 2-7 WVU15 (10:08) #7 A.Smith rush for 5 yards gain to the WVU10 (#5 L.Dixon). 3-2 WVU10 (09:23) #11 G.Bohanon pass complete to #86 B.Sims for 10 yards to the WVU00 TOUCHDOWN, clock 09:22, 1ST DOWN, 	P4
PENALTY WVU Offside declined.	
WVU03 #98 I.Hankins kick attempt good. West Virginia 7, Baylor 14.	
8 plays, 75 yards, 03:19	
#99 N.Rauschenberg kickoff 65 yards to the WVU00 #1 W.Wright return 23 yards to the WVU23 (#4 C.Morgan).	
West Virginia drive starts at 09:17	
 1-10 WVU23 (09:17) #2 J.Doege pass complete to #13 S.James for 8 yards to the WVU31 (#8 J.Pitre). 2-2 WVU31 (08:43) #4 L.Brown rush for 4 yards gain to the WVU35 (#2 T.Bernard), 1ST DOWN. 	R4
1-10 WVU35 (08:16) #4 L.Brown rush for 4 yards gain to the WVU39 (#95 G.Hall).	
 2-6 WVU39 (07:45) #2 J.Doege pass incomplete to #9 I.Esdale QB hurried by #95 G.Hall. 3-6 WVU39 (07:36) #2 J.Doege pass intercepted by #8 J.Pitre at WVU48, End Of Play. 	
5 plays, 16 yards, 01:44	
Baylor drive starts at 07:33	
 1-10 WVU48 (07:31) #1 T.Ebner rush for 6 yards gain to the WVU42 (#29 S.Mahone). 2-4 WVU42 (07:01) #11 G.Bohanon pass complete to #18 D.Estrada for 17 yards to the WVU25 (#4 A.Addae), out of bounds, 1ST 	P5
DOWN.	15
1-10 WVU25 (06:32) #11 G.Bohanon pass complete to #9 T.Thornton for 22 yards to the WVU03 (#4 A.Addae), 1ST DOWN.	P6
1-G WVU03 (06:05) #11 G.Bohanon rush for 2 yards gain to the WVU01 (#8 V.Cowan), out of bounds. The previous play is under review. The ruling on the field is confirmed.	
2-G WVU01 (05:40) #11 G.Bohanon rush for 1 yard gain to the WVU00 TOUCHDOWN, clock 05:24.	
WVU03 #98 I.Hankins kick attempt good.	
West Virginia 7, Baylor 21. 5 plays, 48 yards, 02:09	
#99 N.Rauschenberg kickoff 65 yards to the WVU00, Touchback.	
West Virginia drive starts at 05:24	
 1-10 WVU25 (05:21) #2 J.Doege pass complete to #26 J.Johnson Jr. for 2 yards to the WVU27 (#52 M.Jones), out of bounds. 2-8 WVU27 (04:57) #1 W.Wright rush for 1 yard gain to the WVU28 (#55 G.Randolph). 	
3-7 WVU28 (04:24) #2 J.Doege pass incomplete to #26 J.Johnson Jr. QB hurried by #98 C.Ogbonnaya and #90 T.Franklin.	
4-7 WVU28 (04:18) #35 T.Sumpter punt 52 yards to the BAY20 fair catch by #1 T.Ebner at BAY20 PENALTY BAY Roughing The Kicker	r X5
(#19 A.McCarty) 15 yards from WVU28 to WVU43, 1ST DOWN. NO PLAY. 1-10 WVU43 (04:10) #2 J.Doege pass complete to #1 W.Wright for 10 yards to the BAY47 (#2 T.Bernard), 1ST DOWN.	P6
1-10 BAY47 (03:41) #26 J.Johnson Jr. rush for 6 yards gain to the BAY41 (#14 D.Neal). The previous play is under review. The ruling o the field stands.	
2-4 BAY41 (03:08) #2 J.Doege sacked for loss of 10 yards to the WVU49 (#2 T.Bernard).	
3-14 WVU49 (02:31) #2 J.Doege sacked for loss of 4 yards to the WVU45 (#55 G.Randolph). #74 J.Gmiter injured on the play.	
 4-18 WVU45 (02:03) #35 T.Sumpter punt 42 yards to the BAY13 #1 T.Ebner return 8 yards to the BAY21 (#15 R.Smith). 7 plays, 20 yards, 03:29 	
Baylor drive starts at 01:55	
 1-10 BAY21 (01:52) #11 G.Bohanon pass incomplete to #89 D.Dabney. 2-10 BAY21 (01:48) #7 A.Smith rush for 4 yards gain to the BAY25 (#3 J.Matthews). 	
POWERED BY genius sports	



Ρ7

(01:14) #11 G.Bohanon pass complete to #0 R.Sneed for 9 yards to the BAY34 (#5 L.Dixon), 1ST DOWN.
(00:45) #11 G.Bohanon rush for 6 yards gain to the BAY40 (#3 J.Matthews).
(00:10) #11 G.Bohanon pass complete to #18 D.Estrada for 5 yards to the BAY45 (#23 C.Woods), 1ST DOWN. 3-6 BAY25

1-10 BAY34

BAY40 P8 2-4

		Time		1st D	owns		Conve	ersions			
Summary	Score	Poss	R	Р	Х	Т	3rd	4td	Rushing	Passing	Penalties
West Virginia	7	06:56	2	3	1	6	1-4	0-0	8-8	6-10-1-88	1-5
Baylor	21	08:04	1	7	0	8	2-3	1-1	11-35	7-9-0-182	1-15





FIRST QUARTER									WVU				BAY		
Score									7				21		
FIRST DOWNS									6				8		
RUSHES-YARDS (NET)								8-8				11-35	i	
PASSING YDS (NET)									88				182		
Passes Cmp-Att-Int									6-10-1				7-9-0		
TOTAL OFFENSE PL	AYS-YA	RDS							18-96				20-21	7	
Fumble Returns-Yards									0-0				0-0		
Punt Returns-Yards									0-0				1-8		
Kickoff Returns-Yards									1-23				0-0		
nterception Returns-Ya	ards								0-0				1-0		
Punts (Number-Avg)									1-42.0				0-0.0		
Fumbles-Lost									0-0				0-0		
Penalties-Yards									1-5				1-15		
Possession Time									06:56				08:04	ļ	
Third-Down Conversion	s								1 of 4				2 of 3	3	
Fourth-Down Conversio	ns								0 of 0				1 of 1		
Red-Zone Scores-Chan	ces								1-1				2-2		
	W	EST V	RGINIA							BAYL	.OR				
Rushing	No.	Gain	Loss	Net	TD I	_g	Avg	Rushing	No.	Gain	Loss	Net	TD	Lg	Av
eddie Brown	4	15	0	15	0	6	3.8	Abram Smith	3	13	0	13	0	5	4.
Justin Johnson Jr.	1	6	0	6	0	6	6.0	Gerry Bohanon	5	12	1	11	1	6	2.
Winston Wright	1	1	0	1	0	1	1.0	Trestan Ebner	2	11	0	11	0	6	5.
Jarret Doege	2	0	14	-14	0	0	-7.0	Josh Fleeks	1	0	0	0	0	0	0.
Passing	C-A	-1	Yds	TD	Long	S	ack	Passing	C-A-	I Y	ds T	D	Long		Sack
Jarret Doege	6-10	-1	88	1	53		2	Gerry Bohanon	7-9-) 1	82	2	75		0
Receiving	TAR	No.	Yards	YAC	с то	L	ong	Receiving	TAR	No.	Yards	YA	C .	TD	Lon
Sam James	3	2	61	39	0		53	Tyquan Thornton	4	3	141	9	1	1	75
Sean Ryan	2	1	12	0	1		12	Drew Estrada	2	2	22	15	5	0	17
Winston Wright	1	1	10	0	0		10	Ben Sims	1	1	10	0		1	10
Leddie Brown	1	1	3	8	0		3	R.J. Sneed	1	1	9	4		0	9
Punting	No.	Yds	Avg	Long	g In2	20	тв	Punting	No.	Yds	Avg	Lon	g	In20	Т
Tyler Sumpter	1	42	42.0	42	0)	0								
Punt Returns	No.		Yards	T	D	Lor	ng	Punt Returns	No.		Yards	1	ГD	L	ong
								Trestan Ebner	1		8		0		8
Kick Returns	No.		Yards	Т	D	Lor	ng	Kick Returns	No.		Yards	٦	٢D	L	ong
Winston Wright	1		23	C)	23	3								
Tackles	UA	-A	Total	S	acks	٦	TFL	Tackles	UA	A	Total	S	Sacks		TFL
Alonzo Addae	3-	0	3		0.0	(0.0	Garmon Randolph	3-	C	3		1.0		1.0
Jackie Matthews	2-	1	3		0.0		0.5	Terrel Bernard	3-0	C	3		1.0		1.0
Sean Mahone	3-	0	3		0.0		0.0	Jalen Pitre	2-	C	2		0.0		0.0
Josh Chandler-Semedo	1.	1	2		0.0		0.5	Christian Morgan	1-0	C	1		0.0		0.0
Qtr Time Scoring P	lay														V-
1st 14:19 BAY - #9 1	.Thornt	on 75 y	d pass fro	om #11 (G.Bohan	on (#	98 I.Han	kins kick), 2-75, 00:41							0-
1st 12:41 WVU - #10			•					,							7-
1et 00.22 BAV #86	B.Sims	10 yd	pass from	#11 G.I	Bohanon	(#98	I.Hankir	s kick), 8-75, 03:19							7-1
131 UJ.22 DAT - #00															



								2nd Qu	ortor				
		(15:00) #1	T.Ebn	er rush for	1 yard	gain to	the BAY	/46 (#3 J	.Matthews;	#91 S.Mai	rtin).		
-	BAY46 BAY49	(14:26) #1 (13:45) #1	T.Ebn	er rush for	3 yards	s gain to	o the BA	Y49 (#7	J.Chandler	-Semedo).			
	BAY44	(13:15) #4								5).			
M	\/!!!	. ,			,				rds, 03:51				
		drive start (12:56) #6			or 18 va	ards dai	in to the	WVU38	(#22.1 Wor	ods) 1ST [OWN		R7
1-10	WVU38	(12:26) #6	G.Gre	ene pass c	omplet	e to #1:	3 S.Jam	es for 2			#5 D.Doyle), out	of bounds.	
		(12:07) #6									(C.D. La alua au)		
		(11:40) #6									45 B.Jackson). AY14		
_		()			io jui				rds, 01:24				
		starts at 11:		hanon nac	e incon	nloto t	о #0 T T	bornton	brokon un l	by #7 I Ch	andler-Semedo.		
	BAY14											-Semedo), 1ST DO	WN. P9
	BAY25										·		
2-4	BAY31	(10:20) #1 DOWN.	1 G.Bo	hanon pas	s comp	lete to	#18 D.E	strada fo	r 58 yards	to the WVL	J11 (#29 S.Maho	one), out of bounds	, 1ST P10
1-10	WVU11	(09:52) #1									J00 TOUCHDOV	VN, clock 09:52, 1S	T P11
	M/// 102	DOWN. Th #98 I.Hank				review	. The rul	ling on th	e field is co	onfirmed.			
	WV003	#90 I.Halik	ITIS KIC	k allempt g	000.		West V	/irginia 7	, Baylor 28	3.			
							5 pla	ys, 86 ya	rds, 01:48				
		PENALTY	WVU F	Roughing T	he Pas	ser (#8 de to th	V.Cowa	an) 15 ya 11 #80 C	rds from BA	AY35 to BA	Y50. NO PLAY.	VVU22 (#33 W.Willia	ame)
West	Virginia	drive start			i 59 yai	us io ii		11 #09 0	.101212511201		i yalus to the v	V UZZ (#33 VV. VVIIIA	ams).
		(09:45) #4											
2-6	WVU26	(09:19) #2 M.Jones.	J.Doe	ge pass inc	complet	e to #9	I.Esdale	e broken	up by #34 /	A.Logan Q	B nurried by #34	A.Logan and #52	
3-6	WVU26	(09:10) #2										A.Walcott), 1ST DO	WN. P8
	BAY50										A.Walcott), out o		
2-2	BAY42	(08.26) #2 DOWN.	J.D0e	ge pass co	mpiete	10 #0 🗅	.Fora-w	meaton	or 14 yarus	IU INE DA	120 (#4 C.MOIG	an; #52 M.Jones), 1	ST P9
	BAY28	(08:05) #4											
2-7	BAY25	(07:40) #2 DOWN.	J.Doe	ge pass co	mplete	to #0 E	.⊢ord-W	heaton f	or 10 yards	s to the BA	Y15 (#14 D.Nea	l; #3 R.Texada), 1S	T P10
	BAY15	(07:07) #2							ds to the B	AY12 (#2 ⁻	Г.Bernard).		
		(06:40) #2 (06:26) #2							up by #4 C	Morgon			
		iured on the		ye pass inc	ompier	e lo #9	I.ESUAI	e broken	up by #4 C	.worgan.			
		#48 C.Leg		goal attem	pt from					•			
									0, Baylor 2 ards, 03:30				
				off 59 yard	s to the	BAY06					Y26 (#15 R.Smi	th).	
		starts at 06:		an much far	0 vord		DAVOC	/#FF D 0	+:!!)				
		(06:08) #1								to the BAY	36 (#11 N Fortu	ne), 1ST DOWN.	P12
1-10	BAY36	(04:57) #1	1 G.Bc	hanon pas	s incon	nplete t	o #18 D.	.Estrada	broken up l	by #11 N.F	ortune.	10), 101 Domi.	
	BAY36	(04:54) #1								#91 S.Mar	tin).		
	BAY40 BAY40	(04:21) #1	1 G.BC 3 I Pov	nanon pas ver punt 51	s incon vards	iplete to to the V	0 #18 D. NVI 109 f	.Estrada. air catch	by #89 G N	lalashevic	h at WVU09.		
					jaiuo		5 pla	ys, 14 ya	rds, 02:01				
		drive start (04:07) #4			2 vord	a a a in t	o tho 14/1	1110 (#0	TPorpard	<u>۱</u>			
		(04.07) #4											
		(02:53) #4	L.Brov	vn rush for									
1_1/	W/// 105	(02:44) Tin			18 var	de to th		7 #1 T FI	oner return	2 varde to	the BAY49, End	Of Play	
	WV005	(02.33) #3	J 1.3u		40 yai				rds, 01:36	2 yarus to	IIIE DA 149, LIIU	i Oi Flay.	
	or drive s	starts at 02:											
Baylo											#29 S.Mahone).		
Baylo 1-10	BAY49	$((11.55) \pm 7$	A.0111		4 vards	gain to	the WV	/U45 (#1	E.Loe).	<i>, #</i> 0 L.LOC	·)·		
Baylo 1-10 2-10	BAY49 BAY49	(01:55) #7 (01:14) #7	A.Smi	th rush for		-			, .1				
Baylo 1-10 2-10 3-8	BAY49 BAY49 WVU49	(01:14) #7 (01:04) Tin	neout l	by BAY.									
Baylo 1-10 2-10 3-8	BAY49 BAY49 WVU49	(01:14) #7	neout l	by BAY.		to the V							
Baylo 1-10 2-10 3-8 4-4 West	BAY49 BAY49 WVU49 WVU45 Virginia	(01:14) #7 (01:04) Tin (00:29) #4	neout I 3 I.Pov s at 00	by BAY. ver punt 45):21	yards		3 pla	ays, 6 yal	rds, 02:12				
Baylo 1-10 2-10 3-8 4-4 West	BAY49 BAY49 WVU49 WVU45 Virginia	(01:14) #7 (01:04) Tin (00:29) #43	neout I 3 I.Pov s at 00	by BAY. ver punt 45):21	yards		<i>3 pla</i> o the W	ays, 6 yai VU22 (#2	<i>rds, 02:12</i> 2 T.Bernard).			
Baylo 1-10 2-10 3-8 4-4 West	BAY49 BAY49 WVU49 WVU45 Virginia	(01:14) #7 (01:04) Tin (00:29) #4	neout I 3 I.Pov s at 00	by BAY. ver punt 45):21 ge rush for	yards	s gain t	3 pla o the W 1 pla	ays, 6 yai VU22 (#2	rds, 02:12 2 T.Bernard rds, 00:21	,			
Baylo 1-10 2-10 3-8 4-4 West	BAY49 BAY49 WVU49 WVU45 Virginia WVU20	(01:14) #7 (01:04) Tin (00:29) #4 drive start (00:19) #2	neout I 3 I.Pov s at 00	by BAY. ver punt 45):21	yards	s gain t	<i>3 pla</i> o the W	ays, 6 yai VU22 (#2	<i>rds, 02:12</i> 2 T.Bernard	,	Rushing	Passing	Penalties

POWERED BY **Sequences**







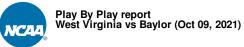
SECOND QUARTER								WVU				BAY		
Score								3				7		
FIRST DOWNS								4				4		
RUSHES-YARDS (NET))							7-23				8-15		
PASSING YDS (NET)								64				90		
Passes Cmp-Att-Int							7	-11-0				5-8-0		
TOTAL OFFENSE PLA	YS-YAR	DS						8-87				16-105	5	
Fumble Returns-Yards								0-0				0-0		
Punt Returns-Yards								0-0				1-2		
Kickoff Returns-Yards								1-11				1-20		
Interception Returns-Yar	rds							0-0				0-0		
Punts (Number-Avg)							2	-45.5				3-50.7	,	
Fumbles-Lost								0-0				0-0		
Penalties-Yards								1-15				0-0		
Possession Time							(06:56				08:04		
Third-Down Conversions							1	of 4				0 of 3		
Fourth-Down Conversion	IS						() of 0				0 of 0		
Red-Zone Scores-Chanc	es							1-1				1-1		
	WE	ST VI	RGINIA						BAYL	.OR				
Rushing	No.	Gain	Loss	Net TD) Lg	Avg	Rushing	No.	Gain	Loss	Net	TD	Lg	Avg
Garrett Greene	1	18	0	18 0	18	18.0	Abram Smith	3	12	0	12	0	6	4.0
Leddie Brown	4	11	0	11 0	4	2.8	Trestan Ebner	4	8	0	8	0	4	2.0
Jarret Doege	2	2	8	-6 0	2	-3.0	Gerry Bohanon	1	0	5	-5	0	0	-5.0
Passing	C-A-I	Y	/ds T	D Loi	ng	Sack	Passing	C-A-	I Y	′ds T	D	Long		Sack
Jarret Doege	5-8-0		59 0) 24	4	1	Gerry Bohanon	5-8-0) 9	90	1	58		0
Garrett Greene	2-3-0		5 0) 3	;	0								
Receiving	TAR	No.	Yards	YAC	TD	Long	Receiving	TAR	No.	Yards	YA	C I	D	Long
Isaiah Esdale	4	2	32	13	0	24	Drew Estrada	4	2	68	20		0	58
Bryce Ford-Wheaton	2	2	24	18	0	14	Tyquan Thornton	2	1	11	0		1	11
Winston Wright	4	2	6	1	0	3	Gavin Yates	1	1	11	0		0	11
Sam James	1	1	2	2	0	2	Trestan Ebner	1	1	0	7		0	0
Punting	No.	Yds	Avg	Long	In20	тв	Punting	No.	Yds	Avg	Long	g I	In20	тв
Tyler Sumpter	2	91	45.5	48	1	0	Issac Power	3	152	50.7	56		1	2
Punt Returns	No.		Yards	TD	L	.ong	Punt Returns	No.		Yards	Т	D	L	ong
							Trestan Ebner	1		2	()		2
Kick Returns	No.		Yards	TD	L	.ong	Kick Returns	No.		Yards	Т	D	L	ong
Graeson Malashevich	1		11	0		11	Trestan Ebner	1		20	()		20
Tackles	UA-	A	Total	Sack	s	TFL	Tackles	UA-	A	Total	S	acks		TFL
Tackies	2-0		2	0.0		1.0	Terrel Bernard	3-0)	3		0.0		0.0
	2-0		-		1	0.0	AI Walcott	1-1	I	2		0.0		0.0
Dante Stills Exree Loe	1-1		2	0.0		0.0				_				
Dante Stills			2	0.0		0.0	Brayden Utley	2-0)	2		0.0		0.0
Dante Stills Exree Loe	1-1))			2-0 0-2						0.0 0.0
Dante Stills Exree Loe Josh Chandler-Semedo	1-1 2-0 1-1)	2	0.0)	0.0	Brayden Utley			2		0.0		



3rd Quarter

			3rd Quarter	
			#99 N.Rauschenberg kickoff 65 yards to the WVU00, Touchback PENALTY WVU UNR: Unnecessary Roughness (#10	
			S.Ryan) 13 yards from WVU25 to WVU12.	
			drive starts at 15:00	
			(12:44) #4 L.Brown rush for 4 yards gain to the WVU16 (#2 T.Bernard). (12:43) #2 J.Doege pass complete to #9 I.Esdale for 8 yards to the WVU24 (#22 J.Woods), 1ST DOWN.	P11
			(12:01) #2 J.Doege pass complete to #0 B.Ford-Wheaton for 6 yards to the WVU30 (#3 R.Texada).	
			(11:27) #4 L.Brown rush for 4 yards gain to the WVU34 (#2 T.Bernard) PENALTY WVU Illegal Formation 5 yards from	
			WVU30 to WVU25. NO PLAY.	
	2-9	WVU25		P12
	4 4 0	MA /1 14 O	DOWN. (10:56) #0. Deage with few 7 yeards gain to the MU/147. End Of Diay DENALTY MU/11 Helding (#54.7 Evening) 10 yeards from	
	1-10	VVVU40	(10:56) #2 J.Doege rush for 7 yards gain to the WVU47, End Of Play PENALTY WVU Holding (#54 Z.Frazier) 10 yards from WVU40 to WVU30. NO PLAY.	
	1-20	WVU30		P13
		BAY45		R14
	1-10	BAY34	(09:49) #4 L.Brown rush for 3 yards gain to the BAY31 (#2 T.Bernard).	
	2-7	BAY31	(09:36) #2 J.Doege pass complete to #0 B.Ford-Wheaton for 9 yards to the BAY22 (#2 T.Bernard; #3 R.Texada) PENALTY	X15
			BAY Holding (#3 R.Texada) 10 yards from BAY31 to BAY21, 1ST DOWN. NO PLAY.	
		BAY21 BAY11	(09:27) #4 L.Brown rush for 10 yards gain to the BAY11 (#52 M.Jones), 1ST DOWN. (09:22) #4 L.Brown rush for 1 yard gain to the BAY10 (#8 J.Pitre).	R16
		BAY10	(09:17) #2 J.Doege pass incomplete to #4 L.Brown.	
		BAY10	(09:17) #2 J.Doege pass incomplete to #0 B.Ford-Wheaton.	
_	4-9	BAY10	(09:17) #48 C.Legg field goal attempt from 27 yards GOOD, clock 09:17.	
			West Virginia 13, Baylor 28.	
			12 plays, 78 yards, 05:43	
	Baula	ar driva a	#30 E.Staley onside kickoff 12 yards to the WVU47, End Of Play.	
			starts at 09:16 (09:14) #11 G.Bohanon pass incomplete to #0 R.Sneed broken up by #7 J.Chandler-Semedo.	
			(09:07) #11 G.Bohanon pass complete to #9 T.Thornton for 8 yards to the WVU39 (#4 A.Addae), out of bounds.	
				X13
			to WVU29, 1ST DOWN. NO PLAY.	
			(1, 1, 2, 2, 3, 3, 3, 3, 3, 3, 3, 3, 3, 3, 3, 3, 3,	P14
r		WVU03	#98 I.Hankins kick attempt good.	
L			West Virginia 13, Baylor 35.	
			<i>3 plays, 47 yards, 00:33</i> #99 N.Rauschenberg kickoff 65 yards to the WVU00, Touchback.	
	West	Virginia	e drive starts at 08:43	
		•	(08:39) #2 J.Doege pass complete to #4 L.Brown for 5 yards to the WVU30 (#13 A.Walcott), out of bounds.	
	2-5	WVU30	(08:30) #2 J.Doege pass complete to #1 W.Wright for 20 yards to the WVU50 (#22 J.Woods), 1ST DOWN.	P17
			(08:01) #2 J.Doege sacked for loss of 5 yards to the WVU45 (#62 S.Ika).	
			PENALTY WVU False Start (#52 P.Moorer) 5 yards from WVU45 to WVU40. NO PLAY. (07:14) #2 J.Doege pass incomplete to #0 B.Ford-Wheaton QB hurried by #96 C.Maxwell.	
			(07:14) #2 J.Doege sacked for loss of 9 yards to the WVU31 (#90 T.Franklin).	
			(06:31) #35 T.Sumpter punt 38 yards to the BAY31 fair catch by #1 T.Ebner at BAY31.	
			5 plays, 6 yards, 02:18	
			starts at 06:25	
		BAY31	(06:22) #7 A.Smith rush for 1 yard loss to the BAY30 (#95 J.Jefferson).	
		BAY30 BAY42		P15 R16
			(05:05) #11 G.Bohanon pass incomplete to #7 A.Smith.	1110
	2-10	WVU38	(05:01) #11 G.Bohanon pass complete to #9 T.Thornton for 7 yards to the WVU31 (#4 A.Addae), out of bounds.	
	3-3	WVU31	(04:43) #7 A.Smith rush for 31 yards gain to the WVU00 TOUCHDOWN, clock 04:37, 1ST DOWN.	R17
			PENALTY BAY False Start (#29 J.Shupp) 5 yards from WVU03 to WVU08. NO PLAY.	
Г		WVU08	#98 I.Hankins kick attempt good.	T
L			West Virginia 13, Baylor 42.	
			<i>6 plays, 69 yards, 01:48</i> #99 N.Rauschenberg kickoff 65 yards to the WVU00, Touchback.	
	West	Virginia	a drive starts at 04:37	
			(04:35) #2 J.Doege pass complete to #9 I.Esdale for 4 yards to the WVU29 (#3 R.Texada).	
	2-6	WVU29	(04:02) #6 G.Greene rush for 13 yards gain to the WVU42 (#54 B.Utley; #14 D.Neal), 1ST DOWN.	R18
			(03:30) #6 G.Greene rush for 5 yards gain to the WVU47 (#52 M.Jones; #90 T.Franklin).	
			(03:08) #6 G.Greene rush for 3 yards gain to the WVU50 (#34 A.Logan).	
			(02:25) #26 J.Johnson Jr. rush for 5 yards loss to the WVU45 (#54 B.Utley). PENALTY WVU Delay Of Game 5 yards from WVU45 to WVU40. NO PLAY.	
			(01:14) #35 T.Sumpter punt 40 yards to the BAY20.	
			5 plays, 15 yards, 03:23	
	Baylo		starts at 01:14	
		BAY20	(01:10) #11 G.Bohanon pass complete to #9 T.Thornton for 8 yards to the BAY28 (#5 L.Dixon).	
		BAY28 BAY28		
	⊣ -∠	57120	(00.00) #43 1.Power punt 49 yards to the WV023 fair catch by #91.Esdale at WV023. 3 plays, 8 yards, 01:14	
			Time 1st Downs Conversions	

POWERED BY **genius sports**



Summary	Score	Poss	R	Ρ	Х	т	3rd	4td	Rushing	Passing	Penalties
West Virginia	3	11:24	3	4	1	8	0-3	0-0	11-31	7-10-0-83	6-48
Baylor	14	03:36	2	2	1	5	1-2	0-0	3-50	6-9-0-64	2-15





V-H

3-0

3-7

3-14

THIRD QUARTER									WVU				BA	Y	
Score									3				14		
FIRST DOWNS									8				5		
RUSHES-YARDS (NET)									11-31				3-5	0	
PASSING YDS (NET)									83				64		
Passes Cmp-Att-Int									7-10-0				6-9-	-0	
TOTAL OFFENSE PLAY	YS-YAI	RDS							21-114				12-1	14	
Fumble Returns-Yards									0-0				0-0)	
Punt Returns-Yards									0-0				0-0)	
Kickoff Returns-Yards									0-0				0-0)	
Interception Returns-Yar	ds								0-0				0-0)	
Punts (Number-Avg)									2-39.0				1-49	.0	
Fumbles-Lost									0-0				0-0)	
Penalties-Yards									6-48				2-1	5	
Possession Time									11:24				03:3	36	
Third-Down Conversions									0 of 3				1 of	2	
Fourth-Down Conversion	IS								0 of 0				0 of	0	
Red-Zone Scores-Chanc	es								1-1				0-0)	
	WE	ST V	IRGINIA	1						BAYL	OR				
Rushing	No.	Gain	Loss	Net	TD	Lg	Avg	Rushing	No.	Gain	Loss	Net	TD	Lg	Avg
Garrett Greene	3	21	0	21	0	13	7.0	Abram Smith	3	51	1	50	1	31	16.7
Leddie Brown	4	18	0	18	0	10	4.5								
Jarret Doege	3	11	14	-3	0	11	-1.0								
Justin Johnson Jr.	1	0	5	-5	0	0	-5.0								
Passing	C-A-	I	Yds	TD	Lon	g	Sack	Passing	C-A-I	Y	′ds ′	TD	Lon	g	Sack
Jarret Doege	7-10-	0	83	0	25		2	Gerry Bohanon	6-9-0		64	1	29)	0
Receiving	TAR	No.	Yards	s YA	C	TD	Long	Receiving	TAR	No.	Yards	s Y	AC	TD	Long
Winston Wright	2	2	45	1	1	0	25	Tyquan Thornton	5	4	35	1	11	0	12
Bryce Ford-Wheaton	4	2	21	8	3	0	15	Ben Sims	1	1	29		1	1	29
Isaiah Esdale	2	2	12	5	5	0	8	Trestan Ebner	1	1	0		3	0	0
Leddie Brown	2	1	5	7	,	0	5	R.J. Sneed	1	0	0		0	0	0
Punting	No.	Yds	Avg	Lor	ıg	In20	тв	Punting	No.	Yds	Avg	Lo	ng	In20	тв
Tyler Sumpter	2	78	39.0	40)	0	0	Issac Power	1	49	49.0	4	9	0	0
Punt Returns	No.		Yards	-	TD	L	.ong	Punt Returns	No.		Yards		TD	L	ong
Kick Returns	No.		Yards	-	ΓD	L	.ong	Kick Returns	No.		Yards		TD	L	ong
Tackles	UA	A	Total	:	Sacks	;	TFL	Tackles	UA-/	A	Total		Sack	s	TFL
Alonzo Addae	2-()	2		0.0		0.0	JT Woods	3-0		3		0.0		0.0
Josh Chandler-Semedo	2-(D	2		0.0		0.0	Terrel Bernard	3-0		3		0.0		0.0
Darryl Porter Jr.	1-(C	1		0.0		0.0	Brayden Utley	1-1		2		0.0		1.0
Jordan Jefferson	1-()	1		0.0		1.0	Jalen Pitre	2-0		2		0.0		0.0
		-	•						- •		-		5.5		

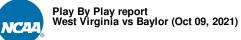
Qtr Time Scoring Play

3rd 09:17 WVU - #48 C.Legg 27 yd FG, 12-78, 05:43

3rd 08:43 BAY - #86 B.Sims 29 yd pass from #11 G.Bohanon (#98 I.Hankins kick), 3-47, 00:33

3rd 04:37 BAY - #7 A.Smith 31 yd rush (#98 I.Hankins kick), 6-69, 01:48





							4th	Quarte	r						
1-10 2-10 3-7	WVU23 WVU26	#2 J.Do (14:53) (14:16)	ege pass #2 J.Doe #2 J.Doe #35 T.Si	s incomplet ege pass co ege pass co	omplete t omplete t	o #13 S.J o #13 S.J	ames fo ames fo	r 3 yards r 4 yards	to the WVL to the WVL	J30 (#13	D.Neal). A.Walcott). the BAY28		Simmons),	out of	
_ .							3 plays,	7 yards,	01:39						
1-10 2-1 3-1 4-1 1-10 1-10 2-6 3-6	BAY37 BAY37 BAY37 BAY40 WVU30 WVU26 WVU26	(13:20) (12:40) (11:56) (11:51) (11:24) (10:58) (10:20) (10:20)	#7 A.Sm #0 R.Sno #11 G.B #7 A.Sm #1 T.Ebr #1 T.Ebr #11 G.B #11 G.B	ith rush for ner rush for ner rush for ohanon pas ohanon pas	r 0 yards ss incom 3 yards 30 yards 4 yards ss incom ss incom	to the BA plete to #4 gain to the s gain to the gain to the plete to #9 plete to #9 mpt from	AY37 (#6 86 B.Sim e BAY40 the WVU e WVU2 9 T.Thor 9 T.Thor 45 yards	E.Loe). ns broken (#10 J.E 30 (#22 / 6 (#2 D.F nton. nton. <u>6 GOOD,</u>	up by #2 E Bartlett; #47 A.Burks), 19 Porter Jr.). clock 10:12	D.Steve ST DOWI	ns), 1ST D0	NWC.			R18 R19
								nia 13, B 46 yards,	aylor 45.						
1-10 2-8	WVU17	drive st (10:05) (09:33)	arts at 1 #6 G.Gro #26 J.Jo	0:06 eene rush f hnson Jr. r	or 2 yarc ush for 0	ds to the V Is gain to yards to	WVU03 # the WVI the WVI	≰1 Ŵ.Wriថ J17 (#54 J17 (#3 F	ght return 1 B.Utley). R.Texada).		to the WVU	15 (#23	Z.Brown).		
4-2 1-10	WVU23 WVU28	(08:53) BAY Of (08:43)	#35 T.Sı fside (#29 #26 J.Jo	umpter pun 5 B.Hanspa hnson Jr. r	t 51 yard Ird Jr.) 5 ush for 4	ls to the E yards from yards ga	BAY26 # ⁻ m WVU2 in to the	18 D.Estr 23 to WVI WVU32	B.Utley), ou ada return (J28, 1ST D (#62 S.Ika; to the WVU	0 yards to OWN. NO #96 C.M	o the BAY2 O PLAY. axwell).	6 (#13 S	S.James) P	ENALTY	X19
3-1 1-10	WVU37 WVU42	(07:35) (07:07)	#26 J.Jo #6 G.Gr	hnson Jr. r	ush for 5 complete	yards ga to #1 W.	in to the Wright fo	WVU42 or 25 yard	(#34 A.Loga ds to the BA	an), 1ST		out of bo	ounds, 1ST	DOWN.	R20 P21
2-9 1-10	BAY32 BAY22	(06:01) (05:39) G.Gree	#6 G.Gr #6 G.Gr ne at BA	eene rush f eene rush f Y27, End C	or 10 yaı or 5 yarc If Play.	rds gain to Is loss to	o the BA the BAY	Y22, End 27 fumble	Of Play, 19 ed by #6 G.		N. at BAY26 re	ecovered	d by WVU #	ŧ6	R22
	BAY27 BAY27	(04:26) yards fi	#6 G.Gr	27 to BAY1	d for lose	s of 7 yard	ds to the	27 (#13 / BAY34 (A.Walcott). #13 A.Walc	ott) PEN	ALTY BAY	Face Ma	ask (#13 A.	Walcott) 14	X23
1-10	BAY13 BAY03	(04:18)	#6 G.Gr			rds gain to	o the BA	Y00 TOU	CHDOWN,	clock 04	:18, 1ST D	OWN.			R24
									aylor 45.						
	or drive s	tarts at	04:13	-		BAY15 #2	21 J.Flee		7 yards to		22 (#27 D.N	Mallinge	r).		
	BAY24 BAY27	(03:37) (03:07) (03:05)	#12 B.Sh #22 T.M Timeout	napen pass cWilliams r by WVU.	complet ush for 1	e to #84 yard gair	J.Ellis for to the E	3 yards 3AY28 (#	3 J.Matthev	27 (#23 J vs; #45 T	J.Hammett) .Simmons)				
4-4		. ,		•	6 yards to			catch by a <i>6 yards,</i>	#9 I.Esdale <i>01:16</i>	at WVU3	36.				
1-10 2-8 3-8	WVU38 WVU38	(02:57) (02:25) (02:22) (01:25)	#26 J.Jo #6 G.Gr #6 G.Gr	hnson Jr. r eene pass eene sacke umpter pun	incomple d for lose	te to #87 s of 10 ya ls to the E	M.O'Lau rds to th BAY00, T	ughlin. e WVU28 ouchbac		oi).	lding (#16 l	H.Presle	ey) 10 yards	s from	
-	or drive s BAY10		#12 B.Sł	napen pass	complet		1 2 /	<i>2 yards,</i> y for 15 y		BAY25 (#23 J.Ham	mett), o	ut of bound	ls, 1ST	P20
1-10 2-10	BAY25	tt injured (01:17) (00:42)	<i>l on the p</i> #22 T.M #22 T.M	cŴilliams r cWilliams r	ush for 1	4 yards g yards ga	ain to th in to the	e BAY39	47 D.Steve	on-Lamp	esterinen). o), 1ST DO	WN.			R21
Sumi	marv		Score	Time Poss	R	1st Dov P	vns X	т	Conversi 3rd	ons 4td	Rushing	a	Passing	Penalt	ies

		rime		ISUD	owns		Conversions					
Summary	Score	Poss	R	Р	Х	Т	3rd	4td	Rushing	Passing	Penalties	_
West Virginia	7	09:05	3	1	2	6	1-4	0-0	12-28	4-6-0-37	0-0	
Baylor	3	05:55	3	1	0	4	0-3	1-1	10-71	2-5-0-18	3-29	





FIRST DOWNS	7 6-0 -65 -0 -0 -0 -2.5 -0 -0 -0 :05 of 4 of 0 -1		Loss 0 0 0 0 0 0 0 0 0 0 0 0 0 0 0 0 0 0	Net 34 25 12 0 TD	3 4 10-71 18 2-5-0 15-89 0-0 1-11 1-7 0-0 1-36.0 0-0 3-29 05:55 0 of 3 1 of 1 0-0 TD 0 0 0 0 0 0 0 0 0 0 0 0 0 0 0 0 0 0 0	0 5 3 1 5 3 1 1 5 3 0 1 1 4 9 0	Avg 17.0 5.0 6.0 0.0 Sack
RUSHES-YARDS (NET)12PASSING YDS (NET)33Passes Cmp-Att-Int44TOTAL OFFENSE PLAYS-YARDS18Fumble Returns-Yards00Kickoff Returns-Yards00Punt Returns-Yards00Punt Returns-Yards00Punt Returns-Yards00Punt Returns-Yards10Punt Returns-Yards10Points (Number-Avg)10Points (Number-Avg)10Points (Number-Avg)10Points (Number-Avg)10Points (Number-Avg)10Point-Down Conversions10Red-Zone Scores-Charces10Red-Zone Scores-Charces10PasingC-A-IYds10PasingC-A-IYds10PasingC-A-IYds10PasingC-A-IYds10PasingC-A-IYdsPasingC-A-IYdsYdsYdYdPasing <t< td=""><td>-28 7 -0 -65 -0 -0 -12 -0 -2.5 -0 -0 -0 -0 -0 -0 -0 -0 -0 -0 -0 -0 -0</td><td>Gain 34 25 12 0 Y</td><td>Loss 0 0 0 0 0 0 0 0 0 0 0 0 0 0 0 0 0 0</td><td>34 25 12 0</td><td>10-71 18 2-5-0 15-89 0-0 1-11 1-7 0-0 1-36.0 0-0 3-29 05:55 0 of 3 1 of 1 0-0 TD 0 0 0 0</td><td>0 5 3 1 5 3 1 1 5 3 0 1 1 4 9 0</td><td>17.0 5.0 6.0 0.0</td></t<>	-28 7 -0 -65 -0 -0 -12 -0 -2.5 -0 -0 -0 -0 -0 -0 -0 -0 -0 -0 -0 -0 -0	Gain 34 25 12 0 Y	Loss 0 0 0 0 0 0 0 0 0 0 0 0 0 0 0 0 0 0	34 25 12 0	10-71 18 2-5-0 15-89 0-0 1-11 1-7 0-0 1-36.0 0-0 3-29 05:55 0 of 3 1 of 1 0-0 TD 0 0 0 0	0 5 3 1 5 3 1 1 5 3 0 1 1 4 9 0	17.0 5.0 6.0 0.0
PASSING YDS (NET) 3 Passes Cmp-Att-Int 44 TOTAL OFFENSE PLAYS-YARDS 18 Fumble Returns-Yards 0 Punt Returns-Yards 0 Kickoff Returns-Yards 1- Interception Returns-Yards 0 Punts (Number-Avg) 2-6 Punts (Number-Avg) - Ponaties-Yards 0 Ponaties-Yards 0 Ponaties-Yards - Ponaties-Yards 0 Ponaties-Yards - Possession Time 0 Possession Time 0 Fourth-Down Conversions 10 Red-Zone Scores-Chances - VEST VIRGINIA 11 Rushing No. Gain Loss Net TD Log Avg Garrett Greene 6 31 15 16 1 13 2.7 Justin Johnson Jr. 6 12 0 12 5 2.0 1 Garrett Greene 2-3-0 30 0 25 1 3.0 3.0	7 6-0 -0 -0 -0 -0 -0 -0 -0 -0 -0	Gain 34 25 12 0 Y	Loss 0 0 0 0 0 0 0 0 0 0 0 0 0 0 0 0 0 0	34 25 12 0	18 2-5-0 15-89 0-0 1-11 1-7 0-0 1-36.0 0-0 3-29 05:55 0 of 3 1 of 1 0-0 TD 0 0 0 0	0 5 3 1 5 3 1 1 5 3 0 1 1 4 9 0	17. 5.0 6.0
Passes Cmp-Att-Int 4-4 TOTAL OFFENSE PLAYS-YARDS 18 Fumble Returns-Yards 0 Punt Returns-Yards 0 Kickoff Returns-Yards 0 Punt Returns-Yards 0 Punt Returns-Yards 0 Punt Returns-Yards 0 Punts (Number-Avg) 2-6 Fumbles-Lost 0 Possession Time 0 Possession Time 0 Possession Time 0 Fourth-Down Conversions 1 Fourth-Down Conversions 1 Red-Zone Scores-Chances 1 Rushing No. Gain Loss Net TD Lg Avg Garrett Greene 6 31 15 16 1 13 2.7 Justin Johnson Jr. 6 12 0 12 5 2.0 1 Garrett Greene 2-3-0 30 0 25 1 3.0 3.0 2.0 2.0 1 Jarret Doege 2-3-0 7 0 4 0 4.0	6-0 -65 -0 -0 12 -0 2.5 -0 -0 -0 -0 -0 -0 -0 -0 -0 -0	Gain 34 25 12 0 Y	Loss 0 0 0 0 0 0 0 0 0 0 0 0 0 0 0 0 0 0	34 25 12 0	2-5-0 15-89 0-0 1-11 1-7 0-0 1-36.0 0-0 3-29 05:55 0 of 3 1 of 1 0-0 TD 0 0 0 0	0 5 3 1 Lg 30 14 9 0	17. 5.0 6.0
TOTAL OFFENSE PLAYS-YARDS 18 Fumble Returns-Yards 0 Punt Returns-Yards 0 Kickoff Returns-Yards 1- Interception Returns-Yards 0 Punts (Number-Avg) 2-6 Fumbles-Lost 1 Penalties-Yards 0 Possession Time 0 Possession Time 0 Fourth-Down Conversions 1 Fourth-Down Conversions 1 Red-Zone Scores-Chances 1 Rushing No. Gain Loss Net TD Lg Avg Rushing No. Gain Loss Net TD Lg Avg Garrett Greene 6 31 15 16 1 13 2.7 Justin Johnson Jr. 6 12 0 12 0 5 2.0 Raret Greene 2-30 30 0 2.5 1 3.4 3.6 Abram Smith RJ. Sheed 1 1 0 4 0 4 4 4 4	-65 -0 -0 12 -0 2.5 -0 -0 -0 -0 -0 -0 -0 -0 -0 -0 -0 -0 -0	Gain 34 25 12 0 Y	Loss 0 0 0 0 0 0 0 0 0 0 0 0 0 0 0 0 0 0	34 25 12 0	15-89 0-0 1-11 1-7 0-0 1-36.0 0-0 3-29 05:55 0 of 3 1 of 1 0-0 TD 0 0 0 0	0 5 3 1 Lg 30 14 9 0	17.0 5.0 6.0 0.0
Fumble Returns-Yards 00 Punt Returns-Yards 00 Kickoff Returns-Yards 00 Interception Returns-Yards 00 Punts (Number-Avg) 266 Fumbles-Lost 11 Penalties-Yards 00 Possession Time 00 Possession Time 00 Possession Time 00 Fourth-Down Conversions 11 Fourth-Down Conversions 10 Fourth-Down Conversions 11 Red-Zone Scores-Chances 11 VERST VIRGINIA 11 13 2.7 Rushing No. Gain Loss Net TD Lg Avg Garrett Greene 6 31 15 16 1 13 2.7 Justin Johnson Jr. 6 12 0 12 5 2.0 10 Garrett Greene 2-3-0 30 0 2.5 1 3.0 2.5 1 Jarret Doege 2-3-0 7 0 4 0 4.0 Receiving <td< td=""><td>-0 -0 12 -0 2.5 -0 -0 :05 of 4 of 0 -1 No. 2 5 2 1 C-A-I 2-2-0</td><td>Gain 34 25 12 0 Y</td><td>Loss 0 0 0 0 0 0 0 0 0 0 0 0 0 0 0 0 0 0</td><td>34 25 12 0</td><td>0-0 1-11 1-7 0-0 1-36.0 0-0 3-29 05:55 0 of 3 1 of 1 0-0 TD 0 0 0 0 0 0</td><td>0 5 3 1 Lg 30 14 9 0</td><td>17. 5.0 6.0</td></td<>	-0 -0 12 -0 2.5 -0 -0 :05 of 4 of 0 -1 No. 2 5 2 1 C-A-I 2-2-0	Gain 34 25 12 0 Y	Loss 0 0 0 0 0 0 0 0 0 0 0 0 0 0 0 0 0 0	34 25 12 0	0-0 1-11 1-7 0-0 1-36.0 0-0 3-29 05:55 0 of 3 1 of 1 0-0 TD 0 0 0 0 0 0	0 5 3 1 Lg 30 14 9 0	17. 5.0 6.0
Punt Returns-Yards 0 Kickoff Returns-Yards 1- Interception Returns-Yards 0 Punts (Number-Avg) 2-6 Fumbles-Lost 1 Penalties-Yards 0 Possession Time 0 Possession Time 0 Possession Time 0 Fourth-Down Conversions 1 Fourth-Down Conversions 1 Fourth-Down Conversions 1 Rushing No. Gain Loss Net To Lg Avg Garrett Greene 6 31 15 16 1 13 2.7 Justin Johnson Jr. 6 12 0 12 5 2.0 Taye McWilliams Abram Smith R.J. Sneed Passing C-A-I Yds To Long Sack Blake Shapen Garrett Greene 2-3-0 30 0 25 1 Gerry Bohanon Receiving TAR No. Yards YAC TD Long Receiving Sam James 2 2	-0 12 -0 2.5 -0 -0 :05 of 4 of 0 -1 No. 2 5 2 1 C-A-I 2-2-0	Gain 34 25 12 0 Y	Loss 0 0 0 0 0 0 0 0 0 0 0 0 0 0 0 0 0 0	34 25 12 0	1-11 1-7 0-0 1-36.0 0-0 3-29 05:55 0 of 3 1 of 1 0-0 TD 0 0 0 0 0	5 3 1 Lg 30 14 9 0	17. 5.0 6.0
Kickoff Returns-Yards 1 Interception Returns-Yards 26 Punts (Number-Avg) 26 Fumbles-Lost 1 Penalties-Yards 0 Possession Time 0 Possession Time 0 Fourth-Down Conversions 1 Fourth-Down Conversions 1 Red-Zone Scores-Chances 1 WEST VIRCINAL Reshing No. Gain Loss Net TD Lg Avg Garrett Greene 6 31 15 16 1 13 2.7 Abram Smith R.J. Sneed 2 0 25 1 4bram Smith R.J. Sneed Passing C-A-I Yds Yd TD Long Abram Smith R.J. Sneed Garrett Greene 2-3-0 30 0 25 1 Blake Shapen Gerry Bohanon Receiving Garrett Greene 2-3-0 7 0 4 0 Gerry Bohanon Receiving Hal Presley Jaylen Ellis Blake Shapen <td< td=""><td>12 -0 -2.5 -0 -0 :05 of 4 of 0 -1 No. 2 5 2 1 C-A-I 2-2-0</td><td>Gain 34 25 12 0 Y</td><td>Loss 0 0 0 0 0 0 0 0 0 0 0 0 0 0 0 0 0 0</td><td>34 25 12 0</td><td>1-7 0-0 1-36.0 0-0 3-29 05:55 0 of 3 1 of 1 0-0 TD 0 0 0 0</td><td>5 3 1 Lg 30 14 9 0</td><td>17. 5.0 6.0</td></td<>	12 -0 -2.5 -0 -0 :05 of 4 of 0 -1 No. 2 5 2 1 C-A-I 2-2-0	Gain 34 25 12 0 Y	Loss 0 0 0 0 0 0 0 0 0 0 0 0 0 0 0 0 0 0	34 25 12 0	1-7 0-0 1-36.0 0-0 3-29 05:55 0 of 3 1 of 1 0-0 TD 0 0 0 0	5 3 1 Lg 30 14 9 0	17. 5.0 6.0
Interception Returns-Yards 0 Punts (Number-Avg) 2-6 Fumbles-Lost 1 Penalties-Yards 0 Possession Time 0 Possession Time 0 Possession Time 0 Fourth-Down Conversions 1 Fourth-Down Conversions 1 Red-Zone Scores-Chances 1 WESTVIRUATION (Source) Resting No. Gain Loss Net TD Lg Avg Garrett Greene 6 31 15 16 1 13 2.7 Justin Johnson Jr. 6 12 0 12 0 5 2.0 Passing C-A-I Yds TD Long Sack Passing Garrett Greene 2-3-0 30 0 25 1 1 Jarret Doege 2-3-0 7 0 4 0 Receiving Sam James 2 2 7 1 0 4 1 Saiah Esdale 1	-0 2.5 -0 -0 505 of 4 of 0 -1 No. 2 5 2 1 C-A-I 2-2-0	Gain 34 25 12 0 Y	Loss 0 0 0 0 0 0 0 0 0 0 0 0 0 0 0 0 0 0	34 25 12 0	0-0 1-36.0 0-0 3-29 05:55 0 of 3 1 of 1 0-0 TD 0 0 0 0 0	5 3 1 Lg 30 14 9 0	17. 5.0 6.0
Punts (Number-Avg) 26 Fumbles-Lost 1 Penalties-Yards 0 Possession Time 0 Possession Time 0 Possession Time 0 Fourth-Down Conversions 1 Fourth-Down Conversions 1 Red-Zone Scores-Chances 1 WEST VIRGINIA Rushing No. Gain Loss Net TD Lg Avg Garrett Greene 6 31 15 16 1 13 2.7 Justin Johnson Jr. 6 12 0 12 0 5 2.0 Passing C-A-I Yds TD Long Sack Blake Shapen Garrett Greene 2-3-0 7 0 4 0 Gerry Bohanon Receiving TAR No. Yards YAC TD Long Sam James 2 2 7 1 0 4 Minston Wright 2 1 25 6 0 25 </td <td>2.5 -0 -0 :05 of 4 of 0 -1 No. 2 5 2 1 C-A-I 2-2-0</td> <td>Gain 34 25 12 0 Y</td> <td>Loss 0 0 0 0 0 0 0 0 0 0 0 0 0 0 0 0 0 0</td> <td>34 25 12 0</td> <td>1-36.0 0-0 3-29 05:55 0 of 3 1 of 1 0-0 TD 0 0 0 0</td> <td>5 3 1 Lg 30 14 9 0</td> <td>17. 5.0 6.0</td>	2.5 -0 -0 :05 of 4 of 0 -1 No. 2 5 2 1 C-A-I 2-2-0	Gain 34 25 12 0 Y	Loss 0 0 0 0 0 0 0 0 0 0 0 0 0 0 0 0 0 0	34 25 12 0	1-36.0 0-0 3-29 05:55 0 of 3 1 of 1 0-0 TD 0 0 0 0	5 3 1 Lg 30 14 9 0	17. 5.0 6.0
Fumbles-Lost 1 Penalties-Yards 0 Possession Time 0 Possession Time 0 Possession Time 0 Fourth-Down Conversions 1 Red-Zone Scores-Chances 1 WESTVIRGINIA Red-Zone Scores-Chances WESTVIRGINIA Rushing No. Gain Loss Net TD Lg Avg Trestan Ebner Taye McWilliams Abram Smith R.J. Sneed Passing C-A-I Yds TD Long Sack Blake Shapen Garrett Greene 2-3-0 7 0 4 0 Gerry Bohanon Receiving Z-3-0 7 0 4 0 Hal Presley Hal Presley Hal Presley Jaylen Ellis Jaylen Ellis Ben Sims Ben Sims Sack Sack <td>-0 -0 :05 of 4 of 0 -1 No. 2 5 2 1 C-A-I 2-2-0</td> <td>Gain 34 25 12 0 Y</td> <td>Loss 0 0 0 0 0 0 0 0 0 0 0 0 0 0 0 0 0 0</td> <td>34 25 12 0</td> <td>0-0 3-29 05:55 0 of 3 1 of 1 0-0 TD 0 0 0 0</td> <td>5 3 1 Lg 30 14 9 0</td> <td>17. 5.0 6.0</td>	-0 -0 :05 of 4 of 0 -1 No. 2 5 2 1 C-A-I 2-2-0	Gain 34 25 12 0 Y	Loss 0 0 0 0 0 0 0 0 0 0 0 0 0 0 0 0 0 0	34 25 12 0	0-0 3-29 05:55 0 of 3 1 of 1 0-0 TD 0 0 0 0	5 3 1 Lg 30 14 9 0	17. 5.0 6.0
Penalties-Yards O Possession Time 09 Possession Time 09 Possession Time 00 Possession Time 00 Fourth-Down Conversions 10 Fourth-Down Conversions 00 Red-Zone Scores-Chances VEST VIRGINIA Rushing No. Gain Loss Net TD Lg Avg Garrett Greene 6 31 15 16 1 13 2.7 Justin Johnson Jr. 6 12 0 12 0 5 2.0 Passing C-A-I Yds TD Long Sack Blake Shapen Gerry Bohanon Garrett Greene 2-3-0 30 0 25 1 Blake Shapen Gerry Bohanon Garrett Greene 2-3-0 7 0 4 0 Hal Presley Jaylen Ellis Garrett Greene 2 2 7 1 0 4 Hal Presley Jaylen Ellis	-0 :05 of 4 of 0 -1 No. 2 5 2 1 C-A-I 2-2-0	Gain 34 25 12 0 Y	Loss 0 0 0 0 0 0 0 0 0 0 0 0 0 0 0 0 0 0	34 25 12 0	3-29 05:55 0 of 3 1 of 1 0-0 TD 0 0 0 0	5 3 1 Lg 30 14 9 0	17. 5.0 6.0
Possession Time 09 Possession Time 09 Third-Down Conversions 10 Fourth-Down Conversions 00 Red-Zone Scores-Chances 00 WEST VIRGINIA Red-Zone Scores-Chances 10 WEST VIRGINIA Rushing No. Gain Loss Net TD Lg Rushing Trestan Ebner Garrett Greene 6 31 15 16 1 13 2.7 Justin Johnson Jr. 6 12 0 12 0 5 2.0 Passing C-A-I Yds TD Long Sack Garrett Greene 2-3-0 7 0 4 0 Gerry Bohanon Gerry Bohanon Jarret Doege 2-3-0 7 0 4 0 Hal Presley Hal Presley Jaylen Ellis Ben Sims Ben Sims Salah Esdale 1	:05 of 4 of 0 -1 No. 2 5 2 1 C-A-I 2-2-0	Gain 34 25 12 0 Y	Loss 0 0 0 0 0 0 0 0 0 0 0 0 0 0 0 0 0 0	34 25 12 0	05:55 0 of 3 1 of 1 0-0 TD 0 0 0 0 0	5 3 1 Lg 30 14 9 0	17. 5.0 6.0
IndependencesIndependenceCourth-Down ConversionsOneOneRed-Zone Scores-ChancesINIAWESTVIRGINIARushingNo.GainLossNetTDLgRushingRushingNo.GainLossNetTDLgRushingRushingArgGarrett Greene631161131205PassingC-A-IYdsTDLongReceivingTARNo.YardsYACTDLongGarrett Greene2-3-0300251Garrett Greene2-3-0702And colspan="6">YardsYACTDLongBake Shapen2Garrett Greene22702Sam James227	of 4 of 0 -1 2 5 2 1 C-A-I 2-2-0	Gain 34 25 12 0 Y	Loss 0 0 0 0 0 0 0 0 0 0 0 0 0 0 0 0 0 0	34 25 12 0	0 of 3 1 of 1 0-0 TD 0 0 0 0	3 1 Lg 30 14 9 0	17. 5.0 6.0
No. Gain Loss Net TD Lg Rushing No. Gain Loss Net TD Lg Avg Rushing No. Gain Loss Net TD Lg Avg Rushing Rushing Sait 15 16 1 13 2.7 Trestan Ebner Taye McWilliams Abram Smith R.J. Sneed Passing C-A-I Yds TD Long Sack Blake Shapen Blake Shapen Blake Shapen Blake Shapen Gerry Bohanon Receiving TAR No. Yards YAC TD Long Aug Hal Presley Hal Presley Jaylen Ellis Jaylen Ellis Ben Sims	of 0 -1 2 5 2 1 C-A-I 2-2-0	Gain 34 25 12 0 Y	Loss 0 0 0 0 0 0 0 0 0 0 0 0 0 0 0 0 0 0	34 25 12 0	1 of 1 0-0 TD 0 0 0 0	1 Lg 30 14 9 0	17. 5.0 6.0
Red-Zone Scores-ChancesNo.KEST VIRGINIARushingNo.GainLossNetTDLogRushingGarrett Greene63115161132.7Justin Johnson Jr.612012052.0PassingC-A-IYdsTDLongSackGarrett Greene2-3-0300251Jarret Doege2-3-07040BacevingTARNo.YardsYACTDLongSam James227104Winston Wright21256025Isaiah Esdale115105	No. 2 5 2 1 C-A-I 2-2-0	Gain 34 25 12 0 Y	Loss 0 0 0 0 0 0 0 0 0 0 0 0 0 0 0 0 0 0	34 25 12 0	0-0 TD 0 0 0	Lg 30 14 9 0	17. 5.0 6.0
WEST VIRGINIARushingNo.GainLossNetTDLgAvgGarrett Greene63115161132.7Justin Johnson Jr.612012052.0PassingC-A-IYdsTDLongSackGarrett Greene2-3-0300251Jarret Doege2-3-07040ReceivingTARNo.YardsYACTDLongSam James227104Winston Wright21256025Isaiah Esdale115105	No. 2 5 2 1 C-A-I 2-2-0	Gain 34 25 12 0 Y	Loss 0 0 0 0 0 0 0 0 0 0 0 0 0 0 0 0 0 0	34 25 12 0	TD 0 0 0	30 14 9 0	17. 5.0 6.0
RushingNo.GainLossNetTDLgAvgGarrett Greene63115161132.7Justin Johnson Jr.612012052.0PassingC-A-IYdsTDLongSackGarrett Greene2-3-0300251Jarret Doege2-3-07040ReceivingTARNo.YardsYACTDLongSam James227104Winston Wright21256025Isaiah Esdale115105	No. 2 5 2 1 C-A-I 2-2-0	Gain 34 25 12 0 Y	Loss 0 0 0 0 0 0 0 0 0 0 0 0 0 0 0 0 0 0	34 25 12 0	0 0 0	30 14 9 0	17. 5.0 6.0
Garrett Greene63115161132.7Justin Johnson Jr.612012052.0PassingC-A-IYdsTDLongSackGarrett Greene2-3-0300251Jarret Doege2-3-07040ReceivingTARNo.YardsYACTDLongSam James227104Isaiah Esdale115105	2 5 2 1 C-A-I 2-2-0	34 25 12 0 Y	0 0 0 0 7 ds	34 25 12 0	0 0 0	30 14 9 0	17. 5.0 6.0
Garrett Greene63115161132.7Justin Johnson Jr.612012052.0PassingC-A-IYdsTDLongSackGarrett Greene2-3-0300251Jarret Doege2-3-07040ReceivingTARNo.YardsYACTDLongSam James227104Isaiah Esdale115105	5 2 1 C-A-I 2-2-0	25 12 0 Y	0 0 7 ds	25 12 0	0 0 0	30 14 9 0	17. 5.0 6.0
PassingC-A-IYdsTDLongSackGarrett Greene $2 \cdot 3 \cdot 0$ 30 0 25 1Jarret Doege $2 \cdot 3 \cdot 0$ 7 0 4 0 ReceivingTARNo.YardsYACTDLongSam James 2 2 7 1 0 4 Winston Wright 2 1 25 6 0 25 saiah Esdale 1 1 5 1 0 5	2 1 C-A-I 2-2-0	12 0 Y	0 0 7 ds	12 0	0 0	9 0	6.0 0.0
PassingC-A-IYdsTDLongSackR.J. SneedGarrett Greene2-3-0300251Jarret Doege2-3-07040ReceivingTARNo.YardsYACTDLongSam James227104Winston Wright21256025Isaiah Esdale115105	1 C-A-I 2-2-0	0 Y	0 ′ds	0	0	0	0.0
PassingC-A-IYdsTDLongSackPassingGarrett Greene $2-3-0$ 30 0 25 1Blake ShapenJarret Doege $2-3-0$ 7 0 4 0 Gerry BohanonReceivingTARNo.YardsYACTDLongSam James 2 2 7 1 0 4 Winston Wright 2 1 25 6 0 25 Isaiah Esdale 1 1 5 1 0 5	C-A-I 2-2-0	Y	′ds [·]	-		-	
Garrett Greene2-3-0300251Blake ShapenJarret Doege2-3-07040Gerry BohanonReceivingTARNo.YardsYACTDLongSam James227104Winston Wright21256025Isaiah Esdale115105	2-2-0			TD	Long	1	Sack
Jarret Doege2-3-07040Gerry BohanonReceivingTARNo.YardsYACTDLongReceivingSam James227104Hal PresleyWinston Wright21256025Jaylen EllisIsaiah Esdale115105Ben Sims			10	-			
Jarret Doege2-3-07040Gerry BohanonReceivingTARNo.YardsYACTDLongReceivingSam James227104Hal PresleyWinston Wright21256025Jaylen EllisIsaiah Esdale115105Ben Sims	0-3-0		18	0	15		0
ReceivingTARNo.YardsYACTDLongSam James227104Winston Wright21256025Isaiah Esdale115105			0	0	0		0
Sam James227104Hal PresleyWinston Wright21256025Jaylen EllisIsaiah Esdale115105Ben Sims	TAR	No.	Yards	s Y		TD	Long
Winston Wright21256025Jaylen EllisIsaiah Esdale115105Ben Sims	1	1	15		-	0	15
Isaiah Esdale 1 1 5 1 0 5 Ben Sims	1	1	3		-	0	3
	1	0	0		-	0	0
Mike O'Laughlin 1 0 0 0 0 0 Tyquan Thornton	2	0	0		0	0	0
	No.	Yds	Avg	Lo	-	In20	ТЕ
	1	36	36.0	3	0	0	0
		30		-	-		-
Punt Returns No. Yards TD Long Punt Returns	No.		Yards		TD		ong
Trestan Ebner	1		11		0		11
Kick Returns No. Yards TD Long Kick Returns	No.		Yards		TD		ong
Winston Wright 1 12 0 12 Josh Fleeks	1		7		0		7
Tackles UA-A Total Sacks TFL Tackles	UA-A	Α	Total		Sacks		TFL
Taurus Simmons2-240.00.0Al Walcott	2-0		2		0.0		0.0
Deshawn Stevens 2-1 3 0.0 0.0 Brayden Utley	2-0		2		0.0		0.0
Ja'Corey Hammett 2-0 2 0.0 0.0 Devin Neal	2-0		2		0.0		0.0
Andrew Wilson-Lamp 1-0 1 0.0 0.0 Victor Obi	2-0		2		1.0		1.0
Qtr Time Scoring Play							V-H
4th 10:12 BAY - #98 I.Hankins 45 yd FG, 9-46, 03:09							0-3

