SCORE BY QUARTERS

Team	1st	2nd	3rd	4th	Total
Arizona St.	7	14	0	0	21
Utah	7	0	14	14	35

SCORING SUMMARY

Qtr	Time	Scoring Play	V-H
1st	09:50	ASU - #12 J.Conyers 7 yd pass from #5 J.Daniels (#8 C.Zendejas kick), 12-75, 05:10	7-0
1st	04:29	UTA - #7 C.Rising 9 yd rush (#67 J.Noyes kick), 11-75, 05:21	7-7
2nd	80:80	ASU - #5 J.Daniels 2 yd rush (#8 C.Zendejas kick), 5-69, 02:39	14-7
2nd	00:52	ASU - #86 C.Hodges 15 yd pass from #5 J.Daniels (#8 C.Zendejas kick), 6-63, 02:28	21-7
3rd	10:21	UTA - #9 T.Thomas 7 yd rush (#67 J.Noyes kick), 9-75, 04:39	21-14
3rd	06:20	UTA - #80 B.Kuithe 20 yd pass from #7 C.Rising (#67 J.Noyes kick), 6-68, 02:55	21-21
4th	11:49	UTA - #80 B.Kuithe 7 yd pass from #7 C.Rising (#67 J.Noyes kick), 11-67, 04:41	21-28
4th	02:39	UTA - #5 T.Pledger 7 yd rush (#67 J.Noyes kick), 12-82, 06:58	21-35

TIME DETAILS

Kickoff time: 08:16 PM End of Game: 11:28 PM Total elapsed: 03:11

OFFICIALS

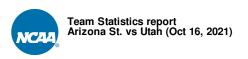
Referee: Chris Coyte Umpire: Brad Robinson Linesman: John Fallman Line judge: Jonathan Stabile Back judge: Antony Little Field judge: Steve Currie Side judge: Jeff Dahle Center judge: Dwayne Johnson Replay Official: Jack Wood

WEATHER

Weather: Sunny

Wind: North West 4 mph





FULL GAME	ASU	UTA
FIRST DOWNS	22	29
Rushing	10	11
Passing	12	15
Penalty	0	3
NET YARDS RUSHING	148	208
Rushing Attempts	35	36
Average Per Rush	4.2	5.8
Rushing Touchdowns	1	3
Yards Gained Rushing	193	213
Yards Lost Rushing	45	5
NET YARDS PASSING	237	247
Completions-Attempts-Int	20-31-0	21-33-2
Average Per Attempt	7.6	7.5
Average Per Completion	11.8	11.8
Passing Touchdowns	2	2
TOTAL OFFENSE YARDS	385	455
Total offense plays	66	69
Average Gain Per Play	5.8	6.6
Fumbles: Number-Lost	1-1	1-0
Penalties: Number-Lost		
PUNTS-YARDS	13-115 4-176	5-45
		3-118
Average Yards Per Punt	44.0	39.3
Net Yards Per Punt	41.5	38
Inside 20	1	0
50+ Yards	1	0
Touchbacks	0	0
Fair catch	3	1
KICKOFF-YARDS	4-260	6-388
Average Yards Per Kickoff	65.0	64.7
Net Yards Per Kickoff	40	41.5
Touchbacks	4	4
Fair Catch Yards	0	25
Punt returns: Number-Yards-TD	1-4-0	1-10-0
Average Per Return	4.0	10.0
Cickoff returns: Number-Yds-TD	1-14-0	0-0-0
Average Per Return	14.0	0.0
nterceptions: Number-Yds-TD	2-6-0	0-0-0
Fumble Returns: Number-Yds-TD	0-0-0	0-0-0
Miscellaneous Yards	0	0
Possession Time	28:23	31:37
1st Quarter	08:40	06:20
2nd Quarter	08:56	06:04
3rd Quarter	05:56	09:04
4th Quarter	04:51	10:09
hird-Down Conversions	4-12	7-11
Fourth-Down Conversions	1-1	1-1
Red-Zone Scores-Chances	3-4	5-5
Touchdowns	3-4	5-5
Field goals	0-4	0-5
Sacks By: Number-Yards	0-0	4-39
PAT Kicks	3-3	5-5
Field Goals	0-1	0-0
Points off Turnover	7	0





FULL GAME

ARIZONA ST.

RUSHING			No.	G	ain	Los	s	Net	_Т	D	Lg	_/	Avg
Rachaad White			9	Ę	56	0		56	()	15	,	6.2
DeaMonte Trayanum			10	4	19	3		46	()	14		4.6
Jayden Daniels			14	7	72	40)	32		1	25	,	2.3
Daniyel Ngata			1	1	16	0		16	()	16	1	16.0
TEAM			1		0	2		-2	()	0		2.0
	Total	s:	35	1	93	45	;	148	3	1	25	,	4.2
PASSING				C-A	-I	Yd	s	TD	l	_or	ng	Sa	ack
Jayden Daniels			2	0-31	1-0	23	7	2		59	9		4
	Tot	als:	2	0-31	1-0	23	7	2		59	•		4
RECEIVING			T	AR	No.	Ya	ards	s١	/AC	_	ΤD	Lo	ong
Curtis Hodges			,	5	4		74		26		1	(32
Ricky Pearsall			;	3	3		39		7		0	•	16
Rachaad White			;	3	3		25		9		0		12
Jaylin Conyers				4	3		18		0		1		7
LV Bunkley-Shelton				5	2		68		43		0	ţ	59
Daniyel Ngata			1	2	2		8		19		0		6
Elijhah Badger			:	2	1		6		6		0		6
Bryan Thompson				4	1		4		2		0		4
DeaMonte Trayanum				1	1		-5		0		0		0
Andre Johnson			:	2	0		0		0		0		0
	Tot	als:	-	31	20	.,	237	'	112		2		59
PUNTING			N		Yds	_	vg	_	ong		In20)	ТВ
Eddie Czaplicki				4	176	_	4.0	_	58		1		0
	Tot			4	176	- 1	4.0		58		1		0
RETURNS		Pu	-	nt		Kickof		f			nter	•	
	No	Yd	_	Lg	No	_	ds	Lg	_	10	Yd	_	Lg
LV Bunkley-Shelton	1	4		4	0)	0		0	0		0
D.J. Taylor	0	0		0	1		4	14		0	0		0
Darien Butler	0	0		0	0)	0		1	0		0
Kejuan Markham	0	0	_	0	0)	0	\perp	1	6		6
Totals:	1	4		4	1 -		4	14	- 1	2	6	- 1	6
FIELD GOALS			_)tr		me	_	Dist	<u> </u>		Res		
Logan Tyler				Brd -		:30	1	51			LOC		
KICKOFFS			_	lo.		ards	-	Αv		1	ГВ	()B
Logan Tyler				4		260		65		L.	4	L	0
ALL-PURPOSE			_	ush		cv	KR	1 1	PR	_	R		otal
Rachaad White				56		25	0		0		0		31
Curtis Hodges				0		'4	0		0		0	-	74
LV Bunkley-Shelton				0		8	0		4		0		72
DeaMonte Trayanum FUMBLES				46	-	5	0		0		0	4	11

FUMBLES Arizona St. - Curtis Hodges 1-1

Utah - TEAM 1-0

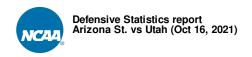
UTAH

RUSHING		No.	Gain	Loss	Net	TD	Lg	Avg
Tavion Thomas		20	85	1	84	1	16	4.2
Cameron Rising		6	59	0	59	1	12	9.8
T.J. Pledger		7	49	0	49	1	23	7.0
Britain Covey		2	20	3	17	0	20	8.5
Ja'Quinden Jackson		1	0	1	-1	0	0	-1.0
	Totals:	36	213	5	208	3	23	5.8
PASSING		С	-A-I	Yds	TD	Lor	ng	Sack
Cameron Rising		21	-33-2	247	2	23	3	0
	Totals:	21	-33-2	247	2	23	3	0
RECEIVING		TA	R No.	Yard	s Y	VC .	TD	Long
Dalton Kincaid		5	4	44	9	9	0	20
Cole Fotheringham		6	4	31	1	5	0	13
Devaughn Vele		5	3	57	(3	0	23
Theo Howard		4	3	41		7	0	16
Brant Kuithe		5	3	36	,	9	2	20
Britain Covey		5	3	30	2	25	0	14
T.J. Pledger		2	1	8	4	4	0	8
Micah Bernard		1	0	0	()	0	0

PUNTING		No.	Yds	Avg	Lo	ng	In20	ТВ	
Cameron Peasley			3	118	39.3	4	3	0	0
	Tot	als:	3	118	39.3	4	3	0	0
RETURNS	RETURNS Punt		t Kickoff			f	I	nterce	pt
	No	Yds	Lg	No	Yds	Lg	No	Yds	Lg
Britain Covey	1	10	10	0	0	0	0	0	0
Totals:	1	10	10	0	0	0	0	0	0

FIELD GOALS	Qtr	Tim	е	Dist	Result	
KICKOFFS	No.	Yard	s .	Avg	ТВ	ОВ
Jordan Noyes	6	388		64.7	4	0
ALL-PURPOSE	Rush	Rcv	KR	PR	IR	Total
Tavion Thomas	84	0	0	0	0	84
Cameron Rising	59	0	0	0	0	59
T.J. Pledger	49	8	0	0	0	57
Britain Covey	17	30	0	10	0	57





FULL GAME **ARIZONA ST.**

#	Name		Solo	Ast	Total	Sacks-Yds	TFL-Yds	FF	FR-Yds	Int-Yds	BrUp	Blks	QBH
12	Kejuan Markham		6	1	7	0.0-0	0.0-0	0	0-0	1-6	1	0	0
8	Merlin Robertson		4	3	7	0.0-0	0.0-0	0	0-0	0-0	0	0	0
41	Tyler Johnson		4	2	6	0.0-0	2.0-4	0	0-0	0-0	1	0	0
0	Jack Jones		5	0	5	0.0-0	0.0-0	0	0-0	0-0	1	0	0
20	Darien Butler		4	1	5	0.0-0	0.0-0	0	0-0	1-0	0	0	0
2	Deandre Pierce		2	3	5	0.0-0	0.0-0	0	0-0	0-0	1	0	0
7	Timarcus Davis		2	2	4	0.0-0	0.0-0	0	0-0	0-0	0	0	0
34	Kyle Soelle		2	2	4	0.0-0	0.0-0	0	0-0	0-0	0	0	0
9	Eric Gentry		1	2	3	0.0-0	0.0-0	0	0-0	0-0	0	0	0
98	D.J. Davidson		2	0	2	0.0-0	0.0-0	0	0-0	0-0	0	0	0
55	Omarr Norman-Lott		1	1	2	0.0-0	0.0-0	0	0-0	0-0	0	0	0
1	Jordan Clark		1	1	2	0.0-0	0.0-0	0	0-0	0-0	0	0	0
18	Connor Soelle		1	0	1	0.0-0	0.0-0	0	0-0	0-0	0	0	0
97	Shannon Forman		1	0	1	0.0-0	0.0-0	0	0-0	0-0	0	0	0
25	Macen Williams		1	0	1	0.0-0	0.0-0	0	0-0	0-0	0	0	0
58	Joe Moore		1	0	1	0.0-0	1.0-1	0	0-0	0-0	0	0	0
28	Will Shaffer		0	1	1	0.0-0	0.0-0	0	0-0	0-0	0	0	0
96	Anthonie Cooper		0	1	1	0.0-0	0.0-0	0	0-0	0-0	0	0	0
44	T.J. Pesefea		0	0	0	0.0-0	0.0-0	0	0-0	0-0	0	0	1
		Totals	38	20	58	0.0-0	3.0-5	0	0-0	2-6	4	0	1

UTAH

e nian Marks n Lloyd	Solo 7		Total	Sacks-Yds	TEL Wile		W -				
	7			Sacks-Tus	TFL-Yds	FF	FR-Yds	Int-Yds	BrUp	Blks	QBH
n Lloyd		1	8	0.0-0	0.0-0	0	0-0	0-0	1	0	0
	7	1	8	2.0-18	4.0-24	0	0-0	0-0	1	0	0
e Davis	7	0	7	0.0-0	0.0-0	1	0-0	0-0	0	0	0
ne Reid	3	2	5	0.0-0	0.0-0	0	0-0	0-0	0	0	0
don McKinney	3	1	4	0.0-0	1.0-3	0	0-0	0-0	0	0	0
or Tafuna	3	1	4	1.0-12	1.0-12	0	0-0	0-0	0	0	0
ni Sewell	2	1	3	0.0-0	0.0-0	0	0-0	0-0	0	0	0
Fillinger	1	2	3	0.0-0	0.0-0	0	0-0	0-0	0	0	0
Tafua	1	1	2	0.0-0	0.0-0	0	0-0	0-0	0	0	0
ne Mataele	0	2	2	0.0-0	0.0-0	0	0-0	0-0	0	0	0
Vimahi	1	0	1	0.0-0	0.0-0	0	0-0	0-0	0	0	0
Bishop	1	0	1	0.0-0	0.0-0	0	0-0	0-0	0	0	0
aiah Vaughn	1	0	1	0.0-0	0.0-0	0	0-0	0-0	0	0	0
on Kincaid	1	0	1	0.0-0	0.0-0	0	0-0	0-0	0	0	0
Phillips	1	0	1	0.0-0	0.0-0	0	0-0	0-0	0	0	0
ati Pututau	1	0	1	1.0-9	1.0-9	0	0-0	0-0	0	0	0
e Savage	1	0	1	0.0-0	0.0-0	0	0-0	0-0	0	0	0
er Carlton	1	0	1	0.0-0	0.0-0	0	0-0	0-0	0	0	0
h Elliss	1	0	1	0.0-0	0.0-0	0	1-0	0-0	0	0	0
n Kaufusi	0	1	1	0.0-0	0.0-0	0	0-0	0-0	0	1	0
essee Pututau	0	1	1	0.0-0	0.0-0	0	0-0	0-0	0	0	0
o'i Latu	0	0	0	0.0-0	0.0-0	0	0-0	0-0	1	0	0
To	otals 43	14	57	4.0-39	7.0-48	1	1-0	0-0	3	1	0
	ne Reid don McKinney or Tafuna ni Sewell Fillinger Tafua ne Mataele Vimahi Bishop aiah Vaughn on Kincaid a Phillips ati Pututau e Savage er Carlton h Elliss n Kaufusi nessee Pututau o'i Latu	ne Reid 3 don McKinney 3 or Tafuna 3 ni Sewell 2 Fillinger 1 Tafua 1 ne Mataele 0 Vimahi 1 Bishop 1 aiah Vaughn 1 or Kincaid 1 x Phillips 1 ati Pututau 1 e Savage 1 er Carlton 1 h Elliss 1 n Kaufusi 0 nessee Pututau 0 o'i Latu 0	ne Reid 3 2 don McKinney 3 1 or Tafuna 3 1 ni Sewell 2 1 Fillinger 1 2 Tafua 1 1 ne Mataele 0 2 Vimahi 1 0 Bishop 1 0 aiah Vaughn 1 0 or Kincaid 1 0 or Phillips 1 0 ati Pututau 1 0 e Savage 1 0 er Carlton 1 0 h Elliss 1 0 n Kaufusi 0 1 nessee Pututau 0 1 ori Latu 0 0	ne Reid 3 2 5 don McKinney 3 1 4 or Tafuna 3 1 4 ni Sewell 2 1 3 Fillinger 1 2 3 . Tafua 1 1 2 ne Mataele 0 2 2 Vimahi 1 0 1 Bishop 1 0 1 aiah Vaughn 1 0 1 or Kincaid 1 0 1 ati Pututau 1 0 1 e Savage 1 0 1 e Carlton 1 0 1 h Elliss 1 0 1 h Kaufusi 0 1 1 nessee Pututau 0 0 0	ne Reid 3 2 5 0.0-0 don McKinney 3 1 4 0.0-0 or Tafuna 3 1 4 1.0-12 ni Sewell 2 1 3 0.0-0 Fillinger 1 2 3 0.0-0 Tafua 1 1 2 0.0-0 Tafua 1 1 2 0.0-0 Tafua 1 1 0 1 0.0-0 Nimahi 1 0 1 0.0-0 Bishop 1 0 1 0.0-0 Bishop 1 0 1 0.0-0 Dialah Vaughn 1 0 1 0.0-0 Dia Kincaid 1 0 0 0 0 0 0.0-0	ne Reid 3 2 5 0.0-0 0.0-0 don McKinney 3 1 4 0.0-0 1.0-3 or Tafuna 3 1 4 1.0-12 1.0-12 ni Sewell 2 1 3 0.0-0 0.0-0 Fillinger 1 2 3 0.0-0 0.0-0 Tafua 1 1 2 0.0-0 0.0-0 ne Mataele 0 2 2 0.0-0 0.0-0 Vimahi 1 0 1 0.0-0 0.0-0 Bishop 1 0 1 0.0-0 0.0-0 and Vaughn 1 0 1 0.0-0 0.0-0 and Kincaid 1 0 1 0.0-0 0.0-0 ati Pututau 1 0 1 1.0-9 1.0-9 ati Pututau 1 0 1 0.0-0 0.0-0 are Savage 1 0 1	ne Reid 3 2 5 0.0-0 0.0-0 0 don McKinney 3 1 4 0.0-0 1.0-3 0 or Tafuna 3 1 4 1.0-12 1.0-12 0 ni Sewell 2 1 3 0.0-0 0.0-0 0 Fillinger 1 2 3 0.0-0 0.0-0 0 Tafua 1 1 2 0.0-0 0.0-0 0 ne Mataele 0 2 2 0.0-0 0.0-0 0 Vimahi 1 0 1 0.0-0 0.0-0 0 Bishop 1 0 1 0.0-0 0.0-0 0 aiah Vaughn 1 0 1 0.0-0 0.0-0 0 ai Phillips 1 0 1 0.0-0 0.0-0 0 ai Phillips 1 0 1 1.0-9 1.0-9 0 ai Phil	ne Reid 3 2 5 0.0-0 0.0-0 0 0-0 don McKinney 3 1 4 0.0-0 1.0-3 0 0-0 or Tafuna 3 1 4 1.0-12 1.0-12 0 0-0 or Tafuna 3 1 4 1.0-12 1.0-12 0 0-0 or Tafuna 3 1 4 1.0-12 1.0-12 0 0-0 or Tafuna 3 1 4 1.0-12 1.0-12 0 0-0 or Tafuna 3 1 4 1.0-12 1.0-12 0 0-0 or Tafuna 3 1 2 3 0.0-0 0.0-0 0 0-0 or Tafua 1 2 3 0.0-0 0.0-0 0 0-0 or Tafua 1 1 2 0.0-0 0.0-0 0 0-0 or Tafua 1 1 2 0.0-0 0.0-0 0 0-0 or Tafua 1 1 0 1 0.0-0 0.0-0 0 0-0 or Tafua 1 0 1 0.0-0 0.0-0 0 0-0 or Tafua 1 0 1 0.0-0 0.0-0 0 0-0 or Tafua 1 0 1 0.0-0 0.0-0 0 0-0 or Tafua 1 0 1 0.0-0 0.0-0 0 0-0 or Tafua 1 0 1 0.0-0 0.0-0 0 0-0 or Tafua 1 0 1 0.0-0 0.0-0 0 0-0 or Tafua 1 0 1 0.0-0 0.0-0 0 0-0 or Tafua 1 0 1 0.0-0 0.0-0 0 0-0 or Tafua 1 0 1 0.0-0 0.0-0 0 0-0 or Tafua 1 0 1 0.0-0 0.0-0 0 0-0 or Tafua 1 0 1 0.0-0 0.0-0 0 0-0 or Tafua 1 0 1 0.0-0 0.0-0 0 0-0 or Tafua 1 0 1 0.0-0 0.0-0 0 0-0 or Tafua 1 0 1 0.0-0 0.0-0 0 0-0 or Tafua 1 0 1 0.0-0 0.0-0 0 0-0 or Tafua 1 0 1 0.0-0 0.0-0 0 0-0 or Tafua 1 0 0 1 0.0-0 0.0-0 0 0-0 or Tafua 1 0 0 1 0.0-0 0.0-0 0 0-0 or Tafua 1 0 0 1 0.0-0 0.0-0 0 0-0 or Tafua 1 0 0 1 0.0-0 0.0-0 0 0-0 or Tafua 1 0 0 0 0 0.0-0 0 0-0 or Tafua 1 0 0 0 0 0 0.0-0 0 0-0 or Tafua 1 0 0 0 0 0 0 0.0-0 0 0-0 or Tafua 1 0 0 0 0 0 0 0 0 0-0 or Tafua 1 0 0 0 0 0 0 0 0 0 0 0 0 0 0 0 0 0 0	ne Reid 3 2 5 0.0-0 0.0-0 0 0-0 0-0 0-0 0-0 0-0 0-0 0	ne Reid 3 2 5 0.0-0 0.0-0 0 0-0 0-0 0 0 0 0 0 0 0 0 0	ne Reid 3 2 5 0.0-0 0.0-0 0 0-0 0-0 0-0 0 0 0 0 0 0 0



ARIZONA ST.

			Drive Sta	rted		Drive I	Ended	Consu	med
Team	Qtr	Spot	Time	Obtained	Spot	Time	How lost	PI - Yds	TOP
ASU	1st	ASU25	15:00	Kickoff	UTA00	09:50	*TOUCHDOWN	12 - 75	05:10
ASU		ASU25	04:29	Kickoff	ASU31	02:39	Punt	3 - 6	01:50
ASU		ASU33	01:40	Punt	UTA34	12:37	Fumble	7 - 33	04:03
ASU	2nd	ASU31	10:47	Interception	UTA00	08:08	*TOUCHDOWN	5 - 69	02:39
ASU		ASU33	06:05	Punt	ASU27	04:56	Punt	36	01:09
ASU		ASU37	03:20	Punt	UTA00	00:52	*TOUCHDOWN	6 - 63	02:28
ASU		ASU13	00:17	Interception	ASU11	00:00	End of half	12	00:17
ASU	3rd	ASU25	10:21	Kickoff	ASU32	09:15	Punt	3 - 7	01:06
ASU		ASU25	06:20	Kickoff	UTA33	01:30	Missed FG	10 - 42	04:50
ASU	4th	ASU25	11:49	Kickoff	ASU41	09:37	Punt	5 - 16	02:12
ASU		ASU08	02:30	Kickoff	ASU25	00:00	End of half	12 - 17	02:30

Arizona St.	Q1	Q2	Q3	Q4	H1	H2	Total
Time of possession	08:40	08:56	05:56	04:51	17:36	10:47	28:23
3rd down conversions	2-4	0-1	2-4	0-3	2-5	2-7	4-12
Average field position	ASU28	ASU29	ASU25	ASU17	ASU28	ASU21	ASU25
4th down conversions	0-0	0-0	0-0	1-1	0-0	1-1	1-1

UTAH

			Drive	Started		Drive l	Ended	Consumed		
Team	Qtr	Spot	Time	Obtained	Spot	Time	How lost	PI - Yds	TOP	
UTA	1st	UTA25	09:50	Kickoff	ASU00	04:29	*TOUCHDOWN	11 - 75	05:21	
UTA		UTA28	02:39	Punt	UTA32	01:40	Punt	3 - 4	00:59	
UTA	2nd	UTA34	12:37	Fumble	ASU36	10:47	Interception	6 - 30	01:50	
UTA		UTA25	08:08	Kickoff	UTA29	06:05	Punt	41	02:03	
UTA		UTA25	04:56	Punt	UTA27	03:20	Punt	3 - 2	01:36	
UTA		UTA25	00:52	Kickoff	ASU25	00:17	Interception	4 - 50	00:35	
UTA	3rd	UTA25	15:00	Kickoff	ASU00	10:21	*TOUCHDOWN	9 - 75	04:39	
UTA		UTA32	09:15	Punt	ASU00	06:20	*TOUCHDOWN	6 - 68	02:55	
UTA		UTA33	01:30	FieldGoalMissed	ASU00	11:49	*TOUCHDOWN	11 - 67	04:41	
UTA	4th	UTA18	09:37	Punt	ASU00	02:39	*TOUCHDOWN	12 - 82	06:58	

Utah	Q1	Q2	Q3	Q4	H1	H2	Total
Time of possession	06:20	06:04	09:04	10:09	12:24	19:13	31:37
3rd down conversions	2-3	1-3	2-3	2-2	3-6	4-5	7-11
Average field position	UTA27	UTA27	UTA30	UTA18	UTA27	UTA27	UTA27
4th down conversions	0-0	0-0	1-1	0-0	0-0	1-1	1-1



			Drive	Started		Drive I	Ended	Consu	med
Team	Qtr	Spot	Time	Obtained	Spot	Time	How lost	PI - Yds	TOP
ASU	1st	ASU25	15:00	Kickoff	UTA00	09:50	*TOUCHDOWN	12 - 75	05:10
UTA		UTA25	09:50	Kickoff	ASU00	04:29	*TOUCHDOWN	11 - 75	05:21
ASU		ASU25	04:29	Kickoff	ASU31	02:39	Punt	3 - 6	01:50
UTA		UTA28	02:39	Punt	UTA32	01:40	Punt	3 - 4	00:59
ASU		ASU33	01:40	Punt	UTA34	12:37	Fumble	7 - 33	04:03
UTA	2nd	UTA34	12:37	Fumble	ASU36	10:47	Interception	6 - 30	01:50
ASU		ASU31	10:47	Interception	UTA00	80:80	*TOUCHDOWN	5 - 69	02:39
UTA		UTA25	08:08	Kickoff	UTA29	06:05	Punt	41	02:03
ASU		ASU33	06:05	Punt	ASU27	04:56	Punt	36	01:09
UTA		UTA25	04:56	Punt	UTA27	03:20	Punt	3 - 2	01:36
ASU		ASU37	03:20	Punt	UTA00	00:52	*TOUCHDOWN	6 - 63	02:28
UTA		UTA25	00:52	Kickoff	ASU25	00:17	Interception	4 - 50	00:35
ASU		ASU13	00:17	Interception	ASU11	00:00	End of half	12	00:17
UTA	3rd	UTA25	15:00	Kickoff	ASU00	10:21	*TOUCHDOWN	9 - 75	04:39
ASU		ASU25	10:21	Kickoff	ASU32	09:15	Punt	3 - 7	01:06
UTA		UTA32	09:15	Punt	ASU00	06:20	*TOUCHDOWN	6 - 68	02:55
ASU		ASU25	06:20	Kickoff	UTA33	01:30	Missed FG	10 - 42	04:50
UTA		UTA33	01:30	FieldGoalMissed	ASU00	11:49	*TOUCHDOWN	11 - 67	04:41
ASU	4th	ASU25	11:49	Kickoff	ASU41	09:37	Punt	5 - 16	02:12
UTA		UTA18	09:37	Punt	ASU00	02:39	*TOUCHDOWN	12 - 82	06:58
ASU		ASU08	02:30	Kickoff	ASU25	00:00	End of half	12 - 17	02:30



ARIZONA ST.

UTAH

Pos	##	OFFENSE	Pos	##	OFFENSE
RB	1	Trayanum, DeaMonte	RB	5	Pledger, T.J.
QB	5	Daniels, Jayden	QB	7	Rising, Cameron
WR	19	Pearsall, Ricky	WR	17	Vele, Devaughn
WR	22	Thompson, Bryan	WR	18	Covey, Britain
FB	44	Hatch, Case	OL	51	Bills, Keaton
OL	61	West, Dohnovan	OL	55	Ford, Nick
OL	66	Scott, Ben	OL	71	Daniels, Braeden
OL	70	Hattis, Henry	OL	77	Olaseni, Bam
OL	74	Diesch, Kellen	OL	78	Laumea, Sataoa
OL	77	Henderson, LaDarius	TE	80	Kuithe, Brant
TE	86	Hodges, Curtis	TE	86	Kincaid, Dalton
Pos	##	DEFENSE	Pos	##	DEFENSE
Pos DB	## 0	DEFENSE Jones, Jack	Pos LB	## 0	DEFENSE Lloyd, Devin
					-
DB	0	Jones, Jack	LB	0	Lloyd, Devin
DB DB	0 2	Jones, Jack Pierce, Deandre	LB DE	0 7	Lloyd, Devin Fillinger, Van
DB DB DB	0 2 7	Jones, Jack Pierce, Deandre Davis, Timarcus	LB DE CB	0 7 8	Lloyd, Devin Fillinger, Van Phillips, Clark
DB DB DB LB	0 2 7 8	Jones, Jack Pierce, Deandre Davis, Timarcus Robertson, Merlin	LB DE CB S	0 7 8 9	Lloyd, Devin Fillinger, Van Phillips, Clark Davis, Vonte
DB DB DB LB DB	0 2 7 8 12	Jones, Jack Pierce, Deandre Davis, Timarcus Robertson, Merlin Markham, Kejuan	LB DE CB S CB	0 7 8 9 15	Lloyd, Devin Fillinger, Van Phillips, Clark Davis, Vonte Mataele, Malone
DB DB DB LB DB LB	0 2 7 8 12 20	Jones, Jack Pierce, Deandre Davis, Timarcus Robertson, Merlin Markham, Kejuan Butler, Darien	LB DE CB S CB CB	0 7 8 9 15 23	Lloyd, Devin Fillinger, Van Phillips, Clark Davis, Vonte Mataele, Malone Marks, Faybian
DB DB DB LB DB LB LB	0 2 7 8 12 20 34	Jones, Jack Pierce, Deandre Davis, Timarcus Robertson, Merlin Markham, Kejuan Butler, Darien Soelle, Kyle	LB DE CB S CB CB S	0 7 8 9 15 23	Lloyd, Devin Fillinger, Van Phillips, Clark Davis, Vonte Mataele, Malone Marks, Faybian McKinney, Brandon
DB DB DB LB DB LB DB LB DB	0 2 7 8 12 20 34 41	Jones, Jack Pierce, Deandre Davis, Timarcus Robertson, Merlin Markham, Kejuan Butler, Darien Soelle, Kyle Johnson, Tyler	LB DE CB S CB CB S LB	0 7 8 9 15 23 28	Lloyd, Devin Fillinger, Van Phillips, Clark Davis, Vonte Mataele, Malone Marks, Faybian McKinney, Brandon Reid, Karene

Arizona St.

1-Clark, Jordan, 3-White, Rachaad, 4-Ngata, Daniyel, 6-Hill, Tommi, 6-Bunkley-Shelton, LV, 7-Long, Ethan, 8-Zendejas, Cristian, 9-Gentry, Eric, 12-Conyers, Jaylin, 13-Markham, Keon, 17-Tyler, Logan, 17-Johnson Jr., Chad, 18-Soelle, Connor, 21-Badger, Elijhah, 22-McCullough, Caleb, 25-Williams, Macen, 28-Shaffer, Will, 29-Taylor, D.J., 31-Boyd III, Jean, 32-Woods, Ed, 35-Green, B.J., 36-Gammage, Alijah, 38-Czaplicki, Eddie, 39-Hart, George, 44-Pesefea, T.J., 49-King, Gage, 55-Norman-Lott, Omarr, 58-Moore, Joe, 73-Glass, Isaia, 76-Lovell, Spencer, 82-Johnson, Andre, 87-Stivers, John, 91-Matus, Michael, 93-Dickerson, Erik, 94-Stephens, Corey, 99-Stansbury, Gharin

Utah

1-Sewell, Nephi, 1-Howard, Theo, 2-Bernard, Micah, 3-Jackson, Ja'Quinden, 5-Savage, Caine, 6-Bishop, Cole, 9-Thomas, Tavion, 10-Parks, Money, 13-Latu, Kamo'i, 14-Renfro, Ben, 16-Vaughn, Zemaiah, 24-Vincent, Charlie, 24-Stewart, Darrien, 25-Dixon, Jaylen, 26-Cotton, Maxwell, 31-Pleasant-Johnson, LaCarea, 33-Young-Smith, Tyrone, 33-Peasley, Cameron, 37-Reynolds, Trey, 40-Niumatalolo, Ali'i, 41-Pututau, Hauati, 54-Maile, Paul, 54-Furey, Hayden, 57-Greep, JT, 61-Williams, Michael, 67-Noyes, Jordan, 75-Pepa, Simote, 81-O'Toole, Connor, 83-Elliss, Jonah, 87-Yassmin, Thomas, 89-Fotheringham, Cole, 90-Kaufusi, Devin, 93-Markgraf, Keegan, 95-Vimahi, Aliki, 97-Redding, Jadon, 99-Pututau, Tennessee



P3

P4

P5

P6

R₁

P2

P3

P4

R7

1st Quarter

Utah wins toss and will kickoff; ASU will defend North end-zone.

#67 J.Noyes kickoff 65 yards to the ASU00 fair catch by #3 R.White at ASU00.

Arizona			

1-10	ASU25	#5 J.Daniels pass complete to #19 R.Pearsall for 12 yards to the ASU37 (#23 F.Marks), out of bounds, 1ST DOWN.	P1
1-10	ASU37	#1 D.Trayanum rush for 3 yards gain to the ASU40 (#95 A.Vimahi).	
2-7	ASU40	#5 J.Daniels rush for 10 yards gain to the ASU50 (#32 K.Beid), 1ST DOWN.	R2

1-10 ASU50 #5 J.Daniels pass complete to #22 B.Thompson for 4 yards to the UTA46 (#23 F.Marks)

2-6 UTA46 #5 J.Daniels pass complete to #19 R.Pearsall for 11 yards to the UTA35 (#0 D.Lloyd), 1ST DOWN.

1-10 UTA35 #5 J.Daniels pass incomplete to #86 C.Hodges

2-10 UTA35 #5 J.Daniels rush for 3 yards gain to the UTA32 (#9 V.Davis), out of bounds PENALTY ASU Holding 10 yards from UTA35 to UTA45. NO PLAY.

2-20 UTA45 #5 J.Daniels pass complete to #86 C.Hodges for 22 yards to the UTA23 (#6 C.Bishop), 1ST DOWN.

1-10 UTA23 #3 R.White rush for 5 yards gain to the UTA18 (#23 F.Marks).

UTA18 #5 J.Daniels pass complete to #12 J.Conyers for 6 yards to the UTA12, End Of Play, 1ST DOWN.

1-10 UTA12 #19 R.Pearsall rush for 6 yards gain to the UTA06 (#23 F.Marks) PENALTY ASU Holding (#74 K.Diesch) 10 yards from UTA12 to UTA22. NO PLAY.

1-20 UTA22 #3 R.White rush for 15 yards gain to the UTA07 (#23 F.Marks), out of bounds.

2-5 UTA07 #5 J.Daniels pass incomplete to #82 A.Johnson.

3-5 UTA07 #5 J.Daniels pass complete to #12 J.Conyers for 7 yards to the UTA00 TOUCHDOWN, clock 09:50, 1ST DOWN.

UTA03 #8 C.Zendejas kick attempt good.

Arizona St. 7, Utah 0.

12 plays, 75 yards, 05:10

#17 L.Tyler kickoff 65 yards to the UTA00, Touchback. Utah drive starts at 09:50

1-10 UTA25 #7 C.Rising pass incomplete to #18 B.Covey broken up by #2 D.Pierce.

2-10 UTA25 #5 T.Pledger rush for 0 yards to the UTA25 (#7 T.Davis).

3-10 UTA25 #7 C.Rising rush for 12 yards gain to the UTA37, out of bounds, 1ST DOWN.

1-10 UTA37 #5 T.Pledger rush for 3 yards gain to the UTA40 (#34 K.Soelle).

UTA40 #7 C.Rising pass complete to #17 D.Vele for 23 yards to the ASU37, out of bounds, 1ST DOWN. 2-7

1-10 ASU37 #18 B.Covey rush for 3 yards loss to the ASU40 (#41 T.Johnson).

2-13 ASU40 #7 C.Rising pass complete to #86 D.Kincaid for 20 yards to the ASU20 (#8 M.Robertson), 1ST DOWN.

1-10 ASU20 #7 C.Rising pass complete to #86 D.Kincaid for 0 yards to the ASU20 (#20 D.Butler).

2-10 ASU20 #9 T.Thomas rush for 1 yard gain to the ASU19 (#98 D.Davidson).

ASU19 #7 C.Rising pass complete to #18 B.Covey for 10 yards to the ASU09 (#2 D.Pierce), 1ST DOWN. 3-9

1-G ASU09 #7 C.Rising rush for 9 yards gain to the ASU00 TOUCHDOWN, clock 04:29.

ASU03 #67 J.Noyes kick attempt good.

Arizona St. 7, Utah 7.

11 plays, 75 yards, 05:21

#67 J.Noyes kickoff 65 yards to the ASU00, Touchback.

Arizona St. drive starts at 04:29

1-10 ASU25 #5 J.Daniels pass incomplete to #21 E.Badger.

2-10 ASU25 #5 J.Daniels rush for 7 yards gain to the ASU32 (#1 N.Sewell).

ASU32 PENALTY ASU False Start (#70 H.Hattis) 5 yards from ASU32 to ASU27. NO PLAY. 3-3 ASU27 #5 J.Daniels pass complete to #3 R.White for 4 yards to the ASU31 (#16 Z.Vaughn).

ASU31 #38 E.Czaplicki punt 41 yards to the UTA28 fair catch by #18 B.Covey at UTA28. 3 plays, 6 yards, 01:50

Utah drive starts at 02:39

1-10 UTA28 #9 T.Thomas rush for 4 yards gain to the UTA32 (#34 K.Soelle; #41 T.Johnson).

UTA32 #7 C.Rising pass incomplete to #80 B.Kuithe.

UTA32 #7 C.Rising pass incomplete to #89 C.Fotheringham. 3-6

UTA32 #33 C.Peasley punt 39 yards to the ASU29 #6 L.Bunkley-Shelton return 4 yards to the ASU33 (#86 D.Kincaid).

#93 K.Markgraf injured on the play.

3 plays, 4 yards, 00:59

Arizona St. drive starts at 01:40

1-10 ASU33 #1 D.Trayanum rush for 13 yards gain to the ASU46 (#9 V.Davis), out of bounds, 1ST DOWN.

1-10 ASU46 #1 D.Trayanum rush for 2 yards gain to the ASU48 (#90 D.Kaufusi; #0 D.Lloyd).

ASU48 #5 J.Daniels rush for 7 yards gain to the UTA45 (#15 M.Mataele; #42 M.Tafua).

		Time		1st D	owns		Conve	rsions			
Summary	Score	Poss	R	Р	X	Т	3rd	4td	Rushing	Passing	Penalties
Arizona St.	7	08:40	2	5	0	7	1-2	0-0	8-62	7-10-0-66	3-25
Utah	7	06:20	1	3	0	4	2-3	0-0	7-26	4-7-0-53	0-0





FIRST QUARTER									ASU				UTA		
Score									7				7		
FIRST DOWNS									7				4		
RUSHES-YARDS (N	NET)								8-62				7-26		
PASSING YDS (NE	T)								66				53		
Passes Cmp-Att-Int									7-10-0				4-7-0		
TOTAL OFFENSE	PLAYS-Y	ARDS							18-128				14-79		
Fumble Returns-Yar	ds								0-0				0-0		
Punt Returns-Yards									1-4				0-0		
Kickoff Returns-Yard	ds								0-0				0-0		
Interception Returns	-Yards								0-0				0-0		
Punts (Number-Avg))								1-41.0				1-39.0)	
Fumbles-Lost									0-0				0-0		
Penalties-Yards									3-25				0-0		
Possession Time									08:40				06:20		
Third-Down Convers	ions								1 of 2				2 of 3	}	
Fourth-Down Conver	rsions								0 of 0				0 of 0)	
Red-Zone Scores-Cl	hances								1-1				1-1		
		ARIZON	IA ST.							UTA	ΝΗ				
Rushing	No.	Gain	Loss	Net	TD	Lg	Avg	Rushing	No.	Gain	Loss	Net	TD	Lg	Avg
Jayden Daniels	3	24	0	24	0	10	8.0	Cameron Rising	2	21	0	21	1	12	10.5
Bachaad White	2	20	0	20	0	15	10.0	Tayion Thomas	2	5	0	5	0	4	2.5

ANIZONA OT.										
Rushing	No.	Gain	Loss	Net	TD	Lg	Avg			
Jayden Daniels	3	24	0	24	0	10	8.0			
Rachaad White	2	20	0	20	0	15	10.0			
DeaMonte Trayanum	3	18	0	18	0	13	6.0			

Passing	C-A-	l	Yds	TD	Lo	ong	Sack
Jayden Daniels	7-10-0	0	66	1	2	22	0
Receiving	TAR	No.	Yards	;	YAC	TD	Long
Ricky Pearsall	2	2	23		7	0	12
Jaylin Conyers	2	2	13		0	1	7
Curtis Hodges	2	1	22		0	0	22
Bryan Thompson	1	1	4		2	0	4
Punting	No.	Yds	Avg	L	.ong	In20	ТВ
Eddie Czaplicki	1	41	41.0		41	0	0
Punt Returns	No.		Yards		TD	L	ona

Kick Returns	No.	Yards	TD	Long
Tackles	UA-A	Total	Sacks	TFL
Kyle Soelle	1-1	2	0.0	0.0
Tyler Johnson	1-1	2	0.0	1.0
D.J. Davidson	1-0	1	0.0	0.0
Darien Butler	1-0	1	0.0	0.0
Qtr Time Scoring Pla	ay			

LV Bunkley-Shelton

		UI	ΑП				
Rushing	No.	Gain	Loss	Net	TD	Lg	Avg
Cameron Rising	2	21	0	21	1	12	10.5
Tavion Thomas	2	5	0	5	0	4	2.5
T.J. Pledger	2	3	0	3	0	3	1.5
Britain Covey	1	0	3	-3	0	0	-3.0
Passing	C-A-I	,	Yds	TD	Long	J	Sack
Cameron Rising	4-7-0		53	0	23		0
Receiving	TAR	No.	Yards	s Y	AC	TD	Long
Dalton Kincaid	2	2	20	2	2	0	20
Devaughn Vele	1	1	23	()	0	23
Britain Covey	2	1	10	(3	0	10
Brant Kuithe	1	0	0	()	0	0
Punting	No.	Yds	Avg	Loi	ng	In20	ТВ
Cameron Peasley	1	39	39.0	39	9	0	0
Punt Returns	No.		Yards		TD	L	.ong

Kick Returns	No.	Yards	TD	Long
Tackles	UA-A	Total	Sacks	TFL
Faybian Marks	4-0	4	0.0	0.0
Devin Lloyd	1-1	2	0.0	0.0
Aliki Vimahi	1-0	1	0.0	0.0
Cole Bishop	1-0	1	0.0	0.0
				V-H

1st 09:50 ASU - #12 J.Conyers 7 yd pass from #5 J.Daniels (#8 C.Zendejas kick), 12-75, 05:10 1st 04:29 UTA - #7 C.Rising 9 yd rush (#67 J.Noyes kick), 11-75, 05:21

7-7

7-0



2nd Quarter	R8
 3-1 UTA45 #1 D.Trayanum rush for 3 yards gain to the UTA42 (#9 V.Davis), 1ST DOWN. 1-10 UTA42 #1 D.Trayanum rush for 1 yard gain to the UTA41 (#99 T.Pututau; #7 V.Fillinger). 2-9 UTA41 #5 J.Daniels rush for 0 yards to the UTA41 (#32 K.Reid) PENALTY ASU Holding 10 yards from UTA41 to ASU49. NO 	no
PLAY. 2-19 ASU49 #5 J.Daniels pass complete to #3 R.White for 12 yards to the UTA39 (#42 M.Tafua). 3-7 UTA39 #5 J.Daniels pass complete to #86 C.Hodges for 5 yards to the UTA34 fumbled by #86 C.Hodges at UTA37 forced by #9 V.Davis recovered by UTA #83 J.Elliss at UTA34, End Of Play. The previous play is under review. The ruling on the field	
stands.	
7 plays, 33 yards, 04:03 Utah drive starts at 12:37	
1-10 UTA34 #7 C.Rising rush for 11 yards gain to the UTA45 (#12 K.Markham), 1ST DOWN. 1-10 UTA45 #7 C.Rising pass incomplete to #5 T.Pledger broken up by #41 T.Johnson.	R5
2-10 UTA45 #5 T.Pledger rush for 2 yards gain to the ŪTA47 (#41 T.Johnson). 3-8 UTA47 #7 C.Rising pass complete to #86 D.Kincaid for 17 yards to the ASU36 (#12 K.Markham), 1ST DOWN. 1-10 ASU36 #7 C.Rising pass incomplete to #1 T.Howard.	P6
2-10 ASU36 #7 C.Rising pass intercepted by #20 D.Butler at ASU31, End Of Play. 6 plays, 30 yards, 01:50 Arizona St. drive starts at 10:47	
1-10 ASU31 #1 D.Trayanum rush for 3 yards loss to the ASU28 (#28 B.McKinney).	
2-13 ASU28 #4 D.Ngata rush for 16 yards gain to the ASU44 (#28 B.McKinney), 1ST DOWN. 1-10 ASU44 #4 D.Ngata rush for 4 yards gain to the ASU48 (#32 K.Reid) PENALTY ASU Illegal Formation 5 yards from ASU44 to	R9
ASU39. NO PLAY. 1-15 ASU39 #5 J.Daniels pass incomplete to #82 A.Johnson. 2-15 ASU39 #5 J.Daniels pass complete to #6 L.Bunkley-Shelton for 59 yards to the UTA02 (#9 V.Davis), 1ST DOWN.	P10
(08:15) Timeout by UTA. 1-G UTA02 #5 J.Daniels rush for 2 yards gain to the UTA00 TOUCHDOWN, clock 08:08.	
UTA03 #8 C.Zendejas kick attempt good. Arizona St. 14, Utah 7.	
5 plays, 69 yards, 02:39	1
#17 L.Tyler kickoff 65 yards to the UTA00, Touchback.	
Utah drive starts at 08:08 1-10 UTA25 #9 T.Thomas rush for 11 yards gain to the UTA36 (#55 O.Norman-Lott), 1ST DOWN.	R7
1-10 UTA36 #9 T.Thomas rush for 3 yards gain to the UTA39 (#20 D.Butler). 2-7 UTA39 #7 C.Rising pass complete to #18 B.Covey for 10 yards to the UTA49 (#96 A.Cooper; #32 E.Woods), out of bounds PENALTY UTA Holding (#78 S.Laumea) 10 yards from UTA39 to UTA29. NO PLAY.	10
2-17 UTA29 #7 C.Rising pass incomplete to #18 B.Covey. 3-17 UTA29 #7 C.Rising pass incomplete to #2 M.Bernard. 4-17 UTA29 #33 C.Peasley punt 43 yards to the ASU28 PENALTY UTA Return From Out Of Bounds (#26 M.Cotton) 5 yards from	
ASU28 to ASU33.	
4 plays, -1 yards, 02:03 Arizona St. drive starts at 06:05	
1-10 ASU33 #5 J.Daniels pass incomplete to #22 B.Thompson broken up by #23 F.Marks. #22 B.Thompson injured on the play.	
2-10 ASU33 #5 J.Daniels pass incomplete to #6 L.Bunkley-Shelton broken up by #0 D.Lloyd. 3-10 ASU33 PENALTY ASU False Start (#74 K.Diesch) 5 yards from ASU33 to ASU28. NO PLAY. 3-15 ASU28 #5 J.Daniels rush for 1 yard loss to the ASU27 (#0 D.Lloyd).	
4-16 ASU27 #38 E.Czaplicki punt 36 yards to the UTA37 fair catch by #18 B.Covey at UTA37 PENALTY ASU Kick Catch Interference offsetting UTA Holding offsetting. NO PLAY.	
4-16 ASU27 #38 E.Czaplicki punt 58 yards to the UTA15 #18 B.Covey return 10 yards to the UTA25 (#18 C.Soelle). 3 plays, -6 yards, 01:09	
Utah drive starts at 04:56 1-10 UTA25 #7 C.Rising pass incomplete to #25 J.Dixon PENALTY UTA Holding (#51 K.Bills) 10 yards from UTA25 to UTA15. NO PLAY.	
1-20 UTA15 #3 J.Jackson rush for 1 yard loss to the UTA14 (#41 T.Johnson). 2-21 UTA14 #7 C.Rising pass complete to #89 C.Fotheringham for 13 yards to the UTA27 (#0 J.Jones).	
 3-8 UTA27 #7 C.Rising pass incomplete to #80 B.Kuithe PENALTY ASU Holding offsetting UTA Holding offsetting. NO PLAY. 3-8 UTA27 #7 C.Rising pass incomplete to #86 D.Kincaid. 4-8 UTA27 #33 C.Peasley punt 36 yards to the ASU37 fair catch by #3 R.White at ASU37. 	
3 plays, 2 yards, 01:36	
Arizona St. drive starts at 03:20 1-10 ASU37 #1 D.Trayanum rush for 14 yards gain to the UTA49 (#9 V.Davis), out of bounds, 1ST DOWN.	R11
1-10 UTA49 #1 D.Trayanum rush for 6 yards gain to the UTA43 (#8 C.Phillips).	1111
2-4 UTA43 #5 J.Daniels rush for 8 yards gain to the UTA35 (#23 F.Marks), out of bounds, 1ST DOWN.	R12
1-10 UTA35 #3 R.White rush for 13 yards gain to the UTA22 (#23 F.Marks), 1ST DOWN. 1-10 UTA22 #3 R.White rush for 12 yards gain to the UTA10 (#23 F.Marks), 1ST DOWN.	R13 R14
1-G UTA10 #5 J.Daniels pass incomplete to #82 A.Johnson PENALTY ASU Illegal Formation 5 yards from UTA10 to UTA15. NO PLAY 1-G UTA15 #5 J.Daniels pass complete to #86 C.Hodges for 15 yards to the UTA00 TOUCHDOWN, clock 00:52, 1ST DOWN. The	
previous play is under review. The ruling on the field is confirmed. UTA03 #8 C.Zendejas kick attempt good. Arizona St. 21. Utah 7.	
AUZONA SE ZE DIAN Z	1

Arizona St. 21, Utah 7.

#17 L.Tyler kickoff 65 yards to the UTA00, Touchback.

Utah drive starts at 00:52 1-10 UTA25 #5 T.Pledger rush for 11 yards gain to the UTA36 (#41 T.Johnson), 1ST DOWN.



1-10 UTA36 #7 C.Rising pass complete to #5 T.Pledger for 8 yards to the UTA44 (#20 D.Butler).
 2-2 UTA44 #7 C.Rising pass complete to #1 T.Howard for 16 yards to the ASU40 (#0 J.Jones), 1ST DOWN, PENALTY ASU Roughing PX10 The Passer (#96 A.Cooper) 15 yards from ASU40 to ASU25, 1ST DOWN.

1-10 ASU25 #7 C.Rising pass intercepted by #12 K.Markham at ASU07 broken up by #12 K.Markham #12 K.Markham return 6 yards to the ASU13, End Of Play.

4 plays, 50 yards, 00:35

Arizona St. drive starts at 00:17

1-10 ASU13 Kneel down by Arizona St. at ASU11 for loss of 2 yards.

1 plays, -2 yards, 00:17

		Time		1st D	owns		Conve	rsions			
Summary	Score	Poss	R	Р	X	Т	3rd	4td	Rushing	Passing	Penalties
Arizona St.	14	08:56	6	2	0	8	1-3	0-0	12-69	4-7-0-91	5-40
Utah	0	06:04	3	2	1	6	1-3	0-0	6-37	4-11-2-54	3-25





SECOND QUARTER	ASU	UTA
Score	14	0
FIRST DOWNS	8	6
RUSHES-YARDS (NET)	12-69	6-37
PASSING YDS (NET)	91	54
Passes Cmp-Att-Int	4-7-0	4-11-2
TOTAL OFFENSE PLAYS-YARDS	19-160	17-91
Fumble Returns-Yards	0-0	0-0
Punt Returns-Yards	0-0	1-10
Kickoff Returns-Yards	0-0	0-0
Interception Returns-Yards	2-6	0-0
Punts (Number-Avg)	1-58.0	2-39.5
Fumbles-Lost	1-1	0-0
Penalties-Yards	5-40	3-25
Possession Time	08:56	06:04
Third-Down Conversions	1 of 3	1 of 3
Fourth-Down Conversions	0 of 0	0 of 0
Red-Zone Scores-Chances	2-2	0-0

Rushing

ARIZONA ST.								
Rushing	No.	Gain	Loss	Net	TD	Lg	Avg	
Rachaad White	2	25	0	25	0	13	12.5	
DeaMonte Trayanum	5	24	3	21	0	14	4.2	
Daniyel Ngata	1	16	0	16	0	16	16.0	
Jayden Daniels	3	10	1	9	1	8	3.0	
Passing	C-A-	l Y	ds	TD	Long		Sack	
Jayden Daniels	4-7-0) 9	91	1	59		0	
Receiving	TAR	No.	Yard	s YA	C .	TD	Long	
Curtis Hodges	2	2	20	1		1	15	
LV Bunkley-Shelton	2	1	59	4:	3	0	59	
Rachaad White	1	1	12	2	!	0	12	
Andre Johnson	1	0	0	C)	0	0	
Punting	No.	Yds	Avg	Lor	ıg	In20	ТВ	
Eddie Czaplicki	1	58	58.0	58		0	0	
Punt Returns	No.		Yards	•	ΓD	L	.ong	

Kick Returns	No.	Yards	TD	Long
Tackles	UA-A	Total	Sacks	TFL
Tyler Johnson	3-0	3	0.0	1.0
Darien Butler	2-0	2	0.0	0.0
Jack Jones	2-0	2	0.0	0.0
Kejuan Markham	2-0	2	0.0	0.0
Qtr Time Scoring P	lay			

						_	_
Tavion Thomas	2	14	0	14	0	11	7.0
T.J. Pledger	2	13	0	13	0	11	6.5
Cameron Rising	1	11	0	11	0	11	11.0
Ja'Quinden Jackson	1	0	1	-1	0	0	-1.0
Passing	C-A-	I	Yds	TD	Lor	ng	Sack
Cameron Rising	4-11-	2	54	0	17	7	0
Receiving	TAR	No.	Yards	Y /	AC	TD	Long
Dalton Kincaid	2	1	17	2	2	0	17
Theo Howard	2	1	16	()	0	16
Cole Fotheringham	2	1	13	;	5	0	13
T.J. Pledger	2	1	8		1	0	8
Punting	No.	Yds	Avg	Loi	ng	In20	ТВ
Cameron Peasley	2	79	39.5	43	3	0	0
Punt Returns	No.		Yards		TD	L	.ong
Britain Covey	1		10		0		10
Kick Returns	No.		Yards		TD	L	.ong
Tackles	UA-	A	Total		Sacks	3	TFL
Vonte Davis	4-0		4		0.0		0.0
Faybian Marks	3-0		3		0.0		0.0
Brandon McKinney	2-0		2		0.0		1.0
Clark Phillips	1-0		1		0.0		0.0
							V-H
							7-0

UTAH Gain L

Loss

Net

TD

Lg

Avg

No.

 2nd
 08:08
 ASU - #5 J.Daniels 2 yd rush (#8 C.Zendejas kick), 5-69, 02:39
 7-0

 2nd
 00:52
 ASU - #86 C.Hodges 15 yd pass from #5 J.Daniels (#8 C.Zendejas kick), 6-63, 02:28
 14-0



3rd Quarter

#17 L.Tyler kickoff 65 yards to the UTA00, Touchback.

	starts	

1-10 UTA25 #9 T.Thomas rush for 9 yards gain to the UTA34 (#0 J.Jones), out of bounds. UTA34 #9 T.Thomas rush for 4 yards gain to the UTA38 (#2 D.Pierce; #8 M.Robertson), 1ST DOWN. 2-1

R11

1-10 UTA38 #9 T.Thomas rush for 2 yards gain to the UTA40 (#97 S.Forman).

UTA40 #7 C.Rising rush for 12 yards gain to the ASU48 (#2 D.Pierce; #41 T.Johnson), out of bounds, 1ST DOWN. 2-8 1-10 ASU48 #7 C.Rising pass complete to #89 C.Fotheringham for 11 yards to the ASU37 (#7 T.Davis), 1ST DOWN.

R12 P13

1-10 ASU37 #9 T.Thomas rush for 4 yards gain to the ASU33 (#12 K.Markham; #8 M.Robertson).

P14

ASU33 #7 C.Rising pass complete to #17 D.Vele for 19 yards to the ASU14 (#0 J.Jones), 1ST DOWN. 2-6 1-10 ASU14 #7 C.Rising pass complete to #86 D.Kincaid for 7 yards to the ASU07 (#25 M.Williams).
 2-3 ASU07 #9 T.Thomas rush for 7 yards gain to the ASU00 TOUCHDOWN, clock 10:21, 1ST DOWN.

R15

(10:21) Timeout by ASU. ASU03 #67 J.Noyes kick attempt good.

Arizona St. 21, Utah 14.

9 plays, 75 yards, 04:39

#67 J.Noyes kickoff 65 yards to the ASU00, Touchback.

Arizona St. drive starts at 10:21

1-10 ASU25 #3 R.White rush for 5 yards gain to the ASU30 (#58 J.Tafuna).

- ASU30 #3 R.White rush for 2 yards gain to the ASU32 (#28 B.McKinney; #7 V.Fillinger).
- ASU32 #5 J.Daniels pass incomplete to #12 J.Conyers. 3-3
- ASU32 #38 E.Czaplicki punt 36 yards to the UTA32 fair catch by #18 B.Covey at UTA32. 4-3

3 plays, 7 yards, 01:06

Utah drive starts at 09:15

1-10 UTA32 #9 T.Thomas rush for 16 yards gain to the UTA48 (#9 E.Gentry; #7 T.Davis), 1ST DOWN. R16 1-10 UTA48 #18 B.Covey rush for 20 yards gain to the ASU32 (#12 K.Markham), 1ST DOWN. R17 1-10 ASU32 #7 C.Rising pass incomplete to #10 M.Parks PENALTY ASU Pass Interference (#7 T.Davis) 15 yards from ASU32 to ASU17, X18

1ST DOWN. NO PLAY. 1-10 ASU17 #9 T.Thomas rush for 1 yard gain to the ASU16 (#0 J.Jones).

ASU16 #9 T.Thomas rush for 5 yards gain to the ASU11 (#9 E.Gentry; #28 W.Shaffer). 2-9

- ASU11 #7 C.Rising pass complete to #18 B.Covey for 6 yards to the ASU05 (#2 D.Pierce; #7 T.Davis), 1ST DOWN, PENALTY UTA P19 UNS: Unsportsmanlike Conduct (#18 B.Covey) 15 yards from ASU05 to ASU20.
- 1-10 ASU20 #7 C.Rising pass complete to #80 B.Kuithe for 20 yards to the ASU00 TOUCHDOWN, clock 06:20, 1ST DOWN. ASU03 #67 J.Noyes kick attempt good.

P20

Arizona St. 21, Utah 21. 6 plays, 68 yards, 02:55

#67 J.Noyes kickoff 65 yards to the ASU00, Touchback.

Arizona St. drive starts at 06:20

1-10 ASU25 #3 R.White rush for 0 yards to the ASU25 (#0 D.Lloyd).

2-10 ASU25 #5 J.Daniels rush for 0 yards to the ASU25 (#32 K.Řeid).

3-10 ASU25 #5 J.Daniels pass complete to #19 R.Pearsall for 16 yards to the ASU41, End Of Play, 1ST DOWN.

P16

P17

R21

1-10 ASU41 #1 D.Trayanum rush for 2 yards gain to the ASU43 (#58 J.Tafuna).

ASU43 #1 D.Trayanum rush for 5 yards gain to the ASU48 (#28 B.McKinney). 2-8 3-3

ASU48 #5 J.Daniels pass complete to #86 C.Hodges for 32 yards to the UTA20 (#0 D.Lloyd), 1ST DOWN. 1-10 UTA20 #1 D.Trayanum rush for 0 yards to the UTA20 (#0 D.Lloyd) PENALTY ASU Holding (#74 K.Diesch) 10 yards from UTA20 to

UTA30. NO PLAY.

- 1-20 UTA30 #5 J.Daniels pass complete to #21 E.Badger for 6 yards to the UTA24 (#7 V.Fillinger).
- 2-14 UTA24 #5 J.Daniels sacked for loss of 9 yards to the UTA33 (#41 H.Pututau).
- 3-23 UTA33 #5 J.Daniels pass incomplete to #22 B.Thompson.

4-23 UTA33 #17 L.Tyler field goal attempt from 51 yards NO GOOD block by #90 D.Kaufusi, clock 01:30, out of bounds.

10 plays, 42 yards, 04:50

Utah drive starts at 01:30

1-10 UTA33 #7 C.Rising rush for 6 yards gain to the UTA39 (#20 D.Butler).

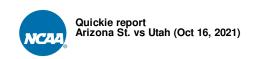
UTA39 #9 T.Thomas rush for 3 yards gain to the UTA42 (#12 K.Markham).

UTA42 #9 T.Thomas rush for 2 yards gain to the UTA44 (#98 D.Davidson), 1ST DOWN.

#98 D.Davidson injured on the play.

		Time		1st D	owns		Conve	rsions			
Summary	Score	Poss	R	Р	X	Т	3rd	4td	Rushing	Passing	Penalties
Arizona St.	0	05:56	0	2	0	2	2-4	0-0	7-5	3-5-0-54	2-25
Utah	14	09:04	6	4	1	11	2-2	0-0	13-91	5-5-0-63	1-15





THIRD QUARTER	ASU	UTA
Score	0	14
FIRST DOWNS	2	11
RUSHES-YARDS (NET)	7-5	13-91
PASSING YDS (NET)	54	63
Passes Cmp-Att-Int	3-5-0	5-5-0
TOTAL OFFENSE PLAYS-YARDS	12-59	18-154
Fumble Returns-Yards	0-0	0-0
Punt Returns-Yards	0-0	0-0
Kickoff Returns-Yards	0-0	0-0
Interception Returns-Yards	0-0	0-0
Punts (Number-Avg)	1-36.0	0-0.0
Fumbles-Lost	0-0	0-0
Penalties-Yards	2-25	1-15
Possession Time	05:56	09:04
Third-Down Conversions	2 of 4	2 of 2
Fourth-Down Conversions	0 of 0	0 of 0
Red-Zone Scores-Chances	0-1	3-3

Dalton Kincaid

Punting

	ARIZONA ST.								
Rushing	No.	Gain	Loss	Net	TD	Lg	Avg		
Rachaad White	3	7	0	7	0	5	2.3		
DeaMonte Trayanum	2	7	0	7	0	5	3.5		
Jayden Daniels	2	0	9	-9	0	0	-4.5		
Passing	C-A-I	,	/ds	TD	Long		Sack		
Jayden Daniels	3-5-0		54	0	32		1		
Receiving	TAR	No.	Yard	s YA	C 1	ΓD	Long		
Curtis Hodges	1	1	32	2	5	0	32		
Ricky Pearsall	1	1	16	0	1	0	16		
Elijhah Badger	1	1	6	6	i	0	6		
Jaylin Conyers	1	0	0	0)	0	0		
Punting	No.	Yds	Avg	Lon	ıg	ln20	ТВ		
Eddie Czaplicki	1	36	36.0	36	i	0	0		
Punt Returns	No		Varde	-	ΓD	- 1	ona		

Eddie Czaplicki	1	36	36.0	36	0 0
Punt Returns	No.		Yards	TD	Long
Kick Returns	No.		Yards	TD	Long
Tackles	UA-A		Total	Sacks	TFL
Deandre Pierce	0-3		3	0.0	0.0
Jack Jones	3-0		3	0.0	0.0
Kejuan Markham	2-1		3	0.0	0.0
Timarcus Davis	1-2		3	0.0	0.0
Qtr Time Scoring Play	/				

3rd 10:21 UTA - #9 T.Th	omas 7 yc	d rush (#67 J	.Noyes kick), 9	-75, 04:39			
Qtr Time Scoring Play							
Timarcus Davis	1-2	3	0.0	0.0			
Kejuan Markham	2-1	3	0.0	0.0			
Jack Jones	3-0	3	0.0	0.0			

		, a
3rd	06:20	UTA - #80 B.Kuithe 20 yd pass from #7 C.Rising (#67 J.Noyes kick), 6-68, 02:55

UTAH												
Rushing	No.	Gain	Loss	Net	TD	Lg	Avg					
Tavion Thomas	10	53	0	53	1	16	5.3					
Britain Covey	1	20	0	20	0	20	20.0					
Cameron Rising	2 18		0	18	0	12	9.0					
Passing	C-A-I		Yds	TD	Long	l	Sack					
Cameron Rising	5-5-0		63	1	20		0					
Receiving	TAR	No.	Yard	is Y	AC	TD	Long					
Brant Kuithe	1	1	20		5	1	20					
Devaughn Vele	1	1	19		2	0	19					
Cole Fotheringham	1	1	11		9	0	11					

1

Yds

1

No.

7

Avg

5

Long

0

In20

7

ТВ

0-14

Punt Returns	No.	Yards	TD	Long		
Kick Returns	No.	Yards	TD	Long		
Tackles	UA-A	Total	Sacks	TFL		
Brandon McKinney	1-1	2	0.0	0.0		
Devin Lloyd	2-0	2	0.0	0.0		
Junior Tafuna	2-0	2	0.0	0.0		
Van Fillinger	1-1	2	0.0	0.0		
				V-H		

				0-7
				V-H
Van Fillinger	1-1	2	0.0	0.0
Junior Tafuna	2-0	2	0.0	0.0
Devin Lloyd	2-0	2	0.0	0.0
		_	0.0	0.0



P18

P25

P₂₆

P27

P28

R29

P21

P22

4th Quarter

	1-10	UTA44	#7 C.Rising pass complete to #1 T.Howard for 11 yards to the ASU45, out of bounds, 1ST DOWN.	P22								
	1-10	ASU45	#5 T.Pledger rush for 3 yards gain to the ASU42, End Of Play.									
	2-7	ASU42	#9 T.Thomas rush for 5 yards gain to the ASU37 (#34 K.Soelle; #8 M.Robertson).									
	3-2	ASU37	#7 C.Rising pass incomplete to #17 D.Vele QB hurried by #44 T.Pesefea.									
	4-2	ASU37	#7 C.Rising pass complete to #1 T.Howard for 14 yards to the ASU23 (#12 K.Markham), 1ST DOWN.	P23								
	1-10	ASU23	#7 C.Rising pass incomplete to #17 D.Vele broken up by #0 J.Jones.									
	2-10	ASU23	#7 C.Rising rush for 9 yards gain to the ASU14, out of bounds PENALTY ASU UNS: Unsportsmanlike Conduct (#96	X24								
			A.Cooper) 7 yards from ASU14 to ASU07, 1ST DOWN.									
	1-G	ASU07	#7 C.Rising pass complete to #80 B.Kuithe for 7 yards to the ASU00 TOUCHDOWN, clock 11:49.									
		ASU03	#67 J.Noyes kick attempt good.									
Arizona St. 21, Utah 28.												
	11 plays, 67 yards, 04:41											
			#67 J.Noyes kickoff 65 yards to the ASU00, Touchback.									
	Arizo	Arizona St. drive starts at 11:49										

1-10 ASU25 #5 J.Daniels rush for 3 yards gain to the ASU28 (#32 K.Reid), out of bounds.

ASU28 #5 J.Daniels pass complete to #3 R.White for 9 yards to the ASU37 (#9 V.Davis), 1ST DOWN. 2-7 1-10 ASU37 #3 R.White rush for 0 yards to the ASU37 (#58 J.Tafuna; #32 K.Reid).

2-10 ASU37 #3 R.White rush for 4 yards gain to the ASU41 (#32 K.Reid; #23 F.Marks).

ASU41 #5 J.Daniels pass incomplete to #6 L.Bunkley-Shelton. 3-6

ASU41 #38 E.Czaplicki punt 41 yards to the UTA18 fair catch by #18 B.Covey at UTA18. 4-6

5 plays, 16 yards, 02:12

Utah drive starts at 09:37

1-10 UTA18 #7 C.Rising pass complete to #89 C.Fotheringham for 1 yard to the UTA19 (#8 M.Robertson).

UTA19 #9 T.Thomas rush for 1 yard gain to the UTA20 (#8 M.Robertson). 2-9

3-8 UTA20 #7 C.Rising pass complete to #80 B.Kuithe for 9 yards to the UTA29 (#9 E.Gentry), 1ST DOWN.

1-10 UTA29 #9 T.Thomas rush for 1 yard loss to the UTA28 (#58 J.Moore).

UTA28 #7 C.Rising pass complete to #18 B.Covey for 14 yards to the UTA42 (#8 M.Robertson), 1ST DOWN. 2-11

1-10 UTA42 #9 T.Thomas rush for 1 yard gain to the UTA43 (#34 K.Soelle).

UTA43 #7 C.Rising pass complete to #17 D.Vele for 15 yards to the ASU42 (#1 J.Clark), 1ST DOWN. 2-9

1-10 ASU42 #9 T.Thomas rush for 2 yards gain to the ASU40 (#12 K.Markham).

2-8

ASU40 #9 T.Thomas rush for 4 yards gain to the ASU36 (#96 A.Cooper; #55 O.Norman-Lott).
ASU36 #7 C.Rising pass complete to #89 C.Fotheringham for 6 yards to the ASU30 (#1 J.Clark; #20 D.Butler), 1ST DOWN. 3-4

1-10 ASU30 #5 T.Pledger rush for 23 yards gain to the ASU07 (#2 D.Pierce), out of bounds, 1ST DOWN.

ASU07 #5 T.Pledger rush for 7 yards gain to the ASU00 TOUCHDOWN, clock 02:39.

ASU03 #67 J.Noyes kick attempt good.

Arizona St. 21, Utah 35.

12 plays, 82 yards, 06:58

#67 J.Noyes kickoff 63 yards to the ASU02 #29 D.Taylor return 14 yards to the ASU16 (#5 C.Savage), out of bounds PENALTY ASU Holding (#39 G.Hart) 8 yards from ASU16 to ASU08.

Arizona St. drive starts at 02:30

1-10 ASU08 #5 J.Daniels pass complete to #4 D.Ngata for 2 yards to the ASU10 (#1 N.Sewell; #15 M.Mataele)

ASU10 #5 J.Daniels rush for 10 yards gain to the ASU20 (#9 V.Davis), out of bounds, 1ST DOWN, PENALTY ASU Holding (#86 R19 C.Hodges) 10 yards from ASU20 to ASU10. R20

1-10 ASU10 #5 J.Daniels rush for 25 yards gain to the ASU35 (#44 X.Carlton), out of bounds, 1ST DOWN.

1-10 ASU35 #5 J.Daniels pass incomplete to #6 L.Bunkley-Shelton.

2-10 ASU35 PENALTY UTA Offside (#42 M.Tafua) 5 yards from ASU35 to ASU40. NO PLAY.

ASU40 #5 J.Daniels pass complete to #12 J.Conyers for 5 yards to the ASU45 (#1 N.Sewell), 1ST DOWN. 2-5

1-10 ASU45 #5 J.Daniels pass incomplete to #22 B.Thompson broken up by #13 K.Latu.

2-10 ASU45 #5 J.Daniels pass complete to #1 D.Trayanum for 5 yards loss to the ASU40 (#0 D.Lloyd).

(01:13) Timeout by ASU.

3-15 ASU40 #5 J.Daniels pass complete to #4 D.Ngata for 6 yards to the ASU46 (#83 J.Elliss), out of bounds.

4-9 ASU46 #5 J.Daniels pass complete to #6 L.Bunkley-Shelton for 9 yards to the UTA45, End Of Play, 1ST DOWN.

1-10 UTA45 #5 J.Daniels sacked for loss of 12 yards to the ASU43 (#58 J.Tafuna).

(00:44) Timeout by ASU.

#5 J.Daniels sacked for loss of 4 yards to the ASU39 (#0 D.Lloyd). 2-22 ASLI43

3-26 ASU39 #5 J.Daniels sacked for loss of 14 yards to the ASU25 (#0 D.Lloyd)

12 plays, 17 yards, 02:30

		Time	ime 1st Downs				Conve	rsions			
Summary	Score	Poss	R	Р	X	Т	3rd	4td	Rushing	Passing	Penalties
Arizona St.	0	04:51	2	3	0	5	0-3	1-1	8-12	6-9-0-26	3-25
Utah	14	10:09	1	6	1	8	2-3	1-1	10-54	8-10-0-77	1-5





FOURTH QUARTER										ASU				UTA	١	
Score										0				14		
FIRST DOWNS									5				8			
RUSHES-YARDS (NET)									8-12				10-5	4		
PASSING YDS (NET)										26				77		
Passes Cmp-Att-Int 6-9-0														8-10-	0	
TOTAL OFFENSE PLAY	/S-YA	RDS								17-38				20-13	31	
Fumble Returns-Yards										0-0				0-0		
Punt Returns-Yards										0-0				0-0		
Kickoff Returns-Yards										1-14				0-0		
Interception Returns-Yard	ds									0-0				0-0		
Punts (Number-Avg)										1-41.0				0-0.0)	
Fumbles-Lost										0-0				1-0		
Penalties-Yards										3-25				1-5		
Possession Time										04:51				10:0	9	
Third-Down Conversions										0 of 3		2 of 3				
Fourth-Down Conversions	S									1 of 1				1 of	1	
Red-Zone Scores-Chance	es									0-0				1-1		
	Α	RIZON	A ST.								UT	АН				
Rushing	No.	Gain	Loss	Net	TD	Lg	Avg	Ru	shing	No.	Gain	Loss	Net	TD	Lg	Avg
Jayden Daniels	6	38	30	8	0	25	1.3	T.J	l. Pledger	3	33	0	33	1	23	11.0
Rachaad White	2	4	0	4	0	4	2.0	Ta	vion Thomas	6	13	1	12	0	5	2.0
								Ca	meron Rising	1	9	0	9	0	9	9.0
Passing	C-A-	I Y	ds 1	ΓD	Long		Sack	Pa	ssing	C-A	I	Yds	TD	Lon	g	Sack
Jayden Daniels	6-9-0) 2	26	0	9		3	Ca	meron Rising	8-10	-0	77	1	15		0
Receiving	TAR	No.	Yards	Y	C .	ΓD	Long	Re	ceiving	TAR	No.	Yards	YA	C	TD	Long
Daniyel Ngata	2	2	8	1	9	0	6	The	eo Howard	2	2	25	7	7	0	14
Rachaad White	1	1	9	7	7	0	9	Bra	ant Kuithe	2	2	16	4	ļ	1	9
LV Bunkley-Shelton	3	1	9	()	0	9	Co	le Fotheringham	2	2	7	1		0	6
Jaylin Conyers	1	1	5	()	0	5	De	vaughn Vele	3	1	15	1		0	15
Punting	No.	Yds	Avg	Lor	ng	In20	ТВ	Pu	nting	No.	Yds	Avg	Lor	ng	In20	ТВ
Eddie Czaplicki	1	41	41.0	4	1	1	0									

Punting	No.	Yds	Avg	Long	In20	ТВ	Punting		No.	Yds	Avg	Long	In20	ТВ
Eddie Czaplicki	1	41	41.0	41	1	0								
Punt Returns	No.		Yards	TD	Long		Punt Re	turns	No.		Yards	TD	Lo	ong
Kick Returns	No.		Yards	TD	Long		Kick Ret	urns	No.		Yards	is TD		ong
D.J. Taylor	1		14	0	1	14								
Tackles	UA-A		Total	Sacks	TFL		Tackles		UA-A	4	Total	Sacks	TFL	
Merlin Robertson	3-1		4	0.0	0.0		Devin Llo	oyd	3-0		3	2.0	2.0	
Jordan Clark	1-1		2	0.0	0.0		Karene F	Reid	1-2		3	0.0		0.0
Kejuan Markham	2-0		2	0.0	0.0		Junior Ta	afuna	1-1		2	1.0		1.0
Kyle Soelle	1-1		2	0.0	0.0		Nephi Se	ewell	1-1		2	0.0		0.0
Qtr Time Scoring PI	ay													V-H
4th 11:49 UTA - #80 E	3.Kuithe	7 yd p	ass from	#7 C.Rising	(#67 J.	Noyes k	ick), 11-67, 04:4	1						0-7
4th 02:39 UTA - #5 T.Pledger 7 yd rush (#67 J.Noyes kick), 12-82, 06:58										0-14				