

## SCORE BY QUARTERS

Team	1st	2nd	3rd	4th	Total
Liberty	0	14	0	14	28
ULM	0	0	28	3	31

#### SCORING SUMMARY

Qtr	Time	Scoring Play	V-H
2nd	05:11	LIB - #7 M.Willis 3 yd rush (#84 B.Beck kick), 4-18, 01:58	7-0
2nd	00:16	LIB - #4 C.Daniels 9 yd pass from #7 M.Willis (#84 B.Beck kick), 8-85, 01:33	14-0
3rd	11:09	ULM - #1 A.Henry 12 yd pass from #6 C.Rogers (#31 C.Sutherland kick), 10-73, 03:46	14-7
3rd	10:12	ULM - #48 A.Alce 1 yd rush (#31 C.Sutherland kick), 1-1, 00:04	14-14
3rd	06:37	ULM - #1 A.Henry 40 yd rush (#31 C.Sutherland kick), 5-68, 02:09	14-21
3rd	01:22	ULM - #82 Z.Rasmussen 14 yd pass from #6 C.Rogers (#31 C.Sutherland kick), 8-62, 03:19	14-28
4th	13:42	LIB - #1 S.Louis 7 yd rush (#84 B.Beck kick), 8-65, 02:40	21-28
4th	07:49	LIB - #7 M.Willis 53 yd rush (#84 B.Beck kick), 3-60, 00:40	28-28
4th	01:44	ULM - #31 C.Sutherland 53 yd FG, 7-57, 02:31	28-31

## TIME DETAILS

Kickoff time: 06:05 PM End of Game: 09:17 PM Total elapsed: 03:12

## OFFICIALS

Referee: Marshall Lewis Umpire: Ryan Aulds Linesman: Seth Bussey Line judge: Terry Allgeier Back judge: Kevin Mitchell Field judge: Clay Brownlee Side judge: Hugh Brown Center judge: Greg LeFils, Jr. Replay Official: Bryant Thompson

#### WEATHER

Weather: Sunny 68 F Wind: North 13 mph





FULL GAME	LIB	ULM
FIRST DOWNS	22	22
Rushing	13	8
Passing	9	10
Penalty	0	4
NET YARDS RUSHING	251	140
Rushing Attempts	49	47
Average Per Rush	5.1	3.0
Rushing Touchdowns	3	2
Yards Gained Rushing	284	182
Yards Lost Rushing	33	42
NET YARDS PASSING	135	225
Completions-Attempts-Int	16-28-3	16-25-1
Average Per Attempt	4.8	9.0
Average Per Completion	8.4	14.1
Passing Touchdowns	1	2
TOTAL OFFENSE YARDS	386	365
Total offense plays	77	72
Average Gain Per Play	5.0	5.1
Fumbles: Number-Lost	1-0	0-0
Penalties: Number-Yards	6-80	2-17
PUNTS-YARDS	4-161	5-211
Average Yards Per Punt	40.2	42.2
Net Yards Per Punt	41.2	39.2
Inside 20	1	2
50+ Yards	1	- 2
Touchbacks	0	0
Fair catch	2	2
KICKOFF-YARDS	5-291	6-370
Average Yards Per Kickoff	58.2	61.7
Net Yards Per Kickoff	40.2	42.2
Touchbacks	2	0
Fair Catch Yards	0	0
Punt returns: Number-Yards-TD	2-30-0	1-3-0
Average Per Return	15.0	3.0
Kickoff returns: Number-Yds-TD	5-86-0	3-50-0
Average Per Return	17.2	16.7
Interceptions: Number-Yds-TD	1-2-0	3-20-0
Fumble Returns: Number-Yds-TD	0-0-0	0-0-0
Miscellaneous Yards	73	0
Possession Time	32:50	27:10
1st Quarter	09:23	05:37
2nd Quarter	10:36	04:24
3rd Quarter	05:37	09:23
4th Quarter	07:14	07:46
Third-Down Conversions	9-16	5-13
Fourth-Down Conversions	1-3	1-1
Red-Zone Scores-Chances	3-5	3-4
Touchdowns	3-5	3-4
Field goals	0-5	0-4
Sacks By: Number-Yards	6-30	4-31
PAT Kicks	4-4	4-4
	4-4	
Field Goals	0-0	1-2





# FULL GAME

# LIBERTY

RUSHING	No.	Gain	Loss	Net	TD	Lg	Avg
Malik Willis	23	188	31	157	2	53	6.8
Shedro Louis	11	37	2	35	1	10	3.2
Joshua Mack	8	32	0	32	0	10	4.0
TJ Green	7	27	0	27	0	9	3.9
Totals:	49	284	33	251	3	53	5.1

PASSING		C-A	-I	Yds	TD	L	ong	Sack
Malik Willis		16-28-3		135	1	20		4
	Totals:	16-28-3		135	1		20	4
RECEIVING		TAR	No.	Yard	s Y	AC	TD	Long
Johnny Huntley		3	3	31		9	0	19
Noah Frith		9	3	26		2	0	12
Shedro Louis		3	3	26	4	10	0	13
DJ Stubbs		5	2	32	-	15	0	20
CJ Daniels		3	2	14		1	1	9
Kevin Shaa		3	2	2		7	0	3
Jerome Jackson		1	1	4		2	0	4
Brody Brumm		1	0	0		0	0	0
	Totals:	28	16	135		76	1	20

PUNTING			No.	Yds	Avg	Lo	ng	In20	тв
Max Morgan			4	161	40.2	5	1	0	
	Tot	als:	4	161	40.2	5	1	1	0
RETURNS	Punt	t	H	Kickof	f	I	nterce	pt	
	No	Yds	Lg	No	Yds	Lg	No	Yds	Lg
DJ Stubbs	2	30	19	0	0	0	0	0	0
Shedro Louis	0	0	0	3	40	20	0	0	0
Duron Lowe	0	0	0	2	46	28	0	0	0
Daijahn Anthony	0	0	0	0	0	0	1	2	2
Totals:	2	30	19	5	86	28	1	2	2
	•	•					-	•	•
FIELD GOALS			Qtr	Ti	ime	Dis	st	Res	ult

KICKOFFS	No.	Yard	s	Avg	тв	OB
Alex Barbir	5	291		58.2	2	0
ALL-PURPOSE	Rush	Rcv	KR	PR	IR	Total
Malik Willis	157	0	0	0	0	157
Shedro Louis	35	26	40	0	0	101
DJ Stubbs	0	32	0	30	0	62
Duron Lowe	0	0	46	0	0	46

FUMBLES

Liberty - Shedro Louis 1-0 ULM - None

ULM

RUSHING			No.	Ga	ain	Loss	N	let	TD	L	g	Avg
Andrew Henry			15	8	37	7	8	30	1	4	0	5.3
Chandler Rogers			25	7	75	33	4	12	0	1	2	1.7
Malik Jackson			1	1	2	0	•	2	0	1	2	12.0
Isaiah Phillips			2		5	0		5	0	3	;	2.5
Abraham Alce			2	:	3	0	L	3	1	2	2	1.5
TEAM			2		0	2		2	0	C	)	-1.0
	Total	s:	47	1	82	42	1	40	2	4	0	3.0
PASSING		1	C	C-A-	-1	Yds	1	D	Lo	ong	S	Sack
Chandler Rogers			16	6-25	5-1	225		2	3	37		6
	Tot	als	: 16	6-25	5-1	225		2	.,	37		6
RECEIVING			TA	R	No.	Yar	ds	YA	AC	TD	L	ong
Zach Jackson			6	5	4	4	7	1	7	0		17
Jared Sparks			5	5	3	29	9	1	3	0		21
Will Derrick			3	3	2	36	3	6	6	0		33
Boogie Knight			2	2	2	24	1	4	1	0		15
Andrew Henry			2	2	2	23	3	2	0	1		12
Jevin Frett			1		1	3	7	0	)	0		37
Fred Lloyd Jr.			2	2	1	15	5	Ę	5	0		15
Zach Rasmussen			1		1	14	1	(	)	1		14
Rylan Green			1		0	0		0	)	0		0
Isaiah Phillips			1		0	0 0		0		0		0
Totals					v	v			-			
	Tot	als	: 24		16	22	5	6	5	2	T	37
PUNTING	Tot	als	: 24 No	4	-	22	-	-		2 In2	0	37 TB
PUNTING Devyn McCormick	Tot	als:		4	16	22	g	6	ng		0	
	Tot Tot		<b>No</b> 5	4 5.	16 Yds	22 Av	<b>g</b> 2	6 Loi	<b>ng</b> 2	In2	0	тв
			No 5 : 5	4 5.	16 Yds 211	22 Av 42.	g 2 2	6 Loi 5/	ng 2 2	<b>In2</b>		<b>TB</b> 0 <b>0</b>
Devyn McCormick		als	No 5 5 nt	4 5.	16 Yds 211	22 Av 42. 42.	g 2 2 2 5ff	6 Loi 5/	ng 2 2	In2 2 2 Inte		<b>TB</b> 0 <b>0</b>
Devyn McCormick	Tot	als: Pu	No 5 5 nt Is L	4	16 Yds 211 211	22 Av 42. 42. Kicke	g 2 2 2 5 ff	6 Loi 5: 5:	ng 2 2	In2 2 2 Inter 9 Y	rce	TB       0       0       0       pt
Devyn McCormick	Tot No	als: Pu Yd	No 5 5 nt 1s L	4 ). -g	16 Yds 211 211 No	22 Av 42. 42. Kicko Yds	g 2 2 5 ff 5	6 Loi 5; 5;	ng 2 2 No	In2 2 2 Inter 9 Y	rce ds	TB 0 0 ept Lg
Devyn McCormick RETURNS Boogie Knight	Tot No	als: Pu Yd	No 5 5 nt Is L	4 5. -9 3	16 Yds 211 211 No 2	22 Av 42. 42. Kicko Yds 31	g 2 2 5 ff 5	6 Loi 52 52 20	ng 2 2 Nc	In2 2 2 Inter 9 Y	r <b>ce</b> ds	TB       0       0       pt       Lg       0
Devyn McCormick RETURNS Boogie Knight Abraham Alce	<b>Tot</b> <b>No</b> 1 0	als: Pu Yd 3	No 5 5 nt 1s L	4 5. -9 3 0	16 Yds 211 211 211 No 2 1	22 Av 42. 42. Kicko Yds 31 19	g 2 2 5 ff 5	6 Loi 5 5 20 19	ng 2 2 No 0	In2 2 Inter V	r <b>ce</b> ds 0	TB       0       0       pt       Lg       0       0
Devyn McCormick RETURNS Boogie Knight Abraham Alce Tre Odom	<b>Tot</b> <b>No</b> 1 0 0	als: Pu Yd 3 0	No 5 5 15 15 15 15 15 15 15 15 15 15 15 15	4 ). -g 3 0 0	16 Yds 211 211 211 20 2 1 0	22 Av 42. 42. Kicko Yds 31 19 0	g 2 2 5 ff 5	6 Lor 52 52 20 19 0	ng 2 2 Nc 0 1	In2 2 Inter 9 Y	r <b>ce</b> ds 0 1	TB       0       0       pt       Lg       0       1
Devyn McCormick RETURNS Boogie Knight Abraham Alce Tre Odom Josh Newton	<b>Tot</b> <b>No</b> 1 0 0	als: Pu Yd 3 0 0 0	No 5 15 15 15 15 15 15 15 15 15 15 15 15 1	4 	16 Yds 211 211 No 2 1 0 0 0	22 Av 42. 42. Kicko Yds 31 19 0 0	g 2 2 0 ff 5	6 Loi 5 5 20 19 0 0	ng 2 2 Nc 0 0 1 1	In2 2 Inter 7 2 2	r <b>ce</b> ds 0 0 1	TB       0       o       pt       Lg       0       1       24
Devyn McCormick <b>RETURNS</b> Boogie Knight Abraham Alce Tre Odom Josh Newton Mark Williams	<b>Tot</b> <b>No</b> 1 0 0 0 0	als: Pu Yd 3 0 0 0 0 0 0	No 5 15 15 15 15 15 15 15 15 15 15 15 15 1	4 -9 3 0 0 0 0 3 3	16 Yds 211 211 211 2 1 0 0 0 3	22 Av 42. 42. Kicke Yds 31 19 0 0 0 0	g 2 2 5 6 7 7 7 7 7 7 7 7 7 7 7 7 7 7 7 7 7 7	6 Loi 52 52 20 19 0 0 0 0	ng 2 2 2 Nc 0 0 1 1 1	In2 2 Inter 7 2 2	rce ds 0 1 24 5 <b>20</b>	TB       0       0       •    <
Devyn McCormick  RETURNS Boogie Knight Abraham Alce Tre Odom Josh Newton Mark Williams Totals:	<b>Tot</b> <b>No</b> 1 0 0 0 0	als: Pu Yd 3 0 0 0 0 0 0	No 5 nt Is L 3 0 0	4 -9 3 0 0 0 0 3 3 tr	16 Yds 211 211 211 2 1 0 0 0 3 Tin	22 Av 42. 42. Kicko Yds 31 19 0 0 0 0 50	g 2 2 2 5 ff 3	6 Loi 5; 5 20 19 0 0 0 20	ng 2 2 Nc 0 1 1 1 3	In2 2 2 Inter 9 Yr 2 2 2 2	rce ds 0 1 24 5 20 su	TB       0       0       •    <
Devyn McCormick  RETURNS Boogie Knight Abraham Alce Tre Odom Josh Newton Mark Williams Totals: FIELD GOALS	<b>Tot</b> <b>No</b> 1 0 0 0 0	als: Pu Yd 3 0 0 0 0 0 0	No           5           5           1           5           1           1           1           1           1           1           1           1           1           1           1           1           1           1	4 5. -g 3 0 0 0 0 0 3 tr st th	16 Yds 211 211 2 1 0 0 0 3 Tin 03	22           Av.           42.           42.           Kicka           Yds           31           19           0           0           0           50           me	g 2 2 5 6 7 7 7 7 7 7 7 7 7 7 7 7 7 7 7 7 7 7	6 55 55 20 19 0 0 0 20 0 5 20 19 0 0 5 20 19 7 33	ng 2 2 2 0 0 1 1 1 3 3	In2 2 2 Inter y 4 2 2 2 2 2 2 8 Re	rce ds 0 1 24 5 20 sul	TB       0       0       0       0       0       1       24       0       24       ED
Devyn McCormick  RETURNS Boogie Knight Abraham Alce Tre Odom Josh Newton Mark Williams Totals: FIELD GOALS Calum Sutherland	<b>Tot</b> <b>No</b> 1 0 0 0 0	als: Pu Yd 3 0 0 0 0 0 0	Nc           5           5           1           5           1           1           1           2           2           2           2           2           1	4 5. -g 3 0 0 0 0 0 3 tr st th	16 Yds 211 211 21 1 0 0 0 3 Tin 03 01	222 Av. 42. 42. 7ds 7ds 311 19 0 0 0 0 0 0 0 0 0 0 0 0 0 0 0 0 0	g 2 2 5 6 7 7 7 7 7 7 7 7 7 7 7 7 7 7 7 7 7 7	6 55 55 20 19 0 0 0 20 20 20 20 20 20 20 20 20 20 20	ng 2 2 2 0 0 1 1 1 3 3	In2 2 2 Inter 7 2 2 2 2 2 2 2 2 8 8 8 3LO0	rce ds 0 1 24 5 20 sul	TB       0       0       0       0       0       1       24       0       24       ED
Devyn McCormick  RETURNS Boogie Knight Abraham Alce Tre Odom Josh Newton Mark Williams Totals: FIELD GOALS Calum Sutherland Calum Sutherland	<b>Tot</b> <b>No</b> 1 0 0 0 0	als: Pu Yd 3 0 0 0 0 0 0	No           5           5           1           5           1           1           1           1           1           1           1           1           1           1           1           1           1           1	4 -g 3 0 0 0 0 3 tr st th o.	16 Yds 211 211 2 1 0 0 0 0 3 Tin 03 01 Yz	222 Av. 42. 7ds 7ds 31 19 0 0 0 0 0 50 me :08 :44	g 2 2 5 6 7 7 7 7 7 7 7 7 7 7 7 7 7 7 7 7 7 7	6 55 55 20 19 0 0 0 20 0 5 20 19 0 0 5 20 19 7 33	ng 2 2 0 0 1 1 1 3 3	In2 2 2 Inter 9 Y 2 2 2 2 2 2 2 8 8 8 3 LO 0 6 0	rce ds 0 1 24 5 20 sul	TB       0       0       0       0       0       1       24       0       24       0       24       0       24       0
Devyn McCormick  RETURNS  Boogie Knight Abraham Alce Tre Odom Josh Newton Mark Williams  Totals: FIELD GOALS Calum Sutherland Calum Sutherland KICKOFFS	<b>Tot</b> <b>No</b> 1 0 0 0 0	als: Pu Yd 3 0 0 0 0 0 0	No 5 5 1 5 1 5 1 5 1 5 0 1 5 0 1 5 1 5 1 5	4 -g 3 0 0 0 0 3 tr st th o.	16 Yds 211 211 2 1 0 0 0 3 Tin 03 01 Yz 3	22           Avg           42.           42.           42.           Yds           31           19           0           0           0           50           me           :08           :44           ards           370	g 2 2 5 6 7 7 7 7 7 7 7 7 7 7 7 7 7 7 7 7 7 7	6 Loi 5 5 20 19 0 0 0 0 20 ist 27 3 Avg	ng 2 2 2 0 0 1 1 1 3 3	In2 2 2 Inter 2 2 2 2 8 Re 3LO 6 0 TB	rce ds 0 1 24 5 20 5 8 0 0 1 24 5 0 0 1 24 5 0 0	TB       0       0       U       0       0       0       1       24       0       24       0       24       0
Devyn McCormick  RETURNS  Boogie Knight Abraham Alce Tre Odom Josh Newton Mark Williams  Totals: FIELD GOALS Calum Sutherland Calum Sutherland KICKOFFS Calum Sutherland	<b>Tot</b> <b>No</b> 1 0 0 0 0	als: Pu Yd 3 0 0 0 0 0 0	No 5 5 1 5 1 1 1 1 1 1 1 4 1 4 1 1 5 0 1 1 5 4 1 1 5 1 5 1 5 1 5 1 5 1 5 1 5 1	4 -g 3 0 0 0 0 0 3 tr st th o. 3	16 Yds 211 211 2 1 0 0 0 3 Tin 03 01 Yz 3	22           Av.           42.           42.           42.           31           19           0           00           00           50           mme           :08           :44           ards           :70           cv	g 2 2 5 ff 5 0 ff 2 2 5	6 53 55 57 20 19 0 0 0 20 0 20 19 0 20 19 0 20 19 0 20 19 0 20 19 0 20 6 19 0 20 6 20 20 19 0 20 6 20 20 20 20 20 20 20 20 20 20	ng 2 2 0 0 1 1 1 3 3 7 8	In2 2 2 Inter 7 2 2 2 2 2 2 2 8 8 6 0 5 10 0	rce ds 0 1 24 5 20 5 8 0 1 24 5 0 0 1 24 5 0 0 1 24 5 0 0 1 24 5 0 0 1 24 5 0 0 1 24 5 0 0 1 24 5 0 0 1 24 5 0 0 1 24 5 1 24 1 1 24 1 24 1 25 1 24 1 24	TB       0       0       0       0       0       0       1       24       0       24       0       24       0       24       0       24       0
Devyn McCormick  RETURNS Boogie Knight Abraham Alce Tre Odom Josh Newton Mark Williams Totals: FIELD GOALS Calum Sutherland Calum Sutherland KICKOFFS Calum Sutherland ALL-PURPOSE Andrew Henry Boogie Knight	<b>Tot</b> <b>No</b> 1 0 0 0 0	als: Pu Yd 3 0 0 0 0 0 0	No           5           5           1           5           1	4 -g 3 0 0 0 0 3 tr st th o. 5 1 ush	16 Yds 211 211 2 1 0 0 0 0 3 Tin 03 01 3 Tin 03 01 Yz 3 Rc 2	22           Av.           42.           50      50	g 2 2 2 2 5 5 7 7 7 7 7 7 7 7 7 7 7 7 7 7	6 Loi 5 5 20 19 0 0 0 0 0 20 19 0 0 20 19 0 19 0 0 20 19 0 0 20 19 0 0 0 20 19 0 0 0 0 0 20 19 0 0 0 0 0 0 0 0 0 0 0 0 0	ng 2 2 2 0 0 1 1 1 1 3 3 7 8	In2 2 2 Inter 7 2 2 2 2 8 6 6 7 8 6 0 7 8 0 0 1 8	rce ds 0 1 24 5 20 5 8 0 1 24 5 0 0 1 24 5 0 0 1 24 5 0 0 1 24 5 0 0 1 24 5 0 0 1 24 5 0 0 1 24 5 0 0 1 24 5 0 0 1 24 5 1 24 1 1 24 1 24 1 25 1 24 1 24	TB       0       0       0       0       1       24       0       24       0       24       0
Devyn McCormick  RETURNS Boogie Knight Abraham Alce Tre Odom Josh Newton Mark Williams Totals: FIELD GOALS Calum Sutherland Calum Sutherland KICKOFFS Calum Sutherland ALL-PURPOSE Andrew Henry	<b>Tot</b> <b>No</b> 1 0 0 0 0	als: Pu Yd 3 0 0 0 0 0 0	No           5           5           1           1           3           1           3           1           3           1           3           1           4t           No           6           Ru           8	4 -g 3 0 0 0 0 0 0 0 0 0 0 0 0 3 tr tr b 0 0 0 0 0 0 0 0 0 0 0 0 0	16 Yds 211 211 2 1 0 0 0 0 3 Tin 03 01 3 Tin 03 01 Yz 3 Rc 2	22           Av.           42.           42.           42.           42.           42.           42.           42.           42.           42.           42.           42.           42.	g 2 2 2 2 2 2 0 0 5 1 2 2 5 5 1 1 1 2 2 5 5 1 1 1 1 1 1 1	6 Loi 5 20 19 0 0 0 0 0 20 19 0 0 20 19 0 0 20 19 0 0 20 19 0 0 20 19 0 0 0 20 0 19 0 0 20 0 0 20 0 0 0 20 0 0 20 0 0 0 20 0 0 20 0 0 20 0 0 20 0 0 0 20 0 0 20 0 0 20 0 0 0 20 0 0 20 0 0 0 0 20 0 0 0 0 20 0 0 20 0 0 0 20 0 0 0 20 0 0 20 0 0 0 0 0 0 0 0 0 0 0 0 0	ng 2 2 2 2 0 0 1 1 1 1 3 3 7 8	In2 2 2 Inter 7 2 2 2 2 2 2 2 2 2 2 2 2 2 2 2 2 2 2	rce ds 0 1 24 5 20 5 8 0 1 24 5 0 0 1 24 5 0 0 1 24 5 0 0 1 24 5 0 0 1 24 5 0 0 1 24 5 0 0 1 24 5 0 0 1 24 5 0 0 1 24 5 1 24 1 1 24 1 24 1 25 1 24 1 24	TB       0       0       0       0       0       0       1       24       0       24       0       24       0       0       0       0       0       0       1       Total       103





# FULL GAME

# Name	Sol	o Ast	Total	Sacks-Yds	TFL-Yds	FF	FR-Yds	Int-Yds	BrUp	Blks	QBH
0 Rashaad Harding	3	12	15	2.5-12	3.5-13	0	0-0	0-0	0	0	1
55 Elijah James	3	9	12	1.5-9	2.0-12	0	0-0	0-0	0	0	0
12 Storey Jackson	3	7	10	0.5-2	0.5-2	0	0-0	0-0	0	0	0
24 Aakil Washington	1	5	6	0.5-1	0.5-1	0	0-0	0-0	0	1	0
23 Cedric Stone	4	1	5	0.0-0	0.0-0	0	0-0	0-0	0	0	0
29 Duron Lowe	3	2	5	0.0-0	0.5-2	0	0-0	0-0	0	0	0
1 Javon Scruggs	3	2	5	0.0-0	0.0-0	0	0-0	0-0	0	0	0
3 Stephen Sings V	2	3	5	0.0-0	0.0-0	0	0-0	0-0	0	0	0
5 Skyler Thomas	2	3	5	0.0-0	0.0-0	0	0-0	0-0	0	0	0
99 Ralfs Rusins	1	3	4	0.5-1	1.5-3	0	0-0	0-0	0	0	0
32 Aaron Pierre	2	1	3	0.0-0	0.0-0	0	0-0	0-0	0	0	0
6 Robert Rahimi	1	2	3	0.0-0	0.5-1	0	0-0	0-0	0	0	0
10 TreShaun Clark	0	3	3	0.5-5	0.5-5	0	0-0	0-0	0	0	0
35 Tyren Dupree	0	2	2	0.0-0	0.5-1	0	0-0	0-0	0	0	0
81 Noah Frith	1	0	1	0.0-0	0.0-0	0	0-0	0-0	0	0	0
21 Treon Sibley	1	0	1	0.0-0	0.0-0	0	0-0	0-0	0	0	0
7 Malik Willis	1	0	1	0.0-0	0.0-0	0	0-0	0-0	0	0	0
50 Henry Chibueze	0	1	1	0.0-0	0.0-0	0	0-0	0-0	0	0	1
17 Benjamin Alexander	0	1	1	0.0-0	0.0-0	0	0-0	0-0	0	0	0
34 Ahmad Walker	0	1	1	0.0-0	0.0-0	0	0-0	0-0	0	0	0
4 Chris Megginson	0	0	0	0.0-0	0.0-0	0	0-0	0-0	2	0	0
22 Daijahn Anthony	0	0	0	0.0-0	0.0-0	0	0-0	1-2	0	0	0
	Totals 31	58	89	6.0-30	10.0-40	0	0-0	1-2	2	1	2

ULM

#	Name	Solo	Ast	Total	Sacks-Yds	TFL-Yds	FF	FR-Yds	Int-Yds	BrUp	Blks	QBH
9	Zack Woodard	4	6	10	1.5-13	1.5-13	0	0-0	0-0	0	0	1
2	Jabari Johnson	3	5	8	0.0-0	1.0-1	0	0-0	0-0	0	0	0
10	Traveion Webster	2	6	8	0.0-0	0.5-1	0	0-0	0-0	0	0	0
32	Quae Drake	3	3	6	0.0-0	0.0-0	0	0-0	0-0	0	0	0
44	Ty Shelby	3	3	6	0.0-0	0.5-1	0	0-0	0-0	0	0	0
5	Quincy Ledet	0	6	6	0.0-0	0.0-0	0	0-0	0-0	0	0	0
0	Josh Newton	3	2	5	0.0-0	0.0-0	0	0-0	1-24	2	0	0
91	Caleb Thomas	0	5	5	0.5-3	0.5-3	0	0-0	0-0	0	0	0
90	Sir'Darrius Ellis	2	2	4	1.0-7	1.0-7	0	0-0	0-0	0	0	0
8	Myles Cole	1	3	4	0.0-0	0.0-0	0	0-0	0-0	0	0	0
22	Adam Sparks	1	3	4	0.0-0	0.0-0	0	0-0	0-0	0	0	0
26	Tre Odom	2	1	3	0.0-0	0.0-0	0	0-0	1-1	0	0	0
15	Austin Hawley	1	2	3	0.0-0	0.0-0	0	0-0	0-0	0	0	0
52	Tralon Thomas	0	3	3	0.0-0	0.0-0	0	0-0	0-0	0	0	0
21	Mark Williams	1	1	2	0.0-0	0.0-0	0	0-0	15	1	0	0
7	Keyshawn Johnson	1	1	2	0.0-0	0.0-0	0	0-0	0-0	0	0	0
6	Keilos Swinney	1	1	2	0.0-0	0.0-0	0	0-0	0-0	0	0	0
4	Nick Roberts	0	2	2	0.0-0	0.0-0	0	0-0	0-0	0	0	0
7	Zach Jackson	1	0	1	0.0-0	0.0-0	0	0-0	0-0	0	0	0
47	Fitzroy Gardner	1	0	1	0.0-0	0.0-0	1	0-0	0-0	0	0	0
12	Ja'Cquez Williams	1	0	1	1.0-8	1.0-8	0	0-0	0-0	0	0	0
2	Malik Jackson	1	0	1	0.0-0	0.0-0	0	0-0	0-0	0	0	0
29	Jahquan Bloomfield	0	1	1	0.0-0	0.0-0	0	0-0	0-0	0	0	0
99	Jahaziel Lee	0	1	1	0.0-0	0.0-0	0	0-0	0-0	0	0	0
94	Seth Mason	0	1	1	0.0-0	0.0-0	0	0-0	0-0	0	0	0
	Tot	als 32	58	90	4.0-31	6.0-34	1	0-0	3-20	3	0	1





# LIBERTY

			Drive	Started	1		Dri	ve Ende	d	Consu	imed
Team	Qtr	Spot	Time	Obtained	·	Spot	Time		How lost	PI - Yds	TOP
LIB	1st	LIB20	14:53	Kickoff		ULM32	07:34		Downs	14 - 48	07:19
LIB		ULM02	03:08	FieldGoalMisse	d	ULM01	01:11		Downs	4 - 1	01:57
LIB	2nd	LIB10	14:43	Punt		ULM16	07:38		Interception	15 - 74	07:05
LIB		ULM18	07:09	Interception		ULM00	05:11		TOUCHDOWN	4 - 18	01:58
LIB		LIB15	01:49	Punt		ULM00	00:16	,	TOUCHDOWN	8 - 85	01:33
LIB	3rd	LIB12	11:01	Kickoff		LIB15	10:16		Interception	2 - 3	00:45
LIB		LIB16	10:05	Kickoff		LIB20	08:46		Punt	3 - 4	01:19
LIB		LIB21	06:32	Kickoff		LIB16	04:41		Punt	35	01:51
LIB		LIB35	01:22	Kickoff		ULM00	13:42		TOUCHDOWN	8 - 65	02:40
LIB	4th	LIB30	12:14	Punt		LIB46	09:49		Punt	5 - 16	02:25
LIB		LIB40	08:29	Punt		ULM00	07:49		TOUCHDOWN	3 - 60	00:40
LIB		LIB42	06:26	Punt		ULM45	04:15		Punt	6 - 13	02:11
LIB		LIB33	01:38	Kickoff		LIB27	01:04		Interception	26	00:34
Liberty				Q1	Q2	Q3		Q4	H1	H2	Total
Time of pe	ossession			09:23	10:36	05:37		07:14	19:59	12:51	32:50
3rd down	conversion	S		3-5	3-4	1-3		2-4	6-9	3-7	9-16
Average f	ield positio	n		ULM41	LIB36	LIB21		LIB36	LIB45	LIB29	LIB35

1-1

0-0

0-0

1-3

0-0

1-3

0-2

0-0

1-1

# ULM

4th down conversions

4th down conversions

			Drive	Started			Dri	ive Ende	d	Consi	umed
Team	Qtr	Spot	Time	Obt	ained	Spot	Time		How lost	PI - Yds	TOP
ULM	1st	ULM32	07:34	Do	wns	LIB10	03:08		Missed FG	14 - 58	04:26
ULM		ULM01	01:11	Do	wns	ULM38	14:43		Punt	5 - 37	01:28
ULM	2nd	ULM02	07:38	Interd	eption	ULM04	07:09		Interception	2 - 2	00:29
ULM		ULM25	05:11	Kic	koff	LIB40	01:49		Punt	9 - 35	03:22
ULM		ULM37	00:10	Kic	koff	LIB47	00:00		End of half	2 - 16	00:10
ULM	3rd	ULM27	14:55	Kic	koff	LIB00	11:09		*TOUCHDOWN	10 - 73	03:46
ULM		LIB01	10:16	Interd	eption	LIB00	10:12		*TOUCHDOWN	1 - 1	00:04
ULM		ULM32	08:46	Р	unt	LIB00	06:37		*TOUCHDOWN	5 - 68	02:09
ULM		ULM38	04:41	Р	unt	LIB00	01:22		*TOUCHDOWN	8 - 62	03:19
ULM	4th	ULM25	13:42	Kic	koff	ULM24	12:14		Punt	31	01:28
ULM		ULM21	09:49	Р	unt	ULM27	08:29		Punt	3 - 6	01:20
ULM		ULM10	07:45	Kic	koff	ULM18	06:26		Punt	3 - 8	01:19
ULM		ULM07	04:15	Р	unt	LIB36	01:44		*FIELD GOAL	7 - 57	02:31
ULM		ULM35	01:04	Interd	ception	ULM33	00:00		End of half	22	01:04
ULM				Q1	Q2	Q3		Q4	H1	H2	Total
Time of po	ossession			05:37	04:24	09:23		07:46	10:01	17:09	27:10
3rd down o	conversions			3-5	0-2	1-1		1-5	3-7	2-6	5-13
Average fi	eld position			ULM17	ULM21	ULM49		ULM20	ULM19	ULM33	ULM28

0-0

0-0

1-1

0-0

1-1





			Drive	Started		Drive	Ended	Consumed		
Team	Qtr	Spot	Time	Obtained	Spot	Time	How lost	PI - Yds	TOP	
LIB	1st	LIB20	14:53	Kickoff	ULM32	07:34	Downs	14 - 48	07:19	
ULM		ULM32	07:34	Downs	LIB10	03:08	Missed FG	14 - 58	04:26	
LIB		ULM02	03:08	FieldGoalMissed	ULM01	01:11	Downs	4 - 1	01:57	
ULM		ULM01	01:11	Downs	ULM38	14:43	Punt	5 - 37	01:28	
LIB	2nd	LIB10	14:43	Punt	ULM16	07:38	Interception	15 - 74	07:05	
ULM		ULM02	07:38	Interception	ULM04	07:09	Interception	2 - 2	00:29	
LIB		ULM18	07:09	Interception	ULM00	05:11	<b>*TOUCHDOWN</b>	4 - 18	01:58	
ULM		ULM25	05:11	Kickoff	LIB40	01:49	Punt	9 - 35	03:22	
LIB		LIB15	01:49	Punt	ULM00	00:16	<b>*TOUCHDOWN</b>	8 - 85	01:33	
ULM		ULM37	00:10	Kickoff	LIB47	00:00	End of half	2 - 16	00:10	
ULM	3rd	ULM27	14:55	Kickoff	LIB00	11:09	<b>*TOUCHDOWN</b>	10 - 73	03:46	
LIB		LIB12	11:01	Kickoff	LIB15	10:16	Interception	2 - 3	00:45	
ULM		LIB01	10:16	Interception	LIB00	10:12	<b>*TOUCHDOWN</b>	1 - 1	00:04	
LIB		LIB16	10:05	Kickoff	LIB20	08:46	Punt	3 - 4	01:19	
ULM		ULM32	08:46	Punt	LIB00	06:37	<b>*TOUCHDOWN</b>	5 - 68	02:09	
LIB		LIB21	06:32	Kickoff	LIB16	04:41	Punt	35	01:51	
ULM		ULM38	04:41	Punt	LIB00	01:22	<b>*TOUCHDOWN</b>	8 - 62	03:19	
LIB		LIB35	01:22	Kickoff	ULM00	13:42	<b>*TOUCHDOWN</b>	8 - 65	02:40	
ULM	4th	ULM25	13:42	Kickoff	ULM24	12:14	Punt	31	01:28	
LIB		LIB30	12:14	Punt	LIB46	09:49	Punt	5 - 16	02:25	
ULM		ULM21	09:49	Punt	ULM27	08:29	Punt	3 - 6	01:20	
LIB		LIB40	08:29	Punt	ULM00	07:49	<b>*TOUCHDOWN</b>	3 - 60	00:40	
ULM		ULM10	07:45	Kickoff	ULM18	06:26	Punt	3 - 8	01:19	
LIB		LIB42	06:26	Punt	ULM45	04:15	Punt	6 - 13	02:11	
ULM		ULM07	04:15	Punt	LIB36	01:44	*FIELD GOAL	7 - 57	02:31	
LIB		LIB33	01:38	Kickoff	LIB27	01:04	Interception	26	00:34	
ULM		ULM35	01:04	Interception	ULM33	00:00	End of half	22	01:04	





## LIBERTY

LIBERI	ΙY		ULM		
Pos	##	OFFENSE	Pos	##	OFFENSE
TE	0	Huntley, Johnny	RB	1	Henry, Andrew
WR	2	Shaa, Kevin	QB	6	Rogers, Chandler
QB	7	Willis, Malik	WR	7	Jackson, Zach
RB	8	Mack, Joshua	WR	17	Knight, Boogie
WR	21	Sibley, Treon	OC	57	Hirsch, Garrett
OL	55	Schlittler, Brendan	OG	66	Dunn, Peyton
OL	64	Bodden, Jacob	OT	67	Lewis, Keydrell
OL	65	Sargeant, Thomas	OT	70	Lodes, Blake
OL	68	Schultz, Tristan	OT	73	Davis, Aries
OL	77	McCaw, Cooper	TE	82	Rasmussen, Zach
TE	88	Jackson, Jerome	WR	84	Lloyd Jr., Fred
Pos	##	DEFENSE	Pos	##	DEFENSE
LB	0	Harding, Rashaad	CB	0	Newton, Josh
S	1	Scruggs, Javon	S	2	Johnson, Jabari
DE	3	Sings V, Stephen	S	4	Roberts, Nick
CB	4	Megginson, Chris	ТК	5	Ledet, Quincy
S	5	Thomas, Skyler	DE	8	Cole, Myles
3	5	Thomas, Skyler	DL	0	
LB	12	Jackson, Storey	LB	9	Woodard, Zack
LB	12	Jackson, Storey	LB	9	Woodard, Zack
LB S	12 23	Jackson, Storey Stone, Cedric	LB LB	9 10	Woodard, Zack Webster, Traveion
LB S DE	12 23 24	Jackson, Storey Stone, Cedric Washington, Aakil	LB LB CB	9 10 21	Woodard, Zack Webster, Traveion Williams, Mark

шм

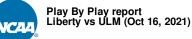
#### Liberty

1-Louis, Shedro, 4-Daniels, CJ, 5-Stubbs, DJ, 6-Rahimi, Robert, 9-Treadwell, Juawan, 10-Clark, TreShaun, 12-Hobbs, Trevor, 13-Jimmerson, Jaylon, 14-Biggins, Deon, 15-Green, TJ, 17-Alexander, Benjamin, 19-Brumm, Brody, 22-Anthony, Daijahn, 27-Glaize, Micah, 28-Smith, Chancellor, 30-Bollinger, Michael, 32-Pierre, Aaron, 34-Walker, Ahmad, 35-Dupree, Tyren, 36-Darko, Daniel, 37-Morgan, Max, 41-Mock, Austin, 50-Mitchell, Chase, 50-Chibueze, Henry, 52-Graham, Jonathan, 57-Poole, Carl, 59-Bounds, Damian, 74-Mathews, Bryce, 81-Frith, Noah, 84-Beck, Brayden, 87-Monday, Brayden, 92-Boti, Chris, 95-Barbir, Alex

#### ULM

2-Jackson, Malik, 3-Phillips, Isaiah, 5-Frett, Jevin, 6-Swinney, Keilos, 7-Johnson, Keyshawn, 8-Sparks, Jared, 12-Williams, Ja'Cquez, 14-Halton, Ky, 15-Hawley, Austin, 19-Tillery, Lucius, 20-Riley, Jordyn, 20-Garcia, Brian, 22-Sparks, Adam, 23-Williams, Tavier, 28-Jackson, Jalen, 29-Bloomfield, Jahquan, 30-Calligan, Keydrain, 31-Sutherland, Calum, 32-Drake, Quae, 34-McCormick, Devyn, 35-Green, Rylan, 47-Gardner, Fitzroy, 48-Alce, Abraham, 52-Thomas, Tralon, 61-Corley, Trey, 76-Parsons, Conner, 80-Derrick, Will, 81-Carroll, Jordan, 90-Ellis, Sir'Darrius, 94-Mason, Seth, 99-Lee, Jahaziel





P5

# **1st Quarter**

ULM	wins tos	s and defers; LIB will receive; ULM will defend North end-zone.	
1.11		#31 C.Sutherland kickoff 65 yards to the LIB00 #1 S.Louis return 20 yards to the LIB20 (#29 J.Bloomfield; #15 A.Hawley).	
		starts at 14:53 #7 M Willia ruch for 8 yorda gain to the LIP29 (#0.7 Woodard: #8 M Cale)	
	LIB20 LIB28	<ul><li>#7 M.Willis rush for 8 yards gain to the LIB28 (#9 Z.Woodard; #8 M.Cole).</li><li>#7 M.Willis pass complete to #2 K.Shaa for 1 yard loss to the LIB27 (#2 J.Johnson).</li></ul>	
	LIB20 LIB27	#7 M.Willis pass complete to #88 J.Jackson for 4 yards to the LIB31 (#32 Q.Drake), 1ST DOWN.	P1
	LIB31	#8 J.Mack rush for 10 yards gain to the LIB41, out of bounds, 1ST DOWN.	R2
	LIB41	#7 M.Willis pass complete to #2 K.Shaa for 3 yards to the LIB44 (#26 T.Odom; #21 M.Williams).	112
	LIB44	#8 J.Mack rush for 4 yards gain to the LIB48 (#32 Q.Drake; #0 J.Newton).	
	LIB48	#7 M.Willis rush for 8 yards gain to the ULM44, End Of Play, 1ST DOWN.	R3
		#8 J.Mack rush for 8 yards gain to the ULM36 (#10 T.Webster; #2 J.Johnson).	
		#7 M.Willis pass incomplete to #81 N.Frith.	
3-2	ULM36	#8 J.Mack rush for 4 yards gain to the ULM32 (#2 J.Johnson), 1ST DOWN.	R4
		#1 S.Louis rush for 2 yards loss to the ULM34 (#10 T.Webster; #44 T.Shelby).	
2-12	ULM34	#7 M.Willis sacked for loss of 7 yards to the ULM41 (#90 S.Ellis).	
		#7 M.Willis rush for 9 yards gain to the ULM32 (#10 T.Webster).	
4-10	ULM32	#7 M.Willis pass incomplete to #81 N.Frith broken up by #0 J.Newton.	
		14 plays, 48 yards, 07:19	
		arts at 07:34	
		#6 C.Rogers rush for 8 yards gain to the ULM40 (#0 R.Harding; #3 S.Sings V).	
		#6 C.Rogers sacked for loss of 7 yards to the ULM33 (#0 R.Harding). #6 C.Rogers pass complete to #7 Z.Jackson for 17 yards to the ULM50 (#29 D.Lowe), 1ST DOWN.	P1
		#6 C.Rogers rush for 11 yards gain to the LIB39 (#5 S.Thomas), out of bounds, 1ST DOWN.	R2
	LIB39	#1 A.Henry rush for 5 yards gain to the LIB34 (#0 R.Harding; #24 A.Washington).	112
	LIB34	#6 C.Rogers pass incomplete to #84 F.Lloyd Jr. broken up by #4 C.Megginson.	
	LIB34	#6 C.Rogers rush for 8 yards gain to the LIB26, out of bounds, 1ST DOWN.	R3
	LIB26	#1 A.Henry rush for 2 yards gain to the LIB24 (#1 J.Scruggs; #50 H.Chibueze).	110
	LIB24	#1 A.Henry rush for 7 yards gain to the LIB17 (#3 S.Sings V).	
		(04:22) Timeout.	
3-1	LIB17	#1 A.Henry rush for 2 yards gain to the LIB15 (#0 R.Harding; #10 T.Clark), 1ST DOWN.	R4
1-10	LIB15	#6 C.Rogers pass incomplete to #35 R.Green.	
2-10	LIB15	#6 C.Rogers rush for 5 yards gain to the LIB10 (#23 C.Stone).	
	LIB10	#6 C.Rogers pass incomplete to #80 W.Derrick QB hurried by #0 R.Harding.	
4-5	LIB10	#31 C.Sutherland field goal attempt from 27 yards NO GOOD block by #24 A.Washington, clock 03:08 recovered by LIB #5	
		S.Thomas at LIB25 #5 S.Thomas return 73 yards to the ULM02, out of bounds.	
1.11		14 plays, 58 yards, 04:26	
		starts at 03:08	
		#8 J.Mack rush for 0 yards to the ULM02 (#10 T.Webster; #91 C.Thomas).	
		#8 J.Mack rush for 0 yards to the ULM02 (#91 C.Thomas; #5 Q.Ledet).	
		#7 M.Willis rush for 1 yard gain to the ULM01 (#44 T.Shelby; #0 J.Newton). #1 S.Louis rush for 0 yards to the ULM01 (#9 Z.Woodard; #99 J.Lee).	
4-G		$4 \ plays, 1 \ yards, 01:57$	
ULM	drive sta	arts at 01:11	

1-10 ULM01 #1 A.Henry rush for 0 yards to the ULM01 (#55 E.James).
2-10 ULM01 #6 C.Rogers pass complete to #5 J.Frett for 37 yards to the ULM38 (#29 D.Lowe), 1ST DOWN.
1-10 ULM38 #1 A.Henry rush for 2 yards gain to the ULM40 (#24 A.Washington; #55 E.James).
2-8 ULM40 #6 C.Rogers sacked for loss of 2 yards to the ULM38 (#55 E.James, #99 R.Rusins).

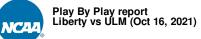
	Time			1st D	owns		Conve	ersions			
Summary	Score	Poss	R	Р	Х	Т	3rd	4td	Rushing	Passing	Penalties
Liberty	0	09:23	3	1	0	4	3-5	0-2	13-43	3-5-0-6	0-0
ULM	0	05:37	3	2	0	5	3-4	0-0	12-41	2-5-0-54	0-0





FIRST QUARTER									LIB				ULM		
Score									0				0		
FIRST DOWNS									4				5		
RUSHES-YARDS (NE	ET)								13-43				12-41		
PASSING YDS (NET	)								6				54		
Passes Cmp-Att-Int									3-5-0				2-5-0	)	
TOTAL OFFENSE PI	LAYS-YAR	RDS							18-49				17-95	5	
Fumble Returns-Yards	s								0-0				0-0		
Punt Returns-Yards									0-0				0-0		
Kickoff Returns-Yards	6								1-20				0-0		
Interception Returns-	Yards								0-0				0-0		
Punts (Number-Avg)									0-0.0				0-0.0	)	
Fumbles-Lost									0-0				0-0		
Penalties-Yards									0-0				0-0		
Possession Time									09:23				05:37	7	
Third-Down Conversion	ons								3 of 5				3 of 4	1	
Fourth-Down Convers	ions								0 of 2				0 of 0	)	
Red-Zone Scores-Cha	ances								0-1				0-1		
		LIBE	RTY							ULI	м				
Rushing	No.	Gain	Loss	Net	TD	Lg	Avg	Rushing	No.	Gain	Loss	Net	TD	Lg	A١
Joshua Mack	6	26	0	26	0	10	4.3	Chandler Rogers	6	32	9	23	0	11	3
Malik Willis	5	26	7	19	0	9	3.8	Andrew Henry	6	18	0	18	0	7	3
Shedro Louis	2	0	2	-2	0	0	-1.0								
Passing	C-A-I	Y	′ds T	D	Long	3	Sack	Passing	C-A-	I Y	ds T	D	Long	J	Sac
Malik Willis	3-5-0		6 (	)	4		1	Chandler Rogers	2-5-0	) (	54	0	37		2
Receiving	TAR	No.	Yards	YA	C	TD	Long	Receiving	TAR	No.	Yards	YA	C	TD	Lon
Kevin Shaa	2	2	2	7	,	0	3	Jevin Frett	1	1	37	0		0	37
Jerome Jackson	1	1	4	2	2	0	4	Zach Jackson	1	1	17	1(	)	0	17
Noah Frith	2	0	0	0	)	0	0	Fred Lloyd Jr.	1	0	0	0		0	0
								Rylan Green	1	0	0	0		0	0
Punting	No.	Yds	Avg	Lon	ıg	In20	тв	Punting	No.	Yds	Avg	Lon	g	In20	т
Punt Returns	No.		Yards	٦	ΓD	L	.ong	Punt Returns	No.		Yards	٦	D	L	.ong
Kick Returns	No.		Yards	٦	ΓD	L	.ong	Kick Returns	No.		Yards	٦	D	L	.ong
Shedro Louis	1		20		0		20								
Tackles	UA-A	۱.	Total	5	Sacks		TFL	Tackles	UA-	A	Total	5	Sacks		TFL
Rashaad Harding	1-3		4		1.0		1.0	Traveion Webster	1-3	3	4		0.0		0.5
Elijah James	1-2		3		0.5		0.5	Jabari Johnson	2-1		3		0.0		1.0
Aakil Washington	0-2		2		0.0		0.0	Caleb Thomas	0-2	2	2		0.0		0.0
Duron Lowe	2-0		2		0.0		0.0	Josh Newton	0-2	2	2		0.0		0.0
Qtr Time Scoring	Disc														v-





## **2nd Quarter**

3-10 ULM38 #6 C.Rogers pass incomplete to #8 J.Sparks.4-10 ULM38 #34 D.McCormick punt 52 yards to the LIB10.

## 5 plays, 37 yards, 01:28

5 plays, 37 yards, 01:28	
Liberty drive starts at 14:43	DE
<ul> <li>1-10 LIB10 #7 M.Willis pass complete to #1 S.Louis for 13 yards to the LIB23 (#8 M.Cole; #91 C.Thomas), 1ST DOWN.</li> <li>1-10 LIB23 #7 M.Willis pass incomplete to #4 C.Daniels broken up by #21 M.Williams.</li> </ul>	P5
2-10 LIB23 #7 M.Willis pass complete to #81 N.Frith for 12 yards to the LIB35 (#2 J.Johnson), out of bounds, 1ST DOWN.	P6
1-10 LIB35 #1 S.Louis rush for 3 yards gain to the LIB38 (#44 T.Shelby). 2-7 LIB38 #7 M.Willis pass complete to #1 S.Louis for 16 yards to the ULM46 (#10 T.Webster; #26 T.Odom) PENALTY LIB Illegal	
Block in Back (#4 C.Daniels) 10 yards from LIB45 to LIB35.	
2-10 LIB35 #7 M.Willis rush for 3 yards gain to the LIB38 (#26 T.Odom).	07
3-7 LIB38 #7 M.Willis pass complete to #0 J.Huntley for 19 yards to the ULM43 (#0 J.Newton), out of bounds, 1ST DOWN. 1-10 ULM43 #15 T.Green rush for 4 yards gain to the ULM39 (#5 Q.Ledet; #9 Z.Woodard).	P7
2-6 ULM39 #1 S.Louis rush for 3 yards gain to the ULM36 (#44 T.Shelby; #22 A.Sparks).	
(10:38) Timeout by LIB. 3-3 ULM36 #1 S.Louis rush for 2 yards gain to the ULM34 (#90 S.Ellis).	
4-1 ULM34 #7 M.Willis rush for 1 yard gain to the ULM33 (#94 S.Mason; #90 S.Ellis), 1ST DOWN.	R8
1-10 ULM33 #7 M.Willis pass incomplete to #2 K.Shaa.	
<ul> <li>2-10 ULM33 #7 M.Willis pass complete to #1 S.Louis for 6 yards to the ULM27, out of bounds.</li> <li>3-4 ULM27 #7 M.Willis pass complete to #4 C.Daniels for 20 yards to the ULM07 (#0 J.Newton) PENALTY ULM Personal Foul offsetting</li> </ul>	
LIB Holding offsetting. NO PLAY.	
<ul> <li>ULM27 #7 M.Willis rush for 11 yards gain to the ULM16 (#9 Z.Woodard; #2 J.Johnson), 1ST DOWN.</li> <li>ULM16 #7 M.Willis pass intercepted by #26 T.Odom at ULM01 QB hurried by #9 Z.Woodard #26 T.Odom return 1 yard to the</li> </ul>	R9
ULM02 (#81 N.Frith).	
15 plays, 74 yards, 07:05 ULM drive starts at 07:38	
1-10 ULM02 #6 C.Rogers rush for 2 yards gain to the ULM04 (#0 R.Harding; #3 S.Sings V).	
2-8 ULM04 #6 C.Rogers pass intercepted by #22 D.Anthony at ULM20 #22 D.Anthony return 2 yards to the ULM18 (#7 Z.Jackson).	
2 plays, 2 yards, 00:29 Liberty drive starts at 07:09	
1-10 ULM18 #15 T.Green rush for 3 yards gain to the ULM15 (#52 T.Thomas; #2 J.Johnson).	
<ul> <li>2-7 ULM15 #15 T.Green rush for 3 yards gain to the ULM12 (#91 C.Thomas; #52 T.Thomas).</li> <li>3-4 ULM12 #15 T.Green rush for 9 yards gain to the ULM03 (#7 K.Johnson), out of bounds, 1ST DOWN.</li> </ul>	R10
1-G ULM03 #7 M.Willis rush for 3 yards gain to the ULM00 TOUCHDOWN, clock 05:11.	1110
ULM03 #84 B.Beck kick attempt good.	
Liberty 7, ULM 0. 4 plays, 18 yards, 01:58	
#95 A.Barbir kickoff 65 yards to the ULM00, Touchback.	
ULM drive starts at 05:11 1-10 ULM25 #6 C.Rogers sacked for loss of 4 yards to the ULM21 (#12 S.Jackson, #0 R.Harding).	
2-14 ULM21 #6 C.Rogers rush for 2 yards gain to the ULM23 (#55 E.James).	
3-12 ULM23 #6 C.Rogers pass complete to #1 A.Henry for 11 yards to the ULM34 (#12 S.Jackson).	Do
<ul> <li>ULM34 #48 A.Alce rush for 2 yards gain to the ULM36 (#0 R.Harding; #55 E.James), 1ST DOWN.</li> <li>ULM36 #3 I.Phillips rush for 3 yards gain to the ULM39 (#12 S.Jackson; #55 E.James).</li> </ul>	R6
2-7 ULM39 #6 C.Rogers pass complete to #8 J.Sparks for 21 yards to the LIB40 (#23 C.Stone), 1ST DOWN.	P7
<ul> <li>1-10 LIB40 #6 C.Rogers sacked for loss of 3 yards to the LIB43 (#0 R.Harding).</li> <li>2-13 LIB43 #6 C.Rogers pass incomplete to #3 I.Phillips QB hurried by #50 H.Chibueze.</li> </ul>	
3-13 LIB43 #6 C.Rogers rush for 3 yards gain to the LIB40 (#5 S.Thomas), out of bounds.	
(01:56) Timeout by ULM. 4.10, LIB40, #24.0 MaCarmide public for each by #5.0 Stubba at LIB15	
4-10 LIB40 #34 D.McCormick punt 25 yards to the LIB15 fair catch by #5 D.Stubbs at LIB15. 9 plays, 35 yards, 03:22	
Liberty drive starts at 01:49	
<ul> <li>1-10 LIB15 #7 M.Willis pass incomplete to #5 D.Stubbs.</li> <li>2-10 LIB15 #7 M.Willis rush for 12 yards gain to the LIB27 (#32 Q.Drake), 1ST DOWN.</li> </ul>	R11
1-10 LIB27 #7 M.Willis pass complete to #5 D.Stubbs for 20 yards to the LIB47 (#9 Z.Woodard), 1ST DOWN.	P12
1-10 LIB47 #7 M.Willis pass complete to #81 N.Frith for 7 yards to the ULM46 (#21 M.Williams).	D10
<ul> <li>ULM46 #7 M.Willis pass complete to #0 J.Huntley for 6 yards to the ULM40 (#26 T.Odom), 1ST DOWN.</li> <li>ULM40 #7 M.Willis rush for 25 yards gain to the ULM15 (#32 Q.Drake; #22 A.Sparks), out of bounds, 1ST DOWN.</li> </ul>	P13 R14
(00:33) Timeout by ULM.	
1-10 ULM15 (00:33) #7 M.Willis pass complete to #0 J.Huntley for 6 yards to the ULM09 (#2 J.Johnson; #9 Z.Woodard). (00:25) Timeout by LIB.	
2-4 ULM09 #7 M. Willis pass complete to #4 C.Daniels for 9 yards to the ULM00 TOUCHDOWN, clock 00:16, 1ST DOWN.	P15
ULM03 #84 B.Beck kick attempt good. Liberty 14, ULM 0.	
8 plays, 85 yards, 01:33	
#95 A.Barbir kickoff 47 yards to the ULM18 #48 A.Alce return 19 yards to the ULM37 (#21 T.Sibley). ULM drive starts at 00:10	
1-10 ULM37 #6 C.Rogers rush for 1 yard gain to the ULM38 (#24 A.Washington) PENALTY LIB Face Mask (#50 H.Chibueze) 15 yards	X8
from ULM38 to LIB47, 1ST DOWN. (00:04) Timeout by ULM.	
(00:04) Timeout by LIB.	
1-10 LIB47 #6 C.Rogers pass incomplete to #7 Z.Jackson.	
2 plays, 16 yards, 00:10	

POWERED BY genius sports



	Time 1st Downs					Conve	rsions				
Summary	Score	Poss	R	Р	Х	Т	3rd	4td	Rushing	Passing	Penalties
Liberty	14	10:36	5	6	0	11	3-4	1-1	13-82	10-14-1-105	2-25
ULM	0	04:24	1	1	1	3	0-3	1-1	8-6	2-6-1-32	0-0





<b>5-YAR</b>	DS						14 11 13-82 105 10-14-1 27-187				0 3 8-6 32								
	DS						13-82 105 10-14-1				8-6 32								
	DS						105 10-14-1				32								
	DS						10-14-1												
	DS						-				0.0.4								
	DS						27-187				2-6-1								
5							21-101				14-38	3							
3							0-0				0-0								
5							0-0				0-0								
3							0-0				1-19								
							1-2				1-1								
							0-0.0				2-38.	5							
							0-0				0-0								
							2-25				0-0								
							10:36				04:24	1							
							3 of 4				0 of 3	3							
							1 of 1				1 of <sup>-</sup>	1							
s							2-3				0-0								
LIBERTY							ULI	М											
lo. (	Gain	Loss	Net	TD Lg	J Avg	Rushing	No.	Gain	Loss	Net	TD	Lg	Avç						
6	55	0	55	1 25	9.2	Isaiah Phillips	1	3	0	3	0	3	3.0						
4	19	0	19	0 9	4.8	Abraham Alce	1	2	0	2	0	2	2.0						
3	8	0	8	0 3	2.7	Chandler Rogers	6	8	7	1	0	3	0.2						
C-A-	I	Yds	TD	Long	Sack	Passing	C-A-I	Y	ds 1	D	Long	3	Sack						
10-14-	-1	105	1	20	0	Chandler Rogers	2-6-1	3	32	0	21		2						
<b>AR</b>	No.	Yards	YAC	; TD	Long	Receiving	TAR	No.	Yards	YA	С	TD	Long						
3	3	31	9	0	19	Jared Sparks	2	1	21	3		0	21						
3	3	26	40	0	13	Andrew Henry	1	1	11	1(	)	0	11						
3	2	19	2	0	12	Isaiah Phillips	1	0	0	C		0	0						
2	1	20	1	0	20	Zach Jackson	1	0	0	C		0	0						
No.	Yds	Avg	Long	In20	ТВ	Punting	No.	Yds	Avg	Lon	g	In20	тв						
						Devyn McCormick	2	77	38.5	52		2	0						
No.		Yards	TI	)	Long	Punt Returns	No.		Yards	-	D	L	ong						
No.		Yards	T	)	Long	Kick Returns	No.		Yards		D	L	ong						
					-	Abraham Alce	1		19		0		19						
UA-A		Total	Sa	acks	TFL	Tackles	UA-	4	Total	5	Sacks		TFL						
1-3		4		1.5	1.5	Jabari Johnson	1-3		4		0.0		0.0						
1-2		3			0.0	Zack Woodard			4		0.0		0.0						
1-2		3			0.5	Adam Sparks			2		0.0		0.0						
1-0		1			0.0	Caleb Thomas			2		0.0		0.0						
													V-H						
	d rush	ו (#84 B.B	Beck kic	<ol> <li>4-18</li> </ol>	01:58								7-0						
	lo. 6 6 4 3 C-A-1 10-14- TAR 3 3 3 2 No. No. No. No. No. No. No. UA-A 1-3 1-2 1-2 1-0 ,	LIBEI lo. Gain 6 55 4 19 3 8 C-A-I 10-14-1 TAR No. 3 3 3 2 2 1 No. Yds No. No. UA-A 1-3 1-2 1-2 1-2 1-0 with the second se	LIBERTY         Io.       Gain       Loss         6       55       0         4       19       0         3       8       0         C-A-I       Yds         10-14-1       105         TAR       No.       Yards         3       3       31         3       3       26         3       2       19         2       1       20         No.       Yds       Avg         No.       Yards         Ino.       Ino.         Ino.       Ino.	LIBERTY         lo.       Gain       Loss       Net         6       55       0       55         4       19       0       19         3       8       0       8         C-A-I       Yds       TD         10-14-1       105       1         FAR       No.       Yards       YAC         3       3       31       9         3       3       26       40         3       2       19       2         2       1       20       1         No.       Yards       TI         No.       Yards       TI         No.       Yards       TI         1-3       4       54         1-2       3       0         1-2       3       0         1-2       3       0         1-0       1       0         1-10       1       0         1-10       1       0         1-2       3       0         1-3       4       55         1-0       1       0         1-10       1       0 </td <td>LIBERTY         Io.       Gain       Loss       Net       TD       Lg         6       55       0       55       1       25         4       19       0       19       0       9         3       8       0       8       0       3         C-A-I       Yds       TD       Long         10-14-1       105       1       20       1         3       3       31       9       0         3       3       31       9       0         3       3       26       40       0         3       3       26       40       0         3       3       26       40       0         3       2       19       2       0         2       1       20       1       0         No.       Yards       TD       Integration on the standorm on the stando</td> <td>LIBERTY         Io.       Gain       Loss       Net       TD       Lg       Avg         6       55       0       55       1       25       9.2         4       19       0       19       0       9       4.8         3       8       0       8       0       3       2.7         C-A-I       Yds       TD       Long       Sack         10-14-1       105       1       20       0         10-14-1       105       1       20       0         10-14-1       105       1       20       1       0         3       3       31       9       0       19         3       3       26       40       0       13         3       2       19       2       0       12         2       1       20       1       0       20         No.       Yards       TD       Long         No.       Yards       TD       Long         No.       Yards       TD       Long         1-3       4       1.5       1.5         1-2       3       0.0</td> <td>LIBERTY         Io.       Gain       Loss       Net       TD       Lg       Avg         6       55       0       55       1       25       9.2         4       19       0       19       0       9       4.8         3       8       0       8       0       3       2.7         C-A-/       Yds       TD       Long       Sack       Passing         10-14-1       105       1       20       0       19         3       3       31       9       0       19         3       3       26       40       0       13         3       2       19       2       0       12         2       1       20       1       0       20         No.       Yards       TD       Long         Abraham Alce       Abraham Al</td> <td>2-25         10:36         3 of 4         1 of 1         s       2-3         LIBERTY         lo.       Gain       Loss       Net       TD       Lg       Avg         6       55       0       55       1       25       9.2         4       19       0       19       0       9       4.8         3       8       0       3       2.7       Isaiah Phillips       1         C-A-I       Yds       TD       Long       Sack       Chandler Rogers       6         TAR       No.       Yards       YAC       TD       Long       Andrew Henry       1         3       3       31       9       0       19       3       3       2         3       3       26       40       0       13       3       Andrew Henry       1         3       2       1       20       1       0       20       12       2ach Jackson       1         2       1       20       1       0       20       12       2ach Jackson       1         No.       Yards       TD       Long</td> <td>2-25         10:36           3 of 4         1 of 1           s         2-3           LIBERTY         2-3           ko.         Gain         Loss         Net         TD         Lg         Avg           6         55         0         55         1         25         9.2           4         19         0         19         0         9         4.8           3         8         0         8         0         3         2.7           10-14-1         105         1         20         0         0         9           3         3         31         9         0         19         3         2.6         1         2           10-14-1         105         1         20         0         0         13         3         3         2.6         10         13           3         3         2.1         2.0         12         2         1         10           2         1         2.0         12         2         1         10         2           13         2         19         2         0         12         2         77</td> <td>LIBERTY         ULM           6         55         0         55         1         25         9.2           4         19         0         19         0         9         4.8           3         8         0         3         2.7         Loss         Mo.         Gain         Loss         No.         Gain         Loss         No.         Gain         Loss         No.         Gain         Loss         No.         S         2.3         Lisaiah Phillips         1         3         0           4         19         0         19         0         9         4.8         No.         Gain         Loss         No.         Gain         Loss         No.         Gain         Loss         No.         Yds         To         Long         No.         Chandler Rogers         2.6-1         32         0           3         3         3         10         0         13         Jared Sparks         2         1         21         1         11         11         11         11         11         11         11         11         11         11         11         12         3         0.0         0         0         0&lt;</td> <td>2-25           10:36           3 of 4           1 of 1           s           LIBERTY         ULM           ID         Long         Avg           6         55         0         3         3         3           C-A-I         Y ds         TO         C-A-I         Y ds         TO           C-A-I         Y ds         7         1           C-A-I         Y ds         TO           C-A-I         Y ds         7         1           1         2         0         2           TO         Long           No.         Y and s         Y           No.         Y and s         Y           No.         Y and s         No.         Y and s         Y           No.         <th <="" colspan="6" td=""><td>2-25       0.0         10:36       04.22         3 of 4       0 of 3         1 of 1       1 of 1         s       2.3       0.0         1 of 1       2.3       0.0         s       2.3       0.0         6       55       0       55       1       25       9.2         4       19       0       19       0       9       4.8         3       8       0       3       2.7       C-A-I       Yds       TD       Long       Sack         10-14-1       105       1       20       0       13       3       3       0       32       0       21         3       3       31       9       0       19       20       12       2       0       21         3       3       31       9       0       19       3       3       32       0       21         3       3       31       9       0       19       24       12       3         3       3       31       9       0       19       24       12       3         3       3       31</td><td>2-25         0.0           10:36         04:24           3 of 4         0 of 3           1 of 1         1 of 1           2:3         0.0           6         55         0         55         1         25         0         3         0         3         0         3           6         55         0         55         1         25         9.2         Aranan Alce         1         3         0         3         0         3           3         8         0         8         0         3         2.7         Chandler Rogers         6         8         7         1         0         3           10-14-1         105         1         20         0         12         1         0         3         0         3         0         3         3         0         3         0         3         0         3         0         3         0         3         0         3         0         3         3         0         3         0         3         0         3         0         3         0         3         0         3         0         3         0         3<!--</td--></td></th></td>	LIBERTY         Io.       Gain       Loss       Net       TD       Lg         6       55       0       55       1       25         4       19       0       19       0       9         3       8       0       8       0       3         C-A-I       Yds       TD       Long         10-14-1       105       1       20       1         3       3       31       9       0         3       3       31       9       0         3       3       26       40       0         3       3       26       40       0         3       3       26       40       0         3       2       19       2       0         2       1       20       1       0         No.       Yards       TD       Integration on the standorm on the stando	LIBERTY         Io.       Gain       Loss       Net       TD       Lg       Avg         6       55       0       55       1       25       9.2         4       19       0       19       0       9       4.8         3       8       0       8       0       3       2.7         C-A-I       Yds       TD       Long       Sack         10-14-1       105       1       20       0         10-14-1       105       1       20       0         10-14-1       105       1       20       1       0         3       3       31       9       0       19         3       3       26       40       0       13         3       2       19       2       0       12         2       1       20       1       0       20         No.       Yards       TD       Long         No.       Yards       TD       Long         No.       Yards       TD       Long         1-3       4       1.5       1.5         1-2       3       0.0	LIBERTY         Io.       Gain       Loss       Net       TD       Lg       Avg         6       55       0       55       1       25       9.2         4       19       0       19       0       9       4.8         3       8       0       8       0       3       2.7         C-A-/       Yds       TD       Long       Sack       Passing         10-14-1       105       1       20       0       19         3       3       31       9       0       19         3       3       26       40       0       13         3       2       19       2       0       12         2       1       20       1       0       20         No.       Yards       TD       Long         Abraham Alce       Abraham Al	2-25         10:36         3 of 4         1 of 1         s       2-3         LIBERTY         lo.       Gain       Loss       Net       TD       Lg       Avg         6       55       0       55       1       25       9.2         4       19       0       19       0       9       4.8         3       8       0       3       2.7       Isaiah Phillips       1         C-A-I       Yds       TD       Long       Sack       Chandler Rogers       6         TAR       No.       Yards       YAC       TD       Long       Andrew Henry       1         3       3       31       9       0       19       3       3       2         3       3       26       40       0       13       3       Andrew Henry       1         3       2       1       20       1       0       20       12       2ach Jackson       1         2       1       20       1       0       20       12       2ach Jackson       1         No.       Yards       TD       Long	2-25         10:36           3 of 4         1 of 1           s         2-3           LIBERTY         2-3           ko.         Gain         Loss         Net         TD         Lg         Avg           6         55         0         55         1         25         9.2           4         19         0         19         0         9         4.8           3         8         0         8         0         3         2.7           10-14-1         105         1         20         0         0         9           3         3         31         9         0         19         3         2.6         1         2           10-14-1         105         1         20         0         0         13         3         3         2.6         10         13           3         3         2.1         2.0         12         2         1         10           2         1         2.0         12         2         1         10         2           13         2         19         2         0         12         2         77	LIBERTY         ULM           6         55         0         55         1         25         9.2           4         19         0         19         0         9         4.8           3         8         0         3         2.7         Loss         Mo.         Gain         Loss         No.         Gain         Loss         No.         Gain         Loss         No.         Gain         Loss         No.         S         2.3         Lisaiah Phillips         1         3         0           4         19         0         19         0         9         4.8         No.         Gain         Loss         No.         Gain         Loss         No.         Gain         Loss         No.         Yds         To         Long         No.         Chandler Rogers         2.6-1         32         0           3         3         3         10         0         13         Jared Sparks         2         1         21         1         11         11         11         11         11         11         11         11         11         11         11         12         3         0.0         0         0         0<	2-25           10:36           3 of 4           1 of 1           s           LIBERTY         ULM           ID         Long         Avg           6         55         0         3         3         3           C-A-I         Y ds         TO         C-A-I         Y ds         TO           C-A-I         Y ds         7         1           C-A-I         Y ds         TO           C-A-I         Y ds         7         1           1         2         0         2           TO         Long           No.         Y and s         Y           No.         Y and s         Y           No.         Y and s         No.         Y and s         Y           No. <th <="" colspan="6" td=""><td>2-25       0.0         10:36       04.22         3 of 4       0 of 3         1 of 1       1 of 1         s       2.3       0.0         1 of 1       2.3       0.0         s       2.3       0.0         6       55       0       55       1       25       9.2         4       19       0       19       0       9       4.8         3       8       0       3       2.7       C-A-I       Yds       TD       Long       Sack         10-14-1       105       1       20       0       13       3       3       0       32       0       21         3       3       31       9       0       19       20       12       2       0       21         3       3       31       9       0       19       3       3       32       0       21         3       3       31       9       0       19       24       12       3         3       3       31       9       0       19       24       12       3         3       3       31</td><td>2-25         0.0           10:36         04:24           3 of 4         0 of 3           1 of 1         1 of 1           2:3         0.0           6         55         0         55         1         25         0         3         0         3         0         3           6         55         0         55         1         25         9.2         Aranan Alce         1         3         0         3         0         3           3         8         0         8         0         3         2.7         Chandler Rogers         6         8         7         1         0         3           10-14-1         105         1         20         0         12         1         0         3         0         3         0         3         3         0         3         0         3         0         3         0         3         0         3         0         3         0         3         3         0         3         0         3         0         3         0         3         0         3         0         3         0         3         0         3<!--</td--></td></th>	<td>2-25       0.0         10:36       04.22         3 of 4       0 of 3         1 of 1       1 of 1         s       2.3       0.0         1 of 1       2.3       0.0         s       2.3       0.0         6       55       0       55       1       25       9.2         4       19       0       19       0       9       4.8         3       8       0       3       2.7       C-A-I       Yds       TD       Long       Sack         10-14-1       105       1       20       0       13       3       3       0       32       0       21         3       3       31       9       0       19       20       12       2       0       21         3       3       31       9       0       19       3       3       32       0       21         3       3       31       9       0       19       24       12       3         3       3       31       9       0       19       24       12       3         3       3       31</td> <td>2-25         0.0           10:36         04:24           3 of 4         0 of 3           1 of 1         1 of 1           2:3         0.0           6         55         0         55         1         25         0         3         0         3         0         3           6         55         0         55         1         25         9.2         Aranan Alce         1         3         0         3         0         3           3         8         0         8         0         3         2.7         Chandler Rogers         6         8         7         1         0         3           10-14-1         105         1         20         0         12         1         0         3         0         3         0         3         3         0         3         0         3         0         3         0         3         0         3         0         3         0         3         3         0         3         0         3         0         3         0         3         0         3         0         3         0         3         0         3<!--</td--></td>						2-25       0.0         10:36       04.22         3 of 4       0 of 3         1 of 1       1 of 1         s       2.3       0.0         1 of 1       2.3       0.0         s       2.3       0.0         6       55       0       55       1       25       9.2         4       19       0       19       0       9       4.8         3       8       0       3       2.7       C-A-I       Yds       TD       Long       Sack         10-14-1       105       1       20       0       13       3       3       0       32       0       21         3       3       31       9       0       19       20       12       2       0       21         3       3       31       9       0       19       3       3       32       0       21         3       3       31       9       0       19       24       12       3         3       3       31       9       0       19       24       12       3         3       3       31	2-25         0.0           10:36         04:24           3 of 4         0 of 3           1 of 1         1 of 1           2:3         0.0           6         55         0         55         1         25         0         3         0         3         0         3           6         55         0         55         1         25         9.2         Aranan Alce         1         3         0         3         0         3           3         8         0         8         0         3         2.7         Chandler Rogers         6         8         7         1         0         3           10-14-1         105         1         20         0         12         1         0         3         0         3         0         3         3         0         3         0         3         0         3         0         3         0         3         0         3         0         3         3         0         3         0         3         0         3         0         3         0         3         0         3         0         3         0         3 </td





3rd Quarter	
#95 A.Barbir kickoff 58 yards to the ULM07 #17 B.Knight return 20 yards to the ULM27 (#32 A.Pierre).	
ULM drive starts at 14:55	
<ul> <li>1-10 ULM27 #6 C.Rogers rush for 2 yards gain to the ULM29 (#24 A.Washington; #12 S.Jackson).</li> <li>2-8 ULM29 #2 M.Jackson rush for 12 yards gain to the ULM41 (#0 R.Harding; #3 S.Sings V), 1ST DOWN.</li> </ul>	R9
1-10 ULM41 #1 A.Henry rush for 8 yards gain to the ULM49 (#29 D.Lowe).	P10
2-2 ULM49 #6 C.Rogers pass complete to #8 J.Sparks for 3 yards to the LIB48 (#1 J.Scruggs; #0 R.Harding), 1ST DOWN. 1-10 LIB48 #6 C.Rogers pass complete to #84 F.Lloyd Jr. for 15 yards to the LIB33 (#3 S.Sings V), 1ST DOWN.	P10 P11
1-10 LIB33 #1 A.Henry rush for 3 yards gain to the LIB30 (#5 S.Thomas; #0 R.Harding).	
<ul> <li>2-7 LIB30 #6 C.Rogers rush for 5 yards gain to the LIB25, out of bounds.</li> <li>3-2 LIB25 #6 C.Rogers pass complete to #17 B.Knight for 15 yards to the LIB10 (#23 C.Stone), 1ST DOWN.</li> </ul>	P12
1-G LIB10 #6 C.Rogers rush for 2 yards loss to the LIB12 (#99 R.Rusins). 2-G LIB12 #6 C.Rogers pass complete to #1 A.Henry for 12 yards to the LIB00 TOUCHDOWN, clock 11:09, 1ST DOWN.	P13
LIB03 #31 C.Sutherland kick attempt good.	
Liberty 14, ULM 7.	
<i>10 plays, 73 yards, 03:46</i> #31 C.Sutherland kickoff 61 yards to the LIB04 #1 S.Louis return 8 yards to the LIB12 (#0 J.Newton). Liberty drive starts at 11:01	
1-10 LIB12 #8 J.Mack rush for 3 yards gain to the LIB15 (#10 T.Webster; #5 Q.Ledet).	
2-7 LIB15 #7 M.Willis pass intercepted by #0 J.Newton at LIB25 #0 J.Newton return 24 yards to the LIB01 (#7 M.Willis). 2 plays, 3 yards, 00:45	
ULM drive starts at 10:16	
1-G LIB01 #48 A.Alce rush for 1 yard gain to the LIB00 TOUCHDOWN, clock 10:12. LIB03 #31 C.Sutherland kick attempt good.	
Liberty 14, ULM 14.	
<i>1 plays, 1 yards, 00:04</i> #31 C.Sutherland kickoff 61 yards to the LIB04 #1 S.Louis return 12 yards to the LIB16 fumbled by #1 S.Louis at LIB16	
forced by #47 F.Gardner recovered by LIB #57 C.Poole at LIB16, End Of Play. Liberty drive starts at 10:05	
1-10 LIB16 #15 T.Green rush for 0 yards to the LIB16 (#8 M.Cole).	
2-10 LIB16 #7 M.Willis rush for 4 yards gain to the LIB20 (#5 Q.Ledet; #6 K.Swinney). 3-6 LIB20 #7 M.Willis pass incomplete to #81 N.Frith broken up by #0 J.Newton.	
4-6 LIB20 #37 M.Morgan punt 51 yards to the ULM29 #17 B.Knight return 3 yards to the ULM32 (#17 B.Alexander; #32 A.Pierre).	
3 plays, 4 yards, 01:19 ULM drive starts at 08:46	
1-10 ULM32 #1 A.Henry rush for 2 yards loss to the ULM30 (#35 T.Dupree; #6 R.Rahimi).	
2-12 ULM30 #6 C.Rogers pass complete to #7 Z.Jackson for 16 yards to the ULM46 (#6 R.Rahimi), 1ST DOWN. 1-10 ULM46 #1 A.Henry rush for 0 yards to the ULM46 (#24 A.Washington; #34 A.Walker).	P14
2-10 ULM46 #6 C.Rogers pass complete to #7 Z.Jackson for 4 yards to the ULM50 (#35 T.Dupree; #29 D.Lowe).	
3-6 ULM50 #6 C.Rogers pass incomplete to #80 W.Derrick, 1ST DOWN, PENALTY LIB Pass Interference (#5 S.Thomas) 10 yards from ULM50 to LIB40, 1ST DOWN. NO PLAY.	n X15
<ul> <li>1-10 LIB40 #1 A.Henry rush for 40 yards gain to the LIB00 TOUCHDOWN, clock 06:37, 1ST DOWN.</li> <li>LIB03 #31 C.Sutherland kick attempt good.</li> </ul>	R16
Liberty 14, ULM 21.	
<i>5 plays, 68 yards, 02:09</i> #31 C.Sutherland kickoff 62 yards to the LIB03 #29 D.Lowe return 18 yards to the LIB21 (#10 T.Webster; #52 T.Thomas).	
Liberty drive starts at 06:32	
<ul> <li>1-10 LIB21 #8 J.Mack rush for 3 yards gain to the LIB24 (#90 S.Ellis; #8 M.Cole).</li> <li>2-7 LIB24 #7 M.Willis rush for 0 yards to the LIB24 (#44 T.Shelby), out of bounds.</li> </ul>	
3-7 LIB24 #7 M.Willis sacked for loss of 8 yards to the LIB16 (#12 J.Williams).	
4-15 LIB16 #37 M.Morgan punt 46 yards to the ULM38 fair catch by #17 B.Knight at ULM38. 3 plays5 yards. 01:51	
ULM drive starts at 04:41	
1-10 ULM38 #6 C.Rogers rush for 1 yard loss to the ULM37 (#0 R.Harding). 2-11 ULM37 #6 C.Rogers pass complete to #80 W.Derrick for 3 yards to the ULM40 (#1 J.Scruggs).	
3-8 ULM40 #6 C.Rogers pass incomplete to #7 Z.Jackson PENALTY LIB Roughing The Passer (#10 T.Clark) 15 yards from ULM40 to	X17
LIB45, 1ST DOWN. NO PLAY. 1-10 LIB45 #6 C.Rogers rush for 5 yards gain to the LIB40 (#5 S.Thomas; #0 R.Harding).	
2-5 LIB40 #1 A.Henry rush for 10 yards gain to the LIB30 (#12 S.Jackson; #23 C.Stone), 1ST DOWN.	R18
<ul> <li>1-10 LIB30 #6 C.Rogers pass complete to #17 B.Knight for 9 yards to the LIB21 (#23 C.Stone).</li> <li>2-1 LIB21 #6 C.Rogers rush for 5 yards gain to the LIB16 (#12 S.Jackson; #6 R.Rahimi), 1ST DOWN.</li> </ul>	R19
1-10 LIB16 #3 I.Phillips rush for 2 yards gain to the LIB14 (#0 R.Harding; #55 E.James). 2-8 LIB14 #6 C.Rogers pass complete to #82 Z.Rasmussen for 14 yards to the LIB00 TOUCHDOWN, clock 01:22, 1ST DOWN.	P20
LIB03 #31 C.Sutherland kick attempt good PENALTY LIB Illegal Substitution declined.	F20
Liberty 14, ULM 28. 8 plays, 62 yards, 03:19	
#31 C.Sutherland kickoff 61 yards to the LIB04, out of bounds.	
Liberty drive starts at 01:22 1-10 LIB35 #1 S.Louis rush for 6 yards gain to the LIB41 (#15 A.Hawley; #4 N.Roberts).	
2-4 LIB41 #1 S.Louis rush for 3 yards gain to the LIB44 (#5 Q.Ledet; #32 Q.Drake).	_
3-1 LIB44 #7 M.Willis rush for 13 yards gain to the ULM43, out of bounds, 1ST DOWN. 1-10 ULM43 #7 M.Willis pass complete to #5 D.Stubbs for 12 yards to the ULM31 (#15 A.Hawley), out of bounds, 1ST DOWN.	R16 P17
Time 1st Downs Conversions	

POWERED BY **Sequences** 



Summary	Score	Poss	R	Р	х	т	3rd	4td	Rushing	Passing	Penalties
Liberty	0	05:37	1	1	0	2	1-3	0-0	9-24	1-3-1-12	2-25
ULM	28	09:23	4	6	2	12	1-1	0-0	15-88	9-9-0-91	0-0





2

2

0.0

0.0

0.0

0.0 **V-H** 

0-7

0-14

0-21

0-28

1-1

0-2

													Allei	uance	5. 11540
THIRD QUARTER									LIB				ULM		
Score									0				28		
FIRST DOWNS									2				12		
RUSHES-YARDS (N	ET)								9-24				15-88	3	
PASSING YDS (NET	)								12				91		
Passes Cmp-Att-Int									1-3-1				9-9-0		
TOTAL OFFENSE P	LAYS-YAF	RDS							12-36				24-17	9	
Fumble Returns-Yard	s								0-0				0-0		
Punt Returns-Yards									0-0				1-3		
Kickoff Returns-Yard	S								3-38				1-20		
Interception Returns-	Yards								0-0				1-24		
Punts (Number-Avg)									2-48.5				0-0.0		
Fumbles-Lost									1-0				0-0		
Penalties-Yards									2-25				0-0		
Possession Time									05:37				09:23	3	
Third-Down Conversion	ons								1 of 3				1 of 1		
Fourth-Down Convers	sions								0 of 0				0 of (	)	
Red-Zone Scores-Cha	ances								1-1				3-3		
		LIBEI	RTY							UL	М				
Rushing	No.	Gain	Loss	Net	TD	Lg	Avg	Rushing	No.	Gain	Loss	Net	TD	Lg	Avg
Malik Willis	4	17	8	9	0	13	2.2	Andrew Henry	6	61	2	59	1	40	9.8
Shedro Louis	2	9	0	9	0	6	4.5	Chandler Rogers	6	17	3	14	0	5	2.3
Joshua Mack	2	6	0	6	0	3	3.0	Malik Jackson	1	12	0	12	0	12	12.0
TJ Green	1	0	0	0	0	0	0.0	Isaiah Phillips	1	2	0	2	0	2	2.0
Passing	C-A-I	Y	′ds <sup>·</sup>	TD	Long	g	Sack	Passing	C-A-I	Y	′ds 1	D	Long	I	Sack
Malik Willis	1-3-1		12	0	12		1	Chandler Rogers	9-9-0	9	91	2	16		0
Receiving	TAR	No.	Yards	s ya	C	TD	Long	Receiving	TAR	No.	Yards	Y.	AC	TD	Long
DJ Stubbs	2	1	12	14	4	0	12	Boogie Knight	2	2	24		4	0	15
Noah Frith	1	0	0	0	)	0	0	Zach Jackson	2	2	20		3	0	16
								Fred Lloyd Jr.	1	1	15		5	0	15
								Zach Rasmussen	1	1	14		0	1	14
Punting	No.	Yds	Avg	Lon	ıg	In20	ТВ	Punting	No.	Yds	Avg	Lo	ng	In20	тв
Max Morgan	2	97	48.5	51		0	0								
Punt Returns	No.		Yards	٦	ΓD	L	.ong	Punt Returns	No.		Yards		TD	L	.ong
								Boogie Knight	1		3		0		3
Kick Returns	No.		Yards	٦	ΓD	L	ong	Kick Returns	No.		Yards		TD	L	.ong
Shedro Louis	2		20		0		12	Boogie Knight	1		20		0		20
Duron Lowe	1		18		0		18								
Tackles	UA-A	۱	Total	5	Sacks	3	TFL	Tackles	UA-	A	Total		Sacks		TFL
Rashaad Harding	1-5		6		0.0		1.0	Quincy Ledet	0-3		3		0.0		0.0
Cedric Stone	2-1		3		0.0		0.0	Austin Hawley	1-1		2		0.0		0.0
Data di Data tat	4.0		•		~ ~		0.5	Mulas Osla			0		0.0		0.0

**Qtr Time Scoring Play** 

Robert Rahimi

Storey Jackson

3rd 11:09 ULM - #1 A.Henry 12 yd pass from #6 C.Rogers (#31 C.Sutherland kick), 10-73, 03:46

0.0

0.0

0.5

0.0

Myles Cole

Traveion Webster

3rd 10:12 ULM - #48 A.Alce 1 yd rush (#31 C.Sutherland kick), 1-1, 00:04

1-2

0-3

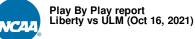
3rd 06:37 ULM - #1 A.Henry 40 yd rush (#31 C.Sutherland kick), 5-68, 02:09

3

3

3rd 01:22 ULM - #82 Z.Rasmussen 14 yd pass from #6 C.Rogers (#31 C.Sutherland kick), 8-62, 03:19





		4th Quarter	
		#1 S.Louis rush for 2 yards gain to the ULM29 (#6 K.Swinney).	
2-8	ULM29	#7 M.Willis rush for 12 yards gain to the ULM17 (#10 T.Webster), 1ST DOWN. #1 S.Louis rush for 10 yards gain to the ULM07 (#9 Z.Woodard), 1ST DOWN.	R18 R19
1-10	ULM07	#1 S.Louis rush for 7 yards gain to the ULM00 TOUCHDOWN, clock 13:42.	n19
	ULM03	#84 B.Beck kick attempt good.	
		Liberty 21, ULM 28. 8 plays, 65 yards, 02:40	
		#95 A.Barbir kickoff 65 yards to the ULM00, Touchback.	
		arts at 13:42 #6 C.Rogers rush for 0 yards to the ULM25 (#10 T.Clark; #5 S.Thomas).	
		#6 C.Rogers sacked for loss of 11 yards to the ULM14 (#55 E.James, #10 T.Clark). (13:00) Timeout.	
		#6 C.Rogers pass complete to #7 Z.Jackson for 10 yards to the ULM24 (#12 S.Jackson). #34 D.McCormick punt 46 yards to the LIB30 fair catch by #5 D.Stubbs at LIB30 PENALTY LIB Running Into The Kicker declined.	
Liha	rtu drivo	3 plays, -1 yards, 01:28	
	LIB30	starts at 12:14 #7 M.Willis rush for 4 yards gain to the LIB34 (#22 A.Sparks).	
	LIB34	#7 M.Willis pass complete to #81 N.Frith for 7 yards to the LIB41 (#0 J.Newton), 1ST DOWN.	P20
	LIB41	#7 M.Willis rush for 4 yards gain to the LIB45, out of bounds.	
	LIB45 LIB46	#1 S.Louis rush for 1 yard gain to the LIB46 (#5 Q.Ledet; #2 J.Johnson). #7 M.Willis pass incomplete to #19 B.Brumm.	
	LIB46	#37 M.Morgan punt 33 yards to the ULM21 fair catch by #17 B.Knight at ULM21. 5 plays, 16 yards, 02:25	
ULM	drive st	arts at 09:49	
1-10	ULM21	(09:49) Timeout. #1 A.Henry rush for 4 yards gain to the ULM25 (#12 S.Jackson; #99 R.Rusins).	
2-6	ULM25	#6 C.Rogers rush for 2 yards gain to the ULM27 (#12 S.Jackson).	
	ULM27	#6 C.Rogers pass incomplete to #7 Z.Jackson broken up by #4 C.Megginson.	
4-4	ULIVI27	#34 D.McCormick punt 37 yards to the LIB36 #5 D.Stubbs return 20 yards to the ULM44, out of bounds PENALTY LIB Personal Foul (#36 D.Darko) 15 yards from ULM45 to LIB40.	
		3 plays, 6 yards, 01:20	
		starts at 08:29	
	LIB40 LIB47	#7 M.Willis rush for 7 yards gain to the LIB47 (#7 K.Johnson; #4 N.Roberts). #7 M.Willis pass incomplete to #81 N.Frith.	
	LIB47	#7 M.Willis rush for 53 yards gain to the ULM00 TOUCHDOWN, clock 07:49, 1ST DOWN. #84 B.Beck kick attempt good.	R21
		Liberty 28, ULM 28.	
		<i>3 plays, 60 yards, 00:40</i> #95 A.Barbir kickoff 56 yards to the ULM09 #17 B.Knight return 16 yards to the ULM25 (#13 J.Jimmerson; #32 A.Pierre)	
ULM	drive st	PENALTY ULM Illegal Wedge (#28 J.Jackson) 10 yards from ULM20 to ULM10. arts at 07:45	
		#6 C.Rogers rush for 3 yards gain to the ULM13 (#55 E.James).	
		#6 C.Rogers pass complete to #8 J.Sparks for 5 yards to the ULM18 (#1 J.Scruggs). #6 C.Rogers pass incomplete to #8 J.Sparks.	
3-2 4-2	ULM18	#34 D.McCormick punt 51 yards to the LIB31 #5 D.Stubbs return 11 yards to the LIB42 (#44 T.Shelby), out of bounds.	
		3 plays, 8 yards, 01:19	
	rty drive	starts at 06:26 #15 T.Green rush for 3 yards gain to the LIB45 (#32 Q.Drake).	
2-7	LIB42	#15 T.Green rush for 5 yards gain to the LIB50 (#9 Z.Woodard).	
3-2	ULM50	#7 M.Willis rush for 10 yards gain to the ULM40, out of bounds, 1ST DOWN.	R22
		#7 M.Willis sacked for loss of 10 yards to the ULM50 (#9 Z.Woodard).	
3-20	ULM50	#7 M.Willis pass incomplete to #81 N.Frith. #7 M.Willis pass complete to #4 C.Daniels for 5 yards to the ULM45 (#22 A.Sparks; #10 T.Webster).	
4-15	ULM45	#37 M.Morgan punt 31 yards to the ULM14, out of bounds PENALTY ULM Holding (#22 A.Sparks) 7 yards from ULM14 to	
		ULM07. 6 plays, 13 yards, 02:11	
ULM	drive st	arts at 04:15	
		#1 A.Henry rush for 4 yards gain to the ULM11 (#12 S.Jackson; #0 R.Harding).	
2-6 3-5	ULM11	#6 C.Rogers rush for 1 yard gain to the ULM12 (#99 R.Rusins; #55 E.James). #6 C.Rogers pass complete to #80 W.Derrick for 33 yards to the ULM45 (#1 J.Scruggs), 1ST DOWN, PENALTY LIB	PX22
0-0		Roughing The Passer (#24 A.Washington) 15 yards from ULM45 to LIB40, 1ST DOWN, PENALTY LIB	1 1/2/2
	LIB40	#1 A.Henry rush for 5 yards loss to the LIB45 (#55 E.James; #29 D.Lowe).	
2-15	LIB45	#6 C.Rogers sacked for loss of 3 yards to the LIB48 (#55 E.James, #24 A.Washington).	
3-18	LIB48	(02:10) Timeout by LIB. #6 C.Rogers rush for 12 yards gain to the LIB36 (#32 A.Pierre), out of bounds.	
		(01:49) Timeout by LIB.	
4-6	LIB36	#31 C.Sutherland field goal attempt from 53 yards GOOD, clock 01:44. Liberty 28, ULM 31.	
Ļ		7 plays, 57 yards, 02:31	
		#31 C.Sutherland kickoff 60 yards to the LIB05 #29 D.Lowe return 28 yards to the LIB33 (#2 M.Jackson).	
	rty drive LIB33	starts at 01:38 #7 M.Willis sacked for loss of 6 yards to the LIB27 (#9 Z.Woodard, #91 C.Thomas).	
1-10	LID00	$\pi$ in the subset of 1055 of 0 yards to the LIDE ( $\pi$ 2 $L$ WOOdald, $\pi$ 3 $L$ 0.110(11d5).	

POWERED BY **genius sports** 

1-10 LIB33 #7 M.Willis sacked for loss of 6 yards to the LIB27 (#9 Z.Woodard, #91 C.Thomas).



2-16 LIB27 #7 M.Willis pass intercepted by #21 M.Williams at ULM40 #21 M.Williams return for 5 yards loss to the ULM35, End Of Play.

#### ULM drive starts at 01:04

2 plays, -6 yards, 00:34

1-10 ULM35 Kneel down by #6 C.Rogers at ULM34 for loss of 1 yard.

2-11 ULM34 Kneel down by #6 C.Rogers at ULM33 for loss of 1 yard.

2 plays, -2 yards, 01:04

		Time 1			1st Downs			rsions			
Summary	Score	Poss	R	Р	Х	Т	3rd	4td	Rushing	Passing	Penalties
Liberty	14	07:14	4	1	0	5	2-4	0-0	14-102	2-6-1-12	2-30
ULM	3	07:46	0	1	1	2	1-5	0-0	12-5	3-5-0-48	2-17





14-0

14-3

FOURTH QUARTER								LIB				ULM			
Score								14				3			
FIRST DOWNS								5				2			
RUSHES-YARDS (N	ET)					14-102				12-5					
PASSING YDS (NET	.)					12				48					
Passes Cmp-Att-Int								2-6-1				3-5-0	ı		
TOTAL OFFENSE P	LAYS-YAR	DS						20-114				17-53	3		
Fumble Returns-Yard	s							0-0				0-0			
Punt Returns-Yards								2-30				0-0			
Kickoff Returns-Yard	S							1-28				1-11			
Interception Returns-	Yards							0-0				15			
Punts (Number-Avg)								2-32.0				3-44.	7		
Fumbles-Lost								0-0				0-0			
Penalties-Yards								2-30				2-17			
Possession Time								07:14				07:46	3		
Third-Down Conversion	ons							2 of 4				1 of 5			
Fourth-Down Convers	ions							0 of 0				0 of (			
Red-Zone Scores-Ch								0-0				0-0			
		LIBE	RTY					00	UL	м		00			
Rushing	No.	Gain	Loss	Net	TD Lg	g Avg	Rushing	No.	Gain	Loss	Net	TD	Lg	Ave	
Malik Willis	8	90	16	74	1 53		Chandler Rogers	7	18	14	4	0	12	0.6	
Shedro Louis	4	20	0	20	1 10	) 5.0	Andrew Henry	3	8	5	3	0	4	1.0	
TJ Green	2	8	0	8	0 5	4.0	TEAM	2	0	2	-2	0	0	-1.0	
Passing	C-A-I	١	/ds T	D L	ong	Sack	Passing	C-A-I	Y	′ds T	D	Long	4	Sack	
Malik Willis	2-6-1		12	0	7	2	Chandler Rogers	3-5-0	48		0 33			2	
Receiving	TAR	No.	Yards	YAC	TD	Long	Receiving	TAR	No.	Yards	YA	C	TD	Long	
Noah Frith	3	1	7	0	0	7	Will Derrick	1	1	33	5		0	33	
CJ Daniels	1	1	5	1	0	5	Zach Jackson	2	1 10		4		0 1		
Brody Brumm	.mm 1 (		0	0	0	0	Jared Sparks	2	1	5 5			0 5		
DJ Stubbs	1	0	0	0	0	0									
Punting	No.	Yds	Avg	Long	In20	) TB	Punting	No.	Yds	Avg	Lon	a	In20	ТВ	
Max Morgan	2	64	32.0	33	1	0	Devyn McCormick	3	134	44.7	51	-	0	0	
Punt Returns	No.	• ·	Yards	TD		Long	Punt Returns	No.		Yards		D	-	.ong	
DJ Stubbs	2		30	0		19								- 3	
Kick Returns	No.		Yards TD		)	Long	Kick Returns	No.		Yards		٢D	Long		
Duron Lowe	1		28 0			28	Boogie Knight	1		11		0	11		
Tackles	UA-A		Total Sack		cks	TFL	Tackles	UA-A	4	Total		Sacks		s TFL	
Elijah James	1-4		5 1.0		.0	1.5	Zack Woodard	3-1		4		1.5	1.5		
Storey Jackson	lackson 2-2		4 0.0			0.0	Adam Sparks	1-1		2		0.0	0.0		
avon Scruggs 2-0			2 0.0			0.0	Traveion Webster	1-1		2		0.0		0.0	
Ralfs Rusins 0-2				2 0.0		0.0	Caleb Thomas	0-1		1		0.5		0.5	
nalis nusilis	0 2											0.0			

4th 07:49 LIB - #7 M.Willis 53 yd rush (#84 B.Beck kick), 3-60, 00:40

4th 01:44 ULM - #31 C.Sutherland 53 yd FG, 7-57, 02:31

