

#### SCORE BY QUARTERS

Team	1st	2nd	3rd	4th	Total
Duke	0	0	0	7	7
Wake Forest	14	14	10	7	45

### SCORING SUMMARY

1st 13:		÷ ,	V-H
-	3:29	WFU - #5 J.Roberson 38 yd pass from #10 S.Hartman (#4 N.Sciba kick), 5-75, 01:31	0-7
1st 04:	4:03	WFU - #10 S.Hartman 26 yd rush (#4 N.Sciba kick), 9-96, 03:16	0-14
2nd 09:	9:57	WFU - #10 S.Hartman 4 yd rush (#4 N.Sciba kick), 11-87, 03:51	0-21
2nd 06:	6:38	WFU - #13 K.Williams 3 yd pass from #10 S.Hartman (#4 N.Sciba kick), 8-69, 02:07	0-28
3rd 12:	2:29	WFU - #1 C.Beal-Smith 16 yd rush (#4 N.Sciba kick), 4-55, 01:23	0-35
3rd 05:	5:14	WFU - #4 N.Sciba 26 yd FG, 10-82, 04:33	0-38
4th 14:	4:52	WFU - #83 T.Morin 19 yd pass from #10 S.Hartman (#4 N.Sciba kick), 6-81, 03:41	0-45
4th 07:	7:17	DUK - #10 R.Leonard 2 yd rush (#44 C.Ham kick), 5-69, 01:45	7-45

#### TIME DETAILS

Kickoff time: 04:03 PM End of Game: 07:06 PM Total elapsed: 03:02

#### OFFICIALS

Referee: Gary Patterson Umpire: Mark Shupe Linesman: Scott Held Line judge: Brian Sakowski Back judge: Pat Ryan Field judge: Harry Tyson Side judge: Jamal Shears Center judge: Ryan Wingers Replay Official: Donald Kahler

### WEATHER

Weather: Cloudy 58 F Wind: North 5 mph





FULL GAME	DUK	WFU
FIRST DOWNS	12	29
Rushing	7	11
Passing	5	15
Penalty	0	3
NET YARDS RUSHING	160	266
Rushing Attempts	38	42
Average Per Rush	4.2	6.3
Rushing Touchdowns	1	3
Yards Gained Rushing	177	282
Yards Lost Rushing	17	16
NET YARDS PASSING	155	411
Completions-Attempts-Int	12-24-0	25-41-0
Average Per Attempt	6.5	10.0
Average Per Completion	12.9	16.4
Passing Touchdowns	0	3
TOTAL OFFENSE YARDS	315	677
Total offense plays	62	83
Average Gain Per Play	5.1	8.2
Fumbles: Number-Lost	2-1	1-1
Penalties: Number-Yards	5-48	6-45
PUNTS-YARDS	7-329	3-148
Average Yards Per Punt	47.0	49.3
Net Yards Per Punt	45.9	42.7
Inside 20	3	1
50+ Yards	3	2
Touchbacks	0	1
Fair catch	2	1
KICKOFF-YARDS	2-130	8-511
Average Yards Per Kickoff	65.0	63.9
Net Yards Per Kickoff	40	44.2
Touchbacks	2	3
Fair Catch Yards	0	23
Punt returns: Number-Yards-TD	1-0-0	4-8-0
Average Per Return	0.0	2.0
Kickoff returns: Number-Yds-TD	4-59-0	0-0-0
Average Per Return	14.8	0.0
Interceptions: Number-Yds-TD	0-0-0	0-0-0
Fumble Returns: Number-Yds-TD	0-0-0	0-0-0
Miscellaneous Yards	0	0
Possession Time	23:55	36:05
1st Quarter	09:27	05:33
2nd Quarter	05:25	09:35
3rd Quarter	05:31	09:29
4th Quarter	03:32	11:28
Third-Down Conversions	4-15	12-18
Fourth-Down Conversions	1-3	0-0
Red-Zone Scores-Chances	1-2	5-6
Touchdowns	1-2	4-6
Field goals	0-2	1-6
Sacks By: Number-Yards	2-11	2-8
PAT Kicks	1-1	6-6
Field Goals	0-1	1-2
Points off Turnover	0	7





## FULL GAME

### DUKE

RUSHING	No.	Gain	Loss	Net	TD	Lg	Avg
Mataeo Durant	20	111	8	103	0	35	5.2
Riley Leonard	6	40	1	39	1	17	6.5
Gunnar Holmberg	7	15	8	7	0	6	1.0
Jordan Moore	3	6	0	6	0	3	2.0
Jaylen Coleman	2	5	0	5	0	5	2.5
Totals:	38	177	17	160	1	35	4.2

PASSING		C-A	<b>-</b> -I	Yds	TD	L	ong	Sack
Gunnar Holmberg		10-1	8-0	110	0		30	2
Riley Leonard		2-6	-0	45	0		39	0
Tot	als:	12-2	4-0	155	0		39	2
RECEIVING		TAR	No.	Yard	s١	AC/	TD	Long
Jalon Calhoun		5	3	50		26	0	39
Jake Bobo		5	3	33		15	0	23
Jarett Garner		2	2	36		22	0	30
Eli Pancol		3	1	23		12	0	23
Darrell Harding Jr.		1	1	6		0	0	6
Jontavis Robertson		2	1	4		1	0	4
Mataeo Durant		1	1	3		0	0	3
Jake Marwede		1	0	0		0	0	0
Nicky Dalmolin		2	0	0		0	0	0
Carson Van Lynn		0	0	0		0	0	0
Sahmir Hagans		1	0	0		0	0	0
Tot	als:	23	12	155		76	0	39
PUNTING		No.	Yds	Avg	Ľ	ong	In20	) TB
Porter Wilson		7	329	47.0		56	3	0
Tot	als:	7	329	47.0		56	3	0

RETURNS		Punt		H	<b>Kicko</b> t	ff	Ir	nterce	pt
	No	Yds	Lg	No	Yds	Lg	No	Yds	Lg
Josh Blackwell	1	0	0	0	0	0	0	0	0
Jaylen Stinson	0	0	0	3	43	19	0	0	0
Sahmir Hagans	0	0	0	1	16	16	0	0	0
Totals:	1	0	0	4	59	19	0	0	0
FIELD GOALS		-	Qtr	Ti	me	Dist		Resu	lt
Charlie Ham			4th	11	:27	40		MISSE	ED

KICKOFFS	No.	Yards		Avg	тв	OB
Charlie Ham	2	130		65.0	2	0
ALL-PURPOSE	Rush	Rcv	KR	PR	IR	Total
Mataeo Durant	103	3	0	0	0	106
Jalon Calhoun	0	50	0	0	0	50
Jaylen Stinson	0	0	43	0	0	43
Riley Leonard	39	0	0	0	0	39

FUMBLES

Duke - Mataeo Durant 1-1, Darrell Harding Jr. 1-0

Wake Forest - Cameron Hite 1-1

### WAKE FOREST

RUSHING		I	No.	G	ain	Loss	Ne	ət	TD	Lg		Avg
Christian Turner			10		77	2	7	5	0	48		7.5
Sam Hartman			6	-	72	11	6	1	2	42	2	10.2
Christian Beal-Smith			7	4	47	1	4	6	1	16		6.6
Ahmani Marshall			6	:	37	0	3	7	0	14		6.2
Quinton Cooley			8	:	30	0	3	0	0	7		3.8
Justice Ellison			4		19	0	19	9	0	8		4.8
TEAM			1		0	2	-2	2	0	0		-2.0
	Total	s:	42	2	82	16	26	6	3	48		6.3
PASSING			C	)-A	<b>-I</b>	Yds	Т	D	Lo	ong	S	ack
Sam Hartman			24	-37	7-0	402	3	3	3	39		2
Michael Kern			1	-4-	-0	9	(	)		9		0
	Tot	als:	25	5-4 <sup>-</sup>	1-0	411	3	3	3	39		2
RECEIVING			ТА	R	No.	Yard	ls	YA	C	TD	L	ong
A.T. Perry			10	C	7	116	5	7	7	0		37
Jaquarii Roberson			7		4	65		2	2	1		38
Ke'Shawn Williams			5		4	57		2	2	1		37
Jahmal Banks			5		3	63		8	3	0		39
Donald Stewart			4		2	44		3	3	0		33
Taylor Morin			3		2	24		8	3	1		19
Blake Whiteheart			1		1	17		1	3	0		17
Brandon Chapman			1		1	16		(	)	0		16
Cameron Hite			1		1	9		(	)	0		9
Christian Turner			1		0	0		(	)	0		0
Christian Greene			2		0	0		(	)	0		0
	Tot	als:	40	כ	25	411		4	3	3		39
PUNTING			No		Yds	s Avg		Loi	-	In20	)	тв
Ivan Mora			2		105	52.5	5	5	3	1		1
Zach Murphy			1		43	43.0	)	4	3	0		0
	Tot	als:	3		148			5	3	1		1
RETURNS		Pur	nt			Kicko	ff			Inter	ce	pt
	No	Yd	s L	g	No	Yds	L	g	No	Yd	s	Lg
Taylor Morin	4	8	(	6	0	0	(	C	0	0		0
Totals:	4	8	(	6	0	0	(	D	0	0		0

FIELD GOALS	Qtr	Time	e	Dist	Result		
Nick Sciba	2nd	01:37		26	MISSED		
Nick Sciba	3rd	05:1	4	26	GC	DOD	
KICKOFFS	No.	Yard	S	Avg	тв	OB	
Ivan Mora	8	511 63.9		63.9	3	0	
ALL-PURPOSE	Rush	Rcv	KR	PR	IR	Total	
ALL-PURPOSE	Rush 0	<b>Rcv</b> 116	<b>KR</b> 0	<b>PR</b>	<b>IR</b> 0	<b>Total</b> 116	
A.T. Perry	0	116	0	0	0	116	





# FULL GAME DUKE

#	Name		Solo	Ast	Total	Sacks-Yds	TFL-Yds	FF	FR-Yds	Int-Yds	BrUp	Blks	QBH
33	Leonard Johnson		9	0	9	0.0-0	0.0-0	0	0-0	0-0	0	0	0
17	Da'Quan Johnson		4	2	6	0.0-0	0.0-0	0	0-0	0-0	0	0	0
42	Shaka Heyward		3	3	6	0.0-0	1.5-2	0	0-0	0-0	0	0	0
16	Jaylen Stinson		4	0	4	0.0-0	0.0-0	0	0-0	0-0	0	0	0
31	Josh Blackwell		4	0	4	0.0-0	0.0-0	0	0-0	0-0	2	0	0
23	Lummie Young IV		3	1	4	0.0-0	0.0-0	0	0-0	0-0	0	0	0
29	Nate Thompson		2	2	4	0.5-2	0.5-2	0	0-0	0-0	1	0	0
35	Dorian Mausi		1	3	4	0.5-3	0.5-3	0	0-0	0-0	0	0	0
32	Jalen Alexander		3	0	3	0.0-0	0.0-0	0	0-0	0-0	0	0	0
40	Ryan Smith		2	1	3	0.0-0	0.0-0	1	0-0	0-0	1	0	0
39	Jeremiah Lewis		2	1	3	0.0-0	0.0-0	0	0-0	0-0	0	0	0
59	Michael Reese		2	1	3	0.0-0	0.0-0	0	0-0	0-0	0	0	0
93	Ben Frye		1	2	3	0.0-0	0.5-1	0	0-0	0-0	1	0	0
58	Gary Smith		2	0	2	0.0-0	0.0-0	0	0-0	0-0	0	0	0
74	Michael Larbie		2	0	2	0.0-0	0.0-0	0	0-0	0-0	0	0	0
97	Caleb Oppan		1	1	2	0.0-0	0.0-0	0	0-0	0-0	0	0	0
30	Brandon Johnson		1	1	2	0.0-0	0.0-0	0	0-0	0-0	0	0	0
92	Aeneas Peebles		1	1	2	0.0-0	0.0-0	0	0-0	0-0	0	0	0
45	Colby Campbell		1	1	2	0.0-0	0.0-0	0	0-0	0-0	0	0	0
55	Jamion Franklin		1	0	1	0.0-0	0.0-0	0	0-0	0-0	0	0	0
94	R.J. Oben		1	0	1	1.0-6	1.0-6	0	0-0	0-0	0	0	0
11	Isaiah Fisher-Smith		1	0	1	0.0-0	0.0-0	0	0-0	0-0	0	0	0
34	Sayyid Stevens		1	0	1	0.0-0	0.0-0	0	0-0	0-0	0	0	0
99	Christian Rorie		0	1	1	0.0-0	0.0-0	0	0-0	0-0	0	0	0
9	J'Marick Woods		0	1	1	0.0-0	0.0-0	0	0-0	0-0	0	0	0
13	Tony Davis		0	1	1	0.0-0	0.0-0	0	1-0	0-0	0	0	0
91	Ahmad Craig		0	1	1	0.0-0	0.0-0	0	0-0	0-0	0	0	0
90	DeWayne Carter		0	0	0	0.0-0	0.0-0	0	0-0	0-0	1	0	0
38	Dominique Long		0	0	0	0.0-0	0.0-0	0	0-0	0-0	1	0	0
	-	Totals	52	24	76	2.0-11	4.0-14	1	1-0	0-0	7	0	0

## WAKE FOREST

#	Name	Solo	Ast	Total	Sacks-Yds	TFL-Yds	FF	FR-Yds	Int-Yds	BrUp	Blks	QBH
45	Nick Andersen	4	2	6	0.0-0	1.0-2	0	0-0	0-0	0	0	0
21	Chase Jones	4	1	5	0.0-0	0.5-0	0	0-0	0-0	0	0	1
12	Luke Masterson	3	2	5	0.0-0	1.0-1	0	0-0	0-0	0	0	0
27	Malik Mustapha	3	2	5	0.0-0	0.0-0	1	0-0	0-0	0	0	0
40	Rondell Bothroyd	2	3	5	1.0-3	1.0-3	0	0-0	0-0	0	0	0
1	Sulaiman Kamara	1	4	5	0.0-0	0.0-0	0	0-0	0-0	0	0	1
24	Gavin Holmes	4	0	4	0.0-0	0.0-0	1	0-0	0-0	0	0	0
2	Luiji Vilain	2	2	4	0.0-0	0.5-1	0	0-0	0-0	1	0	0
29	Caelen Carson	2	1	3	0.0-0	0.5-2	0	0-0	0-0	1	0	0
46	DJ Taylor	1	2	3	0.0-0	0.0-0	0	0-0	0-0	0	0	1
5	Ryan Smenda, Jr.	1	2	3	0.0-0	0.5-2	0	0-0	0-0	0	0	0
1	Christian Beal-Smith	2	0	2	0.0-0	0.0-0	0	0-0	0-0	0	0	0
6	Ja'Sir Taylor	2	0	2	0.0-0	0.0-0	0	0-0	0-0	0	0	0
15	Jaylen Hudson	1	1	2	0.0-0	0.0-0	0	0-0	0-0	0	0	0
11	Miles Fox	1	1	2	1.0-5	1.0-5	0	0-0	0-0	0	0	0
91	Kevin Pointer	1	1	2	0.0-0	0.0-0	0	0-0	0-0	0	0	0
3	Nasir Greer	0	2	2	0.0-0	0.0-0	0	0-0	0-0	0	0	0
35	Kendron Wayman	1	0	1	0.0-0	1.0-3	0	0-0	0-0	0	0	0
30	Ahmani Marshall	1	0	1	0.0-0	0.0-0	0	0-0	0-0	0	0	0
28	Zion Keith	1	0	1	0.0-0	0.0-0	0	0-0	0-0	0	0	0





	Totals	39	28	67	2.0-8	7.0-19	2	1-0	0-0	2	0	2
17 Traveon Red	t	0	1	1	0.0-0	0.0-0	0	1-0	0-0	0	0	0
13 Ke'Shawn Wi	lliams	0	1	1	0.0-0	0.0-0	0	0-0	0-0	0	0	0
25 J.J. Roberts		1	0	1	0.0-0	0.0-0	0	0-0	0-0	1	0	0
0 Tyriq Hardimo	on	1	0	1	0.0-0	0.0-0	0	0-0	0-0	0	0	0





### DUKE

			Driv	e Started		1	Drive En	ded	Consumed			
Team	Qtr	Spot	Time	Ob	tained	Spot	Time	How lost	PI - Yds	TOP		
DUK	1st	DUK24	13:24	K	ickoff	WFU36	10:57	Downs	8 - 40	02:27		
DUK		DUK07	10:11	F	Punt	DUK42	07:19	Punt	7 - 35	02:52		
DUK		DUK16	03:57	К	ickoff	WFU13	13:48	Downs	14 - 71	05:09		
DUK	2nd	DUK10	09:50	К	ickoff	WFU31	08:45	Fumble	3 - 59	01:05		
DUK		DUK25	06:38	К	ickoff	DUK25	04:48	Punt	3 - 0	01:50		
DUK		DUK20	01:37	FieldG	oalMissed	DUK19	00:49	Punt	31	00:48		
DUK		DUK20	00:23	F	Punt	DUK24	00:00	End of half	1 - 4	00:23		
DUK	3rd	DUK25	15:00	К	ickoff	DUK16	13:52	Punt	39	01:08		
DUK		DUK16	12:25	К	ickoff	DUK35	09:47	Punt	6 - 19	02:38		
DUK		DUK25	05:14	К	ickoff	DUK32	03:33	Punt	3 - 7	01:41		
DUK	4th	DUK25	14:52	К	ickoff	DUK28	14:02	Punt	3 - 13	00:50		
DUK		WFU25	12:24	Fu	umble	WFU22	11:27	Missed FG	4 - 14	00:57		
DUK		DUK31	09:02	ł	Punt	WFU00	07:17	*TOUCHDOWN	5 - 69	01:45		
Duke				Q1	Q2	Q3	Q4	H1	H2	Total		
Time of po	ossession			09:27	05:25	05:31	03:32	14:52	09:03	23:55		
3rd down d	conversion	S		3-7	0-2	1-4	0-2	3-9	1-6	4-15		
Average fi	eld positio	n		DUK16	DUK19	DUK22	DUK44	DUK17	DUK33	DUK25		
4th down o	conversion	S		1-3	0-0	0-0	0-0	1-3	0-0	1-3		

### WAKE FOREST

			Driv	e Started			Drive En	ded	Consumed		
Team	Qtr	Spot	Time	0	btained	Spot	Time	How lost	PI - Yds	TOP	
WFU	1st	WFU25	15:00	ł	Kickoff	DUK00	13:29	*TOUCHDOWN	5 - 75	01:31	
WFU		WFU36	10:57	I	Downs	WFU41	10:11	Punt	3 - 5	00:46	
WFU		WFU04	07:19		Punt	DUK00	04:03	*TOUCHDOWN	9 - 96	03:16	
WFU	2nd	WFU13	13:48	I	Downs	DUK00	09:57	*TOUCHDOWN	11 - 87	03:51	
WFU		WFU31	08:45	F	umble	DUK00	06:38	*TOUCHDOWN	8 - 69	02:07	
WFU		WFU26	04:48		Punt	DUK08	01:37	Missed FG	7 - 66	03:11	
WFU		WFU47	00:49		Punt	WFU47	00:23	Punt	3 - 0	00:26	
WFU	3rd	WFU45	13:52		Punt	DUK00	12:29	*TOUCHDOWN	4 - 55	01:23	
WFU		WFU11	09:47		Punt	DUK07	05:14	*FIELD GOAL	10 - 82	04:33	
WFU		WFU19	03:33		Punt	DUK00	14:52	*TOUCHDOWN	6 - 81	03:41	
WFU	4th	WFU16	14:02		Punt	WFU25	12:24	Fumble	3 - 9	01:38	
WFU		WFU11	11:27	Field	GoalMissed	WFU26	09:02	Punt	5 - 15	02:25	
WFU		WFU25	07:17	ł	Kickoff	DUK25	00:00	End of half	11 - 50	07:17	
Wake For	rest			Q1	Q2	Q3	Q4	H1	H2	Total	
Time of po	ossession			05:33	09:35	09:29	11:28	15:08	20:57	36:05	
3rd down o	conversion	S		2-3	5-7	3-4	2-4	7-10	5-8	12-18	
Average fi	ield positio	n		WFU22	WFU29	WFU25	WFU17	WFU26	WFU21	WFU24	
4th down of	4th down conversions 0-0 0-0				0-0	0-0	0-0	0-0	0-0	0-0	





			Drive	Started		Drive E	Ended	Consu	med
Team	Qtr	Spot	Time	Obtained	Spot	Time	How lost	PI - Yds	TOP
WFU	1st	WFU25	15:00	Kickoff	DUK00	13:29	*TOUCHDOWN	5 - 75	01:31
DUK		DUK24	13:24	Kickoff	WFU36	10:57	Downs	8 - 40	02:27
WFU		WFU36	10:57	Downs	WFU41	10:11	Punt	3 - 5	00:46
DUK		DUK07	10:11	Punt	DUK42	07:19	Punt	7 - 35	02:52
WFU		WFU04	07:19	Punt	DUK00	04:03	<b>*TOUCHDOWN</b>	9 - 96	03:16
DUK		DUK16	03:57	Kickoff	WFU13	13:48	Downs	14 - 71	05:09
WFU	2nd	WFU13	13:48	Downs	DUK00	09:57	<b>*TOUCHDOWN</b>	11 - 87	03:51
DUK		DUK10	09:50	Kickoff	WFU31	08:45	Fumble	3 - 59	01:05
WFU		WFU31	08:45	Fumble	DUK00	06:38	<b>*TOUCHDOWN</b>	8 - 69	02:07
DUK		DUK25	06:38	Kickoff	DUK25	04:48	Punt	3 - 0	01:50
WFU		WFU26	04:48	Punt	DUK08	01:37	Missed FG	7 - 66	03:11
DUK		DUK20	01:37	FieldGoalMissed	DUK19	00:49	Punt	31	00:48
WFU		WFU47	00:49	Punt	WFU47	00:23	Punt	3 - 0	00:26
DUK		DUK20	00:23	Punt	DUK24	00:00	End of half	1 - 4	00:23
DUK	3rd	DUK25	15:00	Kickoff	DUK16	13:52	Punt	39	01:08
WFU		WFU45	13:52	Punt	DUK00	12:29	<b>*TOUCHDOWN</b>	4 - 55	01:23
DUK		DUK16	12:25	Kickoff	DUK35	09:47	Punt	6 - 19	02:38
WFU		WFU11	09:47	Punt	DUK07	05:14	*FIELD GOAL	10 - 82	04:33
DUK		DUK25	05:14	Kickoff	DUK32	03:33	Punt	3 - 7	01:41
WFU		WFU19	03:33	Punt	DUK00	14:52	<b>*TOUCHDOWN</b>	6 - 81	03:41
DUK	4th	DUK25	14:52	Kickoff	DUK28	14:02	Punt	3 - 13	00:50
WFU		WFU16	14:02	Punt	WFU25	12:24	Fumble	3 - 9	01:38
DUK		WFU25	12:24	Fumble	WFU22	11:27	Missed FG	4 - 14	00:57
WFU		WFU11	11:27	FieldGoalMissed	WFU26	09:02	Punt	5 - 15	02:25
DUK		DUK31	09:02	Punt	WFU00	07:17	<b>*TOUCHDOWN</b>	5 - 69	01:45
WFU		WFU25	07:17	Kickoff	DUK25	00:00	End of half	11 - 50	07:17





#### DUKE

Pos	##	OFFENSE	Pos	##	OFFENSE
WR	5	Calhoun, Jalon	RB	1	Beal-Smith, Christian
WR	6	Pancol, Eli	WR	5	Roberson, Jaquarii
QB	12	Holmberg, Gunnar	WR	9	Perry, A.T.
WR	19	Bobo, Jake	QB	10	Hartman, Sam
RB	21	Durant, Mataeo	TE	23	Chapman, Brandon
OC	50	Wohlabaugh, Jack	OL	50	Tom, Zach
OC	62	Barton, Graham	OL	55	Jurgens, Michael
OL	63	Monk, Jacob	OL	59	Ngassam Nya, Loic
OT	70	Gelotte, John	OL	62	Gordon, DeVonte
OL	71	McIntyre, Maurice	OL	79	Maginn, Sean
TE	88	Marwede, Jake	WR	83	Morin, Taylor
Pos	##	DEFENSE	Pos	##	DEFENSE
Pos S	<b>##</b> 16	<b>DEFENSE</b> Stinson, Jaylen	Pos DL	<b>##</b> 2	<b>DEFENSE</b> Vilain, Luiji
S	16	Stinson, Jaylen	DL	2	Vilain, Luiji
S DB	16 23	Stinson, Jaylen Young IV, Lummie	DL DB	2 6	Vilain, Luiji Taylor, Ja'Sir
S DB DB	16 23 29	Stinson, Jaylen Young IV, Lummie Thompson, Nate	DL DB DL	2 6 11	Vilain, Luiji Taylor, Ja'Sir Fox, Miles
S DB DB DB	16 23 29 31	Stinson, Jaylen Young IV, Lummie Thompson, Nate Blackwell, Josh	DL DB DL LB	2 6 11 12	Vilain, Luiji Taylor, Ja'Sir Fox, Miles Masterson, Luke
S DB DB DB DB	16 23 29 31 33	Stinson, Jaylen Young IV, Lummie Thompson, Nate Blackwell, Josh Johnson, Leonard	DL DB DL LB DB	2 6 11 12 17	Vilain, Luiji Taylor, Ja'Sir Fox, Miles Masterson, Luke Redd, Traveon
S DB DB DB DB LB	16 23 29 31 33 35	Stinson, Jaylen Young IV, Lummie Thompson, Nate Blackwell, Josh Johnson, Leonard Mausi, Dorian	DL DB DL LB DB DB	2 6 11 12 17 24	Vilain, Luiji Taylor, Ja'Sir Fox, Miles Masterson, Luke Redd, Traveon Holmes, Gavin
S DB DB DB DB LB LB	16 23 29 31 33 35 42	Stinson, Jaylen Young IV, Lummie Thompson, Nate Blackwell, Josh Johnson, Leonard Mausi, Dorian Heyward, Shaka	DL DB DL LB DB DB DB	2 6 11 12 17 24 29	Vilain, Luiji Taylor, Ja'Sir Fox, Miles Masterson, Luke Redd, Traveon Holmes, Gavin Carson, Caelen
S DB DB DB DB LB LB TK	16 23 29 31 33 35 42 58	Stinson, Jaylen Young IV, Lummie Thompson, Nate Blackwell, Josh Johnson, Leonard Mausi, Dorian Heyward, Shaka Smith, Gary	DL DB DL LB DB DB DB DL	2 6 11 12 17 24 29 40	Vilain, Luiji Taylor, Ja'Sir Fox, Miles Masterson, Luke Redd, Traveon Holmes, Gavin Carson, Caelen Bothroyd, Rondell

WAKE FOREST

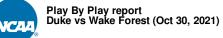
#### Duke

1-Robertson, Jontavis, 3-Harding Jr., Darrell, 4-Bergeron, Cameron, 8-Moore, Jordan, 9-Woods, J'Marick, 10-Leonard, Riley, 11-Fisher-Smith, Isaiah, 13-Davis, Tony, 17-Johnson, Da'Quan, 20-Moore, Jaquez, 22-Coleman, Jaylen, 24-Garner, Jarett, 30-Johnson, Brandon, 32-Alexander, Jalen, 34-Stevens, Sayyid, 37-Hubbard, Jackson, 38-Long, Dominique, 39-Lewis, Jeremiah, 40-Smith, Ryan, 41-Anderson, Grissim, 43-Fakih, Adam, 44-Ham, Charlie, 45-Campbell, Colby, 46-Russell, Mason, 54-Hoffman, Jason, 55-Franklin, Jamion, 57-Taylor, John, 59-Reese, Michael, 69-Parmelly, Kade, 74-Larbie, Michael, 76-Addo, Peace, 78-Holman, Casey, 79-Van Lynn, Carson, 81-Dalmolin, Nicky, 82-Finney, Cole, 85-Hagans, Sahmir, 86-Carr, Ron, 89-Boylan, Scott, 91-Craig, Ahmad, 92-Peebles, Aeneas, 94-Oben, R.J., 98-Wilson, Porter, 99-Rorie, Christian

#### Wake Forest

0-Turner, Christian, 0-Hardimon, Tyriq, 1-Kamara, Sulaiman, 2-Stewart, Donald, 3-Greer, Nasir, 4-Sciba, Nick, 5-Smenda, Jr., Ryan, 8-Wingfield, Isaiah, 10-Dicks III, Kenneth, 13-Williams, Ke'Shawn, 14-Ellison, Justice, 15-Kern, Michael, 15-Hudson, Jaylen, 17-Kelly, Leo, 20-Hite, Cameron, 21-Jones, Chase, 22-Williams, AJ, 25-Roberts, J.J., 27-Mustapha, Malik, 28-Keith, Zion, 28-Cooley, Quinton, 29-Greene, Christian, 30-Marshall, Ahmani, 30-Davis, Jasheen, 32-Slocum, Evan, 32-Brown, Jarrett, 35-Wayman, Kendron, 36-Mora, Ivan, 52-Clapp, Spencer, 54-Gulbin, Matt, 54-Cobb, Will, 67-Turner, Trey, 68-Grippo, Thomas, 70-Sharpe, Nick, 71-Elmonus, CJ, 72-Russell, Erik, 74-Petitbon, Luke, 80-Banks, Jahmal, 82-Boll, Trey, 84-Hensley, Jackson, 85-Whiteheart, Blake, 87-Centofanti, Teddy, 88-Murphy, Zach, 90-Zuhr, Jacob, 91-Pointer, Kevin, 93-Chaney, Isaiah





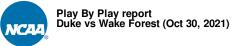
R7

# 1 et Ouartor

		1st Quarter	
Duke	wins tos	s and defers; WFU will receive; DUK will defend North end-zone.	
Wake	Forest	#44 C.Ham kickoff 65 yards to the WFU00, Touchback. drive starts at 15:00	
		#1 C.Beal-Smith rush for 9 yards gain to the WFU34 (#97 C.Oppan).	
2-1	WFU34	#1 C.Beal-Smith rush for 4 yards gain to the WFU38 (#97 C.Oppan; #93 B.Frye), 1ST DOWN.	R1
1-10	WFU38	#10 S.Hartman pass complete to #9 A.Perry for 5 yards to the WFU43 (#33 L.Johnson).	ПО
2-5	DI IK48	#1 C.Beal-Smith rush for 9 yards gain to the DUK48 (#23 L.Young IV), 1ST DOWN. #10 S.Hartman pass incomplete to #9 A.Perry PENALTY DUK Holding (#33 L.Johnson) 10 yards from DUK48 to DUK38,	R2 X3
1 10	001140	1ST DOWN. NO PLAY.	7.0
1-10		#10 S.Hartman pass complete to #5 J.Roberson for 38 yards to the DUK00 TOUCHDOWN, clock 13:29, 1ST DOWN.	P4
	DUK03	#4 N.Sciba kick attempt good. Duke 0, Wake Forest 7.	
		5 plays, 75 yards, 01:31	
		#36 I.Mora kickoff 60 yards to the DUK05 #16 J.Stinson return 19 yards to the DUK24 (#15 J.Hudson; #13 K.Williams).	
		tarts at 13:24	
		#12 G.Holmberg pass complete to #5 J.Calhoun for 2 yards loss to the DUK22 (#45 N.Andersen). #12 G.Holmberg pass incomplete to #88 J.Marwede.	
		PENALTY DUK False Start (#5 J.Calhoun) 5 yards from DUK22 to DUK17. NO PLAY.	
		#12 G.Holmberg pass complete to #19 J.Bobo for 23 yards to the DUK40 (#24 G.Holmes), 1ST DOWN.	P1
		#21 M.Durant rush for 18 yards gain to the WFU42 (#29 C.Carson), 1ST DOWN.	R2
1-10	WFU42	#21 M.Durant rush for 5 yards gain to the WFU37 (#12 L.Masterson). #21 M.Durant rush for 0 yards to the WFU37 (#2 L.Vilain; #11 M.Fox).	
		#21 M.Durant rush for 1 yard gain to the WFU36, End Of Play.	
		#12 G.Holmberg pass incomplete to #5 J.Calhoun.	
W-1		8 plays, 40 yards, 02:27	
		drive starts at 10:57 #10 S.Hartman pass incomplete to #9 A.Perry broken up by #93 B.Frye.	
		#10 S.Hartman pass complete to #5 J.Roberson for 5 yards to the WFU41 (#16 J.Stinson).	
		#10 S.Hartman pass incomplete to #5 J.Roberson broken up by #29 N.Thompson.	
4-5	WFU41	#36 I.Mora punt 52 yards to the DUK07 #31 J.Blackwell return 0 yards to the DUK07 (#1 C.Beal-Smith).	
Duko	drivo el	3 plays, 5 yards, 00:46	
		#21 M.Durant rush for 3 yards gain to the DUK10 (#21 C.Jones).	
2-7	DUK10	#21 M.Durant rush for 14 yards gain to the DUK24 (#27 M.Mustapha), 1ST DOWN.	R3
		#21 M.Durant rush for 1 yard gain to the DUK25 (#2 L.Vilain).	54
2-9 1-10	DUK25 DUK38	#12 G.Holmberg pass complete to #5 J.Calhoun for 13 yards to the DUK38 (#6 J.Taylor), 1ST DOWN. #12 G.Holmberg pass incomplete to #6 E.Pancol QB hurried by #1 S.Kamara. (08:42) Timeout.	P4
2-10	DUK38	#22 J.Coleman rush for 5 yards gain to the DUK43 (#17 T.Redd; #27 M.Mustapha).	
3-5	DUK43	#10 R.Leonard rush for 1 yard loss to the DUK42 (#2 L.Vilain; #21 C.Jones).	
4-6	DUK42	#98 P.Wilson punt 56 yards to the WFU02 #83 T.Morin return 6 yards to the WFU08 (#23 L.Young IV) PENALTY WFU	
		Illegal Block in Back (#82 T.Boll) 4 yards from WFU08 to WFU04. 7 plays, 35 yards, 02:52	
Wake	e Forest	drive starts at 07:19	
1-10	WFU04	#0 C.Turner rush for 3 yards gain to the WFU07 (#55 J.Franklin).	
2-7	WFU07	#10 S.Hartman pass incomplete to #13 K.Williams. #10 S.Hartman pass complete to #23 B.Chapman for 16 yards to the WFU23 (#40 R.Smith), 1ST DOWN.	P5
		#10 S.Hartman pass complete to #23 B.Griapinan for 37 yards to the DUK40 (#32 J.Alexander), 1ST DOWN.	P6
		#0 C.Turner rush for 6 yards gain to the DUK34 (#33 L.Johnson).	
		#0 C.Turner rush for 2 yards gain to the DUK32 (#35 D.Mausi; #42 S.Heyward).	
3-2	DUK32	#10 S.Hartman pass complete to #9 A.Perry for 5 yards to the DUK27 (#33 L.Johnson), 1ST DOWN. #10 S.Hartman rush for 10 yards gain to the DUK17 (#9 J.Woods) PENALTY WFU Holding (#62 D.Gordon) 10 yards from	P7
1-10	DUNZI	DUK27 to DUK37. NO PLAY.	
1-20	DUK37	#10 S.Hartman pass complete to #9 A.Perry for 11 yards to the DUK26 (#31 J.Blackwell).	
2-9		#10 S.Hartman rush for 26 yards gain to the DUK00 TOUCHDOWN, clock 04:03, 1ST DOWN.	R8
	DUK03	#4 N.Sciba kick attempt good. Duke 0, Wake Forest 14.	
		9 plays. 96 vards. 03:16	I
		#36 I.Mora kickoff 63 yards to the DUK02 #16 J.Stinson return 14 yards to the DUK16 (#1 C.Beal-Smith).	
		tarts at 03:57	
		#12 G.Holmberg pass incomplete to #19 J.Bobo broken up by #29 C.Carson.	
		#21 M.Durant rush for 4 yards gain to the DUK20 (#1 S.Kamara). #12 G.Holmberg pass complete to #24 J.Garner for 30 yards to the DUK50 (#24 G.Holmes), 1ST DOWN.	P5
		#21 M.Durant rush for 1 yard loss to the DUK49 (#12 L.Masterson).	. •
2-11	DUK49	#21 M.Durant rush for 4 yards gain to the WFU47 (#12 L.Masterson; #45 N.Andersen).	_
		#21 M.Durant rush for 15 yards gain to the WFU32 (#45 N.Andersen), 1ST DOWN.	R6
		#12 G.Holmberg rush for 6 yards gain to the WFU26 (#45 N.Andersen). #22 J.Coleman rush for 0 yards to the WFU26 (#40 R.Bothroyd; #3 N.Greer).	
2-4 3-4		#8 J.Moore rush for 3 yards gain to the WFU23 (#12 L.Masterson; #45 N.Andersen).	
	-		

3-4 WFU26 #8 J.Moore rush for 3 yards gain to the WFU23 (#12 L.Masterson; #45 N.Andersen).
4-1 WFU23 #8 J.Moore rush for 2 yards gain to the WFU21 (#3 N.Greer; #40 R.Bothroyd), 1ST DOWN.
1-10 WFU21 #12 G.Holmberg rush for 2 yards gain to the WFU19 (#2 L.Vilain).
(13:55) Timeout by DUK.





		Time		1st D	owns		Conve	rsions			
Summary	Score	Poss	R	Р	Х	т	3rd	4td	Rushing	Passing	Penalties
Duke	0	09:27	4	3	0	7	3-6	1-2	18-81	4-8-0-64	2-15
Wake Forest	14	05:33	3	4	1	8	2-3	0-0	7-59	7-10-0-117	2-14



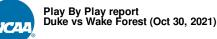


0-14

FIRST QUARTER									DUK				WFL	J	
Score									0				14		
FIRST DOWNS									7				8		
RUSHES-YARDS (NET	<b>(</b> )							-	8-81				7-59		
PASSING YDS (NET)									64				117		
Passes Cmp-Att-Int									4-8-0				7-10-	0	
TOTAL OFFENSE PL	AYS-YAR	DS						2	6-145				17-17	6	
Fumble Returns-Yards									0-0				0-0		
Punt Returns-Yards									1-0				1-6		
Kickoff Returns-Yards									2-33				0-0		
nterception Returns-Ya	ards								0-0				0-0		
Punts (Number-Avg)								1	-56.0				1-52.	0	
Fumbles-Lost									0-0				0-0		
Penalties-Yards									2-15				2-14		
Possession Time								(	9:27				05:33	3	
Third-Down Conversion	s							3	of 6				2 of 3	3	
Fourth-Down Conversio	ns								of 2				0 of (	0	
Red-Zone Scores-Char	ces								0-1				0-0		
		DUł	KE						W	<b>\KE F</b>	OREST				
Rushing	No.	Gain	Loss	Net	TD	Lg	Avg	Rushing	No.	Gain	Loss	Net	TD	Lg	Α
Mataeo Durant	11	65	1	64	0	18	5.8	Sam Hartman	1	26	0	26	1	26	2
Gunnar Holmberg	2	8	0	8	0	6	4.0	Christian Beal-Smith	3	22	0	22	0	9	7
Jaylen Coleman	2	5	0	5	0	5	2.5	Christian Turner	3	11	0	11	0	6	3
Jordan Moore	2	5	0	5	0	3	2.5								
Passing	C-A-I	Y	/ds T	D	Long		Sack	Passing	C-A-	·I	Yds	TD	Lon	g	Sad
Gunnar Holmberg	4-8-0		64 (	0	30		0	Sam Hartman	7-10	-0	117	117 1 38			0
Receiving	TAR	No.	Yards	YA	C 1	ΓD	Long	Receiving	TAR	No.	Yards	YA	AC	TD	Lo
Jalon Calhoun	3	2	11	-2	2	0	13	A.T. Perry	4	3	21	3	3	0	1
Jarett Garner	1	1	30	20	)	0	30	Jaquarii Roberson	3	2	43	3	3	1	38
Jake Bobo	2	1	23	11		0	23	Ke'Shawn Williams	2	1	37	C	)	0	3
Jake Marwede	1	0	0	0		0	0	Brandon Chapman	1	1	16	(	)	0	1
Punting	No.	Yds	Avg	Lon	g	In20	тв	Punting	No.	Yds	Avg	Lor	ng	In20	1
Porter Wilson	1	56	56.0	56	-	1	0	Ivan Mora	1	52	52.0	52	2	1	
Punt Returns	No.		Yards	Т	D	L	ong	Punt Returns	No.		Yards	•	TD	L	ong
Josh Blackwell	1		0		0		0	Taylor Morin	1		6		0		6
Kick Returns	No.		Yards		D	L	.ong	Kick Returns	No.		Yards	•	TD	L	ong
	2		33		0		19								3
Javlen Stinson			Total		acks		TFL	Tackles	UA-	Α	Total	:	Sacks		TF
•	UA-A						0.0	Nick Andersen	3-2		5		0.0		1.0
Tackles	<b>UA-A</b> 3-0		3		0.0										
Jaylen Stinson <b>Tackles</b> Leonard Johnson Caleb Oppan	3-0		3		0.0			Luiii Vilain	2-2	•					0
Tackles Leonard Johnson Caleb Oppan	3-0 1-1		2		0.0		0.0	Luiji Vilain Luke Masterson	2-2 2-2		4		0.0		
Tackles	3-0							Luiji Vilain Luke Masterson Chase Jones	2-2 2-2 1-1	2					0.8 1.0 0.8

1st 04:03 WFU - #10 S.Hartman 26 yd rush (#4 N.Sciba kick), 9-96, 03:16





- WFU19 #21 M.Durant rush for 2 yards gain to the WFU17 (#21 C.Jones). 2-8 WFU17 #12 G.Holmberg pass complete to #19 J.Bobo for 4 yards to the WFU13 (#27 M.Mustapha). 3-6 (13:55) Timeout by DUK. WFU13 #12 G.Holmberg pass incomplete to #81 N.Dalmolin QB hurried by #21 C.Jones. 4-2 14 plays, 71 yards, 05:09 Wake Forest drive starts at 13:48 1-10 WFU13 #1 C.Beal-Smith rush for 1 yard loss to the WFU12 (#42 S.Heyward). 2-11 WFU12 #10 S.Hartman pass complete to #2 D.Stewart for 11 yards to the WFU23 (#31 J.Blackwell), 1ST DOWN. P9 1-10 WFU23 #10 S.Hartman pass incomplete to #5 J.Roberson. WFU23 #10 S.Hartman pass complete to #83 T.Morin for 5 yards to the WFU28 (#16 J.Stinson). 2-10 3-5 WFU28 #10 S.Hartman pass complete to #85 B.Whiteheart for 17 yards to the WFU45 (#29 N.Thompson), 1ST DOWN. P10 1-10 WFU45 #10 S.Hartman pass incomplete to #2 D.Stewart. 2-10 WFU45 #1 C.Beal-Smith rush for 7 yards gain to the DUK48 (#39 J.Lewis). 3-3 DUK48 #10 S.Hartman rush for 42 yards gain to the DUK06 (#33 L.Johnson), 1ST DOWN. R11 (11:21) Timeout. #1 C.Beal-Smith rush for 2 yards gain to the DUK04 (#35 D.Mausi; #23 L.Young IV). DUK06 1-G 2-G DUK04 #10 S.Hartman rush for 0 yards to the DUK04 (#93 B.Frye). 3-G DUK04 #10 S.Hartman rush for 4 yards gain to the DUK00 TOUCHDOWN, clock 09:57. DUK03 #4 N.Sciba kick attempt good. Duke 0, Wake Forest 21. 11 plays, 87 yards, 03:51 #36 I.Mora kickoff 65 yards to the DUK00 #16 J.Stinson return 10 yards to the DUK10 (#15 J.Hudson). Duke drive starts at 09:50 1-10 DUK10 #12 G.Holmberg pass complete to #6 E.Pancol for 23 yards to the DUK33 (#24 G.Holmes), 1ST DOWN. **P8** 1-10 DUK33 #8 J.Moore rush for 1 yard gain to the DUK34 (#27 M.Mustapha; #46 D.Taylor) DUK34 #21 M.Durant rush for 35 yards gain to the WFU31 fumbled by #21 M.Durant at WFU38 forced by #24 G.Holmes recovered 2-9 by WFU #17 T.Redd at WFU31, End Of Play PENALTY DUK Holding declined. 3 plays, 59 yards, 01:05 Wake Forest drive starts at 08:45 1-10 WFU31 #14 J.Ellison rush for 3 yards gain to the WFU34 (#59 M.Reese). WFU34 #10 S.Hartman pass incomplete broken up by #90 D.Carter. 2-7 P12 WFU34 #10 S.Hartman pass complete to #9 A.Perry for 13 yards to the WFU47 (#33 L.Johnson), 1ST DOWN. 3-7 1-10 WFU47 #10 S.Hartman pass complete to #2 D.Stewart for 33 yards to the DUK20 (#31 J.Blackwell), 1ST DOWN. P13 1-10 DUK20 #10 S.Hartman pass complete to #13 K.Williams for 4 yards to the DUK16 (#32 J.Alexander) PENALTY DUK Personal Foul X14 (#59 M.Reese) 8 yards from DUK16 to DUK08, 1ST DOWN. DUK08 #14 J.Ellison rush for 5 yards gain to the DUK03 (#35 D.Mausi). 1-G 2-G DUK03 #10 S.Hartman pass incomplete to #9 A.Perry. DUK03 #10 S.Hartman pass complete to #13 K.Williams for 3 yards to the DUK00 TOUCHDOWN, clock 06:38. 3-G #4 N.Sciba kick attempt good. DUK03 Duke 0, Wake Forest 28. 8 plays, 69 yards, 02:07 #36 I.Mora kickoff 65 yards to the DUK00, Touchback. Duke drive starts at 06:38 1-10 DUK25 #21 M.Durant rush for 1 yard gain to the DUK26 (#1 S.Kamara; #91 K.Pointer). #21 M.Durant rush for 3 yards loss to the DUK23 (#35 K.Wayman). DUK26 2-9 3-12 DUK23 #12 G.Holmberg rush for 2 yards gain to the DUK25 (#6 J.Taylor). 4-10 DUK25 #98 P.Wilson punt 50 yards to the WFU25 #83 T.Morin return 1 yard to the WFU26 (#16 J.Stinson). 3 plays, 0 yards, 01:50 Wake Forest drive starts at 04:48 1-10 WFU26 #10 S.Hartman pass complete to #5 J.Roberson for 3 yards to the WFU29 (#16 J.Stinson) PENALTY DUK Roughing The X15 Passer (#99 C.Rorie) 15 yards from WFU29 to WFU44, 1ST DOWN. 1-10 WFU44 #0 C.Turner rush for 6 yards gain to the WFU50 (#99 C.Rorie; #29 N.Thompson). #10 S.Hartman pass complete to #80 J.Banks for 39 yards to the DUK11 (#33 L.Johnson), 1ST DOWN. 2-4 WFU50 P16 1-10 DUK11 #0 C.Turner rush for 2 yards loss to the DUK13 (#93 B.Frye; #42 S.Heyward). 2-12 DUK13 #10 S.Hartman pass complete to #80 J.Banks for 10 yards to the DUK03 (#31 J.Blackwell). 3-2 DUK03 #10 S.Hartman pass incomplete to #0 C.Turner. (01:41) Timeout. DUK03 PENALTY WFU False Start (#50 Z.Tom) 5 yards from DUK03 to DUK08. NO PLAY. 4-2 4-7 DUK08 #4 N.Sciba field goal attempt from 26 yards NO GOOD, clock 01:37. 7 plays, 66 yards, 03:11 Duke drive starts at 01:37 1-10 DUK20 #12 G.Holmberg sacked for loss of 3 yards to the DUK17 (#40 R.Bothroyd). 2-13 DUK17 #12 G.Holmberg pass incomplete to #19 J.Bobo. 3-13 DUK17 #12 G.Holmberg rush for 2 yards gain to the DUK19 (#12 L.Masterson).
- (00:56) Timeout by WFU.
- 4-11 DUK19 #98 P.Wilson punt 34 yards to the WFU47 fair catch by #83 T.Morin at WFU47.
  - 3 plays, -1 yards, 00:48

#### Wake Forest drive starts at 00:49

- 1-10 WFU47 #10 S.Hartman pass incomplete to #83 T.Morin broken up by #31 J.Blackwell.
- 2-10 WFU47 #10 S.Hartman pass incomplete to #9 A.Perry.
- 3-10 WFU47 #10 S.Hartman pass incomplete to #5 J.Roberson.
- 4-10 WFU47 #36 I.Mora punt 53 yards to the DUK00, Touchback.

3 plays, 0 yards, 00:26

#### Duke drive starts at 00:23

POWERED BY genius sports



#### 1-10 DUK20 #21 M.Durant rush for 4 yards gain to the DUK24 (#21 C.Jones). 1 plays, 4 yards, 00:23

		Time		1st D	owns		Conve	ersions			
Summary	Score	Poss	R	Р	Х	Т	3rd	4td	Rushing	Passing	Penalties
Duke	0	05:25	0	1	0	1	0-3	0-1	9-41	2-4-0-27	2-23
Wake Forest	14	09:35	1	5	2	8	5-7	0-0	10-66	10-18-0-138	1-5





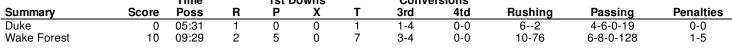
SECOND QUARTER							I	DUK				WFU		
Score								0				14		
FIRST DOWNS								1				8		
RUSHES-YARDS (NE	ET)						5	9-41				10-66	3	
PASSING YDS (NET	)							27				138		
Passes Cmp-Att-Int							2	-4-0				10-18-	·0	
TOTAL OFFENSE PI	LAYS-YAI	RDS					1	3-68				28-20	4	
Fumble Returns-Yards	s							0-0				0-0		
Punt Returns-Yards								0-0				1-1		
Kickoff Returns-Yards	6							-10				0-0		
Interception Returns-	Yards							0-0				0-0		
Punts (Number-Avg)							2	42.0				1-53.	D	
Fumbles-Lost								1-1				0-0		
Penalties-Yards							2	2-23				1-5		
Possession Time							0	5:25				09:35	5	
Third-Down Conversio	ons						0	of 3				5 of 7	7	
Fourth-Down Convers	ions						0	of 1				0 of (	)	
Red-Zone Scores-Cha	ances							0-0				2-3		
		DUł	٢E					W	AKE F	OREST				
Rushing	No.	Gain	Loss	Net T	D Lg	Avg	Rushing	No.	Gain	Loss	Net	TD	Lg	Ave
Mataeo Durant	5	42	3	39 (	) 35	7.8	Sam Hartman	3	46	0	46	1	42	15.
Gunnar Holmberg	3	4	3	1 (	) 2	0.3	Christian Beal-Smith	3	9	1	8	0	7	2.7
Jordan Moore	1	1	0	1 (	) 1	1.0	Justice Ellison	2	8	0	8	0	5	4.0
							Christian Turner	2	6	2	4	0	6	2.0
Passing	C-A-I	Y	′ds T	D Lo	ong	Sack	Passing	C-A	<b>\-I</b>	Yds	TD	Lon	g	Sack
Gunnar Holmberg	2-4-0	:	27 (	) 2	23	1	Sam Hartman	10-1	8-0	138	1	39	)	0
Receiving	TAR	No.	Yards	YAC	TD	Long	Receiving	TAR	No.	Yards	YA	AC	TD	Long
Eli Pancol	1	1	23	12	0	23	Jahmal Banks	2	2	49	4	Ļ	0	39
Jake Bobo	2	1	4	1	0	4	Donald Stewart	3	2	44	3	3	0	33
Nicky Dalmolin	1	0	0	0	0	0	Ke'Shawn Williams	2	2	7	C	)	1	4
							Blake Whiteheart	1	1	17	1:	3	0	17
Punting	No.	Yds	Avg	Long	In20	ТВ	Punting	No.	Yds	Avg	Lor	ng	In20	TE
Porter Wilson	2	84	42.0	50	0	0	Ivan Mora	1	53	53.0	53	3	0	1
Punt Returns	No.		Yards	TD	I	Long	Punt Returns	No.		Yards	-	TD	L	ong
						<u> </u>	Taylor Morin	1		1		0		1
Kick Returns	No.		Yards	TD	I	Long	Kick Returns	No.		Yards	-	TD	L	ong
Jaylen Stinson	1		10	0		10								
Tackles	UA-/	A	Total	Sac	ks	TFL	Tackles	UA-	A	Total	9	Sacks		TFL
Jaylen Stinson	3-0		3	0.0	0	0.0	Chase Jones	2-0	)	2		0.0		0.0
Josh Blackwell	3-0		3	0.0		0.0	Gavin Holmes	2-0		2		0.0		0.0
Leonard Johnson	3-0		3	0.0		0.0	Malik Mustapha	1-1		2		0.0		0.0
Ben Frye	1-1		2	0.0		0.5	DJ Taylor	0-1		1		0.0		0.0
Qtr Time Scoring			-	5.						·				V-H
2nd 09:57 WFU - #1	-	10n 4 1	d ruch (#4	N Saiba	kick) 11	-87 02·F1								0-7
2nd 06:38 WFU - #1			,		,		na kick) 8-60 02.07							0-14
10 00.36 WFU - #1	o n. wiiila	пъзу	u pass no	#10 3.1	aillidi	(#4 14.301	(0.05, 02.07)							0-14





## **3rd Quarter**

Dula		#36 I.Mora kicko	off 65 yards	to the D	UK00, Touchl	back.						
		arts at 15:00										
		#12 G.Holmberg										
2-10	DUK25	#21 M.Durant ru	sh for 4 yar	rds loss t	o the DUK21	(#29 C.C	arson; #5 R.:	Smenda, J	r.).			
3-14	DUK21	#12 G.Holmberg	sacked for	loss of 5	5 yards to the	DUK16 (i	#11 M.Fox).					
		#98 P.Wilson pu						o the WFU	45 (#30 B.John	ison).		
			,				rds. 01:08		(	,		
Wake	Forest	drive starts at 13	3:52		- <i>p</i> .		,					
		#10 S.Hartman		nss of 6	vards to the V	VEL139 (#	94 R Oben)					
		#10 S.Hartman p							neon)			
2-14	WE 149	#10 S.Hartman p		0 $0$ $0$ $0$ $0$ $0$	A Porry for 2	G vordo to		(#33 E.3011	(1301)			P17
		#10 S.Hartman								JVVIN.		
1-10		#1 C.Beal-Smith			ain to the DU	KUU 1000	JHDOWN, C	IOCK 12:29,	, 151 DOWN.			R18
	DUK03	#4 N.Sciba kick a	attempt goo	00.	<u> </u>							
						,	Forest 35.					
					4 pla	ays, 55 ya	rds, 01:23					
		#36 I.Mora kicko	off 65 yards	to the D	UK00 #85 Ś.H	lagans re	turn 16 yard	s to the DL	JK16 (#30 A.Ma	arshall).		
Duke	drive st	arts at 12:25				U	,		,	,		
1-10	DUK16	#12 G.Holmberg	pass comp	olete to #	19 J.Bobo for	r 6 vards t	o the DUK22	2 (#29 C.C	arson).			
		#21 M.Durant ru						- (				
		#12 G.Holmberg						S D Taylor)	1ST DOWN			R9
		#21 M.Durant ru							, IOI DOWN.			110
2-9	DUK20	#21 W.Durant Tu	isii illi i yai	u yan it		#40 N.DO	unoyu, #1 S	Mainaia).		ording Ir of DUIK	OF forced	
2-9	DUK29	#12 G.Holmberg							Died by #5 D.Ha	arding Jr. at DUK	ss loiceu	
~ ~	DUIVOE	by #27 M.Musta					DUK35, ENd	Of Play.				
3-3		#12 G.Holmberg										
4-3	DUK35	#98 P.Wilson pu	nt 55 yards	to the W				the WFU1	1 (#30 B.Johns	son; #42 S.Heywa	ard).	
	_				6 pla	ays, 19 ya	rds, 02:38					
Wake	Forest	drive starts at 09	9:47									
1-10	WFU11	#14 J.Ellison rus	h for 57 yar	rds gain	to the DUK32	(#17 D.J	ohnson) PEN	JALTY WF	U Holding (#79	S.Maginn) 5 yar	ds from	
		WFU11 to WFU0	06. NO PLA	Y. Č						• • •		
1-15	WFU06	#0 C.Turner rusl	h for 48 var	ds aain t	o the DUK46	(#29 N.TI	nompson). 1	ST DOWN				R19
		#0 C.Turner rusl										
		#10 S.Hartman p						6 (#39.11)	owis) 1ST DON	<b>WN</b>		P20
		#14 J.Ellison rus						.0 (#00 0.2				1 20
2 7		#10 S.Hartman	n for 5 yard	oco of F	varda ta tha [	#30 Q.01	nun). 25 D. Mouci	#20 N Tho	mncon)			
												P21
		#10 S.Hartman p								T DOWN.		FZ1
		#10 S.Hartman p										
		#14 J.Ellison rus				#92 A.Pe	ebles; #39 J	.Lewis).				
		#10 S.Hartman p										
4-2	DUK07	#4 N.Sciba field	goal attemp	ot from 2	<u>6 yards GOO</u>	<u>D, clock 0</u>	5:14.					
					Duke	e 0, Wake	Forest 38.					
					iq 10	lavs. 82 vä	ards, 04:33					
		#36 I.Mora kicko	off 65 vards	to the D								
Duke	drive st	arts at 05:14										
		#21 M.Durant ru	sh for 0 var	ds to the	DI IK25 (#5 I	R Smond	.lr · #1 S K	amara)				
		#12 G.Holmberg							Andorson)			
		#12 G.Holmberg							C.Jones).			
4-3	DUK32	#98 P.Wilson pu	ni 49 yards	to the W				WFU19.				
147-1-	<b>F</b>				3 pi	lays, 7 yal	as, 01:41					
		drive starts at 03										
		#0 C.Turner rusl										
		#10 S.Hartman p						U39 (#32 J	J.Alexander), 1	ST DOWN.		P22
		#0 C.Turner rus										
		#0 C.Turner rusl										
		#10 S.Hartman p						(#33 L.Joh	nson), 1ST DC	WN.		P23
					, , , , , , , , , , , , , , , , , , ,	,		,	,,			-
			Time		1st Downs		Convers	sions				
S	nany	Coore	Poss	R	P X	т	3rd	4td	Rushing	Decoind	Penalti	<u></u>
Sumr	naiy	Score	1033	п	г А		Ju	Hu	nusining	Passing	FEIIdill	63







THIRD QUARTER							D	UK				WFU		
Score								0				10		
FIRST DOWNS								1				7		
RUSHES-YARDS (NE	T)						e	2				10-76		
PASSING YDS (NET)								19				128		
Passes Cmp-Att-Int							4	·6-0				6-8-0		
TOTAL OFFENSE PL	AYS-YAF	RDS					12	2-17				18-204		
Fumble Returns-Yards							(	)-0				0-0		
Punt Returns-Yards							(	)-0				2-1		
Kickoff Returns-Yards							1	-16				0-0		
Interception Returns-Y	ards						(	)-0				0-0		
Punts (Number-Avg)							3-	47.7				0-0.0		
Fumbles-Lost								I-0				0-0		
Penalties-Yards							(	)-0				1-5		
Possession Time								5:31				09:29		
Third-Down Conversion	าร							of 4				3 of 4		
Fourth-Down Conversi	-							of 0				0 of 0		
Red-Zone Scores-Cha								)-0				3-3		
		DUI	KF							OREST		00		
Rushing	No.	Gain	Loss	Net TI	) Lg	Avg	Rushina	No.	Gain	Loss	Net	TD	Lg	Avg
Vataeo Durant	4	4	4	0 0	•	0.0	Christian Turner	5	60	0	60	0	48	12.
Gunnar Holmberg	2	3	5	-2 0	-	-1.0	Christian Beal-Smith	1	16	0	16	1	16	16.
carinal homoorg	-	U	Ū	- 0	Ū	1.0	Justice Ellison	2	11	0	11	0	8	5.5
							Sam Hartman	2	0	11	-11	0	0	-5.5
Passing	C-A-I	N	/ds T	D Lo	na	Sack	Passing	C-A-I	-		D	Long	-	Sack
Gunnar Holmberg	4-6-0		19 0		<b>9</b> S	1	Sam Hartman	6-8-0			)	37		2
Receiving	TAR	No.	Yards	YAC	TD	Long	Receiving	TAR	No.	Yards	YA	-	D	Long
Jake Bobo	1	1	6	3	0	6	A.T. Perry	3	3	82	4		0	37
Darrell Harding Jr.	1	1	6	0	0	6	Jaguarii Roberson	1	1	19	0		0	19
Jontavis Robertson	1	1	4	1	0	4	Jahmal Banks	2	1	14	4		0	14
Mataeo Durant	1	1	3	0	0	3	Ke'Shawn Williams	1	1	13	2		0	13
Punting	No.	Yds	Avg	Long	In20	тв	Punting	No.	Yds	Avg	Long		n20	ТВ
Porter Wilson	3	143	47.7	55	2	0	Funding	140.	103	Avy	LON	9	1120	10
Punt Returns	No.	143	Yards	TD		•	Punt Returns	No.		Yards	т	n		
	NO.		raius	טו	L	.ong					Т		L	ong
	NI -		Manda				Taylor Morin	2		1 Varda	( 	-		1
Kick Returns	No.		Yards	TD		ong	Kick Returns	No.		Yards	Т	ט	L	ong
Sahmir Hagans	1		16	0		16			_					
Tackles	UA-A		Total	Sacl		TFL	Tackles	UA-/		Total		acks		TFL
Leonard Johnson	3-0		3	0.0		0.0	Sulaiman Kamara	0-3		3		0.0		0.0
Shaka Heyward	2-1		3	0.0		0.0	Caelen Carson	1-1		2		0.0		0.5
Brandon Johnson	1-1		2	0.0		0.0	Rondell Bothroyd	1-1		2		0.0		0.0
Gary Smith	2-0		2	0.0		0.0	Ryan Smenda, Jr.	0-2		2		0.0		0.5
Qtr Time Scoring I	Play													V-H
3rd 12:29 WFU - #1	C.Beal-S	mith 1	6 yd rush (	#4 N.Scib	a kick),	4-55, 01:23								0-7





4th Quarter

		4th Quarter	
1-10		#10 S.Hartman pass complete to #83 T.Morin for 19 yards to the DUK00 TOUCHDOWN, clock 14:52, 1ST DOWN.	P24
	DUK03	#4 N.Sciba kick attempt good. Duke 0, Wake Forest 45.	
		6 plays, 81 yards, 03:41	
		#36 I.Mora kickoff 63 yards to the DUK02 fair catch by #85 S.Hagans at DUK02.	
		arts at 14:52	
		#10 R.Leonard rush for 3 yards gain to the DUK28 (#28 Z.Keith).	
		#10 R.Leonard pass incomplete to #5 J.Calhoun QB hurried by #46 D.Taylor. #10 R.Leonard pass incomplete to #6 E.Pancol.	
3-7 4-7		#10 R.Leonard pass incomplete to #6 E.Fancon. #98 P.Wilson punt 46 yards to the WFU26 PENALTY WFU Holding (#29 C.Carson) 10 yards from WFU26 to WFU16.	
F-1	DOI	<i>3 plays, 13 yards, 00:50</i>	
Nake	e Forest	drive starts at 14:02	
-10	WFU16	#28 Q.Cooley rush for 0 yards to the WFU16 (#92 A.Peebles).	
2-10	WFU16	#28 Q.Cooley rush for 0 yards to the WFU16 (#11 I.Fisher-Smith).	
3-10	WFU16	#15 M.Kern pass complete to #20 C.Hite for 9 yards to the WFU25 fumbled by #20 C.Hite at WFU24 forced by #40 R.Smith	
		recovered by DUK #13 T.Davis at WFU25, End Of Play.	
ماريد	duivo of	3 plays, 9 yards, 01:38	
		arts at 12:24	
-10	WFU25	#10 R.Leonard rush for 7 yards gain to the WFU18, out of bounds PENALTY DUK Holding (#63 J.Monk) 10 yards from WFU25 to WFU35. NO PLAY.	
1-20	WEI 135	#10 R.Leonard pass incomplete to #1 J.Robertson broken up by #25 J.Roberts.	
2-20	WFU35	#10 R.Leonard rush for 13 yards gain to the WFU22 (#5 R.Smenda, Jr.).	
	WFU22	#10 R.Leonard pass incomplete to #85 S.Hagans.	
1-7	WFU22	#44 C.Ham field goal attempt from 40 yards NO GOOD, clock 11:27 PENALTY WFU UNS: Unsportsmanlike Conduct (#95	
		D.Bergan, Jr.) 11 yard from WFU00 to WFU11.	
Males		4 plays, 14 yards, 00:57	
		drive starts at 11:27	
1-10 D_1	WFU11	#28 Q.Cooley rush for 6 yards gain to the WFU17 (#17 D.Johnson). #28 Q.Cooley rush for 4 yards gain to the WFU21 (#74 M.Larbie), 1ST DOWN.	R25
- <del>-</del>	WFU21	#15 M.Kern pass incomplete to #29 C.Greene broken up by #40 R.Smith.	1120
		#28 Q.Cooley rush for 5 yards gain to the WFU26 (#17 D.Johnson).	
		#15 M.Kern pass incomplete to #80 J.Banks broken up by #38 D.Long.	
		#88 Z.Murphy punt 43 yards to the DUK31 fair catch by #31 J.Blackwell at DUK31.	
		5 plays, 15 yards, 02:25	
		arts at 09:02	<b>D</b> / A
		#10 R.Leonard rush for 17 yards gain to the DUK48 (#0 T.Hardimon), 1ST DOWN.	R10
		#10 R.Leonard pass complete to #24 J.Garner for 6 yards to the WFU46 (#91 K.Pointer). #10 R.Leonard rush for 5 yards gain to the WFU41 (#46 D.Taylor), 1ST DOWN.	R11
		#10 R.Leonard pass complete to #5 J.Calhoun for 39 yards to the WFU02 (#25 J.Roberts), 1ST DOWN.	P12
		#10 R.Leonard rush for 2 yards gain to the WFU00 TOUCHDOWN, clock 07:17.	112
		#44 C.Ham kick attempt good.	
		Duke 7, Wake Forest 45.	
		5 plays, 69 yards, 01:45	
		#44 C.Ham kickoff 65 yards to the WFU00, Touchback.	
		drive starts at 07:17	
		#28 Q.Cooley rush for 5 yards gain to the WFU30 (#17 D.Johnson).	
2-5 3-2		#28 Q.Cooley rush for 3 yards gain to the WFU33 (#74 M.Larbie). #28 Q.Cooley rush for 7 yards gain to the WFU40 (#40 R.Smith; #13 T.Davis), 1ST DOWN.	R26
		#30 A.Marshall rush for 14 yards gain to the DUK46 (#34 S.Stevens), 1ST DOWN.	R27
-10	DUK46	#30 A.Marshall rush for 2 yards gain to the DUK44 (#17 D.Johnson; #91 A.Craig).	1 12 /
	DUK44	#15 M.Kern pass incomplete to #29 C.Greene.	
8-8	DUK44	#30 A.Marshall rush for 8 yards gain to the DUK36 (#17 D.Johnson), 1ST DOWN.	R28
		(02:35) Timeout by WFU.	
		#30 A.Marshall rush for 5 yards gain to the DUK31 (#45 C.Campbell).	
		#30 A.Marshall rush for 6 yards gain to the DUK25 (#17 D.Johnson; #45 C.Campbell), 1ST DOWN.	R29
		#30 A.Marshall rush for 2 yards gain to the DUK23 (#59 M.Reese).	
2-8	DUK23	Kneel down by Wake Forest at DUK25 for loss of 2 yards. 11 plays, 50 yards, 07:17	
		1 1 plays, 50 yaids, 07.17	
		Time 1st Downs Conversions	

		Time		1st D	owns		Conve	ersions			
Summary	Score	Poss	R	Р	Х	Т	3rd	4td	Rushing	Passing	Penalties
Duke	7	03:32	2	1	0	3	0-2	0-0	5-40	2-6-0-45	1-10
Wake Forest	7	11:28	5	1	0	6	2-4	0-0	15-65	2-5-0-28	2-21





FOURTH QUARTER								DUK				WFU		
Score								7				7		
FIRST DOWNS								3				6		
RUSHES-YARDS (NE	ET)							5-40				15-65	5	
PASSING YDS (NET	)							45				28		
Passes Cmp-Att-Int								2-6-0				2-5-0	)	
TOTAL OFFENSE PI	LAYS-YAF	rds						11-85				20-93	3	
Fumble Returns-Yard	s							0-0				0-0		
Punt Returns-Yards								0-0				0-0		
Kickoff Returns-Yards	6							0-0				0-0		
Interception Returns-	Yards							0-0				0-0		
Punts (Number-Avg)								1-46.0				1-43.0	0	
Fumbles-Lost								0-0				1-1		
Penalties-Yards								1-10				2-21		
Possession Time								03:32				11:28	3	
Third-Down Conversion	ons							0 of 2				2 of 4	1	
Fourth-Down Convers	ions							0 of 0				0 of 0	)	
Red-Zone Scores-Cha	ances							1-1				0-0		
		DUK	Έ					WA	KE FO	OREST				
Rushing	No.	Gain	Loss	Net T	D Lg	Avg	Rushing	No.	Gain	Loss	Net	TD	Lg	Avg
Riley Leonard	5	40	0	40 1	17	8.0	Ahmani Marshall	6	37	0	37	0	14	6.2
							Quinton Cooley	8	30	0	30	0	7	3.8
							Quinton Cooley TEAM	8 1	30 0	0 2	30 -2	0 0	7 0	
Passing	C-A-I	Y	ds T	D Lo	ng	Sack			0	2			0	
Passing Riley Leonard	<b>C-A-I</b> 2-6-0		<b>ds T</b> 15 (		<b>ng</b> 19	Sack 0	TEAM	1	0 Y	2 ds 1	-2	0	0	-2.0
•	-				<u> </u>		TEAM Passing	1 <b>C-A-I</b>	0 Y	2 ds 1	-2 FD	0 Long	0	-2.0 <b>Sack</b>
Riley Leonard	-				<u> </u>		TEAM <b>Passing</b> Sam Hartman	1 <b>C-A-I</b> 1-1-0	0 Y	2 ds 1	-2 <b>FD</b> 1 0	0 <b>Long</b> 19 9	0	-2.0 <b>Sack</b> 0
•	2-6-0	4	15 (	) 3	9	0	TEAM Passing Sam Hartman Michael Kern	1 <b>C-A-I</b> 1-1-0 1-4-0	0 Y	2 ds 1 19 9	-2 <b>FD</b> 1 0	0 Long 19 9 AC	0	-2.0 <b>Sack</b> 0 0
Riley Leonard Receiving Jalon Calhoun	2-6-0 TAR	4 No.	45 ( Yards	) 3 <b>YAC</b>	19 TD	0 Long	TEAM Passing Sam Hartman Michael Kern Receiving	1 C-A-I 1-1-0 1-4-0 TAR	0 Y 1 No.	2 ds 1 19 9 Yards	-2 TD 1 0 5 Y/	0 Long 19 9 AC	0 J TD	-2.0 Sack 0 0 Long
Riley Leonard Receiving Jalon Calhoun Jarett Garner	2-6-0 TAR 2	4 <b>No.</b> 1	15 ( Yards 39	) 3 YAC 28	19 TD 0	0 <b>Long</b> 39	TEAM Passing Sam Hartman Michael Kern Receiving Taylor Morin	1 <b>C-A-I</b> 1-1-0 1-4-0 <b>TAR</b> 1	0 Y No.	2 ds 7 19 9 <b>Yards</b> 19	-2 TD 1 0 5 YA 8	0 Long 19 9 AC	0 J TD 1	-2.0 Sack 0 0 Long 19
Riley Leonard Receiving	2-6-0 <b>TAR</b> 2 1	4 <b>No.</b> 1 1	45 ( Yards 39 6	) 3 <b>YAC</b> 28 2	19 TD 0 0	0 <b>Long</b> 39 6	TEAM Passing Sam Hartman Michael Kern Receiving Taylor Morin Cameron Hite	1 C-A-I 1-1-0 1-4-0 TAR 1 1	0 Y No. 1 1	2 ds 1 19 9 <b>Yards</b> 19 9	-2 TD 1 0 5 YA 8 (	0 Long 19 9 AC 7 3	0 J TD 1 0	-2.0 Sack 0 0 Long 19 9
Riley Leonard Receiving Jalon Calhoun Jarett Garner Eli Pancol	2-6-0 TAR 2 1 1	4 <b>No.</b> 1 1 0	15 ( Yards 39 6 0	) 3 <b>YAC</b> 28 2 0	<b>TD</b> 0 0 0	0 Long 39 6 0	TEAM Passing Sam Hartman Michael Kern Receiving Taylor Morin Cameron Hite Christian Greene	1 <b>C-A-I</b> 1-1-0 1-4-0 <b>TAR</b> 1 1 2	0 Y No. 1 1 0	2 ds 1 9 Yards 19 9 0	-2 TD 1 0 5 Y/ 6 ( (	0 Long 19 9 AC	0 <b>J</b> <b>TD</b> 1 0 0	-2.0 Sack 0 0 Long 19 9
Riley Leonard Receiving Jalon Calhoun Jarett Garner Eli Pancol Jontavis Robertson	2-6-0 <b>TAR</b> 2 1 1 1	4 No. 1 1 0 0 0	15 ( Yards 39 6 0 0	) 3 <b>YAC</b> 28 2 0 0	<b>TD</b> 0 0 0 0 0	0 <b>Long</b> 39 6 0 0	TEAM Passing Sam Hartman Michael Kern Receiving Taylor Morin Cameron Hite Christian Greene Jahmal Banks	1 <b>C-A-I</b> 1-1-0 1-4-0 <b>TAR</b> 1 1 2 1 1	0 Y No. 1 1 0 0	2 9 <b>Yards</b> 19 9 0 0	-2 TD 1 0 5 Y/A 6 () () () ()	0 Long 19 9 AC 3 ) ) ng	0 J TD 1 0 0 0	-2.0 Sack 0 <b>Long</b> 9 0 0
Riley Leonard Receiving Jalon Calhoun Jarett Garner Eli Pancol Jontavis Robertson Punting	2-6-0 TAR 2 1 1 1 1 No.	4 No. 1 1 0 0 Vds 46	15 ( Yards 39 6 0 0 <b>Avg</b>	YAC       28       2       0       0       Long	<b>TD</b> 0 0 0 0 0 <b>In20</b> 0	0 <b>Long</b> 39 6 0 0 0 <b>TB</b>	TEAM Passing Sam Hartman Michael Kern Receiving Taylor Morin Cameron Hite Christian Greene Jahmal Banks Punting	1 <b>C-A-I</b> 1-1-0 1-4-0 <b>TAR</b> 1 1 2 1 No.	0 Y No. 1 1 0 0 Yds	2 9 <b>Yards</b> 19 9 0 0 0 <b>Avg</b>	-2 <b>FD</b> 1 0 <b>Y</b> 5 <b>Y</b> 6 () () () () () () () () () ()	0 Long 19 9 AC 3 ) ) ng	0 <b>J</b> <b>TD</b> 1 0 0 <b>In20</b> 0	-2.0 Sack 0 <b>Long</b> 19 9 0 0 0 TB
Riley Leonard Receiving Jalon Calhoun Jarett Garner Eli Pancol Jontavis Robertson Punting Porter Wilson	2-6-0 <b>TAR</b> 2 1 1 1 <b>No.</b> 1	4 No. 1 1 0 0 Yds 46	15         0           Yards         39           6         0           0         0           Avg         46.0	YAC       28       2       0       0       46	<b>TD</b> 0 0 0 0 <b>In20</b> 0	0 <b>Long</b> 39 6 0 0 0 <b>TB</b> 0	TEAM Passing Sam Hartman Michael Kern Receiving Taylor Morin Cameron Hite Christian Greene Jahmal Banks Punting Zach Murphy	1 <b>C-A-I</b> 1-1-0 1-4-0 <b>TAR</b> 1 1 2 1 <b>No.</b> 1	0 Y No. 1 1 0 0 Yds	2 9 9 <b>Yards</b> 19 9 0 0 0 <b>Avg</b> 43.0	-2 TD 1 0 <b>Y</b> 4 ( ( ( Lor 4 3	0 Long 19 9 AC 3 0 0 0 0 0 0 0 0 0 0 0 0 0	0 <b>J</b> 1 0 0 <b>In20</b> 0 <b>L</b>	-2.0 Sack 0 0 Long 19 9 0 0 0 0 TB
Riley Leonard Receiving Jalon Calhoun Jarett Garner Eli Pancol Jontavis Robertson Punting Porter Wilson Punt Returns Kick Returns	2-6-0 <b>TAR</b> 2 1 1 <b>No.</b> 1 <b>No.</b>	4 No. 1 1 0 0 Yds 46	15 0 Yards 39 6 0 0 <b>Avg</b> 46.0 <b>Yards</b>	) 3 YAC 28 2 0 0 0 <b>Long</b> 46 <b>TD</b>	TD           0	0 Long 39 6 0 0 TB 0 .ong	TEAM Passing Sam Hartman Michael Kern Receiving Taylor Morin Cameron Hite Christian Greene Jahmal Banks Punting Zach Murphy Punt Returns	1 <b>C-A-I</b> 1-1-0 1-4-0 <b>TAR</b> 1 1 2 1 <b>No.</b> 1 <b>No.</b>	0 Y No. 1 1 0 0 Yds 43	2 9 <b>Yards</b> 19 9 0 0 0 <b>Avg</b> 43.0 <b>Yards</b>	-2 TD 1 0 3 Y/ 6 (( () () () () () () () () ()	0 Long 19 9 AC 3 3 0 0 0 0 0 0 0 0 0 0 0 0 0 0 0 0 0	0 <b>J</b> 1 0 0 <b>In20</b> 0 <b>L</b>	-2.0 Sack 0 19 9 0 0 TB 0 0
Riley Leonard Receiving Jalon Calhoun Jarett Garner Eli Pancol Jontavis Robertson Punting Porter Wilson Punt Returns Kick Returns Tackles	2-6-0 TAR 2 1 1 No. 1 No. No.	4 No. 1 1 0 0 Yds 46	15         0           Yards         39           6         0           0         46.0           Yards         Yards	YAC       28       2       0       Long       46       TD	99 TD 0 0 0 1n20 0 L ks	0 Long 39 6 0 0 TB 0 .ong .ong	TEAM Passing Sam Hartman Michael Kern Receiving Taylor Morin Cameron Hite Christian Greene Jahmal Banks Punting Zach Murphy Punt Returns Kick Returns	1 <b>C-A-I</b> 1-1-0 1-4-0 <b>TAR</b> 1 1 <b>No.</b> 1 <b>No.</b> <b>No.</b> <b>No.</b>	0 Y No. 1 1 0 0 Yds 43	2 ds 1 9 <b>Yards</b> 19 9 0 0 0 <b>Avg</b> 43.0 <b>Yards</b> <b>Yards</b>	-2 TD 1 0 3 Y/ 6 (( () () () () () () () () ()	0 Long 19 9 AC 3 0 0 0 0 0 0 0 0 0 0 0 0 0 0 0 0 0 0	0 <b>J</b> 1 0 0 <b>In20</b> 0 <b>L</b>	-2.0 Sack 0 19 9 0 0 0 TB 0 0 0 0 0 0 0 0 0 0 0 0 0 0 0
Riley Leonard Receiving Jalon Calhoun Jarett Garner Eli Pancol Jontavis Robertson Punting Porter Wilson Punt Returns Kick Returns Tackles Da'Quan Johnson	2-6-0 TAR 2 1 1 No. 1 No. No. UA-A	4 No. 1 1 0 0 Yds 46	15         C           Yards         39           6         0           0         46.0           Yards         Yards           Yards         Total	<ul> <li>YAC</li> <li>28</li> <li>2</li> <li>0</li> <li>0</li> <li>Long</li> <li>46</li> <li>TD</li> <li>TD</li> <li>Sac</li> </ul>	TD           0           0           0           0           0           0           0           0           0           0           0           0           0           0           0           0           0           0           ks	0 Long 39 6 0 0 TB 0 cong cong TFL	TEAM Passing Sam Hartman Michael Kern Receiving Taylor Morin Cameron Hite Christian Greene Jahmal Banks Punting Zach Murphy Punt Returns Kick Returns Tackles	1 <b>C-A-I</b> 1-1-0 1-4-0 <b>TAR</b> 1 1 <b>No.</b> 1 <b>No.</b> <b>No.</b> <b>No.</b> <b>UA-A</b>	0 Y No. 1 1 0 0 Yds 43	2 9 <b>Yards</b> 19 9 0 0 0 <b>Avg</b> 43.0 <b>Yards</b> <b>Yards</b>	-2 TD 1 0 3 Y/ 6 (( () () () () () () () () ()	0 Long 19 9 AC 3 0 0 0 0 0 0 0 0 0 0 0 0 0 0 0 0 0 0	0 <b>J</b> 1 0 0 <b>In20</b> 0 <b>L</b>	-2.0 Sack 0 19 9 0 0 TB 0 0 0 0 0 0 0 TFL
Riley Leonard Receiving Jalon Calhoun Jarett Garner Eli Pancol Jontavis Robertson Punting Porter Wilson Punt Returns Kick Returns Tackles Da'Quan Johnson Colby Campbell	2-6-0 TAR 2 1 1 No. 1 No. UA-A 4-2	4 No. 1 1 0 0 Yds 46	Yards           39           6           0           46.0           Yards           Yards           Yards           Total           6	YAC           28           2           0           Long           46           TD           Sacl           0.0	TD           0	0 Long 39 6 0 0 TB 0 .ong .ong TFL 0.0	TEAM Passing Sam Hartman Michael Kern Receiving Taylor Morin Cameron Hite Christian Greene Jahmal Banks Punting Zach Murphy Punt Returns Kick Returns DJ Taylor	1 <b>C-A-I</b> 1-1-0 <b>TAR</b> 1 1 2 1 <b>No.</b> 1 <b>No.</b> <b>No.</b> <b>UA-A</b> 1-0	0 Y No. 1 1 0 0 Yds 43	2 9 9 19 9 0 0 0 43.0 Yards Yards Yards 1	-2 TD 1 0 3 Y/ 6 (( () () () () () () () () ()	0 Long 19 9 AC 3 0 0 0 0 0 0 0 0 0 0 0 0 0 0 0 0 0 0	0 <b>J</b> 1 0 0 <b>In20</b> 0 <b>L</b>	-2.0 Sack 0 0 19 9 0 0 0 TB 0 0 0 0 0 0 TFL 0.0
Riley Leonard Receiving Jalon Calhoun Jarett Garner Eli Pancol Jontavis Robertson Punting Porter Wilson Punt Returns Kick Returns Tackles Da'Quan Johnson Colby Campbell Michael Larbie	2-6-0 TAR 2 1 1 1 No. 1 No. 1 No. UA-A 4-2 1-1	4 No. 1 1 0 0 Yds 46	15         0           Yards         39           6         0           0         0           Avg         46.0           Yards         7ards           Yards         2	YAC       28       2       0       0       Long       46       TD       Sac       0.0       0.0	TD           0	0 Long 39 6 0 0 TB 0 .ong .ong TFL 0.0 0.0	TEAM Passing Sam Hartman Michael Kern Receiving Taylor Morin Cameron Hite Christian Greene Jahmal Banks Punting Zach Murphy Punt Returns Kick Returns DJ Taylor J.J. Roberts	1 <b>C-A-I</b> 1-1-0 <b>TAR</b> 1 1 2 1 <b>No.</b> 1 <b>No.</b> <b>UA-A</b> 1-0 1-0 1-0	0 Y No. 1 1 0 0 Yds 43	2 9 <b>Yards</b> 19 9 <b>Yards</b> 0 0 <b>Avg</b> 43.0 <b>Yards</b> <b>Yards</b> <b>Yards</b> <b>Total</b> 1 1 1	-2 TD 1 0 3 Y/ 6 (( () () () () () () () () ()	0 Long 19 9 AC 7 5 7 7 7 7 7 7 7 7 7 7 7 7 7 7 7 7 7	0 <b>J</b> 1 0 0 <b>In20</b> 0 <b>L</b>	-2.0 Sack 0 19 9 0 0 0 TB 0 0 0 0 0 0 0 0 0 0 0 0 0
Riley Leonard Receiving Jalon Calhoun Jarett Garner Eli Pancol Jontavis Robertson Punting Porter Wilson Punt Returns	2-6-0 TAR 2 1 1 No. 1 No. UA-A 4-2 1-1 2-0 1-1	4 No. 1 1 0 0 Yds 46	IS         O           Yards         39           39         6           0         0           Avg         46.0           Yards         Yards           Yards         6           2         2	YAC       28       2       0       Long       46       TD       Saci       0.0       0.0       0.0	TD           0	0 Long 39 6 0 0 <b>TB</b> 0 <b>cong</b> <b>cong</b> <b>tFL</b> 0.0 0.0 0.0	TEAM Passing Sam Hartman Michael Kern Receiving Taylor Morin Cameron Hite Christian Greene Jahmal Banks Punting Zach Murphy Punt Returns Kick Returns Tackles DJ Taylor J.J. Roberts Kevin Pointer	1 C-A-I 1-1-0 1-4-0 TAR 1 1 2 1 No. 1 No. 1 No. UA-A 1-0 1-0 1-0 1-0 1-0 1-0	0 Y No. 1 1 0 0 Yds 43	2 9 <b>Yards</b> 19 9 <b>Yards</b> 0 0 <b>Avg</b> 43.0 <b>Yards</b> <b>Yards</b> <b>Total</b> 1 1 1 1	-2 TD 1 0 3 Y/ 6 (( () () () () () () () () ()	0 Long 19 9 AC 7 D 7 D 5 acks 0.0 0.0 0.0 0.0	0 <b>J</b> 1 0 0 <b>In20</b> 0 <b>L</b>	-2.0 Sack 0 0 19 9 0 0 0 0 0 0 0 0 0 0 0 0 0 0 0

