Attendance: 13042

SCORE BY QUARTERS

Team	1st	2nd	3rd	4th	Total
Wyoming	0	7	7	7	21
San Jose St.	0	17	10	0	27

SCORING SUMMARY

Qtr	Time	Scoring Play	V-H
2nd	11:10	SJS - #16 N.Nash 1 yd rush (#39 M.Mercurio kick), 7-74, 03:50	0-7
2nd	08:28	SJS - #39 M.Mercurio 36 yd FG, 6-17, 02:02	0-10
2nd	05:18	WYO - #5 I.Neyor 54 yd pass from #15 L.Williams (#46 J.Hoyland kick), 7-65, 03:10	7-10
2nd	01:54	SJS - #32 K.Robinson 9 yd rush (#39 M.Mercurio kick), 7-81, 03:18	7-17
3rd	08:29	SJS - #39 M.Mercurio 44 yd FG, 8-56, 02:53	7-20
3rd	07:11	WYO - #8 T.Swen 3 yd rush (#46 J.Hoyland kick), 3-75, 01:18	14-20
3rd	02:59	SJS - #7 C.Ross 44 yd pass from #16 N.Nash (#39 M.Mercurio kick), 9-77, 04:07	14-27
4th	02:48	WYO - #5 I.Neyor 12 yd pass from #15 L.Williams (#46 J.Hoyland kick), 4-49, 01:15	21-27

TIME DETAILS

Kickoff time: 01:05 PM End of Game: 04:06 PM Total elapsed: 03:00

OFFICIALS

Referee: Cal McNeill Umpire: David Williams Linesman: George Shoup Line judge: Steve Hoslett Back judge: Alvin Moore Field judge: Brian Wirfel Side judge: Tom Bessant Center judge: Charlie Hurd Replay Official: Bruce Bayne

WEATHER

Weather: Sunny 70 F Wind: South West 2 mph



FULL GAME	WYO	SJS
FIRST DOWNS	18	17
Rushing	13	10
Passing	5	7
Penalty	0	0
NET YARDS RUSHING	271	238
Rushing Attempts	50	37
Average Per Rush	5.4	6.4
Rushing Touchdowns	1	2
Yards Gained Rushing	298	249
Yards Lost Rushing	27	11
NET YARDS PASSING	129	150
Completions-Attempts-Int	12-22-2	11-22-0
Average Per Attempt	5.9	6.8
Average Per Completion	10.8	13.6
Passing Touchdowns	2	1
TOTAL OFFENSE YARDS	400	388
Total offense plays	72	59
Average Gain Per Play	5.6	6.6
Fumbles: Number-Lost	5.6 0-0	0-0
-umbles: Number-Lost Penalties: Number-Yards	0-0	0-0 4-27
PUNTS-YARDS		
	4-195	6-277
Average Yards Per Punt	48.8	46.2
Net Yards Per Punt	42.8	43.2
Inside 20	1	3
50+ Yards	3	2
Touchbacks	0	1
Fair catch	1	2
KICKOFF-YARDS	4-231	6-324
Average Yards Per Kickoff	57.8	54.0
Net Yards Per Kickoff	43.5	39.2
Touchbacks	1	4
Fair Catch Yards	0	0
Punt returns: Number-Yards-TD	12-0	2-24-0
Average Per Return	-2.0	12.0
Kickoff returns: Number-Yds-TD	1-19-0	3-32-0
Average Per Return	19.0	10.7
nterceptions: Number-Yds-TD	0-0-0	2-0-0
Fumble Returns: Number-Yds-TD	0-0-0	0-0-0
Miscellaneous Yards	0	0
Possession Time	32:14	27:46
1st Quarter	09:19	05:41
2nd Quarter	05:00	10:00
3rd Quarter	07:55	07:05
4th Quarter	10:00	05:00
Third-Down Conversions	6-15	3-11
Fourth-Down Conversions	2-5	0-0
Red-Zone Scores-Chances	2-3	3-4
Touchdowns	2-3	2-4
Field goals	0-3	1-4
Sacks By: Number-Yards	0-0	3-17
PAT Kicks	3-3	3-3
Field Goals	0-0	2-2
Points off Turnover	0	6



FULL GAME

WYOMING

RUSHING		I	No.	Gain	L	Loss	Ne	et	TD	L	g	Avg
Xazavian Valladay			22	175		3	17	′2	0	6	7	7.8
Titus Swen			9	47		2	4	5	1	2	3	5.0
Levi Williams			17	57		22	3	5	0	1	5	2.1
Dawaiian McNeely			1	11		0	1	1	0	1	1	11.0
Isaiah Neyor			1	8		0	8	3	0	8	3	8.0
	Total	s:	50	298		27	27	'1	1	6	7	5.4
PASSING			C-	A-I		Yds	T	D	Lo	ng	5	Sack
Levi Williams			12-	22-2		129	2	2	5	54		3
	Tota	als:	12-	22-2		129	2	2	5	54		3
RECEIVING			TAF	R No	١.	Yard	s	YA	C	TD	ı	ong
Isaiah Neyor			9	3		72		1	2	2		54
Xazavian Valladay			3	3		24		2	0	0		16
Treyton Welch			2	2		10		()	0		5
Joshua Cobbs			2	2		9		()	0		6
Ayden Eberhardt			2	1		12		7	7	0		12
Parker Christensen			3	1		2		1	1	0		2
	Tota	als:	21	12	2	129)	4	0	2		54
PUNTING			No.	Yd	s	Avg	İ	Loi	ng	In2	0	TB
Ralph Fawaz			4	19	5	48.8	3	5	5	1		0
	Tota	als:	4	19	5	48.8	3	5	5	1		0
RETURNS	Pu		ıt		ł	Kicko	ff		İ	nte	rce	pt
	No	Yds	s Lg	j N	0	Yds	L	g	No	Υ	ds	Lg
Ayden Eberhardt	ardt 1		0	0)	0	(О	0		0	0
Titus Swen	Swen 0		0	1		19		9	0		0	0
Totals:	1	-2	0	1		19	1	9	0		0	0

FIELD GOALS	Qtr	Time	Dist	Result

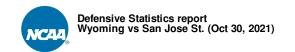
KICKOFFS	No.	Yard	s .	Avg	ТВ	ОВ
John Hoyland	4	231		57.8	1	0
ALL-PURPOSE	Rush	Rcv	KR	PR	IR	Total
Xazavian Valladay	172	24	0	0	0	196
Isaiah Neyor	8	72	0	0	0	80
Titus Swen	45	0	19	0	0	64
Levi Williams	35	0	0	0	0	35

FUMBLES Wyoming - None San Jose St. - None

SAN JOSE ST.

RUSHING			No	o. G	air	ı l	Loss	N	et	TD) L	g	Avg
Nick Nash			1	1	112		0	1	12	1	4	8	10.2
Tyler Nevens			1	5	76		5	7	'1	0	1	8	4.7
Kairee Robinson			5	5	54		2	5	2	1	3	7	10.4
Shamar Garrett			2	2	7		0	•	7	0		5	3.5
TEAM			4	ı	0		4	-	4	0	()	-1.0
	Total	s:	3	7 2	249		11	2	38	2	4	8	6.4
PASSING				C-A	۱-۱		Yds	T	D	Lo	ong		Sack
Nick Nash				11-2	2-0		150		1		44		0
	Tot	als	:	11-2	2-0	1	150		1		44		0
RECEIVING			1	TAR	N	ο.	Yard	ls	Y	/C	TD		Long
Derrick Deese, Jr.				10	ţ	5	81		1	6	0		23
Charles Ross				2	2	2	57		(9	1		44
Isaiah Hamilton				4	2	2	12		1	2	0		10
Shamar Garrett				2		1	1		6	3	0		1
Kairee Robinson				3		1	-1		()	44 44 C TD 0 0 0 0 0 1 g In2 3 3 Intel No Y 0 1 1 2		0
Isaiah Holiness				1	()	0		()	0		0
	Tot	als	:	22	1	1	150)	4	3	1		44
PUNTING			I	No.	Y	sb	Avg	١	Lo	ng	ln2	20	ТВ
Will Hart				6	27	77	46.2	2	6	2	3		1
	Tot	als	:	6	27	77	46.2	2	6	2	3		1
RETURNS		Pu	-			ı	Kicko	ff					•
	No	Yo	_	Lg	N	lo	Yds	L	-g	No	Y	ds	Lg
Shamar Garrett	2	2	4	22		3	32	-	14	_		0	0
Tysyn Parker	0	()	0		0	0		0			0	0
Jay Lenard	0	()	0	4	0	0		0	_		0	0
Totals:	2	2	4	22	:	3	32	-	14	_	- 1	0	0
FIELD GOALS				Qtr			ime		Di	••			sult
Matt Mercurio				2nd		-	8:28		3				OD
Matt Mercurio				3rd			8:29		4	•		ЭC	OD
KICKOFFS				No.		-	rds	_	٩vg		ТВ		ОВ
Taren Schive				6		-	24		54.0		4		1
ALL-PURPOSE			!	Rusl	_	Rc		R	P	R	IR		Total
Nick Nash				112		0			C		0		112
Derrick Deese, Jr.				0		81			C		0		81
Tyler Nevens				71		0			C		0		71
Shamar Garrett				7		1	3	2	2	4	0		64





FULL GAME **WYOMING**

#	Name	Solo	Ast	Total	Sacks-Yds	TFL-Yds	FF	FR-Yds	Int-Yds	BrUp	Blks	QBH
48	Chad Muma	5	5	10	0.0-0	2.0-3	0	0-0	0-0	0	0	0
94	Cole Godbout	5	3	8	0.0-0	1.0-2	0	0-0	0-0	0	0	1
8	Rome Weber	4	1	5	0.0-0	0.0-0	0	0-0	0-0	0	0	0
42	Isaac White	3	1	4	0.0-0	0.0-0	0	0-0	0-0	0	0	0
96	Jordan Bertagnole	1	3	4	0.0-0	0.5-1	0	0-0	0-0	0	0	0
51	Solomon Byrd	3	0	3	0.0-0	0.0-0	0	0-0	0-0	0	0	0
21	C.J. Coldon	2	1	3	0.0-0	0.0-0	0	0-0	0-0	0	0	0
88	Garrett Crall	1	2	3	0.0-0	1.5-2	0	0-0	0-0	0	0	0
28	Easton Gibbs	1	2	3	0.0-0	0.0-0	0	0-0	0-0	0	0	0
20	Azizi Hearn	2	0	2	0.0-0	0.0-0	0	0-0	0-0	0	0	0
18	Keyon Blankenbaker	1	1	2	0.0-0	0.0-0	0	0-0	0-0	0	0	0
95	Caleb Robinson	1	1	2	0.0-0	0.0-0	0	0-0	0-0	0	0	0
54	Sabastian Harsh	1	1	2	0.0-0	0.0-0	0	0-0	0-0	0	0	0
31	Wyett Ekeler	1	0	1	0.0-0	0.0-0	0	0-0	0-0	0	0	0
26	Braden Smith	1	0	1	0.0-0	0.0-0	0	0-0	0-0	0	0	0
52	Jack Boyer	0	1	1	0.0-0	0.0-0	0	0-0	0-0	0	0	0
60	Marco Machado	0	1	1	0.0-0	0.0-0	0	0-0	0-0	0	0	0
29	Caleb Cooley	0	1	1	0.0-0	0.0-0	0	0-0	0-0	0	0	0
6	Keonte Glinton	0	1	1	0.0-0	0.0-0	0	0-0	0-0	1	0	0
93	DeVonne Harris	0	1	1	0.0-0	0.0-0	0	0-0	0-0	0	0	0
	Totals	32	26	58	0.0-0	5.0-8	0	0-0	0-0	1	0	1

SAN JOSE ST.

#	Name		Solo	Ast	Total	Sacks-Yds	TFL-Yds	FF	FR-Yds	Int-Yds	BrUp	Blks	QBH
45	Kyle Harmon		9	4	13	0.0-0	1.0-2	0	0-0	0-0	0	0	1
92	Cade Hall		4	3	7	2.0-15	2.5-16	0	0-0	0-0	0	0	0
42	Viliami Fehoko		4	3	7	1.0-2	1.5-3	0	0-0	0-0	1	0	1
78	Soane Toia		4	2	6	0.0-0	0.0-0	0	0-0	0-0	0	0	0
8	Alii Matau		4	2	6	0.0-0	0.0-0	0	0-0	0-0	0	0	0
22	Tre Jenkins		3	3	6	0.0-0	0.0-0	0	0-0	0-0	0	0	0
0	Tysyn Parker		4	1	5	0.0-0	1.0-1	0	0-0	1-0	0	0	0
23	Nehemiah Shelton		4	1	5	0.0-0	0.0-0	0	0-0	0-0	1	0	0
27	Jay Lenard		3	2	5	0.0-0	0.0-0	0	0-0	1-0	0	0	0
16	Rico Tolefree		2	0	2	0.0-0	1.0-2	0	0-0	0-0	0	0	0
5	Bobby Brown, II		2	0	2	0.0-0	0.0-0	0	0-0	0-0	0	0	0
44	Jordan Cobbs		1	1	2	0.0-0	0.0-0	0	0-0	0-0	0	0	0
63	Tre Smith		1	1	2	0.0-0	0.0-0	0	0-0	0-0	0	0	0
9	Matthew Tago		1	1	2	0.0-0	1.0-3	0	0-0	0-0	0	0	0
7	Malik Welch		1	0	1	0.0-0	0.0-0	0	0-0	0-0	0	0	0
41	Hadari Darden		1	0	1	0.0-0	0.0-0	0	0-0	0-0	0	0	0
4	Noah Wright		0	0	0	0.0-0	0.0-0	0	0-0	0-0	0	0	1
	To	otals	48	24	72	3.0-17	8.0-27	0	0-0	2-0	2	0	3



WYOMING

		Drive Started				Drive E	nded	Consumed		
Team	Qtr	Spot	Time	Obtained	Spot	Time	How lost	PI - Yds	TOP	
WYO	1st	WYO12	12:39	Punt	WYO44	08:18	Punt	9 - 32	04:21	
WYO		WYO12	06:45	Punt	WYO31	03:36	Punt	6 - 19	03:09	
WYO		WYO20	01:49	Punt	WYO26	00:00	Punt	3 - 6	01:49	
WYO	2nd	WYO25	11:10	Kickoff	WYO30	10:30	Interception	2 - 5	00:40	
WYO		WYO35	08:28	Kickoff	SJS00	05:18	*TOUCHDOWN	7 - 65	03:10	
WYO		WYO25	01:54	Kickoff	WYO31	00:44	Punt	3 - 13	01:10	
WYO	3rd	WYO25	15:00	Kickoff	SJS44	11:22	Interception	7 - 31	03:38	
WYO		WYO25	08:29	Kickoff	SJS00	07:11	*TOUCHDOWN	3 - 75	01:18	
WYO		WYO20	02:52	Kickoff	SJS37	14:14	Downs	9 - 43	03:38	
WYO	4th	WYO01	12:41	Punt	SJS15	05:42	Downs	15 - 84	06:59	
WYO		SJS49	04:03	Punt	SJS00	02:48	*TOUCHDOWN	4 - 49	01:15	
WYO		WYO25	01:50	Punt	WYO10	00:50	Downs	415	01:00	

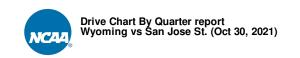
Wyoming	Q1	Q2	Q3	Q4	H1	H2	Total
Time of possession	09:19	05:00	07:55	10:00	14:19	17:55	32:14
3rd down conversions	3-6	1-3	2-3	0-3	4-9	2-6	6-15
Average field position	WYO15	WYO28	WYO23	WYO26	WYO22	WYO25	WYO23
4th down conversions	0-0	1-1	0-1	1-3	1-1	1-4	2-5

SAN JOSE ST.

			Drive Star	ted	1	Drive E	inded	Consu	med
Team	Qtr	Spot	Time	Obtained	Spot	Time	How lost	PI - Yds	TOP
SJS	1st	SJS19	14:54	Kickoff	SJS40	12:39	Punt	4 - 21	02:15
SJS		SJS27	08:18	Punt	SJS36	06:45	Punt	3 - 9	01:33
SJS		SJS30	03:36	Punt	SJS38	01:49	Punt	3 - 8	01:47
SJS	2nd	SJS26	15:00	Kickoff	WYO00	11:10	*TOUCHDOWN	7 - 74	03:50
SJS		WYO36	10:30	Interception	WYO19	08:28	*FIELD GOAL	6 - 17	02:02
SJS		SJS19	05:12	Kickoff	WYO00	01:54	*TOUCHDOWN	7 - 81	03:18
SJS		SJS07	00:44	Punt	SJS05	00:00	End of half	22	00:44
SJS	3rd	SJS17	11:22	Interception	WYO27	08:29	*FIELD GOAL	8 - 56	02:53
SJS		SJS23	07:06	Kickoff	WYO00	02:59	*TOUCHDOWN	9 - 77	04:07
SJS	4th	SJS37	14:14	Downs	WYO42	12:41	Punt	4 - 21	01:33
SJS		SJS15	05:42	Downs	SJS17	04:03	Punt	3 - 2	01:39
SJS		SJS25	02:48	Kickoff	SJS31	01:50	Punt	3 - 6	00:58
SJS		WYO10	00:50	Downs	WYO12	00:00	End of half	22	00:50

San Jose St.	Q1	Q2	Q3	Q4	H1	H2	Total
Time of possession	05:41	10:00	07:05	05:00	15:41	12:05	27:46
3rd down conversions	0-3	1-2	2-3	0-3	1-5	2-6	3-11
Average field position	SJS25	SJS29	SJS20	SJS42	SJS27	SJS35	SJS31
4th down conversions	0-0	0-0	0-0	0-0	0-0	0-0	0-0





			Drive Star	ted		Drive E	nded	Consumed		
Team	Qtr	Spot	Time	Obtained	Spot	Time	How lost	PI - Yds	TOP	
SJS	1st	SJS19	14:54	Kickoff	SJS40	12:39	Punt	4 - 21	02:15	
WYO		WYO12	12:39	Punt	WYO44	08:18	Punt	9 - 32	04:21	
SJS		SJS27	08:18	Punt	SJS36	06:45	Punt	3 - 9	01:33	
WYO		WYO12	06:45	Punt	WYO31	03:36	Punt	6 - 19	03:09	
SJS		SJS30	03:36	Punt	SJS38	01:49	Punt	3 - 8	01:47	
WYO		WYO20	01:49	Punt	WYO26	00:00	Punt	3 - 6	01:49	
SJS	2nd	SJS26	15:00	Kickoff	WYO00	11:10	*TOUCHDOWN	7 - 74	03:50	
WYO		WYO25	11:10	Kickoff	WYO30	10:30	Interception	2 - 5	00:40	
SJS		WYO36	10:30	Interception	WYO19	08:28	*FIELD GOAL	6 - 17	02:02	
WYO		WYO35	08:28	Kickoff	SJS00	05:18	*TOUCHDOWN	7 - 65	03:10	
SJS		SJS19	05:12	Kickoff	WYO00	01:54	*TOUCHDOWN	7 - 81	03:18	
WYO		WYO25	01:54	Kickoff	WYO31	00:44	Punt	3 - 13	01:10	
SJS		SJS07	00:44	Punt	SJS05	00:00	End of half	22	00:44	
WYO	3rd	WYO25	15:00	Kickoff	SJS44	11:22	Interception	7 - 31	03:38	
SJS		SJS17	11:22	Interception	WYO27	08:29	*FIELD GOAL	8 - 56	02:53	
WYO		WYO25	08:29	Kickoff	SJS00	07:11	*TOUCHDOWN	3 - 75	01:18	
SJS		SJS23	07:06	Kickoff	WYO00	02:59	*TOUCHDOWN	9 - 77	04:07	
WYO		WYO20	02:52	Kickoff	SJS37	14:14	Downs	9 - 43	03:38	
SJS	4th	SJS37	14:14	Downs	WYO42	12:41	Punt	4 - 21	01:33	
WYO		WYO01	12:41	Punt	SJS15	05:42	Downs	15 - 84	06:59	
SJS		SJS15	05:42	Downs	SJS17	04:03	Punt	3 - 2	01:39	
WYO		SJS49	04:03	Punt	SJS00	02:48	*TOUCHDOWN	4 - 49	01:15	
SJS		SJS25	02:48	Kickoff	SJS31	01:50	Punt	3 - 6	00:58	
WYO		WYO25	01:50	Punt	WYO10	00:50	Downs	415	01:00	
SJS		WYO10	00:50	Downs	WYO12	00:00	End of half	22	00:50	



WYOMING

SAN JOSE ST.

Pos	##	OFFENSE	Pos	##	OFFENSE
WR	5	Neyor, Isaiah	WR	9	Hamilton, Isaiah
RB	6	Valladay, Xazavian	WR	13	Braddock, Jermaine
QB	15	Williams, Levi	TE	15	Mazotti, Dominick
WR	18	Cobbs, Joshua	QB	16	Nash, Nick
OG	69	Abojei, Eric	RB	23	Nevens, Tyler
OC	73	Cryder, Keegan	OL	54	Navarro, Jaime
OT	75	Crum, Frank	OL	55	Snyder, Jack
OT	78	Velazquez, Alonzo	OL	56	Hoppe, Kyle
OG	79	Harris, Logan	OL	57	Robbins, Trevor
TE	80	Christensen, Parker	OL	70	Stevens, Tyler
TE	81	Welch, Treyton	TE	87	Deese, Jr., Derrick
Pos	##	DEFENSE	Pos	##	DEFENSE
Pos	## 5	DEFENSE Gandy, Esaias	Pos DB	## 5	DEFENSE Brown, II, Bobby
					-
S	5	Gandy, Esaias	DB	5	Brown, II, Bobby
S S	5 8	Gandy, Esaias Weber, Rome	DB LB	5 8	Brown, II, Bobby Matau, Alii
S S DB	5 8 18	Gandy, Esaias Weber, Rome Blankenbaker, Keyon	DB LB DB	5 8 22	Brown, II, Bobby Matau, Alii Jenkins, Tre
S S DB CB	5 8 18 20	Gandy, Esaias Weber, Rome Blankenbaker, Keyon Hearn, Azizi	DB LB DB	5 8 22 23	Brown, II, Bobby Matau, Alii Jenkins, Tre Shelton, Nehemiah
S S DB CB	5 8 18 20 21	Gandy, Esaias Weber, Rome Blankenbaker, Keyon Heam, Azizi Coldon, C.J.	DB LB DB DB DB	5 8 22 23 27	Brown, II, Bobby Matau, Alii Jenkins, Tre Shelton, Nehemiah Lenard, Jay
S S DB CB CB LB	5 8 18 20 21 28	Gandy, Esaias Weber, Rome Blankenbaker, Keyon Hearn, Azizi Coldon, C.J. Gibbs, Easton	DB LB DB DB DB DC	5 8 22 23 27 42	Brown, II, Bobby Matau, Alii Jenkins, Tre Shelton, Nehemiah Lenard, Jay Fehoko, Viliami
S S DB CB CB LB	5 8 18 20 21 28 48	Gandy, Esaias Weber, Rome Blankenbaker, Keyon Hearn, Azizi Coldon, C.J. Gibbs, Easton Muma, Chad	DB LB DB DB DB DL LB	5 8 22 23 27 42 44	Brown, II, Bobby Matau, Alii Jenkins, Tre Shelton, Nehemiah Lenard, Jay Fehoko, Viliami Cobbs, Jordan
S S DB CB CB LB LB DE	5 8 18 20 21 28 48 51	Gandy, Esaias Weber, Rome Blankenbaker, Keyon Hearn, Azizi Coldon, C.J. Gibbs, Easton Muma, Chad Byrd, Solomon	DB LB DB DB DB LLB LB	5 8 22 23 27 42 44 45	Brown, II, Bobby Matau, Alii Jenkins, Tre Shelton, Nehemiah Lenard, Jay Fehoko, Viliami Cobbs, Jordan Harmon, Kyle

Wyoming

2-Murray, Cameron, 6-Glinton, Keonte, 7-Smith, Trey, 8-Swen, Titus, 9-Brown, Alex, 12-Stone, Cameron, 19-Eberhardt, Ayden, 20-Marquez, Ryan, 21-Hollingsworth, Jeremy, 25-Harrington, Blake, 26-Smith, Braden, 27-Fawaz, Ralph, 29-Posas, Matt, 29-Cooley, Caleb, 30-McNeely, Dawaiian, 30-Coors, Buck, 31-Ekeler, Wyett, 36-Driskill, Caleb, 42-White, Isaac, 43-Suiaunoa, Shae, 44-Jones, Victor, 46-Hoyland, John, 49-Liufau, Teagan, 52-Boyer, Jack, 53-Shay, Connor, 54-Harsh, Sabastian, 58-Bible, Latrell, 60-Machado, Marco, 62-Stofer, Rudy, 65-Watts, Zach, 82-Marcotte, Jackson, 83-Pelissier, Will, 86-Miles, Nick, 88-O'Brien, Colin, 91-Pate, Jaylen, 93-Harris, DeVonne, 95-Robinson, Caleb

San Jose St.

0-Parker, Tysyn, 1-Nixon, Ryan, 1-Holiness, Isaiah, 2-Leonard, Dion, 4-Wright, Noah, 7-Welch, Malik, 7-Ross, Charles, 9-Tago, Matthew, 12-Johnson, Taariq, 16-Tolefree, Rico, 21-Greer, Mikale, 24-Garrett, Shamar, 25-Bostic III, Charlie, 32-Robinson, Kairee, 33-Manigo, Brendan, 39-Mercurio, Matt, 40-Togia, Isa'ako, 41-Darden, Hadari, 43-Jenkins, Andrew, 46-Webb, Christian, 48-Gomez, Josh, 49-Schive, Taren, 51-Gonneville, Andrew, 63-Smith, Tre, 66-Barrett, Lamar, 71-Ostrom, Tyler, 72-Newman, Jelani, 73-Weiss, John, 74-Pardue, Anthony, 77-Breslin, Scott, 80-Miller, Malikhi, 85-Canaan, Jackson, 91-Ane, E.J., 99-Hart, Will



Date: Oct 30, 2021 Site: San Jose, California

Stadium: CEFCU Stadium - Home of the Spartans Attendance: 13042

P1

P1

R2

R3

1st Quarter

Wyoming wins toss and defers; SJS will receive; WYO will defend South end-zone.

#46 J.Hoyland kickoff 59 yards to the SJS06 #24 S.Garrett return 13 yards to the SJS19 (#42 I.White).

San Jose St. drive starts at 14:54

1-10 SJS19 #16 N.Nash pass complete to #87 D.Deese, Jr. for 23 yards to the SJS42 (#8 R.Weber), 1ST DOWN.

1-10 SJS42 (14:28) #23 T.Nevens rush for 2 yards loss to the SJS40 (#88 G.Crall).

2-12 SJS40 (14:00) PENALTY SJS False Start (#15 D.Mazotti) 5 yards from SJS40 to SJS35. NO PLAY.

2-17 SJS35 (13:51) #16 N.Nash pass complete to #9 I.Hamilton for 2 yards to the SJS37 (#18 K.Blankenbaker; #48 C.Muma) PENALTY SJS Illegal Formation declined.

3-15 SJS37 #16 N.Nash rush for 3 yards gain to the SJS40 (#51 S.Byrd).

4-12 SJS40 #99 W.Hart punt 48 yards to the WYO12 fair calch by #19 A.Eberhardt at WYO12.

4 plays, 21 yards, 02:15

Wyoming drive starts at 12:39

1-10 WYO12 #15 L.Williams pass incomplete to #80 P.Christensen.

2-10 WYO12 (12:34) #15 L.Williams rush for 5 yards gain to the WYO17 (#45 K.Harmon).

3-5 WYO17 (12:10) #15 L.Williams pass complete to #81 T.Welch for 5 yards to the WYO22 (#0 T.Parker), 1ST DOWN.

1-10 WYO22 (11:35) #6 X.Valladay rush for 4 yards gain to the WYO26 (#92 C.Hall).

2-6 WYO26 (11:03) #6 X.Valladay rush for 3 yards gain to the WYO29 (#92 C.Hall; #44 J.Cobbs).

3-3 WYO29 (10:30) #6 X.Valladay rush for 8 yards gain to the WYO37 (#22 T.Jenkins; #27 J.Lenard), 1ST DOWN.

1-10 WYO37 (09:55) #15 L.Williams pass incomplete to #5 I.Neyor.

2-10 WYO37 (09:43) #8 T.Swen rush for 2 yards gain to the WYO39 (#45 K.Harmon).

3-8 WYO39 (09:13) #15 L.Williams pass complete to #6 X.Valladay for 5 yards to the WYO44 (#45 K.Harmon).

4-3 WYO44 (08:40) #27 R.Fawaz punt 51 yards to the SJS05 #24 S.Garrett return 22 yards to the SJS27 (#52 J.Boyer; #60 M.Machado), out of bounds.

9 plays, 32 yards, 04:21

San Jose St. drive starts at 08:18

1-10 SJS27 (08:18) #16 N.Nash pass incomplete to #32 K.Robinson.

2-10 SJS27 (08:15) #16 N.Nash rush for 0 yards to the SJS27 (#8 R.Weber).

3-10 SJS27 (07:50) #16 N.Nash pass complete to #87 D.Deese, Jr. for 9 yards to the SJS36 (#18 K.Blankenbaker).

4-1 SJS36 #99 W.Hart punt 52 yards to the WYO12.

3 plays, 9 yards, 01:33

Wyoming drive starts at 06:45

1-10 WYO12 (06:45) #8 T.Swen rush for 8 yards gain to the WYO20 (#78 S.Toia).

2-2 WYO20 (06:18) #8 T.Swen rush for 1 yard gain to the WYO21 (#92 C.Hall).

3-1 WYO21 (05:44) #8 T.Swen rush for 3 yards gain to the WYO24 (#8 A.Matáu), 1ST DOWN.

1-10 WYO24 (05:10) #15 L.Williams pass incomplete to #5 I.Neyor.

2-10 WYO24 (04:54) #6 X.Valladay rush for 6 yards gain to the WYO30 (#16 R.Tolefree).

3-4 WYO30 (04:30) #15 L.Williams rush for 1 yard gain to the WYO31 (#0 T.Parker).

4-3 WYO31 (03:50) #27 R.Fawaz punt 39 yards to the SJS30 fair catch by #24 S.Garrett at SJS30.

6 plays, 19 yards, 03:09

San Jose St. drive starts at 03:36

1-10 SJS30 (03:36) #23 T.Nevens rush for 4 yards gain to the SJS34 (#95 C.Robinson; #8 R.Weber).

2-6 SJS34 (03:10) #24 S.Garrett rush for 5 yards gain to the SJS39 (#28 E.Gibbs).

3-1 SJS39 (02:35) #16 N.Nash pass complete to #32 K.Robinson for 1 yard loss to the SJS38 (#48 C.Muma).

4-2 SJS38 (01:55) #99 W.Hart punt 62 yards to the WYO00, Touchback.

3 plays, 8 yards, 01:47

Wyoming drive starts at 01:49

1-10 WYO20 #6 X.Valladay rush for 1 yard loss to the WYO19 (#0 T.Parker).

2-11 WYO19 (01:20) #6 X.Valladay rush for 2 yards gain to the WYO21 (#0 T.Parker; #63 T.Smith).

3-9 WYO21 (00:44) #15 L.Williams rush for 5 yards gain to the WYO26 (#45 K.Harmon), out of bounds. The previous play is under review. The ruling on the field stands.

4-4 WYO26 (00:11) #27 R.Fawaz punt 50 yards to the SJS24 #24 S.Garrett return 2 yards to the SJS26 (#31 W.Ekeler).

3 plays, 6 yards, 01:49

		Time		1st D	owns		Conve	ersions			
Summary	Score	Poss	R	Р	Χ	Т	3rd	4td	Rushing	Passing	Penalties
Wyoming	0	09:19	2	1	0	3	3-6	0-0	13-47	2-5-0-10	0-0
San Jose St.	0	05:41	0	1	0	1	0-3	0-0	5-10	4-5-0-33	1-5





Qtr Time Scoring Play

Date: Oct 30, 2021 Site: San Jose, California Stadium: CEFCU Stadium - Home of the Spartans Attendance: 13042

V-H

FIRST QUARTER									WYO				SJS		
Score									0				0		
FIRST DOWNS									3				1		
RUSHES-YARDS (NET	Γ)								13-47				5-10		
PASSING YDS (NET)									10				33		
Passes Cmp-Att-Int									2-5-0				4-5-0		
TOTAL OFFENSE PLA	AYS-YAF	RDS							18-57				10-43	1	
Fumble Returns-Yards									0-0				0-0		
Punt Returns-Yards									0-0				2-24		
Kickoff Returns-Yards									0-0				1-13		
Interception Returns-Ya	ards								0-0				0-0		
Punts (Number-Avg)									3-46.7				3-54.0)	
Fumbles-Lost									0-0				0-0		
Penalties-Yards									0-0				1-5		
Possession Time									09:19				05:41		
Third-Down Conversion	IS								3 of 6				0 of 3	3	
Fourth-Down Conversion	ons								0 of 0				0 of 0)	
Red-Zone Scores-Chan	ices								0-0				0-0		
	V	WYON	/ING						SA	N JO	SE ST.				
Rushing	No.	Gain	Loss	Net	TD	Lg	Avg	Rushing	No.	Gain	Loss	Net	TD	Lg	Avg
Xazavian Valladay	6	23	1	22	0	8	3.7	Shamar Garrett	1	5	0	5	0	5	5.0
Titus Swen	4	14	0	14	0	8	3.5	Nick Nash	2	3	0	3	0	3	1.5
Levi Williams	3	11	0	11	0	5	3.7	Tyler Nevens	2	4	2	2	0	4	1.0
Passing	C-A-I	Υ	′ds T	ΓD	Long		Sack	Passing	C-A-I	Y	'ds T	D	Long	l	Sack
Levi Williams	2-5-0		10	_											0
Receiving	0		10	0	5		0	Nick Nash	4-5-0	;	33 (0	23		•
Treyton Welch	TAR	No.	Yards	-		ΤD	0 Long	Nick Nash Receiving	4-5-0 TAR	No.	33 Yards) Y <i>A</i>		TD	Long
Xazavian Valladay			-	Y		TD	-						C .	TD	
	TAR	No.	Yards	YA	C .		Long	Receiving	TAR	No.	Yards	YA	ı I		Long
Parker Christensen	TAR 1	No.	Yards	YA	AC .	0	Long 5	Receiving Derrick Deese, Jr.	TAR 2	No.	Yards 32	YA	AC -	0	Long 23
Parker Christensen Isaiah Neyor	TAR 1 1	No. 1	Yards 5 5	YA (AC .	0	Long 5 5	Receiving Derrick Deese, Jr. Isaiah Hamilton	TAR 2 1	No. 2	Yards 32 2	Y A	AC -	0	23 2
	1 1 1	No. 1 1 0	Yards 5 5 0	YA (AC .	0 0 0	Long 5 5 0	Receiving Derrick Deese, Jr. Isaiah Hamilton	TAR 2 1	No. 2	Yards 32 2	Y A	AC -	0	23 2
Isaiah Neyor	1 1 1 1 2	No. 1 1 0 0	Yards 5 5 0 0	Y# (2	AC	0 0 0 0	5 5 0 0	Receiving Derrick Deese, Jr. Isaiah Hamilton Kairee Robinson	TAR 2 1 2	No. 2 1 1	Yards 32 2 -1	Y#	AC -	0 0 0	23 2 0
Isaiah Neyor Punting	1 1 1 2 No.	No. 1 1 0 Vds	5 5 0 0 Avg	YA (AC	0 0 0 0 In20	5 5 0 0 TB	Receiving Derrick Deese, Jr. Isaiah Hamilton Kairee Robinson Punting	TAR 2 1 2 No.	No. 2 1 1 Yds	32 2 -1 Avg	YA 2 7 7 0 C	AC -	0 0 0 0 In20	23 2 0 TB
Isaiah Neyor Punting Ralph Fawaz	1 1 1 2 No. 3	No. 1 1 0 Vds	5 5 0 0 Avg 46.7	YA (AC	0 0 0 0 In20	5 5 0 0 TB	Receiving Derrick Deese, Jr. Isaiah Hamilton Kairee Robinson Punting Will Hart	TAR 2 1 2 No. 3	No. 2 1 1 Yds	32 2 -1 Avg 54.0	YA 2 7 7 0 C	AC -	0 0 0 0 In20	23 2 0 TB
Isaiah Neyor Punting Ralph Fawaz	1 1 1 2 No. 3	No. 1 1 0 Vds	5 5 0 0 Avg 46.7	Y/A ((2 (((((((((((((((((AC	0 0 0 0 In20 0	5 5 0 0 TB	Receiving Derrick Deese, Jr. Isaiah Hamilton Kairee Robinson Punting Will Hart Punt Returns	TAR 2 1 2 No. 3 No.	No. 2 1 1 Yds	Yards 32 2 -1 Avg 54.0 Yards	Y# 2 7 7 (C	AC -	0 0 0 In20 2	23 2 0 TB 1
Isaiah Neyor Punting Ralph Fawaz Punt Returns	1 1 1 2 No. 3 No.	No. 1 1 0 Vds	7 Yards 5	Y/A ((2 (((((((((((((((((AC) 2)) ing I	0 0 0 0 In20 0	5 5 0 0 TB 0	Receiving Derrick Deese, Jr. Isaiah Hamilton Kairee Robinson Punting Will Hart Punt Returns Shamar Garrett	TAR 2 1 2 No. 3 No. 2	No. 2 1 1 Yds	Yards 32 2 -1 Avg 54.0 Yards 24	Y# 2 7 7 (C	AC - 1	0 0 0 In20 2	23 2 0 TB 1 ong 22
Isaiah Neyor Punting Ralph Fawaz Punt Returns	1 1 1 2 No. 3 No.	No. 1 1 0 0 Yds 140	7 Yards 5	Y/A ((22) ((02) (12) (13) (14) (15) (15) (15) (16) (17) (17) (17) (17) (17) (17) (17) (17	AC) 2)) ing I	0 0 0 0 In20 0	5 5 0 0 TB 0	Receiving Derrick Deese, Jr. Isaiah Hamilton Kairee Robinson Punting Will Hart Punt Returns Shamar Garrett Kick Returns	TAR 2 1 2 No. 3 No. 2 No.	No. 2 1 1 Yds 162	32 2 -1 Avg 54.0 Yards 24 Yards	Y/A 2 2 7 7 () C Lor 62	AC TO TD	0 0 0 In20 2	23 2 0 TB 1 ong 22 ong
Isaiah Neyor Punting Ralph Fawaz Punt Returns Kick Returns	TAR 1 1 1 2 No. 3 No.	No. 1 1 0 0 Yds 140	7 Yards 5	Y/A ((22) ((02) (12) (13) (14) (15) (15) (15) (16) (17) (17) (17) (17) (17) (17) (17) (17	AC O O O O O TD	0 0 0 0 In20 0	Long 5 5 0 0 TB 0 .ong	Receiving Derrick Deese, Jr. Isaiah Hamilton Kairee Robinson Punting Will Hart Punt Returns Shamar Garrett Kick Returns Shamar Garrett	TAR 2 1 2 No. 3 No. 2 No. 1	No. 2 1 1 Yds 162	Yards 32 2 -1 Avg 54.0 Yards 24 Yards 13	Y/A 2 2 7 7 () C Lor 62	AC	0 0 0 In20 2	23 2 0 TB 1 .ong 22 .ong 13
Isaiah Neyor Punting Ralph Fawaz Punt Returns Kick Returns Tackles	TAR 1 1 1 2 No. 3 No.	No. 1 1 0 0 Yds 140	7 Yards 5	Y/A ((22) ((02) (12) (13) (14) (15) (15) (15) (16) (17) (17) (17) (17) (17) (17) (17) (17	AC) 2)) ng TD TD	0 0 0 0 In20 0	Long 5 5 0 0 TB 0 .ong TFL	Receiving Derrick Deese, Jr. Isaiah Hamilton Kairee Robinson Punting Will Hart Punt Returns Shamar Garrett Kick Returns Shamar Garrett Tackles	TAR 2 1 2 No. 3 No. 2 No. 1 UA-	No. 2 1 1 Yds 162	Yards 32 2 -1 Avg 54.0 Yards 24 Yards 13 Total	Y/A 2 2 7 7 () C Lor 62	AC i i i i i i i i i i i i i	0 0 0 In20 2	23 2 0 TB 1 ong 22 ong 13 TFL
Isaiah Neyor Punting Ralph Fawaz Punt Returns Kick Returns Tackles Rome Weber	TAR 1 1 1 2 No. 3 No. UA-A 2-1	No. 1 1 0 0 Yds 140	7 Yards 5	Y/A ((22) ((02) (12) (13) (14) (15) (15) (15) (16) (17) (17) (17) (17) (17) (17) (17) (17	AC) 2)) ng ITD Sacks 0.0	0 0 0 0 In20 0	Long 5 5 0 0 TB 0 .ong TFL 0.0	Receiving Derrick Deese, Jr. Isaiah Hamilton Kairee Robinson Punting Will Hart Punt Returns Shamar Garrett Kick Returns Shamar Garrett Tackles Kyle Harmon	TAR 2 1 2 No. 3 No. 2 No. 1 UA	No. 2 1 1 Yds 162	Yards 32 2 -1 Avg 54.0 Yards 24 Yards 13 Total 4	Y/A 2 2 7 7 () C Lor 62	AC i i i i i i i i i i i i i	0 0 0 In20 2	23 2 0 TB 1 .ong 22 .ong 13 TFL 0.0



Date: Oct 30, 2021 Site: San Jose, California

Stadium: CEFCU Stadium - Home of the Spartans

Attendance: 13042

R4

P5

R6

R7

R10

2nd Quarter

	Zilu Qualtei	
San Jose St. drive	e starts at 15:00	
1-10 SJS26 (15	:00) #16 N.Nash pass incomplete to #9 I.Hamilton.	
2-10 SJS26 (14	:57) #16 N.Nash pass complete to #24 S.Garrett for 1 yard to the SJS27 (#8 R.Weber).	
3-9 SJS27 (14	:26) #16 N.Nash pass complete to #87 D.Deese, Jr. for 10 yards to the SJS37, End Of Play, 1ST DOWN.	P2
1-10 SJS37 (14	:00) #16 N.Nash rush for 48 yards gain to the WYO15 (#26 B.Smith), out of bounds, 1ST DOWN.	R3
	:18) PENALTY SJS False Start (#24 S.Garrett) 5 yards from WYO15 to WYO20. NO PLAY.	
1-15 WYO20 (12	:59) #23 T.Nevens rush for 18 yards gain to the WYO02 (#21 C.Coldon), out of bounds, 1ST DOWN.	R4
1-G WYO02 (12	:12) #23 T.Nevens rush for 1 yard gain to the WYO01 (#94 C.Godbout).	
2-G WYO01 (11	:17) #16 N.Nash rush for 1 yard gain to the WYO00 TOUCHDOWN, clock 11:10.	
WYO03 #39	M.Mercurio kick attempt good.	
	Wyoming 0, San Jose St. 7.	
	7 plays, 74 yards, 03:50	

#49 T.Schive kickoff 65 yards to the WYO00, Touchback.

Wyoming drive starts at 11:10

- 1-10 WYO25 (11:10) #6 X.Valladay rush for 5 yards gain to the WYO30 (#8 A.Matau).
- WYO30 (10:47) #15 L.Williams pass intercepted by #0 T.Parker at WYO36 QB hurried by #42 V.Fehoko, End Of Play.

2 plays, 5 yards, 00:40 San Jose St. drive starts at 10:30

- 1-10 WYO36 (10:30) #23 T.Nevens rush for 0 yards to the WYO36 (#96 J.Bertagnole; #94 C.Godbout).
- P5 2-10 WYO36 (10:05) #16 N.Nash pass complete to #87 D.Deese, Jr. for 17 yards to the WYO19 (#48 C.Muma; #42 I.White), 1ST DOWN.
- 1-10 WYO19 (09:35) #16 N.Nash rush for 0 yards to the WYO19 (#96 J.Bertagnole), out of bounds.
- 2-10 WYO19 (08:59) #16 N.Nash pass incomplete to #9 I.Hamilton.
- 3-10 WYO19 (08:37) #16 N.Nash pass incomplete to #87 D.Deese, Jr..
- 4-10 WYO19 (08:33) #39 M.Mercurio field goal attempt from 36 yards GOOD, clock 08:28

Wyoming 0, San Jose St. 10.

6 plays, 17 yards, 02:02

#49 T.Schive kickoff 0 yards to the SJS35, out of bounds.

Wyoming drive starts at 08:28

- 1-10 WYO35 (08:28) #6 X.Valladay rush for 2 yards gain to the WYO37 (#78 S.Toia; #42 V.Fehoko).
- 2-8 WYO37 (08:03) #6 X.Valladay rush for 6 yards gain to the WYO43 (#78 S.Toia).
- WYO43 (07:28) #15 L.Williams rush for 1 yard gain to the WYO44 (#42 V.Fehoko; #23 N.Shelton). 3-2
- WYO44 (06:48) #6 X.Valladay rush for 4 yards gain to the WYO48 (#27 J.Lenard), 1ST DOWN. 4-1
- 1-10 WYO48 (06:23) #8 T.Swen rush for 2 yards loss to the WYO46 (#45 K.Harmon).
- WYO46 (05:47) #15 L.Williams pass incomplete to #5 I.Neyor. 2-12
- WYO46 3-12 (05:27) #15 L.Williams pass complete to #5 I.Neyor for 54 yards to the SJS00 TOUCHDOWN, clock 05:18, 1ST DOWN.
 - **SJS03** #46 J.Hoyland kick attempt good.

Wyoming 7, San Jose St. 10.

7 plays, 65 yards, 03:10

#46 J.Hoyland kickoff 60 yards to the SJS05 #24 S.Garrett return 14 yards to the SJS19 (#54 S.Harsh; #29 C.Cooley).

San Jose St. drive starts at 05:12

- 1-10 SJS19 (05:12) #16 N.Nash pass incomplete to #87 D.Deese, Jr..
- SJS19 (05:08) #23 T.Nevens rush for 12 yards gain to the SJS31 (#48 C.Muma; #6 K.Glinton), 1ST DOWN. 2-10
- (04:45) #23 T.Nevens rush for 18 yards gain to the SJS49 (#51 S.Byrd), 1ST DOWN. 1-10 SJS31
- 1-10 SJS49 (04:09) #16 N.Nash pass complete to #7 C.Ross for 13 yards to the WYO38 (#20 A.Hearn), 1ST DOWN. P8 R9
- (03:32) #16 N.Nash rush for 22 yards gain to the WYO16 (#8 R.Weber), 1ST DOWN. 1-10 WYO38 (02:45) Timeout by SJS.
- 1-10 WYO16 (02:45) #32 K.Robinson rush for 7 yards gain to the WYO09 (#95 C.Robinson).
- (02:11) #32 K.Robinson rush for 9 yards gain to the WYO00 TOUCHDOWN, clock 01:54, 1ST DOWN. WYO09 2-3
 - WYO03 #39 M.Mercurio kick attempt good.

Wyoming 7, San Jose St. 17.

7 plavs, 81 vards, 03:18

#49 T.Schive kickoff 65 yards to the WYO00, Touchback.

Wyoming drive starts at 01:54

- 1-10 WYO25 (01:54) #6 X.Valladay rush for 2 yards gain to the WYO27 (#42 V.Fehoko).
- WYO27 (01:30) #15 L.Williams rush for 2 yards loss to the WYO25 (#16 R.Tolefree).
 - (01:02) Timeout by SJS.
- 3-10 WYO25 (01:02) #15 L.Williams rush for 6 yards gain to the WYO31 (#45 K.Harmon), out of bounds.
- WYO31 (00:55) #27 R.Fawaz punt 55 yards to the SJS14 PENALTY SJS Holding (#44 J.Cobbs) 7 yards from SJS14 to SJS07.

3 plays, 13 yards, 01:10

San Jose St. drive starts at 00:44

- 1-10 SJS07 Kneel down by San Jose St. at SJS06 for loss of 1 yard.
- Kneel down by San Jose St. at SJS05 for loss of 1 yard. 2-11 SJS06

2 plays, -2 yards, 00:44

		Time		1st D	owns		Conve	ersions			
Summary	Score	Poss	R	Р	X	Т	3rd	4td	Rushing	Passing	Penalties
Wyoming	7	05:00	1	1	0	2	1-3	1-1	9-22	1-3-1-54	0-0
San Jose St.	17	10:00	6	3	0	9	1-2	0-0	13-134	4-8-0-41	2-12



2nd 08:28 SJS - #39 M.Mercurio 36 yd FG, 6-17, 02:02

2nd 05:18 WYO - #5 I.Neyor 54 yd pass from #15 L.Williams (#46 J.Hoyland kick), 7-65, 03:10

2nd $\,$ 01:54 $\,$ SJS - #32 K.Robinson 9 yd rush (#39 M.Mercurio kick), 7-81, 03:18

Date: Oct 30, 2021 Site: San Jose, California Stadium: CEFCU Stadium - Home of the Spartans Attendance: 13042

0-10

7-10

7-17

Xazavian Valladay 5 19 0 19 0 6 3.8 Nick Nash Levi Williams 3 7 2 5 0 6 1.7 Tyler Nevens Titus Swen 1 0 2 -2 0 0 -2.0 Kairee Robinson TEAM Passing C-A-I Yds TD Long Sack Passing Levi Williams 1-3-1 54 1 54 0 Nick Nash Receiving TAR No. Yards YAC TD Long Isaiah Neyor 3 1 54 10 1 54 Derrick Deese, Jr. Charles Ross Shamar Garrett Isaiah Hamilton Isaiah Hamilton Punting Punting Punting Ralph Fawaz 1 55 55.0 55 1 0 Punt Returns Kick Returns No. Yards TD Long Kick Returns	1 1 6 6 7 7 7 7 7 7 7 7 7 7 7 7 7 7 7 7	Gain 71	SE ST. Loss	Net	17 9 13-13- 41 4-8-0 21-17- 0-0 0-0 1-14 1-0 0-0.0 0-0 2-12 10:00 1 of 2 0 of 0) '55	
Passing ydd Passes Cmp-Att-Int	1 1 6 6 7 7 7 7 7 7 7 7 7 7 7 7 7 7 7 7	Gain 71	Loss		13-13- 41 4-8-0 21-17- 0-0 0-0 1-14 1-0 0-0.0 0-0 2-12 10:00 1 of 2 0 of 0 3-3) '55	
Passing YDS (NET)	1 1 6 6 7 7 7 7 7 7 7 7 7 7 7 7 7 7 7 7	Gain 71	Loss		41 4-8-0 21-17: 0-0 0-0 1-14 1-0 0-0.0 0-0 2-12 10:00 1 of 2 0 of 0 3-3) '55	
Passes Cmp-Att-Int	1 76 0 0 0 0 0 0 0 3 1 0 SAN	Gain 71	Loss		4-8-0 21-173 0-0 0-0 1-14 1-0 0-0.0 0-0 2-12 10:00 1 of 2 0 of 0 3-3		
TOTAL OFFENSE PLAYS-YARDS	66 00 00 00 3 1 00 SAN	Gain 71	Loss		21-17: 0-0 0-0 1-14 1-0 0-0.0 0-0 2-12 10:00 1 of 2 0 of 0 3-3		
Fumble Returns-Yards))))))))) SAN No. C	Gain 71	Loss		0-0 0-0 1-14 1-0 0-0.0 0-0 2-12 10:00 1 of 2 0 of 0 3-3		
Punt Returns-Yards	0 0 0 0 0 0 0 3 1 0 SAN	Gain 71	Loss		0-0 1-14 1-0 0-0.0 0-0 2-12 10:00 1 of 2 0 of 0 3-3) !) 2	
Column C	0.0 0.0 0.0 0.0 3 1 0.0 SAN	Gain 71	Loss		1-14 1-0 0-0.0 0-0 2-12 10:00 1 of 2 0 of 0 3-3) !) 2	
Interception Returns-Yards	00 00 3 1 SAN No. 0	Gain 71	Loss		1-0 0-0.0 0-0 2-12 10:00 1 of 2 0 of 0 3-3) !) 2	
Punts (Number-Avg)	.0 0 3 1 SAN	Gain 71	Loss		0-0.0 0-0 2-12 10:00 1 of 2 0 of 0) !) 2	
Fumbles-Lost	00 3 1 SAN No. 0	Gain 71	Loss		0-0 2-12 10:00 1 of 2 0 of 0 3-3	!) 2	
Penalties-Yards) 00 3 1) SAN No. 0	Gain 71	Loss		2-12 10:00 1 of 2 0 of 0 3-3) 2	
Possession Time	00 3 1 SAN No. 0	Gain 71	Loss		10:00 1 of 2 0 of 0 3-3) 2	
Third-Down Conversions	3 1 SAN No. 0	Gain 71	Loss		1 of 2 0 of 0 3-3	2	
Red-Zone Scores-Chances	1 SAN No. 0	Gain 71	Loss		0 of 0 3-3		
No. Yards TD Long Receiving TAR No. Yards TD Long TAR Yards TD TAR Yard	SAN No. G	Gain 71	Loss		3-3	0	
No. Gain Loss Net TD Lg Avg Rushing	SAN No. 0	Gain 71	Loss				
Rushing No. Gain Loss Net TD Lg Avg Xazavian Valladay 5 19 0 19 0 6 3.8 Levi Williams 3 7 2 5 0 6 1.7 Titus Swen 1 0 2 -2 0 0 -2.0 Passing C-A-I Yds TD Long Sack Passing Levi Williams 1-3-1 54 1 54 0 Nick Nash Receiving TAR No. Yards YAC TD Long Isaiah Neyor 3 1 54 10 1 54 Isaiah Neyor 3 1 54 10 1 54 Punting No. Yds Avg Long In20 TB Punting No. Yds Avg Long Punting Punt Returns No. Yards TD	No. 4	Gain 71	Loss				
Rushing No. Gain Loss Net TD Lg Avg Xazavian Valladay 5 19 0 19 0 6 3.8 Levi Williams 3 7 2 5 0 6 1.7 Titus Swen 1 0 2 -2 0 0 -2.0 Passing C-A-I Yds TD Long Sack Passing Levi Williams 1-3-1 54 1 54 0 Nick Nash Receiving TAR No. Yards YAC TD Long Isaiah Neyor 3 1 54 10 1 54 Isaiah Neyor 3 1 54 10 1 54 Punting No. Yds Avg Long In20 TB Punting No. Yds Avg Long Punting Punt Returns No. Yards TD	No. 4	Gain 71	Loss				
Levi Williams			0		TD	Lg	Αv
Titus Swen 1 0 2 -2 0 0 -2.0 Kairee Robinson TEAM Passing C-A-I Yds TD Long Sack Passing Levi Williams 1-3-1 54 1 54 0 Nick Nash Receiving Nick Nash Receiving Receiving Derrick Deese, Jr. Charles Ross Charles Ross Shamar Garrett Isaiah Hamilton Punting No. Yds Avg Long In20 TB Punting Punting Punt Returns Punt Returns Punt Returns Punt Returns Kick Returns Kick Returns Kick Returns Kick Returns Kick Returns Kick Returns Kick Returns Kick Returns Kick Returns Receiving Receiving Derrick Deese, Jr. Charles Ross Shamar Garrett Isaiah Hamilton Punting Punting Punting Punt Returns Receiving Punt Returns Kick Returns Kick Returns Receiving Punting Receiving Receiving Punting Receiving Punting Receiving Punting	5			71	1	48	17.
Passing C-A-I Yds TD Long Sack Passing Levi Williams 1-3-1 54 1 54 0 Nick Nash Receiving TAR No. Yards YAC TD Long Isaiah Neyor 3 1 54 10 1 54 Punting No. Yds Avg Long In20 TB Punting No. Yds Avg Long In 0 Punt Returns No. Yards TD Long Kick Returns No. Yards TD Long Kick Returns Kick Returns		49	0	49	0	18	9.8
Passing C-A-I Yds TD Long Sack Passing Levi Williams 1-3-1 54 1 54 0 Nick Nash Receiving TAR No. Yards YAC TD Long Receiving Isaiah Neyor 3 1 54 10 1 54 Derrick Deese, Jr. Charles Ross Shamar Garrett Isaiah Hamilton Shamar Garrett Isaiah Hamilton Punting Punting Punting Punting Ralph Fawaz 1 55 55.0 55 1 0 Punting Punt Returns No. Yards TD Long Punt Returns Kick Returns No. Yards TD Long Kick Returns	2	16	0	16	1	9	8.0
Levi Williams 1-3-1 54 1 54 0 Nick Nash Receiving TAR No. Yards YAC TD Long Isaiah Neyor 3 1 54 10 1 54 Punting No. Yds Avg Long In20 TB Punting No. Yds Avg Long In20 TB Punting No. Yards TD Long Punt Returns Kick Returns No. Yards TD Long Kick Returns	2	0	2	-2	0	0	-1.0
Receiving TAR No. Yards YAC TD Long Isaiah Neyor 3 1 54 10 1 54 Punting No. Yds Avg Long In20 TB Punting No. Yds Avg Long In20 TB Punting No. Yards TD Long Punt Returns Kick Returns No. Yards TD Long Kick Returns	C-A-I	Y	ds T	ΓD	Long	3	Sack
Saiah Neyor 3 1 54 10 1 54 54 54 54 54 54 54	4-8-0	4	l-1	0	17		0
Charles Ross Shamar Garrett Isaiah Hamilton Punting No. Yds Avg Long In20 TB Ralph Fawaz 1 55 55.0 55 1 0 Punt Returns No. Yards TD Long Punt Returns Kick Returns Charles Ross Shamar Garrett Isaiah Hamilton Punting Punting Punt Returns Kick Returns Kick Returns	TAR	No.	Yards	Υ/	AC '	TD	Long
Charles Ross Shamar Garrett Isaiah Hamilton Punting No. Yds Avg Long In20 TB Ralph Fawaz 1 55 55.0 55 1 0 Punt Returns No. Yards TD Long Kick Returns Charles Ross Shamar Garrett Isaiah Hamilton Punting Punting Punting Punt Returns Kick Returns Kick Returns	4	2	27		3	0	17
Punting No. Yds Avg Long In20 TB Ralph Fawaz 1 55 55.0 55 1 0 Punt Returns No. Yards TD Long Punt Returns Kick Returns No. Yards TD Long Kick Returns	1	1	13	ί	9	0	13
PuntingNo.YdsAvgLongIn20TBRalph Fawaz15555.05510Punt ReturnsNo.YardsTDLongPunt ReturnsKick ReturnsNo.YardsTDLongKick Returns	1	1	1	f	6	0	1
Ralph Fawaz 1 55 55.0 55 1 0 Punt Returns No. Yards TD Long Punt Returns Kick Returns No. Yards TD Long Kick Returns	2	0	0	(0	0	0
Punt Returns No. Yards TD Long Punt Returns Kick Returns No. Yards TD Long Kick Returns	No.	Yds	Avg	Lor	ng	In20	TE
Kick Returns No. Yards TD Long Kick Returns							
Kick Returns No. Yards TD Long Kick Returns	No.		Yards		TD	L	ong
-	No.		Yards		TD	L	ong
Shamar Garrett	1		14		0		14
Tackles UA-A Total Sacks TFL Tackles	UA-A		Total	(Sacks		TFL
Chad Muma 0-2 2 0.0 0.0 Viliami Fehoko	1-2		3		0.0		0.0
Cole Godbout 1-1 2 0.0 0.0 Kyle Harmon	2-0		2		0.0		1.0
Jordan Bertagnole 1-1 2 0.0 0.0 Soane Toia			2		0.0		0.0
Rome Weber 2-0 2 0.0 0.0 Alii Matau	1-1		1		0.0		0.0
Qtr Time Scoring Play	1-1 1-0						V-F



Date: Oct 30, 2021 Site: San Jose, California

Stadium: CEFCU Stadium - Home of the Spartans Attendance: 13042

P6

R7

R11

R12

R8

R13

P14

R15

P16

R9

R10

3rd Quarter

#49 T.Schive kickoff 65 yards to the WYO00, Touchback.

Wyoming drive starts at 15:00

1-10 WYO25 (15:00) #6 X.Valladay rush for 2 yards gain to the WYO27 (#78 S.Toia).

WYO27 (14:40) #6 X.Valladay rush for 2 yards loss to the WYO25 (#92 C.Hall; #42 V.Fehoko). 2-8

3-10 WYO25 (14:00) #15 L.Williams pass complete to #19 A.Eberhardt for 12 yards to the WYO37 (#7 M.Welch), 1ST DOWN.

(13:20) #15 L.Williams pass complete to #6 X.Valladay for 3 yards to the WYO40 (#41 H.Darden). (12:46) #30 D.McNeely rush for 11 yards gain to the SJS49 (#27 J.Lenard), 1ST DOWN. 1-10 WYO37

2-7 WYO40 1-10 SJS49 (12:18) #6 X.Valladay rush for 5 yards gain to the SJS44 (#8 A.Matau; #45 K.Harmon).

SJS44 (11:38) #15 L.Williams pass intercepted by #27 J.Lenard at SJS17, End Of Play. 2-5 7 plays, 31 yards, 03:38

San Jose St. drive starts at 11:22

1-10 SJS17 (11:22) #16 N.Nash rush for 6 yards gain to the SJS23 (#93 D.Harris; #96 J.Bertagnole).

(10:53) #23 T.Nevens rush for 7 yards gain to the SJS30 (#28 E.Gibbs; #88 G.Crall), 1ST DOWN. 2-4 SJS23

1-10 SJS30 (10:19) #16 N.Nash pass incomplete to #87 D.Deese, Jr..

2-10 SJS30 (09:59) #32 K.Robinson rush for 37 yards gain to the WYO33 (#42 I.White), 1ST DOWN.

1-10 WYO33 (09:32) #16 N.Nash pass incomplete to #24 S.Garrett QB hurried by #94 C.Godbout.

2-10 WYO33 (09:17) #23 T.Nevens rush for 6 yards gain to the WYO27 (#20 A.Hearn). 3-4 **WYO27** (08:51) #16 N.Nash pass incomplete to #87 D.Deese, Jr..

(08:34) #39 M.Mercurio field goal attempt from 44 yards GOOD, clock 08:29. WYO27

Wyoming 7, San Jose St. 20.

8 plays, 56 yards, 02:53

#49 T.Schive kickoff 65 yards to the WYO00, Touchback. Wyoming drive starts at 08:29

1-10 WYO25 (08:29) #6 X.Valladay rush for 5 yards gain to the WYO30 (#8 A.Matau).

WYO30 2-5 (08:10) #6 X.Valladay rush for 67 yards gain to the SJS03 (#23 N.Shelton), out of bounds, 1ST DOWN.

(07:24) #8 T.Swen rush for 3 yards gain to the SJS00 TOUCHDOWN, clock 07:11. 1-G SJS03

SJS03 #46 J. Hoyland kick attempt good.

Wyoming 14, San Jose St. 20.

3 plays, 75 yards, 01:18

#46 J.Hoyland kickoff 47 yards to the SJS18 #24 S.Garrett return 5 yards to the SJS23 (#54 S.Harsh).

San Jose St. drive starts at 07:06

1-10 SJS23 (07:06) #23 T.Nevens rush for 1 yard loss to the SJS22 (#96 J.Bertagnole; #88 G.Crall).

(06:40) #16 N.Nash pass incomplete to #32 K.Robinson. 2-11 SJS22

(06:26) #16 N.Nash rush for 13 yards gain to the SJS35 (#42 I.White), out of bounds, 1ST DOWN. 3-11 SJS22

1-10 SJS35 (06:10) #24 S.Garrett rush for 2 yards gain to the SJS37 (#51 S.Byrd).

#51 S.Byrd injured on the play

SJS37 (05:38) #16 N.Nash pass complete to #9 I.Hamilton for 10 yards to the SJS47 (#48 C.Muma), out of bounds, 1ST DOWN. 2-8

1-10 SJS47 (05:07) #16 N.Nash rush for 17 yards gain to the WYO36 (#48 C.Muma), out of bounds, 1ST DOWN.

1-10 WYO36 (04:28) #23 T.Nevens rush for 4 yards gain to the WYO32 (#20 A.Hearn) PENALTY SJS Holding (#57 T.Robbins) 10 yards from WYO36 to WYO46. NO PLAY.

1-20 WYO46 (04:08) #16 N.Nash pass incomplete to #87 D.Deese, Jr. broken up by #6 K.Glinton.

WYO46 (03:50) #23 T.Nevens rush for 2 yards gain to the WYO44 (#48 C.Muma; #94 C.Godbout). 2-20

WYO44 (03:19) #16 N.Nash pass complete to #7 C.Ross for 44 yards to the WYO00 TOUCHDOWN, clock 02:59, 1ST DOWN. 3-18

WYO03 #39 M.Mercurio kick attempt good.

Wyoming 14, San Jose St. 27.

9 plays, 77 yards, 04:07

#49 T.Schive kickoff 64 yards to the WYO01 #8 T.Swen return 19 yards to the WYO20 (#9 M.Tago; #22 T.Jenkins).

Wyoming drive starts at 02:52

1-10 WYO20 (02:52) #15 L.Williams rush for 8 yards gain to the WYO28 (#45 K.Harmon).

WYO28 (02:28) #8 T.Swen rush for 7 yards gain to the WYO35 (#0 T.Parker), 1ST DOWN.

1-10 WYO35 (02:03) #15 L.Williams pass complete to #80 P.Christensen for 2 yards to the WYO37, out of bounds.

WYO37 (01:33) #6 X.Valladay rush for 5 yards gain to the WYO42 (#45 K.Harmon). 2-8

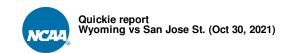
3-3 WYO42 (01:02) #6 X.Valladay rush for 15 yards gain to the SJS43 (#22 T.Jenkins), out of bounds, 1ST DOWN.

1-10 SJS43 (00:29) #5 I.Neyor rush for 8 yards gain to the SJS35 (#5 B.Brown, II), out of bounds.

SJS35 (00:07) #15 L.Williams rush for 3 yards loss to the SJS38 (#9 M.Tago).

	Time				owns		Conve	ersions			
Summary	Score	Poss	R	Р	X	Т	3rd	4td	Rushing	Passing	Penalties
Wyoming	7	07:55	4	1	0	5	2-2	0-0	13-131	3-4-1-17	0-0
San Jose St.	10	07:05	4	2	0	6	2-3	0-0	9-89	2-7-0-54	1-10





3rd 08:29 SJS - #39 M.Mercurio 44 yd FG, 8-56, 02:53

3rd 07:11 WYO - #8 T.Swen 3 yd rush (#46 J.Hoyland kick), 3-75, 01:18

3rd 02:59 SJS - #7 C.Ross 44 yd pass from #16 N.Nash (#39 M.Mercurio kick), 9-77, 04:07

Date: Oct 30, 2021 Site: San Jose, California Stadium: CEFCU Stadium - Home of the Spartans Attendance: 13042

0-3

7-3

7-10

THIRD QUARTER									WYO				SJS	3	
Score									7				10		
FIRST DOWNS									5				6		
RUSHES-YARDS (NE	T)							•	13-131				9-89	9	
PASSING YDS (NET))								17				54		
Passes Cmp-Att-Int									3-4-1				2-7-	0	
TOTAL OFFENSE PL	AYS-YA	RDS						•	17-148				16-14	43	
Fumble Returns-Yards	3								0-0				0-0		
Punt Returns-Yards									0-0				0-0	1	
Kickoff Returns-Yards	1								1-19				1-5		
Interception Returns-Y	ards								0-0				1-0	1	
Punts (Number-Avg)									0-0.0				0-0.	0	
Fumbles-Lost									0-0				0-0	l	
Penalties-Yards									0-0				1-10)	
Possession Time									07:55				07:0	5	
Third-Down Conversio	ns								2 of 2				2 of	3	
Fourth-Down Conversi	ions								0 of 0				0 of	0	
Red-Zone Scores-Cha	inces								1-1				0-0	1	
		WYON	/ING						SA	N JO	SE ST.				
Rushing	No.	Gain	Loss	Net	TD	Lg	Avg	Rushing	No.	Gain	Loss	Net	TD	Lg	Avg
Xazavian Valladay	7	99	2	97	0	67	13.9	Kairee Robinson	1	37	0	37	0	37	37.0
Dawaiian McNeely	1	11	0	11	0	11	11.0	Nick Nash	3	36	0	36	0	17	12.0
Titus Swen	2	10	0	10	1	7	5.0	Tyler Nevens	4	15	1	14	0	7	3.5
Isaiah Neyor	1	8	0	8	0	8	8.0	Shamar Garrett	1	2	0	2	0	2	2.0
Passing	C-A-	I Y	'ds	TD	Long	9	Sack	Passing	C-A-I	Y	'ds T	ΓD	Lon	g	Sack
Levi Williams	3-4-1	1	17	0	12		0	Nick Nash	2-7-0		54	1	44		0
Receiving	TAR	No.	Yard	s Y	AC	TD	Long	Receiving	TAR	No.	Yards	Y	AC	TD	Long
Ayden Eberhardt	1	1	12		7	0	12	Charles Ross	1	1	44	()	1	44
Xazavian Valladay	1	1	3		0	0	3	Isaiah Hamilton	1	1	10		5	0	10
Parker Christensen	1	1	2		1	0	2	Derrick Deese, Jr.	3	0	0	()	0	0
Isaiah Neyor	1	0	0		0	0	0	Shamar Garrett	1	0	0	()	0	0
Punting	No.	Yds	Avg	Lo	ng	In20	ТВ	Punting	No.	Yds	Avg	Loi	ng	In20	ТВ
Punt Returns	No.		Yards		TD	ı	.ong	Punt Returns	No.		Yards	,	TD		Long
Kick Returns	No.		Yards		TD	L	.ong	Kick Returns	No.		Yards	,	TD		Long
Titus Swen	1		19		0		19	Shamar Garrett	1		5		0		5
Tackles	UA-	A	Total		Sacks		TFL	Tackles	UA-	A	Total	;	Sacks	3	TFL
Chad Muma	2-1	1	3		0.0		0.0	Kyle Harmon	2-1		3		0.0		0.0
Garrett Crall	0-2	2	2		0.0		0.5	Alii Matau	1-1		2		0.0		0.0
Isaac White	2-0)	2		0.0		0.0	Matthew Tago	1-1		2		0.0		1.0
Jordan Bertagnole	0-2	2	2		0.0		0.5	Tre Jenkins	1-1		2		0.0		0.0
Qtr Time Scoring	Plav														V-H



Date: Oct 30, 2021
Site: San Jose, California
CEFCU Stadium - Home of the Spartans

R11

R12

R13

R14

R15

Stadium: CEFCU Stadium - Home of the Spartans Attendance: 13042

4th Quarter

3-5	SJS38	(15:00) #15 L.Williams rush for 1	yard gain to the SJS37	(#42 V.Fehoko).
-----	-------	-----------------------------------	------------------------	-----------------

4-4 SJS37 (14:31) #15 L.Williams pass incomplete to #5 I.Neyor broken up by #42 V.Fehoko QB hurried by #4 N.Wright.

9 plays, 43 yards, 03:38

San Jose St. drive starts at 14:14

1-10 SJS37 (14:14) #16 N.Nash pass complete to #87 D.Deese, Jr. for 22 yards to the WYO41 (#21 C.Coldon), 1ST DOWN.

1-10 WYO41 (13:47) #23 T.Nevens rush for 1 yard gain to the WYO40 (#48 C.Muma).

2-9 WYO40 (13:11) #16 N.Nash pass incomplete to #1 I.Holiness.

3-9 WYO40 (12:56) #32 K.Robinson rush for 2 yards loss to the WYO42 (#94 C.Godbout) PENALTY SJS Holding declined.

4-11 WYO42 (12:49) #99 W.Hart punt 41 yards to the WYO01.

4 plays, 21 yards, 01:33 Wyoming drive starts at 12:41

1-10 WYO01 (12:41) #15 L.Williams rush for 4 yards gain to the WYO05 (#92 C.Hall; #78 S.Toia).

2-6 WYO05 (12:16) #6 X.Valladay rush for 11 yards gain to the WYO16 (#8 A.Matau), 1ST DOWN.
1-10 WYO16 (11:52) #6 X.Valladay rush for 11 yards gain to the WYO27 (#45 K.Harmon; #22 T.Jenkins), 1ST DOWN.

1-10 WYO27 (11:28) #15 L.Williams pass complete to #18 J.Cobbs for 6 yards to the WYO33 (#23 N.Shelton), out of bounds.

2-4 WYO33 (10:56) #8 T.Swen rush for 23 yards gain to the SJS44 (#27 J.Lenard), 1ST DOWN.

1-10 SJS44 #15 L.Williams pass complete to #18 J.Cobbs for 3 yards to the SJS41 (#23 N.Shelton), out of bounds.

2-7 SJS41 #6 X.Valladay rush for 7 yards gain to the SJS34 (#27 J.Lenard; #45 K.Harmon), 1ST DOWN.

1-10 SJS34 (09:40) #15 L.Williams rush for 4 yards gain to the SJS30 (#63 T.Smith).

2-6 SJS30 (09:08) #15 L.Williams pass complete to #81 T.Welch for 5 yards to the SJS25 (#22 T.Jenkins).

3-1 SJS25 (08:34) #8 T.Swen rush for 0 yards to the SJS25 (#44 J.Cobbs).

4-1 SJS25 (08:02) #15 L.Williams rush for 2 yards gain to the SJS23 (#78 S.Toia), 1ST DOWN.

1-10 SJS23 (07:45) #15 L.Williams sacked for loss of 2 yards to the SJS25 (#42 V.Fehoko).

2-12 SJS25 (07:07) #15 L.Williams rush for 5 yards gain to the SJS20 (#42 V.Fehoko).

3-7 SJS20 (06:40) #6 X.Valladay rush for 5 yards gain to the SJS15 (#45 K.Harmon).
4-2 SJS15 (05:59) #15 L.Williams pass incomplete to #19 A.Eberhardt broken up by #23 N.Shelton.

15 plays, 84 yards, 06:59

San Jose St. drive starts at 05:42

1-10 SJS15 (05:42) #23 T.Nevens rush for 4 yards gain to the SJS19 (#94 C.Godbout).

2-6 SJS19 (05:10) #23 T.Nevens rush for 2 yards loss to the SJS17 (#48 C.Muma).

3-8 SJS17 (04:25) #16 N.Nash rush for 0 yards to the SJS17 (#94 C.Godbout).

(04:05) Timeout by WYO.

4-8 SJS17 (04:05) #99 W.Hart punt 32 yards to the SJS49 fair catch by #19 A.Eberhardt at SJS49.

3 plays, 2 yards, 01:39

Wyoming drive starts at 04:03

wyonining and	ve starts at 04.00	
1-10 SJS49	(04:03) #15 L.Williams rush for 15 yards gain to the SJS34 (#45 K.Harmon; #8 A.Matau), 1ST DOWN.	R16
1-10 SJS34	(03:46) #15 L.Williams pass complete to #5 I.Neyor for 6 yards to the SJS28 (#23 N.Shelton), out of bounds.	
2-4 SJS28	(03:23) #15 L.Williams pass complete to #6 X.Valladay for 16 yards to the SJ\$12 (#22 T.Jenkins), 1ST DOWN.	P17
1-10 SJS12	(02:57) #15 L.Williams pass complete to #5 I.Neyor for 12 yards to the SJS00 TOUCHDOWN, clock 02:48, 1ST DOWN,	P18
	PENALTY SJS Pass Interference declined.	

SJS03 #46 J.Hoyland kick attempt good.

Wyoming 21, San Jose St. 27.

4 plays, 49 yards, 01:15

(02:48) Timeout by SJS.

#46 J.Hoyland kickoff 65 yards to the SJS00, Touchback.

San Jose St. drive starts at 02:48

1-10 SJS25 (02:48) #23 T.Nevens rush for 3 yards gain to the SJS28 (#21 C.Coldon; #28 E.Gibbs).

2-7 SJS28 (02:17) #32 K.Robinson rush for 1 yard gain to the SJS29 (#94 C.Godbout).

(02:03) Timeout by WYO.

3-6 SJS29 (02:03) #16 N.Nash rush for 2 yards gain to the SJS31 (#48 C.Muma: #94 C.Godbout).

(01:58) Timeout by WYO.

4-4 SJS31 (01:58) #99 W.Hart punt 42 yards to the WYO27 #19 A.Eberhardt return for 2 yards loss to the WYO25 (#5 B.Brown, II). 3 plays, 6 yards, 00:58

Wyoming drive starts at 01:50

1-10 WYO25 (01:50) #15 L.Williams sacked for loss of 7 yards to the WYO18 (#92 C.Hall).

2-17 WYO18 (01:30) #15 L.Williams sacked for loss of 8 yards to the WYO10 (#92 C.Hall).

3-25 WYO10 (01:05) #15 L.Williams pass incomplete QB hurried by #45 K.Harmon.

4-25 WYO10 (00:57) #15 L.Williams pass incomplete to #80 P.Christensen.

San Jose St. drive starts at 00:50

1-G WYO10 Kneel down by San Jose St. at WYO11 for loss of 1 yard.

2-G WYO11 Kneel down by San Jose St. at WYO12 for loss of 1 yard.

2 plays, -2 yards, 00:50

4 plays, -15 yards, 01:00

		Time		1st D	owns		Conve	rsions			
Summary	Score	Poss	R	Р	Χ	Т	3rd	4td	Rushing	Passing	Penalties
Wyoming	7	10:00	6	2	0	8	0-4	1-4	15-71	6-10-0-48	0-0
San Jose St.	0	05:00	0	1	0	1	0-3	0-0	10-5	1-2-0-22	0-0



FOURTH QUARTER	WYO	SJS
Score	7	0
FIRST DOWNS	8	1
RUSHES-YARDS (NET)	15-71	10-5
PASSING YDS (NET)	48	22
Passes Cmp-Att-Int	6-10-0	1-2-0
TOTAL OFFENSE PLAYS-YARDS	25-119	12-27
Fumble Returns-Yards	0-0	0-0
Punt Returns-Yards	12	0-0
Kickoff Returns-Yards	0-0	0-0
Interception Returns-Yards	0-0	0-0
Punts (Number-Avg)	0-0.0	3-38.3
Fumbles-Lost	0-0	0-0
Penalties-Yards	0-0	0-0
Possession Time	10:00	05:00
Third-Down Conversions	0 of 4	0 of 3
Fourth-Down Conversions	1 of 4	0 of 0
Red-Zone Scores-Chances	1-2	0-1
WYOMING	SAN JOSE S	т.

Rushing	No.	Gain	Loss	Net	TD	Lg	Avg
Xazavian Valladay	4	34	0	34	0	11	8.5
Titus Swen	2	23	0	23	0	23	11.5
Levi Williams	9	31	17	14	0	15	1.6

Passing	C-A-	I	Yds	TD	Le	ong	Sack
Levi Williams	6-10-	0	48	1		16	3
Receiving	TAR	No.	Yard	s	YAC	TD	Long
Isaiah Neyor	3	2	18		2	1	12
Joshua Cobbs	2	2	9		0	0	6
Xazavian Valladay	1	1	16		18	0	16
Treyton Welch	1	1	5		0	0	5
Punting	No.	Yds	Avg		Long	In20	ТВ

Punt Returns	No.	Yards	TD	Long
Ayden Eberhardt	1	-2	0	0
Kick Returns	No.	Yards	TD	Long
Tackles	UA-A	Total	Sacks	TFL
Cole Godbout	4-1	5	0.0	1.0
Chad Muma	2-1	3	0.0	1.0
C.J. Coldon	1-1	2	0.0	0.0
Easton Gibbs	0-1	1	0.0	0.0
Qtr Time Scoring	Plav			

Rushing	No.	Gain	Loss	Net	TD	Lg	Avg
Tyler Nevens	4	8	2	6	0	4	1.5
Nick Nash	2	2	0	2	0	2	1.0
Kairee Robinson	2	1	2	-1	0	1	-0.5
TEAM	2	0	2	-2	0	0	-1.0
Passing	C-A-I	V	ds '	TD	Long		Sack
. dooning	0 7.		us	. –	_09	,	Cuck
Nick Nash	1-2-0		22	0	22		0
				0	22	TD	
Nick Nash	1-2-0	2	22	0	22 AC		0

Punting	No.	Yds	Avg	Long	In20	ТВ
Will Hart	3	115	38.3	42	1	0
Punt Returns	No.		Yards	TD	Lo	ng

Kick Returns	No.	Yards	TD	Long
Tackles	UA-A	Total	Sacks	TFL
Kyle Harmon	1-3	4	0.0	0.0
Cade Hall	2-1	3	2.0	2.0
Nehemiah Shelton	3-0	3	0.0	0.0
Tre Jenkins	2-1	3	0.0	0.0
				V-H

4th 02:48 WYO - #5 I.Neyor 12 yd pass from #15 L.Williams (#46 J.Hoyland kick), 4-49, 01:15

7-0

