

## SCORE BY QUARTERS

| Team      | 1st | 2nd | 3rd | 4th | Total |
|-----------|-----|-----|-----|-----|-------|
| Auburn    | 3   | 0   | 0   | 0   | 3     |
| Texas A&M | 3   | 0   | 3   | 14  | 20    |

#### SCORING SUMMARY

| Qtr | Time  | Scoring Play   | V-H  |
|-----|-------|--|------|
| 1st | 07:12 | TAM - #47 S.Small 21 yd FG, 14-80, 05:21   | 0-3  |
| 1st | 00:20 | Aub - #26 A.Carlson 32 yd FG, 14-60, 06:52   | 3-3  |
| 3rd | 03:39 | TAM - #47 S.Small 29 yd FG, 10-68, 05:37   | 3-6  |
| 4th | 13:40 | TAM - #47 S.Small 47 yd FG, 9-58, 03:19  | 3-9  |
| 4th | 13:04 | TAM - #2 M.Clemons 24 yd fumble return (#0 A.Smith pass from #10 Z.Calzada), 00:36 | 3-17 |
| 4th | 03:15 | TAM - #47 S.Small 37 yd FG, 7-26, 03:35  | 3-20 |

## TIME DETAILS

Kickoff time: 02:39 PM End of Game: 06:00 PM Total elapsed: 03:20

## OFFICIALS

Referee: James Carter Umpire: Russ Pulley Linesman: Ronald Tubbs Line judge: Walter Flowers Back judge: Dax Hill Field judge: Jay Brown Side judge: Jesse Dupuy Center judge: Ted Pitts Replay Official: Stan Murray

#### WEATHER

Weather: Sunny Wind: North 6 mph





| FULL GAME                      | Aub     | ТАМ     |
|--------------------------------|---------|---------|
| FIRST DOWNS                    | 17      | 18      |
| Rushing                        | 9       | 9       |
| Passing                        | 8       | 8       |
| Penalty                        | 0       | 1       |
| NET YARDS RUSHING              | 73      | 217     |
| Rushing Attempts               | 29      | 35      |
| Average Per Rush               | 2.5     | 6.2     |
| Rushing Touchdowns             | 0       | 0       |
| Yards Gained Rushing           | 117     | 231     |
| Yards Lost Rushing             | 44      | 14      |
| NET YARDS PASSING              | 153     | 192     |
| Completions-Attempts-Int       | 20-41-1 | 15-29-0 |
| Average Per Attempt            | 3.7     | 6.6     |
| Average Per Completion         | 7.6     | 12.8    |
| Passing Touchdowns             | 0       | 0       |
| TOTAL OFFENSE YARDS            | 226     | 409     |
| Total offense plays            | 70      | 64      |
| Average Gain Per Play          | 3.2     | 6.4     |
| Fumbles: Number-Lost           | 3-1     | 1-1     |
| Penalties: Number-Yards        | 5-35    | 4-30    |
| PUNTS-YARDS                    | 7-320   | 4-187   |
| Average Yards Per Punt         | 45.7    | 46.8    |
| Net Yards Per Punt             | 45      | 41      |
| Inside 20                      | 4       | 1       |
| 50+ Yards                      | 1       | 2       |
| Touchbacks                     | 0       | 0       |
| Fair catch                     | 2       | 1       |
| KICKOFF-YARDS                  | 2-130   | 6-390   |
| Average Yards Per Kickoff      | 65.0    | 65.0    |
| Net Yards Per Kickoff          | 47.5    | 40      |
| Touchbacks                     | 1       | 6       |
| Fair Catch Yards               | 0       | 0       |
| Punt returns: Number-Yards-TD  | 3-23-0  | 3-5-0   |
| Average Per Return             | 7.7     | 1.7     |
| Kickoff returns: Number-Yds-TD | 0-0-0   | 1-10-0  |
| Average Per Return             | 0.0     | 10.0    |
| Interceptions: Number-Yds-TD   | 0-0-0   | 1-0-0   |
| Fumble Returns: Number-Yds-TD  | 0-0-0   | 1-24-1  |
| Miscellaneous Yards            | 0       | 0       |
| Possession Time                | 29:56   | 30:00   |
| 1st Quarter                    | 09:19   | 05:39   |
| 2nd Quarter                    | 07:32   | 07:27   |
| 3rd Quarter                    | 05:56   | 09:03   |
| 4th Quarter                    | 07:09   | 07:51   |
| Third-Down Conversions         | 4-16    | 3-13    |
| Fourth-Down Conversions        | 1-3     | 1-1     |
| Red-Zone Scores-Chances        | 1-2     | 3-3     |
| Touchdowns                     | 0-2     | 0-3     |
| Field goals                    | 1-2     | 3-3     |
| Sacks By: Number-Yards         | 0-0     | 4-39    |
| PAT Kicks                      | 0-0     | 0-0     |
| Field Goals                    | 1-2     | 4-5     |
|                                | 1 2     |         |





# FULL GAME

## AUBURN

| RUSHING        | No. | Gain | Loss | Net | TD | Lg | Avg  |
|----------------|-----|------|------|-----|----|----|------|
| Tank Bigsby    | 15  | 70   | 1    | 69  | 0  | 11 | 4.6  |
| Jarquez Hunter | 4   | 18   | 4    | 14  | 0  | 14 | 3.5  |
| Shaun Shivers  | 3   | 8    | 0    | 8   | 0  | 7  | 2.7  |
| Bo Nix         | 7   | 21   | 39   | -18 | 0  | 11 | -2.6 |
| Totals:        | 29  | 117  | 44   | 73  | 0  | 14 | 2.5  |

| PASSING             |          |      | C-A  | <b>-I</b> | Yds   | Т  | D   | Lo | ng   | Sack |
|---------------------|----------|------|------|-----------|-------|----|-----|----|------|------|
| Bo Nix              |          |      | 20-4 | 1-1       | 153   | C  | )   | 1  | 5    | 4    |
|                     | Tot      | als: | 20-4 | 1-1       | 153   | C  | )   | 1  | 5    | 4    |
| RECEIVING           |          | -    | TAR  | No.       | Yard  | s  | YA  | С  | TD   | Long |
| Shaun Shivers       |          |      | 6    | 6         | 40    |    | 42  | 2  | 0    | 12   |
| John Samuel Shenker |          |      | 7    | 4         | 50    |    | 22  | 2  | 0    | 13   |
| Tank Bigsby         |          |      | 5    | 4         | 16    |    | 24  | 1  | 0    | 10   |
| Shedrick Jackson    |          |      | 8    | 2         | 8     |    | 5   |    | 0    | 5    |
| Luke Deal           |          |      | 1    | 1         | 15    |    | 1   |    | 0    | 15   |
| Demetris Robertson  |          |      | 3    | 1         | 10    |    | 1   |    | 0    | 10   |
| Kobe Hudson         |          |      | 5    | 1         | 8     |    | 2   |    | 0    | 8    |
| Ze'Vian Capers      |          |      | 1    | 1         | 6     |    | 0   |    | 0    | 6    |
| Ja'Varrius Johnson  |          |      | 3    | 0         | 0     |    | 0   |    | 0    | 0    |
| Tyler Fromm         |          |      | 1    | 0         | 0     |    | 0   |    | 0    | 0    |
|                     | Tot      | als: | 40   | 20        | 153   | ;  | 97  | 7  | 0    | 15   |
| PUNTING             |          | -    | No.  | Yds       | Avg   | I  | Lor | g  | In20 | ) TB |
| Oscar Chapman       |          |      | 7    | 320       | 45.7  | '  | 63  | 3  | 4    | 0    |
|                     | Tot      | als: | 7    | 320       | 45.7  | '  | 63  | 3  | 4    | 0    |
| RETURNS             | IRNS Pur |      | t    |           | Kicko | ff |     | I  | nter | cept |
|                     | No Yds   |      | s Lg | No        | Yds   | L  | g   | No | Yd   | s Lg |
| Demetris Robertson  | 3 2      |      | 12   | 0         | 0     | (  | 0   | 0  | 0    | 0    |
| Totals:             | 3        | 23   | 12   | 0         | 0     | (  | 0   | 0  | 0    | 0    |

| FIELD GOALS    | Qtr | Time  | Dist | Result |
|----------------|-----|-------|------|--------|
| Anders Carlson | 1st | 00:20 | 32   | GOOD   |
| Anders Carlson | 3rd | 09:16 | 33   | MISSED |

| KICKOFFS            | No.  | Yard | s . | Avg  | ΤВ | OB    |
|---------------------|------|------|-----|------|----|-------|
| Anders Carlson      | 2    | 130  |     | 65.0 | 1  | 0     |
| ALL-PURPOSE         | Rush | Rcv  | KR  | PR   | IR | Total |
| Tank Bigsby         | 69   | 16   | 0   | 0    | 0  | 85    |
| John Samuel Shenker | 0    | 50   | 0   | 0    | 0  | 50    |
| Shaun Shivers       | 8    | 40   | 0   | 0    | 0  | 48    |
| Demetris Robertson  | 0    | 10   | 0   | 23   | 0  | 33    |
| FUMBLES             |      |      |     |      |    |       |

Auburn - Bo Nix 2-1,TEAM 1-0

Texas A&M - Devon Achane 1-1

## **TEXAS A&M**

| RUSHING         |         | No. | Gain  | Loss | Net  | TD   | Lg | Avg  |
|-----------------|---------|-----|-------|------|------|------|----|------|
| Isaiah Spiller  |         | 21  | 119   | 7    | 112  | 0    | 23 | 5.3  |
| Devon Achane    |         | 10  | 101   | 3    | 98   | 0    | 68 | 9.8  |
| Zach Calzada    |         | 2   | 10    | 2    | 8    | 0    | 10 | 4.0  |
| Ainias Smith    |         | 1   | 1     | 0    | 1    | 0    | 1  | 1.0  |
| TEAM            |         | 1   | 0     | 2    | -2   | 0    | 0  | -2.0 |
| · · · · · ·     | Totals: | 35  | 231   | 14   | 217  | 0    | 68 | 6.2  |
| PASSING         | ·       | С   | -A-I  | Yds  | TD   | Lor  | ng | Sack |
| Zach Calzada    |         | 15  | -29-0 | 192  | 0    | 49   | )  | 0    |
|                 | Totals: | 15  | -29-0 | 192  | 0    | 49   | )  | 0    |
| RECEIVING       |         | TA  | R No. | Yard | s Y/ | AC T | D  | Long |
| Jalen Wydermyer |         | 9   | 5     | 53   | 2    | 1    | 0  | 25   |
| Ainias Smith    |         | 7   | 4     | 44   | 1    | 3    | 0  | 18   |
| Caleb Chapman   |         | 3   | 3     | 77   | 9    | Э    | 0  | 49   |
| Demond Demas    |         | 4   | 1     | 16   | 4    | 4    | 0  | 16   |
| Isaiah Spiller  |         | 1   | 1     | 3    | (    | 6    | 0  | 3    |
| Devon Achane    |         | 1   | 1     | -1   | 4    | 4    | 0  | 0    |
| Jalen Preston   |         | 2   | 0     | 0    | (    | C    | 0  | 0    |
| Chase Lane      |         | 1   | 0     | 0    | (    | C    | 0  | 0    |
|                 | Totals: | 28  | 15    | 192  |      | 7    | 0  | 49   |

| PUNTING          |     |      | No.  | Yds   | Avg    | Lo   | ng | In20  | тв    |
|------------------|-----|------|------|-------|--------|------|----|-------|-------|
| Nik Constantinou |     |      | 4    | 187   | 46.8   | 5    | 4  | 1     | 0     |
|                  | Tot | als: | 4    | 187   | 46.8   | 5    | 4  | 1     | 0     |
| RETURNS          |     | Pun  | t    | H     | Kickof | f    | I  | nterc | ept   |
|                  | No  | Yds  | : Lg | No    | Yds    | Lg   | No | Yd    | s Lg  |
| Ainias Smith     | 3   | 5    | 2    | 0     | 0      | 0    | 0  | 0     | 0     |
| Devon Achane     | 0   | 0    | 0    | 1     | 10     | 10   | 0  | 0     | 0     |
| Jaylon Jones     | 0   | 0    | 0    | 0     | 0      | 0    | 1  | 0     | 0     |
| Totals:          | 3   | 5    | 2    | 1     | 10     | 10   | 1  | 0     | 0     |
| FIELD GOALS      |     |      | Qtr  | Ti    | me     | Dist |    | Res   | ult   |
| Seth Small       |     |      | 1st  | 07    | :12    | 21   |    | GO    | OD    |
| Seth Small       |     |      | 2nd  | 03    | :15    | 42   |    | MIS   | SED   |
| Seth Small       |     |      | 3rd  | 03:39 |        | 29   |    | GO    | OD    |
| Seth Small       |     |      | 4th  | 13    | :40    | 47   |    | GO    | OD    |
| Seth Small       |     |      | 4th  | 03    | :15    | 37   |    | GO    | OD    |
| KICKOFFS         |     |      | No.  | Ya    | rds    | Avg  | l  | тв    | OB    |
| Caden Davis      |     |      | 6    | 39    | 90     | 65.0 | )  | 6     | 0     |
| ALL-PURPOSE      |     |      | Rush | Rc    | v KF   | P    | R  | IR    | Total |
| Isaiah Spiller   |     |      | 112  | 3     | 0      | C    | )  | 0     | 115   |
| Devon Achane     |     |      | 98   | -1 1  |        | C    | )  | 0     | 107   |
| Caleb Chapman    |     |      | 0    | 77    | 0      | C    | )  | 0     | 77    |
| Jalen Wydermyer  |     |      | 0    | 53    | 0      | C    | )  | 0     | 53    |





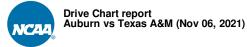
# FULL GAME

| # Name               |        | Solo | Ast | Total | Sacks-Yds | TFL-Yds | FF | FR-Yds | Int-Yds | BrUp | Blks | QBH |
|----------------------|--------|------|-----|-------|-----------|---------|----|--------|---------|------|------|-----|
| 21 Smoke Monday      |        | 6    | 3   | 9     | 0.0-0     | 1.0-3   | 0  | 0-0    | 0-0     | 1    | 0    | 0   |
| 13 Ladarius Tennison |        | 6    | 2   | 8     | 0.0-0     | 1.0-4   | 0  | 0-0    | 0-0     | 0    | 0    | 0   |
| 1 Donovan Kaufman    |        | 4    | 1   | 5     | 0.0-0     | 0.0-0   | 1  | 0-0    | 0-0     | 0    | 0    | 0   |
| 9 Zakoby McClain     |        | 3    | 1   | 4     | 0.0-0     | 0.0-0   | 0  | 0-0    | 0-0     | 1    | 0    | 0   |
| 36 Jaylin Simpson    |        | 3    | 1   | 4     | 0.0-0     | 1.0-1   | 0  | 0-0    | 0-0     | 1    | 0    | 0   |
| 31 Chandler Wooten   |        | 2    | 2   | 4     | 0.0-0     | 0.0-0   | 0  | 0-0    | 0-0     | 0    | 0    | 0   |
| 0 Owen Pappoe        |        | 3    | 0   | 3     | 0.0-0     | 0.0-0   | 0  | 0-0    | 0-0     | 0    | 0    | 0   |
| 29 Derick Hall       |        | 2    | 1   | 3     | 0.0-0     | 0.5-2   | 0  | 0-0    | 0-0     | 0    | 0    | 0   |
| 99 T.D. Moultry      |        | 1    | 2   | 3     | 0.0-0     | 0.0-0   | 0  | 0-0    | 0-0     | 0    | 0    | 0   |
| 25 Colby Wooden      |        | 1    | 2   | 3     | 0.0-0     | 0.0-0   | 0  | 0-0    | 0-0     | 0    | 0    | 1   |
| 89 J.J. Pegues       |        | 2    | 0   | 2     | 0.0-0     | 0.0-0   | 0  | 0-0    | 0-0     | 0    | 0    | 0   |
| 23 Roger McCreary    |        | 1    | 1   | 2     | 0.0-0     | 0.0-0   | 0  | 1-0    | 0-0     | 1    | 0    | 0   |
| 55 Eku Leota         |        | 1    | 1   | 2     | 0.0-0     | 0.0-0   | 0  | 0-0    | 0-0     | 0    | 0    | 0   |
| 11 Shedrick Jackson  |        | 1    | 0   | 1     | 0.0-0     | 0.0-0   | 0  | 0-0    | 0-0     | 0    | 0    | 0   |
| 39 Dylan Brooks      |        | 1    | 0   | 1     | 0.0-0     | 0.0-0   | 0  | 0-0    | 0-0     | 0    | 0    | 0   |
| 90 Tony Fair         |        | 0    | 1   | 1     | 0.0-0     | 0.5-1   | 0  | 0-0    | 0-0     | 0    | 0    | 0   |
| 67 Jacob Quattlebaum |        | 0    | 1   | 1     | 0.0-0     | 0.0-0   | 0  | 0-0    | 0-0     | 0    | 0    | 0   |
| 17 Elijah Canion     |        | 0    | 1   | 1     | 0.0-0     | 0.0-0   | 0  | 0-0    | 0-0     | 0    | 0    | 0   |
|                      | Totals | 37   | 20  | 57    | 0.0-0     | 4.0-11  | 1  | 1-0    | 0-0     | 4    | 0    | 1   |

## **TEXAS A&M**

| #  | Name              |        | Solo | Ast | Total | Sacks-Yds | TFL-Yds | FF | FR-Yds | Int-Yds | BrUp | Blks | QBH |
|----|-------------------|--------|------|-----|-------|-----------|---------|----|--------|---------|------|------|-----|
| 1  | Aaron Hansford    |        | 3    | 6   | 9     | 0.0-0     | 0.0-0   | 0  | 0-0    | 0-0     | 0    | 0    | 0   |
| 32 | Andre White       |        | 2    | 7   | 9     | 0.0-0     | 0.0-0   | 0  | 0-0    | 0-0     | 0    | 0    | 0   |
| 45 | Edgerrin Cooper   |        | 6    | 1   | 7     | 0.0-0     | 1.0-4   | 0  | 0-0    | 0-0     | 0    | 0    | 0   |
| 9  | Leon O'Neal       |        | 3    | 4   | 7     | 0.0-0     | 0.0-0   | 0  | 0-0    | 0-0     | 0    | 0    | 1   |
| 8  | Demarvin Leal     |        | 2    | 4   | 6     | 0.0-0     | 0.0-0   | 0  | 0-0    | 0-0     | 0    | 0    | 0   |
| 17 | Jaylon Jones      |        | 4    | 0   | 4     | 0.0-0     | 0.0-0   | 0  | 0-0    | 1-0     | 2    | 0    | 0   |
| 26 | Demani Richardson |        | 3    | 1   | 4     | 1.0-15    | 1.0-15  | 0  | 0-0    | 0-0     | 0    | 0    | 2   |
| 2  | Micheal Clemons   |        | 3    | 0   | 3     | 0.0-0     | 0.0-0   | 0  | 1-24   | 0-0     | 0    | 0    | 1   |
| 27 | Antonio Johnson   |        | 2    | 1   | 3     | 0.0-0     | 1.0-1   | 0  | 0-0    | 0-0     | 0    | 0    | 0   |
| 92 | Jayden Peevy      |        | 1    | 2   | 3     | 1.0-11    | 1.0-11  | 1  | 0-0    | 0-0     | 0    | 0    | 0   |
| 3  | Tyree Johnson     |        | 2    | 0   | 2     | 2.0-13    | 2.0-13  | 1  | 0-0    | 0-0     | 0    | 0    | 0   |
| 7  | Tyreek Chappell   |        | 2    | 0   | 2     | 0.0-0     | 0.0-0   | 0  | 0-0    | 0-0     | 3    | 0    | 1   |
| 24 | Chris Russell     |        | 1    | 0   | 1     | 0.0-0     | 0.0-0   | 0  | 0-0    | 0-0     | 0    | 0    | 0   |
|    |                   | Totals | 34   | 26  | 60    | 4.0-39    | 6.0-44  | 2  | 1-24   | 1-0     | 5    | 0    | 5   |





## AUBURN

|     |                   | Drive Started Drive Ended  |   |  |  |  |  | med  |
|-----|-------------------|--|---|--|--|--|--|--|
| Qtr | Spot              | Time   | Obtained  | Spot   | Time   | How lost   | PI - Yds   | TOP  |
| 1st | Aub25             | 15:00  | Kickoff   | Aub42  | 12:33  | Punt   | 5 - 17   | 02:27  |
|     | Aub25             | 07:12  | Kickoff   | TAM15  | 00:20  | *FIELD GOAL  | 14 - 60  | 06:52  |
| 2nd | Aub47             | 14:35  | Punt  | TAM50  | 12:36  | Punt   | 5 - 3  | 01:59  |
|     | Aub49             | 11:47  | Punt  | TAM48  | 10:18  | Punt   | 312  | 01:29  |
|     | Aub18             | 08:24  | Punt  | Aub25  | 06:24  | Punt   | 3 - 7  | 02:00  |
|     | Aub24             | 03:15  | FieldGoalMissed   | Aub32  | 01:11  | Punt   | 5 - 8  | 02:04  |
| 3rd | Aub28             | 13:32  | Punt  | TAM16  | 09:16  | Missed FG  | 10 - 56  | 04:16  |
|     | Aub25             | 03:39  | Kickoff   | Aub25  | 01:59  | Punt   | 3 - 0  | 01:40  |
| 4th | Aub25             | 13:40  | Kickoff   | Aub24  | 13:04  | Fumble   | 31   | 00:36  |
|     | Aub25             | 13:04  | Kickoff   | Aub32  | 11:40  | Punt   | 5 - 7  | 01:24  |
|     | Aub05             | 11:27  | Fumble  | Aub46  | 06:50  | Downs  | 12 - 41  | 04:37  |
|     | Aub25             | 03:15  | Kickoff   | Aub30  | 02:43  | Interception   | 4 - 5  | 00:32  |
|     | 1st<br>2nd<br>3rd | 1st         Aub25           Aub25         Aub425           2nd         Aub47           Aub49         Aub48           Aub24         Aub24           3rd         Aub28           Aub25         Aub25           4th         Aub25           Aub25         Aub25           Aub25         Aub25 | 1st         Aub25         15:00           Aub25         07:12           2nd         Aub47         14:35           Aub49         11:47           Aub18         08:24           Aub24         03:15           3rd         Aub28         13:32           Aub25         03:39           4th         Aub25         13:04           Aub05         11:27 | 1st         Aub25         15:00         Kickoff           Aub25         07:12         Kickoff           2nd         Aub47         14:35         Punt           Aub49         11:47         Punt           Aub18         08:24         Punt           Aub24         03:15         FieldGoalMissed           3rd         Aub28         13:32         Punt           Aub25         03:39         Kickoff           4th         Aub25         13:04         Kickoff           Aub05         11:27         Fumble | 1st         Aub25         15:00         Kickoff         Aub42           Aub25         07:12         Kickoff         TAM15           2nd         Aub47         14:35         Punt         TAM50           Aub49         11:47         Punt         TAM48           Aub18         08:24         Punt         Aub25           Aub24         03:15         FieldGoalMissed         Aub32           3rd         Aub28         13:32         Punt         TAM16           Aub25         03:39         Kickoff         Aub25           4th         Aub25         13:40         Kickoff         Aub24           Aub25         13:04         Kickoff         Aub32           Aub05         11:27         Fumble         Aub46 | 1st         Aub25         15:00         Kickoff         Aub42         12:33           Aub25         07:12         Kickoff         TAM15         00:20           2nd         Aub47         14:35         Punt         TAM50         12:36           Aub49         11:47         Punt         TAM48         10:18           Aub18         08:24         Punt         Aub25         06:24           Aub24         03:15         FieldGoalMissed         Aub32         01:11           3rd         Aub28         13:32         Punt         TAM16         09:16           Aub25         03:39         Kickoff         Aub25         01:59           4th         Aub25         13:40         Kickoff         Aub24         13:04           Aub25         13:04         Kickoff         Aub22         11:40           Aub05         11:27         Fumble         Aub46         06:50 | 1st         Aub25         15:00         Kickoff         Aub42         12:33         Punt           Aub25         07:12         Kickoff         TAM15         00:20         *FIELD GOAL           2nd         Aub47         14:35         Punt         TAM50         12:36         Punt           Aub49         11:47         Punt         TAM50         12:36         Punt           Aub49         11:47         Punt         TAM48         10:18         Punt           Aub18         08:24         Punt         Aub25         06:24         Punt           Aub24         03:15         FieldGoalMissed         Aub32         01:11         Punt           3rd         Aub28         13:32         Punt         TAM16         09:16         Missed FG           Aub25         03:39         Kickoff         Aub25         01:59         Punt           4th         Aub25         13:40         Kickoff         Aub24         13:04         Fumble           Aub25         13:04         Kickoff         Aub32         11:40         Punt           4ub05         11:27         Fumble         Aub46         06:50         Downs | 1st         Aub25         15:00         Kickoff         Aub42         12:33         Punt         5 - 17           Aub25         07:12         Kickoff         TAM15         00:20         *FIELD GOAL         14 - 60           2nd         Aub47         14:35         Punt         TAM50         12:36         Punt         5 - 3           Aub49         11:47         Punt         TAM48         10:18         Punt         312           Aub18         08:24         Punt         Aub25         06:24         Punt         3 - 7           Aub24         03:15         FieldGoalMissed         Aub32         01:11         Punt         5 - 8           3rd         Aub28         13:32         Punt         TAM16         09:16         Missed FG         10 - 56           Aub25         03:39         Kickoff         Aub25         01:59         Punt         3 - 0           4th         Aub25         13:40         Kickoff         Aub24         13:04         Fumble         3 - 1           Aub25         13:04         Kickoff         Aub25         01:59         Punt         3 - 0           4th         Aub25         13:04         Kickoff         Aub24         < |

| Auburn                 | Q1    | Q2    | Q3    | Q4    | H1    | H2    | Total |
|------------------------|-------|-------|-------|-------|-------|-------|-------|
| Time of possession     | 09:19 | 07:32 | 05:56 | 07:09 | 16:51 | 13:05 | 29:56 |
| 3rd down conversions   | 2-4   | 0-4   | 1-3   | 1-5   | 2-8   | 2-8   | 4-16  |
| Average field position | Aub25 | Aub35 | Aub27 | Aub20 | Aub31 | Aub22 | Aub27 |
| 4th down conversions   | 0-0   | 0-0   | 0-0   | 1-3   | 0-0   | 1-3   | 1-3   |

## **TEXAS A&M**

|            |              |       | Dri   | ve Started |            |       | Drive En | ded         | Cons     | Consumed |  |  |
|------------|--------------|-------|-------|------------|------------|-------|----------|-------------|----------|----------|--|--|
| Team       | Qtr          | Spot  | Time  | 0          | btained    | Spot  | Time     | How lost    | PI - Yds | TOP      |  |  |
| TAM        | 1st          | TAM16 | 12:33 |            | Punt       | Aub04 | 07:12    | *FIELD GOAL | 14 - 80  | 05:21    |  |  |
| TAM        |              | TAM10 | 00:15 |            | Kickoff    | TAM12 | 14:35    | Punt        | 3 - 2    | 00:40    |  |  |
| TAM        | 2nd          | TAM16 | 12:36 |            | Punt       |       | 11:47    | Punt        | 33       | 00:49    |  |  |
| TAM        |              | TAM20 | 10:18 |            | Punt       |       | 08:24    | Punt        | 5 - 25   | 01:54    |  |  |
| TAM        |              | TAM31 | 06:24 |            | Punt       |       | 03:15    | Missed FG   | 8 - 45   | 03:09    |  |  |
| TAM        |              | TAM20 | 01:11 |            | Punt       |       |          |             | 2 - 3    | 00:00    |  |  |
| TAM        | 3rd          | TAM25 | 15:00 | I          | Kickoff    |       | 13:32    | Punt        | 31       | 01:28    |  |  |
| ТАМ        |              | TAM20 | 09:16 | Field      | GoalMissed | Aub12 | 03:39    | *FIELD GOAL | 10 - 68  | 05:37    |  |  |
| TAM        |              | TAM12 | 01:59 |            | Punt       | Aub30 | 13:40    | *FIELD GOAL | 9 - 58   | 03:19    |  |  |
| TAM        | 4th          | TAM27 | 11:40 |            | Punt       | Aub05 | 11:27    | Fumble      | 1 - 68   | 00:13    |  |  |
| ТАМ        |              | Aub46 | 06:50 |            | Downs      | Aub20 | 03:15    | *FIELD GOAL | 7 - 26   | 03:35    |  |  |
| ТАМ        |              | Aub40 | 02:43 | Int        | erception  |       |          |             | 4 - 8    | 00:00    |  |  |
| Texas A&   | M            |       |       | Q1         | Q2         | Q3    | Q4       | H1          | H2       | Total    |  |  |
| Time of po | ossession    |       |       | 05:39      | 07:27      | 09:03 | 07:51    | 13:06       | 16:54    | 30:00    |  |  |
| 3rd down   | conversion   | S     |       | 0-3        | 0-3        | 1-4   | 2-3      | 0-6         | 3-7      | 3-13     |  |  |
| Average fi | ield positio | n     |       | TAM13      | TAM22      | TAM19 | TAM47    | TAM19       | TAM33    | TAM26    |  |  |
| 4th down   | conversion   | s     |       | 1-1        | 0-0        | 0-0   | 0-0      | 1-1         | 0-0      | 1-1      |  |  |





|      |     |       | Drive | Started         |       | Drive E | Consumed     |          |       |
|------|-----|-------|-------|-----------------|-------|---------|--------------|----------|-------|
| Team | Qtr | Spot  | Time  | Obtained        | Spot  | Time    | How lost     | PI - Yds | TOP   |
| Aub  | 1st | Aub25 | 15:00 | Kickoff         | Aub42 | 12:33   | Punt         | 5 - 17   | 02:27 |
| TAM  |     | TAM16 | 12:33 | Punt            | Aub04 | 07:12   | *FIELD GOAL  | 14 - 80  | 05:21 |
| Aub  |     | Aub25 | 07:12 | Kickoff         | TAM15 | 00:20   | *FIELD GOAL  | 14 - 60  | 06:52 |
| ТАМ  |     | TAM10 | 00:15 | Kickoff         | TAM12 | 14:35   | Punt         | 3 - 2    | 00:40 |
| Aub  | 2nd | Aub47 | 14:35 | Punt            | TAM50 | 12:36   | Punt         | 5 - 3    | 01:59 |
| ТАМ  |     | TAM16 | 12:36 | Punt            | TAM13 | 11:47   | Punt         | 33       | 00:49 |
| Aub  |     | Aub49 | 11:47 | Punt            | TAM48 | 10:18   | Punt         | 312      | 01:29 |
| ТАМ  |     | TAM20 | 10:18 | Punt            | TAM45 | 08:24   | Punt         | 5 - 25   | 01:54 |
| Aub  |     | Aub18 | 08:24 | Punt            | Aub25 | 06:24   | Punt         | 3 - 7    | 02:00 |
| ТАМ  |     | TAM31 | 06:24 | Punt            | Aub24 | 03:15   | Missed FG    | 8 - 45   | 03:09 |
| Aub  |     | Aub24 | 03:15 | FieldGoalMissed | Aub32 | 01:11   | Punt         | 5 - 8    | 02:04 |
| ТАМ  |     | TAM20 | 01:11 | Punt            |       |         |              | 2 - 3    | 00:00 |
| ТАМ  | 3rd | TAM25 | 15:00 | Kickoff         | TAM24 | 13:32   | Punt         | 31       | 01:28 |
| Aub  |     | Aub28 | 13:32 | Punt            | TAM16 | 09:16   | Missed FG    | 10 - 56  | 04:16 |
| ТАМ  |     | TAM20 | 09:16 | FieldGoalMissed | Aub12 | 03:39   | *FIELD GOAL  | 10 - 68  | 05:37 |
| Aub  |     | Aub25 | 03:39 | Kickoff         | Aub25 | 01:59   | Punt         | 3 - 0    | 01:40 |
| ТАМ  |     | TAM12 | 01:59 | Punt            | Aub30 | 13:40   | *FIELD GOAL  | 9 - 58   | 03:19 |
| Aub  | 4th | Aub25 | 13:40 | Kickoff         | Aub24 | 13:04   | Fumble       | 31       | 00:36 |
| Aub  |     | Aub25 | 13:04 | Kickoff         | Aub32 | 11:40   | Punt         | 5 - 7    | 01:24 |
| ТАМ  |     | TAM27 | 11:40 | Punt            | Aub05 | 11:27   | Fumble       | 1 - 68   | 00:13 |
| Aub  |     | Aub05 | 11:27 | Fumble          | Aub46 | 06:50   | Downs        | 12 - 41  | 04:37 |
| ТАМ  |     | Aub46 | 06:50 | Downs           | Aub20 | 03:15   | *FIELD GOAL  | 7 - 26   | 03:35 |
| Aub  |     | Aub25 | 03:15 | Kickoff         | Aub30 | 02:43   | Interception | 4 - 5    | 00:32 |
| ТАМ  |     | Aub40 | 02:43 | Interception    |       |         |              | 4 - 8    | 00:00 |





## AUBURN

| ACDO.    |    |                      | IEAAO |    |                     |
|----------|----|----------------------|-------|----|---------------------|
| Pos      | ## | OFFENSE              | Pos   | ## | OFFENSE             |
| WR       | 0  | Robertson, Demetris  | WR    | 0  | Smith, Ainias       |
| RB       | 4  | Bigsby, Tank         | WR    | 1  | Demas, Demond       |
| WR       | 5  | Hudson, Kobe         | WR    | 5  | Preston, Jalen      |
| WR       | 6  | Johnson, Ja'Varrius  | QB    | 10 | Calzada, Zach       |
| QB       | 10 | Nix, Bo              | RB    | 28 | Spiller, Isaiah     |
| TE       | 47 | Shenker, John Samuel | OL    | 55 | Green, Kenyon       |
| OL       | 52 | Brahms, Nick         | OL    | 58 | Johnson, Jahmir     |
| OL       | 58 | Jones, Keiondre      | OL    | 61 | Foster, Bryce       |
| OL       | 59 | Hamm, Brodarious     | OL    | 64 | Robinson, Layden    |
| OL       | 65 | Jackson, Alec        | OL    | 76 | Fatheree II, Reuben |
| OL       | 68 | Troxell, Austin      | TE    | 85 | Wydermyer, Jalen    |
| <b>D</b> |    | DEFENCE              | Des   |    | DEFENCE             |
| Pos      | ## | DEFENSE              | Pos   | ## | DEFENSE             |
| LB       | 0  | Pappoe, Owen         | LB    | 1  | Hansford, Aaron     |
| DB       | 1  | Kaufman, Donovan     | DL    | 2  | Clemons, Micheal    |
| LB       | 9  | McClain, Zakoby      | DB    | 7  | Chappell, Tyreek    |
| DB       | 13 | Tennison, Ladarius   | DL    | 8  | Leal, Demarvin      |
| DB       | 21 | Monday, Smoke        | DB    | 9  | O'Neal, Leon        |
| DB       | 23 | McCreary, Roger      | DB    | 17 | Jones, Jaylon       |
| DL       | 25 | Wooden, Colby        | DB    | 26 | Richardson, Demani  |
| DL       | 29 | Hall, Derick         | DB    | 27 | Johnson, Antonio    |
| DB       | 36 | Simpson, Jaylin      | LB    | 32 | White, Andre        |
| DL       | 50 | Harris, Marcus       | ТК    | 35 | Jackson, McKinnley  |
| DL       | 99 | Moultry, T.D.        | DL    | 92 | Peevy, Jayden       |

**TEXAS A&M** 

#### Auburn

3-Walker, Zykeivous, 8-Shivers, Shaun, 11-Jackson, Shedrick, 17-Canion, Elijah, 18-Pritchett, Nehemiah, 19-Knighten, Bydarrius, 20-Bridges, Cayden, 26-Carlson, Anders, 27-Hunter, Jarquez, 30-Tisdol, Desmond, 31-Wooten, Chandler, 32-Steiner, Wesley, 35-Riley, Cam, 39-Brooks, Dylan, 46-Levant, Jake, 55-Leota, Eku, 56-Manning, Tashawn, 67-Quattlebaum, Jacob, 77-Zierer, Kilian, 80-Capers, Ze'Vian, 84-McFadden, Jackson, 85-Fromm, Tyler, 86-Deal, Luke, 87-Frazier, Brandon, 89-Pegues, J.J., 90-Fair, Tony, 91-Chapman, Oscar, 92-Burks, Marquis

#### Texas A&M

2-Lane, Chase, 3-Price, Devin, 3-Johnson, Tyree, 4-Young, Erick, 6-Achane, Devon, 10-Diggs, Fadil, 11-Harmon, Deuce, 12-Choate, Connor, 14-Bost, Blake, 20-Gilbert, Jardin, 23-Lee, Tarian, 24-Russell, Chris, 24-Crownover, Earnest, 30-Mason, Reese, 33-Mathews, Samuel, 34-Raikes, Isaiah, 36-Davis, Caden, 41-Orebo, R.J., 42-Wright, Max, 45-Cooper, Edgerrin, 47-Small, Seth, 53-Trainor, Blake, 65-Hunter, Derick, 70-Bankhead, Josh, 74-Ogunbiyi, Aki, 81-Chapman, Caleb, 88-Cupp, Baylor, 95-Constantinou, Nik



## 1st Quarter

Auburn wins toss and will receive; TAM will defend South end-zone. #36 C.Davis kickoff 65 yards to the Aub00, Touchback.

|            |           | #30 G.Davis Rickoll 05 yards to the Auboo, Touchback.  |    |
|------------|-----------|--|----|
| Aubu       | urn drive | starts at 15:00  |    |
| 1-10       | Aub25     | (14:59) #10 B.Nix pass complete to #0 D.Robertson for 10 yards to the Aub35 (#9 L.O'Neal), 1ST DOWN.           | P1 |
| 1-10       | Aub35     | (14:37) #27 J.Hunter rush for 14 yards gain to the Aub49 (#9 L.O'Neal), out of bounds, 1ST DOWN.               | R2 |
| 1-10       | Aub49     | (14:06) #10 B.Nix pass incomplete to #47 J.Shenker broken up by #17 J.Jones.                                   |    |
| 2-10       | Aub49     | (14:02) #4 T.Bigsby rush for 3 yards gain to the TAM48 (#1 A.Hansford).  |    |
| 3-7        | TAM48     | (13:19) #10 B.Nix sacked for loss of 10 yards to the Aub42 (#3 T.Johnson).                                     |    |
| 4-17       | Aub42     | (12:41) #91 O.Chapman punt 44 yards to the TAM14 #0 A.Smith return 2 yards to the TAM16 (#11 S.Jackson).       |    |
|            |           | 5 plays, 17 yards, 02:27   |    |
| Теха       | s A&M dr  | ive starts at 12:33  |    |
| 1-10       | TAM16     | (12:31) #10 Z.Calzada pass complete to #85 J.Wydermyer for 9 yards to the TAM25 (#0 O.Pappoe).                 |    |
| 2-1        | TAM25     | (11:58) #28 I.Spiller rush for 3 yards gain to the TAM28 (#0 O.Pappoe), 1ST DOWN.                              | R1 |
| 1-10       | TAM28     | (11:37) #10 Z.Calzada pass complete to #0 A.Smith for 8 yards to the TAM36 (#13 L.Tennison).                   |    |
| 2-2        | TAM36     | (11:03) #10 Z.Calzada pass incomplete to #85 J.Wydermyer.  |    |
| 3-2        | TAM36     | (11:00) #28 I.Spiller rush for 1 yard gain to the TAM37 (#9 Z.McClain; #21 S.Monday).                          |    |
| 4-1        | TAM37     | (10:13) #28 I.Spiller rush for 2 yards gain to the TAM39 (#99 T.Moultry; #1 D.Kaufman), 1ST DOWN.              | R2 |
| 1-10       | TAM39     | (09:44) #10 Z.Calzada pass complete to #85 J.Wydermyer for 25 yards to the Aub36 (#1 D.Kaufman), 1ST DOWN.     | P3 |
| 1-10       | Aub36     | (09:13) #28 I.Spiller rush for 2 yards gain to the Aub34 (#21 S.Monday).                                       |    |
| 2-8        | Aub34     | (08:41) #10 Z.Calzada pass complete to #1 D.Demas for 16 yards to the Aub18 (#36 J.Simpson), 1ST DOWN.         | P4 |
| 1-10       | Aub18     | (08:16) #28 I.Spiller rush for 13 yards gain to the Aub05 (#1 D.Kaufman), 1ST DOWN.                            | R5 |
| 1-G        | Aub05     | (07:58) #10 Z.Calzada pass incomplete to #5 J.Preston.   |    |
| 2-G        | Aub05     | (07:54) #0 A.Smith rush for 1 yard gain to the Aub04 (#25 C.Wooden; #99 T.Moultry).                            |    |
|            |           | (07:20) Timeout by TAM.  |    |
|            | Aub04     | (07:19) #10 Z.Calzada pass incomplete QB hurried by #25 C.Wooden.  |    |
| <u>4-G</u> | Aub04     | (07:12) #47 S.Small field goal attempt from 21 yards GOOD, clock 07:12.  |    |
|            |           | Auburn 0, Texas A&M 3.   |    |
|            |           | 14 plays, 80 yards, 05:21  |    |
|            |           | #36 C Davis kickoff 65 yards to the Aub00, Touchback.  |    |
|            |           | starts at 07:12  |    |
| -          | Aub25     | (07:11) #10 B.Nix pass incomplete to #5 K.Hudson.  |    |
| 2-10       | Aub25     | (07:08) #10 B.Nix rush for 1 yard gain to the Aub26 (#2 M.Clemons).  |    |
| 3-9        | Aub26     | (06:36) #10 B.Nix pass complete to #8 S.Shivers for 10 yards to the Aub36 (#45 E.Cooper; #8 D.Leal), 1ST DOWN. | P3 |
|            | Aub36     | (06:06) #4 T.Bigsby rush for 1 yard gain to the Aub37 (#1 A.Hansford; #32 A.White).                            |    |
| 2-9        | Aub37     | (05:25) #10 B.Nix pass complete to #4 T.Bigsby for 4 yards to the Aub41 (#1 A.Hansford; #32 A.White).          |    |
| 3-5        | Aub41     | (04:43) #8 S.Shivers rush for 7 yards gain to the Aub48 (#26 D.Richardson), 1ST DOWN.                          | R4 |
|            | Aub48     | (04:04) #10 B.Nix pass complete to #47 J.Shenker for 12 yards to the TAM40 (#9 L.O'Neal), 1ST DOWN.            | P5 |
|            | TAM40     | (03:30) #10 B.Nix rush for 11 yards gain to the TAM29 (#32 A.White), 1ST DOWN.                                 | R6 |
|            | TAM29     | (03:10) #10 B.Nix pass complete to #11 S.Jackson for 5 yards to the TAM24 (#17 J.Jones).                       | _  |
| -          | TAM24     | (02:35) #4 T.Bigsby rush for 7 yards gain to the TAM17 (#2 M.Clemons), 1ST DOWN.                               | R7 |
| 1 10       |           | (02:00) #8 S Shivers rush for 0 vards to the TAM17 (#22 A White)   |    |

- 1-10 TAM17 (02:00) #8 S.Shivers rush for 0 yards to the TAM17 (#32 A.White).
- 2-10 TAM17 (01:25) #4 T.Bigsby rush for 2 yards gain to the TAM15 (#32 A.White; #1 A.Hansford).

3-8 TAM15 (00:55) #10 B.Nix pass complete to #8 S.Shivers for 0 yards to the TAM15 (#45 E.Cooper).

4-8 TAM15 (00:22) #26 A.Carlson field goal attempt from 32 yards GOOD, clock 00:20.

Auburn 3, Texas A&M 3.

*14 plays, 60 yards, 06:52* #26 A.Carlson kickoff 65 yards to the TAM00 #6 D.Achane return 10 yards to the TAM10 (#13 L.Tennison). **Texas A&M drive starts at 00:15** 

1-10 TAM10 (00:14) #28 I.Spiller rush for 2 yards gain to the TAM12 (#29 D.Hall).

| Time      |       |       |   | 1st D | owns |   | Conve | ersions |         |          |           |
|-----------|-------|-------|---|-------|------|---|-------|---------|---------|----------|-----------|
| Summary   | Score | Poss  | R | Р     | Х    | т | 3rd   | 4td     | Rushing | Passing  | Penalties |
| Auburn    | 3     | 09:19 | 4 | 3     | 0    | 7 | 2-4   | 0-0     | 10-36   | 6-8-0-41 | 0-0       |
| Texas A&M | 3     | 05:39 | 3 | 2     | 0    | 5 | 0-2   | 1-1     | 7-24    | 4-7-0-58 | 0-0       |





V-H

0-3

3-3

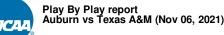
|                         |         |      |       |      |       |      |      |                 |        |      |       |     |        | _    |     |
|-------------------------|---------|------|-------|------|-------|------|------|-----------------|--------|------|-------|-----|--------|------|-----|
|                         |         |      |       |      |       |      |      |                 | Aub    |      |       |     | TAM    | i    |     |
| Score                   |         |      |       |      |       |      |      |                 | 3      |      |       |     | 3      |      |     |
| FIRST DOWNS             |         |      |       |      |       |      |      |                 | 7      |      |       |     | 5      |      |     |
| RUSHES-YARDS (NET       | )       |      |       |      |       |      |      |                 | 10-36  |      |       |     | 7-24   |      |     |
| PASSING YDS (NET)       |         |      |       |      |       |      |      |                 | 41     |      |       |     | 58     |      |     |
| Passes Cmp-Att-Int      |         |      |       |      |       |      |      |                 | 6-8-0  |      |       |     | 4-7-0  |      |     |
| TOTAL OFFENSE PLA       | AYS-YAF | rds  |       |      |       |      |      |                 | 18-77  |      |       |     | 14-82  | 2    |     |
| Fumble Returns-Yards    |         |      |       |      |       |      |      |                 | 0-0    |      |       |     | 0-0    |      |     |
| Punt Returns-Yards      |         |      |       |      |       |      |      |                 | 0-0    |      |       |     | 1-2    |      |     |
| Kickoff Returns-Yards   |         |      |       |      |       |      |      |                 | 0-0    |      |       |     | 1-10   |      |     |
| Interception Returns-Ya | ards    |      |       |      |       |      |      |                 | 0-0    |      |       |     | 0-0    |      |     |
| Punts (Number-Avg)      |         |      |       |      |       |      |      |                 | 1-44.0 |      |       |     | 0-0.0  | )    |     |
| Fumbles-Lost            |         |      |       |      |       |      |      |                 | 0-0    |      |       |     | 0-0    |      |     |
| Penalties-Yards         |         |      |       |      |       |      |      |                 | 0-0    |      |       |     | 0-0    |      |     |
| Possession Time         |         |      |       |      |       |      |      |                 | 09:19  |      |       |     | 05:39  | )    |     |
| Third-Down Conversion   | s       |      |       |      |       |      |      |                 | 2 of 4 |      |       |     | 0 of 2 | 2    |     |
| Fourth-Down Conversio   | ns      |      |       |      |       |      |      |                 | 0 of 0 |      |       |     | 1 of 1 | 1    |     |
| Red-Zone Scores-Chan    | ces     |      |       |      |       |      |      |                 | 1-1    |      |       |     | 1-1    |      |     |
|                         |         | AUBL | JRN   |      |       |      |      |                 | т      | EXAS | A&M   |     |        |      |     |
| Rushing                 | No.     | Gain | Loss  | Net  | TD    | Lg   | Avg  | Rushing         | No.    | Gain | Loss  | Net | TD     | Lg   | A   |
| Jarquez Hunter          | 1       | 14   | 0     | 14   | 0     | 14   | 14.0 | Isaiah Spiller  | 6      | 23   | 0     | 23  | 0      | 13   | ;   |
| Tank Bigsby             | 4       | 13   | 0     | 13   | 0     | 7    | 3.2  | Ainias Smith    | 1      | 1    | 0     | 1   | 0      | 1    |     |
| Shaun Shivers           | 2       | 7    | 0     | 7    | 0     | 7    | 3.5  |                 |        |      |       |     |        |      |     |
| Bo Nix                  | 3       | 12   | 10    | 2    | 0     | 11   | 0.7  |                 |        |      |       |     |        |      |     |
| Passing                 | C-A-I   | Ŷ    | /ds 1 | ГD   | Long  | J    | Sack | Passing         | C-A-I  | Y    | ′ds 1 | D   | Long   | J    | Sa  |
| Bo Nix                  | 6-8-0   |      | 41    | 0    | 12    |      | 1    | Zach Calzada    | 4-7-0  | . !  | 58    | 0   | 25     |      | 0   |
| Receiving               | TAR     | No.  | Yards | S Y/ | AC    | TD   | Long | Receiving       | TAR    | No.  | Yards | YA  | AC 1   | TD   | Lo  |
| Shaun Shivers           | 2       | 2    | 10    | 1    | 8     | 0    | 10   | Jalen Wydermyer | 3      | 2    | 34    | ç   | )      | 0    | 2   |
| John Samuel Shenker     | 2       | 1    | 12    | 8    | 8     | 0    | 12   | Demond Demas    | 1      | 1    | 16    | 4   | 4      | 0    | 1   |
| Demetris Robertson      | 1       | 1    | 10    |      | 1     | 0    | 10   | Ainias Smith    | 1      | 1    | 8     | 1   | 1      | 0    | 8   |
| Shedrick Jackson        | 1       | 1    | 5     |      | 1     | 0    | 5    | Jalen Preston   | 1      | 0    | 0     | C   | )      | 0    | (   |
| Punting                 | No.     | Yds  | Avg   | Lo   | ng    | In20 | тв   | Punting         | No.    | Yds  | Avg   | Lor | ng     | In20 |     |
| Oscar Chapman           | 1       | 44   | 44.0  | 44   | 4     | 1    | 0    |                 |        |      |       |     |        |      |     |
| Punt Returns            | No.     |      | Yards |      | TD    | L    | ong  | Punt Returns    | No.    |      | Yards | -   | TD     | L    | ong |
|                         |         |      |       |      |       |      |      | Ainias Smith    | 1      |      | 2     |     | 0      |      | 2   |
| Kick Returns            | No.     |      | Yards |      | TD    | L    | ong  | Kick Returns    | No.    |      | Yards | -   | TD     | L    | ong |
|                         |         |      |       |      |       |      |      | Devon Achane    | 1      |      | 10    |     | 0      |      | 10  |
| Tackles                 | UA-A    | 4    | Total |      | Sacks |      | TFL  | Tackles         | UA-    | Α    | Total | !   | Sacks  |      | TF  |
| Donovan Kaufman         | 2-1     |      | 3     |      | 0.0   |      | 0.0  | Andre White     | 2-3    |      | 5     |     | 0.0    |      | 0.  |
| Ladarius Tennison       | 2-0     |      | 2     |      | 0.0   |      | 0.0  | Aaron Hansford  | 1-3    |      | 4     |     | 0.0    |      | 0.  |
| Owen Pappoe             | 2-0     |      | 2     |      | 0.0   |      | 0.0  | Leon O'Neal     | 3-0    |      | 3     |     | 0.0    |      | 0.  |
| Smoke Monday            | 1-1     |      | 2     |      | 0.0   |      | 0.0  | Edgerrin Cooper | 1-1    |      | 2     |     | 0.0    |      | 0.  |
|                         |         |      |       |      |       |      |      | - 3             |        |      |       |     |        |      |     |

Qtr Time Scoring Play

1st 07:12 TAM - #47 S.Small 21 yd FG, 14-80, 05:21

1st 00:20 Aub - #26 A.Carlson 32 yd FG, 14-60, 06:52





R8

R6

P10

## 2nd Quarter

- 2-8 TAM12 (14:58) #10 Z.Calzada pass incomplete to #0 A.Smith broken up by #9 Z.McClain.
- 3-8 TAM12 (14:55) #10 Z.Calzada pass incomplete to #5 J.Preston.
- 4-8 TAM12 (14:48) #95 N.Constantinou punt 53 yards to the Aub35 #0 D.Robertson return 12 yards to the Aub47, out of bounds.
  - 3 plays, 2 yards, 00:38

#### Auburn drive starts at 14:35

- 1-10 Aub47 (14:34) #10 B.Nix pass incomplete to #6 J.Johnson.
- 2-10 Aub47 (14:28) #4 T.Bigsby rush for 10 yards gain to the TAM43 (#1 A.Hansford; #9 L.O'Neal), 1ST DOWN.
- 1-10 TAM43 (14:02) #10 B.Nix pass incomplete to #4 T.Bigsby.
- 2-10 TAM43 (13:56) #27 J.Hunter rush for 4 yards loss to the TAM47 (#45 E.Cooper).
- 3-14 TAM47 (13:21) #10 B.Nix sacked for loss of 3 yards to the TAM50 (#3 T.Johnson), fumble by #10 B.Nix recovered by Aub #10 B.Nix at TAM50, End Of Play.
- 4-17 TAM50 (12:45) #91 O.Chapman punt 34 yards to the TAM16, out of bounds. 5 plays, 3 yards, 01:59
- Texas A&M drive starts at 12:36
- 1-10 TAM16 (12:35) #6 D.Achane rush for 3 yards loss to the TAM13 (#29 D.Hall; #90 T.Fair).
- 2-13 TAM13 (12:04) #10 Z.Calzada pass incomplete to #2 C.Lane broken up by #23 R.McCreary.
- 3-13 TAM13 (11:58) #10 Z.Calzada pass incomplete to #0 A.Smith.
- 4-13 TAM13 (11:56) #95 N.Constantinou punt 43 yards to the Aub44 #0 D.Robertson return 5 yards to the Aub49, out of bounds.
  - 3 plays, -3 yards, 00:49

#### Auburn drive starts at 11:47

- 1-10 Aub49 (11:46) #27 J.Hunter rush for 0 yards to the Aub49 (#8 D.Leal; #32 A.White).
- 2-10 Aub49 (11:10) #10 B.Nix pass complete to #11 S.Jackson for 3 yards to the TAM48 (#7 T.Chappell).
- 3-7 TAM48 (10:33) #10 B.Nix pass incomplete to #11 S.Jackson QB hurried by #26 D.Richardson.
- 4-7 TAM48 (10:26) #91 O.Chapman punt 43 yards to the TAM05 fair catch by #0 A.Smith at TAM05 PENALTY Aub Personal Foul (#13 X9 L.Tennison) 15 yards from TAM05 to TAM20, 1ST DOWN.
  - 3 plays, -12 yards, 01:29

#### Texas A&M drive starts at 10:18

- 1-10 TAM20 (10:17) #10 Z.Calzada pass incomplete to #85 J.Wydermyer.
- 2-10 TAM20 (10:13) #28 I.Spiller rush for 18 yards gain to the TAM38 (#13 L.Tennison), 1ST DOWN.
- 1-10 TAM38 (09:41) #10 Z.Calzada pass complete to #85 J.Wydermyer for 4 yards to the TAM42 (#36 J.Simpson; #13 L.Tennison).
- 2-6 TAM42 (09:10) #28 I.Spiller rush for 3 yards gain to the TAM45 (#31 C.Wooten).
- 3-3 TAM45 (08:35) #10 Z.Calzada pass incomplete to #85 J.Wydermyer broken up by #21 S.Monday.
- 4-3 TAM45 (08:31) #95 N.Constantinou punt 37 yards to the Aub18 fair catch by #0 D.Robertson at Aub18.
  - 5 plays, 25 yards, 01:54

## Auburn drive starts at 08:24

- 1-10 Aub18 (08:23) #4 T.Bigsby rush for 3 yards gain to the Aub21 (#92 J.Peevy; #26 D.Richardson).
- 2-7 Aub21 (07:52) #10 B.Nix pass complete to #0 D.Robertson for 5 yards to the Aub26, out of bounds PENALTY Aub Ineligible
- Downfield on Pass (#56 T.Manning) 5 yards from Aub21 to Aub16. NO PLAY.
- 2-12 Aub16 (07:22) #10 B.Nix pass incomplete to #11 S.Jackson.
- 3-12 Aub16 (07:20) #10 B.Nix pass complete to #8 S.Shivers for 9 yards to the Aub25 (#45 E.Cooper).
- 4-3 Aub25 (06:37) #91 O.Chapman punt 45 yards to the TAM30 #0 A.Smith return 1 yard to the TAM31 (#67 J.Quattlebaum; #17
- E.Canion). Texas A&M drive starts at 06:24

## 3 plays, 7 yards, 02:00

| 1-10 | TAM31 | (06:23) #10 Z.Calzada pass complete to #85 J.Wydermyer for 14 yards to the TAM45, out of bounds, 1ST DOWN. | P7 |
|------|-------|--|----|
| 1-10 | TAM45 | (05:56) #6 D.Achane rush for 8 yards gain to the Aub47 (#21 S.Monday).                                     |    |
| 2-2  | Aub47 | (05:20) #6 D.Achane rush for 6 yards gain to the Aub41 (#13 L.Tennison), 1ST DOWN.                         | R8 |
| 1-10 | Aub41 | (04:55) #6 D.Achane rush for 11 yards gain to the Aub30 (#89 J.Pegues), 1ST DOWN.                          | R9 |
|      |       | (04:34) Timeout by Aub.  |    |

- 1-10 Aub30 (04:33) #6 D.Achane rush for 5 yards gain to the Aub25 (#29 D.Hall).
- 2-5 Aub25 (04:04) #6 D.Achane rush for 1 yard gain to the Aub24 (#9 Z.McClain).
- 3-4 Aub24 (03:22) #10 Z.Calzada pass incomplete to #1 D.Demas.
- 4-4 Aub24 (03:15) #47 S.Small field goal attempt from 42 yards NO GOOD, clock 03:15.
- 8 plays, 45 yards, 03:09

## Auburn drive starts at 03:15

- 1-10 Aub24 (03:14) #4 T.Bigsby rush for 1 yard loss to the Aub23 (#27 A.Johnson).
- 2-11 Aub23 (02:36) #10 B.Nix pass complete to #47 J.Shenker for 13 yards to the Aub36 (#26 D.Richardson), 1ST DOWN.
- 1-10 Aub36 (02:06) #10 B.Nix pass incomplete to #11 S.Jackson broken up by #7 T.Chappell.
- 2-10 Aub36 (02:02) #8 S.Shivers rush for 1 yard gain to the Aub37 (#45 E.Cooper).
- (01:22) Timeout by Aub.
- 3-9 Aub37 (01:21) #10 B.Nix pass incomplete to #6 J.Johnson.
- 4-9 Aub37 (01:16) PENALTY Aub False Start (#13 L.Tennison) 5 yards from Aub37 to Aub32. NO PLAY.
- 4-14 Aub32 (01:15) #91 O.Chapman punt 48 yards to the TAM20 fair catch by #0 A.Smith at TAM20.

5 plays, 8 yards, 02:04

#### Texas A&M drive starts at 01:11

- 1-10 TAM20 (01:10) #28 I.Spiller rush for 1 yard gain to the TAM21 (#99 T.Moultry).
- 2-9 TAM21 (00:44) #10 Z.Calzada pass complete to #5 J.Preston for 4 yards to the TAM25 (#29 D.Hall) PENALTY TAM Holding (#58 J.Johnson) 10 yards from TAM21 to TAM11. NO PLAY.
- 2-19 TAM11 (00:12) #28 I.Spiller rush for 12 yards gain to the TAM23 (#31 C.Wooten; #23 R.McCreary).

2 plays, 3 yards, 01:10

|         |       | Time  |   | 1st D | owns |   | Conve | ersions |         |          |           |
|---------|-------|-------|---|-------|------|---|-------|---------|---------|----------|-----------|
| Summary | Score | Poss  | R | Р     | Х    | Т | 3rd   | 4td     | Rushing | Passing  | Penalties |
| Auburn  | 0     | 07:32 | 1 | 1     | 0    | 2 | 0-4   | 0-0     | 7-6     | 3-9-0-25 | 3-25      |

POWERED BY genius sports

| NC44<br>Auburn vs Texa | port<br>as A8 | aM (Nov 06, | 2021) |   |   |   |     |     |       | Site: Bryan-College<br>Stat | e: Nov 06, 2021<br>Station, Texas<br>dium: Kyle Field<br>ndance: 109835 |
|------------------------|---------------|-------------|-------|---|---|---|-----|-----|-------|-----------------------------|---|
| Texas A&M              | 0             | 07:27       | 3     | 1 | 1 | 5 | 0-4 | 0-0 | 10-62 | 2-9-0-18                    | 1-10  |



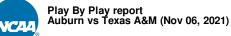


| SECOND QUARTER        | ł       |      |      |     |    |    |      | Aub TAM                            |
|-----------------------|---------|------|------|-----|----|----|------|------------------------------------|
| Score                 |         |      |      |     |    |    |      | 0 0                                |
| FIRST DOWNS           |         |      |      |     |    |    |      | 2 5                                |
| RUSHES-YARDS (N       | ET)     |      |      |     |    |    |      | 7-6 10-62                          |
| PASSING YDS (NET      | Γ)      |      |      |     |    |    |      | 25 18                              |
| Passes Cmp-Att-Int    |         |      |      |     |    |    |      | 3-9-0 2-9-0                        |
| TOTAL OFFENSE P       | LAYS-YA | ARDS |      |     |    |    |      | 16-31 19-80                        |
| Fumble Returns-Yard   | ls      |      |      |     |    |    |      | 0-0 0-0                            |
| Punt Returns-Yards    |         |      |      |     |    |    |      | 2-17 1-1                           |
| Kickoff Returns-Yard  | s       |      |      |     |    |    |      | 0-0 0-0                            |
| Interception Returns- | Yards   |      |      |     |    |    |      | 0-0 0-0                            |
| Punts (Number-Avg)    |         |      |      |     |    |    |      | 4-42.5 3-44.3                      |
| Fumbles-Lost          |         |      |      |     |    |    |      | 1-0 0-0                            |
| Penalties-Yards       |         |      |      |     |    |    |      | 3-25 1-10                          |
| Possession Time       |         |      |      |     |    |    |      | 07:32 07:27                        |
| Third-Down Conversion | ons     |      |      |     |    |    |      | 0 of 4 0 of 4                      |
| Fourth-Down Convers   | sions   |      |      |     |    |    |      | 0 of 0 0 of 0                      |
| Red-Zone Scores-Ch    | ances   |      |      |     |    |    |      | 0-0 0-0                            |
|                       |         | AUBL | JRN  |     |    |    |      | TEXAS A&M                          |
| Rushing               | No.     | Gain | Loss | Net | TD | Lg | Avg  | Rushing No. Gain Loss Net TD Lg Av |
| Tank Bigsby           | 3       | 13   | 1    | 12  | 0  | 10 | 4.0  | Isaiah Spiller 4 34 0 34 0 18 8    |
| Shaun Shivers         | 1       | 1    | 0    | 1   | 0  | 1  | 1.0  | Devon Achane 6 31 3 28 0 11 4      |
| Bo Nix                | 1       | 0    | 3    | -3  | 0  | 0  | -3.0 |                                    |
| Jarquez Hunter        | 2       | 0    | 4    | -4  | 0  | 0  | -2.0 |                                    |

| Shaun Shivers       | I     | I.  | 0     | 1    | 0     | I    | 1.0  |
|---------------------|-------|-----|-------|------|-------|------|------|
| Bo Nix              | 1     | 0   | 3     | -3   | 0     | 0    | -3.0 |
| Jarquez Hunter      | 2     | 0   | 4     | -4   | 0     | 0    | -2.0 |
| Passing             | C-A-I | Y   | ds    | TD   | Long  | ł    | Sack |
| Bo Nix              | 3-9-0 | 2   | 25    | 0    | 13    |      | 1    |
| Receiving           | TAR   | No. | Yard  | s YA | AC    | TD   | Long |
| John Samuel Shenker | 1     | 1   | 13    | 1    |       | 0    | 13   |
| Shaun Shivers       | 1     | 1   | 9     | e    | 6     | 0    | 9    |
| Shedrick Jackson    | 4     | 1   | 3     | 2    | ł     | 0    | 3    |
| Ja'Varrius Johnson  | 2     | 0   | 0     | (    | )     | 0    | 0    |
| Punting             | No.   | Yds | Avg   | Lor  | ng    | In20 | тв   |
| Oscar Chapman       | 4     | 170 | 42.5  | 48   | 3     | 2    | 0    |
| Punt Returns        | No.   |     | Yards |      | TD    | L    | .ong |
| Demetris Robertson  | 2     |     | 17    |      | 0     |      | 12   |
| Kick Returns        | No.   |     | Yards |      | TD    | L    | .ong |
| Tackles             | UA-A  | L I | Total | ;    | Sacks |      | TFL  |
| Ladarius Tennison   | 2-1   |     | 3     |      | 0.0   |      | 0.0  |
| Chandler Wooten     | 1-1   |     | 2     |      | 0.0   |      | 0.0  |
| Derick Hall         | 1-1   |     | 2     |      | 0.0   |      | 0.5  |
| Elijah Canion       | 0-1   |     | 1     |      | 0.0   |      | 0.0  |
|                     | • •   |     |       |      |       |      |      |

| Passing           | C-A-I | Yc  | is Ti | ) Lo | Long |      |  |
|-------------------|-------|-----|-------|------|------|------|--|
| Zach Calzada      | 2-9-0 | 18  | в О   | 1-   | 4    | 0    |  |
| Receiving         | TAR   | No. | Yards | YAC  | TD   | Long |  |
| Jalen Wydermyer   | 4     | 2   | 18    | 6    | 0    | 14   |  |
| Ainias Smith      | 2     | 0   | 0     | 0    | 0    | 0    |  |
| Jalen Preston     | 1     | 0   | 0     | 0    | 0    | 0    |  |
| Chase Lane        | 1     | 0   | 0     | 0    | 0    | 0    |  |
| Punting           | No.   | Yds | Avg   | Long | In20 | тв   |  |
| Nik Constantinou  | 3     | 133 | 44.3  | 53   | 1    | 0    |  |
| Punt Returns      | No.   |     | Yards | TD   | L    | .ong |  |
| Ainias Smith      | 1     |     | 1     | 0    |      | 1    |  |
| Kick Returns      | No.   |     | Yards | TD   | L    | .ong |  |
| Tackles           | UA-A  |     | Total | Sack | s    | TFL  |  |
| Edgerrin Cooper   | 3-0   |     | 3     | 0.0  |      | 1.0  |  |
| Demani Richardson | 1-1   |     | 2     | 0.0  |      | 0.0  |  |
| Aaron Hansford    | 0-1   |     | 1     | 0.0  |      | 0.0  |  |
| Andre White       | 0-1   |     | 1     | 0.0  |      | 0.0  |  |
|                   |       |     |       |      |      | V-H  |  |





# **3rd Quarter**

|   |      |            | Siù Qualter   |     |
|---|------|------------|---|-----|
|   |      |            | #26 A.Carlson kickoff 65 yards to the TAM00, Touchback.   |     |
|   |      |            | rive starts at 15:00  |     |
|   | 1-10 |            | (14:59) #28 I.Spiller rush for 4 yards loss to the TAM21 (#13 L.Tennison).  |     |
|   |      | TAM21      | (14:22) #10 Z.Calzada pass complete to #28 I.Spiller for 3 yards to the TAM24 (#13 L.Tennison; #31 C.Wooten).     |     |
|   | 3-11 | TAM24      | (13:49) #10 Z.Calzada pass incomplete to #1 D.Demas broken up by #36 J.Simpson.                                   |     |
|   |      |            | (13:45) #95 N.Constantinou punt 54 yards to the Aub22 #0 D.Robertson return 6 yards to the Aub28 (#24 C.Russell). |     |
|   |      |            | 3 plays1 yards. 01:28   |     |
|   | Aubu | rn drive   | starts at 13:32   |     |
|   |      |            | (13:31) #4 T.Bigsby rush for 10 yards gain to the Aub38 (#27 A.Johnson; #32 A.White), 1ST DOWN.                   | R11 |
|   |      |            | (13:00) #10 B.Nix pass complete to #80 Z.Capers for 6 yards to the Aub44 (#7 T.Chappell).                         |     |
|   |      |            | (12:33) #4 T.Bigsby rush for 2 yards gain to the Aub46 (#8 D.Leal; #1 A.Hansford).                                |     |
|   |      |            | #10 B.Nix pass complete to #86 L.Deal for 15 yards to the TAM39, out of bounds, 1ST DOWN.                         | P12 |
|   |      |            | (11:20) #4 T.Bigsby rush for 9 yards gain to the TAM30 (#9 L.O'Neal; #32 A.White), out of bounds.                 | 112 |
|   | 1-10 | I AIVIO    | (10:42) Timeout by Aub.   |     |
|   | 2-1  | TAMOO      | #10 B.Nix pass complete to #47 J.Shenker for 13 yards to the TAM17 (#2 M.Clemons), 1ST DOWN.                      | P13 |
|   |      |            |   | FIS |
|   |      |            | (10:09) #4 T.Bigsby rush for 1 yard gain to the TAM16 (#17 J.Jones), out of bounds.                               |     |
|   |      |            | (09:32) #10 B.Nix pass incomplete QB hurried by #7 T.Chappell.  |     |
|   |      |            | (09:25) #10 B.Nix pass incomplete to #5 K.Hudson.   |     |
|   | 4-9  | I AIVI I 6 | (09:19) #26 A.Carlson field goal attempt from 33 yards NO GOOD, clock 09:16.                                      |     |
|   | -    |            | 10 plays, 56 yards, 04:16   |     |
|   |      |            | rive starts at 09:16  |     |
|   | -    |            |   | -   |
|   |      | TAM19      | (08:34) #10 Z.Calzada pass complete to #81 C.Chapman for 49 yards to the Aub32, End Of Play, 1ST DOWN.            | P10 |
|   |      | Aub32      | (07:59) #10 Z.Calzada pass complete to #81 C.Chapman for 10 yards to the Aub22, out of bounds, 1ST DOWN.          | P11 |
|   |      | Aub22      | (07:30) #6 D.Achane rush for 0 yards to the Aub22 (#89 J.Pegues).   |     |
|   |      | Aub22      | (06:59) #10 Z.Calzada pass complete to #0 A.Smith for 18 yards to the Aub04, End Of Play, 1ST DOWN.               | P12 |
|   | 1-G  | Aub04      | PENALTY TAM False Start (#55 K.Green) 5 yards from Aub04 to Aub09. NO PLAY.                                       |     |
|   | 1-G  | Aub09      | (06:10) PENALTY TAM False Start (#42 M.Wright) 5 yards from Aub09 to Aub14. NO PLAY.                              |     |
|   |      |            | (05:46) Timeout by TAM.   |     |
|   | 1-G  | Aub14      | (05:45) #10 Z.Calzada pass incomplete to #0 A.Smith.  |     |
|   |      | Aub14      | (05:39) #10 Z.Calzada pass complete to #85 J.Wydermyer for 1 yard to the Aub13 (#1 D.Kaufman; #29 D.Hall) PENALTY |     |
|   |      |            | TAM Holding (#58 J.Johnson) 10 yards from Aub13 to Aub23.   |     |
|   | 2-G  | Aub23      | (05:10) #10 Z.Calzada rush for 10 yards gain to the Aub13 (#21 S.Monday).   |     |
|   |      | Aub13      | (04:15) #28 I.Spiller rush for 1 yard gain to the Aub12 (#9 Z.McClain).   |     |
|   |      | Aub12      | (03:41) #47 S.Small field goal attempt from 29 yards GOOD, clock 03:39.   |     |
| Г | ŤŬ   | 710012     | Auburn 3, Texas A&M 6.  | T   |
| L |      |            | 10 plays, 68 vards, 05:37   |     |
|   |      |            |   |     |
|   | Aubu | rn driva   | #36 C.Davis kickoff 65 yards to the Aub00, Touchback.<br>starts at 03:39  |     |
|   |      |            |   |     |
|   |      | Aub25      | (03:37) #10 B.Nix pass complete to #4 T.Bigsby for 1 yard to the Aub26 (#45 E.Cooper).                            |     |
|   |      | Aub26      | (03:09) #10 B.Nix pass complete to #8 S.Shivers for 4 yards to the Aub30 (#1 A.Hansford).                         |     |
|   |      | Aub30      | (02:29) PENALTY Aub False Start (#5 K.Hudson) 5 yards from Aub30 to Aub25. NO PLAY.                               |     |
|   |      | Aub25      | (02:11) #10 B.Nix pass incomplete to #11 S.Jackson broken up by #7 T.Chappell.                                    |     |
|   | 4-10 | Aub25      | (02:07) #91 O.Chapman punt 63 yards to the TAM12, out of bounds.  |     |
|   | -    |            | 3 plays, 0 yards, 01:40   |     |
|   |      |            | rive starts at 01:59  | _   |
|   |      |            | (01:58) #28 I.Spiller rush for 23 yards gain to the TAM35 (#0 O.Pappoe), 1ST DOWN.                                | R13 |
|   |      |            | (01:22) #28 I.Spiller rush for 2 yards gain to the TAM37 (#39 D.Brooks).  |     |
|   |      |            | (00:47) #10 Z.Calzada pass incomplete to #1 D.Demas.  |     |
|   | 3-8  | TAM37      | (00:44) #10 Z.Calzada pass complete to #0 A.Smith for 18 yards to the Aub45 (#21 S.Monday), 1ST DOWN.             | P14 |

3-8 TAM37 (00:44) #10 Z.Calzada pass complete to #0 A.Smith for 18 yards to the Aub45 (#21 S.Monday), 1ST DOWN. 1-10 Aub45 (00:12) #28 I Spiller rush for 15 yards gain to the Aub30 (#1 D Kaufman), 1ST DOWN P14 R15

| 1-10 Aub45 | (00:12) #28 I.Spiller rush for | 15 yards gain to the Aub30 (#1 D.Kaufman), 1ST DOWN. |
|------------|--------------------------------|--|
|            |                                |  |

|           |       | Time  |   | 1st D | owns |   | Conve | ersions |         |           |           |  |
|-----------|-------|-------|---|-------|------|---|-------|---------|---------|-----------|-----------|--|
| Summary   | Score | Poss  | R | Р     | Х    | Т | 3rd   | 4td     | Rushing | Passing   | Penalties |  |
| Auburn    | 0     | 05:56 | 1 | 2     | 0    | 3 | 1-3   | 0-0     | 4-22    | 5-8-0-39  | 1-5       |  |
| Texas A&M | 3     | 09:03 | 2 | 4     | 0    | 6 | 1-3   | 0-0     | 7-47    | 7-10-0-98 | 3-20      |  |





| THIRD QUARTER   |  |   |   |  |  |  |   | Aub  |  |  |  | TAM   |  |  |
|---|--|---|---|--|--|--|---|--|--|--|--|---|--|--|
| Score   |  |   |   |  |  |  |   | 0  |  |  |  | 3   |  |  |
| FIRST DOWNS   |  |   |   |  |  |  |   | 3  |  |  |  | 6   |  |  |
| RUSHES-YARDS (NE  | Τ)   |   |   |  |  |  |   | 4-22   |  |  |  | 7-47  |  |  |
| PASSING YDS (NET)   |  |   |   |  |  |  |   | 39   |  |  |  | 98  |  |  |
| Passes Cmp-Att-Int  |  |   |   |  |  |  |   | 5-8-0  |  |  |  | 7-10-0  | 0  |  |
| TOTAL OFFENSE PL  | AYS-YAF  | RDS   |   |  |  |  |   | 12-61  |  |  |  | 17-14   | 5  |  |
| Fumble Returns-Yards  |  |   |   |  |  |  |   | 0-0  |  |  |  | 0-0   |  |  |
| Punt Returns-Yards  |  |   |   |  |  |  |   | 1-6  |  |  |  | 0-0   |  |  |
| Kickoff Returns-Yards   |  |   |   |  |  |  |   | 0-0  |  |  |  | 0-0   |  |  |
| Interception Returns-Y  | ards   |   |   |  |  |  |   | 0-0  |  |  |  | 0-0   |  |  |
| Punts (Number-Avg)  |  |   |   |  |  |  |   | 1-63.0   |  |  |  | 1-54.0  | C  |  |
| Fumbles-Lost  |  |   |   |  |  |  |   | 0-0  |  |  |  | 0-0   |  |  |
| Penalties-Yards   |  |   |   |  |  |  |   | 1-5  |  |  |  | 3-20  |  |  |
| Possession Time   |  |   |   |  |  |  |   | 05:56  |  |  |  | 09:03   | 3  |  |
| Third-Down Conversior   | is   |   |   |  |  |  |   | 1 of 3   |  |  |  | 1 of 3  | 3  |  |
| Fourth-Down Conversion  | ons  |   |   |  |  |  |   | 0 of 0   |  |  |  | 0 of 0  | )  |  |
| Red-Zone Scores-Char  | nces   |   |   |  |  |  |   | 0-1  |  |  |  | 1-1   |  |  |
|   |  | AUBU  | RN  |  |  |  |   | т  | EXAS   | A&M  |  |   |  |  |
|   |  |   |   |  |  | -  |   | NI -   | 0  | -  | NI.1   | TD  | ١٣   | ۸.   |
| Rushing   | No.  | Gain  | Loss  | Net TI   | D L  | g Avg  | Rushing   | No.  | Gain   | Loss   | Net  | טו  | Lg   | A  |
|   | <b>No.</b>   | Gain<br>22  | <b>Loss</b><br>0  | Net TI<br>22 0   |  |  | Isaiah Spiller  | <b>NO.</b><br>5  | 41   | Loss<br>4  | <b>Net</b><br>37   | 0   | <b>Lg</b><br>23  |  |
|   |  |   |   |  |  |  |   |  |  |  |  |   | -  | 7.   |
|   |  |   |   |  |  |  | Isaiah Spiller  | 5  | 41   | 4  | 37   | 0   | 23   | 7.<br>10   |
| Tank Bigsby   |  | 22  |   | 22 0   | ) 1(   |  | Isaiah Spiller<br>Zach Calzada  | 5<br>1   | 41<br>10<br>0  | 4<br>0<br>0  | 37<br>10   | 0<br>0  | 23<br>10<br>0  | 7.<br>10<br>0.   |
| Tank Bigsby<br>Passing  | 4  | 22<br>Y   | 0   | 22 0<br>D Lo   | ng   | 0 5.5  | Isaiah Spiller<br>Zach Calzada<br>Devon Achane  | 5<br>1<br>1  | 41<br>10<br>0<br>•   | 4<br>0<br>0  | 37<br>10<br>0  | 0<br>0<br>0   | 23<br>10<br>0  | 7.<br>10<br>0.   |
| Tank Bigsby<br>Passing<br>Bo Nix  | 4<br><b>C-A-I</b>  | 22<br>Y   | 0<br>ds T   | 22 0<br>D Lo   | ng   | 0 5.5<br>Sack<br>0   | Isaiah Spiller<br>Zach Calzada<br>Devon Achane<br><b>Passing</b><br>Zach Calzada  | 5<br>1<br>1<br><b>C-A</b> -  | 41<br>10<br>0<br>•   | 4<br>0<br>0<br>Yds   | 37<br>10<br>0<br><b>TD</b>   | 0<br>0<br><b>Long</b><br>49   | 23<br>10<br>0  | Av<br>7.<br>10<br>0.<br>Sacl<br>0<br>Lon   |
| Tank Bigsby<br>Passing<br>Bo Nix<br>Receiving   | 4<br><b>C-A-I</b><br>5-8-0   | 22<br>Yo  | 0<br>ds T<br>9 0  | 22 0<br>D Lo   | ng<br>5  | 5.5<br>Sack  | Isaiah Spiller<br>Zach Calzada<br>Devon Achane<br><b>Passing</b><br>Zach Calzada<br><b>Receiving</b>  | 5<br>1<br>1<br><b>C-A-</b><br>7-10-  | 41<br>10<br>0<br>•   | 4<br>0<br>0<br><b>Yds</b><br>98  | 37<br>10<br>0<br><b>TD</b><br>0  | 0<br>0<br><b>Long</b><br>49   | 23<br>10<br>0  | 7.<br>10<br>0.<br><b>Sacl</b><br>0   |
| Tank Bigsby<br>Passing<br>Bo Nix<br>Receiving<br>Luke Deal  | 4<br><b>C-A-I</b><br>5-8-0<br><b>TAR</b>   | 22<br>Y<br>3<br>No.   | 0<br>ds Ti<br>9 C<br>Yards  | 22 0<br>D Lo<br>) 1<br>YAC   | ng<br>5<br>TD  | 0 5.5<br>Sack<br>0<br>Long   | Isaiah Spiller<br>Zach Calzada<br>Devon Achane<br><b>Passing</b><br>Zach Calzada  | 5<br>1<br>1<br><b>C-A</b> -<br>7-10-<br><b>TAR</b>   | 41<br>10<br>0<br>•<br>•<br>•<br>•<br>•   | 4<br>0<br><b>Yds</b><br>98<br><b>Yards</b>   | 37<br>10<br>0<br><b>TD</b><br>0<br><b>Y</b>  | 0<br>0<br><b>Long</b><br>49   | 23<br>10<br>0<br>9   | 7.<br>10<br>0.<br><b>Sac</b><br>0<br><b>Lon</b><br>49  |
| Tank Bigsby Passing Bo Nix Receiving Luke Deal John Samuel Shenker  | 4<br><b>C-A-I</b><br>5-8-0<br><b>TAR</b><br>1  | 22<br>Y<br>3<br>No.<br>1                                    | 0<br>ds T<br>19 0<br>Yards<br>15  | 22 0<br>D Lo<br>D 1<br>YAC<br>1  | ng<br>5<br>TD<br>0   | 0 5.5<br>Sack<br>0<br>Long<br>15   | Isaiah Spiller<br>Zach Calzada<br>Devon Achane<br><b>Passing</b><br>Zach Calzada<br><b>Receiving</b><br>Caleb Chapman<br>Ainias Smith   | 5<br>1<br>1<br><b>C-A-</b><br>7-10-<br><b>TAR</b><br>2   | 41<br>10<br>0<br>•<br>•<br>•<br>•<br>•<br>•<br>•<br>•<br>•<br>•<br>•<br>•<br>•<br>•<br>•<br>•<br>• | 4<br>0<br><b>Yds</b><br>98<br><b>Yards</b><br>59   | 37<br>10<br>0<br><b>TD</b><br>0<br><b>Y</b> /  | 0<br>0<br><b>Long</b><br>49<br><b>AC</b>  | 23<br>10<br>0<br>g   | 7.<br>10<br>0.<br><b>Saci</b><br>0<br><b>Lon</b>   |
| Tank Bigsby Passing Bo Nix Receiving Luke Deal John Samuel Shenker Ze'Vian Capers   | 4<br><b>C-A-I</b><br>5-8-0<br><b>TAR</b><br>1<br>1   | 22<br>Yr<br>3<br>No.<br>1<br>1                              | 0<br>ds T<br>19 0<br>Yards<br>15<br>13  | 22 0<br><b>D Lo</b><br>) 1<br><b>YAC</b><br>1<br>12  | ng<br>5<br>TD<br>0<br>0  | 0 5.5<br>Sack<br>0<br>Long<br>15<br>13   | Isaiah Spiller<br>Zach Calzada<br>Devon Achane<br><b>Passing</b><br>Zach Calzada<br><b>Receiving</b><br>Caleb Chapman<br>Ainias Smith<br>Isaiah Spiller   | 5<br>1<br>1<br><b>C-A-</b><br>7-10-<br><b>TAR</b><br>2<br>3  | 41<br>10<br>0<br><b>1</b><br>0<br><b>No.</b><br>2<br>2   | 4<br>0<br><b>Yds</b><br>98<br><b>Yards</b><br>59<br>36   | 37<br>10<br>0<br><b>TD</b><br>0<br><b>Y</b><br>7<br>6  | 0<br>0<br><b>Long</b><br>49<br><b>AC</b>  | 23<br>10<br>0<br>g<br>TD<br>0<br>0   | 7.<br>10<br>0.<br><b>Sac</b><br>0<br><b>Lon</b><br>49<br>18  |
| Tank Bigsby Passing Bo Nix Receiving Luke Deal John Samuel Shenker Ze'Vian Capers Shaun Shivers   | 4<br><b>C-A-I</b><br>5-8-0<br><b>TAR</b><br>1<br>1<br>1  | 22<br>Yo<br>3<br>No.<br>1<br>1<br>1<br>1                    | 0<br>ds T<br>19 0<br>Yards<br>15<br>13<br>6<br>4  | 22 0<br><b>D Lo</b><br><b>)</b> 1<br><b>YAC</b><br>1<br>12<br>0<br>9   | ng<br>5<br>TD<br>0<br>0<br>0   | D 5.5<br>Sack<br>0<br>Long<br>15<br>13<br>6<br>4   | Isaiah Spiller<br>Zach Calzada<br>Devon Achane<br><b>Passing</b><br>Zach Calzada<br><b>Receiving</b><br>Caleb Chapman<br>Ainias Smith<br>Isaiah Spiller<br>Jalen Wydermyer  | 5<br>1<br>1<br><b>C-A</b> -<br>7-10-<br><b>TAR</b><br>2<br>3<br>1  | 41<br>10<br>0<br><b>1</b><br><b>No.</b><br>2<br>2<br>2<br>1  | 4<br>0<br>98<br><b>Yards</b><br>59<br>36<br>3<br>1   | 37<br>10<br>0<br><b>TD</b><br>0<br>5<br>7<br>6<br>6<br>6   | 0<br>0<br><b>Long</b><br>49<br><b>AC</b><br>3<br>7<br>5<br>5  | 23<br>10<br>0<br>g<br>TD<br>0<br>0<br>0  | 7.<br>10<br>0.<br><b>Sac</b><br>0<br><b>Lon</b><br>18<br>3<br>1  |
| Rushing         Tank Bigsby         Passing         Bo Nix         Receiving         Luke Deal         John Samuel Shenker         Ze'Vian Capers         Shaun Shivers         Punting         Oscar Chapman   | 4<br><b>C-A-I</b><br>5-8-0<br><b>TAR</b><br>1<br>1<br>1<br>1<br>1  | 22<br>Yo<br>3<br>No.<br>1<br>1<br>1<br>1<br>1<br>1          | 0<br>ds T<br>19 0<br>Yards<br>15<br>13<br>6   | 22 0<br><b>D Lo</b><br>0 1<br><b>YAC</b><br>1<br>12<br>0   | ng<br>5<br>TD<br>0<br>0<br>0<br>0<br>0                                 | D 5.5<br>Sack<br>0<br>Long<br>15<br>13<br>6<br>4   | Isaiah Spiller<br>Zach Calzada<br>Devon Achane<br><b>Passing</b><br>Zach Calzada<br><b>Receiving</b><br>Caleb Chapman<br>Ainias Smith<br>Isaiah Spiller   | 5<br>1<br>1<br><b>C-A-</b><br>7-10-<br><b>TAR</b><br>2<br>3<br>1<br>1  | 41<br>10<br>0<br><b>I</b><br><b>No.</b><br>2<br>2<br>2<br>1<br>1<br>1                              | 4<br>0<br>7<br>98<br>7<br>98<br>7<br>98<br>59<br>36<br>3   | 37<br>10<br>0<br><b>TD</b><br>0<br><b>Y</b><br>7<br>6  | 0<br>0<br><b>Long</b><br>49<br><b>AC</b><br>7<br>5<br>5<br>7  | 23<br>10<br>0<br>g<br>TD<br>0<br>0<br>0<br>0   | 7.<br>10<br>0.<br><b>Sacl</b><br>0<br><b>Lon</b><br>18<br>3  |
| Tank Bigsby Passing Bo Nix Receiving Luke Deal John Samuel Shenker Ze'Vian Capers Shaun Shivers Punting   | 4<br><b>C-A-I</b><br>5-8-0<br><b>TAR</b><br>1<br>1<br>1<br>1<br>1<br>No.   | 22<br>Yo.<br>3<br>No.<br>1<br>1<br>1<br>1<br>1<br>Yds<br>63 | 0<br>ds T<br>9 0<br>Yards<br>15<br>13<br>6<br>4<br>Avg  | 22 0<br><b>D Lo</b><br><b>)</b> 1<br><b>YAC</b><br>1<br>12<br>0<br>9<br><b>Long</b>                              | ng<br>5<br>TD<br>0<br>0<br>0<br>0<br>0<br>0<br>0<br>0<br>0             | 5.5       Sack       0       Long       15       13       6       4       0       TB       0   | Isaiah Spiller<br>Zach Calzada<br>Devon Achane<br><b>Passing</b><br>Zach Calzada<br><b>Receiving</b><br>Caleb Chapman<br>Ainias Smith<br>Isaiah Spiller<br>Jalen Wydermyer<br><b>Punting</b>  | 5<br>1<br>1<br><b>C-A-</b><br>7-10-<br><b>TAR</b><br>2<br>3<br>1<br>1<br>1<br><b>No.</b>   | 41<br>10<br>0<br><b>1</b><br>0<br><b>No.</b><br>2<br>2<br>2<br>2<br>1<br>1<br>1<br>7<br>4<br>5     | 4<br>0<br><b>Yds</b><br>98<br><b>Yards</b><br>59<br>36<br>3<br>1<br>1<br><b>Avg</b>  | 37<br>10<br>0<br><b>TD</b><br>3<br>7<br>6<br>6<br>6<br>6<br>6<br>6<br>6<br>7<br>7<br>5<br>4  | 0<br>0<br><b>Long</b><br>49<br><b>AC</b><br>7<br>5<br>5<br>7  | 23<br>10<br>0<br>9<br>7<br>7<br>0<br>0<br>0<br>0<br>0<br>0<br>0<br>0<br>1<br>0<br>2<br>0<br>0<br>0<br>0<br>0<br>0<br>0<br>0<br>0 | 7.<br>10<br>0.<br><b>Sacl</b><br>0<br><b>Lon</b><br>18<br>3<br>1<br>1<br><b>T</b><br>(                                       |
| Tank Bigsby Passing Bo Nix Receiving Luke Deal John Samuel Shenker Ze'Vian Capers Shaun Shivers Punting Oscar Chapman   | 4<br><b>C-A-I</b><br>5-8-0<br><b>TAR</b><br>1<br>1<br>1<br><b>No.</b><br>1<br><b>No.</b>   | 22<br>Yo.<br>3<br>No.<br>1<br>1<br>1<br>1<br>1<br>Yds<br>63 | 0<br>39 0<br>Yards<br>15<br>13<br>6<br>4<br>Avg<br>63.0<br>Yards  | 22 0<br><b>D Lo</b><br><b>)</b> 1<br><b>YAC</b><br>1<br>12<br>0<br>9<br><b>Long</b><br>63<br><b>TD</b>           | ng<br>5<br>TD<br>0<br>0<br>0<br>0<br>0<br>0<br>0<br>0<br>0             | 0       5.5         Sack       0         Long       15         13       6         4       0         TB       15                                      | Isaiah Spiller<br>Zach Calzada<br>Devon Achane<br><b>Passing</b><br>Zach Calzada<br><b>Receiving</b><br>Caleb Chapman<br>Ainias Smith<br>Isaiah Spiller<br>Jalen Wydermyer<br><b>Punting</b><br>Nik Constantinou  | 5<br>1<br>1<br><b>C-A-</b><br>7-10-<br><b>TAR</b><br>2<br>3<br>1<br>1<br>1<br><b>No.</b><br>1  | 41<br>10<br>0<br><b>1</b><br>0<br><b>No.</b><br>2<br>2<br>2<br>2<br>1<br>1<br>1<br>7<br>4<br>5     | 4<br>0<br><b>Yds</b><br>98<br><b>Yards</b><br>59<br>36<br>3<br>1<br>1<br><b>Avg</b><br>54.0  | 37<br>10<br>0<br><b>TD</b><br>3<br>7<br>6<br>6<br>6<br>6<br>6<br>6<br>6<br>7<br>7<br>5<br>4  | 0<br>0<br><b>Long</b><br>49<br><b>AC</b><br>3<br>7<br>5<br>5<br>5<br>1<br>9   | 23<br>10<br>0<br>9<br>7<br>7<br>0<br>0<br>0<br>0<br>0<br>0<br>0<br>0<br>1<br>0<br>2<br>0<br>0<br>0<br>0<br>0<br>0<br>0<br>0<br>0 | 7.<br>10<br>0.<br><b>Sac</b><br>0<br><b>Lon</b><br>49<br>18<br>3<br>1<br>1<br><b>T</b>                                       |
| Tank Bigsby Passing Bo Nix Receiving Luke Deal John Samuel Shenker Ze'Vian Capers Shaun Shivers Punting Oscar Chapman Punt Returns Demetris Robertson   | 4<br><b>C-A-I</b><br>5-8-0<br><b>TAR</b><br>1<br>1<br>1<br><b>No.</b><br>1<br><b>No.</b><br>1<br><b>No.</b><br>1<br><b>No.</b><br>1    | 22<br>Yo<br>3<br>No.<br>1<br>1<br>1<br>1<br>1<br>Yds<br>63  | 0<br>ds T<br>9 0<br>Yards<br>15<br>13<br>6<br>4<br>Avg<br>63.0<br>Yards<br>6  | 22 0<br><b>D Lo</b><br><b>YAC</b><br>1<br>12<br>0<br>9<br><b>Long</b><br>63<br><b>TD</b><br>0                    | ng<br>5<br>TD<br>0<br>0<br>0<br>0<br>0<br>0<br>0<br>0<br>0             | 5.5         Sack         0         Long         15         13         6         4         0         TB         0         Long         6              | Isaiah Spiller<br>Zach Calzada<br>Devon Achane<br><b>Passing</b><br>Zach Calzada<br><b>Receiving</b><br>Caleb Chapman<br>Ainias Smith<br>Isaiah Spiller<br>Jalen Wydermyer<br><b>Punting</b><br>Nik Constantinou  | 5<br>1<br>1<br><b>C-A-</b><br>7-10-<br><b>TAR</b><br>2<br>3<br>1<br>1<br>1<br><b>No.</b><br>1<br><b>No.</b>  | 41<br>10<br>0<br><b>1</b><br>0<br><b>No.</b><br>2<br>2<br>2<br>2<br>1<br>1<br>1<br>7<br>4<br>5     | 4<br>0<br>98<br><b>Yards</b><br>59<br>36<br>3<br>1<br>1<br><b>Avg</b><br>54.0<br><b>Yards</b>                                      | 37<br>10<br>0<br><b>TD</b><br>0<br><b>Y</b><br>6<br>6<br>6<br>6<br>6<br>6<br>6<br>7<br>7<br>7<br>6<br>6<br>7<br>7<br>7<br>7<br>7<br>7<br>7 | 0<br>0<br>49<br>42<br>3<br>7<br>5<br>5<br>5<br>19<br>4<br><b>TD</b>   | 23<br>10<br>0<br>9<br>7<br>7<br>0<br>0<br>0<br>0<br>0<br>0<br>0<br>1<br>n20<br>0<br>0<br>L                                       | 7.<br>10<br>0<br><b>Sac</b><br>0<br><b>Lon</b><br>49<br>18<br>3<br>1<br><b>T</b><br>(<br>0<br><b>ong</b>                     |
| Tank Bigsby Passing Bo Nix Receiving Luke Deal John Samuel Shenker Ze'Vian Capers Shaun Shivers Punting Doscar Chapman Punt Returns Demetris Robertson Kick Returns   | 4<br><b>C-A-I</b><br>5-8-0<br><b>TAR</b><br>1<br>1<br>1<br><b>No.</b><br>1<br><b>No.</b>   | 22<br>Yo.<br>3<br>No.<br>1<br>1<br>1<br>1<br>Yds<br>63      | 0<br>39 0<br>Yards<br>15<br>13<br>6<br>4<br>Avg<br>63.0<br>Yards  | 22 0<br><b>D Lo</b><br><b>)</b> 1<br><b>YAC</b><br>1<br>12<br>0<br>9<br><b>Long</b><br>63<br><b>TD</b>           | ng<br>5<br>TD<br>0<br>0<br>0<br>0<br><b>In2</b> (<br>1                 | 5.5       Sack       0       Long       15       13       6       4       0       TB       0       Long  | Isaiah Spiller<br>Zach Calzada<br>Devon Achane<br><b>Passing</b><br>Zach Calzada<br><b>Receiving</b><br>Caleb Chapman<br>Ainias Smith<br>Isaiah Spiller<br>Jalen Wydermyer<br><b>Punting</b><br>Nik Constantinou<br><b>Punt Returns</b>   | 5<br>1<br>1<br><b>C-A-</b><br>7-10-<br><b>TAR</b><br>2<br>3<br>1<br>1<br>1<br><b>No.</b><br>1  | 41<br>10<br>0<br><b>No.</b><br>2<br>2<br>1<br>1<br>1<br><b>Yds</b><br>54                           | 4<br>0<br><b>Yds</b><br>98<br><b>Yards</b><br>59<br>36<br>3<br>1<br>1<br><b>Avg</b><br>54.0  | 37<br>10<br>0<br><b>TD</b><br>0<br><b>Y</b><br>7<br>6<br>6<br>6<br>6<br>6<br>6<br>7<br>7<br>7<br>6<br>6<br>6<br>7<br>7<br>7<br>7<br>7<br>7 | 0<br>0<br><b>Long</b><br>49<br><b>AC</b><br>3<br>7<br>5<br>5<br>5<br>1<br>9   | 23<br>10<br>0<br>9<br>7<br>7<br>0<br>0<br>0<br>0<br>0<br>0<br>0<br>1<br>n20<br>0<br>0<br>L                                       | 7<br>10<br>0<br><b>Sac</b><br>0<br>49<br>18<br>3<br>1<br><b>T</b><br>(<br>0<br>oong  |
| Tank Bigsby Passing Bo Nix Receiving Luke Deal John Samuel Shenker Ze'Vian Capers Shaun Shivers Punting Oscar Chapman Punt Returns Demetris Robertson Kick Returns Tackles  | 4<br><b>C-A-I</b><br>5-8-0<br><b>TAR</b><br>1<br>1<br>1<br><b>No.</b><br>1<br><b>No.</b><br>1<br><b>No.</b><br>1<br><b>No.</b><br>UA-A | 22<br>Yo.<br>3<br>No.<br>1<br>1<br>1<br>1<br>Yds<br>63      | 0<br>ds T<br>9 0<br>Yards<br>15<br>13<br>6<br>4<br>Avg<br>63.0<br>Yards<br>6<br>Yards<br>7<br>ards<br>7<br>Total  | 22 0<br><b>D</b> Lo<br>1<br><b>YAC</b><br>1<br>12<br>0<br>9<br>Long<br>63<br><b>TD</b><br>0<br><b>TD</b><br>Sacl | ng<br>5<br>TD<br>0<br>0<br>0<br>0<br>In2(<br>1                         | <ul> <li>5.5</li> <li>Sack</li> <li>0</li> <li>Long</li> <li>4</li> <li>TB</li> <li>0</li> <li>Long</li> <li>6</li> <li>Long</li> <li>TFL</li> </ul> | Isaiah Spiller<br>Zach Calzada<br>Devon Achane<br><b>Passing</b><br>Zach Calzada<br><b>Receiving</b><br>Caleb Chapman<br>Ainias Smith<br>Isaiah Spiller<br>Jalen Wydermyer<br><b>Punting</b><br>Nik Constantinou<br><b>Punt Returns</b><br>Kick Returns<br>Tackles                                  | 5<br>1<br>1<br><b>C-A-</b><br>7-10-<br><b>TAR</b><br>2<br>3<br>1<br>1<br>1<br><b>No.</b><br>1<br><b>No.</b><br><b>No.</b><br><b>UA-</b>                      | 41<br>10<br>0<br>1<br>2<br>2<br>1<br>1<br>1<br>Yds<br>54   | 4<br>0<br>98<br><b>Yards</b><br>59<br>36<br>3<br>1<br><b>Avg</b><br>54.0<br><b>Yards</b><br><b>Yards</b>                           | 37<br>10<br>0<br><b>TD</b><br>0<br><b>Y</b><br>7<br>6<br>6<br>6<br>6<br>6<br>6<br>7<br>7<br>7<br>6<br>6<br>6<br>7<br>7<br>7<br>7<br>7<br>7 | 0<br>0<br><b>Long</b><br>49<br>AC<br>7<br>3<br>7<br>5<br>5<br>7<br>5<br>7<br>7<br>5<br>7<br>7<br>5<br>7<br>7<br>7<br>7<br>7<br>7<br>7   | 23<br>10<br>0<br>9<br>7<br>7<br>0<br>0<br>0<br>0<br>0<br>0<br>0<br>1<br>n20<br>0<br>0<br>L                                       | 7.<br>10<br>0<br><b>Sacc</b><br>0<br><b>Lon</b><br>49<br>18<br>3<br>1<br>T<br>(<br>0<br><b>ong</b><br><b>TFL</b>             |
| Tank Bigsby Passing Bo Nix Receiving Luke Deal John Samuel Shenker Ze'Vian Capers Shaun Shivers Punting Oscar Chapman Punt Returns Demetris Robertson Kick Returns Ladarius Tennison  | 4<br><b>C-A-I</b><br>5-8-0<br><b>TAR</b><br>1<br>1<br>1<br><b>No.</b><br>1<br><b>No.</b><br>1<br><b>No.</b><br><b>UA-A</b><br>1-1      | 22<br>Yo.<br>3<br>No.<br>1<br>1<br>1<br>1<br>Yds<br>63      | 0<br>ds T<br>9 0<br>Yards<br>15<br>13<br>6<br>4<br>Avg<br>63.0<br>Yards<br>6<br>Yards<br>6<br>Yards<br>7<br>Total<br>2  | 22 0<br>D Lo<br>D 1<br>YAC<br>1<br>12<br>0<br>9<br>Long<br>63<br>TD<br>0<br>TD<br>Sacl<br>0.0                    | ng<br>5<br>TD<br>0<br>0<br>0<br>0<br>In20<br>1                         | 5.5   Sack   0   Long   13   6   4   0   TB   6   Long   6   Long   1.0  | Isaiah Spiller<br>Zach Calzada<br>Devon Achane<br><b>Passing</b><br>Zach Calzada<br><b>Receiving</b><br>Caleb Chapman<br>Ainias Smith<br>Isaiah Spiller<br>Jalen Wydermyer<br><b>Punting</b><br>Nik Constantinou<br><b>Punt Returns</b><br>Kick Returns<br>Tackles<br>Aaron Hansford                | 5<br>1<br>1<br><b>C-A-</b><br>7-10-<br><b>TAR</b><br>2<br>3<br>1<br>1<br>1<br><b>No.</b><br>1<br><b>No.</b><br><b>No.</b><br><b>No.</b><br><b>UA-</b><br>1-1 | 41<br>10<br>0<br>1<br>2<br>2<br>2<br>1<br>1<br>1<br><b>Yds</b><br>54                               | 4<br>0<br>98<br><b>Yards</b><br>59<br>36<br>3<br>1<br>4<br><b>X</b> 9<br>54.0<br><b>Yards</b><br><b>Yards</b><br><b>Yards</b><br>2 | 37<br>10<br>0<br><b>TD</b><br>0<br><b>Y</b><br>7<br>6<br>6<br>6<br>6<br>6<br>6<br>7<br>7<br>7<br>6<br>6<br>6<br>7<br>7<br>7<br>7<br>7<br>7 | 0<br>0<br>49<br>42<br>49<br>40<br>40<br>40<br>5<br>5<br>5<br>7<br>5<br>5<br>7<br>5<br>5<br>7<br>5<br>7<br>5<br>7<br>7<br>5<br>7<br>7<br>5<br>7<br>7<br>7<br>7<br>7<br>7<br>7<br>7<br>7<br>7<br>7<br>7<br>7<br>7<br>7<br>7<br>7<br>7<br>7<br>7 | 23<br>10<br>0<br>9<br>7<br>7<br>0<br>0<br>0<br>0<br>0<br>0<br>0<br>1<br>n20<br>0<br>0<br>L                                       | 7<br>10<br>0<br><b>Sac</b><br>0<br><b>Lor</b><br>49<br>18<br>3<br>1<br>T<br><b>T</b><br>0<br><b>ong</b><br><b>TFL</b><br>0.0 |
| Passing         Bo Nix         Receiving         Luke Deal         John Samuel Shenker         Ze'Vian Capers         Shaun Shivers         Punting         Oscar Chapman         Punt Returns         Demetris Robertson         Kick Returns         Tackles         Ladarius Tennison         Smoke Monday | 4<br>C-A-I<br>5-8-0<br>TAR<br>1<br>1<br>1<br>No.<br>1<br>No.<br>1<br>No.<br>UA-A<br>1-1<br>2-0   | 22<br>Yo.<br>3<br>No.<br>1<br>1<br>1<br>1<br>Yds<br>63      | 0<br>4<br>59<br>7<br>15<br>13<br>6<br>4<br>4<br>4<br>6<br>4<br>7<br>4<br>6<br>7<br>4<br>7<br>4<br>7<br>6<br>7<br>7<br>7<br>7<br>7<br>7<br>7<br>7<br>7<br>7<br>7<br>7<br>7 | 22 0<br>D Lo<br>D 1<br>YAC<br>1<br>12<br>0<br>9<br>Long<br>63<br>TD<br>0<br>TD<br>Sacl<br>0.0<br>0.0             | ng<br>5<br>TD<br>0<br>0<br>0<br>0<br>0<br>1<br>1<br>ks<br>0            | 5.5       Sack       0       Long       13       6       4       0       TB       0       Long       6       Long       1.0       0.0                | Isaiah Spiller<br>Zach Calzada<br>Devon Achane<br><b>Passing</b><br>Zach Calzada<br><b>Receiving</b><br>Caleb Chapman<br>Ainias Smith<br>Isaiah Spiller<br>Jalen Wydermyer<br><b>Punting</b><br>Nik Constantinou<br><b>Punt Returns</b><br>Kick Returns<br>Tackles<br>Aaron Hansford<br>Andre White | 5<br>1<br>1<br><b>C-A-</b><br>7-10-<br><b>TAR</b><br>2<br>3<br>1<br>1<br>1<br><b>No.</b><br>1<br><b>No.</b><br><b>UA-</b><br>1-1<br>0-2                      | 41<br>10<br>0<br>1<br>2<br>2<br>2<br>1<br>1<br>1<br><b>Yds</b><br>54                               | 4<br>0<br>98<br>98<br>59<br>36<br>3<br>3<br>1<br>3<br>4<br>0<br>5<br>4.0<br>Yards<br>Yards<br>Yards<br>2<br>2                      | 37<br>10<br>0<br><b>TD</b><br>0<br><b>Y</b><br>7<br>6<br>6<br>6<br>6<br>6<br>6<br>7<br>7<br>7<br>6<br>6<br>6<br>7<br>7<br>7<br>7<br>7<br>7 | 0<br>0<br>49<br>42<br>7<br>6<br>6<br>7<br>6<br>7<br>6<br>7<br>6<br>7<br>7<br>6<br>7<br>7<br>7<br>7<br>7<br>7<br>7   | 23<br>10<br>0<br>9<br>7<br>7<br>0<br>0<br>0<br>0<br>0<br>0<br>0<br>1<br>n20<br>0<br>0<br>L                                       | 77<br>10<br>0<br><b>Sac</b><br>0<br>18<br>3<br>1<br>1<br><b>T</b><br>0<br>000<br><b>TFL</b><br>0.00<br>0.00                  |
| Tank Bigsby Passing Bo Nix Receiving Luke Deal John Samuel Shenker Ze'Vian Capers Shaun Shivers Punting Oscar Chapman Punt Returns Demetris Robertson Kick Returns Tackles  | 4<br><b>C-A-I</b><br>5-8-0<br><b>TAR</b><br>1<br>1<br>1<br><b>No.</b><br>1<br><b>No.</b><br>1<br><b>No.</b><br><b>UA-A</b><br>1-1      | 22<br>Yo.<br>3<br>No.<br>1<br>1<br>1<br>1<br>Yds<br>63      | 0<br>ds T<br>9 0<br>Yards<br>15<br>13<br>6<br>4<br>Avg<br>63.0<br>Yards<br>6<br>Yards<br>6<br>Yards<br>7<br>Total<br>2  | 22 0<br>D Lo<br>D 1<br>YAC<br>1<br>12<br>0<br>9<br>Long<br>63<br>TD<br>0<br>TD<br>Sacl<br>0.0                    | ng<br>5<br>TD<br>0<br>0<br>0<br>0<br>0<br>0<br>1<br>1<br>(ks<br>)<br>) | 5.5   Sack   0   Long   13   6   4   0   TB   6   Long   6   Long   1.0  | Isaiah Spiller<br>Zach Calzada<br>Devon Achane<br><b>Passing</b><br>Zach Calzada<br><b>Receiving</b><br>Caleb Chapman<br>Ainias Smith<br>Isaiah Spiller<br>Jalen Wydermyer<br><b>Punting</b><br>Nik Constantinou<br><b>Punt Returns</b><br>Kick Returns<br>Tackles<br>Aaron Hansford                | 5<br>1<br>1<br><b>C-A-</b><br>7-10-<br><b>TAR</b><br>2<br>3<br>1<br>1<br>1<br><b>No.</b><br>1<br><b>No.</b><br><b>No.</b><br><b>No.</b><br><b>UA-</b><br>1-1 | 41<br>10<br>0<br>1<br>2<br>2<br>2<br>1<br>1<br>7<br>4<br>54  | 4<br>0<br>98<br><b>Yards</b><br>59<br>36<br>3<br>1<br>4<br><b>X</b> 9<br>54.0<br><b>Yards</b><br><b>Yards</b><br><b>Yards</b><br>2 | 37<br>10<br>0<br><b>TD</b><br>0<br><b>Y</b><br>7<br>6<br>6<br>6<br>6<br>6<br>6<br>7<br>7<br>7<br>6<br>6<br>6<br>7<br>7<br>7<br>7<br>7<br>7 | 0<br>0<br>49<br>42<br>49<br>40<br>40<br>40<br>5<br>5<br>5<br>7<br>5<br>5<br>7<br>5<br>5<br>7<br>5<br>7<br>5<br>7<br>7<br>5<br>7<br>7<br>5<br>7<br>7<br>7<br>7<br>7<br>7<br>7<br>7<br>7<br>7<br>7<br>7<br>7<br>7<br>7<br>7<br>7<br>7<br>7<br>7 | 23<br>10<br>0<br>9<br>7<br>7<br>0<br>0<br>0<br>0<br>0<br>0<br>0<br>1<br>n20<br>0<br>0<br>L                                       | 7.<br>10<br>0<br><b>Sacc</b><br>0<br>49<br>18<br>3<br>1<br>T<br>(<br>0<br>oong   |



|            |                | Ath Oscartan   |      |
|------------|----------------|--|------|
| 1 10       | Aub30          | <b>4th Quarter</b><br>(14:59) #28 I.Spiller rush for 0 yards to the Aub30 (#25 C.Wooden; #21 S.Monday).  |      |
|            | Aub30<br>Aub30 | (14:28) #10 Z.Calzada pass complete to #0 A.Smith for 0 yards to the Aub30 (#13 L.Tennison).   |      |
|            | Aub30          |  |      |
| 4-10       | Aub30          | (13:43) #47 S.Small field goal attempt from 47 yards GOOD, clock 13:40.  |      |
|            |                | Auburn 3, Texas A&M 9.   |      |
|            |                | 9 plays, 58 yards, 03:18   |      |
| Διιδι      | ırn drive      | #36 C.Davis kickoff 65 yards to the Aub00, Touchback.<br>e starts at 13:40   |      |
|            | Aub25          |  | P14  |
|            | Aub35          | (13:19) #10 B.Nix pass incomplete to #6 J.Johnson.   |      |
| 2-10       | Aub35          | (13:13) #10 B.Nix sacked for loss of 11 yards to the Aub24 (#92 J.Peevy), fumble by #10 B.Nix recovered by TAM #2  |      |
|            |                | M.Clemons at Aub24 TOUCHDOWN, clock 13:04.<br>(13:04) Timeout by TAM.  |      |
|            | Aub03          |  |      |
|            | 10000          | Auburn 3, Texas A&M 17.  |      |
|            |                | 3 plays, -1 yards, 00:36   |      |
| A k        |                | #36 C.Davis kickoff 65 yards to the Aub00, Touchback.  |      |
|            | Aub25          | e starts at 13:04  |      |
|            | Aub25<br>Aub29 |  | P15  |
|            | Aub37          |  | 110  |
| 2-10       | Aub37          |  |      |
|            |                |  |      |
|            | Aub32          |  |      |
| 4-15       | Aub32          | (11:48) #91 O.Chapman punt 43 yards to the TAM25 #0 A.Smith return 2 yards to the TAM27 (#21 S.Monday).<br>5 plays, 7 yards, 01:24                             |      |
| Texa       | s A&M c        | drive starts at 11:40  |      |
| 1-10       | TAM27          | (11:38) #6 D.Achane rush for 68 yards gain to the Aub05 fumbled by #6 D.Achane at Aub27 forced by #1 D.Kaufman   |      |
|            |                | recovered by Aub #23 R.McCreary at Aub05, End Of Play.   |      |
| Aubu       | urn drive      | 1 plays, 68 yards, 00:13<br>e starts at 11:27  |      |
|            | Aub05          | (11:26) #4 T.Bigsby rush for 11 yards gain to the Aub16 (#9 L.O'Neal; #32 A.White), 1ST DOWN.  | R16  |
|            | Aub16          | (10:58) #10 B.Nix pass incomplete to #11 S.Jackson.  | 1110 |
|            | Aub16          | (10:40) #10 B.Nix rush for 9 yards gain to the Aub25, out of bounds.   |      |
|            | Aub25          | (10:23) #4 T.Bigsby rush for 1 yard gain to the Aub26 (#9 L.O'Neal; #92 J.Peevy), 1ST DOWN.  | R17  |
|            | Aub26          | (09:54) #10 B.Nix pass incomplete to #5 K.Hudson broken up by #7 T.Chappell.   |      |
|            | Aub26<br>Aub33 | (09:39) #4 T.Bigsby rush for 7 yards gain to the Aub33 (#8 D.Leal).<br>(09:10) #10 B.Nix pass complete to #4 T.Bigsby for 1 yard to the Aub34 (#1 A.Hansford). |      |
|            | Aub33<br>Aub34 | (08:38) #4 T.Bigsby rush for 3 yards gain to the Aub37 (#1 A.Hansford; #8 D.Leal), 1ST DOWN.   | R18  |
|            | Aub37          | (08:12) #10 B.Nix sacked for loss of 15 yards to the Aub22 (#26 D.Richardson).   |      |
| -          | Aub22          | (07:34) #10 B.Nix pass complete to #8 S.Shivers for 12 yards to the Aub34 (#45 E.Cooper).  |      |
|            | Aub34          |  |      |
| 4-13       | Aub34          | (06:57) #10 B.Nix pass complete to #47 J.Shenker for 12 yards to the Aub46 (#17 J.Jones), out of bounds.<br>12 plays, 41 yards, 04:37                          |      |
| Теха       | s A&M c        | drive starts at 06:50  |      |
| 1-10       | Aub46          |  |      |
|            | Aub45          | (06:06) #6 D.Achane rush for 1 yard gain to the Aub44 (#25 C.Wooden).  |      |
| 3-8        | Aub44          | (05:20) #10 Z.Calzada pass complete to #81 C.Chapman for 18 yards to the Aub26 (#36 J.Simpson), 1ST DOWN.  | P16  |
| 2-7        | Aub26<br>Aub23 | (04:51) #28 I.Spiller rush for 3 yards gain to the Aub23 (#55 E.Leota).<br>(04:08) #28 I.Spiller rush for 5 yards gain to the Aub18 (#31 C.Wooten).            |      |
| 3-2        | Aub18          | (03:24) #10 Z.Calzada rush for 2 yards loss to the Aub20, End Of Play.   |      |
|            |                | (03:19) Timeout by Aub.  |      |
| 4-4        | Aub20          | (03:17) #47 S.Small field goal attempt from 37 yards GOOD, clock 03:15.  |      |
|            |                | Auburn 3, Texas A&M 20.  |      |
|            |                | <i>7 plays, 26 yards, 03:35</i><br>#36 C.Davis kickoff 65 yards to the Aub00, Touchback.   |      |
| Aubu       | ırn drive      | e starts at 03:15  |      |
|            | Aub25          | (03:14) #10 B.Nix pass complete to #8 S.Shivers for 5 yards to the Aub30 (#17 J.Jones).  |      |
| 2-5        | Aub30          | (02:54) #10 B.Nix pass incomplete to #47 J.Shenker.  |      |
| 3-5<br>4-5 | Aub30<br>Aub30 | (02:52) #10 B.Nix pass incomplete to #0 D.Robertson broken up by #17 J.Jones.<br>(02:47) #10 B.Nix pass intercepted by #17 J.Jones at Aub40, End Of Play.      |      |
| 4-0        | 70030          | (02.47) #10 B.Nix pass intercepted by #17 3.30hes at Au640, End Of Play.<br>4 plays, 5 yards, 00:32  |      |
| Texa       | s A&M c        | drive starts at 02:43  |      |
|            | Aub40          | (02:42) #28 I.Spiller rush for 3 yards loss to the Aub43 (#21 S.Monday).   |      |
|            | Aub43          | (01:58) #28 I.Spiller rush for 10 yards gain to the Aub33 (#23 R.McCreary).  | D17  |
|            | Aub33<br>Aub30 | (01:15) #28 I.Spiller rush for 3 yards gain to the Aub30 (#9 Z.McClain), 1ST DOWN.<br>Kneel down by #10 Z.Calzada at Aub32 for loss of 2 yards.                | R17  |
| 0          | , 10000        | 4 plays, 8 yards, 02:43  |      |
|            |                |  |      |
|            |                | Time 1st Downs Conversions   |      |

|           |       | Time  |   | 1st D | owns |   | Conve | ersions |         |           |           |
|-----------|-------|-------|---|-------|------|---|-------|---------|---------|-----------|-----------|
| Summary   | Score | Poss  | R | Р     | Х    | Т | 3rd   | 4td     | Rushing | Passing   | Penalties |
| Auburn    | 0     | 07:09 | 3 | 2     | 0    | 5 | 1-5   | 1-3     | 8-9     | 6-16-1-48 | 1-5       |
| Texas A&M | 14    | 07:51 | 1 | 1     | 0    | 2 | 2-4   | 0-0     | 11-84   | 2-3-0-18  | 0-0       |

POWERED BY **Senius sports** 







| FOURTH QUARTER          |       |        |         |        |                 |             |                         | Aub    |      |       |     | TAN   | 1                |            |
|-------------------------|-------|--------|---------|--------|-----------------|-------------|-------------------------|--------|------|-------|-----|-------|------------------|------------|
| Score                   |       |        |         |        |                 |             |                         | 0      |      |       |     | 14    |                  |            |
| FIRST DOWNS             |       |        |         |        |                 |             |                         | 5      |      |       |     | 2     |                  |            |
| RUSHES-YARDS (NET       | )     |        |         |        |                 |             |                         | 8-9    |      |       |     | 11-8  | 4                |            |
| PASSING YDS (NET)       |       |        |         |        |                 |             |                         | 48     |      |       |     | 18    |                  |            |
| Passes Cmp-Att-Int      |       |        |         |        |                 |             |                         | 6-16-1 |      |       |     | 2-3-0 | )                |            |
| TOTAL OFFENSE PLA       | YS-YA | RDS    |         |        |                 |             |                         | 24-57  |      |       |     | 14-10 | 2                |            |
| Fumble Returns-Yards    |       |        |         |        |                 |             |                         | 0-0    |      |       |     | 1-24  | ŀ                |            |
| Punt Returns-Yards      |       |        |         |        |                 |             |                         | 0-0    |      |       |     | 1-2   |                  |            |
| Kickoff Returns-Yards   |       |        |         |        |                 |             |                         | 0-0    |      |       |     | 0-0   |                  |            |
| Interception Returns-Ya | rds   |        |         |        |                 |             |                         | 0-0    |      |       |     | 1-0   |                  |            |
| Punts (Number-Avg)      |       |        |         |        |                 |             |                         | 1-43.0 |      |       |     | 0-0.0 | )                |            |
| Fumbles-Lost            |       |        |         |        |                 |             |                         | 2-1    |      |       |     | 1-1   |                  |            |
| Penalties-Yards         |       |        |         |        |                 |             |                         | 1-5    |      |       |     | 0-0   |                  |            |
| Possession Time         |       |        |         |        |                 |             |                         | 07:09  |      |       |     | 07:5  | 1                |            |
| Third-Down Conversion   | S     |        |         |        |                 |             |                         | 1 of 5 |      |       |     | 2 of  | 4                |            |
| Fourth-Down Conversio   | ns    |        |         |        |                 |             |                         | 1 of 3 |      |       |     | 0 of  | 0                |            |
| Red-Zone Scores-Chan    | ces   |        |         |        |                 |             |                         | 0-0    |      |       |     | 1-1   |                  |            |
|                         |       | AUB    | JRN     |        |                 |             |                         | 1      | EXAS | A&M   |     |       |                  |            |
| Rushing                 | No.   | Gain   | Loss    | Net    | TD L            | g Avg       | Rushing                 | No.    | Gain | Loss  | Net | TD    | Lg               | Avg        |
| Tank Bigsby             | 4     | 22     | 0       | 22     | 0 1             |             | Devon Achane            | 3      | 70   | 0     | 70  | 0     | - <b>3</b><br>68 | 23.        |
| Jarquez Hunter          | 1     | 4      | 0       | 4      |                 | 4.0         | Isaiah Spiller          | 6      | 21   | 3     | 18  | 0     | 10               | 3.0        |
| Bo Nix                  | 3     | 9      | 26      | -17    | -               | ) -5.7      | Zach Calzada            | 1      | 0    | 2     | -2  | 0     | 0                | -2.0       |
|                         | •     | •      |         |        |                 |             | TEAM                    | 1      | 0    | 2     | -2  | 0     | 0                | -2.0       |
| Passing                 | C-A-  | 1      | Yds     | TD     | Long            | Sack        | Passing                 | C-A-   | - Y  | ′ds 1 | ГD  | Lon   | 3                | Sack       |
| Bo Nix                  | 6-16- | 1      | 48      | 0      | 12              | 2           | Zach Calzada            | 2-3-(  |      |       | 0   | 18    | <u> </u>         | 0          |
| Receiving               | TAR   | No.    | Yards   | YAC    | с тр            | Long        | Receiving               | TAR    | No.  | Yards | YA  | C     | TD               | Long       |
| Shaun Shivers           | 2     | 2      | 17      | 9      | 0               | 12          | Caleb Chapman           | 1      | 1    | 18    | 6   |       | 0                | 18         |
| Tank Bigsby             | 2     | 2      | 11      | 16     | 0               | 10          | Ainias Smith            | 1      | 1    | 0     | 5   |       | 0                | 0          |
| John Samuel Shenker     | 3     | 1      | 12      | 1      | 0               | 12          | Jalen Wydermyer         | 1      | 0    | 0     | 0   |       | 0                | 0          |
| Kobe Hudson             | 3     | 1      | 8       | 2      | 0               | 8           | ealen rijdennjer        | ·      | Ũ    | Ũ     | •   |       | °                | Ū          |
| Punting                 | No.   | Yds    | Avg     | Long   | -               |             | Punting                 | No.    | Yds  | Avg   | Lor | a     | In20             | ТВ         |
| Oscar Chapman           | 1     | 43     | 43.0    | 43     | , <u>-</u><br>0 | 0           | - untilg                |        | 140  |       | 201 | 9     |                  |            |
| Punt Returns            | No.   |        | Yards   | T      | -               | Long        | Punt Returns            | No.    |      | Yards | -   | ГD    | L                | ong        |
|                         |       |        |         |        |                 | - 3         | Ainias Smith            | 1      |      | 2     |     | 0     |                  | 2          |
| Kick Returns            | No.   |        | Yards   | Т      | D               | Long        | Kick Returns            | No.    |      | Yards |     | ΓD    | L                | ong        |
| Tackles                 | UA-/  | Δ      | Total   | S      | acks            | TFL         | Tackles                 | UA     | -A   | Total | 5   | Sacks |                  | TFL        |
| Smoke Monday            | 2-2   |        | 4       |        | 0.0             | 1.0         | Demarvin Leal           | 2-*    |      | 3     |     | 0.0   |                  | 0.0        |
| Colby Wooden            | 1-1   |        | 2       |        | 0.0             | 0.0         | Aaron Hansford          | 1-1    |      | 2     |     | 0.0   |                  | 0.0        |
| Eku Leota               | 1-1   |        | 2       |        | 0.0             | 0.0         | Jayden Peevy            | 1-'    |      | 2     |     | 1.0   |                  | 1.0        |
| Chandler Wooten         | 1-0   |        | 1       |        | 0.0             | 0.0         | Jaylon Jones            | 2-0    |      | 2     |     | 0.0   |                  | 0.0        |
| Qtr Time Scoring Pl     |       |        |         |        | 0.0             | 0.0         | ouj ion obnoo           | 2 (    | -    | -     |     | 0.0   |                  | 0.0<br>V-H |
| 4th 13:40 TAM - #47     | -     | 17 ve  | EG 0 E9 | 03.10  |                 |             |                         |        |      |       |     |       |                  | 0-3        |
|                         |       | 4/ V(1 | - M-DA  | 0.0.19 |                 |             |                         |        |      |       |     |       |                  | 0-3        |
|                         |       |        |         |        |                 | th near for | n #10 Z.Calzada), 00:36 |        |      |       |     |       |                  | 0-11       |

