

SCORE BY QUARTERS

Team	1st	2nd	3rd	4th	Total
Penn St.	7	0	7	17	31
Maryland	0	6	0	8	14

SCORING SUMMARY

Qtr	Time	Scoring Play	V-H
1st	07:55	PSU - #5 J.Dotson 38 yd pass from #14 S.Clifford (#98 J.Stout kick), 4-75, 01:33	7-0
2nd	01:15	UMD - #29 C.Faamatau 2 yd rush (#27 J.Petrino kick missed), 8-86, 01:41	7-6
3rd	06:51	PSU - #5 J.Dotson 21 yd pass from #14 S.Clifford (#98 J.Stout kick), 14-95, 05:43	14-6
4th	14:56	UMD - #84 C.Dyches 13 yd pass from #3 T.Tagovailoa (#9 C.Okonkwo pass from #3 T.Tagovailoa), 10-52, 03:10	14-14
4th	13:55	PSU - #5 J.Dotson 86 yd pass from #14 S.Clifford (#98 J.Stout kick), 2-78, 00:54	21-14
4th	06:33	PSU - #98 J.Stout 24 yd FG, 12-74, 03:55	24-14
4th	02:39	PSU - #16 J.Brown 87 yd interception return (#98 J.Stout kick), 03:50	31-14

TIME DETAILS

Kickoff time: 03:40 PM End of Game: 07:50 PM Total elapsed: 04:10

OFFICIALS

Referee: John O'Neil Umpire: Jeff Carr Linesman: Kris Van Meter Line judge: Vincent Winters Back judge: Michael Elliot Field judge: Kyle DeBuse Side judge: LaShell Nelson Center judge: Greg Blum Replay Official: Thomas Kissinger

WEATHER

Weather: Cloudy 53 F Wind: South West 6 mph





FULL GAME	PSU	UMD
FIRST DOWNS	23	29
Rushing	9	8
Passing	14	17
Penalty	0	4
NET YARDS RUSHING	93	48
Rushing Attempts	33	27
Average Per Rush	2.8	1.8
Rushing Touchdowns	0	1
Yards Gained Rushing	118	91
Yards Lost Rushing	25	43
NET YARDS PASSING	363	371
Completions-Attempts-Int	27-47-0	41-58-1
Average Per Attempt	7.7	6.4
Average Per Completion	13.4	9.0
Passing Touchdowns	3	1
TOTAL OFFENSE YARDS	456	419
Total offense plays	80	85
Average Gain Per Play	5.7	4.9
Fumbles: Number-Lost	0-0	2-1
Penalties: Number-Yards	7-54	4-25
PUNTS-YARDS	6-208	8-334
Average Yards Per Punt	34.7	41.8
Net Yards Per Punt	35	32.8
Inside 20	2	2
50+ Yards	0	3
Touchbacks	0	3
Fair catch	3	3
KICKOFF-YARDS	6-389	3-172
Average Yards Per Kickoff	64.8	57.3
Net Yards Per Kickoff	42.2	42
Touchbacks	5	0
Fair Catch Yards	0	11
Punt returns: Number-Yards-TD	1-12-0	12-0
Average Per Return	12.0	-2.0
Kickoff returns: Number-Yds-TD	2-35-0	1-11-0
Average Per Return	17.5	11.0
Interceptions: Number-Yds-TD	1-87-1	0-0-0
Fumble Returns: Number-Yds-TD	0-0-0	0-0-0
Miscellaneous Yards	0	0
Possession Time	31:33	28:27
1st Quarter	08:09	06:51
2nd Quarter	09:33	05:27
3rd Quarter	07:13	07:47
4th Quarter	06:38	08:22
Third-Down Conversions	10-18	4-15
Fourth-Down Conversions	0-1	1-2
Red-Zone Scores-Chances	1-1	2-5
Touchdowns	0-1	3-5
Field goals	1-1	0-5
Sacks By: Number-Yards	2-26	3-16
PAT Kicks	4-4	0-1
Field Goals	1-1	0-0
Points off Turnover	7	0





PENN ST.

	INO.	Gain	Loss	Net	TD	Lg	Avg
	8	50	0	50	0	15	6.2
	10	36	1	35	0	9	3.5
	7	28	4	24	0	7	3.4
	1	0	0	0	0	0	0.0
	2	0	4	-4	0	0	-2.0
	5	4	16	-12	0	4	-2.4
otals:	33	118	25	93	0	15	2.8
	С	-A-I	Yds	TD	Lon	ig s	Sack
	27	-47-0	363	3	86	;	3
Totals:	27	-47-0	363	3	86	;	3
		10 7 1 2 5 otals: 33 C 27	10 36 7 28 1 0 2 0 5 4 otals: 33 118 C-A-I 27-47-0	10 36 1 7 28 4 1 0 0 2 0 4 5 4 16 otals: 33 118 25 C-A-I Yds 27-47-0 363	10 36 1 35 7 28 4 24 1 0 0 0 2 0 4 -4 5 4 16 -12 otals: 33 118 25 93 C-A-I Yds TD 27-47-0 363 3	10 36 1 35 0 7 28 4 24 0 1 0 0 0 0 2 0 4 -4 0 5 4 16 -12 0 otals: 33 118 25 93 0 C-A-I Yds TD Long 27-47-0 363 3 86	10 36 1 35 0 9 7 28 4 24 0 7 1 0 0 0 0 0 2 0 4 -4 0 0 5 4 16 -12 0 4 otals: 33 118 25 93 0 15 C-A-I Yds TD Long 5 27-47-0 363 3 86 3

RECEIVING	TAR	No.	Yards	YAC	TD	Long
Jahan Dotson	15	11	242	125	3	86
Noah Cain	4	4	28	37	0	16
Theo Johnson	4	3	23	9	0	17
KeAndre Lambert-Smith	5	2	36	16	0	30
Keyvone Lee	4	2	17	21	0	13
Parker Washington	8	2	16	6	0	8
John Lovett	3	2	-2	9	0	5
Malick Meiga	1	1	3	6	0	3
Brenton Strange	1	0	0	0	0	0
Tyler Warren	1	0	0	0	0	0
Totals:	46	27	363	229	3	86

PUNTING			No.	Yds	Avg	Lo	ng	In20	ТВ
Jordan Stout			6	208	34.7	4	9	2	0
	Tot	als:	6	208	34.7	4	9	2	0
DETUDNO		_	_					-	
RETURNS		Pun	t	ľ	Cicko	T .		ntero	cept
	No	Yds	Lg	No	Yds	Lg	No	Yd	s Lg
Jahan Dotson	1	12	12	0	0	0	0	0	0
John Lovett	0	0	0	2	35	19	0	0	0
Ji'Ayir Brown	0	0	0	0	0	0	1	87	87
Totals:	1	12	12	2	35	19	1	87	' 87
FIELD GOALS			Qtr	Time		Dist		Re	sult
Jordan Stout			4th	06	6:33	2	4	G	DOD
KICKOFFS			No.	Ya	rds	Avg	l .	тв	OB
Jordan Stout			6	38	39	64.8	3	5	0
ALL-PURPOSE			Rush	Rc	v Ki	R P	R	IR	Total
Jahan Dotson			0	242	2 0	1	2	0	254
Ji'Ayir Brown			0	0	0	0)	87	87
Keyvone Lee			50	17	0	0)	0	67

35

28 0

Noah Cain

FUMBLES

Penn St. - None

Maryland - Taulia Tagovailoa 2-1

MARYLAND

RUSHING	No.	Gain	Loss	Net	TD	Lg	Avg
Challen Faamatau	11	41	3	38	1	15	3.5
Tayon Fleet-Davis	8	39	2	37	0	11	4.6
Peny Boone	1	2	0	2	0	2	2.0
Taulia Tagovailoa	7	9	38	-29	0	8	-4.1
Totals:	27	91	43	48	1	15	1.8

PASSING			C-A	-1	Yds	Т	D	Lo	ong	Sack
Taulia Tagovailoa			41-57	7-1	371		1		20	2
Reece Udinski			0-1-	-0	0	(0		0	0
	Tot	als:	41-58-1		371	1		20		2
RECEIVING			TAR	No.	Yarc	ls	YA	C	TD	Long
Chigoziem Okonkwo			16	12	85		54		0	15
Rakim Jarrett			6	6	70		4	1	0	20
Marcus Fleming			7	5	38		2	3	0	14
Corey Dyches			4	4	38		1	0	1	13
Tayon Fleet-Davis			4	4	25		3	3	0	14
Tai Felton			2	2	34		1		0	20
Brian Cobbs			5	2	27		1	4	0	14
Carlos Carriere			5	2	23		2	2	0	14
Challen Faamatau			3	2	16		1	8	0	9
CJ Dippre			2	2	15		C)	0	10
Darryl Jones			1	0	0	0)	0	0
Dino Tomlin			1	0	0	0)	0	0
	Tot	als:	56	41	371		19	6	1	20
PUNTING			No.	Yds	Avg		Lor	١g	In2) TB
Anthony Pecorella			6	242	40.3	3	5	1	2	3
Colton Spangler			2	92	46.0)	58	в О		0
	Tot	als:	8	334	41.8	3	58	3	2	3
RETURNS		Pun	t		Kicko	ff			Inter	cept
	No	Yds	s Lg	No	Yds	L	.g	No	o Yo	ls Lg
Tarheeb Still	1	-2	0	0	0		0	0	C) ()
Rakim Jarrett	0	0	0	1	11	1	1	0	C	0 0
Totals:	1	-2	0	1	11	1	1	0	0	0 0
			Qtr Tim		ïme	ne Dist Resul			esult	
FIELD GOALS			Qtr					· ·		
						,	\va			
KICKOFFS			No.	Ya	irds		Avg		тв	OB
KICKOFFS Joseph Petrino			No. 3	Y a 1	rds 72	5	57.3		TB 0	OB
KICKOFFS			No.	Y a 1	rds 72 Sv K	5 R	-	2	тв	OB

0

37

38

70

25

16

11

0

0

0

0

0

0

0

0

81

62

54



63

0 0

Rakim Jarrett

Tayon Fleet-Davis

Challen Faamatau



FULL GAME PENN ST.

#	Name		Solo	Ast	Total	Sacks-Yds	TFL-Yds	FF	FR-Yds	Int-Yds	BrUp	Blks	QBH
16	Ji'Ayir Brown		8	1	9	0.0-0	0.0-0	0	1-0	1-87	0	0	0
12	Brandon Smith		6	3	9	0.0-0	2.5-3	0	0-0	0-0	2	0	0
1	Jaquan Brisker		6	1	7	0.0-0	1.0-2	0	0-0	0-0	0	0	0
13	Ellis Brooks		4	3	7	0.0-0	0.5-1	0	0-0	0-0	0	0	0
23	Curtis Jacobs		5	0	5	0.0-0	0.0-0	0	0-0	0-0	0	0	0
9	Joey Porter Jr.		5	0	5	0.0-0	0.0-0	0	0-0	0-0	0	0	0
54	Derrick Tangelo		4	0	4	1.0-18	1.0-18	0	0-0	0-0	0	0	0
5	Tariq Castro-Fields		3	0	3	0.0-0	0.0-0	0	0-0	0-0	0	0	0
17	Arnold Ebiketie		2	0	2	1.0-8	1.0-8	0	0-0	0-0	0	0	0
3	Johnny Dixon		2	0	2	0.0-0	0.0-0	0	0-0	0-0	0	0	0
2	Keaton Ellis		2	0	2	0.0-0	0.0-0	0	0-0	0-0	0	0	0
25	Daequan Hardy		1	1	2	0.0-0	0.0-0	0	0-0	0-0	1	0	0
46	Nick Tarburton		1	0	1	0.0-0	0.0-0	0	0-0	0-0	0	0	0
99	Coziah Izzard		1	0	1	0.0-0	0.0-0	0	0-0	0-0	0	0	0
37	Drew Hartlaub		1	0	1	0.0-0	0.0-0	0	0-0	0-0	0	0	0
43	Tyler Elsdon		1	0	1	0.0-0	0.0-0	0	0-0	0-0	0	0	0
7	Jaylen Reed		1	0	1	0.0-0	0.0-0	0	0-0	0-0	0	0	0
45	Charlie Katshir		1	0	1	0.0-0	0.0-0	0	0-0	0-0	0	0	0
36	Zuriah Fisher		0	1	1	0.0-0	0.0-0	0	0-0	0-0	0	0	0
		Totals	54	10	64	2.0-26	6.0-32	0	1-0	1-87	3	0	0

MARYLAND

#	Name		Solo	Ast	Total	Sacks-Yds	TFL-Yds	FF	FR-Yds	Int-Yds	BrUp	Blks	QBH
18	Jordan Mosley		9	4	13	0.0-0	0.0-0	0	0-0	0-0	1	0	0
34	Mosiah Nasili-Kite		6	0	6	0.0-0	2.0-5	0	0-0	0-0	0	0	0
97	Sam Okuayinonu		4	1	5	0.0-0	0.0-0	0	0-0	0-0	0	0	0
3	Nick Cross		2	3	5	0.0-0	0.0-0	0	0-0	0-0	0	0	0
11	Ruben Hyppolite II		3	1	4	0.0-0	0.0-0	0	0-0	0-0	0	0	0
10	Tyler Baylor		3	0	3	1.0-1	1.0-1	0	0-0	0-0	0	0	0
46	Greg Rose		3	0	3	2.0-15	2.0-15	0	0-0	0-0	0	0	0
21	Gereme Spraggins		3	0	3	0.0-0	0.0-0	0	0-0	0-0	0	0	0
12	Tarheeb Still		3	0	3	0.0-0	0.0-0	0	0-0	0-0	0	0	0
14	Isaiah Hazel		2	1	3	0.0-0	0.0-0	0	0-0	0-0	0	0	0
37	Lavonte Gater		2	1	3	0.0-0	0.0-0	0	0-0	0-0	0	0	0
55	Ami Finau		2	0	2	0.0-0	0.0-0	0	0-0	0-0	0	0	0
2	Jakorian Bennett		2	0	2	0.0-0	0.0-0	0	0-0	0-0	2	0	0
19	Ahmad McCullough		1	1	2	0.0-0	0.0-0	0	0-0	0-0	0	0	0
26	Devon Dickerson		1	0	1	0.0-0	0.0-0	0	0-0	0-0	0	0	0
40	Taizse Johnson		1	0	1	0.0-0	0.0-0	0	0-0	0-0	0	0	0
6	Corey Coley Jr.		1	0	1	0.0-0	0.0-0	0	0-0	0-0	0	0	0
35	Kobi Thomas		1	0	1	0.0-0	0.0-0	0	0-0	0-0	0	0	0
		Totals	49	12	61	3.0-16	5.0-21	0	0-0	0-0	3	0	0





PENN ST.

			Drive Sta	arted			Driv	ve Ended		Consu	ımed
Team	Qtr	Spot	Time	Obtaine	d	Spot	Time		How lost	PI - Yds	TOP
PSU	1st	PSU22	15:00	Kickoff		PSU15	14:00		Punt	37	01:00
PSU		PSU20	11:18	Punt		PSU16	10:23		Punt	3 - 6	00:55
PSU		PSU25	09:28	Punt		UMD00	07:55	*	TOUCHDOWN	4 - 75	01:33
PSU		PSU20	04:41	Punt		UMD33	14:24		Downs	10 - 47	05:17
PSU	2nd	PSU14	12:58	Punt		UMD42	09:00		Punt	12 - 44	03:58
PSU		PSU35	06:40	Punt		UMD42	02:56		Punt	8 - 23	03:44
PSU		PSU25	01:15	Kickoff		PSU46	00:00		End of half	6 - 21	01:15
PSU	3rd	PSU05	12:34	Punt		UMD00	06:51	*	TOUCHDOWN	14 - 95	05:43
PSU		PSU12	04:36	Fumble)	PSU08	03:06		Punt	34	01:30
PSU	4th	PSU22	14:49	Kickoff		UMD00	13:55	*	TOUCHDOWN	2 - 78	00:54
PSU		PSU26	12:58	Punt		PSU28	11:42		Punt	3 - 2	01:16
PSU		PSU20	10:28	Punt		UMD06	06:33		*FIELD GOAL	12 - 74	03:55
PSU		PSU37	00:26	Downs		PSU35	00:00		End of half	12	00:26
Penn St.				Q1	Q2	Q3		Q4	H1	H2	Total
Time of po	ssession			08:09	09:33	07:13		06:38	17:42	13:51	31:33
3rd down c	onversions			0-3	5-7	3-4		2-4	5-10	5-8	10-18
Average fie	eld position			PSU22	PSU25	PSU09)	PSU26	PSU23	PSU20	PSU22
4th down c	onversions			0-1	0-0	0-0		0-0	0-1	0-0	0-1

MARYLAND

			Drive Starte	ed		Drive E	Ended	Consumed		
Team	Qtr	Spot	Time	Obtained	Spot	Time	How lost	PI - Yds	TOP	
UMD	1st	UMD46	14:00	Punt	PSU36	11:18	Punt	7 - 18	02:42	
UMD		UMD25	10:23	Punt	UMD29	09:28	Punt	3 - 4	00:55	
UMD		UMD25	07:55	Kickoff	UMD49	04:41	Punt	8 - 24	03:14	
UMD	2nd	UMD33	14:24	Downs	UMD46	12:58	Punt	5 - 13	01:26	
UMD		UMD14	09:00	Punt	UMD31	06:40	Punt	6 - 17	02:20	
UMD		UMD14	02:56	Punt	PSU00	01:15	*TOUCHDOWN	8 - 86	01:41	
UMD	3rd	UMD25	15:00	Kickoff	PSU36	12:34	Punt	8 - 39	02:26	
UMD		UMD25	06:51	Kickoff	PSU12	04:36	Fumble	7 - 63	02:15	
UMD		UMD48	03:06	Punt	PSU00	14:56	*TOUCHDOWN	10 - 52	03:10	
UMD	4th	UMD25	13:55	Kickoff	UMD23	12:58	Punt	32	00:57	
UMD		UMD50	11:42	Punt	PSU33	10:28	Punt	4 - 17	01:14	
UMD		UMD12	06:29	Kickoff	PSU13	02:39	Interception	9 - 75	03:50	
UMD		UMD25	02:39	Kickoff	PSU37	00:26	Downs	7 - 38	02:13	

Maryland	Q1	Q2	Q3	Q4	H1	H2	Total
Time of possession	06:51	05:27	07:47	08:22	12:18	16:09	28:27
3rd down conversions	1-4	1-3	2-4	0-4	2-7	2-8	4-15
Average field position	UMD32	UMD20	UMD33	UMD28	UMD26	UMD30	UMD28
4th down conversions	0-0	0-0	1-1	0-1	0-0	1-2	1-2





			Drive Starte	ed	1	Drive E	Ended	Consu	med
Team	Qtr	Spot	Time	Obtained	Spot	Time	How lost	PI - Yds	TOP
PSU	1st	PSU22	15:00	Kickoff	PSU15	14:00	Punt	37	01:00
UMD		UMD46	14:00	Punt	PSU36	11:18	Punt	7 - 18	02:42
PSU		PSU20	11:18	Punt	PSU16	10:23	Punt	3 - 6	00:55
UMD		UMD25	10:23	Punt	UMD29	09:28	Punt	3 - 4	00:55
PSU		PSU25	09:28	Punt	UMD00	07:55	*TOUCHDOWN	4 - 75	01:33
UMD		UMD25	07:55	Kickoff	UMD49	04:41	Punt	8 - 24	03:14
PSU		PSU20	04:41	Punt	UMD33	14:24	Downs	10 - 47	05:17
UMD	2nd	UMD33	14:24	Downs	UMD46	12:58	Punt	5 - 13	01:26
PSU		PSU14	12:58	Punt	UMD42	09:00	Punt	12 - 44	03:58
UMD		UMD14	09:00	Punt	UMD31	06:40	Punt	6 - 17	02:20
PSU		PSU35	06:40	Punt	UMD42	02:56	Punt	8 - 23	03:44
UMD		UMD14	02:56	Punt	PSU00	01:15	*TOUCHDOWN	8 - 86	01:41
PSU		PSU25	01:15	Kickoff	PSU46	00:00	End of half	6 - 21	01:15
UMD	3rd	UMD25	15:00	Kickoff	PSU36	12:34	Punt	8 - 39	02:26
PSU		PSU05	12:34	Punt	UMD00	06:51	*TOUCHDOWN	14 - 95	05:43
UMD		UMD25	06:51	Kickoff	PSU12	04:36	Fumble	7 - 63	02:15
PSU		PSU12	04:36	Fumble	PSU08	03:06	Punt	34	01:30
UMD		UMD48	03:06	Punt	PSU00	14:56	*TOUCHDOWN	10 - 52	03:10
PSU	4th	PSU22	14:49	Kickoff	UMD00	13:55	*TOUCHDOWN	2 - 78	00:54
UMD		UMD25	13:55	Kickoff	UMD23	12:58	Punt	32	00:57
PSU		PSU26	12:58	Punt	PSU28	11:42	Punt	3 - 2	01:16
UMD		UMD50	11:42	Punt	PSU33	10:28	Punt	4 - 17	01:14
PSU		PSU20	10:28	Punt	UMD06	06:33	*FIELD GOAL	12 - 74	03:55
UMD		UMD12	06:29	Kickoff	PSU13	02:39	Interception	9 - 75	03:50
UMD		UMD25	02:39	Kickoff	PSU37	00:26	Downs	7 - 38	02:13
PSU		PSU37	00:26	Downs	PSU35	00:00	End of half	12	00:26





PENN ST.

М	Λ Ε	zν	17	N N	п
IVI.	Ar	٦I	LA	4 I N	υ

Pos	##	OFFENSE	Pos	##	OFFENSE
WR	5	Dotson, Jahan	WR	1	Fleming, Marcus
RB	10	Lovett, John	QB	3	Tagovailoa, Taulia
WR	13	Lambert-Smith, KeAndre	WR	5	Jarrett, Rakim
QB	14	Clifford, Sean	TE	9	Okonkwo, Chigoziem
OL	53	Walker, Rasheed	RB	29	Faamatau, Challen
OL	68	Wilson, Eric	OL	54	Anderson, Spencer
OL	70	Scruggs, Juice	OL	66	Harris, Aric
OL	73	Miranda, Mike	OL	71	Duncan, Jaelyn
OL	79	Wallace, Caedan	OL	74	Glaze, Delmar
TE	84	Johnson, Theo	OL	78	Lunsford, Mason
TE	86	Strange, Brenton	WR	83	Carriere, Carlos
Pos	##	DEFENSE	Pos	##	DEFENSE
Pos S	## 1	DEFENSE Brisker, Jaquan	Pos DB	## 2	DEFENSE Bennett, Jakorian
S	1	Brisker, Jaquan	DB	2	Bennett, Jakorian
S CB	1 5	Brisker, Jaquan Castro-Fields, Tariq	DB DB	2 3	Bennett, Jakorian Cross, Nick
S CB CB	1 5 9	Brisker, Jaquan Castro-Fields, Tariq Porter Jr., Joey	DB DB DB	2 3 6	Bennett, Jakorian Cross, Nick Coley Jr., Corey
S CB CB LB	1 5 9 12	Brisker, Jaquan Castro-Fields, Tariq Porter Jr., Joey Smith, Brandon	DB DB DB LB	2 3 6 11	Bennett, Jakorian Cross, Nick Coley Jr., Corey Hyppolite II, Ruben
S CB CB LB LB	1 5 9 12 13	Brisker, Jaquan Castro-Fields, Tariq Porter Jr., Joey Smith, Brandon Brooks, Ellis	DB DB DB LB DB	2 3 6 11 12	Bennett, Jakorian Cross, Nick Coley Jr., Corey Hyppolite II, Ruben Still, Tarheeb
S CB CB LB LB S	1 5 9 12 13 16	Brisker, Jaquan Castro-Fields, Tariq Porter Jr., Joey Smith, Brandon Brooks, Ellis Brown, Ji'Ayir	DB DB DB LB DB DB	2 3 6 11 12 18	Bennett, Jakorian Cross, Nick Coley Jr., Corey Hyppolite II, Ruben Still, Tarheeb Mosley, Jordan
S CB CB LB LB S DE	1 5 9 12 13 16 17	Brisker, Jaquan Castro-Fields, Tariq Porter Jr., Joey Smith, Brandon Brooks, Ellis Brown, Ji'Ayir Ebiketie, Arnold	DB DB LB DB DB LB	2 3 6 11 12 18 21	Bennett, Jakorian Cross, Nick Coley Jr., Corey Hyppolite II, Ruben Still, Tarheeb Mosley, Jordan Spraggins, Gereme
S CB CB LB LB S DE LB	1 5 9 12 13 16 17 23	Brisker, Jaquan Castro-Fields, Tariq Porter Jr., Joey Smith, Brandon Brooks, Ellis Brown, Ji'Ayir Ebiketie, Arnold Jacobs, Curtis	DB DB DB LB DB LB LB DL	2 3 6 11 12 18 21 34	Bennett, JakorianCross, NickColey Jr., CoreyHyppolite II, RubenStill, TarheebMosley, JordanSpraggins, GeremeNasili-Kite, Mosiah

Penn St.

2-Ellis, Keaton, 3-Washington, Parker, 3-Dixon, Johnny, 4-King, Kalen, 6-Sullivan-Brown, Cam, 7-Reed, Jaylen, 8-Wilson, Marquis, 11-George, Daniel, 14-Lytton, A.J., 21-Cain, Noah, 24-Lee, Keyvone, 25-Hardy, Daequan, 29-Costantini, Sebastian, 36-Fisher, Zuriah, 37-Hartlaub, Drew, 43-Elsdon, Tyler, 44-Warren, Tyler, 45-Katshir, Charlie, 50-Chizmar, Max, 53-Hansard, Fred, 55-Whigan, Anthony, 56-Vanover, Amin, 66-Dawkins, Nick, 72-Effner, Bryce, 74-Fashanu, Olumuyiwa, 75-Holmes, Des, 80-Meiga, Malick, 83-Weller, Justin, 90-Checa, Rafael, 91-Stoll, Chris, 91-Ellies, Dvon, 92-Vilbert, Smith, 98-Stout, Jordan

Maryland

4-Robinson, Demeioun, 7-Venerable, Jayon, 8-Fleet-Davis, Tayon, 10-Felton, Tai, 10-Baylor, Tyler, 11-Udinski, Reece, 13-Boone, Peny, 14-Hazel, Isaiah, 15-Cobbs, Brian, 16-Tomlin, Dino, 17-DeGennaro, Nick, 18-Dippre, CJ, 19-McCullough, Ahmad, 20-Trader, Dante, 21-Jones, Darryl, 26-Dickerson, Devon, 27-Petrino, Joseph, 29-King, Devyn, 32-Mosley, Shane, 35-Thomas, Kobi, 37-Gater, Lavonte, 38-Miller, Glendon, 40-Johnson, Taizse, 41-Fleming, Rex, 45-Foggia, Jake, 46-Rose, Greg, 53-Greely, Sean, 58-Akingbesote, Tommy, 61-Berard, John, 70-Moran, Amelio, 84-Dyches, Corey, 92-Jackson, Darrell, 93-Wilmot, Riyad, 98-Pecorella, Anthony, 99-Spangler, Colton





Play By Play report Penn St. vs Maryland (Nov 06, 2021)

1 et Ouartor

			1	st Quarter				
Maryland wins toss and								
Fenn St. drive starts		yards to the PS	003 #10 J.L	ovett return	19 yards to the	e PSU22 (#26 D.[Jickerson).	
1-10 PSU22 #14 S.C	lifford pass inco							
2-10 PSU22 #14 S.C					he PSU15, En	d Of Play.		
3-17 PSU15 #14 S.C 4-17 PSU15 #98 J.S					at UMD46.			
				s, -7 yards, 0				
Maryland drive starts 1-10 UMD46 #3 T.Ta		complete to #1 M	Elemina for	r 6 varde to th	DO PSI 148 (#2	3 C Jacobs)		
2-4 PSU48 #3 T.Ta							ST DOWN.	P1
1-10 PSU34 #3 T.Ta	govailoa pass c	complete to #5 R	Jarrett for 7.	' yards to the	PSU27 (#5 T.	.Castro-Fields).		50
2-3 PSU27 #29 C.F 1-10 PSU24 #29 C.F								R2
2-12 PSU26 #3 T.Ta	govailoa rush fo	or 8 yards gain to	the PSU18	(#1 J.Briske	r).			
3-4 PSU18 #3 T.Ta			urried by #54	4 D.Tangelo	PENALTY UM	D Holding decline	ed UMD Intentional	
4-22 PSU36 #98 A.F	ing (#3 T.Tagov Pecorella punt 36	6 vards to the PS	SU00, Touch	iback.				
		,		s, 18 yards, (02:42			
Penn St. drive starts a 1-10 PSU20 #14 S.C		omolete to #13 K	Lambert-Sr	mith broken i	in hy #2.1 Ben	nett		
2-10 PSU20 #10 J.L						inett.		
3-14 PSU16 #14 S.C	lifford pass inco	implete to #10 J.	Lovett.					
4-14 PSU16 #98 J.S G Miller		UMD35 to UMD35		oy #12 T.Still	at UMD35 PE	NALIY UMD IIIeg	јај вюск in васк (#	38
	, .			/s, 6 yards, 0	0:55			
Maryland drive starts		for 1 yard loss to		(#10 P Smith	2)			
1-10 UMD25 #29 C.F 2-11 UMD24 #3 T.Ta	aovailoa pass c	complete to #9 C	.Okonkwo fo	or 5 vards to	the UMD29, or	ut of bounds.		
3-6 UMD29 #3 T.Ta	igovailoa pass ir	ncomplete to #15	5 B.Cobbs bi	roken up by a	#25 D.Hardy.		-	
4-6 UMD29 #99 C.S	pangler punt 58	B yards to the PS		otson return /s, 4 yards, 0		e PSU25 (#10 T.E	Baylor).	
Penn St. drive starts a					0.00			
1-10 PSU25 #24 K.L					ha ta tha LIMD	44 (#2 N Cross)		P1
2-9 PSU26 #14 S.C 1-10 UMD44 #24 K.L						44 (#3 11.01055),	IST DOWN.	FI
2-4 UMD38 #14 S.C	lifford pass con	nplete to #5 J.Do	tson for 38 y	yards to the l	JMD00 TOUC	HDOWN, clock 0	7:55, 1ST DOWN.	P2
UMD03 #98 J.S	LOUT KICK ATTEMP	ot good.	Penn S	St. 7, Maryla	nd 0.			
			4 plays	s, 75 yards, (
#98 J.S Maryland drive starts	tout kickoff 65 y	ards to the UMD	00, Touchba	ack.				
1-10 UMD25 #3 T.Ta		complete to #1 M	.Fleming for	r 5 vards to th	ne UMD30 (#5	T.Castro-Fields)		
2-5 UMD30 #3 T.Ta	govailoa pass c	complete to #9 C	.Okonkwo fo	or 0 yards to	the UMD30 (#	23 C.Jacobs).		50
3-5 UMD30 #3 T.Ta 1-10 UMD39 #3 T.Ta					the UMD39 (#	9 J.Porter Jr.), 18	ST DOWN.	P3
2-10 UMD39 #3 T.Ta	.govailoa pass c	complete to #5 R	Jarrett for 1	1 yards to th	e UMD50 (#1	J.Brisker), 1ST D	OWN.	P4
1-10 PSU50 #3 T.Ta	govailoa sacked	d for loss of 8 ya	rds to the U	MD42 (#17 A	.Ebiketie).	lined		
2-18 UMD42 #3 T.Ta 3-18 UMD42 #3 T.Ta							3 E.Brooks).	
4-11 UMD49 #98 A.F			SU00, Touch	iback.		(
Penn St. drive starts a	at 04:41		8 plays	s, 24 yards, ()3:14			
1-10 PSU20 #21 N.C		ard gain to the F	SU21 (#11	R.Hyppolite I	I).			
						McCullough), 1ST	DOWN.	P3
1-10 PSU37 #21 N.0 2-2 PSU45 #21 N.0								R4
1-10 PSU48 #14 S.C	lifford pass con	nplete to #21 N.C	Cain for 5 ya	rds to the UN	1D47 (#40 [°] T.J			
2-5 UMD47 #21 N.0 1-10 UMD42 #14 S.0						Cross: #371 Cat	or)	R5
2-7 UMD39 #14 S.C							or <i>j</i> .	
	T :	4-1 0	-	•				
Summary So	Time core Poss	R P	owns X	T 3rd	nversions 4td	Rushing	Passing	Penalties
Penn St.	7 08:09	2 3	0	5 0-2	0-0	7-20	7-11-0-86	0-0
Maryland	0 06:51	1 3	0	4 1-4	0-0	618	9-12-0-64	2-10





FIRST QUARTER									PSU				UMD		
Score									7				0		
FIRST DOWNS									5				4		
RUSHES-YARDS (NET)								-	7-20				618	}	
PASSING YDS (NET)									86				64		
Passes Cmp-Att-Int								7	-11-0				9-12-	0	
TOTAL OFFENSE PLAY	YS-YAF	RDS						18	3-106				18-46	6	
Fumble Returns-Yards									0-0				0-0		
Punt Returns-Yards								-	1-12				0-0		
Kickoff Returns-Yards									1-19				0-0		
Interception Returns-Yar	ds								0-0				0-0		
Punts (Number-Avg)								2	-44.0				3-48.3	3	
Fumbles-Lost									0-0				0-0		
Penalties-Yards									0-0				2-10		
Possession Time								0	8:09				06:51	l	
Third-Down Conversions								0	of 2				1 of 4	1	
Fourth-Down Conversion	IS							0	of 0				0 of ()	
Red-Zone Scores-Chanc	es								0-0				0-1		
		PENN	I ST.						N	IARY	LAND				
Rushing	No.	Gain	Loss	Net	TD	Lg	Avg	Rushing	No.	Gain	Loss	Net	TD	Lg	A۱
Noah Cain	4	17	0	17	0	8	4.2	Challen Faamatau	3	3	3	0	0	3	0.
Keyvone Lee	2	7	0	7	0	6	3.5	Taulia Tagovailoa	3	8	26	-18	0	8	-6
John Lovett	1	0	4	-4	0	0	-4.0								
Passing	C-A-I		Yds T	ΓD	Long	l	Sack	Passing	C-A-		Yds	TD	Lon	g	Sacl
Sean Clifford	7-11-0)	86	1	38		0	Taulia Tagovailoa	9-12-	0	64	0	14		2
Receiving	TAR	No.	Yards	S YA	C .	TD	Long	Receiving	TAR	No.	Yards	Y/	AC	TD	Lon
Noah Cain	3	3	22	28	3	0	16	Carlos Carriere	3	2	23	2	2	0	14
Jahan Dotson	1	1	38	3		1	38	Rakim Jarrett	2	2	18	1	3	0	11
KeAndre Lambert-Smith	3	1	30	4		0	30	Marcus Fleming	2	2	11	2	21	0	6
Malick Meiga	1	1	3	6		0	3	Chigoziem Okonkwo	2	2	5	2	2	0	5
Punting	No.	Yds	Avg	Long	g I	In20	тв	Punting	No.	Yds	Avg	Loi	ng	In20	Т
Jordan Stout	2	88	44.0	49		0	0	Anthony Pecorella	2	87	43.5	5	1	0	2
								Colton Spangler	1	58	58.0	58	В	0	0
Punt Returns	No.		Yards	Т	D	L	ong	Punt Returns	No.		Yards		TD	L	.ong
Jahan Dotson	1		12	()		12								
Kick Returns	No.		Yards	Т	D	L	ong	Kick Returns	No.		Yards		TD	L	.ong
John Lovett	1		19	()		19								
Tackles	UA-A	1	Total	S	acks		TFL	Tackles	UA-	A	Total	:	Sacks		TFL
Jaquan Brisker	3-0		3		0.0		0.0	Nick Cross	2-2		4		0.0		0.0
Brandon Smith	1-1		2		0.0		1.5	Jordan Mosley	1-1		2		0.0		0.0
Curtis Jacobs	2-0		2		0.0		0.0	Ruben Hyppolite II	1-1		2		0.0		0.0
Ellis Brooks	0-2		2		0.0		0.5	Ahmad McCullough	1-0		1		0.0		0.0
Qtr Time Scoring Pla															V-H



2nd Quarter

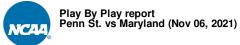
- 3-6 UMD38 #14 S.Clifford pass complete to #5 J.Dotson for 5 yards to the UMD33 (#2 J.Bennett).

4-1	UMD33	#44 T.Warren rush for 0 yards to the UMD33 (#18 J.Mosley).	
Marv	land driv	10 plays, 47 yards, 05:17 re starts at 14:24	
		#8 T.Fleet-Davis rush for 9 yards gain to the UMD42 (#13 E.Brooks).	
2-1		#8 T.Fleet-Davis rush for 2 yards gain to the UMD44 (#16 J.Brown; #13 E.Brooks), 1ST DOWN.	R5
1-10		#3 T.Tagovailoa pass complete to #8 T.Fleet-Davis for 2 yards to the UMD46 (#1 J.Brisker; #12 B.Smith).	
2-8		#3 T.Tagovailoa pass incomplete to #1 M.Fleming.	
3-8		#3 T.Tagovailoa pass incomplete to #9 C.Okonkwo.	
4-8	UND46	#98 A.Pecorella punt 40 yards to the PSU14 fair catch by #5 J.Dotson at PSU14. 5 plays, 13 yards, 01:26	
Penn	St. drive	e starts at 12:58	
		#14 S.Clifford pass complete to #10 J.Lovett for 5 yards to the PSU19 (#18 J.Mosley).	
		#14 S.Clifford rush for 0 yards to the PSU19 (#97 S.Okuayinonu).	_
		#14 S.Clifford pass complete to #5 J.Dotson for 13 yards to the PSU32 (#18 J.Mosley), out of bounds, 1ST DOWN.	P6
1-10	PS032	#14 S.Clifford pass complete to #5 J.Dotson for 9 yards to the PSU41, out of bounds PENALTY UMD Illegal Substitution	
2-1	PSI I41	declined. #14 S.Clifford sacked for loss of 7 yards to the PSU34 (#46 G.Rose).	
		#14 S.Clifford pass complete to #5 J.Dotson for 12 yards to the PSU46 (#3 N.Cross; #18 J.Mosley), 1ST DOWN.	P7
1-10	PSU46	#14 S.Clifford pass incomplete to #3 P.Washington broken up by #18 J.Mosley.	
2-10	PSU46	PENALTY PSU Delay Of Game 5 yards from PSU46 to PSU41. NO PLAY.	
		#14 S.Clifford pass incomplete to #5 J.Dotson.	Do
3-15		#14 S.Clifford pass complete to #84 T.Johnson for 17 yards to the UMD42 (#18 J.Mosley; #14 I.Hazel), 1ST DOWN. #14 S.Clifford pass incomplete.	P8
2-10	UMD42	#14 S.Clifford pass incomplete to #24 K.Lee.	
3-10	UMD42	#14 S.Clifford pass incomplete to #84 T.Johnson.	
		#98 J.Stout punt 28 yards to the UMD14.	
Man	بايرام أمميما	12 plays, 44 yards, 03:58	
		/e starts at 09:00 #13 P.Boone rush for 2 yards gain to the UMD16 (#46 N.Tarburton).	
		#3 T.Tagovailoa pass complete to #9 C.Okonkwo for 7 yards to the UMD23 (#3 J.Dixon).	
3-1		#3 T.Tagovailoa rush for 1 yard gain to the UMD24 (#99 C.Izzard), 1ST DOWN.	R6
1-10	UMD24	#3 T.Tagovailoa pass complete to #8 T.Fleet-Davis for 5 yards to the UMD29 (#16 J.Brown).	
2-5		#8 T.Fleet-Davis rush for 3 yards gain to the UND32 (#12 B.Smith).	
3-2		#3 T.Tagovailoa rush for 1 yard loss to the UMD31 (#12 B.Smith).	
4-3	UND31	#99 C.Spangler punt 34 yards to the PSU35 fair catch by #5 J.Dotson at PSU35. 6 plays, 17 yards, 02:20	
Penn	St. drive	e starts at 06:40	
		#21 N.Cain rush for 9 yards gain to the PSU44 (#21 G.Spraggins).	
2-1	PSU44	#21 N.Cain rush for 2 yards gain to the PSU46 (#55 A.Finau), 1ST DOWN.	R9
1-10	PSU46	#14 S.Clifford sacked for loss of 1 yard to the PSU45 (#10 T.Baylor). #21 N.Cain rush for 4 yards gain to the PSU49 (#11 R.Hyppolite II).	
		#14 S.Clifford pass complete to #3 P.Washington for 8 yards to the UMD43 (#2 J.Bennett), out of bounds, 1ST DOWN.	P10
		#21 N.Cain rush for 1 yard gain to the UMD42 (#97 S.Okuayinonu).	
2-9		#14 S.Clifford pass incomplete to #3 P.Washington.	
3-9		#14 S.Clifford pass incomplete to #5 J.Dotson.	
4-9	UMD42	#98 J.Stout punt 28 yards to the UMD14 fair catch by #12 T.Still at UMD14.	
Marv	land driv	e starts at 02:56 8 plays, 23 yards, 03:44	
		#3 T.Tagovailoa pass incomplete to #9 C.Okonkwo.	
		#3 T.Tagovailoa pass complete to #9 C.Okonkwo for 11 yards to the UMD25 (#5 T.Castro-Fields), 1ST DOWN.	P7
		#3 T.Tagovailoa pass complete to #10 T.Felton for 20 yards to the UMD45, out of bounds, 1ST DOWN.	P8
	UMD45	#29 C.Faamatau rush for 3 yards gain to the UMD48 (#12 B.Smith; #36 Z.Fisher).	DO
2-7		#3 T.Tagovailoa pass complete to #9 C.Okonkwo for 15 yards to the PSU37 (#9 J.Porter Jr.), 1ST DOWN. #3 T.Tagovailoa pass complete to #84 C.Dyches for 11 yards to the PSU26 (#9 J.Porter Jr.), 1ST DOWN.	P9 P10
		#3 T.Tagovailoa pass complete to #10 T.Felton for 14 yards to the PSU12 (#9 J.Porter Jr.), 1ST DOWN.	P11
		#3 T.Tagovailoa pass incomplete to #15 B.Cobbs PENALTY PSU Pass Interference (#2 K.Ellis) 10 yards from PSU12 to	X12
		PSU02, 1ST DOWN. NO PLAY.	
1-G		#29 C.Faamatau rush for 2 yards gain to the PSU00 TOUCHDOWN, clock 01:15.	
	PS003	#27 J.Petrino kick attempt failed. Penn St. 7, Maryland 6.	
L		8 plays. 86 yards. 01:41	
_		#27 J.Petrino kickoff 51 yards to the PSU14 fair catch by #24 K.Lee at PSU14.	
		e starts at 01:15	
		#10 J.Lovett rush for 5 yards gain to the PSU30 (#46 G.Rose).	D11
2-5 1-10		#10 J.Lovett rush for 5 yards gain to the PSU35 (#14 I.Hazel), 1ST DOWN. #14 S.Clifford pass incomplete to #86 B.Strange.	R11
		#10 J.Lovett rush for 6 yards gain to the PSU41 (#34 M.Nasili-Kite).	
2-10			

- #10 J.Lovett rush for 7 yards gain to the PSU48 (#6 C.Coley Jr.), 1ST DOWN. 3-4 PSU41 (00:03) Timeout by PSU. Penn St. rush for 2 yards loss to the PSU46, End Of Play.
- 1-10 PSU48

6 plays, 21 yards, 01:15





		Time		1st D	owns		Conve	ersions			
Summary	Score	Poss	R	Р	Х	т	3rd	4td	Rushing	Passing	Penalties
Penn St.	0	09:33	3	4	0	7	5-8	0-1	13-29	7-15-0-69	2-15
Maryland	6	05:27	2	5	1	8	1-3	0-0	8-21	8-11-0-85	0-0



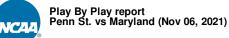


0-6

													7 11101	laanot	. 100L
SECOND QUARTER								F	PSU				UME)	
Score									0				6		
FIRST DOWNS									7				8		
RUSHES-YARDS (NE	T)							1;	3-29				8-21		
PASSING YDS (NET))								69				85		
Passes Cmp-Att-Int								7-	15-0				8-11-	0	
TOTAL OFFENSE PL	AYS-YA	RDS						2	8-98				19-10	6	
Fumble Returns-Yards	5								0-0				0-0		
Punt Returns-Yards									0-0				0-0		
Kickoff Returns-Yards	;								0-0				0-0		
Interception Returns-Y	ards								0-0				0-0		
Punts (Number-Avg)								2-	-28.0				2-37.	0	
Fumbles-Lost									0-0				0-0		
Penalties-Yards								2	2-15				0-0		
Possession Time								0	9:33				05:27	7	
Third-Down Conversio	ns							5	of 8				1 of 3	3	
Fourth-Down Conversi	ions							0	of 1				0 of (0	
Red-Zone Scores-Cha	inces								0-0				1-1		
		PEN	N ST.						Ν	/ARY	'LAND				
Rushing	No.	Gain	Loss	Net	TD	Lg	Avg	Rushing	No.	Gain	Loss	Net	TD	Lg	Avg
John Lovett	4	23	0	23	0	7	5.8	Tayon Fleet-Davis	3	14	0	14	0	9	4.7
Noah Cain	4	16	0	16	0	9	4.0	Challen Faamatau	2	5	0	5	1	3	2.5
Tyler Warren	1	0	0	0	0	0	0.0	Peny Boone	1	2	0	2	0	2	2.0
TEAM	1	0	2	-2	0	0	-2.0	Taulia Tagovailoa	2	1	1	0	0	1	0.0
Passing	C-A-	·I	Yds	TD	Lon	g	Sack	Passing	C-A-	-1	Yds	TD	Lon	g	Sack
Sean Clifford	7-15-	-0	69	0	17		2	Taulia Tagovailoa	8-11	-0	85	0	20		0
Receiving	TAR	No.	Yards	s YA	AC	TD	Long	Receiving	TAR	No.	Yards	YA	AC	TD	Long
Jahan Dotson	6	4	39	1	1	0	13	Chigoziem Okonkwo	5	3	33	2	7	0	15
Theo Johnson	2	1	17	3	3	0	17	Tai Felton	2	2	34	1	1	0	20
Parker Washington	3	1	8	2	4	0	8	Tayon Fleet-Davis	2	2	7	1	3	0	5
John Lovett	1	1	5	ç	Э	0	5	Corey Dyches	1	1	11	8	3	0	11
Punting	No.	Yds	Avg	Lor	ng	In20	тв	Punting	No.	Yds	Avg	Lor	ng	In20	тв
Jordan Stout	2	56	28.0	28	3	2	0	Anthony Pecorella	1	40	40.0	40)	1	0
								Colton Spangler	1	34	34.0	34	1	0	0
Punt Returns	No.		Yards		TD	L	.ong	Punt Returns	No.		Yards		TD	L	ong
Kick Returns	No.		Yards		TD	L	.ong	Kick Returns	No.		Yards		TD	L	ong
Tackles	UA-	Α	Total	;	Sacks		TFL	Tackles	UA-	Α	Total	:	Sacks		TFL
Brandon Smith	2-2	2	4		0.0		1.0	Jordan Mosley	3-2	2	5		0.0		0.0
Joey Porter Jr.	3-0)	3		0.0		0.0	Greg Rose	2-0)	2		1.0		1.0
Ellis Brooks	1-1		2		0.0		0.0	Isaiah Hazel	1-1		2		0.0		0.0
Ji'Ayir Brown	1-1		2		0.0		0.0	Jakorian Bennett	2-0)	2		0.0		0.0
Qtr Time Scoring	Play														V-H

2nd 01:15 UMD - #29 C.Faamatau 2 yd rush (#27 J.Petrino kick missed), 8-86, 01:41





3rd Quarter

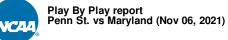
	100 L C:				~~ -		aunici				
Maryland dri	#98 J.Stout ve starts at 1		yards to	the UMD	00, To	uchback.					
1-10 UMD25 2-1 UMD34	5 #3 T.Tagova # #29 C.Faam	ailoa pass natau rush	for 15 ya	ards gain	to the	ÚMD49 (#17 A.Ebik	etie), 1ST			R13
2-6 PSU47	#8 T.Fleet-E	Davis rush	for 4 yar	ds gain to	o the P	SU43 (#1	6 J.Brown)	-	unds, 1ST DOWN	J.	R14
1-10 PSU36	#3 T.Tagova	ailoa pass	incomple	ete to #15	5 B.Cob	bs.		,, eat et se			
3-10 PSU36	#11 R.Udins #3 T.Tagova	ailoa pass	incomple	ete to #9	C.Okor	atau. 1kwo brol	ken up by #	12 B.Smith	٦.		
4-10 PSU36 4-10 PSU36	PENALTY U	JMD Delay	Of Gam	e decline	d.						
		-	Ji yarao			plays, 39	9 yards, 02.	:26			
	re starts at 12 #14 S.Cliffor		mplete to	o #24 K.L	ee for	4 yards to	o the PSU0	9 (#37 L.G	ater), out of boun	ds.	
	#24 K.Lee r #14 S.Cliffor										R13
1-10 PSU16	#24 K.Lee r	ush for 2 y	ards gai	n to the P	SU18	(#34 M.N	lasili-Kite).				1110
									9 A.McCullough; # Mosley), 1ST DO		P14
1-10 PSU27 2-4 PSU33	#24 K.Lee r #24 K Lee r								d		R15
1-10 PSU39	#24 K.Lee r	ush for 15	yards ga	ain to the	UMD4	6 (#21 G	Spraggins)	, 1ST DOV	VN.	0.014	R16
	3 #14 S.Cliffol 3 #14 S.Cliffol						to the UML	033 (#11 R	.Hyppolite II), 1ST	DOWN.	P17
2-10 UMD33	8 #14 S.Cliffor	rd pass cor	mplete to	o #21 N.C	ain for	6 yards			Mosley). 21 (#10 T.Baylor)		P18
1-10 UMD21	#14 S.Cliffor	rd pass cor	mplete to	o #5 J.Do)6:51, 1ST DOWN.	
UMD03	8 #98 J.Stout	kick attem	pt good.		Pe	nn St. 1	4, Marylan	d 6.			
	"00 L 01 .				14	1 plays, 9	5 yards, 05				
Maryland dri	#98 J.Stout ve starts at 0		yards to	the UMD	00, 10	uchback.					
	5 #3 T.Tagova #8 T.Fleet-D								#13 E.Brooks).		R15
1-10 UMD45	5 #8 T.Fleet-D	Davis rush ⁻	for 0 yar	ds to the	UMD4	5 (#54 D	.Tangelo).				
									6 J.Brown), 1ST I 2 B.Smith), 1ST [P16 P17
1-10 PSU18	#3 T.Tagova	ailoa pass	complete	e to #5 R.	Jarrett	for 8 yar	ds to the P	SU10 (#16	J.Brown).	overed by PSU #16	Brown
2-2 10010	at PSU12, E			03 1033 10			-	-	104 411 0012 100	Svered by 1 30 #10	0.DIOWI1
Penn St. driv	ve starts at 04	1:36			7	plays, 63	3 yards, 02.	:15			
									SU12 to PSU06.		
1-19 PSU03	#10 J.Lovet	t rush for 4	yards g	ain to the	PSU0	7 (#21 G	.Spraggins)).	SU06 to PSU03. I	NO FLAT.	
	#10 J.Lovet #14 S.Cliffor						Nasili-Kite).				
					#12 T	Still retui			he UMD48 (#37 [).Hartlaub).	
Maryland dri	ve starts at 0	3:06			3	i piays, -4	l yards, 01:	30			
	3 #29 C.Faam #3 T.Tagova								2 K Ellis)		
3-2 PSU44	#29 C.Faam	natau rush	for 3 yai	rds gain te	o the F	PŠU41 (#	54 D.Tange	elo), 1ST D	OWN. Ó		R18
1-10 PSU41 1-10 PSU29	#3 1.1agova #3 T.Tagova								(#23 C.Jacobs), 1 t1 J.Brisker).	ST DOWN.	P19
2-3 PSU22	#3 T.Tagova	ailoa pass	incomple	ete to #83	C.Car	riere.	,	,	,		
4-3 PSU22		ailoa pass	complete	e to #9 C.	Okonk	wo for 8			2 K.Ellis), 1ST D	OWN.	P20
1-10 PSU14	#29 C.Faam (14:56) Tim			rd gain to	the PS	SU13 (#5-	4 D.Tangel	0).			
	(det P	-		0	velev -			
Summary	Score	Time Poss	R	1st Do P	wns X	т	Conve 3rd	rsions 4td	Rushing	Passing	Penalties
Penn St.	7	07:13	3 4	4 4	0 0	7 8	3-4 2-4	0-0	8-41 9-43	7-9-0-59	2-9 0-0
Maryland	0	07:47	4	4	U	Ø	2-4	1-1	9-43	10-15-0-98	0-0





THIRD QUARTER										PSU				UMD		
Score										7				0		
FIRST DOWNS										7				8		
RUSHES-YARDS (NET)										8-41				9-43		
PASSING YDS (NET)										59				98		
Passes Cmp-Att-Int										7-9-0				10-15-	-0	
TOTAL OFFENSE PLAY	YS-YAR	DS							1	7-100				24-14	1	
Fumble Returns-Yards										0-0				0-0		
Punt Returns-Yards										0-0				12		
Kickoff Returns-Yards										0-0				0-0		
Interception Returns-Yar	ds									0-0				0-0		
Punts (Number-Avg)									1	-42.0				1-31.0	0	
Fumbles-Lost										0-0				1-1		
Penalties-Yards										2-9				0-0		
Possession Time									(07:13				07:47	7	
Third-Down Conversions									:	3 of 4				2 of 4	1	
Fourth-Down Conversion	S								(0 of 0				1 of 1	l	
Red-Zone Scores-Chanc	es									0-0				1-2		
	F	PENN	ST.							N	IARY	LAND				
Rushing	No.	Gain	Loss	Net	TD	Lg	Avg		Rushing	No.	Gain	Loss	Net	TD	Lg	Α
Keyvone Lee	5	32	0	32	0	15	6.4	(Challen Faamatau	5	30	0	30	0	15	6
John Lovett	2	5	0	5	0	4	2.5	-	Tayon Fleet-Davis	3	15	0	15	0	11	5
Sean Clifford	1	4	0	4	0	4	4.0	-	Taulia Tagovailoa	1	0	2	-2	0	0	-2
Passing	C-A-I	Y	ds T	D	Long	I	Sack		Passing	C-A	\-I	Yds	TD	Lon	g	Sa
Sean Clifford	7-9-0	ļ	59 1	l	21		0	-	Taulia Tagovailoa	10-1	4-0	98	0	20		0
								1	Reece Udinski	0-1	-0	0	0	0		0
Receiving	TAR	No.	Yards	Y/	AC	TD	Long	1	Receiving	TAR	No.	Yards	YA	C	TD	Lo
Jahan Dotson	2	2	26	2	2	1	21	(Chigoziem Okonkwo	5	4	36	2	1	0	1:
Keyvone Lee	2	2	17	2	1	0	13		Rakim Jarrett	3	3	45	2	7	0	2
Noah Cain	1	1	6	ç	9	0	6	I	Marcus Fleming	2	2	13	2		0	ę
KeAndre Lambert-Smith	1	1	6	1	2	0	6	-	Tayon Fleet-Davis	1	1	4	8		0	4
Punting	No.	Yds	Avg	Lon	g	In20	тв		Punting	No.	Yds	Avg	Lon	g	In20	-
Jordan Stout	1	42	42.0	42		0	0	_	Anthony Pecorella	1	31	31.0	31		1	
Punt Returns	No.		Yards	٦	D	L	.ong		Punt Returns	No.		Yards		D	L	Long
							_		Tarheeb Still	1		-2		0		0
Kick Returns	No.		Yards	٦	D	L	.ong		Kick Returns	No.		Yards	-	D	L	Long
Tackles	UA-A		Total	5	Sacks		TFL	-	Tackles	UA-	A	Total	5	Sacks		TF
Ji'Ayir Brown	6-0		6		0.0		0.0		Jordan Mosley	3-1		4		0.0		0.
Derrick Tangelo	3-0		3		0.0		0.0		Mosiah Nasili-Kite	3-0)	3		0.0		0.
Brandon Smith	2-0		2		0.0		0.0	(Gereme Spraggins	2-0)	2		0.0		0.
Keaton Ellis	2-0		2		0.0		0.0		Ahmad McCullough	0-1		1		0.0		0.
									5							v

POWERED BY **Senius sports**



Ath Quarter

		4th Quarter	
2-9	PSU13	#3 T.Tagovailoa pass complete to #84 C.Dyches for 13 yards to the PSU00 TOUCHDOWN, clock 14:56, 1ST DOWN. (14:56) Timeout by UMD.	P21
	PSU03	#9 C.Okonkwo pass attempt Successful.	
		Penn St. 14, Maryland 14.	
Penn	St. drive	<i>10 plays, 52 yards, 03:10</i> #27 J.Petrino kickoff 59 yards to the PSU06 #10 J.Lovett return 16 yards to the PSU22 (#35 K.Thomas). e starts at 14:49	
	PSU14	#14 S.Clifford sacked for loss of 8 yards to the PSU14 (#46 G.Rose). #14 S.Clifford pass complete to #5 J.Dotson for 86 yards to the UMD00 TOUCHDOWN, clock 13:55, 1ST DOWN. #98 J.Stout kick attempt good.	P20
	ONIDOO	Penn St. 21, Maryland 14.	
		2 plays, 78 yards, 00:54	
Marv	land driv	#98 J.Stout kickoff 65 yards to the UMD00, Touchback. e starts at 13:55	
1-10	UMD25	#8 T.Fleet-Davis rush for 2 yards loss to the UMD23 (#1 J.Brisker).	
2-12	UMD23	#3 T.Tagovailoa pass incomplete to #15 B.Cobbs. #3 T.Tagovailoa pass incomplete.	
4-12	UMD23	#98 A.Pecorella punt 51 yards to the PSU26 fair catch by #5 J.Dotson at PSU26.	
Donn	St driv	3 plays, -2 yards, 00:57	
		#21 N.Cain rush for 3 yards gain to the PSU29 (#97 S.Okuayinonu).	
2-7	PSU29	#21 N.Cain rush for 1 yard loss to the PSU28 (#34 M.Nasili-Kite).	
3-8 4-8		#14 S.Clifford pass incomplete to #3 P.Washington. #98 J.Stout punt 22 yards to the PSU50, out of bounds.	
-		3 plays, 2 yards, 01:16	
		re starts at 11:42 #3 T.Tagovailoa pass complete to #1 M.Fleming for 14 yards to the PSU36, out of bounds, 1ST DOWN.	P22
1-10	PSU36	#29 C.Faamatau rush for 3 yards gain to the PSU33 (#1 J.Brisker).	122
2-7	PSU33	#3 T.Tagovailoa pass complete to #9 C.Okonkwo for 0 yards to the PSU33 (#23 C.Jacobs).	
3-7 4-7	PSU33 PSU33	#3 T.Tagovailoa pass incomplete to #1 M.Fleming. #98 A.Pecorella punt 33 yards to the PSU00, Touchback.	
		4 plays, 17 yards, 01:14	
		e starts at 10:28	
		#14 S.Clifford pass incomplete to #5 J.Dotson broken up by #2 J.Bennett. #14 S.Clifford pass complete to #5 J.Dotson for 3 yards to the PSU23 (#12 T.Still).	
3-7	PSU23	#14 S.Clifford pass complete to #3 P.Washington for 8 yards to the PSU31 (#37 L.Gater), 1ST DOWN.	P21
1-10 2-10	PSU31 PSU31	#14 S.Clifford pass incomplete to #13 K.Lambert-Smith. #24 K.Lee rush for 11 yards gain to the PSU42 (#12 T.Still), 1ST DOWN.	R22
1-10	PSU42	#14 S.Clifford pass complete to #84 T.Johnson for 2 yards to the PSU44 (#18 J.Mosley).	1122
2-8	PSU44	#14 S.Clifford pass incomplete to #3 P.Washington. #14 S.Clifford pass complete to #5 J.Dotson for 45 yards to the UMD11 (#18 J.Mosley), 1ST DOWN.	P23
1-10	UMD11	#14 S.Clifford pass incomplete to #24 K.Lee.	120
2-10	UMD11	#14 S.Clifford pass complete to #5 J.Dotson for 5 yards to the UMD06 (#12 T.Still).	
3-5 4-5	UMD06	#14 S.Clifford pass incomplete to #5 J.Dotson. #98 J.Stout field goal attempt from 24 yards GOOD, clock 06:33.	
	CIIIDOO	Penn St. 24, Maryland 14.	
		12 plays, 74 yards, 03:55	
Marv	land driv	#98 J.Stout kickoff 64 yards to the UMD01 #5 R.Jarrett return 11 yards to the UMD12 (#43 T.Elsdon). re starts at 06:29	
1-10	UMD12	#3 T.Tagovailoa pass complete to #8 T.Fleet-Davis for 14 yards to the UMD26 (#13 E.Brooks), 1ST DOWN.	P23
		#3 T.Tagovailoa pass complete to #9 C.Okonkwo for 6 yards to the UMD32, out of bounds. #3 T.Tagovailoa pass complete to #9 C.Okonkwo for 5 yards to the UMD37 (#16 J.Brown), 1ST DOWN.	P24
		#3 T.Tagovailoa pass complete to #84 C.Dyches for 6 yards to the UMD43 (#13 E.Brooks).	1 2 4
		PENALTY UMD False Start (#71 J.Duncan) 5 yards from UMD43 to UMD38. NO PLAY.	
2-9	UIVIDSo	#3 T.Tagovailoa pass complete to #5 R.Jarrett for 26 yards to the PSU36 (#12 B.Smith) PENALTY UMD Holding (#78 M.Lunsford) 10 yards from UMD38 to UMD28. NO PLAY.	
		#3 T.Tagovailoa pass complete to #15 B.Cobbs for 13 yards to the UMD41, End Of Play.	
3-6 4-6		#3 T.Tagovailoa pass incomplete broken up by #12 B.Smith. #3 T.Tagovailoa pass intercepted by #1 J.Brisker at PSU43 #1 J.Brisker return for 1 yard loss to the PSU42, out of bounds	X25
-10		PENALTY PSU Holding (#9 J.Porter Jr.) 10 yards from UMD41 to PSU49, 1ST DOWN. NO PLAY.	720
		#3 T.Tagovailoa pass complete to #29 C.Faamatau for 9 yards to the PSU40 (#12 B.Smith).	Voo
2-1	r5040	#29 C.Faamatau rush for 3 yards gain to the PSU37 (#54 D.Tangelo) PENALTY PSU Illegal Substitution 5 yards from PSU40 to PSU35, 1ST DOWN. NO PLAY.	X26
1-10	PSU35	#3 T.Tagovailoa pass incomplete to #5 R.Jarrett PENALTY PSU Pass Interference (#9 J.Porter Jr.) 15 yards from PSU35 to	X27
1_10	DSI 120	PSU20, 1ST DOWN. NO PLAY. #3 T Jacovailoa pass complete to #5 B, larrett for 7 yards to the PSU13 (#7, I Beed)	
2-3		#3 T.Tagovailoa pass complete to #5 R.Jarrett for 7 yards to the PSU13 (#7 J.Reed). #3 T.Tagovailoa pass intercepted by #16 J.Brown at PSU13 #16 J.Brown return 87 yards to the UMD00 TOUCHDOWN,	
		clock 02:39.	
	UNID03	#98 J.Stout kick attempt good. Penn St. 31, Maryland 14.	
		9 plays, 75 vards, 03:50	

POWERED BY genius sports

#98 J.Stout kickoff 65 yards to the UMD00, Touchback. Maryland drive starts at 02:39



R28

- 1-10 UMD25 #3 T.Tagovailoa pass complete to #84 C.Dyches for 8 yards to the UMD33 (#23 C.Jacobs).
- 2-2 UMD33 #8 T.Fleet-Davis rush for 10 yards gain to the UMD43, End Of Play, 1ST DOWN.
 1-10 UMD43 #3 T.Tagovailoa pass complete to #15 B.Cobbs for 14 yards to the PSU43 (#45 C.Katshir), 1ST DOWN. P29
- 1-10 PSU43 #3 T.Tagovailoa rush for 9 yards loss to the UMD48 fumbled by #3 T.Tagovailoa at UMD48 recovered by UMD #3 T.Tagovailoa at UMD48, End Of Play.
- 2-19 UMD48 #3 T.Tagovailoa pass complete to #18 C.Dippre for 5 yards to the PSU47 (#3 J.Dixon).
- 3-14 PSU47 #3 T.Tagovailoa pass complete to #18 C.Dippre for 10 yards to the PSU37 (#25 D.Hardy). 4-4

PSU37 #3 T.Tagovailoa pass incomplete to #16 D.Tomlin.

7 plays, 38 yards, 02:13

Penn St. drive starts at 00:26

1-10 PSU37 Penn St. rush for 2 yards loss to the PSU35, End Of Play.

1 plays, -2 yards, 00:26

		Time		1st D	owns		Conve	rsions			
Summary	Score	Poss	R	Р	Х	Т	3rd	4td	Rushing	Passing	Penalties
Penn St.	17	06:38	1	3	0	4	2-4	0-0	5-3	6-12-0-149	3-30
Maryland	8	08:22	1	5	3	9	0-4	0-1	4-2	14-20-1-124	2-15





FOURTH QUARTER									PSU				UMD		
Score									17				8		
FIRST DOWNS									4				9		
RUSHES-YARDS (NET)		5-3													
PASSING YDS (NET)				124											
Passes Cmp-Att-Int	6	6-12-0				14-20-	1								
TOTAL OFFENSE PLAY	YS-YAI	RDS						1	7-152				24-12	6	
Fumble Returns-Yards									0-0				0-0		
Punt Returns-Yards									0-0				0-0		
Kickoff Returns-Yards									1-16				1-11		
Interception Returns-Yar	ds								1-87				0-0		
Punts (Number-Avg)								1	-22.0				2-42.0)	
Fumbles-Lost									0-0				1-0		
Penalties-Yards								:	3-30				2-15		
Possession Time								C	6:38				08:22	2	
Third-Down Conversions								2	? of 4				0 of 4	ŀ	
Fourth-Down Conversion	S							C) of 0				0 of 1		
Red-Zone Scores-Chanc	es								1-1				0-1		
		PENN	ST.						Ν	ARY	LAND				
Rushing	No.	Gain	Loss	Net	TD	Lg	Avg	Rushing	No.	Gain	Loss	Net	TD	Lg	Av
Keyvone Lee	1	11	0	11	0	11	11.0	Tayon Fleet-Davis	2	10	2	8	0	10	4.
Noah Cain	2	3	1	2	0	3	1.0	Challen Faamatau	1	3	0	3	0	3	3.
TEAM	1	0	2	-2	0	0	-2.0	Taulia Tagovailoa	1	0	9	-9	0	0	-9.
Sean Clifford	1	0	8	-8	0	0	-8.0	0							
Passing	C-A-I Yds		TD Long		Sack	Passing	C-A-I		Yds	TD Long		g	Sack		
Sean Clifford	6-12-0 149		1 86		1	Taulia Tagovailoa 14-20-1		0-1	124	1 14			0		
Receiving	TAR	No.	Yards	s Y	AC	TD	Long	Receiving	TAR	No.	Yards	YA	C .	TD	Long
Jahan Dotson	6	4	139	1	09	1	86	Corey Dyches	3	3	27	2	2	1	13
Parker Washington	3	1	8		2	0	8	Chigoziem Okonkwo	4	3	11	4		0	6
Theo Johnson	1	1	2		1	0	2	Brian Cobbs	3	2	27	14	4	0	14
KeAndre Lambert-Smith	1	0	0		0	0	0	CJ Dippre	2	2	15	C)	0	10
Punting	No.	Yds	Avg	Lor	ng	In20	тв	Punting	No.	Yds	Avg	Lon	a	In20	TE
Jordan Stout	1	22	22.0	22	-	0	0	Anthony Pecorella	2	84	42.0	51	-	0	1
Punt Returns	No.		Yards		TD	L	ong	Punt Returns	No.		Yards		ГD	L	.ong
Kick Returns	No.		Yards		TD		ong	Kick Returns	No.		Yards		ΓD		.ong
John Lovett	1		16		0	_	16	Rakim Jarrett	1		11		0		11
Tackles	UA-A Total		Sacks			TFL	Tackles	UA-	Δ.	Total		Sacks			
Curtis Jacobs 2-0			2	0.0		0.0		Tarheeb Still	3-0		3	0.0		0.0	
Ellis Brooks				2 0.0		0.0		Jordan Mosley	2-0		2	0.0		0.0	
			2		0.0				•		1		1.0		
Jaquan Brisker Brandon Smith			1 0.0			1.0 0.0		Greg Rose	1-0			1.0 0.0			1.0
	1-0		1		0.0		0.0	Kobi Thomas	1-0	,	1		0.0		0.0
Qtr Time Scoring Pla							(110.0.5)			0.50	0.40				V-I
					v		•	onkwo pass from #3 T.Tago	vailoa), 1	0-52, 0	3:10				0-8
	D . I	00	ana from	#11 C	Cliffe	-d (400									7-8
4th 13:55 PSU - #5 J.						ia (#98	SJ.Stout P	ICK), 2-78, 00:54							
4th 13:55 PSU - #5 J. 4th 06:33 PSU - #98 J 4th 02:39 PSU - #16 J	.Stout	24 yd F	G, 12-74	, 03:55	;										10-8 17-8

