SCORE BY QUARTERS

| Team | 1st | 2nd | 3rd | 4th | Total |
|--------------|-----|-----|-----|-----|-------|
| Arkansas St. | 7 | 3 | 7 | 10 | 27 |
| ULM | 0 | 7 | 17 | 0 | 24 |

SCORING SUMMARY

| Qtr | Time | Scoring Play | V-H |
|-----|-------|--|-------|
| 1st | 11:15 | ASU - #7 C.Rucker 9 yd rush (#0 B.Grupe kick), 6-80, 01:48 | 7-0 |
| 2nd | 11:10 | ASU - #0 B.Grupe 30 yd FG, 6-69, 02:09 | 10-0 |
| 2nd | 00:33 | ULM - #2 M.Jackson 3 yd rush (#31 C.Sutherland kick), 4-63, 00:55 | 10-7 |
| 3rd | 14:48 | ULM - #2 M.Jackson 75 yd rush (#31 C.Sutherland kick), 1-75, 00:12 | 10-14 |
| 3rd | 10:01 | ULM - #5 J.Frett 17 yd pass from #4 R.Rodriguez (#31 C.Sutherland kick), 7-50, 02:55 | 10-21 |
| 3rd | 07:26 | ASU - #10 T.Hunt 22 yd pass from #3 L.Hatcher (#0 B.Grupe kick), 7-76, 02:28 | 17-21 |
| 3rd | 05:00 | ULM - #31 C.Sutherland 32 yd FG, 7-60, 02:26 | 17-24 |
| 4th | 07:56 | ASU - #10 T.Hunt 20 yd pass from #3 L.Hatcher (#0 B.Grupe kick), 9-77, 03:50 | 24-24 |
| 4th | 01:17 | ASU - #0 B.Grupe 42 yd FG, 9-55, 02:41 | 27-24 |

TIME DETAILS

Kickoff time: 04:05 PM End of Game: 07:17 PM Total elapsed: 03:12

OFFICIALS

Referee: Trennis Livingston Umpire: Jason Yates Linesman: Marty Adams Line judge: Stuart Slaughter Back judge: Wayne Johnson Field judge: Charles Green Side judge: Fred Wiedower Center judge: Dustin Whitehead Replay Official: Kevin Holmes

WEATHER

Weather: Sunny 57 F Wind: North West 6 mph



| FULL GAME | ASU | ULM |
|---|---------|---------|
| FIRST DOWNS | 22 | 18 |
| Rushing | 4 | 9 |
| Passing | 18 | 8 |
| Penalty | 0 | 1 |
| NET YARDS RUSHING | 94 | 177 |
| Rushing Attempts | 33 | 40 |
| Average Per Rush | 2.8 | 4.4 |
| Rushing Touchdowns | 1 | 2 |
| Yards Gained Rushing | 105 | 236 |
| Yards Lost Rushing | 11 | 59 |
| NET YARDS PASSING | 444 | 195 |
| Completions-Attempts-Int | 34-50-2 | 16-35-2 |
| Average Per Attempt | 8.9 | 5.6 |
| Average Per Completion | 13.1 | 12.2 |
| Passing Touchdowns | 2 | 1 |
| TOTAL OFFENSE YARDS | 538 | 372 |
| Total offense plays | 83 | 75 |
| Average Gain Per Play | 6.5 | 5.0 |
| Fumbles: Number-Lost | 0-0 | 2-0 |
| Penalties: Number-Yards | 4-40 | 2-30 |
| PUNTS-YARDS | 5-205 | 10-337 |
| Average Yards Per Punt | 41.0 | 33.7 |
| Net Yards Per Punt | 41 | 39.6 |
| Inside 20 | 0 | 3 |
| 50+ Yards | 1 | 0 |
| Touchbacks | 0 | 0 |
| Fair catch | 3 | 5 |
| KICKOFF-YARDS | 6-376 | 5-293 |
| | 62.7 | 58.6 |
| Average Yards Per Kickoff Net Yards Per Kickoff | 40 | 36.4 |
| Touchbacks | 3 | |
| Fair Catch Yards | 61 | 0 |
| Punt returns: Number-Yards-TD | 0-0-0 | 0-0-0 |
| | | |
| Average Per Return | 0.0 | 0.0 |
| Kickoff returns: Number-Yds-TD | 4-111-0 | 0-0-0 |
| Average Per Return | 27.8 | 0.0 |
| nterceptions: Number-Yds-TD | 2-0-0 | 2-1-0 |
| Fumble Returns: Number-Yds-TD | 0-0-0 | 0-0-0 |
| Miscellaneous Yards | 0 | 0 |
| Possession Time | 32:23 | 27:37 |
| 1st Quarter | 08:47 | 06:13 |
| 2nd Quarter | 07:45 | 07:15 |
| 3rd Quarter | 06:55 | 08:05 |
| 4th Quarter | 08:56 | 06:04 |
| Third-Down Conversions | 5-17 | 6-18 |
| Fourth-Down Conversions | 1-4 | 1-1 |
| Red-Zone Scores-Chances | 3-3 | 3-3 |
| Touchdowns | 2-3 | 2-3 |
| Field goals | 1-3 | 1-3 |
| Sacks By: Number-Yards | 6-30 | 1-2 |
| PAT Kicks | 3-3 | 3-3 |
| ield Goals | 2-2 | 1-1 |
| Points off Turnover | 0 | 0 |



FULL GAME

ARKANSAS ST.

| RUSHING | - | No. | Gain | Loss | Net | TD | Lg | Avg |
|---------------|---------|-----|-------|------|-----|-----|----|------|
| Lincoln Pare | | 22 | 78 | 5 | 73 | 0 | 13 | 3.3 |
| Corey Rucker | | 1 | 9 | 0 | 9 | 1 | 9 | 9.0 |
| Johnnie Lang | | 3 | 8 | 1 | 7 | 0 | 8 | 2.3 |
| Wyatt Begeal | | 2 | 7 | 1 | 6 | 0 | 7 | 3.0 |
| Alan Lamar | | 3 | 3 | 1 | 2 | 0 | 3 | 0.7 |
| TEAM | | 1 | 0 | 1 | -1 | 0 | 0 | -1.0 |
| Layne Hatcher | | 1 | 0 | 2 | -2 | 0 | 0 | -2.0 |
| Т | otals: | 33 | 105 | 11 | 94 | 1 | 13 | 2.8 |
| PASSING | • | С | -A-I | Yds | TD | Lon | g | Sack |
| Layne Hatcher | | 34- | -50-2 | 444 | 2 | 61 | | 1 |
| • | Totals: | 34- | -50-2 | 444 | 2 | 61 | | 1 |

| RECEIVING | | | TAR | No. | Yard | s | YΑ | С | TD | Lo | ong |
|--|------------------|----------------|---|---|---|---|---|-----------------------------|---|--|--|
| Te'Vailance Hunt | | | 12 | 8 | 96 | | 17 | 7 | 2 | 2 | 22 |
| Corey Rucker | | | 9 | 7 | 103 | | 43 | 3 | 0 | 3 | 36 |
| Dahu Green | | | 5 | 4 | 45 | | 19 |) | 0 | 1 | 19 |
| Jeff Foreman | | | 7 | 3 | 81 | | 37 | 7 | 0 | 6 | 61 |
| Seydou Traore | | | 3 | 3 | 12 | | 1 | | 0 | | 9 |
| Lincoln Pare | | | 3 | 2 | 18 | | 13 | 3 | 0 | 1 | 11 |
| Alan Lamar | | | 2 | 2 | 11 | | 7 | | 0 | 1 | 10 |
| Adam Jones | | | 3 | 1 | 32 | | 1 | | 0 | 3 | 32 |
| Reagan Ealy | | | 1 | 1 | 17 | | 7 | | 0 | 1 | 17 |
| Emmanual Stevenson | | | 1 | 1 | 12 | | 4 | | 0 | 1 | 12 |
| Johnnie Lang | | | 3 | 1 | 12 | | 7 | | 0 | 1 | 12 |
| Reed Tyler | | | 1 | 1 | 5 | | 3 | | 0 | | 5 |
| | Tot | als: | 50 | 34 | 444 | | 15 | 9 | 2 | 6 | 61 |
| PUNTING | | | No. | Yds | Avg | | Lon | g | In2 | 0 | ТВ |
| Ryan Hanson | | | 5 | 205 | 41.0 | | 53 | | 0 | | 0 |
| | Tot | als: | 5 | 205 | 41.0 | | 53 | | 0 | | 0 |
| | | | | | _ | | | | | | |
| RETURNS | | Pun | t | I | Kicko | f | | | Inter | сер | ot |
| RETURNS | No | Pun Yds | - | No | Kickol Yds | | g | No | | - | t Lg |
| RETURNS Alan Lamar | No | - | - | | | L | g | | | ls | |
| | | Yds | Lg | No | Yds | 3 | _ | No | Y | ak) | Lg |
| Alan Lamar | 0 | Yds 0 | Lg | No | Yds 93 | 3 1 | 9 | N o | Yo | ds) | Lg |
| Alan Lamar Lincoln Pare Denzel Blackwell Samy Johnson | 0 | Yds 0 0 | Lg 0 0 | 3 1 | 93 18 | 3 1 | 9 | 0 0 | Y (|))) | Lg 0 0 |
| Alan Lamar Lincoln Pare Denzel Blackwell Samy Johnson Totals: | 0 0 0 | 7 ds | Lg 0 0 0 0 | 3 1 0 | 93 18 0 | 3 1 (| 9 8 0 | 0 0 1 |) Yo | ds)))))) | 0 0 0 0 |
| Alan Lamar Lincoln Pare Denzel Blackwell Samy Johnson | 0 0 0 0 | 7 ds | 5 Lg 0 0 0 0 0 | No 3 1 0 0 4 | 93 18 0 0 | 3 1 (| 9 8 0 0 | 0 0 1 1 |) Yo | ds)))))) | 0 0 0 0 0 |
| Alan Lamar Lincoln Pare Denzel Blackwell Samy Johnson Totals: | 0 0 0 0 | 7 ds | 5 Lg 0 0 0 0 0 0 0 | No 3 1 0 0 4 T | 93 18 0 0 111 | 3 1 (| 9 8 0 0 | 0 0 1 1 2 |) Yo | ds)))))) | 0 0 0 0 0 0 |
| Alan Lamar Lincoln Pare Denzel Blackwell Samy Johnson Totals: FIELD GOALS | 0 0 0 0 | 7 ds | 0 0 0 0 0 0 0 | No 3 1 0 0 4 T | 93 18 0 0 111 ime | 3 1 (| 9 8 0 9 9 Dis | 0 0 1 1 2 | Y () () () () () () () () () (| ds)))) esu | 0 0 0 0 0 0 |
| Alan Lamar Lincoln Pare Denzel Blackwell Samy Johnson Totals: FIELD GOALS Blake Grupe | 0 0 0 0 | 7 ds | 0 0 0 0 0 Qtr 2nd | No 3 1 0 0 4 T 1 0 0 | 93 18 0 0 111 ime | 3 1 (3 | 9 8 0 0 9 Dis | 0 0 1 1 2 | Y () () () () () () () () () (| ds)))) esu 000 | 0 0 0 0 0 0 |
| Alan Lamar Lincoln Pare Denzel Blackwell Samy Johnson Totals: FIELD GOALS Blake Grupe Blake Grupe | 0 0 0 0 | 7 ds | 0 0 0 0 0 Qtr 2nd 4th | No 3 1 0 0 4 T 1 0 Ya | 93 18 0 0 111 ime 1:10 | 3 1 (3 | 9 8 0 0 9 Dis 30 42 | 0 0 1 1 2 | Y () () () () () () () () () (| ds () () () () () () () () () () () () () | 0 0 0 0 0 0 0 |
| Alan Lamar Lincoln Pare Denzel Blackwell Samy Johnson Totals: FIELD GOALS Blake Grupe Blake Grupe KICKOFFS | 0 0 0 0 | 7 ds | 0 0 0 0 0 Qtr 2nd 4th No. | No 3 1 0 0 4 T 1 0 Ya 3 | 93 18 0 0 111 ime 1:10 1:17 rds | 3 1 (3 3 | 9 8 0 0 0 0 0 0 0 0 0 0 0 0 0 0 0 0 0 0 | No 0 1 1 2 t | () () () () () () () () () () | ds () () () () () () () () () () () () () | Lg 0 0 0 0 0 0 0 0 0 0 DD DD |
| Alan Lamar Lincoln Pare Denzel Blackwell Samy Johnson Totals: FIELD GOALS Blake Grupe Blake Grupe KICKOFFS Tristan Mattson | 0 0 0 0 | 7 ds | 0 0 0 0 0 Qtr 2nd 4th No. 6 | No 3 1 0 0 4 T 1 0 Ya 3 | 93 18 0 0 111 ime 1:10 1:17 rds 76 V KF | 3 1 (3 3 | 9 8 8 0 0 0 0 0 0 0 0 0 0 0 0 0 0 0 0 0 | No 0 1 1 2 t | () () () () () () () () () () | ds () () () () () () () () () () () () () | 0 0 0 0 0 0 ilt D D O D O |
| Alan Lamar Lincoln Pare Denzel Blackwell Samy Johnson Totals: FIELD GOALS Blake Grupe Blake Grupe KICKOFFS Tristan Mattson ALL-PURPOSE | 0 0 0 0 | 7 ds | 0 0 0 0 0 Qtr 2nd 4th No. 6 Rush | No 3 1 0 0 4 T 1 0 Ya 3 1 Rc | Yds 93 18 0 0 111 ime 1:10 1:17 rds 76 V KF | 3 1 (3 3 6 | 9 8 8 0 0 0 0 0 0 0 0 0 0 0 0 0 0 0 0 0 | No 0 1 1 2 t | Y(((((((((((((((((((| ds (1) (1) (1) (1) (1) (1) (1) (1) (1) (1) | 0 0 0 0 0 0 0 0 0 0 0 0 0 0 0 0 0 0 0 |
| Alan Lamar Lincoln Pare Denzel Blackwell Samy Johnson Totals: FIELD GOALS Blake Grupe Blake Grupe KICKOFFS Tristan Mattson ALL-PURPOSE Corey Rucker | 0 0 0 0 | 7 ds | Lg 0 0 0 0 0 2nd 4th No. 6 Rush 9 | No 3 1 0 0 4 T 1 0 Ya 3 1 Rc 10 10 | Yds 93 18 0 0 111 ime 1:10 1:17 rds 76 v KF 3 0 8 18 | 1 ((3 3 4 6 6 R 1 8 1 8 1 8 1 8 1 8 1 8 1 8 1 8 1 8 1 | 9 8 8 0 0 0 9 Pis 30 42 avg 2.7 PR 0 | No 0 1 1 2 t | Y (((((((((((((((((((| To | 0 0 0 0 0 0 0 0 0 0 0 0 0 0 0 0 0 0 0 |

FUMBLES

Arkansas St. - None

ULM - Chandler Rogers 1-0, Rhett Rodriguez 1-0

ULM

| RUSHING | No. | Gain | Loss | Net | TD | Lg | Avg |
|-----------------|-----|------|------|-----|----|----|------|
| Malik Jackson | 22 | 176 | 10 | 166 | 2 | 75 | 7.5 |
| Jakyle Holmes | 5 | 13 | 1 | 12 | 0 | 9 | 2.4 |
| Rhett Rodriguez | 3 | 17 | 6 | 11 | 0 | 17 | 3.7 |
| Chandler Rogers | 9 | 30 | 34 | -4 | 0 | 24 | -0.4 |
| Jiya Wright | 1 | 0 | 8 | -8 | 0 | 0 | -8.0 |
| Totals: | 40 | 236 | 59 | 177 | 2 | 75 | 4.4 |

| PASSING | C-A | \-I | Yds | TD | L | ong | Sack |
|-----------------|------|-----|------|------|-----|-----|------|
| Rhett Rodriguez | 12-2 | 9-2 | 160 | 1 | | 36 | 1 |
| Chandler Rogers | 4-6 | -0 | 35 | 0 | | 23 | 4 |
| Jiya Wright | 0-0 | -0 | 0 | 0 | | 0 | 1 |
| Totals | 16-3 | 5-2 | 195 | 1 | | 36 | 6 |
| RECEIVING | TAR | No. | Yard | ls \ | /AC | TD | Long |
| Boogie Knight | 11 | 5 | 76 | | 20 | 0 | 32 |
| Will Derrick | 5 | 3 | 19 | | 12 | 0 | 14 |
| Jevin Frett | 4 | 2 | 53 | | 5 | 1 | 36 |
| Zach Rasmussen | 2 | 2 | 13 | | 4 | 0 | 11 |
| Malik Jackson | 5 | 2 | 7 | | 5 | 0 | 5 |
| Coby Cavil | 2 | 1 | 23 | | 7 | 0 | 23 |
| Zach Jackson | 5 | 1 | 4 | | 1 | 0 | 4 |
| Fred Lloyd Jr. | 1 | 0 | 0 | | 0 | 0 | 0 |
| Totals | 35 | 16 | 195 | 5 | 54 | 1 | 36 |

| PUNTING | No. | Yds | Avg | Lo | ng | In20 | ТВ | | |
|------------------------------|-----|------|-----|-----|--------|------|-----|--------|----|
| Devyn McCormick | | | 10 | 337 | 33.7 | 4 | 4 | 3 | 0 |
| | Tot | als: | 10 | 337 | 33.7 | 4 | 4 | 3 | 0 |
| RETURNS | | Punt | | ŀ | Kickof | f | I | nterce | pt |
| | No | Yds | Lg | No | Yds | lα | No | Yds | Lg |
| | _ | | -9 | | | -9 | 110 | ius | -9 |
| Quae Drake | 0 | 0 | 0 | 0 | 0 | 0 | 1 | 0 | 0 |
| Quae Drake Keilos Swinney | 0 | 1 | | _ | П | | 1 | 1 | |

| FIELD GOALS | Qtr | Time | Dist | Result |
|------------------|-----|-------|------|--------|
| Calum Sutherland | 3rd | 05:00 | 32 | GOOD |

| KICKOFFS | No. Yards | | | Avg | ТВ | ОВ |
|------------------|-----------|-----|----|------|----|-------|
| Calum Sutherland | 5 293 | | | 58.6 | 0 | 0 |
| ALL-PURPOSE | Rush | Rcv | KR | PR | IR | Total |
| Malik Jackson | 166 | 7 | 0 | 0 | 0 | 173 |
| Boogie Knight | 0 | 76 | 0 | 0 | 0 | 76 |
| Jevin Frett | 0 | 53 | 0 | 0 | 0 | 53 |
| Coby Cavil | 0 | 23 | 0 | 0 | 0 | 23 |



FULL GAME ARKANSAS ST.

Name Solo Ast Total Sacks-Yds TFL-Yds FF FR-Yds Int-Yds BrUp **Blks** QBH 8 0 0 2 21 Joe Ozougwu 2 6 1.0-6 3.5-10 0 0-0 0-0 3 4 7 0.0-0 0-0 0 10 Elery Alexander 0.0-0 0 0-0 0 Jarius Reimonenq 3 2 5 0 0 0 0 0.0-0 0.5-0 0-0 0-0 2 3 5 0 0 11 Jaden Harris 1.0-6 1.5-8 0-0 0-0 0 0 0 John Mincey 2 3 5 0.5-0 2.0-5 0 0-0 0-0 0 0 1 36 Charles Willekes 2 3 5 0.0-0 0.5-0 0 0-0 0-0 0 0 0 22 Caleb Bonner 1 4 5 1.5-8 2.0-8 0 0-0 0-0 0 0 0 5 Kivon Bennett 0 5 5 0.0-0 0.5-2 0 0-0 0-0 0 0 2 45 TW Ayers 3 4 0.5-1 0.5-1 0 0-0 0-0 0 2 42 Vidal Scott 1 3 0.5-1 1.5-2 0 0-0 0-0 0 0 0 Justin Parks 2 3 0.0-0 0.0-0 0 0-0 0-0 0 0 0 29 1 2 3 0 0 0 Samy Johnson 1 0.0-0 0.5-1 0-0 1-0 0 2 3 0 0 0 0 38 Melique Straker 1 0.0 - 00.0-0 0-0 0-0 2 0 2 0 0 3 Kenneth Harris 0.0-0 0.0-0 0-0 0-0 0 0 0 0 37 Taylon Doss 1 1 0.0-0 0.0-0 0-0 0-0 0 0 0 Thurman Geathers 1.0-8 1.0-8 0 0-0 0-0 0 0 0 1 0 1 0 0 0 0 20 **Detravion Green** 0.0-0 0.0-0 0-0 0-0 0 44 Israel Whitmore 0.0-0 0.0-0 0 0-0 0-0 0 0 0 2 Leon Jones 0 1 0.0-0 0.0-0 0 0-0 0-0 0 0 0 1 19 Denzel Blackwell 0 0 0 0.0-0 0.0-0 0 0-0 1-0 0 0 0 Totals 28 40 68 14.0-45 0 2-0 2 0 5 6.0-30 0-0

ULM

| | • | | | | | | | | | | | |
|----|--------------------|-------|-----|-------|-----------|---------|----|--------|---------|------|------|-----|
| # | Name | Solo | Ast | Total | Sacks-Yds | TFL-Yds | FF | FR-Yds | Int-Yds | BrUp | Blks | QBH |
| 9 | Zack Woodard | 7 | 8 | 15 | 1.0-2 | 3.5-6 | 0 | 0-0 | 0-0 | 0 | 0 | 0 |
| 10 | Traveion Webster | 4 | 4 | 8 | 0.0-0 | 0.0-0 | 0 | 0-0 | 0-0 | 0 | 0 | 0 |
| 4 | Nick Roberts | 4 | 3 | 7 | 0.0-0 | 0.5-0 | 0 | 0-0 | 0-0 | 2 | 0 | 0 |
| 6 | Keilos Swinney | 3 | 4 | 7 | 0.0-0 | 0.0-0 | 0 | 0-0 | 1-1 | 0 | 0 | 0 |
| 15 | Austin Hawley | 5 | 1 | 6 | 0.0-0 | 0.0-0 | 0 | 0-0 | 0-0 | 0 | 0 | 0 |
| 20 | Jordyn Riley | 4 | 2 | 6 | 0.0-0 | 0.0-0 | 0 | 0-0 | 0-0 | 0 | 0 | 0 |
| 32 | Quae Drake | 4 | 2 | 6 | 0.0-0 | 0.0-0 | 0 | 0-0 | 1-0 | 0 | 0 | 0 |
| 2 | Jabari Johnson | 4 | 1 | 5 | 0.0-0 | 0.0-0 | 0 | 0-0 | 0-0 | 0 | 0 | 0 |
| 0 | Josh Newton | 3 | 2 | 5 | 0.0-0 | 1.0-2 | 0 | 0-0 | 0-0 | 2 | 0 | 0 |
| 19 | Lucius Tillery | 2 | 1 | 3 | 0.0-0 | 0.0-0 | 0 | 0-0 | 0-0 | 0 | 0 | 0 |
| 26 | Tre Odom | 2 | 1 | 3 | 0.0-0 | 0.0-0 | 0 | 0-0 | 0-0 | 0 | 0 | 0 |
| 91 | Caleb Thomas | 1 | 2 | 3 | 0.0-0 | 0.5-1 | 0 | 0-0 | 0-0 | 0 | 0 | 0 |
| 7 | Keyshawn Johnson | 1 | 1 | 2 | 0.0-0 | 0.0-0 | 0 | 0-0 | 0-0 | 0 | 0 | 0 |
| 90 | Sir'Darrius Ellis | 0 | 2 | 2 | 0.0-0 | 0.0-0 | 0 | 0-0 | 0-0 | 0 | 0 | 0 |
| 12 | Ja'Cquez Williams | 1 | 0 | 1 | 0.0-0 | 0.0-0 | 0 | 0-0 | 0-0 | 1 | 0 | 0 |
| 47 | Fitzroy Gardner | 0 | 1 | 1 | 0.0-0 | 0.0-0 | 0 | 0-0 | 0-0 | 0 | 0 | 0 |
| 5 | Quincy Ledet | 0 | 1 | 1 | 0.0-0 | 0.0-0 | 0 | 0-0 | 0-0 | 0 | 0 | 0 |
| 44 | Ty Shelby | 0 | 1 | 1 | 0.0-0 | 0.5-1 | 0 | 0-0 | 0-0 | 0 | 0 | 0 |
| 23 | Tavier Williams | 0 | 1 | 1 | 0.0-0 | 0.0-0 | 0 | 0-0 | 0-0 | 0 | 0 | 0 |
| 29 | Jahquan Bloomfield | 0 | 1 | 1 | 0.0-0 | 0.0-0 | 0 | 0-0 | 0-0 | 0 | 0 | 0 |
| 94 | Seth Mason | 0 | 1 | 1 | 0.0-0 | 0.0-0 | 0 | 0-0 | 0-0 | 0 | 0 | 0 |
| 8 | Myles Cole | 0 | 0 | 0 | 0.0-0 | 0.0-0 | 0 | 0-0 | 0-0 | 0 | 0 | 1 |
| | Tota | ls 45 | 40 | 85 | 1.0-2 | 6.0-10 | 0 | 0-0 | 2-1 | 5 | 0 | 1 |
| | | | | | | | | | | | | |



ARKANSAS ST.

| | | | Drive Sta | rted | | Drive I | Ended | Consu | med |
|------|-----|-------|-----------|--------------|-------|---------|--------------|----------|-------|
| Team | Qtr | Spot | Time | Obtained | Spot | Time | How lost | PI - Yds | TOP |
| ASU | 1st | ASU33 | 14:52 | Kickoff | ASU41 | 13:49 | Interception | 3 - 8 | 01:03 |
| ASU | | ASU20 | 13:03 | Punt | ULM00 | 11:15 | *TOUCHDOWN | 6 - 80 | 01:48 |
| ASU | | ASU35 | 09:05 | Punt | ULM37 | 06:58 | Interception | 5 - 28 | 02:07 |
| ASU | | ASU01 | 03:41 | Punt | ULM25 | 14:27 | Downs | 12 - 74 | 04:14 |
| ASU | 2nd | ASU18 | 13:19 | Punt | ULM13 | 11:10 | *FIELD GOAL | 6 - 69 | 02:09 |
| ASU | | ASU13 | 07:58 | Punt | ASU32 | 06:04 | Downs | 6 - 19 | 01:54 |
| ASU | | ASU06 | 05:24 | Interception | ASU11 | 03:28 | Punt | 3 - 5 | 01:56 |
| ASU | | ASU28 | 02:08 | Punt | ASU31 | 01:28 | Punt | 3 - 3 | 00:40 |
| ASU | | ASU27 | 00:33 | Kickoff | ASU31 | 00:00 | End of half | 1 - 4 | 00:33 |
| ASU | 3rd | ASU41 | 14:37 | Kickoff | ASU50 | 12:56 | Downs | 4 - 9 | 01:41 |
| ASU | | ASU24 | 09:54 | Kickoff | ULM00 | 07:26 | *TOUCHDOWN | 7 - 76 | 02:28 |
| ASU | | ASU18 | 04:55 | Kickoff | ASU21 | 03:32 | Punt | 3 - 3 | 01:23 |
| ASU | | ASU17 | 01:00 | Punt | ASU17 | 14:48 | Punt | 3 - 0 | 01:12 |
| ASU | 4th | ASU23 | 11:46 | Punt | ULM00 | 07:56 | *TOUCHDOWN | 9 - 77 | 03:50 |
| ASU | | ASU11 | 07:11 | Punt | ASU35 | 05:18 | Punt | 4 - 24 | 01:53 |
| ASU | | ASU20 | 03:58 | Punt | ULM25 | 01:17 | *FIELD GOAL | 9 - 55 | 02:41 |
| ASU | | ASU08 | 00:20 | Interception | ASU07 | 00:00 | End of half | 11 | 00:20 |

| Arkansas St. | Q1 | Q2 | Q3 | Q4 | H1 | H2 | Total |
|------------------------|-------|-------|-------|-------|-------|-------|-------|
| Time of possession | 08:47 | 07:45 | 06:55 | 08:56 | 16:32 | 15:51 | 32:23 |
| 3rd down conversions | 2-4 | 0-4 | 2-5 | 1-4 | 2-8 | 3-9 | 5-17 |
| Average field position | ASU22 | ASU18 | ASU25 | ASU16 | ASU20 | ASU20 | ASU20 |
| 4th down conversions | 0-1 | 0-1 | 0-1 | 1-1 | 0-2 | 1-2 | 1-4 |

ULM

| | | | Drive Star | rted | | Drive I | Ended | Consui | med |
|------|-----|-------|------------|--------------|-------|---------|--------------|----------|-------|
| Team | Qtr | Spot | Time | Obtained | Spot | Time | How lost | PI - Yds | TOP |
| ULM | 1st | ULM45 | 13:49 | Interception | ULM42 | 13:03 | Punt | 33 | 00:46 |
| ULM | | ULM25 | 11:15 | Kickoff | ULM25 | 09:05 | Punt | 6 - 0 | 02:10 |
| ULM | | ULM27 | 06:58 | Interception | ASU39 | 03:41 | Punt | 9 - 34 | 03:17 |
| ULM | 2nd | ULM25 | 14:27 | Downs | ULM32 | 13:19 | Punt | 3 - 17 | 01:08 |
| ULM | | ULM25 | 11:10 | Kickoff | ASU39 | 07:58 | Punt | 7 - 36 | 03:12 |
| ULM | | ASU32 | 06:04 | Downs | ASU47 | 05:24 | Interception | 215 | 00:40 |
| ULM | | ULM42 | 03:28 | Punt | ULM31 | 02:08 | Punt | 311 | 01:20 |
| ULM | | ULM37 | 01:28 | Punt | ASU00 | 00:33 | *TOUCHDOWN | 4 - 63 | 00:55 |
| ULM | 3rd | ULM25 | 15:00 | Kickoff | ASU00 | 14:48 | *TOUCHDOWN | 1 - 75 | 00:12 |
| ULM | | ASU50 | 12:56 | Downs | ASU00 | 10:01 | *TOUCHDOWN | 7 - 50 | 02:55 |
| ULM | | ULM25 | 07:26 | Kickoff | ASU15 | 05:00 | *FIELD GOAL | 7 - 60 | 02:26 |
| ULM | | ULM38 | 03:32 | Punt | ASU50 | 01:00 | Punt | 6 - 12 | 02:32 |
| ULM | 4th | ULM30 | 14:48 | Punt | ULM40 | 11:46 | Punt | 5 - 10 | 03:02 |
| ULM | | ULM25 | 07:56 | Kickoff | ULM30 | 07:11 | Punt | 3 - 15 | 00:45 |
| ULM | | ULM33 | 05:18 | Punt | ULM36 | 03:58 | Punt | 3 - 3 | 01:20 |
| ULM | | ULM25 | 01:17 | Kickoff | ASU44 | 00:20 | Interception | 7 - 31 | 00:57 |

| ULM | Q1 | Q2 | Q3 | Q4 | H1 | H2 | Total |
|------------------------|-------|-------|-------|-------|-------|-------|-------|
| Time of possession | 06:13 | 07:15 | 08:05 | 06:04 | 13:28 | 14:09 | 27:37 |
| 3rd down conversions | 2-5 | 2-5 | 2-4 | 0-4 | 4-10 | 2-8 | 6-18 |
| Average field position | ULM32 | ULM39 | ULM35 | ULM28 | ULM37 | ULM31 | ULM34 |
| 4th down conversions | 0-0 | 0-0 | 0-0 | 1-1 | 0-0 | 1-1 | 1-1 |



| | | Drive Started | | rted | | Drive E | Ended | Consu | med |
|------|-----|---------------|-------|--------------|-------|---------|--------------|----------|-------|
| Team | Qtr | Spot | Time | Obtained | Spot | Time | How lost | PI - Yds | TOP |
| ASU | 1st | ASU33 | 14:52 | Kickoff | ASU41 | 13:49 | Interception | 3 - 8 | 01:03 |
| ULM | | ULM45 | 13:49 | Interception | ULM42 | 13:03 | Punt | 33 | 00:46 |
| ASU | | ASU20 | 13:03 | Punt | ULM00 | 11:15 | *TOUCHDOWN | 6 - 80 | 01:48 |
| ULM | | ULM25 | 11:15 | Kickoff | ULM25 | 09:05 | Punt | 6 - 0 | 02:10 |
| ASU | | ASU35 | 09:05 | Punt | ULM37 | 06:58 | Interception | 5 - 28 | 02:07 |
| ULM | | ULM27 | 06:58 | Interception | ASU39 | 03:41 | Punt | 9 - 34 | 03:17 |
| ASU | | ASU01 | 03:41 | Punt | ULM25 | 14:27 | Downs | 12 - 74 | 04:14 |
| ULM | 2nd | ULM25 | 14:27 | Downs | ULM32 | 13:19 | Punt | 3 - 17 | 01:08 |
| ASU | | ASU18 | 13:19 | Punt | ULM13 | 11:10 | *FIELD GOAL | 6 - 69 | 02:09 |
| ULM | | ULM25 | 11:10 | Kickoff | ASU39 | 07:58 | Punt | 7 - 36 | 03:12 |
| ASU | | ASU13 | 07:58 | Punt | ASU32 | 06:04 | Downs | 6 - 19 | 01:54 |
| ULM | | ASU32 | 06:04 | Downs | ASU47 | 05:24 | Interception | 215 | 00:40 |
| ASU | | ASU06 | 05:24 | Interception | ASU11 | 03:28 | Punt | 3 - 5 | 01:56 |
| ULM | | ULM42 | 03:28 | Punt | ULM31 | 02:08 | Punt | 311 | 01:20 |
| ASU | | ASU28 | 02:08 | Punt | ASU31 | 01:28 | Punt | 3 - 3 | 00:40 |
| ULM | | ULM37 | 01:28 | Punt | ASU00 | 00:33 | *TOUCHDOWN | 4 - 63 | 00:55 |
| ASU | | ASU27 | 00:33 | Kickoff | ASU31 | 00:00 | End of half | 1 - 4 | 00:33 |
| ULM | 3rd | ULM25 | 15:00 | Kickoff | ASU00 | 14:48 | *TOUCHDOWN | 1 - 75 | 00:12 |
| ASU | | ASU41 | 14:37 | Kickoff | ASU50 | 12:56 | Downs | 4 - 9 | 01:41 |
| ULM | | ASU50 | 12:56 | Downs | ASU00 | 10:01 | *TOUCHDOWN | 7 - 50 | 02:55 |
| ASU | | ASU24 | 09:54 | Kickoff | ULM00 | 07:26 | *TOUCHDOWN | 7 - 76 | 02:28 |
| ULM | | ULM25 | 07:26 | Kickoff | ASU15 | 05:00 | *FIELD GOAL | 7 - 60 | 02:26 |
| ASU | | ASU18 | 04:55 | Kickoff | ASU21 | 03:32 | Punt | 3 - 3 | 01:23 |
| ULM | | ULM38 | 03:32 | Punt | ASU50 | 01:00 | Punt | 6 - 12 | 02:32 |
| ASU | | ASU17 | 01:00 | Punt | ASU17 | 14:48 | Punt | 3 - 0 | 01:12 |
| ULM | 4th | ULM30 | 14:48 | Punt | ULM40 | 11:46 | Punt | 5 - 10 | 03:02 |
| ASU | | ASU23 | 11:46 | Punt | ULM00 | 07:56 | *TOUCHDOWN | 9 - 77 | 03:50 |
| ULM | | ULM25 | 07:56 | Kickoff | ULM30 | 07:11 | Punt | 3 - 15 | 00:45 |
| ASU | | ASU11 | 07:11 | Punt | ASU35 | 05:18 | Punt | 4 - 24 | 01:53 |
| ULM | | ULM33 | 05:18 | Punt | ULM36 | 03:58 | Punt | 3 - 3 | 01:20 |
| ASU | | ASU20 | 03:58 | Punt | ULM25 | 01:17 | *FIELD GOAL | 9 - 55 | 02:41 |
| ULM | | ULM25 | 01:17 | Kickoff | ASU44 | 00:20 | Interception | 7 - 31 | 00:57 |
| ASU | | ASU08 | 00:20 | Interception | ASU07 | 00:00 | End of half | 11 | 00:20 |



ARKANSAS ST.

| Pos | ## | OFFENSE | Pos | ## | OFFENSE |
|-----|----|---------------------|-----|----|-------------------|
| QB | 3 | Hatcher, Layne | WR | 2 | Jackson, Malik |
| WR | 7 | Rucker, Corey | QB | 4 | Rodriguez, Rhett |
| WR | 10 | Hunt, Te'Vailance | WR | 5 | Frett, Jevin |
| TE | 12 | Stevenson, Emmanual | QB | 6 | Rogers, Chandler |
| WR | 13 | Foreman, Jeff | WR | 7 | Jackson, Zach |
| RB | 22 | Pare, Lincoln | WR | 17 | Knight, Boogie |
| OL | 60 | Luebke, Wyatt | OC | 57 | Hirsch, Garrett |
| OL | 64 | Still, Jacob | OC | 59 | Cutler, Victor |
| OL | 67 | Miner, Ethan | OG | 66 | Dunn, Peyton |
| OL | 70 | Scott, Ivory | OT | 73 | Davis, Aries |
| OL | 74 | Harris, Jr., Andre | ОТ | 77 | Tyler, Willie |
| Pos | ## | DEFENSE | Pos | ## | DEFENSE |
| DL | 0 | Mincey, John | СВ | 0 | Newton, Josh |
| DB | 1 | Johnson, Samy | S | 2 | Johnson, Jabari |
| DB | 2 | Jones, Leon | S | 4 | Roberts, Nick |
| DL | 5 | Bennett, Kivon | TK | 5 | Ledet, Quincy |
| DB | 6 | Reimonenq, Jarius | DE | 8 | Cole, Myles |
| DB | 10 | Alexander, Elery | LB | 9 | Woodard, Zack |
| DB | 11 | Harris, Jaden | LB | 10 | Webster, Traveion |
| DL | 21 | Ozougwu, Joe | S | 15 | Hawley, Austin |
| LB | 22 | Bonner, Caleb | S | 20 | Riley, Jordyn |
| LB | 38 | Straker, Melique | DE | 44 | Shelby, Ty |
| DL | 42 | Scott, Vidal | TK | 91 | Thomas, Caleb |

Arkansas St.

0-Grupe, Blake, 2-Lang, Johnnie, 3-Harris, Kenneth, 4-Green, Dahu, 6-Begeal, Wyatt, 9-Thomas, Trevian, 11-Jones, Adam, 12-Harris, CJ, 17-Tuitavake, Sosaia, 18-Traore, Seydou, 19-Blackwell, Denzel, 20-Green, Detravion, 21-Lamar, Alan, 23-Motley, Dane, 28-Ealy, Reagan, 29-Parks, Justin, 30-Bean, Derrick, 33-Jeffery, Cam, 36-Willekes, Charles, 37-Doss, Taylon, 38-Bullard, Jack, 41-Kochav, Shai, 44-Whitmore, Israel, 45-Ayers, TW, 46-Hassler, Ethan, 47-Mattson, Tristan, 48-Hanson, Ryan, 54-Hoz, Christian, 68-Demmons, Avery, 73-Ramirez, Ernesto, 77-Thomas, Makilan, 80-Painter, Ross, 87-Tyler, Reed, 92-Geathers, Thurman

ULM

6-Swinney, Keilos, 7-Johnson, Keyshawn, 9-Luke, Alred, 12-Williams, Ja'Cquez, 13-Wright, Jiya, 14-Halton, Ky, 19-Tillery, Lucius, 19-Cavil, Coby, 20-Garcia, Brian, 23-Williams, Tavier, 26-Odom, Tre, 27-Norman, Charles, 29-Bloomfield, Jahquan, 30-Calligan, Keydrain, 31-Sutherland, Calum, 32-Holmes, Jakyle, 32-Drake, Quae, 34-McCormick, Devyn, 47-Gardner, Fitzroy, 48-Alce, Abraham, 52-Thomas, Tralon, 56-Conklin, Bobbie, 61-Corley, Trey, 67-Lewis, Keydrell, 70-Lodes, Blake, 80-Derrick, Will, 81-Carroll, Jordan, 82-Rasmussen, Zach, 84-Lloyd Jr., Fred, 88-Wiley, Dariyan, 90-Ellis, Sir'Darrius, 94-Mason, Seth, 99-Lee, Jahaziel



R3

R₁

R5

P2

P3

R4

P8

P9

R10

Attendance: 12010

1st Quarter

ULM wins toss and defers; ASU will receive; ULM will defend North end-zone.

#31 C.Sutherland kickoff 64 yards to the ASU01 #21 A.Lamar return 32 yards to the ASU33 (#15 A.Hawley; #47 F.Gardner).

Arkansas St. drive starts at 14:52

- 1-10 ASU33 #22 L.Pare rush for 7 yards gain to the ASU40 (#2 J.Johnson).
- ASU40 #22 L.Pare rush for 1 yard gain to the ASU41 (#15 A.Hawley).
- ASU41 #3 L.Hatcher pass intercepted by #32 Q.Drake at ULM45 #32 Q.Drake return 0 yards to the ULM45, End Of Play. 3-2 3 plays, 8 yards, 01:03

ULM drive starts at 13:49

- 1-10 ULM45 #6 C.Rogers rush for 3 yards loss to the ULM42 (#11 J.Harris; #21 J.Ozougwu).
- 2-13 ULM42 #4 R.Rodriguez pass incomplete to #7 Z.Jackson.
- 3-13 ULM42 #4 R.Rodriguez pass incomplete to #2 M.Jackson.
- 4-13 ULM42 #34 D.McCormick punt 38 yards to the ASU20.

3 plays, -3 yards, 00:46

Arkansas St. drive starts at 13:03

- 1-10 ASU20 #3 L.Hatcher pass complete to #7 C.Rucker for 36 yards to the ULM44 (#0 J.Newton), out of bounds, 1ST DOWN. 1-10 ULM44 #3 L.Hatcher pass complete to #7 C.Rucker for 18 yards to the ULM26 (#4 N.Roberts), 1ST DOWN. P2
- 1-10 ULM26 #22 L.Pare rush for 4 yards gain to the ULM22 (#9 Z.Woodard)
- 2-6 ULM22 #22 L.Pare rush for 13 yards gain to the ULM09 (#20 J.Riley), 1ST DOWN.
- 1-G ULM09 #3 L.Hatcher pass incomplete to #13 J.Foreman.
- 2-G ULM09 #7 C.Rucker rush for 9 yards gain to the ULM00 TOUCHDOWN, clock 11:15.
 - ULM03 #0 B.Grupe kick attempt good.

Arkansas St. 7, ULM 0.

6 plays, 80 yards, 01:48

#47 T.Mattson kickoff 65 yards to the ULM00, Touchback. ULM drive starts at 11:15

- 1-10 ULM25 #4 R.Rodriguez pass incomplete to #2 M.Jackson.
- 2-10 ULM25 #4 R.Rodriguez pass complete to #17 B.Knight for 8 yards to the ULM33 (#6 J.Reimoneng), out of bounds.
- ULM33 #2 M.Jackson rush for 3 yards gain to the ULM36 (#42 V.Scott), 1ST DOWN.
- 1-10 ULM36 #2 M.Jackson rush for 5 yards gain to the ULM41 (#5 K.Bennett; #11 J.Harris).
- 2-5 ULM41 #2 M.Jackson rush for 3 yards loss to the ULM38 (#0 J.Mincey).
- 3-8 ULM38 #4 R.Rodriguez pass complete to #5 J.Frett for 43 yards to the ASU19 (#1 S.Johnson) PENALTY ULM Pass Interference (#5 J.Frett) 15 yards from ULM38 to ULM23. NO PLAY.
- 3-23 ULM23 #4 R.Rodriguez pass complete to #2 M.Jackson for 2 yards to the ULM25 (#6 J.Reimoneng), out of bounds.
- 4-21 ULM25 #34 D.McCormick punt 40 yards to the ASU35 fair catch by #2 J.Lang at ASU35.

6 plays, 0 yards, 02:10

Arkansas St. drive starts at 09:05

- 1-10 ASU35 #3 L.Hatcher pass complete to #28 R.Ealy for 17 yards to the ULM48 (#19 L.Tillery; #6 K.Swinney), 1ST DOWN. P4 1-10 ULM48 #22 L.Pare rush for 4 yards gain to the ULM44 (#32 Q.Drake).
- ULM44 #3 L.Hatcher pass complete to #4 D.Green for 5 yards to the ULM39 (#20 J.Riley) 2-6
- ULM39 #22 L.Pare rush for 2 yards gain to the ULM37 (#6 K.Swinney; #90 S.Ellis), 1ST DOWN.
- 1-10 ULM37 #3 L.Hatcher pass intercepted by #6 K.Swinney at ULM26 #6 K.Swinney return 1 yard to the ULM27, out of bounds.

5 plays, 28 yards, 02:07

ULM drive starts at 06:58

- 1-10 ULM27 #4 R.Rodriguez pass complete to #82 Z.Rasmussen for 11 yards to the ULM38 (#37 T.Doss), out of bounds, 1ST DOWN.
- 1-10 ULM38 #2 M.Jackson rush for 0 yards to the ULM38 (#5 K.Bennett; #11 J.Harris).
- 2-10 ULM38 #6 C.Rogers sacked for loss of 4 yards to the ULM34 (#22 C.Bonner).
- 3-14 ULM34 #6 C.Rogers pass complete to #19 C.Cavil for 23 yards to the ASU43 (#3 K.Harris), 1ST DOWN.
- 1-10 ASU43
- #32 J.Holmes rush for 9 yards gain to the ASU34 (#21 J.Ozougwu; #22 C.Bonner).
 #32 J.Holmes rush for 3 yards gain to the ASU31 (#38 M.Straker; #10 E.Alexander), 1ST DOWN. 2-1 ASU34
- 1-10 ASU31 #6 C.Rogers sacked for loss of 8 yards to the ASU39 (#92 T.Geathers).
- #6 C.Rogers pass incomplete to #19 C.Cavil. 2-18 ASU39
- 3-18 ASU39 #6 C.Rogers pass incomplete to #80 W.Derrick QB hurried by #21 J.Ozougwu.
- 4-18 ASU39 #34 D.McCormick punt 38 yards to the ASU01.

Arkansas St. drive starts at 03:41

9 plays, 34 yards, 03:17

- 1-10 ASU01 #22 L.Pare rush for 10 yards gain to the ASU11 (#10 T.Webster), 1ST DOWN. R6 1-10 ASU11 #3 L.Hatcher pass complete to #13 J.Foreman for 14 yards to the ASU25 (#6 K.Swinney), out of bounds, 1ST DOWN. P7
- 1-10 ASU25 #3 L.Hatcher pass complete to #12 E.Stevenson for 12 yards to the ASU37 (#6 K.Swinney), 1ST DOWN.
- 1-10 ASU37 #3 L.Hatcher pass incomplete to #10 T.Hunt.
- 2-10 ASU37 #22 L.Pare rush for 2 yards gain to the ASU39 (#9 Z.Woodard; #20 J.Riley).
- ASU39 #3 L.Hatcher pass complete to #22 L.Pare for 11 yards to the ASU50 (#15 A.Hawley), 1ST DOWN. 3-8
- 1-10 ULM50 #3 L.Hatcher pass complete to #22 L.Pare for 7 yards to the ULM43 (#20 J.Riley), out of bounds.
- ULM43 #22 L.Pare rush for 10 yards gain to the ULM33 (#6 K.Swinney), 1ST DOWN. 2-3 1-10 ULM33 #3 L.Hatcher pass incomplete to #2 J.Lang QB hurried by #8 M.Cole.
- 2-10 ULM33 #3 L.Hatcher pass complete to #4 D.Green for 5 yards to the ULM28 (#0 J.Newton), out of bounds.

| | | Time | | 1st D | owns | | Conve | ersions | | | |
|--------------|-------|-------|---|-------|------|----|-------|---------|---------|------------|------------------|
| Summary | Score | Poss | R | Р | Χ | Т | 3rd | 4td | Rushing | Passing | Penalties |
| Arkansas St. | 7 | 08:47 | 4 | 6 | 0 | 10 | 2-3 | 0-0 | 10-62 | 9-14-2-125 | 0-0 |
| HIM | 0 | 06:13 | 2 | 2 | Ω | 4 | 2-5 | 0-0 | 9-2 | 4-9-0-44 | 1-15 |



| FIRST QUARTER | | | | | | | | | ASU | | | | ULM | | |
|-----------------------|---------|------|---------|------|------|------|------|-----------------|--------|------|-------|-----|--------|------|------|
| Score | | | | | | | | | 7 | | | | 0 | | |
| FIRST DOWNS | | | | | | | | | 10 | | | | 4 | | |
| RUSHES-YARDS (N | ET) | | | | | | | | 10-62 | | | | 9-2 | | |
| PASSING YDS (NET | Γ) | | | | | | | | 125 | | | | 44 | | |
| Passes Cmp-Att-Int | | | | | | | | | 9-14-2 | | | | 4-9-0 | | |
| TOTAL OFFENSE P | LAYS-YA | ARDS | | | | | | | 24-187 | | | | 18-46 | | |
| Fumble Returns-Yard | ds | | | | | | | | 0-0 | | | | 0-0 | | |
| Punt Returns-Yards | | | | | | | | | 0-0 | | | | 0-0 | | |
| Kickoff Returns-Yard | ls | | | | | | | | 1-32 | | | | 0-0 | | |
| Interception Returns- | Yards | | | | | | | | 0-0 | | | | 2-1 | | |
| Punts (Number-Avg) | | | | | | | | | 0-0.0 | | | | 3-38.7 | | |
| Fumbles-Lost | | | | | | | | | 0-0 | | | | 0-0 | | |
| Penalties-Yards | | | | | | | | | 0-0 | | | | 1-15 | | |
| Possession Time | | | | | | | | | 08:47 | | | | 06:13 | | |
| Third-Down Conversi | ons | | | | | | | | 2 of 3 | | | | 2 of 5 | | |
| Fourth-Down Convers | sions | | | | | | | | 0 of 0 | | | | 0 of 0 | | |
| Red-Zone Scores-Ch | ances | | | | | | | | 1-1 | | | | 0-0 | | |
| | AF | RKAN | SAS ST. | | | | | | | ULI | М | | | | |
| Rushing | No. | Gain | Loss | Net | TD | Lg | Avg | Rushing | No. | Gain | Loss | Net | TD | Lg | Avg |
| Lincoln Pare | 9 | 53 | 0 | 53 | 0 | 13 | 5.9 | Jakyle Holmes | 2 | 12 | 0 | 12 | 0 | 9 | 6.0 |
| Corey Rucker | 1 | 9 | 0 | 9 | 1 | 9 | 9.0 | Malik Jackson | 4 | 8 | 3 | 5 | 0 | 5 | 1.2 |
| | | | | | | | | Chandler Rogers | 3 | 0 | 15 | -15 | 0 | 0 | -5.0 |
| Passing | C-A | \-l | Yds | TD | Long | 3 | Sack | Passing | C-A- | l Y | ds T | ΓD | Long | | Sack |
| Layne Hatcher | 9-14 | -2 | 125 | 0 | 36 | | 0 | Chandler Rogers | 1-3-0 |) 2 | 23 | 0 | 23 | | 2 |
| | | | | | | | | Rhett Rodriguez | 3-6-0 |) 2 | 21 | 0 | 11 | | 0 |
| Receiving | TAR | No. | Yards | s YA | C . | TD | Long | Receiving | TAR | No. | Yards | YA | с т | D | Long |
| Corey Rucker | 2 | 2 | 54 | 2 | 6 | 0 | 36 | Coby Cavil | 2 | 1 | 23 | 7 | , | 0 | 23 |
| Lincoln Pare | 2 | 2 | 18 | 1 | 3 | 0 | 11 | Zach Rasmussen | 1 | 1 | 11 | 4 | ļ | 0 | 11 |
| Dahu Green | 2 | 2 | 10 | 8 | 3 | 0 | 5 | Boogie Knight | 1 | 1 | 8 | 5 | 5 | 0 | 8 |
| Reagan Ealy | 1 | 1 | 17 | 7 | 7 | 0 | 17 | Malik Jackson | 3 | 1 | 2 | 5 | 5 | 0 | 2 |
| Punting | No. | Yds | Avg | Lor | ng | In20 | ТВ | Punting | No. | Yds | Avg | Lor | ng l | ln20 | ТВ |
| - | | | | | | | | Devyn McCormick | 3 | 116 | 38.7 | 40 |) | 1 | 0 |
| | | | | | | | | | | | | | | | |

Punt Returns

Kick Returns

| Punt Returns | No. | Yards | TD | Long |
|-----------------------|------|-------|-------|------|
| Kick Returns | No. | Yards | TD | Long |
| Alan Lamar | 1 | 32 | 0 | 32 |
| Tackles | UA-A | Total | Sacks | TFL |
| Jaden Harris | 0-3 | 3 | 0.0 | 0.5 |
| Caleb Bonner | 1-1 | 2 | 1.0 | 1.0 |
| Jarius Reimonenq | 2-0 | 2 0.0 | | 0.0 |
| Joe Ozougwu | 0-2 | 2 | 0.0 | 0.5 |
| Qtr Time Scoring Play | / | | | |

| Tackles | UA-A | Total | Sacks | TFL |
|----------------|------|-------|-------|-----|
| Keilos Swinney | 3-2 | 5 | 0.0 | 0.0 |
| Jordyn Riley | 3-1 | 4 | 0.0 | 0.0 |
| Austin Hawley | 2-1 | 3 | 0.0 | 0.0 |
| Josh Newton | 2-0 | 2 | 0.0 | 0.0 |
| | | | | V-H |

Yards

Yards

No.

No.

TD

TD

1st 11:15 ASU - #7 C.Rucker 9 yd rush (#0 B.Grupe kick), 6-80, 01:48

7-0

Long

Long



Attendance: 12010

2nd Quarter

- ULM28 #3 L.Hatcher pass complete to #7 C.Rucker for 3 yards to the ULM25 (#32 Q.Drake; #0 J.Newton), out of bounds.
- ULM25 #2 J.Lang rush for 0 yards to the ULM25 (#5 Q.Ledet; #10 T.Webster).

12 plays, 74 yards, 04:14

ULM drive starts at 14:27

- 1-10 ULM25 #2 M.Jackson rush for 2 yards gain to the ULM27 (#5 K.Bennett; #29 J.Parks).
- ULM27 #4 R.Rodriguez pass incomplete to #7 Z.Jackson. 2-8
- 3-8 ULM27 #4 R.Rodriguez pass complete to #2 M.Jackson for 5 yards to the ULM32 (#3 K.Harris), out of bounds.
- 4-3 ULM32 #34 D.McCormick punt 40 yards to the ASU28 PENALTY ASU Holding (#11 J.Harris) 10 yards from ASU28 to ASU18.

3 plays, 17 yards, 01:08

Arkansas St. drive starts at 13:19

- 1-10 ASU18 #22 L.Pare rush for 3 yards gain to the ASU21 (#4 N.Roberts).
 - ASU21 #3 L.Hatcher pass complete to #13 J.Foreman for 61 yards to the ULM18 (#19 L.Tillery), 1ST DOWN.

- 1-10 ULM18 #22 L.Pare rush for 4 yards gain to the ULM14 (#2 J.Johnson), out of bounds.
- 2-6 ULM14 #3 L.Hatcher pass incomplete to #13 J.Foreman.
- ULM14 #3 L.Hatcher pass complete to #21 A.Lamar for 1 yard to the ULM13 (#12 J.Williams). 3-6
- ULM13 #0 B.Grupe field goal attempt from 30 yards GOOD, clock 11:10 4-5

Arkansas St. 10, ULM 0.

6 plays, 69 yards, 02:09

#47 T.Mattson kickoff 62 yards to the ULM03 fair catch by #17 B.Knight at ULM03.

ULM drive starts at 11:10

- 1-10 ULM25 #6 C.Rogers rush for 1 yard gain to the ULM26 (#0 J.Mincey).
- ULM26 #6 C.Rogers pass complete to #80 W.Derrick for 6 yards to the ULM32 (#6 J.Reimoneng), out of bounds. 2-9
- 3-3 ULM32 #6 C.Rogers rush for 5 yards gain to the ULM37, out of bounds, 1ST DOWN. #6 C.Rogers rush for 24 yards gain to the ASU39, End Of Play, 1ST DOWN. 1-10 ULM37

R5 R6

R7

R8

P11

- 1-10 ASU39 #2 M.Jackson rush for 2 yards gain to the ASU37 (#5 K.Bennett; #45 T.Ayers).
- 2-8 ASU37 #6 C.Rogers sacked for loss of 6 yards to the ASU43 (#11 J.Harris).
- 3-14 ASU43 #6 C.Rogers pass complete to #7 Z.Jackson for 4 yards to the ASÚ39 (#29 J.Parks).
- 4-10 ASU39 #34 D.McCormick punt 26 yards to the ASU13 fair catch by #2 J.Lang at ASU13.

Arkansas St. drive starts at 07:58

- 1-10 ASU13 #22 L.Pare rush for 1 yard gain to the ASU14 (#7 K.Johnson).
- ASU14 #3 L.Hatcher pass complete to #10 T.Hunt for 10 yards to the ASU24 (#20 J.Riley; #7 K.Johnson), 1ST DOWN. 2-9

P12

- 1-10 ASU24 #3 L.Hatcher pass incomplete to #11 A.Jones.
- 2-10 ASU24 #3 L.Hatcher pass incomplete to #10 T.Hunt broken up by #0 J.Newton.
- 3-10 ASU24 #3 L.Hatcher pass complete to #18 S.Traore for 9 yards to the ASU33, End Of Play.
- ASU33 #6 W.Begeal rush for 1 yard loss to the ASU32 (#9 Z.Woodard)

ULM drive starts at 06:04

6 plays, 19 yards, 01:54

7 plays, 36 yards, 03:12

- 1-10 ASU32 #32 J.Holmes rush for 0 yards to the ASU32 (#10 E.Alexander).
- 2-10 ASU32 #4 R.Rodriguez pass complete to #84 F.Lloyd Jr. for 32 yards to the ASU00 TOUCHDOWN nullified by penalty, clock 00:00 PENALTY ULM Pass Interference (#84 F.Lloyd Jr.) 15 yards from ASU32 to ASU47. NO PLAY.
- 2-25 ASU47 #4 R.Rodriguez pass intercepted by #19 D.Blackwell at ASU06 QB hurried by #0 J.Mincey, End Of Play.

2 plays, -15 yards, 00:40

Arkansas St. drive starts at 05:24

- 1-10 ASU06 #22 L.Pare rush for 2 yards gain to the ASU08 (#10 T.Webster).
- ASU08 #3 L.Hatcher pass complete to #87 R.Tyler for 5 yards to the ASU13 (#32 Q.Drake; #9 Z.Woodard). 2-8
- 3-3 ASU13 #22 L.Pare rush for 2 yards loss to the ASU11 (#0 J.Newton).
- 4-5 ASU11 #48 R.Hanson punt 47 yards to the ULM42 fair catch by #17 B.Knight at ULM42.

3 plays, 5 yards, 01:56

ULM drive starts at 03:28

- 1-10 ULM42 #6 C.Rogers pass complete to #82 Z.Rasmussen for 2 yards to the ULM44, End Of Play.
- 2-8 ULM44 #6 C.Rogers sacked for loss of 1 yard to the ULM43 (#42 V.Scott, #0 J.Mincey)
- 3-9 ULM43 #6 C.Rogers rush for 12 yards loss to the ULM31 fumbled by #6 C.Rogers at ULM35 recovered by ULM #6 C.Rogers at ULM31, End Of Play.
- 4-21 ULM31 #34 D.McCormick punt 41 yards to the ASU28

3 plays, -11 yards, 01:20

Arkansas St. drive starts at 02:08

- 1-10 ASU28 #3 L.Hatcher pass complete to #13 J.Foreman for 6 yards to the ASU34 (#32 Q.Drake), out of bounds.
- ASU34 #22 L.Pare rush for 3 yards loss to the ASU31 (#9 Z.Woodard; #44 T.Shelby). (01:40) Timeout by ULM.
- #3 L.Hatcher pass incomplete to #22 L.Pare broken up by #4 N.Roberts. 3-7 ASU31
- ASU31 #48 R.Hanson punt 32 yards to the ULM37, out of bounds.

3 plays, 3 yards, 00:40

ULM drive starts at 01:28

- 1-10 ULM37 #2 M.Jackson rush for 53 yards gain to the ASU10 (#1 S.Johnson), out of bounds, 1ST DOWN.
- 1-G ASU10 #2 M.Jackson rush for 3 yards gain to the ASU07 (#6 J.Reimonenq; #0 J.Mincey).
- #2 M.Jackson rush for 4 yards gain to the ASU03 (#11 J.Harris). ASU07
- (00:39) Timeout by ULM.

3-G ASU03 #2 M.Jackson rush for 3 yards gain to the ASU00 TOUCHDOWN, clock 00:33, 1ST DOWN. <u>AS</u>U03 #31 C.Sutherland kick attempt good.

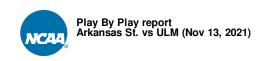
Arkansas St. 10, ULM 7.

4 plays, 63 yards, 00:55

#31 C.Sutherland kickoff 38 yards to the ASU27 fair catch by #80 R.Painter at ASU27.







1-10 ASU27 #22 L.Pare rush for 4 yards gain to the ASU31 (#0 J.Newton; #6 K.Swinney). 1 plays, 4 yards, 00:33

| | | | 1st D | owns | | Conve | ersions | | | | |
|--------------|-------|-------|-------|------|---|-------|---------|-----|---------|-----------|------------------|
| Summary | Score | Poss | R | Р | X | Т | 3rd | 4td | Rushing | Passing | Penalties |
| Arkansas St. | 3 | 07:45 | 0 | 2 | 0 | 2 | 0-5 | 0-2 | 9-8 | 7-11-0-95 | 1-10 |
| ULM | 7 | 07:15 | 4 | 0 | 0 | 4 | 2-5 | 0-0 | 13-78 | 4-6-1-17 | 1-15 |



11:10 ASU - #0 B.Grupe 30 yd FG, 6-69, 02:09

2nd 00:33 ULM - #2 M.Jackson 3 yd rush (#31 C.Sutherland kick), 4-63, 00:55

Date: Nov 13, 2021 Site: Monroe, Louisiana Stadium: JPS Field at Malone Stadium Attendance: 12010

3-0

3-7

| SECOND QUARTER | | | | | | | | | ASU | | | | ULI | М | |
|-------------------------|----------|------|---------|------|-------|------|------|---------------------|--------|------|--------|------|-------|------|------|
| Score | | | | | | | | | 3 | | | | 7 | | |
| FIRST DOWNS | | | | | | | | | 2 | | | | 4 | | |
| RUSHES-YARDS (NI | ET) | | | | | | | | 9-8 | | | | 13-7 | 78 | |
| PASSING YDS (NET | ·) | | | | | | | | 95 | | | | 17 | • | |
| Passes Cmp-Att-Int | | | | | | | | | 7-11-0 | | | | 4-6- | -1 | |
| TOTAL OFFENSE P | LAYS-YAF | RDS | | | | | | | 20-103 | | | | 19-9 | 95 | |
| Fumble Returns-Yard | s | | | | | | | | 0-0 | | | | 0-0 |) | |
| Punt Returns-Yards | | | | | | | | | 0-0 | | | | 0-0 |) | |
| Kickoff Returns-Yards | S | | | | | | | | 0-0 | | | | 0-0 |) | |
| Interception Returns- | Yards | | | | | | | | 1-0 | | | | 0-0 |) | |
| Punts (Number-Avg) | | | | | | | | | 2-39.5 | | | | 3-35 | 5.7 | |
| Fumbles-Lost | | | | | | | | | 0-0 | | | | 1-0 |) | |
| Penalties-Yards | | | | | | | | | 1-10 | | | | 1-1 | 5 | |
| Possession Time | | | | | | | | | 07:45 | | | | 07:1 | 15 | |
| Third-Down Conversion | ons | | | | | | | | 0 of 5 | | | | 2 of | 5 | |
| Fourth-Down Convers | sions | | | | | | | | 0 of 2 | | | | 0 of | 0 | |
| Red-Zone Scores-Cha | ances | | | | | | | | 1-1 | | | | 1-1 | I | |
| | AR | KANS | SAS ST. | | | | | | | U | ILM | | | | |
| Rushing | No. | Gain | Loss | Net | TD | Lg | Avg | Rushing | No. | Gai | n Loss | Net | t TD | Lg | Avg |
| Lincoln Pare | 7 | 14 | 5 | 9 | 0 | 4 | 1.3 | Malik Jackso | n 6 | 67 | 0 | 67 | 1 | 53 | 11.2 |
| Johnnie Lang | 1 | 0 | 0 | 0 | 0 | 0 | 0.0 | Chandler Rog | ers 6 | 30 | 19 | 11 | 0 | 24 | 1.8 |
| Wyatt Begeal | 1 | 0 | 1 | -1 | 0 | 0 | -1.0 | Jakyle Holme | es 1 | 0 | 0 | 0 | 0 | 0 | 0.0 |
| Passing | C-A- | I | Yds | TD | Long | 3 | Sack | Passing | C- | A-I | Yds | TD | Lon | ıg | Sack |
| Layne Hatcher | 7-11- | 0 | 95 | 0 | 61 | | 0 | Chandler Rog | ers 3- | 3-0 | 12 | 0 | 6 | | 2 |
| | | | | | | | | Rhett Rodrigu | iez 1- | 3-1 | 5 | 0 | 5 | | 0 |
| Receiving | TAR | No. | Yards | s YA | AC ' | TD | Long | Receiving | TAI | R No | . Yard | ls ' | YAC | TD | Long |
| Jeff Foreman | 3 | 2 | 67 | 2 | 20 | 0 | 61 | Will Derrick | 1 | 1 | 6 | | 1 | 0 | 6 |
| Te'Vailance Hunt | 2 | 1 | 10 | 4 | 4 | 0 | 10 | Malik Jackso | n 1 | 1 | 5 | | 0 | 0 | 5 |
| Seydou Traore | 1 | 1 | 9 | (| 0 | 0 | 9 | Zach Jackso | າ 2 | 1 | 4 | | 1 | 0 | 4 |
| Reed Tyler | 1 | 1 | 5 | (| 3 | 0 | 5 | Zach Rasmus | ssen 1 | 1 | 2 | | 0 | 0 | 2 |
| Punting | No. | Yds | Avg | Loi | ng | In20 | ТВ | Punting | No. | Yd | s Avg | L | ong | In20 | ТВ |
| Ryan Hanson | 2 | 79 | 39.5 | 47 | 7 | 0 | 0 | Devyn McCo | mick 3 | 10 | 7 35.7 | , | 41 | 1 | 0 |
| Punt Returns | No. | | Yards | | TD | L | .ong | Punt Returns | s N | o. | Yards | | TD | L | ong |
| Kick Returns | No. | | Yards | , | TD | L | .ong | Kick Returns | . N | o. | Yards | | TD | L | ong |
| Tackles | UA-A | 4 | Total | | Sacks | | TFL | Tackles | U | A-A | Total | | Sacks | S | TFL |
| John Mincey | 1-2 | | 3 | | 0.5 | | 0.5 | Josh Newton | | 1-2 | 3 | | 0.0 | | 1.0 |
| Jaden Harris | 2-0 | | 2 | | 1.0 | | 1.0 | Quae Drake | | I-2 | 3 | | 0.0 | | 0.0 |
| Jarius Reimonenq | 1-1 | | 2 | | 0.0 | | 0.0 | Zack Woodar | d | I-2 | 3 | | 0.0 | | 1.5 |
| Justin Parks | 1-1 | | 2 | | 0.0 | | 0.0 | Keyshawn Jo | hnson | I-1 | 2 | | 0.0 | | 0.0 |
| Qtr Time Scoring | Plav | | | | | | | | | | | | | | V-H |



Attendance: 12010

R9

P10

R11

P12

P13

R14

P15

3rd Quarter

#47 T.Mattson kickoff 60 yards to the ULM05 fair catch by #17 B.Knight at ULM05.

ULM drive starts at 15:00

1-10 ULM25 #2 M.Jackson rush for 75 yards gain to the ASU00 TOUCHDOWN, clock 14:48, 1ST DOWN.

ASU03 #31 C.Sutherland kick attempt good.

Arkansas St. 10, ULM 14.

1 plays, 75 yards, 00:12

#31 C.Sutherland kickoff 63 yards to the ASU02 #21 A.Lamar return 39 yards to the ASU41 (#23 T.Williams; #29 J.Bloomfield)

4 plays, 9 yards, 01:41

Arkansas St. drive starts at 14:37

- 1-10 ASU41 #22 L.Pare rush for 2 yards gain to the ASU43 (#9 Z.Woodard; #4 N.Roberts).
- 2-8 ASU43 #3 L.Hatcher pass complete to #10 T.Hunt for 4 yards to the ASU47 (#4 N.Roberts), out of bounds.
- ASU47 #3 L.Hatcher pass complete to #18 S.Traore for 3 yards to the ASU50 (#9 Z.Woodard). 3-4
- ASU50 #22 L.Pare rush for 0 yards to the ASU50 (#91 C.Thomas; #2 J.Johnson).

ULM drive starts at 12:56

1-10 ASU50 #13 J.Wright sacked for loss of 8 yards to the ULM42 (#22 C.Bonner, #21 J.Ozougwu).

- 2-18 ULM42 #4 R.Rodriguez rush for 3 yards loss to the ULM39 fumbled by #4 R.Rodriguez at ULM38 recovered by ULM #4 R.Rodriguez at ULM39, End Of Play.
- 3-21 ULM39 #4 R.Rodriguez pass complete to #17 B.Knight for 32 yards to the ASU29 (#10 E.Alexander), 1ST DOWN.
- 1-10 ASU29 #2 M.Jackson rush for 8 yards gain to the ASU21 (#44 I.Whitmore; #10 E.Alexander).
- #2 M.Jackson rush for 4 yards gain to the ASU17 (#38 M.Straker), 1ST DOWN. 2-2 ASU21
- 1-10 ASU17 #4 R.Rodriguez pass incomplete to #7 Z.Jackson QB hurried by #5 K.Bennett.
- 2-10 ASU17 #4 R.Rodriguez pass complete to #5 J.Frett for 17 yards to the ASU00 TOUCHDOWN, clock 10:01, 1ST DOWN.

ASU03 #31 C.Sutherland kick attempt good.

Arkansas St. 10, ULM 21.

7 plays, 50 yards, 02:55

#31 C.Sutherland kickoff 63 yards to the ASU02 #21 A.Lamar return 22 yards to the ASU24 (#26 T.Odom; #4 N.Roberts).

Arkansas St. drive starts at 09:54

- 1-10 ASU24 #3 L.Hatcher pass incomplete to #10 T.Hunt broken up by #0 J.Newton.
- #2 J.Lang rush for 8 yards gain to the ASU32 (#10 T.Webster; #9 Z.Woodard). 2-10 ASU24
- 3-2 ASU32 #3 L.Hatcher pass complete to #2 J.Lang for 12 yards to the ASU44 (#15 A.Hawley), 1ST DOWN. P13 P14
- 1-10 ASU44 #3 L.Hatcher pass complete to #11 A.Jones for 32 yards to the ULM24 (#20 J.Riley), 1ST DOWN, PENALTY ULM Holding declined.
- 1-10 ULM24 PENALTY ASU False Start (#54 C.Hoz) 5 yards from ULM24 to ULM29. NO PLAY.
- #3 L.Hatcher pass incomplete to #2 J.Lang. 1-15 ULM29
- 2-15 ULM29 #6 W.Begeal rush for 7 yards gain to the ULM22 (#9 Z.Woodard).
- ULM22 #3 L.Hatcher pass complete to #10 T.Hunt for 22 yards to the ULM00 TOUCHDOWN, clock 07:26, 1ST DOWN. P15 3-8
 - ULM03 #0 B.Grupe kick attempt good.

Arkansas St. 17, ULM 21.

7 plays, 76 yards, 02:28

#47 T.Mattson kickoff 65 yards to the ULM00, Touchback.

- ULM drive starts at 07:26
- 2-11 ULM24 #4 R.Rodriguez pass complete to #5 J.Frett for 36 yards to the ASU40 (#1 S.Johnson), 1ST DOWN.
- 1-10 ASU40 #4 R.Rodriguez rush for 17 yards gain to the ASU23 (#2 L.Jones; #10 E.Alexander), 1ST DOWN.
- 1-10 ASU23 #2 M.Jackson rush for 0 yards to the ASU23 (#36 C.Willekes).
- 2-10 ASU23 #4 R.Rodriguez pass incomplete to #2 M.Jackson QB hurried by #5 K.Bennett and #21 J.Ozougwu.
- 3-10 ASU23 #2 M.Jackson rush for 8 yards gain to the ASU15 (#10 E.Alexander).

1-10 ULM25 #2 M.Jackson rush for 1 yard loss to the ULM24 (#21 J.Ozougwu).

ASU15 #31 C.Sutherland field goal attempt from 32 yards GOOD, clock 05:00

Arkansas St. 17, ULM 24.

7 plays, 60 yards, 02:26

#31 C.Sutherland kickoff 65 yards to the ASU00 #22 L.Pare return 18 yards to the ASU18 (#26 T.Odom).

Arkansas St. drive starts at 04:55

- 1-10 ASU18 #2 J.Lang rush for 1 yard loss to the ASU17 (#9 Z.Woodard; #4 N.Roberts).
- 2-11 ASU17 #3 L.Hatcher pass incomplete to #7 C.Rucker broken up by #4 N.Roberts.
- 3-11 ASU17 #3 L.Hatcher pass complete to #10 T.Hunt for 4 yards to the ASU21 (#4 N.Roberts).
- 4-7 ASU21 #48 R.Hanson punt 41 yards to the ULM38 fair catch by #17 B.Knight at ULM38.

3 plays, 3 yards, 01:23

ULM drive starts at 03:32

- 1-10 ULM38 #2 M.Jackson rush for 3 yards gain to the ULM41 (#36 C.Willekes; #38 M.Straker).
- #2 M.Jackson rush for 4 yards loss to the ULM37 (#5 K.Bennett; #0 J.Mincey). 2-7 ULM41
- 3-11 ULM37 #4 R.Rodriguez pass complete to #80 W.Derrick for 14 yards to the ASU49 (#29 J.Parks), 1ST DOWN.

1-10 ASU49 #4 R.Rodriguez pass incomplete to #5 J.Frett.

- 2-10 ASU49 #4 R.Rodriguez pass complete to #80 W.Derrick for 1 yard loss to the ASU50 (#21 J.Ozougwu; #6 J.Reimoneng).
- 3-11 ASU50 #4 R.Rodriguez pass incomplete to #17 B.Knight.
- 4-11 ASU50 #34 D.McCormick punt 33 yards to the ASU17 fair catch by #2 J.Lang at ASU17.

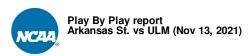
6 plays, 12 yards, 02:32

Arkansas St. drive starts at 01:00

- 1-10 ASU17 #3 L.Hatcher sacked for loss of 2 yards to the ASU15 (#9 Z.Woodard).
- 2-12 ASU15 #3 L.Hatcher pass incomplete to #13 J.Foreman broken up by #12 J.Williams.
- 3-12 ASU15 #3 L.Hatcher pass complete to #7 C.Rucker for 2 yards to the ASU17 (#94 S.Mason; #6 K.Swinney).

POWERED BY genius sports

Conversions



Score

7 17 06:55

08:05

3

0

3 7

2-5 2-4

0

Summary

ULM

Arkansas St.

Date: Nov 13, 2021 Site: Monroe, Louisiana Stadium: JPS Field at Malone Stadium

1-5

0-0

7-11-0-79

5-9-0-98

| | | | | | | | | Attendance: 12010 | | | | | | |
|------|---|---|---|---|-----|-----|---------|-------------------|-----------|--|--|--|--|--|
| Poss | R | Р | Х | Т | 3rd | 4td | Rushing | Passing | Penalties | | | | | |

6-14

11-99

0-1

0-0



3rd 05:00 ULM - #31 C.Sutherland 32 yd FG, 7-60, 02:26

Date: Nov 13, 2021 Site: Monroe, Louisiana Stadium: JPS Field at Malone Stadium Attendance: 12010

7-17

| THIRD QUARTER | | | | | | | | | ASU | | | | ULM | l | |
|-----------------------|----------|---------|-------------|--------|----------|---------|------------|------------------------|--------|------|-------|-----|--------|------|------|
| Score | | | | | | | | | 7 | | | | 17 | | |
| FIRST DOWNS | | | | | | | | | 3 | | | | 7 | | |
| RUSHES-YARDS (NE | ET) | | | | | | | | 6-14 | | | | 11-99 | 9 | |
| PASSING YDS (NET |) | | | | | | | | 79 | | | | 98 | | |
| Passes Cmp-Att-Int | | | | | | | | | 7-11-0 | | | | 5-9-0 |) | |
| TOTAL OFFENSE P | LAYS-YA | RDS | | | | | | | 17-93 | | | | 20-19 | 7 | |
| Fumble Returns-Yard | S | | | | | | | | 0-0 | | | | 0-0 | | |
| Punt Returns-Yards | | | | | | | | | 0-0 | | | | 0-0 | | |
| Kickoff Returns-Yards | 3 | | | | | | | | 3-79 | | | | 0-0 | | |
| Interception Returns- | Yards | | | | | | | | 0-0 | | | | 0-0 | | |
| Punts (Number-Avg) | | | | | | | | | 1-41.0 | | | | 1-33. | 0 | |
| Fumbles-Lost | | | | | | | | | 0-0 | | | | 1-0 | | |
| Penalties-Yards | | | | | | | | | 1-5 | | | | 0-0 | | |
| Possession Time | | | | | | | | | 06:55 | | | | 08:05 | 5 | |
| Third-Down Conversion | ons | | | | | | | | 2 of 5 | | | | 2 of 4 | | |
| Fourth-Down Convers | | | | | | | | | 0 of 1 | | | | 0 of (| | |
| Red-Zone Scores-Cha | | | | | | | | | 0-0 | | | | 2-2 | | |
| | | RKANS | SAS ST. | | | | | | | ULI | м | | | | |
| Rushing | No. | Gain | Loss | Net | TD | Lg | Avg | Rushing | No. | Gain | Loss | Net | TD | Lg | A۱ |
| Johnnie Lang | 2 | 8 | 1 | 7 | 0 | 8 | 3.5 | Malik Jackson | 8 | 98 | 5 | 93 | 1 | 75 | 11 |
| Wyatt Begeal | 1 | 7 | 0 | 7 | 0 | 7 | 7.0 | Rhett Rodriguez | 2 | 17 | 3 | 14 | 0 | 17 | 7. |
| Lincoln Pare | 2 | 2 | 0 | 2 | 0 | 2 | 1.0 | Jiya Wright | 1 | 0 | 8 | -8 | 0 | 0 | -8 |
| Layne Hatcher | 1 | 0 | 2 | -2 | 0 | 0 | -2.0 | - , . . | - | - | • | | - | | |
| Passing | C-A | -I | Yds | TD | Long | | Sack | Passing | C-A- | I Y | ds 1 | ГD | Long | 1 | Sack |
| Layne Hatcher | 7-11 | -0 | 79 | 1 | 32 | | 1 | Rhett Rodriguez | 5-9-0 |) (| 98 | 1 | 36 | | 0 |
| ., | | | | | | | | Jiya Wright | 0-0-0 | | | 0 | 0 | | 1 |
| Receiving | TAR | No. | Yards | ΥA | СТ | D. | Long | Receiving | TAR | No. | Yards | YA | C | TD | Lon |
| Te'Vailance Hunt | 4 | 3 | 30 | 8 | | 1 | 22 | Jevin Frett | 3 | 2 | 53 | 5 | ; | 1 | 36 |
| Adam Jones | 1 | 1 | 32 | 1 | | 0 | 32 | Will Derrick | 2 | 2 | 13 | 1 | 1 | 0 | 14 |
| Johnnie Lang | 2 | 1 | 12 | 7 | | 0 | 12 | Boogie Knight | 2 | 1 | 32 | 6 | 6 | 0 | 32 |
| Seydou Traore | 1 | 1 | 3 | 0 |) (| 0 | 3 | Zach Jackson | 1 | 0 | 0 | (|) | 0 | 0 |
| Punting | No. | Yds | Avg | Lon | ıa l | n20 | ТВ | Punting | No. | Yds | Avg | Lor | ng | In20 | T |
| Ryan Hanson | 1 | 41 | 41.0 | 41 | | 0 | 0 | Devyn McCormick | 1 | 33 | 33.0 | 33 | | 1 | (|
| Punt Returns | No. | | Yards | | ΓD | | ong | Punt Returns | No. | | Yards | | TD | | ong |
| Kick Returns | No. | | Yards | | ΓD | | ong | Kick Returns | No. | | Yards | | TD | | ong |
| Alan Lamar | 2 | | 61 | | 0 | | 39 | | | | | | _ | _ | 3 |
| Lincoln Pare | 1 | | 18 | | 0 | | 18 | | | | | | | | |
| Tackles | UA- | .Δ | Total | | Sacks | | TFL | Tackles | UA- | .Δ | Total | 9 | Sacks | | TFL |
| Elery Alexander | 2-2 | | 4 | | 0.0 | | 0.0 | Zack Woodard | 3-3 | | 6 | | 1.0 | | 1.5 |
| Joe Ozougwu | 1-2 | | 3 | | 0.5 | | 2.0 | Nick Roberts | 2-3 | | 5 | | 0.0 | | 0.5 |
| Charles Willekes | 1-1 | | 2 | | 0.0 | | 0.0 | Tre Odom | 1-1 | | 2 | | 0.0 | | 0.0 |
| Melique Straker | 1-1 | | 2 | | 0.0 | | 0.0 | Austin Hawley | 1-(| | 1 | | 0.0 | | 0.0 |
| · | | ' | 2 | | 0.0 | | 0.0 | Austin Hawley | 1-0 | , | , | | 0.0 | | |
| Qtr Time Scoring | | on 75 : | id mich /#c | 1 0 0 | ıtha ıla | nd Isia | k) 175 0 | 2-10 | | | | | | | V- |
| 3rd 14:48 ULM - #2 | | | , | | | | | | | | | | | | 0- |
| | | | | | _ | • | | and kick), 7-50, 02:55 | | | | | | | 0-1 |
| 3rd 07:26 ASU - #1 | υ i.Hunt | 22 ya p | bass from | #3 L.H | atcher | (#U B | .Grupe kic | K), 7-76, U2:28 | | | | | | | 7- |



Attendance: 12010

P18

P19

P21

P22

P18

4th Quarter

4-10 ASU17 #48 R.Hanson punt 53 yards to the ULM30.

ULM drive starts at 14:48

3 plays, 0 yards, 01:12

1-10 ULM30 #2 M.Jackson rush for 1 yard loss to the ULM29 (#42 V.Scott).

- 2-11 ULM29 #32 J.Holmes rush for 1 yard gain to the ULM30 (#36 C.Willekes; #45 T.Ayers).
- 3-10 ULM30 #4 R.Rodriguez pass incomplete to #88 D.Wiley PENALTY ASU Pass Interference (#6 J.Reimonenq) 15 yards from ULM30 X16 to ULM45, 1ST DOWN. NO PLAY.
- 1-10 ULM45 #32 J.Holmes rush for 1 yard loss to the ULM44 (#1 S.Johnson; #22 C.Bonner).
- 2-11 ULM44 #2 M.Jackson rush for 1 yard loss to the ULM43 (#21 J.Ozougwu; #36 C.Willekes)
- 3-12 ULM43 #4 R.Rodriguez sacked for loss of 3 yards to the ULM40 (#21 J.Ozougwu, #45 T.Ayers).
- 4-15 ULM40 #34 D.McCormick punt 37 yards to the ASU23 fair catch by #2 J.Lang at ASU23.

5 plays, 10 yards, 03:02

Arkansas St. drive starts at 11:46

- 1-10 ASU23 #21 A.Lamar rush for 0 yards to the ASU23 (#10 T.Webster; #90 S.Ellis).
- 2-10 ASU23 #3 L.Hatcher pass complete to #10 T.Hunt for 22 yards to the ASU45 (#15 A.Hawley), 1ST DOWN. P16 P17
- 1-10 ASU45 #3 L.Hatcher pass complete to #7 C.Rucker for 17 yards to the ULM38 (#32 Q.Drake), 1ST DOWN.
- ULM38 #21 A.Lamar rush for 3 yards gain to the ULM35 (#10 T.Webster). 1-10 2-7 ULM35 #3 L.Hatcher pass complete to #10 T.Hunt for 5 yards to the ULM30 (#9 Z.Woodard).
- 3-2 ULM30 #3 L.Hatcher pass incomplete to #7 C.Rucker.
- 4-2 ULM30 #3 L.Hatcher pass complete to #21 A.Lamar for 10 yards to the ULM20 (#32 Q.Drake), 1ST DOWN.
 1-10 ULM20 #3 L.Hatcher pass complete to #18 S.Traore for 0 yards to the ULM20 (#15 A.Hawley).
- 2-10 ULM20 #3 L.Hatcher pass complete to #10 T.Hunt for 20 yards to the ULM00 TOUCHDOWN, clock 07:56, 1ST DOWN.
 - ULM03 #0 B.Grupe kick attempt good.

Arkansas St. 24, ULM 24.

9 plays, 77 yards, 03:50

#47 T.Mattson kickoff 59 yards to the ULM06 fair catch by #17 B.Knight at ULM06.

ULM drive starts at 07:56

- 1-10 ULM25 #4 R.Rodriguez pass incomplete to #17 B.Knight.
- 2-10 ULM25 #4 R.Rodriguez pass complete to #17 B.Knight for 5 yards to the ULM30 (#21 J.Ozougwu).
- ULM30 #4 R.Rodriguez pass incomplete to #17 B.Knight broken up by #10 E.Alexander.
- 4-5 ULM30 #34 D.McCormick punt 45 yards to the ASU25 #2 J.Lang return 16 yards to the ASU41 (#34 D.McCormick), out of bounds PENALTY ASU Illegal Block in Back 10 yards from ASU21 to ASU11.

3 plays, 15 yards, 00:45

Arkansas St. drive starts at 07:11

- 1-10 ASU11 #3 L.Hatcher pass complete to #4 D.Green for 16 yards to the ASU27 (#10 T.Webster; #9 Z.Woodard), out of bounds, 1ST P20 DOWN.
- 1-10 ASU27 #3 L.Hatcher pass incomplete to #4 D.Green.
- #3 L.Hatcher pass complete to #10 T.Hunt for 9 yards to the ASU36, End Of Play. 2-10 ASU27
- 3-1 ASU36 #21 A.Lamar rush for 1 yard loss to the ASU35 (#91 C.Thomas; #9 Z.Woodard).
- ASU35 #48 R.Hanson punt 32 yards to the ULM33 fair catch by #17 B.Knight at ULM33.

4 plays, 24 yards, 01:53 ULM drive starts at 05:18

- 1-10 ULM33 #2 M.Jackson rush for 1 yard gain to the ULM34 (#45 T.Ayers).
- 2-9 ULM34 #2 M.Jackson rush for 2 yards gain to the ULM36 (#10 E.Alexander; #22 C.Bonner).
- 3-7 ULM36 #4 R.Rodriguez pass incomplete to #5 J.Frett broken up by #3 K.Harris.
- ULM36 #34 D.McCormick punt 44 yards to the ASU20 fair catch by #2 J.Lang at ASU20. 4-7

3 plays, 3 yards, 01:20

- Arkansas St. drive starts at 03:58 1-10 ASU20 #22 L.Pare rush for 2 yards gain to the ASU22 (#10 T.Webster), out of bounds.
- ASU22 #3 L.Hatcher pass complete to #7 C.Rucker for 21 yards to the ASU43 (#2 J.Johnson), out of bounds, 1ST DOWN.
- #22 L.Pare rush for 4 yards gain to the ASU47 (#2 J.Johnson). 1-10 ASU43
- 2-6 ASU47 #22 L.Pare rush for 2 yards gain to the ASU49 (#9 Z.Woodard)
- 3-4 ASU49 #3 L.Hatcher pass complete to #4 D.Green for 19 yards to the ULM32 (#19 L.Tillery), 1ST DOWN.

1-10 ULM32 #3 L.Hatcher pass incomplete to #13 J.Foreman.

(01:33) Timeout by ASU.

2-10 ULM32 #22 L.Pare rush for 1 yard gain to the ULM31 (#91 C.Thomas).

(01:28) Timeout by ULM.

- #3 L.Hatcher pass complete to #7 C.Rucker for 6 yards to the ULM25 (#26 T.Odom). UI M31 (01:22) Timeout by ULM.
- ULM25 #0 B.Grupe field goal attempt from 42 yards GOOD, clock 01:17 4-3

Arkansas St. 27, ULM 24.

9 plays, 55 yards, 02:41

#47 T.Mattson kickoff 65 yards to the ULM00, Touchback.

ULM drive starts at 01:17

- P17 1-10 ULM25 #4 R.Rodriguez pass complete to #17 B.Knight for 10 yards to the ULM35 (#20 D.Green), 1ST DOWN.
- 1-10 ULM35 #4 R.Rodriguez pass incomplete to #80 W.Derrick.
- 2-10 ULM35 #4 R.Rodriguez pass incomplete to #17 B.Knight.
- 3-10 ULM35 #4 R.Rodriguez pass incomplete to #17 B.Knight.
- 4-10 ULM35 #4 R.Rodriguez pass complete to #17 B.Knight for 21 yards to the ASU44 (#36 C.Willekes), 1ST DOWN.

1-10 ASU44 #4 R.Rodriguez pass incomplete to #17 B.Knight.

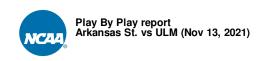
2-10 ASU44 #4 R.Rodriguez pass intercepted by #1 S.Johnson at ASU08, End Of Play.

Arkansas St. drive starts at 00:20

1-10 ASU08 Kneel down by #3 L.Hatcher at ASU07 for loss of 1 yard.



7 plays, 31 yards, 00:57



1 plays, -1 yards, 00:20

| | | Time | | 1st D | owns | | Conve | rsions | | | |
|--------------|-------|-------|---|-------|------|---|-------|--------|---------|-------------|-----------|
| Summary | Score | Poss | R | Р | X | Т | 3rd | 4td | Rushing | Passing | Penalties |
| Arkansas St. | 10 | 08:56 | 0 | 7 | 0 | 7 | 1-4 | 1-1 | 8-10 | 11-14-0-145 | 2-25 |
| ULM | 0 | 06:04 | 0 | 2 | 1 | 3 | 0-4 | 1-1 | 72 | 3-11-1-36 | 0-0 |



Caleb Bonner

Qtr Time Scoring Play

0-2

4th 01:17 ASU - #0 B.Grupe 42 yd FG, 9-55, 02:41

2

4th 07:56 ASU - #10 T.Hunt 20 yd pass from #3 L.Hatcher (#0 B.Grupe kick), 9-77, 03:50

0.0

0.5

Caleb Thomas

1-1

2

0.0

0.5

V-H

7-0

10-0

Date: Nov 13, 2021 Site: Monroe, Louisiana Stadium: JPS Field at Malone Stadium Attendance: 12010

| FOURTH QUARTER | | | | | | | | | | ASU | | | | ULM | | | |
|-----------------------|-------------|------|----------|-----|-------|------|------|----|----------------|---------|------|-----------|-----|--------|------|------|--|
| Score | | | | | | | | | | 10 | | | | 0 | | | |
| FIRST DOWNS | | | | | | | | | | 7 | | | | 3 | | | |
| RUSHES-YARDS (NE | ET) | | | | | | | | | 8-10 | | | | 72 | | | |
| PASSING YDS (NET | ") | | | | | | | | | 145 | | | | 36 | | | |
| Passes Cmp-Att-Int | | | | | | | | | | 11-14-0 | | | | 3-11- | 1 | | |
| TOTAL OFFENSE P | LAYS-YA | RDS | | | | | | | | 22-155 | | | | 18-34 | | | |
| Fumble Returns-Yard | s | | | | | | | | | 0-0 | | | | 0-0 | | | |
| Punt Returns-Yards | | | | | | | | | | 0-0 | | | | 0-0 | | | |
| Kickoff Returns-Yards | S | | | | | | | | | 0-0 | | | | 0-0 | | | |
| Interception Returns- | Yards | | | | | | | | | 1-0 | | | | 0-0 | | | |
| Punts (Number-Avg) | | | | | | | | | | 2-42.5 | | | | 3-27.0 |) | | |
| Fumbles-Lost | | | | | | | | | | 0-0 | | | | 0-0 | | | |
| Penalties-Yards | | | | | | | | | | 2-25 | | | | 0-0 | | | |
| Possession Time | | | | | | | | | | 08:56 | | | | 06:04 | ŀ | | |
| Third-Down Conversion | ons | | | | | | | | | 1 of 4 | | | | 0 of 4 | ļ | | |
| Fourth-Down Convers | ions | | | | | | | | | 1 of 1 | | | | 1 of 1 | | | |
| Red-Zone Scores-Cha | ances | | | | | | | | | 1-1 | | | | 0-0 | | | |
| | AR | KANS | SAS ST. | | | | | | | | UL | _M | | | | | |
| Rushing | No. | Gain | Loss | Net | TD | Lg | Avg | R | ushing | No. | Gain | Loss | Net | TD | Lg | Avg | |
| Lincoln Pare | 4 | 9 | 0 | 9 | 0 | 4 | 2.2 | M | alik Jackson | 4 | 3 | 2 | 1 | 0 | 2 | 0.2 | |
| Alan Lamar | 3 | 3 | 1 | 2 | 0 | 3 | 0.7 | Ja | kyle Holmes | 2 | 1 | 1 | 0 | 0 | 1 | 0.0 | |
| TEAM | 1 | 0 | 1 | -1 | 0 | 0 | -1.0 | RI | nett Rodriguez | 1 | 0 | 3 | -3 | 0 | 0 | -3.0 | |
| Passing | C-A | I | Yds | TD | Long | | Sack | Pa | assing | C-A- | ŀ | Yds | TD | Long | 9 | Sack | |
| Layne Hatcher | 11-14 | 4-0 | 145 | 1 | 22 | | 0 | RI | nett Rodriguez | 3-11- | -1 | 36 | 0 | 21 | | 1 | |
| Receiving | TAR | No. | Yards | YA | C T | D | Long | Re | eceiving | TAR | No. | Yards | Y | AC ' | TD | Long | |
| Te'Vailance Hunt | 4 | 4 | 56 | 5 | 5 | 1 | 22 | В | oogie Knight | 8 | 3 | 36 | , | 9 | 0 | 21 | |
| Corey Rucker | 4 | 3 | 44 | 14 | 4 (| 0 | 21 | Je | evin Frett | 1 | 0 | 0 | (|) | 0 | 0 | |
| Dahu Green | 3 | 2 | 35 | 11 | 1 (| 0 | 19 | W | ill Derrick | 1 | 0 | 0 | (|) | 0 | 0 | |
| Alan Lamar | 1 | 1 | 10 | 7 | ' (| 0 | 10 | Za | ach Jackson | 1 | 0 | 0 | (|) | 0 | 0 | |
| Punting | No. | Yds | Avg | Lon | ng I | n20 | ТВ | Pı | unting | No. | Yds | Avg | Loi | ng | In20 | ТВ | |
| Ryan Hanson | 2 | 85 | 42.5 | 53 | } | 0 | 0 | De | evyn McCormick | 3 | 81 | 27.0 | 4 | 4 | 0 | 0 | |
| Punt Returns | | | Yards | | | L | .ong | Pi | unt Returns | No. | | Yards | | TD | | Long | |
| Kick Returns | Returns No. | | Yards TD | | TD | Long | | Ki | ck Returns | No. | | Yards TD | | TD | Long | | |
| Tackles | UA- | A | Total | 5 | Sacks | | TFL | Ta | ackles | UA- | Α | Total Sac | | Sacks | | TFL | |
| Charles Willekes | 1-2 | | 3 | | 0.0 | | 0.5 | Tr | aveion Webster | 2-2 | | 4 | | 0.0 | | 0.0 | |
| Joe Ozougwu | 1-2 | ! | 3 | | 0.5 | | 1.0 | Za | ack Woodard | 2-2 | | 4 | | 0.0 | | 0.5 | |
| TW Ayers | 1-2 | | 3 | | 0.5 | | 0.5 | Αι | ustin Hawley | 2-0 | | 2 | | 0.0 | | 0.0 | |
| | | | | | | | | | | | | | | | | | |

