

SCORE BY QUARTERS

Team	1st	2nd	3rd	4th	Total
Iowa St.	7	7	7	17	38
Texas Tech	14	17	0	10	41

SCORING SUMMARY

Qtr	Time	Scoring Play	V-H
1st	10:42	TTU - #28 T.Brooks 14 yd rush (#46 J.Garibay kick), 7-75, 04:18	0-7
1st	06:15	ISU - #28 B.Hall 1 yd rush (#5 A.Mevis kick), 2-16, 00:34	7-7
1st	04:26	TTU - #18 M.Price 39 yd pass from #7 D.Smith (#46 J.Garibay kick), 5-75, 01:49	7-14
2nd	06:14	TTU - #13 E.Ezukanma 3 yd pass from #7 D.Smith (#46 J.Garibay kick), 15-70, 08:51	7-21
2nd	03:16	TTU - #13 E.Ezukanma 18 yd pass from #7 D.Smith (#46 J.Garibay kick), 3-71, 01:20	7-28
2nd	01:11	ISU - #28 B.Hall 17 yd rush (#5 A.Mevis kick), 7-75, 02:05	14-28
2nd	00:00	TTU - #46 J.Garibay 45 yd FG, 6-48, 01:11	14-31
3rd	03:03	ISU - #88 C.Kolar 9 yd pass from #15 B.Purdy (#5 A.Mevis kick), 7-73, 02:14	21-31
4th	13:29	ISU - #88 C.Kolar 12 yd pass from #15 B.Purdy (#5 A.Mevis kick), 7-75, 02:50	28-31
4th	10:51	TTU - #4 S.Thompson 13 yd rush (#46 J.Garibay kick), 6-75, 02:38	28-38
4th	06:20	ISU - #28 B.Hall 14 yd pass from #15 B.Purdy (#5 A.Mevis kick), 8-75, 04:31	35-38
4th	01:00	ISU - #5 A.Mevis 29 yd FG, 15-68, 03:36	38-38
4th	00:00	TTU - #46 J.Garibay 62 yd FG, 7-31, 01:00	38-41

TIME DETAILS

Kickoff time: 02:35 PM End of Game: 06:20 PM Total elapsed: 03:45

OFFICIALS

Referee: Michael Vandervelde Umpire: Robert Richeson Linesman: John Braun Line judge: Darren Deckard Back judge: Brian Ernest Field judge: Robert Asel Side judge: Rulton Carson Center judge: Chris Tallent Replay Official: Gene Semko

WEATHER

Weather: Sunny





FULL GAME	ISU	TTU
FIRST DOWNS	26	23
Rushing	4	10
Passing	19	12
Penalty	3	1
NET YARDS RUSHING	89	207
Rushing Attempts	25	34
Average Per Rush	3.6	6.1
Rushing Touchdowns	2	2
Yards Gained Rushing	105	225
Yards Lost Rushing	16	18
NET YARDS PASSING	356	322
Completions-Attempts-Int	32-42-2	25-33-1
Average Per Attempt	8.5	9.8
Average Per Completion	11.1	12.9
Passing Touchdowns	3	3
TOTAL OFFENSE YARDS	445	529
Total offense plays	67	67
Average Gain Per Play	6.6	7.9
Fumbles: Number-Lost	0-0	0-0
Penalties: Number-Yards	5-40	5-50
PUNTS-YARDS	3-143	2-95
Average Yards Per Punt	47.7	47.5
Net Yards Per Punt	34.7	47.5
Inside 20	1	0
50+ Yards	2	1
Touchbacks	0	0
Fair catch	0	1
KICKOFF-YARDS	7-455	6-381
Average Yards Per Kickoff	65.0	63.5
Net Yards Per Kickoff	40	37.7
Touchbacks	7	5
Fair Catch Yards	0	0
Punt returns: Number-Yards-TD	0-0-0	2-39-0
Average Per Return	0.0	19.5
Kickoff returns: Number-Yds-TD	1-30-0	0-0-0
Average Per Return	30.0	0.0
Interceptions: Number-Yds-TD	1-14-0	2-6-0
Fumble Returns: Number-Yds-TD	0-0-0	0-0-0
Miscellaneous Yards	0	0
Possession Time	27:27	32:33
1st Quarter	07:30	07:30
2nd Quarter	03:43	11:17
3rd Quarter	06:36	08:24
4th Quarter	09:38	05:22
Third-Down Conversions	5-10	8-14
Fourth-Down Conversions	1-1	1-3
Red-Zone Scores-Chances	6-6	4-5
Touchdowns	5-6	4-5
Field goals	1-6	0-5
Sacks By: Number-Yards	1-11	1-4
	5-5	5-5
PAT Kicks Field Goals	5-5 1-1	2-2





FULL GAME

IOWA ST.

RUSHING			No.	Gain	Loss	Net	TD	Lç	J	Avg
Breece Hall			18	63	12	51	2	21	T	2.8
Brock Purdy			6	38	4	34	0	18	3	5.7
Jirehl Brock			1	4	0	4	0	4		4.0
	Tota	ls:	25	105	16	89	2	21	ī	3.6
			Į				1	1		
PASSING			C-/	A-I	Yds	TD	Lo	ng	S	ack
Brock Purdy			32-4	12-2	356	3	4	3		1
	Tot	als:	32-4	12-2	356	3	4	3		1
RECEIVING			TAR	No.	Yard	e V	AC	TD	1	ong
Xavier Hutchinson			9	8	112		5	0	1	25
Charlie Kolar			10	8	76		3	2		19
Jaylin Noel			8	5	65		4	0		43
Chase Allen			4	4	44		1	0		21
Breece Hall			3	3	25	-	6	1		15
Darren Wilson			5	3	20		9	0		9
Sean Shaw			1	1	14		0	0		14
Tarique Milton			1	0	0		0	0		0
Jared Rus			1	0	0		0	0		0
	Tot	als:	42	32	356	14	48	3		43
PUNTING			No.	Yds	Ava			In20	`	тв
Andrew Mevis			3	143	Avg 47.7	Lo		1	, 	0
	Tot	als:	-	143	47.7		-	1	_	0
RETURNS	101	Pui		1	Kicko	1 -				
									cer	-
	No	Yd	-	No	Yds				cep Is	ot
Javlin Noel	No	Yd 0	-	No	Yds 30	Lg 30	No	Yd	ls	-
Jaylin Noel Aric Horne	-	1	s Lg	-	1	Lg	No	Yd	ls	ot Lg
	0	0	s Lg	1	30	Lg 30	No	Yd 0	Is) 4	ot Lg 0
Aric Horne	0	0	s Lg 0	1 0	30 0	Lg 30 0	No 0 1	Yd 0	Is) 4	Lg 0 14
Aric Horne	0	0	s Lg 0	1 0 1	30 0	Lg 30 0	No 0 1 1	Yd 0 14 14	Is) 4	Lg 0 14 14
Aric Horne Totals:	0	0	s Lg 0 0 0	1 0 1	30 0 30	Lg 30 0 30	No 0 1 1 st	Yd 0 14 14 Re	4 4	bt Lg 0 14 14 14
Aric Horne Totals: FIELD GOALS	0	0	s Lg 0 0 0 0 Qtr	1 0 1 · 1	30 0 30	Lg 30 0 30 Di	No 0 1 1 st	Yd 0 14 14 Re	4 4 6 6 7	bt Lg 0 14 14 14
Aric Horne Totals: FIELD GOALS Andrew Mevis	0	0	s Lg 0 0 0 0 Qtr 4th	1 0 1 1 1	30 0 30 7ime 01:00	Lg 30 0 30 Di 29 Avg	No 0 1 1 st 9	Yd 0 14 14 Rd G	4 4 6 6 7	ot Lg 0 14 14 14 14
Aric Horne Totals: FIELD GOALS Andrew Mevis KICKOFFS	0	0	s Lg 0 0 0 0 0 0 0 0 0 0 0 0 0 0 0 0 0 0 0	1 0 1 1 Ya	30 0 30 7 ime 01:00 ards 55	Lg 30 0 30 Di 29 Avg 65.0	No 0 1 1 st 9 0	Yd 0 14 14 Rd G		ot Lg 0 14 14 14 14 0D 0D
Aric Horne Totals: FIELD GOALS Andrew Mevis KICKOFFS Andrew Mevis	0	0	s Lg 0 0 0 0 Qtr 4th No. 7	1 0 1	30 0 30 7 ime 01:00 ards 55	Lg 30 0 30 Di 29 Avg 65.0 R P	No 0 1 1 st 9 1 R	Yd 0 14 14 6 G 7	1s 4 4 4 0C	ot Lg 0 14 14 14 0 D 0 0 0 0
Aric Horne Totals: FIELD GOALS Andrew Mevis KICKOFFS Andrew Mevis ALL-PURPOSE	0	0	s Lg 0 0 0 Qtr 4th No. 7 Rus	1 0 1	30 0 30 30 30 1:00 ards 55 55 55 52 52 52 52	Lg 30 0 30 Di: 29 65.0 R P 0	No 0 1 1 st 9 I R 0	Yd 0 14 14 6 G TB 7 IR	15 15 14 14 1 1 1 1 1 1 1 1 1 1 1 1 1	Lg 0 14 14 14 0
Aric Horne Totals: FIELD GOALS Andrew Mevis KICKOFFS Andrew Mevis ALL-PURPOSE Xavier Hutchinson	0	0	s Lg 0 0 0 0 Qtr 4th No. 7 Rus 0	1 0 1 1 7 7 7 7 7 7 7 7 7 7 7 7 7 7 7 7	30 0 30 30 30 1:00 ards 55 55 55 52 52 52 52	Lg 30 0 30 Di 29 65.0 R P 0 0 0	No 0 1 1 st 9 I R 0 0	Yd 00 14 14 6 G 7 TB 7 IR 0	1 1 1 1 1 1 1 1 1 1 1 1 1 1	Lg 0 14 14 14 0 0 0 0 0 011 02
Aric Horne Totals: FIELD GOALS Andrew Mevis KICKOFFS Andrew Mevis ALL-PURPOSE Xavier Hutchinson Jaylin Noel Breece Hall Charlie Kolar	0	0	S Lg 0 0 0 0 Qtr 4th No. 7 Rus 0 0 0	1 0 1 1 7 7 7 7 7 7 7 7 7 7 7 7 7 7 7 7	30 0 30	Lg 30 0 30 Di 22 65.0 8 P 0 0 0 0 0 0 0 0 0 0 0 0 0	No 0 1 1 st 9 I R 0 0 0	Yd 0 14 14 6 7 7 18 0 0	IS 4 4 4 4 0 0 0 1 1 9	Lg 0 14 14 14 0 0 0 0 0 0 0 0 0 0 0 0 0112 995
Aric Horne Totals: FIELD GOALS Andrew Mevis KICKOFFS Andrew Mevis ALL-PURPOSE Xavier Hutchinson Jaylin Noel Breece Hall	0	0	s Lg 0 0 0 0 Qtr 4th No. 7 Rus 0 0 51	1 0 1 1 Ya h Ro 2	30 0 30	Lg 30 0 30 Di 22 65.0 8 P 0 0 0 0 0 0 0 0 0 0 0 0 0	No 0 1 1 st 9 I R 0 0 0	Yd 0 14 14 6 7 7 18 0 0 0 0 0	IS 4 4 4 4 0 0 0 1 1 9	Lg 0 14 14 14 0

Iowa St. - None Texas Tech - None

TEXAS TECH

Tahj Brooks 9 81 1 80 1 51 8.9 Donovan Smith 14 65 15 50 0 10 3.6 SaRodorick Thompson 9 47 2 45 1 13 5.0 Erik Ezukanma 2 32 0 32 10 32 16.0 Totals: 34 225 18 207 2 51 6.1 PASSING CI Yds TD Long Sack Donovan Smith 25-32-1 322 3 39 1 TEAM 0-1-0 0 0 0 0 0 Donovan Smith 25-32-1 322 3 39 1 TEAM 0-1-0 0 0 0 0 0 TEAM No Yars Yars Yars Yars Yars Myles Price I1 9 175 65 1 39 Erik Ezukanma S 4 54 8 2 21 Kaylon Geiger S 3 14 4 0 6 Xavier White I 1 1 10 0 <th>RUSHING</th> <th></th> <th></th> <th>No.</th> <th>Ga</th> <th>ain</th> <th>Lo</th> <th>SS</th> <th>Ne</th> <th>t 1</th> <th>D</th> <th>Lg</th> <th>A</th> <th>vg</th>	RUSHING			No.	Ga	ain	Lo	SS	Ne	t 1	D	Lg	A	vg	
SaRedorick Thompson9472451135.0Erik Ezukanma2323232323232516.1PASSING25-32-132233315.0Donovan Smith25-32-132233315.0TEAM0-1-00000000Totals:25-32-13223331Totals:25-32-13223331Monovan Smith25-32-13223331Totals:25-32-13223331Molessing11917565139Myles Price11917565139Brik Ezukanma<545448221Myles Price11917565139Satisfier White5454181350Kaylon Geiger53144406Xavier White11917565139Job Castles1111100011Job Sardorick Thompson11111111Jot Sardorick Thompson1111 <th< td=""><td>Tahj Brooks</td><td></td><td></td><td>9</td><td>8</td><td>31</td><td>-</td><td>1</td><td>80</td><td></td><td>1</td><td>51</td><td>8</td><td>3.9</td></th<>	Tahj Brooks			9	8	31	-	1	80		1	51	8	3.9	
Erik Ezukanma 2 32 0 32 0 32 0 32 16.0 Totals: 34 225 18 207 2 51 6.1 PASSING C-I V V TD Long Sack Donovan Smith 25-32-1 322 3 39 1 TEAM 0-1-0 0 0 0 0 0 0 TRECEIVING TAR No. YAC YAC TD Long Myles Price 11 9 175 65 1 39 Erik Ezukanma S 4 54 88 22 21 Kaylon Geiger S 4 54 53 14 44 0 65 Jab Graks S 2 2 2 11 1 11 2 2 18 Jacd Castles S 1 1 1 1 1 1 2 1 3 Jacd Castles Totals <th1< th=""> 1 1</th1<>	Donovan Smith			14	6	65	1	5	50		0	10) 3	3.6	
Totals:34225182072516.1PASSINGCYdsTDLongSackDonovan Smith25-32-13223391TEAM0.1-000000Totals:25-32-13223391RECEIVINGTARNo.YardsYACTDLongMyles Price11917565139Erik Ezukanma5454882221Kaylon Geiger53144406Xavier White331416018Jed Castles111173017J.J. Sparkman11110000Travis Koontz11110000SaRodorick Thompson11165333Travis Koontz1000000Datton Rigdon29547.55300Austin McNamara239390000RETURNS2393900000Adrian Frye2393900000Austin McNamara2393900000RETURNS239390 <td>SaRodorick Thompson</td> <td></td> <td></td> <td>9</td> <td>4</td> <td>17</td> <td>2</td> <td>2</td> <td>45</td> <td></td> <td>1</td> <td>13</td> <td>5</td> <td>5.0</td>	SaRodorick Thompson			9	4	17	2	2	45		1	13	5	5.0	
PASSINGC-→IYdsTDLorgSaDonovan Smith25-32-13223391TEAM0-1-000000Totals:25-32-13223391PRECEIVINGTARNo.YardsYACTDLongMyles Price11917565139Erik Ezukanma53144406Xavier White53141608Tahj Brooks222122018Jed Castles111116010Joardonick Thompson111166010SaRodorick Thompson1160000Datom Rigdon1100000PUNTINGVar29547.55300RETURNSPUNTING239390000Addrian Frye2393900000Colin Schooler000000000Addrian Garibay2393930000000Addrian Garibay2393930000111111Daton Taylor-Demers0000000	Erik Ezukanma			2	З	32	()	32		0	32	1	6.0	
Donovan Smith 25-32-1 322 3 39 1 TEAM 0-1-0 0 0 0 0 Totals: 25-33-1 322 3 39 1 RECEIVING TAR No. Yards YAC TD Long Myles Price 11 9 175 65 1 39 Erik Ezukanma 5 4 54 8 2 21 Kaylon Geiger 5 3 14 4 0 6 Xavier White 2 2 21 22 0 18 Jed Castles 1 1 17 3 0 17 J.J. Sparkman 1 1 11 16 4 0 6 Travis Koontz 1 1 10 0 0 0 0 Saladonick Thompson 1 1 0 0 0 0 0 0 0 0		Total	s:	34	2	25	1	8	207	7	2	51	6	ծ.1	
TEAM0-1-000000Totals:25-3-1322331RECEIVINGTARNo.YardsYACTDLongMyles Price119175655139Erik Ezukanma554548221Kaylon Geiger5531444406Xavier White3314416608Tahj Brooks22221222018Jed Castles11116601111Jed Castles111166011Jed Castles111166011Jed Castles111166011Jed Castles111166011Jed Castles11166011Jed Castles1116100SaRodorick Thompson111600SaRodorick Thompson110000Datton Rigdon1100000Austin McNamara22532000ReturnsPuntKKKKKKAustin McNamara2393900000Austin McNamara	PASSING			C	;-A-	-1	Y	ds	ТС)	Lo	ng	Sa	ck	
Totals: 25-33-1 322 3 39 1 RECEIVING TAR No. Yards YAC TD Long Myles Price 11 9 175 65 1 39 Erik Ezukanma 5 4 54 8 2 21 Kaylon Geiger 5 3 14 4 0 8 Xavier White 3 3 14 16 0 11 Jad Speckars 2 2 21 22 0 18 Jed Castles 1 1 1 17 3 0 17 J.J. Sparkman 1 1 1 10 0 0 0 11 Trey Cleveland 1 1 1 1 6 44 0 6 Travis Koontz 1 0 0 0 0 0 0 Austin McNamara 2 95 47.5	Donovan Smith			25	-32	2-1	32	22	3		3	9	1]	
RECEIVINGTARNo.YardsYACTDLongMyles Price11917565139Erik Ezukanma54548221Kaylon Geiger53144406Xavier White33141608Tahj Brooks222122018Jed Castles11173017J.J. Sparkman111601Trey Cleveland1110000SaRodorick Thompson116406Travis Koontz1000000Datton Rigdon1000000Datton Rigdon129547.55300Austin McNamara2393947.55300RETURNSPUNTING29547.55300Addrian Frye2393900000Colin Schooler000000000Dathon Taylor-Demers00000000000Dathon Taylor-Demers0000000000000Dathon Taylor	TEAM			0)-1-	0	(C	0		C)	C)	
Myles Price 11 9 175 65 1 39 Erik Ezukanma 5 4 54 8 2 21 Kaylon Geiger 5 3 14 4 0 6 Xavier White 3 3 14 4 0 8 Tahj Brooks 2 2 21 22 0 18 Jed Castles 1 1 177 3 0 177 J.J. Sparkman 1 1 11 6 0 11 Trey Cleveland 1 1 10 0 0 0 SaRodorick Thompson 1 1 0 0 0 0 Dalton Rigdon 1 1 0 0 0 0 0 Austin McNamara 2 95 47.5 53 0 0 RETURNS Puntios 2 39 39 0 0 0 0 0 Adrian Frye 2 39 39 0 0 0 <td></td> <td>Tot</td> <td>als:</td> <td>25</td> <td>-33</td> <td>3-1</td> <td>32</td> <td>22</td> <td>3</td> <td></td> <td>3</td> <td>9</td> <td>1</td> <td> </td>		Tot	als:	25	-33	3-1	32	22	3		3	9	1		
Erik Ezukanma54548221Kaylon Geiger53144406Xavier White331441608Tahj Brooks222122018Jed Castles11113017J.J. Sparkman11111601Trey Cleveland111100000SaRodorick Thompson1164406Travis Koontz1100000Dalton Rigdon1100000Austin McNamara229547.55300RETURNSPUNTING29547.55300Austin McNamara2393900000RETURNSPUTKKKKKKKAdrian Frye23939000111Dadrion Taylor-Demers000000000Jonathan Garibay2393900000000Jonathan Garibay483838500000000Jonathan Garibay6888 <th>RECEIVING</th> <th></th> <th></th> <th>TA</th> <th>R</th> <th>No.</th> <th>Y</th> <th>ard</th> <th>s `</th> <th>YAC</th> <th>)</th> <th>TD</th> <th>Lo</th> <th>ng</th>	RECEIVING			TA	R	No.	Y	ard	s `	YAC)	TD	Lo	ng	
Kaylon Geiger53144406Xavier White331441608Tahj Brooks222122018Jed Castles11173017J.J. Sparkman111166011Trey Cleveland111000010SaRodorick Thompson1166406Travis Koontz1160000Dalton Rigdon1160000Dalton Rigdon1322322128339Austin McNamara29547.55300RETURNSPUNTING29547.55300RETURNSPUNT2393900000RETURNSPUNT239390000000Adrian Frye23939000111 </td <td>Myles Price</td> <td></td> <td></td> <td>11</td> <td>1</td> <td>9</td> <td></td> <td>175</td> <td></td> <td>65</td> <td></td> <td>1</td> <td>3</td> <td>9</td>	Myles Price			11	1	9		175		65		1	3	9	
Xavier White 3 3 14 16 0 8 Tahj Brooks 2 2 21 22 0 18 Jed Castles 1 1 17 3 0 17 J.J. Sparkman 1 1 11 11 6 0 11 Trey Cleveland 1 1 10 0 0 0 0 SaRodorick Thompson 1 1 16 4 0 6 Travis Koontz 1 1 0 0 0 0 0 Dalton Rigdon Totals 32 25 322 128 3 39 Austin McNamara 2 95 47.5 53 0 0 0 RETURNS Punt Kickoff Kg No Yds Kg No Yds Lg No 90 0 0 0 0 0 0 0 0 0 0 0 0 0 0 0 0 0 0 0	Erik Ezukanma			5		4		54		8		2	2	1	
Tahj Brooks 2 2 21 22 0 18 Jed Castles 1 1 17 3 0 17 J.J. Sparkman 1 1 11 11 11 66 0 11 Trey Cleveland 1 1 1 10 0 0 0 10 SaRodorick Thompson 1 1 1 66 44 0 6 Travis Koontz 1 0 0 0 0 0 0 Dalton Rigdon Totals 32 25 322 128 3 39 Austin McNamara 2 95 47.5 53 0 0 0 RETURNS PuntiNG 2 95 47.5 53 0 0 Adstin McNamara 2 99 47.5 53 0 0 0 0 0 0 0 0 0 0 0 0	Kaylon Geiger			5		3		14		4		0	6	3	
Jed Castles111173017J.J. Sparkman11111116011Trey Cleveland111100010SaRodorick Thompson1116406Travis Koontz1100000Dalton Rigdon1000000Totals:3225322128339PUNTINGVasVdsArgLongIn20TBAustin McNamara29547.553000RETURNSPuntKitestiftInterceptNoYdsLgNoYdsLgNo900000RETURNSPuntKitestiftInterceptInterceptInterceptInterceptInterceptMoYdsLgNoO00000000Returns0000000000000Adrian Frye2393900001111111Dadrion Taylor-Demers000000111111Jonathan Garibay239390001111 <td>Xavier White</td> <td></td> <td></td> <td>3</td> <td></td> <td>3</td> <td></td> <td>14</td> <td></td> <td>16</td> <td></td> <td>0</td> <td>8</td> <td>3</td>	Xavier White			3		3		14		16		0	8	3	
J.J. Sparkman 1 1 1 11	Tahj Brooks			2		2		21		22		0	1	8	
Trey Cleveland I 1 1 10 0 0 10 SaRodorick Thompson I 1 1 6 44 0 6 Travis Koontz I 0 0 0 0 0 0 Dalton Rigdon I 0 0 0 0 0 0 Totals: 32 25 32: 128 3 PUNTING Vo. Yde Totals: Austin McNamara 2 95 47.5 53 0 Austin McNamara 2 95 47.5 53 0 Austin McNamara 2 95 47.5 53 0 Austin McNamara 2 39 30 0 0 <th c<="" td=""><td>Jed Castles</td><td></td><td></td><td>1</td><td></td><td>1</td><td></td><td>17</td><td></td><td>3</td><td></td><td>0</td><td>1</td><td>7</td></th>	<td>Jed Castles</td> <td></td> <td></td> <td>1</td> <td></td> <td>1</td> <td></td> <td>17</td> <td></td> <td>3</td> <td></td> <td>0</td> <td>1</td> <td>7</td>	Jed Castles			1		1		17		3		0	1	7
SaRodorick Thompson 1 1 6 4 0 6 Travis Koontz 1 0 0 0 0 0 0 Dalton Rigdon 1 0 0 0 0 0 0 0 Dalton Rigdon Totals: 32 25 322 128 3 39 PUNTING Vo. Yds Avg Long In20 TB Austin McNamara 2 95 47.5 53 0 0 RETURNS Punt Kiterstit S Val Lg No. Yds Lg No. Que No. No. Yds Lg No. Yds Que No. Yds <	J.J. Sparkman			1		1		11		6		0	1	1	
Travis Koontz 1 0 0 0 0 0 0 Dalton Rigdon 1 0 0 0 0 0 0 Totals: 32 25 322 128 3 39 PUNTING Vds Avg Long In20 TB Austin McNamara 2 95 47.5 53 0 0 RETURNS Punt 2 95 47.5 53 0 0 RETURNS Punt Kickoff In1 11 11 11 11 Adrian Frye 2 39 39 0	Trey Cleveland			1		1		10		0		0	1	0	
Dalton Rigdon 1 0 0 0 0 0 0 Totals: 32 25 322 128 3 39 PUNTING Vo. Yds Avg Long In20 TB Austin McNamara 2 95 47.5 53 0 0 RETURNS Purt 2 95 47.5 53 0 0 RETURNS Purt 2 95 47.5 53 0 0 Adrian Frye 2 39 39 0 1 11 11 Dadrion Taylor-Demers 0 0 0 0 0 1 11 11 Dadrion Taylor-Demers 0 0 0 0 0 1 11 11 Dadrion Taylor-Demers 0 0 0 0 0 1 15 0 Jonathan Garibay 2 39 39 0 <td< td=""><td>SaRodorick Thompson</td><td></td><td></td><td>1</td><td></td><td>1</td><td></td><td>6</td><td></td><td>4</td><td></td><td>0</td><td>6</td><td>3</td></td<>	SaRodorick Thompson			1		1		6		4		0	6	3	
Totals: 32 25 322 128 3 39 PUNTING No. Yds Avg Long In20 TB Austin McNamara 2 95 47.5 53 0 0 Totals: 2 95 47.5 53 0 0 RETURNS Punt Kitestift Intercept Intercept Lg No Yds	Travis Koontz			1		0		0		0		0	()	
PUNTING No. Yds Avg Long In20 TB Austin McNamara 2 95 47.5 53 0 0 Totals: 2 95 47.5 53 0 0 RETURNS Purt: 2 95 47.5 53 0 0 RETURNS Purt: C Kickorff Lg No Yds Lg No Yds Lg Adrian Frye 2 39 39 0	Dalton Rigdon			1		0		0		0		0	0)	
Austin McNamara 2 95 47.5 53 0 0 Totals: 2 95 47.5 53 0 0 RETURNS Punt Kickoff 53 0 0 Adrian Frye 2 39 39 0 0 0 0 Adrian Frye 2 39 39 0 0 0 0 0 0 Adrian Frye 2 39 39 0		Tot	als:	32	2	25		322		128	3	3	3	9	
Totals: 2 95 47.5 53 0 0 RETURNS Punt Kickoff Intercept No Yds Lg No Yds Lg No Yds Lg Adrian Frye 2 39 39 0 0 0 0 0 0 Adrian Frye 2 39 39 0	PUNTING			No	•	Yds		Avg	L	ong	3	In20) 1	٢B	
RETURNSPunt \mathbf{K}	Austin McNamara			2		95	4	47.5		53		0		0	
No Yds Lg No Yds Lg No Yds Lg Adrian Frye 2 39 39 0		Tot	als:	2		95				53		0		0	
Adrian Frye 2 39 39 0 0 0 0 0 0 Colin Schooler 0 0 0 0 0 0 0 11 11 11 Dadrion Taylor-Demers 0 0 0 0 0 0 0 1 15 0 Totals: 2 39 39 0 0 0 1 -5 0 Totals: 2 39 39 0 0 0 2 6 11 Jonathan Garibay 2 39 39 0 0 0 2 6 11 Jonathan Garibay 2nd 00:00 45 GOOD 0<	RETURNS		Pu	nt			Ki	ckof	f		I	nter	cept	t	
Colin Schooler 0 0 0 0 0 0 1 11 11 Dadrion Taylor-Demers 0 0 0 0 0 0 0 1 11 11 Dadrion Taylor-Demers 0 0 0 0 0 0 0 1 -5 0 Totals: 2 39 39 0 0 0 0 2 6 11 FIELD GOALS Qtr Time Dist Result Jonathan Garibay 2nd 00:00 45 GOOD Jonathan Garibay 2nd 00:00 62 GOOD KICKOFFS No. Yards Avg TB OB Trey Wolff 6 381 63.5 5 0 ALL-PURPOSE Rush Rev KR PR IR Total		No	Yd	s L	g	No	Y	′ds	Lç)	No	Yc	ls I	Lg	
Dadrion Taylor-Demers 0 0 0 0 0 1 -5 0 Totals: 2 39 39 0 0 0 2 6 11 FIELD GOALS Qtr Time Dist Result Jonathan Garibay 2nd 00:00 62 GO GO Jonathan Garibay 4th 00:00 62 GO GO KICKOFFS No. Yarts Avg TB OB Trey Wolff 6 381 63.5 5 0 ALL-PURPOSE Rush Rcv KR PR IR Total		-	39) 3	9	-		-	0		-			-	
Totals: 2 39 39 0 0 2 6 11 FIELD GOALS Qtr Time Dist Result Jonathan Garibay 2nd 00:00 45 GOOD Jonathan Garibay 4th 00:00 62 GOOD Mathematical Garibay 4th 00:00 62 GOOD KICKOFFS No. Yards Avg TB OB Trey Wolff 6 381 63.5 5 0 ALL-PURPOSE Rush Rcv KR PR IR Total		0	0	(0			0	0			1	1	11	
FIELD GOALSQtrTimeDistResultJonathan Garibay2nd00:0045GODJonathan Garibay4th00:0062GODKICKOFFSNo.YardsAvgTBOBTrey Wolff638163.550ALL-PURPOSERushRcvKRPRIRTotal			-		-			-	-			-	_		
Jonathan Garibay 2nd 00:00 45 GOOD Jonathan Garibay 4th 00:00 62 GOOD KICKOFFS No. Yards Avg TB OB Trey Wolff 6 381 63.5 5 0 ALL-PURPOSE Rush Rcv KR PR IR Total		2	39					-							
Jonathan Garibay 4th 00:00 62 GOOD KICKOFFS No. Yards Avg TB OB Trey Wolff 6 381 63.5 5 0 ALL-PURPOSE Rush Rcv KR PR IR Total				T		1									
KICKOFFSNo.YardsAvgTBOBTrey Wolff638163.550ALL-PURPOSERushRcvKRPRIRTotal															
Trey Wolff638163.550ALL-PURPOSERushRcvKRPRIRTotal						1									
ALL-PURPOSE Rush Rcv KR PR IR Total				-				s			T		-		
	,										I				
				T		-		r	1		Т				
Tahj Brooks 80 21 0 0 101							-	-				-			
Erik Ezukanma 32 54 0 0 0 86															
	SaRodorick Thompson				.5		6	0		0		0	5		
CoDedevials Thereases 15 0 0 0 0 5	Sarodorick Thompson			4	5	(О	0		0		0	5	I	





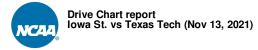
FULL GAME

# Name	Solo	Ast	Total	Sacks-Yds	TFL-Yds	FF	FR-Yds	Int-Yds	BrUp	Blks	QBH
35 Jake Hummel	6	4	10	0.0-0	0.0-0	0	0-0	0-0	0	0	0
1 Isheem Young	4	4	8	0.0-0	0.0-0	0	0-0	0-0	1	0	0
12 Greg Eisworth	5	1	6	0.0-0	1.0-2	0	0-0	0-0	1	0	0
23 Mike Rose	4	1	5	0.0-0	0.5-0	0	0-0	0-0	0	0	0
19 Kym-Mani King	4	0	4	0.0-0	0.0-0	0	0-0	0-0	0	0	0
2 Datrone Young	3	1	4	0.0-0	0.0-0	0	0-0	0-0	0	0	0
26 Anthony Johnson	1	3	4	0.0-0	0.0-0	0	0-0	0-0	0	0	0
17 Beau Freyler	3	0	3	0.0-0	0.0-0	0	0-0	0-0	0	0	0
93 Isaiah Lee	3	0	3	0.0-0	1.0-4	0	0-0	0-0	0	0	0
20 Aric Horne	3	0	3	0.0-0	0.0-0	0	0-0	1-14	0	0	0
55 Zach Petersen	1	2	3	0.0-0	0.5-1	0	0-0	0-0	0	0	0
58 Eyioma Uwazurike	1	1	2	0.0-0	0.0-0	0	0-0	0-0	0	0	0
32 Gerry Vaughn	1	0	1	0.0-0	0.0-0	0	0-0	0-0	0	0	0
56 J.R. Singleton	1	0	1	0.0-0	0.0-0	0	0-0	0-0	0	0	0
13 Jaylin Noel	1	0	1	0.0-0	0.0-0	0	0-0	0-0	0	0	0
34 O'Rien Vance	1	0	1	0.0-0	0.0-0	0	0-0	0-0	0	0	0
91 Blake Peterson	1	0	1	1.0-11	1.0-11	0	0-0	0-0	1	0	0
27 Craig McDonald	1	0	1	0.0-0	0.0-0	0	0-0	0-0	0	0	0
1 Tarique Milton	0	1	1	0.0-0	0.0-0	0	0-0	0-0	0	0	0
54 Jared Hufford	0	1	1	0.0-0	0.0-0	0	0-0	0-0	0	0	0
13 Tayvonn Kyle	0	1	1	0.0-0	0.0-0	0	0-0	0-0	0	0	0
37 Jordyn Morgan	0	0	0	0.0-0	0.0-0	0	0-0	0-0	1	0	0
То	tals 44	20	64	1.0-11	4.0-18	0	0-0	1-14	4	0	0

TEXAS TECH

# Name	Solo	Ast	Total	Sacks-Yds	TFL-Yds	FF	FR-Yds	Int-Yds	BrUp	Blks	QBH
11 Eric Monroe	5	2	7	0.0-0	0.0-0	0	0-0	0-0	1	0	0
22 Reggie Pearson	4	3	7	0.0-0	0.0-0	0	0-0	0-0	2	0	0
23 DaMarcus Fields	6	0	6	0.0-0	0.0-0	0	0-0	0-0	1	0	0
17 Colin Schooler	4	2	6	0.0-0	1.0-2	0	0-0	1-11	0	0	0
1 Krishon Merriweather	4	1	5	0.0-0	1.0-3	0	0-0	0-0	0	0	0
25 Dadrion Taylor-Demerson	4	1	5	0.0-0	0.0-0	0	0-0	15	0	0	0
12 Rayshad Williams	3	1	4	0.0-0	1.0-7	0	0-0	0-0	0	0	0
6 Riko Jeffers	3	1	4	0.0-0	0.0-0	0	0-0	0-0	0	0	0
95 Jaylon Hutchings	2	2	4	0.5-2	1.5-6	0	0-0	0-0	0	0	0
90 Devin Drew	2	1	3	0.0-0	0.0-0	0	0-0	0-0	0	0	0
19 Tyree Wilson	1	2	3	0.0-0	0.0-0	0	0-0	0-0	0	0	1
20 Kosi Eldridge	1	1	2	0.0-0	0.0-0	0	0-0	0-0	0	0	0
97 Tony Bradford Jr.	0	2	2	0.5-2	0.5-2	0	0-0	0-0	0	0	0
73 Dawson Deaton	1	0	1	0.0-0	0.0-0	0	0-0	0-0	0	0	0
8 Malik Dunlap	1	0	1	0.0-0	0.0-0	0	0-0	0-0	0	0	0
96 Philip Blidi	0	1	1	0.0-0	0.0-0	0	0-0	0-0	0	0	0
Totals	s 41	20	61	1.0-4	5.0-20	0	0-0	2-6	4	0	1





IOWA ST.

			Drive Sta	irted		Drive	Ended	Consu	ned
Team	Qtr	Spot	Time	Obtained	Spot	Time	How lost	PI - Yds	TOP
ISU	1st	ISU25	10:42	Kickoff	ISU41	08:07	Punt	5 - 16	02:35
ISU		TTU16	06:49	Interception	TTU00	06:15	*TOUCHDOWN	2 - 16	00:34
ISU		ISU39	04:26	Kickoff	TTU25	00:05	Interception	9 - 36	04:21
ISU	2nd	ISU25	06:14	Kickoff	ISU28	04:36	Punt	3 - 3	01:38
ISU		ISU25	03:16	Kickoff	TTU00	01:11	*TOUCHDOWN	7 - 75	02:05
ISU	3rd	ISU25	15:00	Kickoff	ISU40	14:10	Interception	2 - 15	00:50
ISU		ISU11	09:14	Downs	ISU19	07:01	Punt	3 - 8	02:13
ISU		ISU27	05:17	Downs	TTU00	03:03	*TOUCHDOWN	7 - 73	02:14
ISU		ISU25	01:19	Punt	TTU00	13:29	*TOUCHDOWN	7 - 75	02:50
ISU	4th	ISU25	10:51	Kickoff	TTU00	06:20	*TOUCHDOWN	8 - 75	04:31
ISU		ISU20	04:36	Punt	TTU12	01:00	*FIELD GOAL	15 - 68	03:36

Iowa St.	Q1	Q2	Q3	Q4	H1	H2	Total
Time of possession	07:30	03:43	06:36	09:38	11:13	16:14	27:27
3rd down conversions	1-3	0-1	1-2	3-4	1-4	4-6	5-10
Average field position	ISU49	ISU25	ISU22	ISU23	ISU40	ISU22	ISU30
4th down conversions	1-1	0-0	0-0	0-0	1-1	0-0	1-1

TEXAS TECH

			Drive Sta	rted		Drive	Ended	Consu	med
Team	Qtr	Spot	Time	Obtained	Spot	Time	How lost	PI - Yds	TOP
TTU	1st	TTU25	15:00	Kickoff	ISU00	10:42	*TOUCHDOWN	7 - 75	04:18
TTU		TTU09	08:07	Punt	TTU16	06:49	Interception	3 - 7	01:18
TTU		TTU25	06:15	Kickoff	ISU00	04:26	*TOUCHDOWN	5 - 75	01:49
TTU		TTU30	00:05	Interception	ISU00	06:14	*TOUCHDOWN	15 - 70	08:51
TTU	2nd	TTU29	04:36	Punt	ISU00	03:16	*TOUCHDOWN	3 - 71	01:20
TTU		TTU25	01:11	Kickoff	ISU27	00:00	*FIELD GOAL	6 - 48	01:11
TTU	3rd	TTU20	14:10	Interception	ISU11	09:14	Downs	7 - 69	04:56
TTU		ISU30	07:01	Punt	ISU27	05:17	Downs	4 - 3	01:44
TTU		TTU25	03:03	Kickoff	TTU33	01:19	Punt	3 - 8	01:44
TTU	4th	TTU25	13:29	Kickoff	ISU00	10:51	*TOUCHDOWN	6 - 75	02:38
TTU		TTU25	06:20	Kickoff	TTU27	04:36	Punt	3 - 2	01:44
TTU		TTU25	01:00	Kickoff	ISU44	00:00	*FIELD GOAL	7 - 31	01:00

Texas Tech	Q1	Q2	Q3	Q4	H1	H2	Total
Time of possession	07:30	11:17	08:24	05:22	18:47	13:46	32:33
3rd down conversions	5-7	1-1	1-4	1-2	6-8	2-6	8-14
Average field position	TTU22	TTU27	TTU38	TTU25	TTU24	TTU32	TTU28
4th down conversions	1-1	0-0	0-2	0-0	1-1	0-2	1-3





			Drive Sta	rted		Drive	Ended	Consu	med
Team	Qtr	Spot	Time	Obtained	Spot	Time	How lost	PI - Yds	TOP
TTU	1st	TTU25	15:00	Kickoff	ISU00	10:42	*TOUCHDOWN	7 - 75	04:18
ISU		ISU25	10:42	Kickoff	ISU41	08:07	Punt	5 - 16	02:35
TTU		TTU09	08:07	Punt	TTU16	06:49	Interception	3 - 7	01:18
ISU		TTU16	06:49	Interception	TTU00	06:15	*TOUCHDOWN	2 - 16	00:34
TTU		TTU25	06:15	Kickoff	ISU00	04:26	*TOUCHDOWN	5 - 75	01:49
ISU		ISU39	04:26	Kickoff	TTU25	00:05	Interception	9 - 36	04:21
TTU		TTU30	00:05	Interception	ISU00	06:14	*TOUCHDOWN	15 - 70	08:51
ISU	2nd	ISU25	06:14	Kickoff	ISU28	04:36	Punt	3 - 3	01:38
TTU		TTU29	04:36	Punt	ISU00	03:16	*TOUCHDOWN	3 - 71	01:20
ISU		ISU25	03:16	Kickoff	TTU00	01:11	*TOUCHDOWN	7 - 75	02:05
TTU		TTU25	01:11	Kickoff	ISU27	00:00	*FIELD GOAL	6 - 48	01:11
ISU	3rd	ISU25	15:00	Kickoff	ISU40	14:10	Interception	2 - 15	00:50
TTU		TTU20	14:10	Interception	ISU11	09:14	Downs	7 - 69	04:56
ISU		ISU11	09:14	Downs	ISU19	07:01	Punt	3 - 8	02:13
TTU		ISU30	07:01	Punt	ISU27	05:17	Downs	4 - 3	01:44
ISU		ISU27	05:17	Downs	TTU00	03:03	*TOUCHDOWN	7 - 73	02:14
TTU		TTU25	03:03	Kickoff	TTU33	01:19	Punt	3 - 8	01:44
ISU		ISU25	01:19	Punt	TTU00	13:29	*TOUCHDOWN	7 - 75	02:50
TTU	4th	TTU25	13:29	Kickoff	ISU00	10:51	*TOUCHDOWN	6 - 75	02:38
ISU		ISU25	10:51	Kickoff	TTU00	06:20	*TOUCHDOWN	8 - 75	04:31
TTU		TTU25	06:20	Kickoff	TTU27	04:36	Punt	3 - 2	01:44
ISU		ISU20	04:36	Punt	TTU12	01:00	*FIELD GOAL	15 - 68	03:36
TTU		TTU25	01:00	Kickoff	ISU44	00:00	*FIELD GOAL	7 - 31	01:00





IOWA ST.

Pos	##	OFFENSE	Pos	##	OFFENSE
WR	8	Hutchinson, Xavier	QB	7	Smith, Donovan
TE	11	Allen, Chase	WR	10	Geiger, Kaylon
QB	15	Purdy, Brock	WR	13	Ezukanma, Erik
RB	28	Hall, Breece	TE	15	Koontz, Travis
TE	43	Rus, Jared	WR	18	Price, Myles
DE	52	Petersen, Joey	RB	28	Brooks, Tahj
OL	54	Hufford, Jared	OL	50	Burger, Josh
OL	55	Simmons, Darrell	OL	51	Storment, T.J.
OL	57	Newell, Colin	OL	70	Wright, Weston
OL	64	Schweiger, Derek	OL	73	Deaton, Dawson
TE	88	Kolar, Charlie	OL	76	Rogers, Caleb
Pos	##	DEFENSE	Pos	##	DEFENSE
DB	1	Young, Isheem	LB	1	Merriweather, Krishon
DB	2	Young, Datrone	LB	6	Jeffers, Riko
DE	9	McDonald, Will			
	-		DB	11	Monroe, Eric
DB	12	Eisworth, Greg	DB	11 12	Monroe, Eric Williams, Rayshad
DB DB		,			,
	12	Eisworth, Greg	DB	12	Williams, Rayshad
DB	12 19	Eisworth, Greg King, Kym-Mani	DB LB	12 17	Williams, Rayshad Schooler, Colin
DB LB	12 19 23	Eisworth, Greg King, Kym-Mani Rose, Mike	DB LB DL	12 17 19	Williams, Rayshad Schooler, Colin Wilson, Tyree
DB LB DB	12 19 23 26	Eisworth, Greg King, Kym-Mani Rose, Mike Johnson, Anthony	DB LB DL DB	12 17 19 22	Williams, Rayshad Schooler, Colin Wilson, Tyree Pearson, Reggie
DB LB DB LB	12 19 23 26 34	Eisworth, Greg King, Kym-Mani Rose, Mike Johnson, Anthony Vance, O'Rien	DB LB DL DB DB	12 17 19 22 23	Williams, Rayshad Schooler, Colin Wilson, Tyree Pearson, Reggie Fields, DaMarcus

TEXAS TECH

Iowa St.

1-Milton, Tarique, 2-Shaw, Sean, 5-Mevis, Andrew, 6-Walling, Rory, 6-Amos, Jaquan, 9-Scates, Joe, 10-Porter, Darien, 10-Clark, Blake, 13-Noel, Jaylin, 13-Kyle, Tayvonn, 15-Purchase, Myles, 16-Jackson, Daniel, 17-Wilson, Darren, 17-Freyler, Beau, 20-Horne, Aric, 21-Brock, Jirehl, 23-Rickert, Parker, 25-Tampa, T.J., 27-McDonald, Craig, 32-Vaughn, Gerry, 33-Chambers, Mason, 37-Morgan, Jordyn, 40-Zenzen, Hunter, 41-Hathcock, Koby, 47-Jackson, Kendell, 49-Mendeszoon, Myles, 54-Ralph, Aidan, 56-Singleton, J.R., 59-Guess, Connor, 72-Remsburg, Jake, 75-Foster, Sean, 76-Ramos, Joey, 83-Hanika, DeShawn, 84-Anderson, Ezeriah, 87-Dean, Easton, 91-Peterson, Blake, 93-Lee, Isaiah, 95-Robertson, Tucker

Texas Tech

2-Bouyer-Randle, Brandon, 3-Minor, Kobee, 4-Thompson, SaRodorick, 7-Frye, Adrian, 8-Dunlap, Malik, 11-Mannix, McLane, 14-White, Xavier, 15-Boyd, Cole, 20-Eldridge, Kosi, 24-Morgenstern, Jacob, 26-Lloyd, Jason, 29-Floyd, Nate, 30-Knotts, Jackson, 31-McNamara, Austin, 32-Matthews, Tyrique, 35-Curley, Patrick, 36-Wolff, Trey, 46-Garibay, Jonathan, 47-Frasier, Ethan, 48-Lewis II, Derrick, 54-Ramirez, Bryce, 72-Peterson, Landon, 84-Sparkman, J.J., 85-Cleveland, Trey, 86-Rigdon, Dalton, 88-Castles, Jed, 94-Lewis, Tre'Jon, 96-Blidi, Philip, 97-Bradford Jr., Tony



P1

P2

1st Quarter

Iowa St. wins toss and defers; TTU will receive; ISU will defend South end-zone. #5 A.Mevis kickoff 65 yards to the TTU00, Touchback.

Texas Tech drive starts at 15:00

1-10 TTU25 #7 D.Smith pa	ss complete to #18 M.Price for 1 yard	d to the TTU26 (#23 M.Rose).

- 2-9 TTU26 #4 S.Thompson rush for 2 yards loss to the TTU24 (#12 G.Eisworth).
- TTU24 PENALTY ISU Offside (#34 O.Vance) 5 yards from TTU24 to TTU29. NO PLAY. 3-11
- 3-6 TTU29 #7 D.Smith pass complete to #18 M.Price for 36 yards to the ISU35 (#19 K.King), 1ST DOWN. 1-10 ISU35 #7 D.Smith pass complete to #13 E.Ezukanma for 12 yards to the ISU23 (#12 G.Eisworth), out of bounds, 1ST DOWN.
- #4 S.Thompson rush for 1 yard gain to the ISU22 (#58 E.Uwazurike). 1-10 ISU23
- #7 D.Smith rush for 8 yards gain to the ISU14 (#58 E.Uwazurike; #26 A.Johnson). 2-9 ISU22
- #28 T.Brooks rush for 14 yards gain to the ISU00 TOUCHDOWN, clock 10:42, 1ST DOWN. R3 3-1 ISU14 ISU03 #46 J.Garibay kick attempt good. lowa St. 0, Texas Tech 7. 7 plays, 75 yards, 04:18 #36 T.Wolff kickoff 65 yards to the ISU00, Touchback. Iowa St. drive starts at 10:42 1-10 ISU25 #28 B.Hall rush for 2 yards gain to the ISU27 (#95 J.Hutchings). ISU27 #15 B.Purdy rush for 9 yards gain to the ISU36 (#11 E.Monroe), 1ST DOWN. R1 2-8 1-10 ISU36 #28 B.Hall rush for 1 yard gain to the ISU37 (#90 D.Drew). 2-9 ISU37 #28 B.Hall rush for 4 yards gain to the ISU41 (#17 C.Schooler; #22 R.Pearson). #15 B.Purdy pass incomplete to #88 C.Kolar broken up by #11 E.Monroe. 3-5 ISU41 4-5 ISU41 #5 A.Mevis punt 50 yards to the TTU09 #7 A.Frye return 0 yards to the TTU09 (#17 B.Freyler). 5 plays, 16 yards, 02:35 Texas Tech drive starts at 08:07 1-10 TTU09 #28 T.Brooks rush for 7 yards gain to the TTU16 (#32 G.Vaughn). TTU16 #28 T.Brooks rush for 0 yards to the TTU16 (#93 I.Lee). 2-3 TTU16 #7 D.Smith pass intercepted by #20 A.Horne at TTU30 broken up by #1 I.Young #20 A.Horne return 14 yards to the TTU16 3-3 (#73 D.Deaton). 3 plays, 7 yards, 01:18 Iowa St. drive starts at 06:49 1-10 TTU16 #15 B.Purdy pass complete to #8 X.Hutchinson for 15 yards to the TTU01 (#22 R.Pearson), out of bounds, 1ST DOWN. The P2 previous play is under review. The ruling on the field stands. 1-G TTU01 #28 B.Hall rush for 1 yard gain to the TTU00 TOUCHDOWN, clock 06:15. TTU03 #5 A.Mevis kick attempt good. Iowa St. 7, Texas Tech 7. 2 plays, 16 yards, 00:34 #5 A.Mevis kickoff 65 yards to the TTU00, Touchback. Texas Tech drive starts at 06:15 1-10 TTU25 #13 E.Ezukanma rush for 32 yards gain to the ISU43 (#2 D.Young), 1ST DOWN. R4 1-10 ISU43 #13 E.Ezukanma rush for 0 yards to the ISU43, out of bounds. 2-10 ISU43 #7 D.Smith pass incomplete to #18 M.Price broken up by #91 B.Peterson. 3-10 ISU43 #7 D.Smith rush for 4 yards gain to the ISU39 (#35 J.Hummel). #35 J.Hummel injured on the play. ISU39 #7 D.Smith pass complete to #18 M.Price for 39 yards to the ISU00 TOUCHDOWN, clock 04:26, 1ST DOWN. P5 4-6 ISU03 #46 J.Garibay kick attempt good. Iowa St. 7, Texas Tech 14. 5 plays, 75 yards, 01:49 #36 T.Wolff kickoff 56 yards to the ISU09 #13 J.Noel return 30 yards to the ISU39 (#20 K.Eldridge). Iowa St. drive starts at 04:26 1-10 ISU39 #15 B.Purdy pass complete to #88 C.Kolar for 7 yards to the ISU46 (#11 E.Monroe). The previous play is under review. The ruling on the field has been overturned. The runner was down by contact (OVERTURNED PLAY: #15 B.Purdy pass complete to #88 C.Kolar for 7 yards to the ISU46 (#11 E.Monroe)). 2-3 **ISU46** #28 B.Hall rush for 3 yards loss to the ISU43 (#1 K.Merriweather). #15 B.Purdy pass complete to #8 X.Hutchinson for 12 yards to the TTU45 (#25 D.Taylor-Demerson), 1ST DOWN. P3 ISU43 3-6 1-10 TTU45 #15 B.Purdy pass incomplete to #13 J.Noel. 2-10 TTU45 #15 B.Purdy pass complete to #17 D.Wilson for 6 yards to the TTU39 (#12 R.Williams). TTU39 #28 B.Hall rush for 1 yard gain to the TTU38 (#1 K.Merriweather). 3-4 4-3 TTU38 #15 B.Purdy pass complete to #88 C.Kolar for 9 yards to the TTÚ29 (#11 E.Monroe), 1ST DOWN. P4 1-10 TTU29 #28 B.Hall rush for 4 yards gain to the TTU25 (#12 R.Williams; #19 T.Wilson). 2-6 TTU25 #15 B.Purdy pass intercepted by #17 C.Schooler at TTU19 #17 C.Schooler return 11 yards to the TTU30 (#1 T.Milton; #54 J.Hufford). 9 plays, 36 yards, 04:21 Texas Tech drive starts at 00:05

1-10 TTU30 #7 D.Smith pass complete to #4 S.Thompson for 6 yards to the TTU36 (#35 J.Hummel; #12 G.Eisworth).

		Time		1st D	owns		Conve	ersions			
Summary	Score	Poss	R	Р	Х	Т	3rd	4td	Rushing	Passing	Penalties
Iowa St.	7	07:30	1	3	0	4	1-3	1-1	8-19	5-8-1-49	1-5
Texas Tech	14	07:30	2	3	0	5	2-4	1-1	9-64	5-7-1-94	0-0



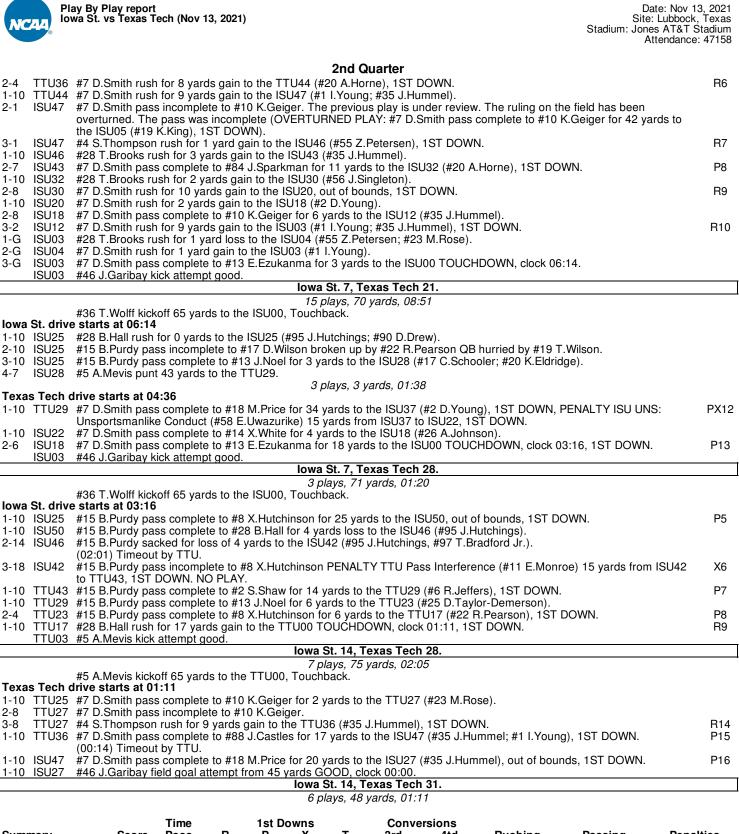


7-14

FIRST QUARTER							IS	SU				TTU	l	
Score							-	7				14		
FIRST DOWNS							4	4				5		
RUSHES-YARDS (NE	T)						8-	19				9-64	ŀ	
PASSING YDS (NET))						4	.9				94		
Passes Cmp-Att-Int							5-8	8-1				5-7-1	1	
TOTAL OFFENSE PL	AYS-YAF	RDS					16	-68				16-15	58	
Fumble Returns-Yards	3						0	-0				0-0		
Punt Returns-Yards							0	-0				1-0		
Kickoff Returns-Yards							1-	30				0-0		
Interception Returns-Y	'ards						1-	14				1-11		
Punts (Number-Avg)							1-5	0.0				0-0.0)	
Fumbles-Lost							0-	-0				0-0		
Penalties-Yards							1.	-5				0-0		
Possession Time							07	:30				07:3	0	
Third-Down Conversio	ns							of 3				2 of	4	
Fourth-Down Conversi	ons						1 c	of 1				1 of	1	
Red-Zone Scores-Cha	nces						1,	-1				2-2		
		IOWA	ST.					т	EXAS	тесн				
Rushing	No.	Gain	Loss	Net TI) Lg	Avg	Rushing	No.	Gain	Loss	Net	TD	Lg	Av
Breece Hall	7	13	3	10 1		1.4	Erik Ezukanma	2	32	0	32	0	32	16.
Brock Purdy	1	9	0	9 0	9	9.0	Tahj Brooks	3	21	0	21	1	14	7.0
							Donovan Smith	2	12	0	12	0	8	6.0
							SaRodorick Thompson	2	1	2	-1	0	1	-0.5
Passing	C-A-I	Y	ds T	D Lo	ng	Sack	Passing	C-A-	I Y	ds T	D	Long	a	Sack
Brock Purdy	5-8-1	4	19 C		•	0	Donovan Smith	5-7-1		94	1	39		0
Receiving	TAR	No.	Yards	YAC	TD	Long	Receiving	TAR	No.	Yards	YA	C	TD	Long
Xavier Hutchinson	2	2	27	0	0	15	Myles Price	4	3	76	3	5	1	39
Charlie Kolar	3	2	16	15	0	9	Erik Ezukanma	1	1	12	0)	0	12
Darren Wilson	1	1	6	3	0	6	SaRodorick Thompson	1	1	6	4		0	6
Jaylin Noel	1	0	0	0	0	0	Travis Koontz	1	0	0	C)	0	0
Punting	No.	Yds	Avg	Long	In20	тв	Punting	No.	Yds	Avg	Lon	g	In20	ТВ
Andrew Mevis	1	50	50.0	50	1	0				<u> </u>		0		
Punt Returns	No.		Yards	TD	L	ong	Punt Returns	No.		Yards	-	ГD	L	ong
	_					- 3	Adrian Frye	1		0		0		0
Kick Returns	No.		Yards	TD	L	.ong	Kick Returns	No.		Yards	-	ΓD	L	ong
Jaylin Noel	1		30	0		30								3
Tackles	UA-A	4	Total	Sack	s	TFL	Tackles	UA-	A	Total	5	Sacks		TFL
Greg Eisworth	2-1		3	0.0		1.0	Eric Monroe	3-0		3		0.0		0.0
Eyioma Uwazurike	1-1		2	0.0		0.0	Krishon Merriweather	2-0		2		0.0		1.0
Jake Hummel	1-1		2	0.0		0.0	Rayshad Williams	1-1		2		0.0		0.0
Anthony Johnson	0-1		1	0.0		0.0	Reggie Pearson	1-1		2		0.0		0.0
Qtr Time Scoring				0.0						-				V-H
an inne oconny	ay													1-1
1et 10.42 TTU #00	TBrook	11 11	ruch (#46	I Gariba	kick)	7-75 04.10								0 7
1st 10:42 TTU - #28 1st 06:15 ISU - #28														0-7 7-7

1st 04:26 TTU - #18 M.Price 39 yd pass from #7 D.Smith (#46 J.Garibay kick), 5-75, 01:49





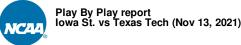
		rime		ISLD	owns		COUVE	ISIONS			
Summary	Score	Poss	R	Р	Х	Т	3rd	4td	Rushing	Passing	Penalties
lowa St.	7	03:43	1	3	1	5	0-1	0-0	3-13	6-7-0-50	1-15
Texas Tech	17	11:17	5	5	1	11	4-4	0-0	11-53	9-11-0-115	1-15





SECOND QUARTER									50				TTU		
Score									7				17		
FIRST DOWNS									5				11		
RUSHES-YARDS (NE								-	13				11-53	3	
PASSING YDS (NET))								50				115		
Passes Cmp-Att-Int								6-	7-0				9-11-(-	
TOTAL OFFENSE PL		rds							-63				22-16	8	
Fumble Returns-Yards	3							(-0				0-0		
Punt Returns-Yards								(-0				0-0		
Kickoff Returns-Yards								(-0				0-0		
Interception Returns-Y	ards							(-0				0-0		
Punts (Number-Avg)								1-4	3.0				0-0.0		
Fumbles-Lost								(-0				0-0		
Penalties-Yards								1	15				1-15		
Possession Time								03	:43				11:17	7	
Third-Down Conversio	ns							0	of 1				4 of 4	Ļ	
Fourth-Down Conversion	ions							0	of 0				0 of ()	
Red-Zone Scores-Cha	inces							1	-1				1-1		
IOWA ST.								٦	FEXAS	TECH					
Rushing	No.	Gain	Loss	Net	TD	Lg	Avg	Rushing	No.	Gain	Loss	Net	TD	Lg	Av
Breece Hall	2	17	0	17	1	17	8.5	Donovan Smith	6	39	0	39	0	10	6.
Brock Purdy	1	0	4	-4	0	0	-4.0	SaRodorick Thompson	2	10	0	10	0	9	5.0
								Tahj Brooks	3	5	1	4	0	3	1.3
Passing	C-A-I	Y	′ds 1	D	Long	g	Sack	Passing	C-4	\-I	Yds	TD	Lon	9	Sack
Brock Purdy	6-7-0		50	0	25		1	Donovan Smith	9-11	1-0	115	2	34		0
Receiving	TAR	No.	Yards	Y/	AC	TD	Long	Receiving	TAR	No.	Yards	YA	C	TD	Long
Xavier Hutchinson	2	2	31	2	ł	0	25	Myles Price	2	2	54	25	5	0	34
Jaylin Noel	2	2	9	1	2	0	6	Erik Ezukanma	2	2	21	0	1	2	18
Sean Shaw	1	1	14	()	0	14	Kaylon Geiger	4	2	8	2		0	6
Breece Hall	1	1	-4	1		0	0	Jed Castles	1	1	17	3		0	17
Punting	No.	Yds	Avg	Lor	ng	In20	ТВ	Punting	No.	Yds	Avg	Lon	g	In20	ТВ
Andrew Mevis	1	43	43.0	43	3	0	0								
Punt Returns	No.		Yards		TD		Long	Punt Returns	No		Yards	٦	٢D	L	ong
Kick Returns	No.		Yards		TD		Long	Kick Returns	No		Yards	٦	ΓD	L	ong
Tackles	UA-A	4	Total	:	Sacks	3	TFL	Tackles	I	UA-A	Total		Sacks	6	TFL
Jake Hummel	4-3		7		0.0		0.0	Jaylon Hutchings		1-2	3		0.5		1.5
Isheem Young	1-3		4		0.0		0.0	Colin Schooler		0-1	1		0.0		0.0
Aric Horne	2-0		2		0.0		0.0	Dadrion Taylor-Demers	on	1-0	1		0.0		0.0
Datrone Young	2-0		2		0.0		0.0	Devin Drew		0-1	1		0.0		0.0
Qtr Time Scoring	Play														V-H
-	-	nma 3	yd pass	from #7	7 D.Sr	nith (#	46 J.Garib	ay kick), 15-70, 08:51							0-7
								bay kick), 3-71, 01:20							0-14
2nd 01:11 ISU - #28			• •				•								7-14
			d FG, 6-4			- , .									7-17





R17

P15

P16

3rd Quarter

#36 T.Wolff kickoff 65 yards to the ISU00, Touchback.

Iowa St. drive starts at 15:00

1-10 ISU25 #15 B.Purdy pass incomplete to #8 X.Hutchinson PENALTY TTU Pass Interference (#23 D.Fields) 15 yards from ISU25 to X10 ISU40, 1ST DOWN. NO PLAY.

2 plays, 15 yards, 00:50

- 1-10 ISU40 #28 B.Hall rush for 0 yards to the ISU40 (#1 K.Merriweather).
- #15 B.Purdy pass intercepted by #25 D.Taylor-Demerson at TTU25 #25 D.Taylor-Demerson return for 5 yards loss to the 2-10 ISU40 TTU20 (#13 J.Noel).

Texas Tech drive starts at 14:10

- 1-10 TTU20 #7 D.Smith rush for 6 yards gain to the TTU26 (#19 K.King)
- TTU26 #4 S.Thompson rush for 3 yards gain to the TTU29 (#34 O.Vance) 2-4
- TTU29 #28 T.Brooks rush for 51 yards gain to the ISU20 (#19 K.King), 1ST DOWN. 3-1
- 1-10 ISU20 #28 T.Brooks rush for 3 yards gain to the ISU17 (#1 I.Young).
- #28 T.Brooks rush for 0 yards to the ISU17 (#17 B.Freyler) PENALTY TTU Holding (#70 W.Wright) 10 yards from ISU17 to 2-7 ISU17 ISU27. NO PLAY.
- #7 D.Smith pass complete to #85 T.Cleveland for 10 yards to the ISU17, End Of Play 2-17 ISU27
- 3-7 #7 D.Smith pass complete to #10 K.Geiger for 6 yards to the ISU11 (#2 D.Young; #26 A.Johnson). ISU17
- ISU11 #7 D.Smith rush for 0 yards to the ISU11 (#55 Z.Petersen; #26 A.Johnson). 4-1
 - 7 plays, 69 yards, 04:56

Iowa St. drive starts at 09:14

- 1-10 ISU11 #28 B.Hall rush for 2 yards loss to the ISU09 (#17 C.Schooler).
- 2-12 ISU09 #15 B.Purdy pass complete to #8 X.Hutchinson for 4 yards to the ISU13, out of bounds.
- 3-8 ISU13 #15 B.Purdy pass incomplete to #13 J.Noel broken up by #25 D.Taylor-Demerson PENALTY TTU Holding offsetting ISU Face Mask offsetting. NO PLAY.
- #15 B.Purdy pass complete to #13 J.Noel for 6 yards to the ISU19 (#25 D.Taylor-Demerson). 3-8 ISU13
- 4-2 ISU19 #5 A.Mevis punt 50 yards to the TTU31 #7 A.Frye return 39 yards to the ISU30 (#17 B.Freyler).

3 plays, 8 yards, 02:13

Texas Tech drive starts at 07:01

- 1-10 ISU30 #7 D.Smith sacked for loss of 11 yards to the ISU41 (#91 B.Peterson).
- 2-21 ISU41 #7 D.Smith pass incomplete to #86 D.Rigdon broken up by #37 J.Morgan.
- #7 D.Smith pass complete to #28 T.Brooks for 18 yards to the ISU23 (#27 C.McDonald). 3-21 ISU41
- 4-3 ISU23 #7 D.Smith rush for 4 yards loss to the ISU27 (#93 I.Lee).
 - 4 plays, 3 yards, 01:44

Iowa St. drive starts at 05:17

1-8	ISU27	#15 B.Purdy pass complete to #8 X.Hutchinson for 19 yards to the ISU46 (#23 D.Fields), 1ST DOWN.	P11					
1-10	ISU46	#15 B.Purdy pass incomplete to #17 D.Wilson.						
2-10	ISU46	#28 B.Hall rush for 21 yards gain to the TTU33 (#11 E.Monroe; #22 R.Pearson), 1ST DOWN.	R12					
1-10	TTU33	#28 B.Hall rush for 3 yards gain to the TTU30 (#1 K.Merriweather).						
2-7	TTU30	#15 B.Purdy pass complete to #88 C.Kolar for 19 yards to the TTU11 (#11 E.Monroe), 1ST DOWN. The previous play is	P13					
		under review. The ruling on the field stands.						
1-10	TTU11	#15 B.Purdy rush for 2 yards gain to the TTU09 (#25 D.Taylor-Demerson), out of bounds.						
2-8	TTU09	#15 B.Purdy pass complete to #88 C.Kolar for 9 yards to the TTU00 TOUCHDOWN, clock 03:03, 1ST DOWN.	P14					
		#5 A.Mevis kick attempt good.						
	Iowa St. 21, Texas Tech 31.							

7 plays, 73 yards, 02:14

#5 A.Mevis kickoff 65 yards to the TTU00, Touchback.

Texas Tech drive starts at 03:03

- 1-10 TTU25 #7 D.Smith pass complete to #28 T.Brooks for 3 yards to the TTU28 (#17 B.Freyler).
- 2-7 TTU28 #28 T.Brooks rush for 1 yard gain to the TTU29 (#12 G.Eisworth).
- TTU29 #7 D.Smith rush for 4 yards gain to the TTU33 (#35 J.Hummel). 3-6
- TTU33 #31 A.McNamara punt 42 yards to the ISU25, out of bounds. 4-2

3 plays, 8 yards, 01:44

Iowa St. drive starts at 01:19

1-10 ISU25 #15 B.Purdy pass complete to #8 X.Hutchinson for 22 yards to the ISU47 (#23 D.Fields), 1ST DOWN.

1-10 ISU47 #15 B.Purdy pass complete to #11 C.Allen for 21 yards to the TTU32 (#22 R.Pearson), 1ST DOWN.

1-10 TTU32 #28 B.Hall rush for 7 yards loss to the TTU39 (#12 R.Williams).

		Time		1st D	owns		Conve	ersions			
Summary	Score	Poss	R	Р	Х	Т	3rd	4td	Rushing	Passing	Penalties
lowa St.	7	06:36	1	5	1	7	0-1	0-0	6-17	7-9-1-100	0-0
Texas Tech	0	08:24	1	0	0	1	1-4	0-2	9-53	4-5-0-37	2-25



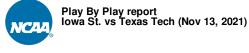


7-0

THIRD QUARTER									IS	SU				TTU	J	
Score										7				0		
FIRST DOWNS										7				1		
RUSHES-YARDS (NE	ET)								6-	-17				9-53	3	
PASSING YDS (NET))								1	00				37		
Passes Cmp-Att-Int									7-	9-1				4-5-0)	
TOTAL OFFENSE PL	LAYS-YAF	RDS							15-	-117				14-9	0	
Fumble Returns-Yards	S								C	-0				0-0		
Punt Returns-Yards									0	-0				1-39)	
Kickoff Returns-Yards	3								0	-0				0-0		
Interception Returns-	rards								0	-0				15		
Punts (Number-Avg)									1-5	50.0				1-42.	0	
Fumbles-Lost									0	-0				0-0		
Penalties-Yards									C	-0				2-25	5	
Possession Time									06	:36				08:24	4	
Third-Down Conversion	ons								0 (of 1				1 of	4	
Fourth-Down Convers	ions								0 0	of 0				0 of 2	2	
Red-Zone Scores-Cha	ances								2	-2				0-1		
		IOWA	ST.							Т	EXAS	TECH				
Rushing	No.	Gain	Loss	Net	TD	Lg	Avg		Rushing	No.	Gain	Loss	Net	TD	Lg	Avg
Breece Hall	5	24	9	15	0	21	3.0		Tahj Brooks	3	55	0	55	0	51	18.3
Brock Purdy	1	2	0	2	0	2	2.0		SaRodorick Thompson	1	3	0	3	0	3	3.0
									Donovan Smith	5	10	15	-5	0	6	-1.0
Passing	C-A-I	Y	′ds 1	D	Long	3	Sack		Passing	C-A-I	١	/ds 1	D	Long	g	Sack
Brock Purdy	7-9-1	1	00	1	22		0	-	Donovan Smith	4-5-0		37	0	18		1
Receiving	TAR	No.	Yards	YA	C	TD	Long		Receiving	TAR	No.	Yards	Y	AC	TD	Long
Xavier Hutchinson	3	3	45	1	1	0	22	-	Tahj Brooks	2	2	21	2	2	0	18
Charlie Kolar	2	2	28	C)	1	19		Trey Cleveland	1	1	10	(C	0	10
Chase Allen	1	1	21	1	9	0	21		Kaylon Geiger	1	1	6	2	2	0	6
Jaylin Noel	2	1	6	4	Ļ	0	6		Dalton Rigdon	1	0	0	()	0	0
Punting	No.	Yds	Avg	Lor	ng	In20	тв		Punting	No.	Yds	Avg	Lo	ng	In20	тв
Andrew Mevis	1	50	50.0	50)	0	0	•	Austin McNamara	1	42	42.0	42	2	0	0
Punt Returns	No.		Yards	•	TD	L	ong		Punt Returns	No.		Yards		TD	L	ong
								-	Adrian Frye	1		39		0		39
Kick Returns	No.		Yards	-	TD	L	ong		Kick Returns	No.		Yards		TD	L	ong
Tackles	UA-A	4	Total	;	Sacks		TFL		Tackles	U	A-A	Total		Sack	s	TFL
Anthony Johnson	0-2		2		0.0		0.0	-	Dadrion Taylor-Demers	on 2	2-0	2		0.0		0.0
Beau Freyler	2-0		2		0.0		0.0		DaMarcus Fields	2	2-0	2		0.0		0.0
Kym-Mani King	2-0		2		0.0		0.0		Eric Monroe	-	1-1	2		0.0		0.0
Blake Peterson	1-0		1		1.0		1.0		Krishon Merriweather	2	2-0	2		0.0		0.0
Qtr Time Scoring	Play															V-H

3rd 03:03 ISU - #88 C.Kolar 9 yd pass from #15 B.Purdy (#5 A.Mevis kick), 7-73, 02:14



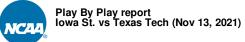


4th Quarter	
2-17 TTU39 #15 B.Purdy pass complete to #28 B.Hall for 15 yards to the TTU24 (#23 D.Fields).	_
3-2 TTU24 #15 B.Purdy pass complete to #8 X.Hutchinson for 9 yards to the TTU15 (#23 D.Fields), 1ST DOWN. 1-10 TTU15 #28 B.Hall rush for 3 yards gain to the TTU12 (#96 P.Blidi; #22 R.Pearson).	P17
2-7 TTU12 #15 B.Purdy pass complete to #88 C.Kolar for 12 yards to the TTU00 TOUCHDOWN, clock 13:29, 1ST DOWN.	P18
TTU03 #5 A.Mevis kick attempt good.	
lowa St. 28, Texas Tech 31. 7 plays, 75 yards, 02:50	
#5 A.Mevis kickoff 65 yards to the TTU00, Touchback.	
Texas Tech drive starts at 13:29	D 40
1-10 TTU25 #4 S.Thompson rush for 13 yards gain to the TTU38 (#20 A.Horne), 1ST DOWN. 1-10 TTU38 #7 D.Smith pass complete to #13 E.Ezukanma for 21 yards to the ISU41 (#13 T.Kyle; #1 I.Young), 1ST DOWN.	R18 P19
1-10 ISU41 #7 D.Smith pass complete to #18 M.Price for 0 yards to the ISU41 (#19 K.King).	115
2-10 ISU41 #7 D.Smith pass incomplete to #13 E.Ezukanma.	
 3-10 ISU41 #7 D.Smith pass complete to #18 M.Price for 28 yards to the ISU13 (#1 I.Young), 1ST DOWN. 1-10 ISU13 #4 S.Thompson rush for 13 yards gain to the ISU00 TOUCHDOWN, clock 10:51, 1ST DOWN. 	P20 R21
ISU03 #46 J.Garibay kick attempt good.	ΠΖΙ
lowa St. 28, Texas Tech 38.	
6 plays, 75 yards, 02:38	
#36 T.Wolff kickoff 65 yards to the ISU00, Touchback. Iowa St. drive starts at 10:51	
1-10 ISU25 #15 B.Purdy rush for 5 yards gain to the ISU30 (#19 T.Wilson).	
2-5 ISU30 #15 B.Purdy pass complete to #11 C.Allen for 7 yards to the ISU37 (#6 R.Jeffers), 1ST DOWN.	P19
 1-10 ISU37 #15 B.Purdy pass complete to #11 C.Allen for 8 yards to the ISU45 (#6 R.Jeffers). 2-2 ISU45 #15 B.Purdy pass complete to #11 C.Allen for 8 yards to the TTU47 (#11 E.Monroe), 1ST DOWN. 	P20
1-10 TTU47 #15 B.Purdy pass complete to #17 D.Wilson for 5 yards to the TTU42 (#12 R.Williams).	. 20
2-5 TTU42 #15 B.Purdy rush for 0 yards to the TTU42 (#11 E.Monroe) PENALTY ISU Holding (#55 D.Simmons) 10 yards from TTU42	
to ISU48. NO PLAY. 2-15 ISU48 #15 B.Purdy pass complete to #13 J.Noel for 43 yards to the TTU09 (#23 D.Fields), 1ST DOWN.	P21
1-G TTU09 #15 B.Purdy pass incomplete to #88 C.Kolar PENALTY TTU UNS: Unsportsmanlike Conduct (#24 J.Morgenstern) 5 yards	X22
from TTU09 to TTU04, 1ST DOWN. NO PLAY.	
1-G TTU04 PENALTY ISU False Start (#57 C.Newell) 5 yards from TTU04 to TTU09. NO PLAY. 1-G TTU09 #28 B.Hall rush for 0 yards to the TTU09 (#90 D.Drew).	
2-G TTU09 PENALTY ISU False Start (#8 X.Hutchinson) 5 yards from TTU09 to TTU14. NO PLAY.	
2-G TTU14 #15 B.Purdy pass complete to #28 B.Hall for 14 yards to the TTU00 TOUCHDOWN, clock 06:20.	
TTU03 #5 A.Mevis kick attempt good. Iowa St. 35, Texas Tech 38.	
8 plays, 75 yards, 04:31	
#5 A.Mevis kickoff 65 yards to the TTU00, Touchback. Texas Tech drive starts at 06:20	
1-10 TTU25 #4 S.Thompson rush for 5 yards gain to the TTU30 (#1 I.Young).	
2-5 TTU30 #4 S.Thompson rush for 2 yards gain to the TTU32 (#93 I.Lee).	
3-3 TTU32 #7 D.Smith pass incomplete to #18 M.Price broken up by #12 G.Eisworth.	
4-3 TTU32 #31 A.McNamara punt 48 yards to the ISU20 fair catch by #13 J.Noel at ISU20 PENALTY TTU Illegal Formation 5 yards from TTU32 to TTU27. NO PLAY.	
4-8 TTU27 #31 A.McNamara punt 53 yards to the ISU20 fair catch by #13 J.Noel at ISU20.	
3 plays, 2 yards, 01:44	
lowa St. drive starts at 04:36 1-10 ISU20 #15 B.Purdy pass complete to #13 J.Noel for 7 yards to the ISU27 (#23 D.Fields).	
2-3 ISU27 #15 B.Purdy pass incomplete to #13 J.Noel.	
3-3 ISU27 #15 B.Purdy pass complete to #88 C.Kolar for 6 yards to the ISU33 (#17 C.Schooler), 1ST DOWN.	P23
 1-10 ISU33 #15 B.Purdy pass complete to #17 D.Wilson for 9 yards to the ISU42 (#17 C.Schooler). 2-1 ISU42 #15 B.Purdy rush for 18 yards gain to the TTU40, End Of Play, 1ST DOWN. 	R24
(03:03) Timeout by TTU.	1124
1-10 TTU40 #15 B.Purdy pass incomplete to #8 X.Hutchinson broken up by #23 D.Fields.	
2-10 TTU40 #15 B.Purdy pass incomplete to #88 C.Kolar broken up by #22 R.Pearson.	P25
3-10 TTU40 #15 B.Purdy pass complete to #88 C.Kolar for 11 yards to the TTU29 (#8 M.Dunlap), 1ST DOWN. 1-10 TTU29 #28 B.Hall rush for 4 yards gain to the TTU25 (#25 D.Taylor-Demerson; #6 R.Jeffers).	F20
2-6 TTU25 #21 J.Brock rush for 4 yards gain to the TTU21 (#11 E.Monroe; #97 T.Bradford Jr.).	
(01:42) Timeout by TTU.	
(01:42) Timeout by ISU. 3-2 TTU21 #15 B.Purdy pass complete to #88 C.Kolar for 3 yards to the TTU18 (#22 R.Pearson), 1ST DOWN.	P26
1-10 TTU18 #28 B.Hall rush for 2 yards gain to the TTU16 (#19 T.Wilson; #1 K.Merriweather).	. 20
(01:18) Timeout by TTU.	
2-8 TTU16 #15 B.Purdy pass incomplete to #43 J.Rus.	
 3-8 TTU16 #15 B.Purdy rush for 4 yards gain to the TTU12 (#17 C.Schooler). 4-4 TTU12 #5 A.Mevis field goal attempt from 29 yards GOOD, clock 01:00. 	
3-8 TTU16 #15 B.Purdy rush for 4 yards gain to the TTU12 (#17 C.Schooler). 4-4 TTU12 #5 A.Mevis field goal attempt from 29 yards GOOD, clock 01:00. Iowa St. 38, Texas Tech 38.	
 3-8 TTU16 #15 B.Purdy rush for 4 yards gain to the TTU12 (#17 C.Schooler). 4-4 TTU12 #5 A.Mevis field goal attempt from 29 yards GOOD, clock 01:00. 	

#5 A.Mevis kickoff 65 yards to the TTU00, Touchback. Texas Tech drive starts at 01:00

1-10 TTU25 #7 D.Smith pass complete to #18 M.Price for 9 yards to the TTU34 (#12 G.Eisworth).
2-1 TTU34 #7 D.Smith pass complete to #14 X.White for 8 yards to the TTU42 (#23 M.Rose), 1ST DOWN.
1-10 TTU42 #7 D.Smith rush for 4 yards gain to the TTU46 (#23 M.Rose), out of bounds.

POWERED BY genius sports



2-6	TTU46	#7 D.Smith pass complete to #18 M.Price for 8 yards to the ISU46 (#12 G.Eisworth), 1ST DOWN.	P23
1-10	ISU46	#7 D Smith pass incomplete Spike	

1-10 ISU46 #7 D.Smith pass incomplete, Spike.2-10 ISU46 #7 D.Smith pass complete to #14 X.White for 2 yards to the ISU44, out of bounds.

3-8	ISU44	#46 J.Garibay field goal attempt from 62 yards GOOD, clock 00:00.

Iowa St. 38, Texas Tech 41.													
					7 p	lays, 31	yards, 01:	00					
							~						
-	-	Time	_	1st Downs		_	Conversions						
Summary	Score	Poss	R	Р	Х	T	3rd	4td	Rushing	Passing	Penalties		
lowa St.	17	09:38	1	8	1	10	4-5	0-0	8-40	14-18-0-157	3-20		
Texas Tech	10	05:22	2	4	0	6	1-2	0-0	5-37	7-10-0-76	2-10		





FOURTH QU	ARTER									SU				TTU		
Score										17				10		
FIRST DOW	NS									10				6		
RUSHES-YA	RDS (NET)							8	-40				5-37		
PASSING YE	DS (NET)								1	57				76		
Passes Cmp	-Att-Int								14	-18-0				7-10-	0	
TOTAL OFF	ENSE PLA	AYS-YA	RDS						26	-197				15-11	3	
Fumble Retur	ms-Yards								(0-0				0-0		
Punt Returns	-Yards								(0-0				0-0		
Kickoff Retur	ns-Yards								(0-0				0-0		
Interception F	Returns-Ya	ards							(0-0				0-0		
Punts (Numb	er-Avg)								0	-0.0				1-53.	0	
Fumbles-Lost	•,								(0-0				0-0		
Penalties-Ya	rds								3	-20				2-10		
Possession 1	Time								09	9:38				05:22	2	
Third-Down C	-	S								of 5				1 of 2		
Fourth-Down Conversions								0	0 of 0				0 of 0			
Red-Zone Sc	ores-Chan	ces								2-2				1-1		
			IOWA	ST.							-XAS	тесн				
Rushing		No.	Gain	Loss	Net	TD	Lg	Avg	Rushing	No.	Gain	Loss	Net	TD	Lg	A١
Brock Purdy		3	27	0	27	0	18	9.0	SaRodorick Thompson	4	33	0	33	1	13	8.
Breece Hall 4 9		9	0	9	0	4	2.2	Donovan Smith	1	4	0	4	0	4	4.	
Jirehl Brock	k 1 4 0 4 0 4 4.0															
Passing		C-A	-I	Yds	TD	Lon	ıg	Sack	Passing	C-A-I	Y	ds 1	D	Long	J	Sack
Brock Purdy		14-1	14-18-0 157		2 4		}	0	Donovan Smith	7-9-0	7	76	0	28		0
									TEAM	0-1-0		0	0	0		0
Receiving		TAR	No.	Yards	YA	C	TD	Long	Receiving	TAR	No.	Yards	YA	AC	TD	Lon
Charlie Kolar		5	4	32	8		1	12	Myles Price	5	4	45	Ę	5	0	28
Chase Allen		3	3	23	12	2	0	8	Xavier White	2	2	10	Ę	5	0	8
Jaylin Noel		3	2	50	28	3	0	43	Erik Ezukanma	2	1	21	8	3	0	21
Breece Hall		2	2	29	25	5	1	15								
Punting		No.	Yds	Avg	Lon	g	In20	тв	Punting	No.	Yds	Avg	Lor	ng	In20	T
									Austin McNamara	1	53	53.0	53	3	0	C
Punt Returns	S	No.		Yards	٦	D	L	ong	Punt Returns	No.		Yards		TD	L	ong
Kick Returns	6	No.		Yards	٦	D	L	ong	Kick Returns	No.		Yards		TD	L	ong
Tackles		UA-	Α	Total	5	Sacks		TFL	Tackles	UA-A	4	Total	;	Sacks		TFL
Isheem Youn	g	2-1		3		0.0		0.0	DaMarcus Fields	4-0		4		0.0		0.0
Greg Eiswort	h	2-0)	2		0.0		0.0	Colin Schooler	3-0		3		0.0		0.0
Mike Rose		2-0)	2		0.0		0.0	Riko Jeffers	2-1		3		0.0		0.0
Aric Horne		1-0)	1		0.0		0.0	Eric Monroe	1-1		2		0.0		0.0
Qtr Time S	Scorina P															V-
	-	-	12 yd p	ass from	#15 B.I	Purdv	(#5 A.	Mevis kick), 7-75, 02:50							7-
							•	, 6-75, 02:3								7-
		•		• •					8-75, 04:31							14
								,	,							17-
4th 01:00 I	SU - #5 A	Meyis 2	9 vd F	G 15-68	03:36											

