

## SCORE BY QUARTERS

| Team     | 1st | 2nd | 3rd | 4th | Total |
|----------|-----|-----|-----|-----|-------|
| Michigan | 0   | 7   | 7   | 7   | 21    |
| Penn St. | 3   | 3   | 0   | 11  | 17    |

## SCORING SUMMARY

| Qtr | Time  | Scoring Play  | V-H   |
|-----|-------|---|-------|
| 1st | 09:56 | PSU - #98 J.Stout 42 yd FG, 14-51, 05:04  | 0-3   |
| 2nd | 05:49 | UMI - #14 R.Wilson 21 yd pass from #12 C.McNamara (#13 J.Moody kick), 15-90, 07:30                    | 7-3   |
| 2nd | 00:31 | PSU - #98 J.Stout 52 yd FG, 6-28, 01:04   | 7-6   |
| 3rd | 11:50 | UMI - #14 R.Wilson 1 yd pass from #12 C.McNamara (#13 J.Moody kick), 9-75, 03:10                      | 14-6  |
| 4th | 07:35 | PSU - #44 T.Warren 2 yd pass from #14 S.Clifford (#5 J.Dotson pass from #14 S.Clifford), 15-53, 05:11 | 14-14 |
| 4th | 05:55 | PSU - #98 J.Stout 31 yd FG, 4-3, 00:50  | 14-17 |
| 4th | 03:29 | UMI - #83 E.All 47 yd pass from #12 C.McNamara (#13 J.Moody kick), 6-75, 02:26                        | 21-17 |

## TIME DETAILS

Kickoff time: 12:07 PM End of Game: 03:35 PM Total elapsed: 03:27

## OFFICIALS

Referee: Michael Cannon Umpire: Ken Zelmanski Linesman: Bruce Keeling Line judge: Jeff Meslow Back judge: Robert Smith, Jr. Field judge: Stephen Hassel Side judge: Joel Clay Center judge: Greg Blum Replay Official: Ken Koester

#### WEATHER

Weather: Cloudy 40 F Wind: West 15 mph





| FULL GAME  | UMI     | PSU     |
|--|---------|---------|
| FIRST DOWNS  | 21      | 20      |
| Rushing  | 13      | 10      |
| Passing  | 7       | 10      |
| Penalty  | 1       | 0       |
| NET YARDS RUSHING                                  | 144     | 109     |
| Rushing Attempts                                   | 41      | 42      |
| Average Per Rush                                   | 3.5     | 2.6     |
| Rushing Touchdowns                                 | 0       | 0       |
| Yards Gained Rushing                               | 166     | 174     |
| Yards Lost Rushing                                 | 22      | 65      |
| NET YARDS PASSING                                  | 217     | 223     |
| Completions-Attempts-Int                           | 19-29-0 | 24-44-0 |
| Average Per Attempt                                | 7.5     | 5.1     |
| Average Per Completion                             | 11.4    | 9.3     |
| Passing Touchdowns                                 | 3       | 1       |
| TOTAL OFFENSE YARDS                                | 361     | 332     |
| Total offense plays                                | 70      | 86      |
| Average Gain Per Play                              | 5.2     | 3.9     |
| Fumbles: Number-Lost                               | 1-1     | 3-1     |
| Penalties: Number-Yards                            | 4-20    | 4-29    |
| PUNTS-YARDS  | 5-262   | 4-204   |
| Average Yards Per Punt                             | 52.4    | 51.0    |
| Net Yards Per Punt                                 | 46.6    | 51      |
| Inside 20  | 1       | 4       |
| 50+ Yards  | 2       | 2       |
| Touchbacks   | 1       | 0       |
| Fair catch   | 1       | 0       |
| KICKOFF-YARDS                                      | 4-260   | 5-322   |
| Average Yards Per Kickoff                          | 65.0    | 64.4    |
| Net Yards Per Kickoff                              | 40      | 40      |
| Touchbacks   | 4       | 40      |
| Fair Catch Yards                                   | 0       | 22      |
| Punt returns: Number-Yards-TD                      | 2-0-0   | 1-9-0   |
| Average Per Return                                 | 0.0     | 9.0     |
| Kickoff returns: Number-Yds-TD                     | 0.0     | 0-0-0   |
|  | 0.0     | 0.0     |
| Average Per Return<br>Interceptions: Number-Yds-TD | 0-0-0   | 0-0-0   |
| Fumble Returns: Number-Yds-TD                      | 1-9-0   | 0-0-0   |
| Miscellaneous Yards                                |         | 0-0-0   |
|  | 0       |         |
| Possession Time                                    | 30:20   | 29:40   |
| 1st Quarter  | 03:18   | 11:42   |
| 2nd Quarter  | 11:12   | 03:48   |
| 3rd Quarter  | 07:39   | 07:21   |
| 4th Quarter  | 08:11   | 06:49   |
| Third-Down Conversions                             | 6-15    | 7-21    |
| Fourth-Down Conversions                            | 1-2     | 4-6     |
| Red-Zone Scores-Chances                            | 1-2     | 3-4     |
| Touchdowns   | 1-2     | 1-4     |
| Field goals  | 0-2     | 2-4     |
| Sacks By: Number-Yards                             | 7-44    | 2-14    |
| PAT Kicks  | 3-3     | 0-0     |
| Field Goals  | 0-0     | 3-4     |
| Points off Turnover                                | 0       | 3       |





# FULL GAME

## MICHIGAN

| RUSHING         | No. | Gain | Loss | Net | TD | Lg | Avg  |
|-----------------|-----|------|------|-----|----|----|------|
| Hassan Haskins  | 31  | 157  | 1    | 156 | 0  | 17 | 5.0  |
| Donovan Edwards | 2   | 2    | 0    | 2   | 0  | 1  | 1.0  |
| TEAM            | 3   | 0    | 3    | -3  | 0  | 0  | -1.0 |
| A.J. Henning    | 1   | 0    | 4    | -4  | 0  | 0  | -4.0 |
| Cade McNamara   | 4   | 7    | 14   | -7  | 0  | 5  | -1.8 |
| Totals:         | 41  | 166  | 22   | 144 | 0  | 17 | 3.5  |

| PASSING       | C-A-I   | Yds | TD | Long | Sack |
|---------------|---------|-----|----|------|------|
| Cade McNamara | 19-29-0 | 217 | 3  | 47   | 2    |
| Totals:       | 19-29-0 | 217 | 3  | 47   | 2    |

| RECEIVING         | TAR | No. | Yards | YAC | TD | Long |
|-------------------|-----|-----|-------|-----|----|------|
| Hassan Haskins    | 5   | 5   | 45    | 41  | 0  | 15   |
| Erick All         | 5   | 4   | 64    | 58  | 1  | 47   |
| Cornelius Johnson | 6   | 3   | 51    | 40  | 0  | 25   |
| Roman Wilson      | 7   | 3   | 31    | 4   | 2  | 21   |
| Mike Sainristil   | 3   | 2   | 11    | 1   | 0  | 7    |
| Andrel Anthony    | 1   | 1   | 13    | 2   | 0  | 13   |
| Luke Schoonmaker  | 2   | 1   | 2     | 2   | 0  | 2    |
| Totals:           | 29  | 19  | 217   | 148 | 3  | 47   |

| PUNTING      |     |      | No. | Yds | Avg    | Lo  | ng | In20   | тв  |
|--------------|-----|------|-----|-----|--------|-----|----|--------|-----|
| Brad Robbins |     |      | 5   | 262 | 52.4   | 6   | 5  | 1      | 1   |
|              | Tot | als: | 5   | 262 | 52.4   | 6   | 5  | 1      | 1   |
| RETURNS      |     | Punt | :   | H   | Kickof | f   | I  | nterce | pt  |
|              | No  | Yds  | Lg  | No  | Yds    | Lg  | No | Yds    | Lg  |
| A.J. Henning | 2   | 0    | 3   | 0   | 0      | 0   | 0  | 0      | 0   |
| Totals:      | 2   | 0    | 3   | 0   | 0      | 0   | 0  | 0      | 0   |
| FIELD GOALS  |     |      | Qtr | T   | ime    | Dis | et | Res    | ult |

| KICKOFFS          | No.  | Yard | s  | Avg  | тв | OB    |
|-------------------|------|------|----|------|----|-------|
| Jake Moody        | 4    | 260  |    | 65.0 | 4  | 0     |
| ALL-PURPOSE       | Rush | Rcv  | KR | PR   | IR | Total |
| Hassan Haskins    | 156  | 45   | 0  | 0    | 0  | 201   |
| Erick All         | 0    | 64   | 0  | 0    | 0  | 64    |
| Cornelius Johnson | 0    | 51   | 0  | 0    | 0  | 51    |
| Roman Wilson      | 0    | 31   | 0  | 0    | 0  | 31    |

FUMBLES

Michigan - Cade McNamara 1-1

Penn St. - Jordan Stout 1-1, Sean Clifford 2-0

## PENN ST.

| RUSHING                      |        | N    | lo. (     | Gai  | in L | oss                  | Ne     | ət        | TD  | Lg    | 1        | Avg  |
|------------------------------|--------|------|-----------|------|------|----------------------|--------|-----------|-----|-------|----------|------|
| Keyvone Lee                  |        | 2    | 20        | 90   | )    | 2                    | 8      | 8         | 0   | 15    |          | 4.4  |
| John Lovett                  |        |      | 4         | 17   | 7    | 0                    | 1      | 7         | 0   | 10    |          | 4.2  |
| Sean Clifford                |        |      | 16        | 61   | 1    | 45                   | 1      | 6         | 0   | 18    |          | 1.0  |
| Jahan Dotson                 |        |      | 1         | 6    |      | 0                    | е      | 6         | 0   | 6     |          | 6.0  |
| Caedan Wallace               |        |      | 0         | 0    |      | 0                    | C      | )         | 0   | 0     |          | 0.0  |
| Jordan Stout                 |        |      | 1         | 0    |      | 18                   | -1     | 8         | 0   | 0     | -        | 18.0 |
|                              | Fotals | 5: 4 | 42        | 17   | 4    | 65                   | 10     | )9        | 0   | 18    |          | 2.6  |
| PASSING                      |        |      | C         | -A-  | l    | Yds                  | ٦      | D         | L   | ong   | S        | ack  |
| Sean Clifford                |        |      | 23-       | 43   | -0   | 205                  |        | 1         |     | 44    |          | 7    |
| Jordan Stout                 |        |      | 1.        | -1-( | C    | 18                   |        | 0         |     | 18    |          | 0    |
|                              | Tota   | als: | 24-       | 44   | -0   | 223                  |        | 1         |     | 44    |          | 7    |
| RECEIVING                    |        |      | TAF       | R    | No.  | Yar                  | ds     | Y         | ٩C  | TD    | L        | ong  |
| Jahan Dotson                 |        |      | 16        |      | 9    | 6                    | 1      | 3         | 3   | 0     |          | 17   |
| Parker Washington            |        |      | 5         |      | 4    | 9                    | 2      | 5         | 51  | 0     |          | 44   |
| Theo Johnson                 |        |      | 4         |      | 4    | 2                    | В      | 9         | 9   | 0     |          | 19   |
| Curtis Jacobs                |        |      | 1         |      | 1    | 18                   | 8      | (         | 6   | 0     |          | 18   |
| Malick Meiga                 |        |      | 1         |      | 1    | 8                    | ;      | (         | 0   | 0     |          | 8    |
| Brenton Strange              |        |      | 2         |      | 1    | 7                    | ,      | 9         | 9   | 0     |          | 7    |
| John Lovett                  |        |      | 5         |      | 1    | 4                    |        | (         | 6   | 0     |          | 4    |
| Keyvone Lee                  |        |      | 2         |      | 1    | 3                    | }      | 2         | 2   | 0     |          | 3    |
| Tyler Warren                 |        |      | 1         |      | 1    | 2                    | 2      | (         | 0   | 1     |          | 2    |
| KeAndre Lambert-Smith        |        |      | 4         |      | 1    | 0                    | )      |           | 1   | 0     |          | 0    |
| Cam Sullivan-Brown           |        |      | 3         |      | 0    | 0                    | )      | (         | 0   | 0     |          | 0    |
|                              | Tota   | als: |           |      | 24   | 22                   | 3      | 1         | 17  | 1     | ļ.       | 44   |
| PUNTING                      |        |      | No.       | - 1  | Yds  | Av                   | -<br>1 | Lo        | -   | In2   | 0        | ТВ   |
| Jordan Stout                 |        |      | 4         | _    | 204  | 51.                  | -      | 5         |     | 4     |          | 0    |
|                              | Tota   |      |           | ١,   | 204  | 51.                  |        | 5         | 8   | 4     |          | 0    |
| RETURNS                      |        | Pur  | -         |      |      | Kick                 |        |           |     | Inter |          |      |
|                              | No     | Yds  |           | -    | No   | Yds                  | 5 1    | _g        | N   | 1     |          | Lg   |
| Jahan Dotson                 | 1      | 9    | 9         |      | 0    | 0                    |        | 0         | 0   |       | )        | 0    |
| Totals:<br>FIELD GOALS       | 1      | 9    | 9         | - 1  | 0    | 0                    |        | 0<br>Dist | 0   |       | )        | 0    |
| Jordan Stout                 |        |      | Qt        |      | 1    | ime                  | T      |           | T   |       | su       |      |
|                              |        |      | 1s        |      |      | 9:56<br>0:31         |        | 42        |     |       |          |      |
| Jordan Stout<br>Jordan Stout |        |      | 2n        |      | -    | 5:46                 |        | 52        |     | MIS   | 20       |      |
| Jordan Stout                 |        |      | 3ro       |      | -    |                      |        | 43<br>31  |     |       | ))<br>20 |      |
| KICKOFFS                     |        |      | 4tl<br>No |      |      | 5:55<br>I <b>rds</b> |        | Avg       | .   | ТВ    |          | ОВ   |
| Jordan Stout                 |        |      | 5         | •    |      | 22                   | 1      | 64.4      | -   | 4     | Т        | 0    |
| ALL-PURPOSE                  |        |      | Rus       | sh   | Ro   |                      | (R     | P         |     | IR    | T        | otal |
| Parker Washington            |        |      | 0         |      | 9    | -                    | 0      |           | . 1 | 0     | r –      | 92   |
| Keyvone Lee                  |        |      | 88        |      | 3    |                      | 0      | 0         |     | 0     |          | 91   |
| Jahan Dotson                 |        |      | 6         |      | 6    |                      | 0      | g         | )   | 0     |          | 76   |
| Theo Johnson                 |        |      | 0         |      | 2    | в                    | 0      | 0         | )   | 0     |          | 28   |
|                              |        |      |           |      |      |                      |        | •         |     |       |          |      |





# FULL GAME MICHIGAN

| #  | Name               |        | Solo | Ast | Total | Sacks-Yds | TFL-Yds | FF | FR-Yds | Int-Yds | BrUp | Blks | QBH |
|----|--------------------|--------|------|-----|-------|-----------|---------|----|--------|---------|------|------|-----|
| 25 | Junior Colson      |        | 5    | 7   | 12    | 0.5-4     | 0.5-4   | 0  | 0-0    | 0-0     | 0    | 0    | 0   |
| 12 | Josh Ross          |        | 6    | 5   | 11    | 0.0-0     | 2.0-2   | 0  | 0-0    | 0-0     | 0    | 0    | 0   |
| 97 | Aidan Hutchinson   |        | 2    | 5   | 7     | 3.0-17    | 3.0-17  | 1  | 0-0    | 0-0     | 0    | 0    | 0   |
| 19 | Rod Moore          |        | 2    | 4   | 6     | 0.0-0     | 0.0-0   | 0  | 0-0    | 0-0     | 0    | 0    | 0   |
| 2  | Brad Hawkins       |        | 2    | 4   | 6     | 0.0-0     | 0.0-0   | 0  | 0-0    | 0-0     | 0    | 0    | 1   |
| 4  | Vincent Gray       |        | 4    | 1   | 5     | 0.0-0     | 1.0-18  | 1  | 0-0    | 0-0     | 0    | 0    | 0   |
| 95 | Donovan Jeter      |        | 3    | 2   | 5     | 0.0-0     | 1.0-1   | 0  | 0-0    | 0-0     | 0    | 0    | 0   |
| 55 | David Ojabo        |        | 2    | 2   | 4     | 2.0-18    | 2.0-18  | 1  | 0-0    | 0-0     | 0    | 0    | 2   |
| 58 | Mazi Smith         |        | 2    | 2   | 4     | 0.0-0     | 0.0-0   | 0  | 0-0    | 0-0     | 1    | 0    | 1   |
| 15 | Christopher Hinton |        | 2    | 1   | 3     | 0.0-0     | 0.0-0   | 0  | 0-0    | 0-0     | 0    | 0    | 0   |
| 23 | Michael Barrett    |        | 2    | 1   | 3     | 1.0-4     | 2.0-6   | 0  | 0-0    | 0-0     | 0    | 0    | 0   |
| 5  | DJ Turner          |        | 2    | 1   | 3     | 0.0-0     | 0.0-0   | 0  | 0-0    | 0-0     | 2    | 0    | 0   |
| 30 | Daxton Hill        |        | 2    | 0   | 2     | 0.0-0     | 0.0-0   | 0  | 1-9    | 0-0     | 0    | 0    | 0   |
| 41 | Nikhai Hill-Green  |        | 1    | 1   | 2     | 0.0-0     | 0.0-0   | 0  | 0-0    | 0-0     | 0    | 0    | 0   |
| 96 | Julius Welschof    |        | 0    | 2   | 2     | 0.5-1     | 0.5-1   | 0  | 0-0    | 0-0     | 0    | 0    | 0   |
| 90 | Mike Morris        |        | 0    | 2   | 2     | 0.0-0     | 0.0-0   | 0  | 0-0    | 0-0     | 0    | 0    | 0   |
| 14 | Quinten Johnson    |        | 1    | 0   | 1     | 0.0-0     | 0.0-0   | 0  | 0-0    | 0-0     | 0    | 0    | 0   |
|    |                    | Totals | 38   | 40  | 78    | 7.0-44    | 12.0-67 | 3  | 1-9    | 0-0     | 3    | 0    | 4   |

## PENN ST.

| #  | Name            |        | Solo | Ast | Total | Sacks-Yds | TFL-Yds | FF | FR-Yds | Int-Yds | BrUp | Blks | QBH |
|----|-----------------|--------|------|-----|-------|-----------|---------|----|--------|---------|------|------|-----|
| 13 | Ellis Brooks    |        | 6    | 10  | 16    | 0.0-0     | 0.5-1   | 0  | 0-0    | 0-0     | 0    | 0    | 0   |
| 12 | Brandon Smith   |        | 4    | 6   | 10    | 0.0-0     | 0.0-0   | 0  | 0-0    | 0-0     | 1    | 0    | 0   |
| 40 | Jesse Luketa    |        | 3    | 4   | 7     | 0.0-0     | 0.0-0   | 0  | 0-0    | 0-0     | 0    | 0    | 0   |
| 17 | Arnold Ebiketie |        | 2    | 5   | 7     | 2.0-14    | 2.0-14  | 1  | 0-0    | 0-0     | 0    | 0    | 0   |
| 23 | Curtis Jacobs   |        | 1    | 5   | 6     | 0.0-0     | 0.0-0   | 0  | 0-0    | 0-0     | 0    | 0    | 0   |
| 16 | Ji'Ayir Brown   |        | 3    | 2   | 5     | 0.0-0     | 0.0-0   | 0  | 0-0    | 0-0     | 0    | 0    | 0   |
| 1  | Jaquan Brisker  |        | 2    | 3   | 5     | 0.0-0     | 1.0-4   | 0  | 0-0    | 0-0     | 0    | 0    | 0   |
| 54 | Derrick Tangelo |        | 0    | 4   | 4     | 0.0-0     | 0.0-0   | 0  | 1-0    | 0-0     | 1    | 0    | 0   |
| 4  | Kalen King      |        | 2    | 1   | 3     | 0.0-0     | 0.0-0   | 0  | 0-0    | 0-0     | 1    | 0    | 0   |
| 91 | Dvon Ellies     |        | 0    | 3   | 3     | 0.0-0     | 0.0-0   | 0  | 0-0    | 0-0     | 0    | 0    | 0   |
| 2  | Keaton Ellis    |        | 2    | 0   | 2     | 0.0-0     | 0.0-0   | 0  | 0-0    | 0-0     | 0    | 0    | 0   |
| 37 | Drew Hartlaub   |        | 2    | 0   | 2     | 0.0-0     | 0.0-0   | 0  | 0-0    | 0-0     | 0    | 0    | 0   |
| 99 | Coziah Izzard   |        | 1    | 1   | 2     | 0.0-0     | 0.0-0   | 0  | 0-0    | 0-0     | 0    | 0    | 0   |
| 90 | Rafael Checa    |        | 1    | 0   | 1     | 0.0-0     | 0.0-0   | 0  | 0-0    | 0-0     | 0    | 0    | 0   |
| 9  | Joey Porter Jr. |        | 1    | 0   | 1     | 0.0-0     | 0.0-0   | 0  | 0-0    | 0-0     | 0    | 0    | 0   |
| 46 | Nick Tarburton  |        | 0    | 1   | 1     | 0.0-0     | 0.0-0   | 0  | 0-0    | 0-0     | 0    | 0    | 0   |
| 3  | Johnny Dixon    |        | 0    | 1   | 1     | 0.0-0     | 0.5-0   | 0  | 0-0    | 0-0     | 0    | 0    | 0   |
| 25 | Daequan Hardy   |        | 0    | 0   | 0     | 0.0-0     | 0.0-0   | 0  | 0-0    | 0-0     | 1    | 0    | 0   |
|    |                 | Totals | 30   | 46  | 76    | 2.0-14    | 4.0-19  | 1  | 1-0    | 0-0     | 5    | 0    | 0   |





## MICHIGAN

|      |     |       | Drive | Started         |       | Drive | Ended             | Consu    | med   |
|------|-----|-------|-------|-----------------|-------|-------|-------------------|----------|-------|
| Team | Qtr | Spot  | Time  | Obtained        | Spot  | Time  | How lost          | PI - Yds | TOP   |
| UMI  | 1st | UMI25 | 09:56 | Kickoff         | UMI26 | 08:15 | Punt              | 3 - 1    | 01:41 |
| UMI  |     | UMI29 | 03:29 | Fumble          | UMI33 | 01:52 | Punt              | 3 - 4    | 01:37 |
| UMI  | 2nd | UMI10 | 13:19 | Punt            | PSU00 | 05:49 | <b>*TOUCHDOWN</b> | 15 - 90  | 07:30 |
| UMI  |     | UMI12 | 04:46 | Punt            | PSU38 | 01:35 | Downs             | 7 - 50   | 03:11 |
| UMI  |     | UMI25 | 00:31 | Kickoff         | UMI40 | 00:00 | End of half       | 3 - 15   | 00:31 |
| UMI  | 3rd | UMI25 | 15:00 | Kickoff         | PSU00 | 11:50 | <b>*TOUCHDOWN</b> | 9 - 75   | 03:10 |
| UMI  |     | UMI14 | 09:32 | Punt            | UMI14 | 08:36 | Punt              | 3 - 0    | 00:56 |
| UMI  |     | UMI25 | 06:46 | FieldGoalMissed | PSU48 | 03:13 | Punt              | 7 - 27   | 03:33 |
| UMI  | 4th | UMI01 | 14:50 | Punt            | UMI10 | 12:46 | Punt              | 3 - 9    | 02:04 |
| UMI  |     | UMI25 | 07:35 | Kickoff         | UMI16 | 06:45 | Fumble            | 39       | 00:50 |
| UMI  |     | UMI25 | 05:55 | Kickoff         | PSU00 | 03:29 | <b>*TOUCHDOWN</b> | 6 - 75   | 02:26 |
| UMI  |     | PSU33 | 02:51 | Downs           | PSU10 | 00:00 | End of half       | 8 - 23   | 02:51 |

| Michigan               | Q1    | Q2    | Q3    | Q4    | H1    | H2    | Total |
|------------------------|-------|-------|-------|-------|-------|-------|-------|
| Time of possession     | 03:18 | 11:12 | 07:39 | 08:11 | 14:30 | 15:50 | 30:20 |
| 3rd down conversions   | 0-2   | 3-5   | 1-3   | 2-5   | 3-7   | 3-8   | 6-15  |
| Average field position | UMI27 | UMI16 | UMI21 | UMI30 | UMI20 | UMI26 | UMI24 |
| 4th down conversions   | 0-0   | 1-2   | 0-0   | 0-0   | 1-2   | 0-0   | 1-2   |

## PENN ST.

|             |         |       | Drive Start | ed       |       | Dri      | Consu             | med      |       |
|-------------|---------|-------|-------------|----------|-------|----------|-------------------|----------|-------|
| Team        | Qtr     | Spot  | Time        | Obtained | Spo   | t Time   | How lost          | PI - Yds | TOP   |
| PSU         | 1st     | PSU25 | 15:00       | Kickoff  | UMI2  | 4 09:56  | *FIELD GOAL       | 14 - 51  | 05:04 |
| PSU         |         | PSU23 | 08:15       | Punt     | UMI2  | 0 03:29  | Fumble            | 14 - 57  | 04:46 |
| PSU         |         | PSU02 | 01:52       | Punt     | PSU3  | 5 13:19  | Punt              | 9 - 33   | 03:33 |
| PSU         | 2nd     | PSU25 | 05:49       | Kickoff  | PSU2  | .7 04:46 | Punt              | 3 - 2    | 01:03 |
| PSU         |         | PSU38 | 01:35       | Downs    | UMI3  | 4 00:31  | *FIELD GOAL       | 6 - 28   | 01:04 |
| PSU         | 3rd     | PSU25 | 11:50       | Kickoff  | PSU4  | 7 09:32  | Punt              | 7 - 22   | 02:18 |
| PSU         |         | PSU40 | 08:36       | Punt     | UMI2  | 5 06:46  | Missed FG         | 6 - 35   | 01:50 |
| PSU         |         | PSU20 | 03:13       | Punt     | PSU5  | 0 14:50  | Punt              | 8 - 30   | 03:23 |
| PSU         | 4th     | PSU47 | 12:46       | Punt     | UMIO  | 0 07:35  | <b>*TOUCHDOWN</b> | 15 - 53  | 05:11 |
| PSU         |         | UMI16 | 06:45       | Fumble   | UMI1  | 3 05:55  | *FIELD GOAL       | 4 - 3    | 00:50 |
| PSU         |         | PSU25 | 03:29       | Kickoff  | PSU   | 02:51    | Downs             | 4 - 8    | 00:38 |
| Penn St.    |         |       |             | Q1       | Q2    | Q3       | Q4 H1             | H2       | Total |
| Time of nos | concion |       | 4           | 1.10     | 02.10 | 07:21    | 06:40 15:20       | 14:10    | 20.40 |

| Time of possession     | 11:42 | 03:48 | 07:21 | 06:49 | 15:30 | 14:10 | 29:40 |
|------------------------|-------|-------|-------|-------|-------|-------|-------|
| 3rd down conversions   | 4-8   | 0-2   | 2-5   | 1-6   | 4-10  | 3-11  | 7-21  |
| Average field position | PSU17 | PSU32 | PSU28 | UMI48 | PSU23 | PSU40 | PSU32 |
| 4th down conversions   | 1-2   | 0-0   | 0-0   | 3-4   | 1-2   | 3-4   | 4-6   |





|      |     |       | Drive | Started         |                         | Drive | Ended             | Consu    | med   |
|------|-----|-------|-------|-----------------|-------------------------|-------|-------------------|----------|-------|
| Team | Qtr | Spot  | Time  | Obtained        | Spot                    | Time  | How lost          | PI - Yds | TOP   |
| PSU  | 1st | PSU25 | 15:00 | Kickoff         | UMI24                   | 09:56 | *FIELD GOAL       | 14 - 51  | 05:04 |
| UMI  |     | UMI25 | 09:56 | Kickoff         | UMI26                   | 08:15 | Punt              | 3 - 1    | 01:41 |
| PSU  |     | PSU23 | 08:15 | Punt            | UMI20                   | 03:29 | Fumble            | 14 - 57  | 04:46 |
| UMI  |     | UMI29 | 03:29 | Fumble          | UMI33                   | 01:52 | Punt              | 3 - 4    | 01:37 |
| PSU  |     | PSU02 | 01:52 | Punt            | PSU35                   | 13:19 | Punt              | 9 - 33   | 03:33 |
| UMI  | 2nd | UMI10 | 13:19 | Punt            | PSU00                   | 05:49 | <b>*TOUCHDOWN</b> | 15 - 90  | 07:30 |
| PSU  |     | PSU25 | 05:49 | Kickoff         | PSU27                   | 04:46 | Punt              | 3 - 2    | 01:03 |
| UMI  |     | UMI12 | 04:46 | Punt            | PSU38                   | 01:35 | Downs             | 7 - 50   | 03:11 |
| PSU  |     | PSU38 | 01:35 | Downs           | UMI34                   | 00:31 | *FIELD GOAL       | 6 - 28   | 01:04 |
| UMI  |     | UMI25 | 00:31 | Kickoff         | UMI40                   | 00:00 | End of half       | 3 - 15   | 00:31 |
| UMI  | 3rd | UMI25 | 15:00 | Kickoff         | PSU00                   | 11:50 | <b>*TOUCHDOWN</b> | 9 - 75   | 03:10 |
| PSU  |     | PSU25 | 11:50 | Kickoff         | PSU47                   | 09:32 | Punt              | 7 - 22   | 02:18 |
| UMI  |     | UMI14 | 09:32 | Punt            | UMI14                   | 08:36 | Punt              | 3 - 0    | 00:56 |
| PSU  |     | PSU40 | 08:36 | Punt            | UMI25                   | 06:46 | Missed FG         | 6 - 35   | 01:50 |
| UMI  |     | UMI25 | 06:46 | FieldGoalMissed | PSU48                   | 03:13 | Punt              | 7 - 27   | 03:33 |
| PSU  |     | PSU20 | 03:13 | Punt            | PSU50                   | 14:50 | Punt              | 8 - 30   | 03:23 |
| UMI  | 4th | UMI01 | 14:50 | Punt            | UMI10                   | 12:46 | Punt              | 3 - 9    | 02:04 |
| PSU  |     | PSU47 | 12:46 | Punt            | UMI00                   | 07:35 | <b>*TOUCHDOWN</b> | 15 - 53  | 05:11 |
| UMI  |     | UMI25 | 07:35 | Kickoff         | UMI16                   | 06:45 | Fumble            | 39       | 00:50 |
| PSU  |     | UMI16 | 06:45 | Fumble          | UMI13                   | 05:55 | *FIELD GOAL       | 4 - 3    | 00:50 |
| UMI  |     | UMI25 | 05:55 | Kickoff         | PSU00 03:29 *TOUCHDOWN  |       | 6 - 75            | 02:26    |       |
| PSU  |     | PSU25 | 03:29 | Kickoff         | PSU33 02:51 Downs       |       | 4 - 8             | 00:38    |       |
| UMI  |     | PSU33 | 02:51 | Downs           | PSU10 00:00 End of half |       | End of half       | 8 - 23   | 02:51 |
|      |     |       |       |                 |                         |       |                   |          |       |





### MICHIGAN

| Pos  | ##  | OFFENSE   | Pos  | ##  | OFFENSE  |
|--|---|---|--|---|--|
| WR   | 6   | Johnson, Cornelius  | WR   | 3   | Washington, Parker   |
| QB   | 12  | McNamara, Cade  | WR   | 5   | Dotson, Jahan  |
| WR   | 14  | Wilson, Roman   | RB   | 10  | Lovett, John   |
| RB   | 25  | Haskins, Hassan   | WR   | 13  | Lambert-Smith, KeAndre   |
| OL   | 65  | Zinter, Zak   | QB   | 14  | Clifford, Sean   |
| OL   | 68  | Vastardis, Andrew   | OL   | 53  | Walker, Rasheed  |
| OL   | 71  | Stueber, Andrew   | OL   | 68  | Wilson, Eric   |
| OL   | 76  | Hayes, Ryan   | OL   | 70  | Scruggs, Juice   |
| OL   | 77  | Keegan, Trevor  | OL   | 73  | Miranda, Mike  |
| TE   | 83  | All, Erick  | OL   | 79  | Wallace, Caedan  |
| TE   | 86  | Schoonmaker, Luke   | TE   | 86  | Strange, Brenton   |
|  |   |   |  |   |  |
| Pos  | ##  | DEFENSE   | Pos  | ##  | DEFENSE  |
| Pos<br>DB                                    | <b>##</b><br>2                            | <b>DEFENSE</b><br>Hawkins, Brad   | Pos<br>S                                   | ##<br>1                                   | <b>DEFENSE</b><br>Brisker, Jaquan  |
|  |   |   |  |   |  |
| DB   | 2   | Hawkins, Brad   | S  | 1   | Brisker, Jaquan  |
| DB<br>DB                                     | 2<br>4                                    | Hawkins, Brad<br>Gray, Vincent  | S<br>CB                                    | 1<br>5                                    | Brisker, Jaquan<br>Castro-Fields, Tariq  |
| DB<br>DB<br>DB                               | 2<br>4<br>5                               | Hawkins, Brad<br>Gray, Vincent<br>Turner, DJ  | S<br>CB<br>CB                              | 1<br>5<br>9                               | Brisker, Jaquan<br>Castro-Fields, Tariq<br>Porter Jr., Joey  |
| DB<br>DB<br>DB<br>LB                         | 2<br>4<br>5<br>12                         | Hawkins, Brad<br>Gray, Vincent<br>Turner, DJ<br>Ross, Josh  | S<br>CB<br>CB<br>LB                        | 1<br>5<br>9<br>12                         | Brisker, Jaquan<br>Castro-Fields, Tariq<br>Porter Jr., Joey<br>Smith, Brandon  |
| DB<br>DB<br>DB<br>LB<br>DL                   | 2<br>4<br>5<br>12<br>15                   | Hawkins, Brad<br>Gray, Vincent<br>Turner, DJ<br>Ross, Josh<br>Hinton, Christopher   | S<br>CB<br>CB<br>LB<br>LB                  | 1<br>5<br>9<br>12<br>13                   | Brisker, Jaquan<br>Castro-Fields, Tariq<br>Porter Jr., Joey<br>Smith, Brandon<br>Brooks, Ellis   |
| DB<br>DB<br>DB<br>LB<br>DL<br>DB             | 2<br>4<br>5<br>12<br>15<br>19             | Hawkins, Brad<br>Gray, Vincent<br>Turner, DJ<br>Ross, Josh<br>Hinton, Christopher<br>Moore, Rod                                   | S<br>CB<br>CB<br>LB<br>LB<br>S             | 1<br>5<br>9<br>12<br>13<br>16             | Brisker, Jaquan<br>Castro-Fields, Tariq<br>Porter Jr., Joey<br>Smith, Brandon<br>Brooks, Ellis<br>Brown, Ji'Ayir                                       |
| DB<br>DB<br>DB<br>LB<br>DL<br>DB<br>LB       | 2<br>4<br>5<br>12<br>15<br>19<br>25       | Hawkins, Brad<br>Gray, Vincent<br>Turner, DJ<br>Ross, Josh<br>Hinton, Christopher<br>Moore, Rod<br>Colson, Junior                 | S<br>CB<br>CB<br>LB<br>LB<br>S<br>DE       | 1<br>5<br>9<br>12<br>13<br>16<br>17       | Brisker, Jaquan<br>Castro-Fields, Tariq<br>Porter Jr., Joey<br>Smith, Brandon<br>Brooks, Ellis<br>Brown, Ji'Ayir<br>Ebiketie, Arnold                   |
| DB<br>DB<br>DB<br>LB<br>DL<br>DB<br>LB<br>DB | 2<br>4<br>5<br>12<br>15<br>19<br>25<br>30 | Hawkins, Brad<br>Gray, Vincent<br>Turner, DJ<br>Ross, Josh<br>Hinton, Christopher<br>Moore, Rod<br>Colson, Junior<br>Hill, Daxton | S<br>CB<br>CB<br>LB<br>LB<br>S<br>DE<br>LB | 1<br>5<br>9<br>12<br>13<br>16<br>17<br>23 | Brisker, Jaquan<br>Castro-Fields, Tariq<br>Porter Jr., Joey<br>Smith, Brandon<br>Brooks, Ellis<br>Brown, Ji'Ayir<br>Ebiketie, Arnold<br>Jacobs, Curtis |

PENN ST.

#### Michigan

1-Anthony, Andrel, 3-Henning, A.J., 5-Sainristil, Mike, 6-Moten, R.J., 7-Paige, Makari, 7-Edwards, Donovan, 10-Solomon, Anthony, 13-Moody, Jake, 14-Johnson, Quinten, 18-Harris, Keshaun, 20-Mullings, Kalel, 23-Barrett, Michael, 24-Hughes, Danny, 31-Morant, Jordan, 32-Harrell, Jaylen, 33-Green, German, 35-Kolesar, Caden, 41-Hill-Green, Nikhai, 49-Wagner, William, 53-Jones, Trente, 66-Filiaga, Chuck, 85-Baldwin, Daylen, 89-Selzer, Carter, 90-Morris, Mike, 91-Upshaw, Taylor, 91-Robbins, Brad, 94-Jenkins, Kris, 95-Jeter, Donovan, 96-Welschof, Julius

#### Penn St.

2-Ellis, Keaton, 3-Dixon, Johnny, 4-King, Kalen, 6-Wheatley, Zakee, 6-Sullivan-Brown, Cam, 7-Reed, Jaylen, 8-Wilson, Marquis, 11-George, Daniel, 14-Lytton, A.J., 21-Cain, Noah, 24-Lee, Keyvone, 25-Hardy, Daequan, 28-Ford, Devyn, 29-Costantini, Sebastian, 36-Fisher, Zuriah, 37-Hartlaub, Drew, 43-Elsdon, Tyler, 44-Warren, Tyler, 45-Katshir, Charlie, 46-Tarburton, Nick, 50-Chizmar, Max, 55-Whigan, Anthony, 66-Dawkins, Nick, 72-Effner, Bryce, 75-Holmes, Des, 80-Meiga, Malick, 83-Weller, Justin, 84-Johnson, Theo, 90-Checa, Rafael, 91-Stoll, Chris, 91-Ellies, Dvon, 92-Vilbert, Smith, 98-Stout, Jordan



# 1st Quarter

| 1st Quarter   |      |
|---|------|
| Michigan wins toss and defers; PSU will receive; UMI will defend North end-zone.  |      |
| #13 J.Moody kickoff 65 yards to the PSU00, Touchback.<br>Penn St. drive starts at 15:00   |      |
| 1-10 PSU25 #14 S.Clifford pass incomplete to #13 K.Lambert-Smith broken up by #5 D.Turner.  |      |
| 2-10 PSU25 #14 S.Clifford pass incomplete QB hurried by #97 A.Hutchinson PENALTY PSU Intentional Grounding (#14 S.Clifford).  |      |
| 3-17 PSU18 #14 S.Clifford pass complete to #3 P.Washington for 24 yards to the PSU42 (#19 R.Moore), 1ST DOWN.   | P1   |
| 1-10 PSU42 #14 S.Clifford sacked for loss of 9 yards to the PSU33 (#55 D.Ojabo).  |      |
| 2-19 PSU33 #14 S.Clifford rush for 11 yards gain to the PSU44, out of bounds.<br>3-8 PSU44 #14 S.Clifford rush for 13 yards gain to the UMI43 (#2 B.Hawkins), 1ST DOWN.   | R2   |
| 1-10 UMI43 #14 S.Clifford pass complete to #5 J.Dotson for 4 yards to the UMI39 (#30 D.Hill).   | 112  |
| 2-6 UMI39 #10 J.Lovett rush for 0 yards to the UMI39 (#97 A.Hutchinson; #96 J.Welschof).  |      |
| 3-6 UMI39 #14 S.Clifford pass incomplete to #5 J.Dotson.  |      |
| (11:53) Timeout by UMI.<br>4-6 UMI39 #98 J.Stout pass complete to #23 C.Jacobs for 18 yards to the UMI21 (#14 Q.Johnson), 1ST DOWN.   | P3   |
| 1-10 UMI21 #14 S.Clifford pass complete to #13 K.Lambert-Smith for 0 yards to the UMI21 (#4 V.Gray), out of bounds.   | 10   |
| 2-10 UMI21 #14 S.Clifford rush for 6 yards gain to the UMI15 (#12 J.Ross), out of bounds.   |      |
| 3-4 UMI15 #14 S.Clifford sacked for loss of 9 yards to the UMI24 (#97 A.Hutchinson, #25 J.Colson).  |      |
| 4-13 UMI24 #98 J.Stout field goal attempt from 42 yards GOOD, clock 09:56.<br>Michigan 0, Penn St. 3.   |      |
| 14 plays, 51 yards, 05:04   |      |
| #98 J.Stout kickoff 65 yards to the UMI00, Touchback.   |      |
| Michigan drive starts at 09:56  |      |
| 1-10 UMI25 PENALTY UMI False Start (#71 A.Stueber) 5 yards from UMI25 to UMI20. NO PLAY.  |      |
| 1-15 UMI20 #25 H.Haskins rush for 4 yards gain to the UMI24 (#1 J.Brisker; #40 J.Luketa).<br>2-11 UMI24 #12 C.McNamara pass complete to #86 L.Schoonmaker for 2 yards to the UMI26 (#13 E.Brooks).  |      |
| 3-9 UMI26 #12 C.McNamara pass incomplete to #14 R.Wilson broken up by .   |      |
| 4-9 UMI26 #91 B.Robbins punt 60 yards to the PSU14 #5 J.Dotson return 9 yards to the PSU23, out of bounds.  |      |
| 3 plays, 1 yards, 01:41<br>Penn St. drive starts at 08:15   |      |
| 1-10 PSU23 #24 K.Lee rush for 2 yards gain to the PSU25 (#2 B.Hawkins; #55 D.Ojabo).  |      |
| 2-8 PSU25 #14 S.Clifford pass complete to #3 P.Washington for 4 yards to the PSU29 (#12 J.Ross; #19 R.Moore).   |      |
| 3-4 PSU29 #14 S.Clifford rush for 5 yards gain to the PSU34, End Of Play, 1ST DOWN.   | R4   |
| 1-10 PSU34 #24 K.Lee rush for 4 yards gain to the PSU38 (#25 J.Colson).   |      |
| 2-6 PSU38 #24 K.Lee rush for 5 yards gain to the PSU43 (#25 J.Colson; #58 M.Smith).   | R5   |
| 3-1 PSU43 #24 K.Lee rush for 3 yards gain to the PSU46 (#25 J.Colson), 1ST DOWN. 1-10 PSU46 #14 S.Clifford pass complete to #10 J.Lovett for 4 yards to the PSU50 (#12 J.Ross), out of bounds.  | пJ   |
| 2-6 UMI50 #14 S.Clifford pass complete to #84 T.Johnson for 19 yards to the UMI31 (#2 B.Hawkins; #19 R.Moore), 1ST DOWN.  | P6   |
| 1-10 UMI31 #10 J.Lovett rush for 3 yards gain to the UMI28 (#95 D.Jeter).   |      |
| 2-7 UMI28 #14 S.Clifford rush for 18 yards gain to the UMI10, End Of Play, 1ST DOWN.  | R7   |
| 1-G UMI10 #14 S.Clifford rush for 1 yard gain to the UMI09 (#15 C.Hinton).<br>2-G UMI09 #14 S.Clifford pass incomplete to #5 J.Dotson QB hurried by #58 M.Smith.  |      |
| 3-G UMI09 #14 S.Clifford pass complete to #84 T.Johnson for 7 yards to the UMI02, out of bounds.  |      |
| 4-G UMI02 #98 J.Stout rush for 18 yards loss to the UMI20 fumbled by #98 J.Stout at UMI14 forced by #4 V.Gray recovered by UMI  |      |
| #30 D.Hill at UMI20 #30 D.Hill return 9 yards to the UMI29 (#90 R.Checa).   |      |
| 14 plays, 57 yards, 04:46<br>Michigan drive starts at 03:29   |      |
| 1-10 UMI29 #25 H.Haskins rush for 4 yards gain to the UMI33 (#13 E.Brooks; #54 D.Tangelo).  |      |
| 2-6 UMI33 PENALTY UMI False Start (#65 Z.Zinter) 5 yards from UMI33 to UMI28. NO PLAY.  |      |
| 2-11 UMI28 #12 C.McNamara pass complete to #83 E.All for 5 yards to the UMI33 (#23 C.Jacobs; #12 B.Smith).  |      |
| 3-6 UMI33 #12 C.McNamara pass incomplete to #5 M.Sainristil broken up by #25 D.Hardy.   |      |
| 4-6 UMI33 #91 B.Robbins punt 65 yards to the PSU02.<br>3 plays, 4 yards, 01:37  |      |
| Penn St. drive starts at 01:52  |      |
| 1-10 PSU02 #14 S.Clifford pass incomplete to #5 J.Dotson.   |      |
| 2-10 PSU02 #14 S.Clifford pass complete to #5 J.Dotson for 12 yards to the PSU14 (#25 J.Colson; #2 B.Hawkins), 1ST DOWN.  | P8   |
| 1-10 PSU14 #24 K.Lee rush for 2 yards loss to the PSU12 (#23 M.Barrett).<br>2-12 PSU12 #14 S.Clifford pass complete to #5 J.Dotson for 13 yards to the PSU25 (#25 J.Colson), 1ST DOWN.  | P9   |
| 1-10 PSU25 #10 J.Lovett rush for 4 yards gain to the PSU29 (#95 D.Jeter; #12 J.Ross).   | 10   |
| 2-6 PSU29 #10 J.Lovett rush for 10 yards gain to the PSU39 (#4 V.Gray), 1ST DOWN.   | R10  |
|   |      |
| Time 1st Downs Conversions<br>Summary Score Poss R P X T 3rd 4td Rushing Passing Penal  | ties |
| Michigan         0         033         1         1         X         1         ord         4/d         fragming         fragming |      |
| Penn St. 3 11:42 5 5 0 10 4-7 1-2 19-40 10-14-0-105 1-0   |      |
|   |      |





| FIRST QUARTER          |         |         |         |       |       |     |      |   |                   | UMI    |            |       |     | PS    | J          |       |
|------------------------|---------|---------|---------|-------|-------|-----|------|---|-------------------|--------|------------|-------|-----|-------|------------|-------|
| Score                  |         |         |         |       |       |     |      |   |                   | 0      |            |       |     | 3     |            |       |
| FIRST DOWNS            |         |         |         |       |       |     |      |   |                   | 0      |            |       |     | 10    |            |       |
| RUSHES-YARDS (NE       | T)      |         |         |       |       |     |      |   |                   | 2-8    |            |       |     | 19-4  | +O         |       |
| PASSING YDS (NET)      | )       |         |         |       |       |     |      |   |                   | 7      |            |       |     | 105   | 5          |       |
| Passes Cmp-Att-Int     |         |         |         |       |       |     |      |   |                   | 2-4-0  |            |       |     | 10-14 | <b>1-0</b> |       |
| TOTAL OFFENSE PL       | AYS-YAF | RDS     |         |       |       |     |      |   |                   | 6-15   |            |       |     | 33-1- | 45         |       |
| Fumble Returns-Yards   | 6       |         |         |       |       |     |      |   |                   | 1-9    |            |       |     | 0-0   | )          |       |
| Punt Returns-Yards     |         |         |         |       |       |     |      |   |                   | 0-0    |            |       |     | 1-9   | ,          |       |
| Kickoff Returns-Yards  | ;       |         |         |       |       |     |      |   |                   | 0-0    |            |       |     | 0-0   | )          |       |
| Interception Returns-Y | ards    |         |         |       |       |     |      |   |                   | 0-0    |            |       |     | 0-0   | )          |       |
| Punts (Number-Avg)     |         |         |         |       |       |     |      |   |                   | 2-62.5 |            |       |     | 0-0.  | 0          |       |
| Fumbles-Lost           |         |         |         |       |       |     |      |   |                   | 0-0    |            |       |     | 1-1   |            |       |
| Penalties-Yards        |         |         |         |       |       |     |      |   |                   | 2-10   |            |       |     | 1-0   | )          |       |
| Possession Time        |         |         |         |       |       |     |      |   |                   | 03:18  |            |       |     | 11:4  | 2          |       |
| Third-Down Conversio   | ns      |         |         |       |       |     |      |   |                   | 0 of 2 |            |       |     | 4 of  | 7          |       |
| Fourth-Down Conversi   | ions    |         |         |       |       |     |      |   |                   | 0 of 0 |            |       |     | 1 of  | 2          |       |
| Red-Zone Scores-Cha    | inces   |         |         |       |       |     |      |   |                   | 0-0    |            |       |     | 1-2   | 2          |       |
|                        | Ν       | ЛСНІ    | GAN     |       |       |     |      |   |                   |        | PENI       | N ST. |     |       |            |       |
| Rushing                | No.     | Gain    | Loss    | Net   | TD    | Lg  | Avg  |   | Rushing           | No.    | Gain       | Loss  | Net | TD    | Lg         | Avg   |
| Hassan Haskins         | 2       | 8       | 0       | 8     | 0     | 4   | 4.0  |   | Sean Clifford     | 9      | 54         | 25    | 29  | 0     | 18         | 3.2   |
|                        |         |         |         |       |       |     |      |   | John Lovett       | 4      | 17         | 0     | 17  | 0     | 10         | 4.2   |
|                        |         |         |         |       |       |     |      |   | Keyvone Lee       | 5      | 14         | 2     | 12  | 0     | 5          | 2.4   |
|                        |         |         |         |       |       |     |      |   | Jordan Stout      | 1      | 0          | 18    | -18 | 0     | 0          | -18.0 |
| Passing                | C-A-I   | Y       | ′ds T   | D     | Long  |     | Sack |   | Passing           | C-A    | <b>\-I</b> | Yds   | TD  | Lor   | ıg         | Sack  |
| Cade McNamara          | 2-4-0   |         | 7 (     | )     | 5     |     | 0    | - | Sean Clifford     | 9-13   | 3-0        | 87    | 0   | 24    | ł          | 3     |
|                        |         |         |         |       |       |     |      |   | Jordan Stout      | 1-1    | -0         | 18    | 0   | 18    | 3          | 0     |
| Receiving              | TAR     | No.     | Yards   | YA    | ст    | D   | Long |   | Receiving         | TAR    | No.        | Yards | ; Y | AC    | TD         | Long  |
| Erick All              | 1       | 1       | 5       | 2     |       | 0   | 5    | - | Jahan Dotson      | 6      | 3          | 29    | :   | 24    | 0          | 13    |
| Luke Schoonmaker       | 1       | 1       | 2       | 2     |       | 0   | 2    |   | Parker Washington | 2      | 2          | 28    | :   | 21    | 0          | 24    |
| Roman Wilson           | 1       | 0       | 0       | 0     |       | 0   | 0    |   | Theo Johnson      | 2      | 2          | 26    |     | 9     | 0          | 19    |
| Mike Sainristil        | 1       | 0       | 0       | 0     |       | 0   | 0    |   | Curtis Jacobs     | 1      | 1          | 18    |     | 6     | 0          | 18    |
| Punting                | No.     | Yds     | Avg     | Lon   | g l   | n20 | тв   |   | Punting           | No.    | Yds        | Avg   | Lo  | ng    | In20       | тв    |
| Brad Robbins           | 2       | 125     | 62.5    | 65    |       | 1   | 0    |   |                   |        |            |       |     |       |            |       |
| Punt Returns           | No.     |         | Yards   | Т     | ٢D    | L   | .ong |   | Punt Returns      | No.    |            | Yards |     | TD    | L          | ong   |
|                        |         |         |         |       |       |     |      | - | Jahan Dotson      | 1      |            | 9     |     | 0     |            | 9     |
| Kick Returns           | No.     |         | Yards   | Т     | ٢D    | L   | .ong |   | Kick Returns      | No     |            | Yards |     | TD    | L          | ong   |
| Tackles                | UA-A    | 4       | Total   | S     | Sacks |     | TFL  |   | Tackles           | UA     | -A         | Total |     | Sacks |            | TFL   |
| Junior Colson          | 3-3     |         | 6       |       | 0.5   |     | 0.5  | - | Ellis Brooks      | 1-     | 1          | 2     |     | 0.0   |            | 0.0   |
| Brad Hawkins           | 1-3     |         | 4       |       | 0.0   |     | 0.0  |   | Brandon Smith     | 0-     | 1          | 1     |     | 0.0   |            | 0.0   |
| Josh Ross              | 2-2     |         | 4       |       | 0.0   |     | 0.0  |   | Curtis Jacobs     | 0-     | 1          | 1     |     | 0.0   |            | 0.0   |
| Aidan Hutchinson       | 1-2     |         | 3       |       | 1.5   |     | 1.5  |   | Derrick Tangelo   | 0-     | 1          | 1     |     | 0.0   |            | 0.0   |
| Qtr Time Scoring       | Play    |         |         |       |       |     |      |   |                   |        |            |       |     |       |            | V-H   |
| 1ct 00:56 PSU #0       | -       | 10 vd 5 | 0 14 51 | 05:04 |       |     |      |   |                   |        |            |       |     |       |            | 0.2   |

1st 09:56 PSU - #98 J.Stout 42 yd FG, 14-51, 05:04

0-3





|               |                |   |                          |                        |                          |                     | 2nd Q                      | uarter                            |                          |                                     |                       |             |          |
|---------------|----------------|---|--------------------------|------------------------|--------------------------|---------------------|----------------------------|-----------------------------------|--------------------------|-------------------------------------|-----------------------|-------------|----------|
| 1-10          | PSU39          | #14 S.Clifford                                    | pass con                 | nplete to              | #84 T.Jo                 | hnson f             | for 1 yard                 |                                   | PSU38 (#12               | 2 J.Ross).                          |                       |             |          |
| 2-11<br>3-11  | PSU38<br>PSU38 | #14 S.Clifford<br>#14 S.Clifford<br>C.Wallace at  | l sacked fo              | or loss of             | 3 yards t                | ashingt<br>to the P | ton.<br>'SU35 (#9          | 7 A.Hutchi                        | nson), fumb              | le by #14 S.Cliffo                  | ord recovered by      | PSU #79     |          |
| 4-14          | PSU35          | #98 J.Stout p                                     |                          |                        |                          | _                   |                            |                                   | _                        |                                     |                       |             |          |
| Mich          | iaan dri       | ve starts at 13                                   | 2.10                     |                        |                          | 9                   | olays, 33                  | yards, 03:3                       | 3                        |                                     |                       |             |          |
| 1-10<br>2-9   | ŬMI10<br>UMI11 | #25 H.Haskin                                      | is rush for<br>nara pass | complete               | e to #6 C                | .Johnso             | on for 22                  | vards to the                      | e UMI33 (#2              | K.Ellis), out of b                  | ounds, 1ST DOV        | VN.         | P1       |
| 2-7<br>3-13   | UMI36<br>UMI30 | #12 C.McNar<br>#12 C.McNar                        | nara sack<br>nara pass   | ed for los<br>complete | s of 6 ya<br>e to #25 l  | rds to t<br>H.Haski | he UMI30<br>ins for 15     | (#17 A.Eb<br>yards to th          | iketie).                 | <sup>,,.</sup><br>4 K.King), 1ST D  | OWN.                  |             | P2       |
| 2-9           | UMI46          | #7 D.Edwards<br>#7 D.Edwards<br>#12 C.McNar       | s rush for               | 1 yard ga              | ain to the               | UMI47               | , End Of F                 | Play.                             | Offside (#99             | C.Izzard) 5 yard                    | ls from UMI47 to      | PSU48.      |          |
| 3-3           |                | NO PLAY.  |                          | -                      |                          |                     | -                          |                                   | ,                        | , <b>,</b>                          |                       |             |          |
| 4-2           | PSU47          | #25 H.Haskin<br>#25 H.Haskin<br>#12 C.McNar       | is rush for              | 2 yards (              | gain to th               | e PSU4              | 45 (#4 K.k                 | (ing; #46 N                       |                          | 1ST DOWN.                           |                       |             | R3       |
| 2-10<br>1-10  | PSU45<br>PSU32 | #12 C.McNar<br>#12 C.McNar                        | nara pass<br>nara pass   | complete               | e to #1 A<br>e to #25 I  | Anthor<br>I.Haski   | ny for 13 y<br>ins for 7 y | ards to the<br>ards to the        | PSU32, En<br>PSU25 (#1   | d Of Play, 1ST D<br>3 E.Brooks; #17 |                       |             | P4       |
| 2-3<br>3-1    | PSU25<br>PSU23 | #25 H.Haskin<br>#25 H.Haskin                      | is rush for              | 2 yards (              | gain to th<br>gain to th | e PSU2<br>e PSU2    | 23 (#40 J.<br>21 (#40 J.   | Luketa; #9<br>Luketa), 19         | 1 D.Ellies).<br>ST DOWN. |                                     |                       |             | R5       |
| 1-10          |                | (05:54) Time<br>#12 C.McNar<br>#13 J.Moody        | nara pass                | complete               | e to #14 I               | R.Wilso             | n for 21 y                 | ards to the                       | PSU00 TO                 | UCHDOWN, cloc                       | k 05:49, 1ST DO       | WN.         | P6       |
|               |                |   |                          | 1                      |                          |                     |                            | Penn St.                          |                          |                                     |                       |             |          |
|               |                | #13 J.Moody                                       | kickoff 65               | vards to               | the PSI I                |                     |                            | yards, 07:                        | 30                       |                                     |                       |             |          |
| Penn          | St. driv       | ve starts at 05                                   |                          | yarus to               |                          | 00, 100             |                            |                                   |                          |                                     |                       |             |          |
|               |                | #14 S.Clifford                                    |                          |                        |                          |                     |                            |                                   | 1.Smith.                 |                                     |                       |             |          |
|               |                | #24 K.Lee rus<br>#14 S.Clifford                   |                          |                        |                          |                     | 58 M.Sm                    | itn).                             |                          |                                     |                       |             |          |
| 4-8           | PSU27          | #98 J.Stout p                                     | unt 58 yar               | rds to the             | UMI15 #                  | 3 A.He              |                            | urn for 3 ya<br><i>ards, 01:0</i> |                          | he UMI12 (#37 [                     | D.Hartlaub).          |             |          |
|               |                | ve starts at 04                                   |                          | o o vo vo lo tu        | a ta #05 l               | Llask               | ing for 0 u                | auda ta tha                       |                          |                                     |                       |             |          |
|               |                | #12 C.McNar<br>#25 H.Haskin                       |                          |                        |                          |                     |                            |                                   |                          | 9 G.122ard).                        |                       |             | R7       |
| 1-10          | UMI24          | #25 H.Haskin                                      | is rush for<br>nara pass | 16 yards<br>incomple   | gain to t<br>ete to #1   | he UMI              | 140 (#12 E                 | 3.Smith; #2                       | 3 C.Jacobs)              |                                     | cobs) 14 yards fro    | om UMI40    | R8<br>X9 |
|               |                | #3 A.Henning<br>#12 C.McNar                       | rush for 4<br>nara pass  | 4 yards lo<br>incomple | oss to the               |                     |                            |                                   | K.King.                  |                                     |                       |             |          |
| 3-14          | PSU50          | (02:19) Time<br>#12 C.McNar                       | nara pass                | complete               | e to #25                 | H.Haski             | ins for 12                 | yards to th                       | e PSU38 (#               | 16 J.Brown).                        |                       |             |          |
| 4-2           | F3030          | #25 H.Haskin                                      | IS FUSH IOF              | U yarus i              | to the PS                |                     |                            | vards, 03:1                       |                          |                                     |                       |             |          |
|               |                | e starts at 01                                    |                          |                        |                          |                     |                            |                                   | 0.104                    | ( )                                 |                       |             |          |
|               |                | #14 S.Clifford                                    |                          |                        |                          |                     |                            |                                   |                          |                                     | .Moore), 1ST DO       | WN          | P11      |
|               |                | #14 S.Clifford                                    |                          |                        |                          |                     | 11 IOI ++ y                |                                   |                          |                                     |                       |             |          |
| 2-10          | UMI25          | #14 S.Clifford                                    | l pass inco              | omplete to             | o #5 J.Do                | otson Q             | B hurried                  | by #55 D.0                        | Djabo.                   |                                     |                       |             |          |
| 3-10          | UMI25          | #14 S.Clifford<br>S.Clifford at L<br>(00:37) Time | JMI34, En                | d Of Play              |                          | o the L             | JMI34 (#5                  | 5 D.Ojabo)                        | , fumble by              | #14 S.Clifford re                   | covered by PSU        | #14         |          |
| 4-19          | UMI34          | #98 J.Stout fi                                    | eld goal at              | ttempt fro             | om 52 ya                 | rds GO              | OD, clock                  | 00:31.                            |                          |                                     |                       |             |          |
|               |                |   |                          |                        |                          | Mi                  | chigan 7                   | Penn St.                          |                          |                                     |                       |             |          |
|               |                | #98 J.Stout k                                     | ickoff 65 v              | arde to th             |                          |                     |                            | yards, 01:0                       | 14                       |                                     |                       |             |          |
| Mich          | igan dri       | ve starts at 00                                   |                          |                        |                          | , 1000              |                            |                                   |                          |                                     |                       |             |          |
| 1-10          | ŪMI25          | #25 H.Haskin                                      | is rush for              |                        |                          |                     |                            |                                   |                          |                                     |                       |             |          |
| 2-7           |                | #12 C.McNar                                       |                          |                        |                          |                     |                            |                                   | HIG   Drown              |                                     |                       |             | D10      |
| 3-7           |                | #20 n.naskin                                      | 13 10511 101             | r∠ yarus               | yanı iu i                | 3 j                 | olays, 15                  | yards, 00:3                       | 10 J.DIUWI<br>1          | ), 1ST DOWN.                        |                       |             | R10      |
| _             |                |   | Time                     |                        | 1st Do                   |                     | _                          |                                   | rsions                   |                                     | _                     | _           |          |
| Sum           |                | Score   | Poss                     | <u>R</u>               | P                        | <u>X</u>            | T 10                       | 3rd                               | 4td                      | Rushing                             | Passing               | Penaltie    | es       |
| Michi<br>Penn |                | 7   | 11:12<br>03:48           | 5<br>0                 | 4<br>1                   | 1<br>0              | 10<br>1                    | 3-5<br>0-3                        | 1-2<br>0-0               | 15-38<br>310                        | 7-10-0-98<br>3-8-0-36 | 0-0<br>2-19 |          |
| 1 6111        | 0.             | 3   | 00.40                    | U                      | 1                        | 0                   | 1                          | 0-0                               | 0-0                      | 010                                 | 0.0-0-00              | 2-19        |          |



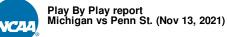


7-3

| SECOND QUARTER        |         |      |       |      |       |      |      |                   | UMI    |      |       |     | PSL   | J    |      |
|-----------------------|---------|------|-------|------|-------|------|------|-------------------|--------|------|-------|-----|-------|------|------|
| Score                 |         |      |       |      |       |      |      |                   | 7      |      |       |     | 3     |      |      |
| FIRST DOWNS           |         |      |       |      |       |      |      |                   | 10     |      |       |     | 1     |      |      |
| RUSHES-YARDS (NE      | T)      |      |       |      |       |      |      |                   | 15-38  |      |       |     | 310   | C    |      |
| PASSING YDS (NET)     | )       |      |       |      |       |      |      |                   | 98     |      |       |     | 36    |      |      |
| Passes Cmp-Att-Int    |         |      |       |      |       |      |      | -                 | 7-10-0 |      |       |     | 3-8-0 | D    |      |
| TOTAL OFFENSE PL      | AYS-YAF | RDS  |       |      |       |      |      | 2                 | 25-136 |      |       |     | 11-2  | 6    |      |
| Fumble Returns-Yards  | 3       |      |       |      |       |      |      |                   | 0-0    |      |       |     | 0-0   |      |      |
| Punt Returns-Yards    |         |      |       |      |       |      |      |                   | 13     |      |       |     | 0-0   |      |      |
| Kickoff Returns-Yards | ;       |      |       |      |       |      |      |                   | 0-0    |      |       |     | 0-0   |      |      |
| Interception Returns- | ards    |      |       |      |       |      |      |                   | 0-0    |      |       |     | 0-0   |      |      |
| Punts (Number-Avg)    |         |      |       |      |       |      |      |                   | 0-0.0  |      |       |     | 2-56. | 5    |      |
| Fumbles-Lost          |         |      |       |      |       |      |      |                   | 0-0    |      |       |     | 2-0   |      |      |
| Penalties-Yards       |         |      |       |      |       |      |      |                   | 0-0    |      |       |     | 2-19  | )    |      |
| Possession Time       |         |      |       |      |       |      |      |                   | 11:12  |      |       |     | 03:4  | 8    |      |
| Third-Down Conversion | ns      |      |       |      |       |      |      | :                 | 3 of 5 |      |       |     | 0 of  | 3    |      |
| Fourth-Down Convers   | ions    |      |       |      |       |      |      |                   | 1 of 2 |      |       |     | 0 of  | 0    |      |
| Red-Zone Scores-Cha   | inces   |      |       |      |       |      |      |                   | 0-0    |      |       |     | 0-0   |      |      |
|                       | n       | ЛСН  | GAN   |      |       |      |      |                   |        | PENN | I ST. |     |       |      |      |
| Rushing               | No.     | Gain | Loss  | Net  | TD    | Lg   | Avg  | Rushing           | No.    | Gain | Loss  | Net | TD    | Lg   | Avç  |
| Hassan Haskins        | 11      | 46   | 0     | 46   | 0     | 16   | 4.2  | Keyvone Lee       | 1      | 2    | 0     | 2   | 0     | 2    | 2.0  |
| Donovan Edwards       | 2       | 2    | 0     | 2    | 0     | 1    | 1.0  | Caedan Wallace    | 0      | 0    | 0     | 0   | 0     | 0    | 0.0  |
| A.J. Henning          | 1       | 0    | 4     | -4   | 0     | 0    | -4.0 | Sean Clifford     | 2      | 0    | 12    | -12 | 0     | 0    | -6.0 |
| Cade McNamara         | 1       | 0    | 6     | -6   | 0     | 0    | -6.0 |                   |        |      |       |     |       |      |      |
| Passing               | C-A-    |      | Yds   | TD   | Long  | g    | Sack | Passing           | C-A-I  | Y    | ′ds 1 | D   | Long  | g    | Sack |
| Cade McNamara         | 7-10-   | 0    | 98    | 1    | 22    |      | 1    | Sean Clifford     | 3-8-0  | :    | 36    | 0   | 44    |      | 2    |
| Receiving             | TAR     | No.  | Yards | s YA | AC 1  | TD   | Long | Receiving         | TAR    | No.  | Yards | Y   | AC    | TD   | Long |
| Hassan Haskins        | 4       | 4    | 42    | 4    | 1     | 0    | 15   | Parker Washington | 2      | 1    | 44    | 2   | 7     | 0    | 44   |
| Cornelius Johnson     | 2       | 1    | 22    | 1    | 8     | 0    | 22   | Theo Johnson      | 1      | 1    | -1    | (   | )     | 0    | 0    |
| Roman Wilson          | 2       | 1    | 21    | (    | )     | 1    | 21   | Jahan Dotson      | 2      | 1    | -7    |     | 4     | 0    | 0    |
| Andrel Anthony        | 1       | 1    | 13    | 2    | 2     | 0    | 13   | Brenton Strange   | 1      | 0    | 0     | (   | )     | 0    | 0    |
| Punting               | No.     | Yds  | Avg   | Lor  | ng    | In20 | тв   | Punting           | No.    | Yds  | Avg   | Loi | ng    | In20 | ТВ   |
|                       |         |      |       |      |       |      |      | Jordan Stout      | 2      | 113  | 56.5  | 58  | 3     | 2    | 0    |
| Punt Returns          | No.     |      | Yards |      | TD    | L    | .ong | Punt Returns      | No.    |      | Yards |     | TD    | L    | ong  |
| A.J. Henning          | 1       |      | -3    |      | 0     |      | 0    |                   |        |      |       |     |       |      |      |
| Kick Returns          | No.     |      | Yards |      | TD    | L    | .ong | Kick Returns      | No.    |      | Yards |     | TD    | L    | ong  |
| Tackles               | UA-A    | 4    | Total | :    | Sacks |      | TFL  | Tackles           | UA-A   | 4    | Total | :   | Sacks | ;    | TFL  |
| Aidan Hutchinson      | 1-0     |      | 1     |      | 1.0   |      | 1.0  | Arnold Ebiketie   | 1-3    |      | 4     |     | 1.0   |      | 1.0  |
| David Ojabo           | 1-0     |      | 1     |      | 1.0   |      | 1.0  | Brandon Smith     | 2-1    |      | 3     |     | 0.0   |      | 0.0  |
| DJ Turner             | 0-1     |      | 1     |      | 0.0   |      | 0.0  | Ellis Brooks      | 0-3    |      | 3     |     | 0.0   |      | 0.0  |
| Josh Ross             | 1-0     |      | 1     |      | 0.0   |      | 1.0  | Kalen King        | 2-1    |      | 3     |     | 0.0   |      | 0.0  |
|                       | Play    |      |       |      |       |      |      |                   |        |      |       |     |       |      | V-H  |

2nd 00:31 PSU - #98 J.Stout 52 yd FG, 6-28, 01:04





## 3rd Quarter

| Michigan<br>Penn St. | 7<br>0                            | 07:39<br>07:21             | 4<br>4     |               | ) 6<br>) 6           | 1-3<br>2-5                            | 0-0<br>0-0     | 7-50<br>10-48                  | 8-12-0-62<br>6-10-0-49 | 2-10<br>1-10 |
|----------------------|-----------------------------------|----------------------------|------------|---------------|----------------------|---------------------------------------|----------------|--------------------------------|------------------------|--------------|
| Summary              | Score                             | Time<br>Poss               | R          | 1st Dowr<br>P | is<br>( T            | 3rd                                   | ersions<br>4td | Rushing                        | Passing                | Penalties    |
|                      |                                   | -                          |            |               | -                    |                                       |                |                                |                        |              |
| 3-17 PSU47           | 10 yards from<br>#14 S.Clifford   |                            |            |               | r 3 vards t          | o the PSU50                           | (#4 V,Grav)    |                                |                        |              |
| 3-7 UMI43            | #14 S.Clifford                    | pass com                   | plete to a | #86 B.Strang  | ge for 7 yar         | ds to the UN                          | 136 (#30 D.I   | Hill) PENALTY F                | SU Holding (#79        | C.Wallace)   |
|                      | #24 K.Lee rus<br>#14 S.Clifford   |                            |            |               |                      |                                       |                |                                |                        |              |
|                      |                                   |                            |            |               |                      |                                       |                | ill), 1ST DOWN.                |                        | P17          |
| 2-10 PSU34           | #24 K.Lee rus                     | sh for 3 yar               | rds gain   | to the PSU3   | 7 (#95 D.Je          |                                       |                |                                |                        |              |
|                      | #14 S.Clifford                    |                            |            |               |                      |                                       | 20111.         |                                |                        |              |
|                      | #5 J.Dotson r                     |                            |            |               |                      |                                       | DOWN           |                                |                        | R16          |
|                      | re starts at 03:<br>#24 K.Lee rus | -                          | de anin    | to the DCI 12 | 8 (#10 ID/           | 066)                                  |                |                                |                        |              |
|                      |                                   |                            |            | - ,           |                      | 27 yards, 03:3                        | 33             |                                |                        |              |
| 4-7 PSU48            | #91 B.Robbin                      | s punt 48 v                | vards to   | the PSU00.    | Touchback            | , yai us io iile                      | 1 0040 (#20    | J J.Jacobs, #12                | B.omur/.               |              |
| 2-15 UMI44           | #12 C.McNan<br>#12 C McNan        | nara pass (                | complete   | e to #5 M.Sa  | Inristil for 4       | yards to the                          | UMI48 (#12     | 2 B.Smith).<br>3 C.Jacobs; #12 | B Smith)               |              |
| 2-10 UMI49           | PENALTY UN                        | II False Sta               | art (#65 ) | Z.Zinter) 5 y | ards from I          | UMI49 to UM                           | 144. NO PLA    | AY.                            |                        |              |
| 1-10 UMI49           | #12 C.McNam                       | nara pass i                | incomple   | ete to #6 C.J | ohnson.              |                                       |                |                                |                        |              |
|                      | #25 H.Haskins                     |                            |            |               |                      |                                       |                |                                |                        | R16          |
|                      | #25 H.Haskin:<br>#12 C.McNam      |                            |            |               |                      |                                       |                |                                |                        |              |
|                      |                                   |                            |            |               |                      |                                       |                | ls, 1ST DOWN.                  |                        | R15          |
| Michigan dri         | ve starts at 06                   | :46                        |            |               | 5 piays, 0           |                                       |                |                                |                        |              |
| 4-5 UMI25            | #98 J.Stout fie                   | eia goal att               | empt fro   | om 43 yards   |                      | , clock 06:46<br>35 yards, 01:5       |                |                                |                        |              |
| 3-8 UMI28            | #14 S.Clifford                    | pass com                   | plete to a | #84 T.Johns   | on for 3 ya          | rds to the UN                         | /II25 (#19 R.  | Moore).                        |                        |              |
|                      | (07:35) Timeo                     | out by UMI                 |            |               |                      |                                       |                |                                |                        |              |
|                      | #24 K.Lee rus<br>#14 S.Clifford   |                            |            |               |                      | JISON).                               |                |                                |                        |              |
|                      |                                   |                            |            |               |                      |                                       | UMI30, out     | of bounds, 1ST                 | DOWN.                  | P15          |
| 1-10 PSU40           | #24 K.Lee rus                     | sh for 10 ya               | ards gair  | n to the PSU  | 50 (#5 D.T           | urner), 1ST I                         | DOWN.          |                                | DOM                    | R14          |
| Penn St. driv        | ve starts at 08:                  | 36                         |            |               | 0 piayo, (           | <i>yurus</i> , 00.0                   | ~              |                                |                        |              |
| 4-10 UMI14           | #91 B.Robbin                      | s punt 46 y                | yards to   | the PSU40 f   |                      | y #5 J.Dotsor<br><i>0 yards, 00:5</i> |                |                                |                        |              |
| 3-10 UMI14           | #12 C.McNam                       | nara pass i                | incomple   | ete to #14 R. | Wilson.              |                                       |                |                                |                        |              |
|                      | #12 C.McNan                       |                            |            |               |                      |                                       | ,,,            |                                |                        |              |
|                      |                                   |                            | complete   | e to #83 E.Al | l for 0 vard         | s to the UMI                          | 14 (#13 E.Br   | ooks; #17 A.Eb                 | iketie).               |              |
| Michigan dri         | ve starts at 09                   | .32                        |            |               | 7 plays, 2           | 22 yards, 02:                         | 18             |                                |                        |              |
|                      |                                   |                            |            |               | .Henning r           | eturn 3 yards                         |                | 14 (#37 D.Hartla               | aub).                  |              |
|                      | #14 S.Clifford                    |                            |            |               |                      |                                       | л, #33 D.Oje   |                                |                        |              |
|                      | #14 S.Clifford<br>#14 S.Clifford  |                            |            |               |                      |                                       |                |                                |                        |              |
|                      | #24 K.Lee rus                     |                            |            |               |                      |                                       |                |                                |                        | R13          |
| 2-3 PSU47            | #14 S.Clifford                    | pass com                   | plete to a | #5 J.Dotson   | for 1 yard           | loss to the PS                        | SU46 (#12 J    | .Ross).                        |                        |              |
|                      | #24 K.Lee rus<br>#14 S.Clifford   |                            |            |               |                      |                                       |                | ST DOWN.<br>Ross), out of bo   | unds.                  | R12          |
|                      | ve starts at 11:                  |                            |            |               | 40 ( <u>#0</u> D · · | auding #05                            |                |                                |                        | Dia          |
|                      | #13 J.Moody                       |                            | yards to   | the PSU00,    |                      |                                       | -              |                                |                        |              |
|                      |                                   |                            |            |               |                      | 75 yards, 03:                         |                |                                |                        |              |
| PSU03                | #13 J.Moody                       | kick attem                 | pt good.   |               | Michigan             | 14, Penn St.                          | 6              |                                |                        |              |
| 1-G PSU01            | #12 C.McNam                       | nara pass (                | complete   | e to #14 R.W  | ilson for 1          | yard to the P                         | SU00 TOUC      | CHDOWN, clock                  | 11:50.                 |              |
| 2-6 PSU13            | #12 C.McNam                       | nara pass (                | complete   | e to #83 E.Al | l for 12 yar         | ds to the PS                          | J01 (#16 J.E   | Brown), out of be              | ounds, 1ST DOW         | N. P14       |
|                      | PENALTY UN<br>#12 C.McNam         |                            |            |               |                      |                                       |                |                                |                        |              |
|                      | #25 H.Haskins                     |                            |            |               |                      |                                       |                |                                |                        | R13          |
| 1-10 PSU35           | #25 H.Haskin                      | s rush for 6               | 6 yards g  | gain to the P | SU29 (#12            | B.Smith; #23                          | 3 C.Jacobs).   |                                |                        |              |
| 2-10 UMI40           | #12 C.McNan<br>#12 C.McNan        | iara pass i<br>iara pass ( | complete   | e to #6 C.Jol | wilson.              | 5 vards to th                         | e PSU35 (#4    | 10 J.Luketa), 1S               | T DOWN.                | P12          |
|                      |                                   |                            |            |               |                      | J.Porter Jr.),                        | out of boun    | ds, 1ST DOWN                   |                        | R11          |
|                      | #25 H.Haskin                      |                            | 3 yards o  | gain to the U | MI28 (#40            | J.Luketa).                            |                |                                |                        |              |
| Michigan dri         | #98 J.Stout ki<br>ve starts at 15 |                            | ards to tr | ne UMIOU, To  | оиспраск.            |                                       |                |                                |                        |              |
|                      | "00 LOL LL                        | 1 (( 05                    |            | LINALOO T     |                      |                                       |                |                                |                        |              |



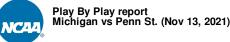


7-0

| THIRD QUARTER         |          |      |       |      |      |     |      |     |                 | UMI    |            |       |      | PSU    |      |      |
|-----------------------|----------|------|-------|------|------|-----|------|-----|-----------------|--------|------------|-------|------|--------|------|------|
| Score                 |          |      |       |      |      |     |      |     |                 | 7      |            |       |      | 0      |      |      |
| FIRST DOWNS           |          |      |       |      |      |     |      |     |                 | 6      |            |       |      | 6      |      |      |
| RUSHES-YARDS (NE      | ET)      |      |       |      |      |     |      |     |                 | 7-50   |            |       |      | 10-48  | 3    |      |
| PASSING YDS (NET      | )        |      |       |      |      |     |      |     |                 | 62     |            |       |      | 49     |      |      |
| Passes Cmp-Att-Int    |          |      |       |      |      |     |      |     |                 | 8-12-0 |            |       |      | 6-10-  | 0    |      |
| TOTAL OFFENSE PI      | LAYS-YAI | RDS  |       |      |      |     |      |     |                 | 19-112 |            |       |      | 20-97  | 7    |      |
| Fumble Returns-Yards  | s        |      |       |      |      |     |      |     |                 | 0-0    |            |       |      | 0-0    |      |      |
| Punt Returns-Yards    |          |      |       |      |      |     |      |     |                 | 1-3    |            |       |      | 0-0    |      |      |
| Kickoff Returns-Yards | 6        |      |       |      |      |     |      |     |                 | 0-0    |            |       |      | 0-0    |      |      |
| Interception Returns- | Yards    |      |       |      |      |     |      |     |                 | 0-0    |            |       |      | 0-0    |      |      |
| Punts (Number-Avg)    |          |      |       |      |      |     |      |     |                 | 2-47.0 |            |       |      | 1-42.  | 0    |      |
| Fumbles-Lost          |          |      |       |      |      |     |      |     |                 | 0-0    |            |       |      | 0-0    |      |      |
| Penalties-Yards       |          |      |       |      |      |     |      |     |                 | 2-10   |            |       |      | 1-10   |      |      |
| Possession Time       |          |      |       |      |      |     |      |     |                 | 07:39  |            |       |      | 07:21  | l I  |      |
| Third-Down Conversion | ons      |      |       |      |      |     |      |     |                 | 1 of 3 |            |       |      | 2 of 5 | 5    |      |
| Fourth-Down Convers   | ions     |      |       |      |      |     |      |     |                 | 0 of 0 |            |       |      | 0 of ( | )    |      |
| Red-Zone Scores-Cha   | ances    |      |       |      |      |     |      |     |                 | 1-1    |            |       |      | 0-0    |      |      |
|                       | I        | иісн | IGAN  |      |      |     |      |     |                 |        | PEN        | N ST. |      |        |      |      |
| Rushing               | No.      | Gain | Loss  | Net  | TD   | Lg  | Avg  | Ru  | shing           | No.    | Gain       | Loss  | Net  | TD     | Lg   | Avg  |
| Hassan Haskins        | 7        | 50   | 0     | 50   | 0    | 12  | 7.1  | Ke  | yvone Lee       | 7      | 49         | 0     | 49   | 0      | 15   | 7.0  |
|                       |          |      |       |      |      |     |      | Jal | han Dotson      | 1      | 6          | 0     | 6    | 0      | 6    | 6.0  |
|                       |          |      |       |      |      |     |      | Se  | an Clifford     | 2      | 0          | 7     | -7   | 0      | 0    | -3.5 |
| Passing               | C-A-     | I    | Yds   | TD   | Long |     | Sack | Ра  | ssing           | C-A    | <b>\-I</b> | Yds   | TD   | Lon    | g    | Sack |
| Cade McNamara         | 8-12-    | 0    | 62    | 1    | 25   |     | 0    | Se  | an Clifford     | 6-10   | )-0        | 49    | 0    | 20     |      | 2    |
| Receiving             | TAR      | No.  | Yards | S YA | с т  | D   | Long | Re  | ceiving         | TAR    | No.        | Yards | s YA | AC     | TD   | Long |
| Cornelius Johnson     | 4        | 2    | 29    | 22   | 2 (  | )   | 25   | Jal | han Dotson      | 2      | 2          | 16    | 2    | 2      | 0    | 17   |
| Erick All             | 2        | 2    | 12    | 9    | (    | )   | 12   | Pa  | rker Washington | 1      | 1          | 20    | 3    | 3      | 0    | 20   |
| Mike Sainristil       | 2        | 2    | 11    | 1    | (    | )   | 7    | Bre | enton Strange   | 1      | 1          | 7     | ę    | )      | 0    | 7    |
| Roman Wilson          | 4        | 2    | 10    | 4    | 1    | 1   | 9    | Ke  | yvone Lee       | 2      | 1          | 3     | 2    | 2      | 0    | 3    |
| Punting               | No.      | Yds  | Avg   | Lon  | g l  | n20 | тв   | Pu  | inting          | No.    | Yds        | Avg   | Lor  | ng     | In20 | тв   |
| Brad Robbins          | 2        | 94   | 47.0  | 48   |      | 0   | 1    | Joi | rdan Stout      | 1      | 42         | 42.0  | 42   | 2      | 1    | 0    |
| Punt Returns          | No.      |      | Yards | Т    | D    | L   | .ong | Pu  | nt Returns      | No     |            | Yards |      | TD     | L    | .ong |
| A.J. Henning          | 1        |      | 3     |      | 0    |     | 3    |     |                 |        |            |       |      |        |      | -    |
| Kick Returns          | No.      |      | Yards | Т    | D    | L   | .ong | Kid | ck Returns      | No     |            | Yards |      | TD     | L    | .ong |
| Tackles               | UA-      | 4    | Total | S    | acks |     | TFL  | Та  | ckles           | UA     | -A         | Total | :    | Sacks  |      | TFL  |
| Josh Ross             | 3-1      |      | 4     |      | 0.0  |     | 1.0  | Ell | is Brooks       | 2-     | 2          | 4     |      | 0.0    |      | 0.0  |
| Junior Colson         | 1-2      |      | 3     |      | 0.0  |     | 0.0  | Bra | andon Smith     | 1-     | 2          | 3     |      | 0.0    |      | 0.0  |
| Donovan Jeter         | 1-1      |      | 2     |      | 0.0  |     | 0.0  | Cu  | rtis Jacobs     | 1-     | 2          | 3     |      | 0.0    |      | 0.0  |
| Aidan Hutchinson      | 0-1      |      | 1     |      | 0.5  |     | 0.5  | Je  | sse Luketa      | 2-     | 1          | 3     |      | 0.0    |      | 0.0  |
| Qtr Time Scoring      | Play     |      |       |      |      |     |      |     |                 |        |            |       |      |        |      | V-H  |

3rd 11:50 UMI - #14 R.Wilson 1 yd pass from #12 C.McNamara (#13 J.Moody kick), 9-75, 03:10





R20

R21

#### 4th Quarter

4-14 PSU50 #98 J.Stout punt 49 yards to the UMI01.

#### 8 plays, 30 yards, 03:23

Michigan drive starts at 14:50

- 1-10 UMI01 #25 H.Haskins rush for 1 yard gain to the UMI02 (#1 J.Brisker; #17 A.Ebiketie).
- 2-9 UMI02 #12 C.McNamara rush for 5 yards gain to the UMI07 (#54 D.Tangelo; #13 E.Brooks).
- UMI07 #12 C.McNamara pass complete to #25 H.Haskins for 3 yards to the UMI10, End Of Play. 3-4
- 4-1 UMI10 #91 B.Robbins punt 43 yards to the PSU47.

#### 3 plays, 9 yards, 02:04

# 40.40

| Penr | ı St. driv | e starts at 12:46   |     |
|------|------------|---|-----|
| 1-10 | PSU47      | #24 K.Lee rush for 7 yards gain to the UMI46 (#23 M.Barrett; #58 M.Smith).                                |     |
| 2-3  | UMI46      | #24 K.Lee rush for 2 yards gain to the UMI44 (#25 J.Colson; #97 A.Hutchinson).                            |     |
| 3-1  | UMI44      | #24 K.Lee rush for 3 yards gain to the UMI41 (#58 M.Smith), 1ST DOWN.                                     | R18 |
| 1-10 | UMI41      | #24 K.Lee rush for 2 yards gain to the UMI39 (#97 A.Hutchinson; #12 J.Ross).                              |     |
| 2-8  | UMI39      | #14 S.Clifford rush for 4 yards gain to the UMI35 (#41 N.Hill-Green), out of bounds.                      |     |
| 3-4  | UMI35      | #14 S.Clifford pass incomplete to #10 J.Lovett.   |     |
| 4-4  |            | #14 S.Clifford pass complete to #5 J.Dotson for 5 yards to the UMI30 (#2 B.Hawkins), 1ST DOWN.            | P19 |
| 1-10 |            | #24 K.Lee rush for 5 yards gain to the UMI25 (#90 M.Morris; #12 J.Ross).                                  |     |
| 2-5  |            | #14 S.Clifford rush for 1 yard loss to the UMI26 (#95 D.Jeter).   |     |
| 3-6  | UMI26      | #24 K.Lee rush for 4 yards gain to the UMI22 (#15 C.Hinton; #90 M.Morris).                                |     |
| 4-2  | UMI22      | #14 S.Clifford pass complete to #5 J.Dotson for 15 yards to the UMI07 (#4 V.Gray; #19 R.Moore), 1ST DOWN. | P20 |
| 1-G  | UMI07      | #24 K.Lee rush for 2 yards gain to the UMI05 (#25 J.Colson; #55 D.Ojabo).                                 |     |
| 2-G  | UMI05      | #14 S.Clifford pass incomplete to #5 J.Dotson.  |     |
| 3-G  |            | #14 S.Clifford pass complete to #5 J.Dotson for 3 yards to the UMI02 (#5 D.Turner).                       |     |
| 4-G  | UMI02      | #14 S.Clifford pass complete to #44 T.Warren for 2 yards to the UMI00 TOUCHDOWN, clock 07:35.             |     |
|      | UMI03      | #5 J.Dotson pass attempt Successful.  |     |
|      |            | Michigan 1/ Donn St 1/  |     |

#### Michigan 14, Penn St. 14.

| 15 | nlav | /s 53 | vards. | 05.11 |  |
|----|------|-------|--------|-------|--|
|    |      |       |        |       |  |

#98 J.Stout kickoff 62 yards to the UMI03 fair catch by #3 A.Henning at UMI03.

#### Michigan drive starts at 07:35

- 1-10 UMI25 #25 H.Haskins rush for 1 yard loss to the UMI24 (#13 E.Brooks; #3 J.Dixon).
- 2-11 UMI24 #12 C.McNamara pass incomplete to #83 E.All broken up by #54 D.Tangelo.
- 3-11 UMI24 #12 C.McNamara sacked for loss of 8 yards to the UMI16 (#17 A.Ebiketie), fumble by #12 C.McNamara recovered by PSU #54 D.Tangelo at UMI16, End Of Play.

#### 3 plays, -9 yards, 00:50

Penn St. drive starts at 06:45

#### 1-10 UMI16 #14 S.Clifford rush for 3 yards gain to the UMI13 (#25 J.Colson).

2-7 UMI13 #14 S.Clifford pass incomplete to #5 J.Dotson.

UMI13 #14 S.Clifford pass incomplete to #6 C.Sullivan-Brown QB hurried by #2 B.Hawkins. 3-7 4-7

#### UMI13 #98 J.Stout field goal attempt from 31 yards GOOD, clock 05:55. Michigan 14, Penn St. 17. 4 plays, 3 yards, 00:50 #98 J.Stout kickoff 65 yards to the UMI00, Touchback.

.....

| Michigan drive starts at 05:55  |             |
|---|-------------|
| 1-10 UMI25 #25 H.Haskins rush for 17 yards gain to the UMI42 (#16 J.Brown; #1 J.Brisker), 1ST DOWN.           | R17         |
| 1-10 UMI42 #25 H.Haskins rush for 4 yards gain to the UMI46 (#13 E.Brooks).                                   |             |
| 2-6 UMI46 #25 H.Haskins rush for 4 yards gain to the UMI50 (#12 B.Smith).                                     |             |
| 3-2 UMI50 #25 H.Haskins rush for 2 yards gain to the PSU48 (#13 E.Brooks; #12 B.Smith), 1ST DOWN.             | R18         |
| 1-10 PSU48 #25 H.Haskins rush for 1 yard gain to the PSU47 (#1 J.Brisker).                                    |             |
| 2-9 PSU47 #12 C.McNamara pass complete to #83 E.All for 47 yards to the PSU00 TOUCHDOWN, clock 03:29, 1ST DOW | VN. The P19 |
| previous play is under review. The ruling on the field stands.  |             |
| PSU03 #13 J.Moody kick attempt good.  |             |
| Michigan 21, Penn St. 17.   |             |

# 6 plays, 75 yards, 02:26

#13 J.Moody kickoff 65 yards to the PSU00, Touchback.

#### Penn St. drive starts at 03:29

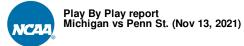
- 1-10 PSU25 #14 S.Clifford pass incomplete to #6 C.Sullivan-Brown.
- 2-10 PSU25 #14 S.Clifford pass complete to #80 M.Meiga for 8 yards to the PSU33, End Of Play.
- PSU33 #14 S.Clifford pass incomplete to #5 J.Dotson broken up by #5 D.Turner. 3-2
- 4-2 PSU33 #14 S.Clifford pass incomplete to #6 C.Sullivan-Brown.

#### 4 plays, 8 yards, 00:38

#### Michigan drive starts at 02:51

| 1-10 | PSU33  | #25 H.Haskins rush for 4 yards gain to the PSU29 (#40 J.Luketa; #12 B.Smith).              |
|------|--------|--|
|      |        | (02:45) Timeout by PSU.  |
| 2-6  | PSU29  | #25 H.Haskins rush for 5 yards gain to the PSU24 (#16 J.Brown).                            |
|      |        | (02:37) Timeout by PSU.  |
| 3-1  | PSU24  | #12 C.McNamara rush for 2 yards gain to the PSU22 (#13 E.Brooks; #54 D.Tangelo), 1ST DOWN. |
| 1-10 | PSU22  | #25 H.Haskins rush for 3 yards gain to the PSU19 (#13 E.Brooks).                           |
|      |        | (02:00) Timeout by PSU.  |
| 2-7  | PSU19  | #25 H.Haskins rush for 12 yards gain to the PSU07 (#13 E.Brooks), 1ST DOWN.                |
| 1-G  | PSU07  | Kneel down by #12 C.McNamara at PSU08 for loss of 1 yard.                                  |
| 2-G  | PSU08  | Kneel down by #12 C.McNamara at PSU09 for loss of 1 yard.                                  |
| ~ ~  | DOLIGO |  |

- 3-G PSU09 Kneel down by #12 C.McNamara at PSU10 for loss of 1 yard.
  - 8 plays, 23 yards, 02:51



|          |       | 1st Downs |   |   | Conversions |   |     |     |         |           |           |
|----------|-------|-----------|---|---|-------------|---|-----|-----|---------|-----------|-----------|
| Summary  | Score | Poss      | R | Р | Х           | т | 3rd | 4td | Rushing | Passing   | Penalties |
| Michigan | 7     | 08:11     | 4 | 1 | 0           | 5 | 2-5 | 0-0 | 17-48   | 2-3-0-50  | 0-0       |
| Penn St. | 11    | 06:49     | 1 | 2 | 0           | 3 | 1-6 | 3-4 | 10-31   | 5-12-0-33 | 0-0       |





| Score<br>FIRST DOWNS<br>RUSHES-YARDS (NET)<br>PASSING YDS (NET)<br>Passes Cmp-Att-Int<br>TOTAL OFFENSE PLAYS-YARDS<br>Fumble Returns-Yards<br>Fumble Returns-Yards<br>Kickoff Returns-Yards<br>Interception Returns-Yards<br>Punts (Number-Avg)<br>Fumbles-Lost | 7<br>5<br>17-48<br>50<br>2-3-0<br>20-98<br>0-0<br>0-0<br>0-0<br>0-0<br>0-0<br>1-43.0 |         |       |          | 11<br>3<br>10-31<br>33<br>5-12-0<br>22-64<br>0-0<br>0-0 | )      |       |  |  |
|---|--|---------|-------|----------|---|--------|-------|--|--|
| RUSHES-YARDS (NET)<br>PASSING YDS (NET)<br>Passes Cmp-Att-Int<br>TOTAL OFFENSE PLAYS-YARDS<br>Fumble Returns-Yards<br>Punt Returns-Yards<br>Kickoff Returns-Yards<br>Interception Returns-Yards<br>Punts (Number-Avg)<br>Fumbles-Lost                           | 17-48<br>50<br>2-3-0<br>20-98<br>0-0<br>0-0<br>0-0<br>0-0<br>1-43.0                  |         |       |          | 10-31<br>33<br>5-12-0<br>22-64<br>0-0                   | )      |       |  |  |
| PASSING YDS (NET)         Passes Cmp-Att-Int         TOTAL OFFENSE PLAYS-YARDS         Fumble Returns-Yards         Punt Returns-Yards         Kickoff Returns-Yards         Interception Returns-Yards         Punts (Number-Avg)         Fumbles-Lost         | 50<br>2-3-0<br>20-98<br>0-0<br>0-0<br>0-0<br>0-0<br>1-43.0                           |         |       |          | 33<br>5-12-0<br>22-64<br>0-0                            | )      |       |  |  |
| Passes Cmp-Att-Int<br>TOTAL OFFENSE PLAYS-YARDS<br>Fumble Returns-Yards<br>Punt Returns-Yards<br>Kickoff Returns-Yards<br>Interception Returns-Yards<br>Punts (Number-Avg)<br>Fumbles-Lost  | 2-3-0<br>20-98<br>0-0<br>0-0<br>0-0<br>0-0<br>1-43.0                                 |         |       |          | 5-12-(<br>22-64<br>0-0                                  |        |       |  |  |
| TOTAL OFENSE PLAYS-YARDS<br>Fumble Returns-Yards<br>Punt Returns-Yards<br>Kickoff Returns-Yards<br>Interception Returns-Yards<br>Punts (Number-Avg)<br>Fumbles-Lost   | 20-98<br>0-0<br>0-0<br>0-0<br>0-0<br>1-43.0  |         |       |          | 22-64<br>0-0  |        |       |  |  |
| Fumble Returns-Yards<br>Punt Returns-Yards<br>Kickoff Returns-Yards<br>Interception Returns-Yards<br>Punts (Number-Avg)<br>Fumbles-Lost   | 0-0<br>0-0<br>0-0<br>0-0<br>1-43.0   |         |       |          | 0-0   | Ļ      |       |  |  |
| Punt Returns-Yards<br>Kickoff Returns-Yards<br>Interception Returns-Yards<br>Punts (Number-Avg)<br>Fumbles-Lost   | 0-0<br>0-0<br>0-0<br>1-43.0  |         |       |          |   |        |       |  |  |
| Kickoff Returns-Yards<br>Interception Returns-Yards<br>Punts (Number-Avg)<br>Fumbles-Lost   | 0-0<br>0-0<br>1-43.0   |         |       |          | 0-0   |        |       |  |  |
| Interception Returns-Yards<br>Punts (Number-Avg)<br>Fumbles-Lost  | 0-0<br>1-43.0  |         |       |          |   | 0-0    |       |  |  |
| ·<br>Punts (Number-Avg)<br>Fumbles-Lost   | 1-43.0   |         |       |          | 0-0   |        |       |  |  |
| Fumbles-Lost  |  |         |       |          | 0-0   |        |       |  |  |
|   |  |         |       |          | 1-49.0  | )      |       |  |  |
|   | 1-1  |         |       |          | 0-0   |        |       |  |  |
| Penalties-Yards   | 0-0  |         |       |          | 0-0   |        |       |  |  |
| Possession Time   | 08:11  |         |       |          | 06:49   | )      |       |  |  |
| Third-Down Conversions  | 2 of 5   |         |       |          | 1 of 6  | 6      |       |  |  |
| Fourth-Down Conversions   | 0 of 0   |         |       |          | 3 of 4  | ł      |       |  |  |
| Red-Zone Scores-Chances   | 0-1  |         |       |          | 2-2   |        |       |  |  |
| MICHIGAN  |  | PENN    | NST.  |          |   |        |       |  |  |
| Rushing No. Gain Loss Net TD Lg Avg Rushing   | No.  | Gain    | Loss  | Net      | TD  | Lg     | Av    |  |  |
| Hassan Haskins 11 53 1 52 0 17 4.7 Keyvone Lee  | 7  | 25      | 0     | 25       | 0   | 7      | 3.6   |  |  |
| Cade McNamara 3 7 8 -1 0 5 -0.3 Sean Clifford   | 3  | 7       | 1     | 6        | 0   | 4      | 2.0   |  |  |
| TEAM 3 0 3 -3 0 0 -1.0  |  |         |       |          |   |        |       |  |  |
| Passing C-A-I Yds TD Long Sack Passing  | C-A-   | ł       | Yds   | TD       | Long  | 9      | Sack  |  |  |
| Cade McNamara 2-3-0 50 1 47 1 Sean Clifford   | 5-12·  | 0       | 33 1  |          | 15  |        | 0     |  |  |
| Receiving TAR No. Yards YAC TD Long Receiving   | TAR  | TAR No. |       | s YAC    | C   | TD     | Long  |  |  |
| Erick All 2 1 47 47 1 47 Jahan Dotson   | 6  | 3       | 23    | 11       | l   | 0      | 15    |  |  |
| Hassan Haskins 1 1 3 0 0 3 Malick Meiga   | 1  | 1       | 8     | 0        |   | 0      | 8     |  |  |
| Tyler Warren  | 1  | 1       | 2     | 0        |   | 1      | 2     |  |  |
| John Lovett   | 1  | 0       | 0     | 0        |   | 0      | 0     |  |  |
| Punting No. Yds Avg Long In20 TB Punting  | No.  | Yds     | Avg   | Lon      | g   | In20   | тв    |  |  |
| Brad Robbins 1 43 43.0 43 0 0 Jordan Stout  | 1  | 49      | 49.0  | 49       |   | 1      | 0     |  |  |
| Punt Returns No. Yards TD Long Punt Returns   | No.  |         | Yards | ٦        | D   | Le     | ong   |  |  |
| Kick Returns No. Yards TD Long Kick Returns   | No.  | No.     |       | Yards TD |   | D Long |       |  |  |
| Tackles UA-A Total Sacks TFL Tackles  | UA-  | A       | Total |          | Sacks   |        | s TFL |  |  |
| Junior Colson 1-2 3 0.0 0.0 Ellis Brooks  | 3-4  | 7       |       | 0.0      |   | 0.5    |       |  |  |
| Aidan Hutchinson 0-2 2 0.0 0.0 Brandon Smith  | 1-2  | !       | 3     |          | 0.0   |        | 0.0   |  |  |
| Josh Ross 0-2 2 0.0 0.0 Jaquan Brisker  | 1-2  | 1       | 3     |          | 0.0   |        | 0.0   |  |  |
| Mazi Smith 1-1 2 0.0 0.0 Arnold Ebiketie  | 1-1  |         | 2     |          | 1.0   |        | 1.0   |  |  |
| Qtr Time Scoring Play   |  |         |       |          |   |        | V-H   |  |  |
| 4th 07:35 PSU - #44 T.Warren 2 yd pass from #14 S.Clifford (#5 J.Dotson pass from #14 S.Clifford  | ord), 15-53, 05:1  | 1       |       |          |   |        | 0-8   |  |  |
| 4th 05:55 PSU - #98 J.Stout 31 yd FG, 4-3, 00:50  |  |         |       |          |   |        | 0-11  |  |  |
| 4th 03:29 UMI - #83 E.All 47 yd pass from #12 C.McNamara (#13 J.Moody kick), 6-75, 02:26  |  |         |       |          |   |        | 7-11  |  |  |

