

#### SCORE BY QUARTERS

Team	1st	2nd	3rd	4th	Total
Kent St.	14	10	0	14	38
Wyoming	7	14	14	17	52

## SCORING SUMMARY

Qtr	Time	Scoring Play	V-H
1st	07:06	WYO - #15 L.Williams 5 yd rush (#46 J.Hoyland kick), 9-67, 04:19	0-7
1st	06:52	KSU - #14 D.Cephas 80 yd pass from #7 D.Crum (#60 A.Glass kick), 1-80, 00:09	7-7
1st	00:54	KSU - #7 D.Crum 12 yd rush (#60 A.Glass kick), 11-71, 03:49	14-7
2nd	12:21	KSU - #60 A.Glass 36 yd FG, 6-49, 02:28	17-7
2nd	05:39	WYO - #15 L.Williams 50 yd rush (#46 J.Hoyland kick), 4-77, 01:50	17-14
2nd	01:42	WYO - #5 I.Neyor 42 yd pass from #15 L.Williams (#46 J.Hoyland kick), 5-74, 02:22	17-21
2nd	00:24	KSU - #25 J.Poke 3 yd pass from #7 D.Crum (#60 A.Glass kick), 6-75, 01:18	24-21
3rd	10:28	WYO - #15 L.Williams 27 yd rush (#46 J.Hoyland kick), 8-73, 04:26	24-28
3rd	02:42	WYO - #6 X.Valladay 3 yd rush (#46 J.Hoyland kick), 9-76, 04:34	24-35
4th	12:49	WYO - #15 L.Williams 80 yd rush (#46 J.Hoyland kick), 1-80, 00:12	24-42
4th	11:13	KSU - #87 H.Junker 6 yd pass from #7 D.Crum (#60 A.Glass kick), 4-71, 01:29	31-42
4th	07:29	WYO - #46 J.Hoyland 44 yd FG, 7-43, 03:39	31-45
4th	03:11	WYO - #7 T.Smith 49 yd rush (#46 J.Hoyland kick), 2-62, 00:52	31-52
4th	02:54	KSU - #81 D.Walker 73 yd pass from #7 D.Crum (#60 A.Glass kick), 1-73, 00:11	38-52

#### TIME DETAILS

Kickoff time: 01:34 PM End of Game: 05:02 PM Total elapsed: 03:27

#### OFFICIALS

Referee: Rodney Burnette Umpire: Steve Marshall Linesman: Jerry Harris Line judge: Graig Reed Back judge: Chris Scott Field judge: Clarence Cotten Side judge: Jonathan Bullock Center judge: Nate Jastram Replay Official: Randy Smith

#### WEATHER

Weather: Sunny 39 F Wind: South East 2 mph





FULL GAME	KSU	WYO
FIRST DOWNS	29	22
Rushing	17	14
Passing	8	5
Penalty	4	3
NET YARDS RUSHING	319	404
Rushing Attempts	50	53
Average Per Rush	6.4	7.6
Rushing Touchdowns	1	6
Yards Gained Rushing	359	445
Yards Lost Rushing	40	41
NET YARDS PASSING	337	127
Completions-Attempts-Int	18-28-0	9-11-0
Average Per Attempt	12.0	11.5
Average Per Completion	18.7	14.1
Passing Touchdowns	4	1
TOTAL OFFENSE YARDS	656	531
Total offense plays	78	64
Average Gain Per Play	8.4	8.3
Fumbles: Number-Lost	0-0	1-0
Penalties: Number-Yards	12-95	7-74
PUNTS-YARDS	12-95	3-132
		44.0
Average Yards Per Punt	26.0	
Net Yards Per Punt	26	39.3
Inside 20	0	0
50+ Yards	0	2
Touchbacks	0	0
Fair catch	0	0
KICKOFF-YARDS	6-336	9-564
Average Yards Per Kickoff	56.0	62.7
Net Yards Per Kickoff	38.3	40.8
Touchbacks	0	2
Fair Catch Yards	0	0
Punt returns: Number-Yards-TD	1-14-0	0-0-0
Average Per Return	14.0	0.0
Kickoff returns: Number-Yds-TD	7-157-0	6-106-0
Average Per Return	22.4	17.7
Interceptions: Number-Yds-TD	0-0-0	0-0-0
Fumble Returns: Number-Yds-TD	0-0-0	0-0-0
Miscellaneous Yards	0	0
Possession Time	28:50	31:10
1st Quarter	07:38	07:22
2nd Quarter	08:00	07:00
3rd Quarter	05:54	09:06
4th Quarter	07:18	07:42
Third-Down Conversions	9-16	7-13
Fourth-Down Conversions	0-3	0-1
Red-Zone Scores-Chances	4-5	2-2
Touchdowns	3-5	2-2
Field goals	1-5	0-2
Sacks By: Number-Yards	3-23	4-25
PAT Kicks	5-5	7-7
Field Goals	1-3	1-1
Points off Turnover	0	0





# FULL GAME

## KENT ST.

RUSHING			No	. G	ain	Lo	oss	N	et	TD	L	g	Avg
Marquez Cooper			24	1	36	-	11	12	25	0	4	7	5.2
Bryan Bradford			8	1	09		0	10	09	0	5	4	13.6
Dustin Crum			14	ę	99	2	29	7	0	1	3	7	5.0
Nykeim Johnson			1		7		0	7	7	0	7	7	7.0
Collin Schlee			2		6		0	6	6	0	4	1	3.0
Ja'Shaun Poke			1		2		0	2	2	0	2	2	2.0
	Tota	ls:	50	3	59	4	40	31	19	1	5	4	6.4
PASSING				C-A	-1	Y	′ds	Т	D	Lo	ong	1	Sack
Dustin Crum			1	6-26	6-0	2	265		4	8	30		4
Collin Schlee				2-2-	0	7	72	(	0	Į	51		0
	Tot	als:	1	8-28	3-0	3	37	4	4		BO	I	4
RECEIVING			T.	AR	No	. `	Yard	s	YA	C	TD		Long
Nykeim Johnson				8	7		101		2	5	0		51
Dante Cephas				8	4		116	5	4	8	1		80
Ja'Shaun Poke				4	2		9		1		1		6
Devontez Walker				1	1		73		3	0	1		73
Keshunn Abram				1	1		23		8	3	0		23
Hayden Junker				1	1		6		(	)	1		6
Marquez Cooper				1	1		5		8	3	0		5
Luke Floriea				1	1		4		(	)	0		4
	Tot	als:	1	25	18	;	337	,	12	20	4		80
PUNTING			N	lo.	Yd	s	Avg		Loi	ng	In2	20	тв
Josh Smith				1	26		26.0	)	26	ô	0		0
	Tot	als:		1	26	;	26.0	)	20	6	0		0
RETURNS		Pu	nt	•		Ki	icko	ff			Inte	rce	ept
	No	Yd	s	Lg	No	<b>`</b> (	Yds	L	.g	No	) Y	ds	Lg
Nykeim Johnson	1	14	1	14	1		25	2	25	0		0	0
Ja'Shaun Poke	0	0		0	4		84	2	27	0		0	0
Marquez Cooper	0	0		0	2		48	2	24	0		0	0
Totals:	1	14	1	14	7		157	2	27	0		0	0
FIELD GOALS	-		(	Qtr	-	Tim	ne	6	Dist		R	es	ult
Andrew Glass			2	2nd		12:2	21		36		G	00	DD
Andrew Glass			2	2nd	(	07:2	29		33		MI	SS	SED
Andrew Glass				4th	-	13:0	01		29		MI	SS	SED
KICKOFFS			N	lo.	Ý	arc	ds	1	٩vg	·	ΤВ		OB
Andrew Glass				6		336	6	5	56.0	)	0		0
ALL-PURPOSE			R	lush	Ē	lcv	K	R	Ы		IR		Total
Marquez Cooper			1	125		5	48	B	0		0		178
Nykeim Johnson				7	1	01	2	5	14	4	0		147
Dante Cephas				0	1	16	0	)	0	)	0		116
Bryan Bradford				109		0	0	)	0	)	0		109
FUMBLES								-					

#### Date: Dec 21, 2021 Site: Boise, Idaho Stadium: Albertsons Stadium Attendance: 10217

## WYOMING

RUSHING		No.	Gain	Loss	Net	TD	Lg	Avg
Levi Williams		16	223	23	200	4	80	12.5
Xazavian Valladay		19	87	8	79	1	10	4.2
Trey Smith		5	73	0	73	1	49	14.6
Titus Swen		8	48	0	48	0	14	6.0
Isaiah Neyor		3	14	6	8	0	7	2.7
TEAM		2	0	4	-4	0	0	-2.0
	Totals:	53	445	41	404	6	80	7.6
PASSING		С	-A-I	Yds	TD	Lon	g	Sack
Levi Williams		9-	11-0	127	1	42		3
	Totals:	9-	11-0	127	1	42		3

RECEIVING	TAR	No.	Yards	YAC	TD	Long
Isaiah Neyor	5	5	87	43	1	42
Parker Christensen	3	2	23	19	0	15
Joshua Cobbs	3	2	17	4	0	9
Totals:	11	9	127	66	1	42

PUNTING			No.	Yds	Avg	Lo	ng	In20	тв
Ralph Fawaz			3	132	44.0	5	2	0	0
	Tot	als:	3	132	44.0	5	2	0	0
RETURNS		Pun	t	1	Kickof	f	I	nterce	pt
	No	Yds	Lg	No	Yds	Lg	No	Yds	Lg
Titus Swen	0	0	0	3	55	23	0	0	0
Rome Weber	0	0	0	2	45	38	0	0	0
Nick Miles	0	0	0	1	6	6	0	0	0
Totals:	0	0	0	6	106	38	0	0	0
FIELD GOALS	-		Qtr	т	ime	Di	st	Res	ult
John Hoyland			4th	0	7:29	4	4	GOO	DD

KICKOFFS	No.	Yard	s .	Avg	тв	OB
John Hoyland	9	564	(	62.7	2	0
ALL-PURPOSE	Rush	Rcv	KR	PR	IR	Total
Levi Williams	200	0	0	0	0	200
Titus Swen	48	0	55	0	0	103
Isaiah Neyor	8	87	0	0	0	95
Xazavian Valladay	79	0	0	0	0	79

FUMBLES Kent St. - None

Wyoming - Isaiah Neyor 1-0





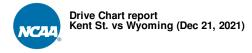
# FULL GAME **KENT ST.**

#	Name	So	lo Ast	Total	Sacks-Yds	TFL-Yds	FF	FR-Yds	Int-Yds	BrUp	Blks	QBH
3	Dean Clark	8	5	13	0.0-0	0.0-0	0	0-0	0-0	0	0	0
28	Mandela Lawrence-Burk	ke 6	2	8	0.0-0	0.0-0	0	0-0	0-0	0	0	0
33	Marvin Pierre	4	3	7	0.0-0	0.0-0	0	0-0	0-0	0	0	0
52	Saivon Davis	4	2	6	2.0-6	2.0-6	0	0-0	0-0	0	0	0
19	AJ Musolino	4	2	6	0.0-0	0.0-0	0	0-0	0-0	0	0	0
53	Adin Huntington	3	2	5	1.0-17	1.5-18	0	0-0	0-0	0	0	0
29	C.J. Holmes	3	1	4	0.0-0	0.0-0	0	0-0	0-0	0	0	0
5	Keith Sherald Jr.	2	1	3	0.0-0	0.0-0	0	0-0	0-0	0	0	0
21	Montre Miller	2	1	3	0.0-0	0.0-0	0	0-0	0-0	0	0	0
35	Brandon Coleman	2	0	2	0.0-0	0.0-0	0	0-0	0-0	0	0	0
41	Jabbar Price	1	1	2	0.0-0	0.5-0	0	0-0	0-0	0	0	0
14	Elvis Hines	0	2	2	0.0-0	0.0-0	0	0-0	0-0	0	0	0
26	Richie Carpenter	1	0	1	0.0-0	0.0-0	0	0-0	0-0	0	0	0
32	Khalib Johns	1	0	1	0.0-0	0.0-0	0	0-0	0-0	0	0	0
11	Antoine Cook	1	0	1	0.0-0	0.0-0	0	0-0	0-0	0	0	0
15	Matt Harmon	1	0	1	0.0-0	0.0-0	0	0-0	0-0	0	0	0
12	Capone Blue	1	0	1	0.0-0	0.0-0	0	0-0	0-0	0	0	0
	То	tals 44	22	66	3.0-23	4.0-24	0	0-0	0-0	0	0	0

# WYOMING

#	Name		Solo	Ast	Total	Sacks-Yds	TFL-Yds	FF	FR-Yds	Int-Yds	BrUp	Blks	QBH
48	Chad Muma		5	8	13	0.5-3	0.5-3	0	0-0	0-0	0	0	0
28	Easton Gibbs		4	7	11	0.0-0	0.5-2	0	0-0	0-0	0	0	0
94	Cole Godbout		8	2	10	1.0-6	2.0-9	0	0-0	0-0	0	0	0
42	Isaac White		6	1	7	1.0-3	2.0-8	0	0-0	0-0	0	0	0
8	Rome Weber		6	1	7	0.0-0	0.0-0	0	0-0	0-0	0	0	0
44	Victor Jones		3	2	5	0.0-0	0.0-0	0	0-0	0-0	0	0	0
20	Azizi Hearn		3	1	4	0.0-0	0.0-0	0	0-0	0-0	1	0	0
96	Jordan Bertagnole		3	0	3	0.0-0	1.0-3	0	0-0	0-0	0	0	0
88	Garrett Crall		2	1	3	1.5-13	1.5-13	0	0-0	0-0	0	0	0
54	Sabastian Harsh		2	0	2	0.0-0	0.0-0	0	0-0	0-0	0	0	0
21	C.J. Coldon		1	1	2	0.0-0	0.0-0	0	0-0	0-0	1	0	0
49	Teagan Liufau		0	2	2	0.0-0	0.5-2	0	0-0	0-0	0	0	0
91	Jaylen Pate		1	0	1	0.0-0	0.0-0	0	0-0	0-0	0	0	0
6	Keonte Glinton		1	0	1	0.0-0	0.0-0	0	0-0	0-0	0	0	0
30	Buck Coors		1	0	1	0.0-0	0.0-0	0	0-0	0-0	0	0	0
7	Trey Smith		1	0	1	0.0-0	0.0-0	0	0-0	0-0	0	0	0
90	Gavin Meyer		1	0	1	0.0-0	0.0-0	0	0-0	0-0	0	0	0
31	Wyett Ekeler		0	1	1	0.0-0	0.0-0	0	0-0	0-0	0	0	0
12	Cameron Stone		0	1	1	0.0-0	0.0-0	0	0-0	0-0	0	0	0
		Totals	48	28	76	4.0-25	8.0-40	0	0-0	0-0	2	0	0





# KENT ST.

			Drive Start	ed		Drive E	inded	Consu	med
Team	Qtr	Spot	Time	Obtained	Spot	Time	How lost	PI - Yds	TOP
KSU	1st	KSU30	14:54	Kickoff	WYO33	11:25	Downs	11 - 37	03:29
KSU		KSU20	07:01	Kickoff	WYO00	06:52	<b>*TOUCHDOWN</b>	1 - 80	00:09
KSU		KSU29	04:43	Punt	WYO00	00:54	<b>*TOUCHDOWN</b>	11 - 71	03:49
KSU	2nd	KSU33	14:49	Punt	WYO18	12:21	*FIELD GOAL	6 - 49	02:28
KSU		KSU35	10:08	Punt	WYO23	07:29	Missed FG	6 - 42	02:39
KSU		KSU25	05:39	Kickoff	WYO26	04:04	Downs	5 - 49	01:35
KSU		KSU25	01:42	Kickoff	WYO00	00:24	<b>*TOUCHDOWN</b>	6 - 75	01:18
KSU	3rd	KSU21	10:23	Kickoff	WYO50	07:16	Punt	8 - 29	03:07
KSU		KSU11	02:30	Kickoff	WYO12	13:01	Missed FG	12 - 77	04:29
KSU	4th	KSU29	12:42	Kickoff	WYO00	11:13	<b>*TOUCHDOWN</b>	4 - 71	01:29
KSU		KSU30	07:24	Kickoff	WYO38	04:03	Downs	10 - 32	03:21
KSU		KSU27	03:05	Kickoff	WYO00	02:54	*TOUCHDOWN	1 - 73	00:11

Kent St.	Q1	Q2	Q3	Q4	H1	H2	Total
Time of possession	07:38	08:00	05:54	07:18	15:38	13:12	28:50
3rd down conversions	4-5	0-3	3-5	2-3	4-8	5-8	9-16
Average field position	KSU26	KSU30	KSU16	KSU29	KSU28	KSU24	KSU26
4th down conversions	0-1	0-1	0-0	0-1	0-2	0-1	0-3

## WYOMING

			Drive	Started			Drive En	Cons	Consumed		
Team	Qtr	Spot	Time	0	btained	Spot	Time	How lost	PI - Yds	ТОР	
WYO	1st	WYO33	11:25	Downs		KSU00	07:06	*TOUCHDOWN	9 - 67	04:19	
WYO		WYO30	06:47	Kickoff		WYO33	04:43	Punt	3 - 3	02:04	
WYO		WYO12	00:51	I	Kickoff	WYO16	14:49	Punt	3 - 4	01:02	
WYO	2nd	WYO38	12:10	I	Kickoff	WYO36	10:08	Punt	32	02:02	
WYO		WYO23	07:29	Field	GoalMissed	KSU00	05:39	<b>*TOUCHDOWN</b>	4 - 77	01:50	
WYO		WYO26	04:04	Downs		KSU00	01:42	<b>*TOUCHDOWN</b>	5 - 74	02:22	
WYO		WYO38	00:20	Kickoff		WYO31	00:00	Downs	47	00:20	
WYO	3rd	WYO27	14:54	Kickoff		KSU00	10:28	<b>*TOUCHDOWN</b>	8 - 73	04:26	
WYO		WYO24	07:16		Punt	KSU00	02:42	<b>*TOUCHDOWN</b>	9 - 76	04:34	
WYO	4th	WYO20	13:01	Field	GoalMissed	KSU00	12:49	<b>*TOUCHDOWN</b>	1 - 80	00:12	
WYO		WYO30	11:08	I	Kickoff	KSU27	07:29	*FIELD GOAL	7 - 43	03:39	
WYO		WYO38	04:03		Downs	KSU00	03:11	<b>*TOUCHDOWN</b>	2 - 62	00:52	
WYO		KSU41	02:53	Kickoff		KSU28	00:00	End of half	7 - 6	02:53	
Wyoming				Q1	Q2	Q3	Q4	H1	H2	Total	
Time of po	ossession		C	7:22	07:00	09:06	07:42	14:22	16:48	31:10	
3rd down d	conversion	IS		1-3	2-4	3-3	1-3	3-7	4-6	7-13	
Average fi	eld positio	n	W	WYO25 WYO31		WYO26	WYO37	WYO29	WYO33	WYO31	
4th down conversions			0-0 0-1		0-0	0-0	0-1	0-0	0-1		





			Drive S	Started		Drive E	Ended	Consumed		
Team	Qtr	Spot	Time	Obtained	Spot	Time	How lost	PI - Yds	TOP	
KSU	1st	KSU30	14:54	Kickoff	WYO33	11:25	Downs	11 - 37	03:29	
WYO		WYO33	11:25	Downs	KSU00	07:06	<b>*TOUCHDOWN</b>	9 - 67	04:19	
KSU		KSU20	07:01	Kickoff	WYO00	06:52	<b>*TOUCHDOWN</b>	1 - 80	00:09	
WYO		WYO30	06:47	Kickoff	WYO33	04:43	Punt	3 - 3	02:04	
KSU		KSU29	04:43	Punt	WYO00	00:54	<b>*TOUCHDOWN</b>	11 - 71	03:49	
WYO		WYO12	00:51	Kickoff	WYO16	14:49	Punt	3 - 4	01:02	
KSU	2nd	KSU33	14:49	Punt	WYO18	12:21	*FIELD GOAL	6 - 49	02:28	
WYO		WYO38	12:10	Kickoff	WYO36	10:08	Punt	32	02:02	
KSU		KSU35	10:08	Punt	WYO23	07:29	Missed FG	6 - 42	02:39	
WYO		WYO23	07:29	FieldGoalMissed	KSU00	05:39	<b>*TOUCHDOWN</b>	4 - 77	01:50	
KSU		KSU25	05:39	Kickoff	WYO26	04:04	Downs	5 - 49	01:35	
WYO		WYO26	04:04	Downs	KSU00	01:42	<b>*TOUCHDOWN</b>	5 - 74	02:22	
KSU		KSU25	01:42	Kickoff	WYO00	00:24	<b>*TOUCHDOWN</b>	6 - 75	01:18	
WYO		WYO38	00:20	Kickoff	WYO31	00:00	Downs	47	00:20	
WYO	3rd	WYO27	14:54	Kickoff	KSU00	10:28	<b>*TOUCHDOWN</b>	8 - 73	04:26	
KSU		KSU21	10:23	Kickoff	WYO50	07:16	Punt	8 - 29	03:07	
WYO		WYO24	07:16	Punt	KSU00	02:42	<b>*TOUCHDOWN</b>	9 - 76	04:34	
KSU		KSU11	02:30	Kickoff	WYO12	13:01	Missed FG	12 - 77	04:29	
WYO	4th	WYO20	13:01	FieldGoalMissed	KSU00	12:49	<b>*TOUCHDOWN</b>	1 - 80	00:12	
KSU		KSU29	12:42	Kickoff	WYO00	11:13	<b>*TOUCHDOWN</b>	4 - 71	01:29	
WYO		WYO30	11:08	Kickoff	KSU27	07:29	*FIELD GOAL	7 - 43	03:39	
KSU		KSU30	07:24	Kickoff	WYO38	04:03	Downs	10 - 32	03:21	
WYO		WYO38	04:03	Downs	KSU00 03:11 *TOUCHDOWN		2 - 62	00:52		
KSU		KSU27	03:05	Kickoff	WYO00	02:54	<b>*TOUCHDOWN</b>	1 - 73	00:11	
WYO		KSU41	02:53	Kickoff	KSU28	00:00	End of half	7 - 6	02:53	





### KENT ST.

Pos	##	OFFENSE	Pos	##	OFFENSE
RB	1	Cooper, Marquez	WR	5	Neyor, Isaiah
QB	7	Crum, Dustin	RB	6	Valladay, Xazavian
WR	14	Cephas, Dante	QB	15	Williams, Levi
WR	25	Poke, Ja'Shaun	WR	18	Cobbs, Joshua
OL	61	Clement, Jack	DE	58	Young, Micah
OL	67	Monnin, Nathan	OT	62	Stofer, Rudy
OL	71	Kuduk, Bill	OC	73	Cryder, Keegan
OL	75	Gregorie, Adam	OT	75	Crum, Frank
OL	77	Johnson, Daniel	OG	79	Harris, Logan
WR	82	Johnson, Nykeim	TE	80	Christensen, Parker
TE	89	Hackett, Aaron	TE	81	Welch, Treyton
Pos	##	DEFENSE	Dee		DEFENSE
	ππ	DEFENSE	Pos	##	DEFENSE
DL	## 0	West, Zayin	DB	## 6	Glinton, Keonte
		-			
DL	0	West, Zayin	DB	6	Glinton, Keonte
DL S	0 3	West, Zayin Clark, Dean	DB S	6 8	Glinton, Keonte Weber, Rome
DL S DB	0 3 5	West, Zayin Clark, Dean Sherald Jr., Keith	DB S CB	6 8 20	Glinton, Keonte Weber, Rome Hearn, Azizi
DL S DB CB	0 3 5 14	West, Zayin Clark, Dean Sherald Jr., Keith Hines, Elvis	DB S CB CB	6 8 20 21	Glinton, Keonte Weber, Rome Hearn, Azizi Coldon, C.J.
DL S DB CB LB	0 3 5 14 15	West, Zayin Clark, Dean Sherald Jr., Keith Hines, Elvis Harmon, Matt	DB S CB CB LB	6 8 20 21 28	Glinton, Keonte Weber, Rome Hearn, Azizi Coldon, C.J. Gibbs, Easton
DL S DB CB LB	0 3 5 14 15 19	West, Zayin Clark, Dean Sherald Jr., Keith Hines, Elvis Harmon, Matt Musolino, AJ	DB S CB CB LB S	6 8 20 21 28 42	Glinton, Keonte Weber, Rome Hearn, Azizi Coldon, C.J. Gibbs, Easton White, Isaac
DL S DB CB LB LB DB	0 3 5 14 15 19 21	West, Zayin Clark, Dean Sherald Jr., Keith Hines, Elvis Harmon, Matt Musolino, AJ Miller, Montre	DB S CB CB LB S LB	6 8 20 21 28 42 48	Glinton, Keonte Weber, Rome Hearn, Azizi Coldon, C.J. Gibbs, Easton White, Isaac Muma, Chad
DL S DB CB LB LB DB S	0 3 5 14 15 19 21 24	West, Zayin Clark, Dean Sherald Jr., Keith Hines, Elvis Harmon, Matt Musolino, AJ Miller, Montre Bolden, Nico	DB S CB CB LB S LB LB DE	6 8 20 21 28 42 48 88	Glinton, Keonte Weber, Rome Hearn, Azizi Coldon, C.J. Gibbs, Easton White, Isaac Muma, Chad Crall, Garrett

**WYOMING** 

#### Kent St.

11-Cook, Antoine, 12-James, Raymond, 12-Blue, Capone, 13-Orr, Keenan, 14-McQuaide, Pat, 18-Miller, Terrell, 19-Schlee, Collin, 26-Carpenter, Richie, 27-Vance, Isaac, 27-Smith, Heskin, 29-Holmes, C.J., 31-Bradford, Bryan, 32-Johns, Khalib, 33-Pierre, Marvin, 35-Coleman, Brandon, 39-Branch, Alex, 41-Price, Jabbar, 42-Williams, Leon, 45-Dulka, Adam, 47-George, Brad, 52-Davis, Saivon, 54-Allan, Sam, 56-Williams, Macyo, 60-Glass, Andrew, 73-Whaley, Zach, 80-Abram, Keshunn, 81-Walker, Devontez, 83-Buntin, Naran, 87-Junker, Hayden, 88-Floriea, Luke, 96-Smith, Josh

#### Wyoming

7-Smith, Trey, 8-Swen, Titus, 11-Wieland, Wyatt, 12-Stone, Cameron, 20-Marquez, Ryan, 25-Harrington, Blake, 26-Smith, Braden, 27-Fawaz, Ralph, 29-Cooley, Caleb, 30-McNeely, Dawaiian, 30-Coors, Buck, 31-Ekeler, Wyett, 34-Wroblewski, Tommy, 36-Driskill, Caleb, 43-Suiaunoa, Shae, 44-Jones, Victor, 46-Hoyland, John, 49-Liufau, Teagan, 53-Shay, Connor, 54-Harsh, Sabastian, 58-Bible, Latrell, 59-Omotosho, Oluwaseyi, 60-Machado, Marco, 65-Watts, Zach, 76-Pregnon, Emmanuel, 77-Tulafono, Nofoafia, 78-Velazquez, Alonzo, 82-Marcotte, Jackson, 83-Pelissier, Will, 86-Miles, Nick, 88-O'Brien, Colin, 90-Meyer, Gavin, 93-Harris, DeVonne, 95-Robinson, Caleb



# **1st Quarter**

		ist Quarter	
Wyoı	ming wins	toss and defers; KSU will receive; WYO will defend North end-zone.	
Kont	Ct drive	#46 J.Hoyland kickoff 60 yards to the KSU05 #82 N.Johnson return 25 yards to the KSU30 (#54 S.Harsh).	
		e <b>starts at 14:54</b> #1 M.Cooper rush for 4 yards gain to the KSU34 (#91 J.Pate).	
		#7 D.Crum pass incomplete.	
3-6	KSU34	#1 M.Cooper rush for 8 yards gain to the KSU42 (#42 I.White), 1ST DOWN.	R1
1-10	KSU42	#7 D.Crum pass complete to #82 N.Johnson for 2 yards to the KSU44, out of bounds.	
		#1 M.Cooper rush for 9 yards gain to the WYO47 (#96 J.Bertagnole), 1ST DOWN.	R2
1-10	WYO47	#1 M.Cooper rush for 2 yards gain to the WYO45 (#48 C.Muma), out of bounds.	-
2-8	WYO45	#1 M.Cooper rush for 8 yards gain to the WYO37 (#94 C.Godbout), 1ST DOWN.	R3
		#1 M.Cooper rush for 3 yards gain to the WYO34 (#28 E.Gibbs). #7 D.Crum sacked for loss of 6 yards to the WYO40 (#94 C.Godbout).	
3-13	WYO40	#7 D.Crum pass incomplete to #80 K.Abram PENALTY WYO Offside 5 yards from WYO40 to WYO35. NO PLAY.	
3-8	WYO35	#19 C.Schlee rush for 2 yards gain to the WYO33 (#48 C.Muma; #28 E.Gibbs).	
4-6	WYO33	#7 D.Crum pass incomplete to #14 D.Cephas broken up by #21 C.Coldon.	
		11 plays, 37 yards, 03:29	
		ve starts at 11:25	
		#6 X.Valladay rush for 8 yards gain to the WYO41 (#28 M.Lawrence-Burke; #29 C.Holmes). #15 L.Williams pass complete to #18 J.Cobbs for 9 yards to the WYO50 (#5 K.Sherald Jr.), 1ST DOWN.	P1
		#15 L.Williams pass complete to #16 3.Cobbs for 9 yards to the W1050 (#5 K.Sheraid 51.), 151 DOWN. #6 X.Valladay rush for 6 yards gain to the KSU44 (#28 M.Lawrence-Burke).	FI
2-4	KSU44	#6 X.Valladay rush for 1 yard gain to the KSU43 (#5 K.Sherald Jr.; #33 M.Pierre).	
3-3	KSU43	#15 L.Williams pass complete to #80 P.Christensen for 8 yards to the KSU35 (#28 M.Lawrence-Burke), out of bounds, 1ST	P2
		DOWN.	
1-10	KSU35	#8 T.Swen rush for 14 yards gain to the KSU21 (#33 M.Pierre), 1ST DOWN.	R3
1-10	KSU21	#15 L.Williams pass complete to #5 I.Neyor for 5 yards to the KSU16 (#14 E.Hines) PENALTY KSU Illegal Substitution 5	
1-5	KSUIIA	yards from KSU21 to KSU16. NO PLAY. #15 L.Williams rush for 1 yard gain to the KSU15, out of bounds.	
2-4	KSU15	#15 L.Williams rush for 10 yards gain to the KSU05 (#5 K.Sherald Jr.), 1ST DOWN.	R4
		#15 L.Williams rush for 5 yards gain to the KSU00 TOUCHDOWN, clock 07:06.	
		#46 J.Hoyland kick attempt good.	
		Kent St. 0, Wyoming 7.	
		9 plays, 67 yards, 04:19	
Kont	St drive	#46 J.Hoyland kickoff 62 yards to the KSU03 #25 J.Poke return 17 yards to the KSU20, out of bounds. • starts at 07:01	
		#7 D.Crum pass complete to #14 D.Cephas for 80 yards to the WYO00 TOUCHDOWN, clock 06:52, 1ST DOWN.	P4
1 10		#60 A.Glass kick attempt good.	
		Kent St. 7, Wyoming 7.	
		1 plays, 80 yards, 00:09	
		#60 A.Glass kickoff 51 yards to the WYO14 #8 T.Swen return 16 yards to the WYO30 (#35 B.Coleman).	
		/e starts at 06:47	
		#6 X.Valladay rush for 2 yards gain to the WYO32 (#33 M.Pierre; #52 S.Davis). #8 T.Swen rush for 2 yards gain to the WYO34 (#3 D.Clark; #53 A.Huntington).	
		#15 L.Williams sacked for loss of 1 yard to the WYO33 (#52 S.Davis).	
4-7	WYO33	#27 R.Fawaz punt 52 yards to the KSU15 #82 N.Johnson return 14 yards to the KSU29 (#31 W.Ekeler; #12 C.Stone).	
		3 plays, 3 yards, 02:04	
		starts at 04:43	
1-10	KSU29	#1 M.Cooper rush for 5 yards gain to the KSU34 (#94 C.Godbout).	
		PENALTY KSU False Start (#73 Z.Whaley) 5 yards from KSU34 to KSU29. NO PLAY.	
2-10 3-6	KSU29	#1 M.Cooper rush for 4 yards gain to the KSU33 (#48 C.Muma). #7 D.Crum rush for 10 yards gain to the KSU43 (#48 C.Muma; #49 T.Liufau), 1ST DOWN.	R5
		#1 M.Cooper rush for 3 yards gain to the KSU46 (#48 C.Muma).	115
2-7	KSU46	#7 D.Crum rush for 7 yards gain to the WYO47, End Of Play, 1ST DOWN, PENALTY WYO UNR: Unnecessary Roughness	RX7
		(#49 T.Liufau) 15 yards from WYO47 to WYO32, 1ST DOWN.	
	WYO32	#7 D.Crum pass complete to #82 N.Johnson for 5 yards to the WYO27 (#48 C.Muma).	
2-5		#1 M.Cooper rush for 2 yards gain to the WYO25 (#28 E.Gibbs).	<b>D</b> 2
3-3		#1 M.Cooper rush for 7 yards gain to the WYO18 (#8 R.Weber), 1ST DOWN. #7 D.Crum pass complete to #14 D.Cephas for 1 yard to the WYO17 (#21 C.Coldon).	R8
2-9		#7 D.Crum pass complete to #14 D.Cephas for 1 yard to the WYO17 (#21 C.Coldon). #7 D.Crum pass complete to #1 M.Cooper for 5 yards to the WYO12 (#48 C.Muma).	
2-9 3-4		#7 D.Crum rush for 12 yards gain to the WYO00 TOUCHDOWN, clock 00:54, 1ST DOWN.	R9
	WY003	#60 A.Glass kick attempt good.	
		Kent St. 14, Wyoming 7.	
		11 plays, 71 yards, 03:49	
		400 A Class kickett CO younds to the WIVOOF #0 D Weber return 7 younds to the WIVO10 (#00 D Connenter), but of bounds	

#60 A.Glass kickoff 60 yards to the WYO05 #8 R.Weber return 7 yards to the WYO12 (#26 R.Carpenter), out of bounds. Wyoming drive starts at 00:51

1-10 WYO12 #6 X.Valladay rush for 1 yard gain to the WYO13 (#32 K.Johns).
2-9 WYO13 #6 X.Valladay rush for 3 yards gain to the WYO16 (#33 M.Pierre).

Time				1st D	owns		Conve	ersions			
Summary	Score	Poss	R	Р	Х	т	3rd	4td	Rushing	Passing	Penalties
Kent St.	14	07:38	7	1	1	9	4-5	0-1	16-80	5-7-0-93	2-10
Wyoming	7	07:22	2	2	0	4	1-2	0-0	12-52	2-2-0-17	2-20





14-7

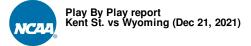
FIRST QUARTER									KSU				WYC	)	
Score									14				7		
FIRST DOWNS									9				4		
RUSHES-YARDS (NET)									16-80				12-5	2	
PASSING YDS (NET)									93				17		
Passes Cmp-Att-Int									5-7-0				2-2-(	)	
TOTAL OFFENSE PLAY	YS-YAI	RDS						2	23-173				14-6	9	
Fumble Returns-Yards									0-0				0-0		
Punt Returns-Yards									1-14				0-0		
Kickoff Returns-Yards									2-42				2-23	3	
Interception Returns-Yard	ds								0-0				0-0		
Punts (Number-Avg)									0-0.0				1-52.	0	
Fumbles-Lost									0-0				0-0		
Penalties-Yards									2-10				2-20	)	
Possession Time									07:38				07:2	2	
Third-Down Conversions									4 of 5				1 of	2	
Fourth-Down Conversion	s								0 of 1				0 of	0	
Red-Zone Scores-Chance	es								1-1				1-1		
	KENT ST.								WYOMING						
Rushing	No.	Gain	Loss	Net	TD	Lg	Avg	Rushing	No.	Gain	Loss	Net	TD	Lg	Av
Marquez Cooper	11	55	0	55	0	9	5.0	Titus Swen	3	26	0	26	0	14	8.
Dustin Crum	4	29	6	23	1	12	5.8	Xazavian Valladay	6	21	0	21	0	8	3.
Collin Schlee	1	2	0	2	0	2	2.0	Levi Williams	3	6	1	5	1	5	1.
Passing	C-A-I	١	′ds T	D	Long		Sack	Passing	C-A	-I Y	íds T	D	Lon	g	Sack
Dustin Crum	5-7-0		93	1	80		1	Levi Williams	2-2-	0	17	0	9		1
Receiving	TAR	No.	Yards	YA	с т	D	Long	Receiving	TAR	No.	Yards	YA	C	TD	Long
Dante Cephas	3	2	81	38	; 1	1	80	Joshua Cobbs	1	1	9	2	2	0	9
Nykeim Johnson	2	2	7	4	(	)	5	Parker Christensen	1	1	8	5	5	0	8
Marquez Cooper	1	1	5	8	(	)	5								
Punting	No.	Yds	Avg	Lon	g l	n20	ТВ	Punting	No.	Yds	Avg	Lor	ng	In20	TE
								Ralph Fawaz	1	52	52.0	52	2	0	0
Punt Returns	No.		Yards	Т	D	L	ong	Punt Returns	No.		Yards	•	TD	L	ong
Nykeim Johnson	1		14		0		14								
Kick Returns	No.		Yards	Т	D	L	ong	Kick Returns	No.		Yards	•	TD	L	ong
Nykeim Johnson	1		25	(	C		25	Titus Swen	1		16		0		16
Ja'Shaun Poke	1		17	(	C		17	Rome Weber	1		7		0		7
Tackles	U.	A-A	Total	:	Sacks		TFL	Tackles	UA	-A	Total	;	Sacks TFL		
Marvin Pierre	2	2-2	4		0.0		0.0	Chad Muma	5-	2	7			0.0	
Keith Sherald Jr.	2	2-1	3		0.0		0.0	Cole Godbout	3-	0	3		1.0 1.0		
Mandela Lawrence-Burke		2-1	3		0.0		0.0	Easton Gibbs	2-		3		0.0		0.0
Saivon Davis		-1	2		1.0		1.0	C.J. Coldon	- 1-		1		0.0		0.0
Qtr Time Scoring Pla			-							-			0.0		V-I
1st 07:06 WYO - #15 L		ms 5 v	d rush (#4	6 J.Ho	/land k	ick)	9-67. 04:19	)							0-7
1st 06:52 KSU - #14 D			,												7-7
101 00.02 1100 - #14 D		13 00 y	a pass in	<i>πι</i> L		(#00	71.01255 KI	00, 00.03							1-1

1st 00:54 KSU - #7 D.Crum 12 yd rush (#60 A.Glass kick), 11-71, 03:49



		2nd Quarter	
3-6	WYO16	#15 L.Williams pass incomplete to #80 P.Christensen.	
4-6	WYO16	#27 R.Fawaz punt 51 yards to the KSU33. 3 plays, 4 yards, 01:02	
		starts at 14:49	
1-10	KSU33	#31 B.Bradford rush for 10 yards gain to the KSU43 (#44 V.Jones), 1ST DOWN. #31 B.Bradford rush for 54 yards gain to the WYO03 (#6 K.Glinton), 1ST DOWN.	R10 R11
		#7 D.Crum pass incomplete to #14 D.Cephas broken up by #20 A.Hearn.	
2-G	WYO03	#7 D.Crum rush for 4 yards loss to the WYO07 (#28 E.Gibbs; #49 T.Liufau).	
3-G 3-G	WYO07 WYO12	PENALTY KSU False Start (#71 B.Kuduk) 5 yards from WYO07 to WYO12. NO PLAY. #7 D.Crum sacked for loss of 6 yards to the WYO18 (#48 C.Muma, #88 G.Crall).	
		#60 A.Glass field goal attempt from 36 yards GOOD, clock 12:21.	
		Kent St. 17, Wyoming 7. 6 plays, 49 yards, 02:28	
Wyo	mina driv	#60 A.Glass kickoff 65 yards to the WYO00 #8 R.Weber return 38 yards to the WYO38 (#19 A.Musolino). re starts at 12:10	
		#5 I.Neyor rush for 6 yards loss to the WYO32 fumbled by #5 I.Neyor at WYO34 recovered by WYO #5 I.Neyor at WYO32, End Of Play.	
		#6 X.Valladay rush for 9 yards gain to the WYO41 (#28 M.Lawrence-Burke).	
3-7 4-12	WYO41 WYO36	#15 L.Williams sacked for loss of 5 yards to the WYO36 (#52 S.Davis). #27 R.Fawaz punt 29 yards to the KSU35, out of bounds.	
		3 plays, -2 yards, 02:02	
		starts at 10:08 #7 D.Crum pass incomplete to #82 N.Johnson PENALTY WYO Pass Interference 9 yards from KSU35 to KSU44, 1ST	X12
		DOWN. NO PLAY.	
		#19 C.Schlee pass complete to #14 D.Cephas for 21 yards to the WYO35, End Of Play, 1ST DOWN. #7 D.Crum sacked for loss of 10 yards to the WYO45 (#88 G.Crall).	P13
		#7 D.Crum pass incomplete to #14 D.Cephas PENALTY WYO Pass Interference (#20 A.Hearn) 15 yards from WYO45 to WYO30, 1ST DOWN. NO PLAY.	X14
		#19 C.Schlee pass incomplete to #82 N.Johnson PENALTY KSU Ineligible Downfield on Pass 5 yards from WYO30 to WYO35. NO PLAY.	
1-15	WYO35	PENALTY KSU False Start offsetting WYO Offside offsetting. NO PLAY. #31 B.Bradford rush for 3 yards gain to the WYO32 (#48 C.Muma; #94 C.Godbout).	
2-12	WYO32	#31 B.Bradford rush for 7 yards gain to the WYO25 (#20 A.Hearn), out of bounds.	
3-5	WYO25	#31 B.Bradford rush for 2 yards gain to the WYO23 (#94 C.Godbout).	
4-3	WYO23	#60 A.Glass field goal attempt from 33 yards NO GOOD, clock 07:29. 6 plays, 42 yards, 02:39	
		ve starts at 07:29	55
1-10	WYO23 WYO42	#15 L.Williams rush for 19 yards gain to the WYO42 (#19 A.Musolino), 1ST DOWN. #8 T.Swen rush for 0 yards to the WYO42 (#11 A.Cook).	R5
2-10	WYO42	#15 L.Williams pass complete to #18 J.Cobbs for 8 yards to the WYO50 (#3 D.Clark), out of bounds.	
3-2	WYO50	#15 L.Williams rush for 50 yards gain to the KSU00 TOUCHDOWN, clock 05:39, 1ST DOWN. #46 J.Hoyland kick attempt good.	R6
	10000	Kent St. 17, Wyoming 14.	
		4 plays, 77 yards, 01:50	
Kent	St. drive	#46 J.Hoyland kickoff 65 yards to the KSU00, Touchback. • starts at 05:39	
1-10	KSU25	#1 M.Cooper rush for 47 yards gain to the WYO28 (#8 R.Weber), out of bounds, 1ST DOWN.	R15
		#7 D.Crum pass incomplete to #14 D.Cephas. #7 D.Crum pass complete to #25 J.Poke for 6 yards to the WYO22, End Of Play.	
3-4		#1 M.Cooper rush for 1 yard gain to the WYO21 (#94 C.Godbout).	
4-3		#1 M.Cooper rush for 5 yards loss to the WYO26 (#42 I.White).	
Wyo	ming driv	<i>5 plays, 49 yards, 01:35</i> ve starts at 04:04	
		#6 X.Valladay rush for 0 yards to the WYO26 (#52 S.Davis).	
2-10	WYO26	#15 L.Williams pass complete to #81 T.Welch for 15 yards to the WYO41 (#5 K.Sherald Jr.) PENALTY WYO Ineligible Downfield on Pass 5 yards from WYO26 to WYO21. NO PLAY.	
2-15	WYO21	#15 L.Williams pass complete to #5 I.Neyor for 13 yards to the WYO34 (#3 D.Clark).	
		#15 L.Williams pass complete to #80 P.Christensen for 15 yards to the WYO49 (#3 D.Clark; #21 M.Miller), out of bounds, 1ST DOWN.	P7
1-10 2-1		#6 X.Valladay rush for 9 yards gain to the KSU42 (#3 D.Clark), out of bounds. #15 L.Williams pass complete to #5 I.Neyor for 42 yards to the KSU00 TOUCHDOWN, clock 01:42, 1ST DOWN.	P8
	KSU03	#46 J.Hoyland kick attempt good.	
		Kent St. 17, Wyoming 21.	
			-
Kont	Ct drive	<i>5 plays, 74 yards, 02:22</i> #46 J.Hoyland kickoff 65 yards to the KSU00, Touchback.	
		<i>5 plays, 74 yards, 02:22</i> #46 J.Hoyland kickoff 65 yards to the KSU00, Touchback. • <b>starts at 01:42</b>	P16
1-10 1-10	KSU25 KSU47	5 plays, 74 yards, 02:22 #46 J.Hoyland kickoff 65 yards to the KSU00, Touchback. • starts at 01:42 #7 D.Crum pass complete to #82 N.Johnson for 22 yards to the KSU47 (#8 R.Weber), 1ST DOWN. #7 D.Crum pass incomplete.	_
1-10 1-10 2-10	KSU25 KSU47 KSU47	5 plays, 74 yards, 02:22 #46 J.Hoyland kickoff 65 yards to the KSU00, Touchback. • starts at 01:42 #7 D.Crum pass complete to #82 N.Johnson for 22 yards to the KSU47 (#8 R.Weber), 1ST DOWN. #7 D.Crum pass incomplete. #7 D.Crum rush for 37 yards gain to the WYO16 (#8 R.Weber), out of bounds, 1ST DOWN.	R17
1-10 1-10 2-10 1-10	KSU25 KSU47 KSU47 WYO16	5 plays, 74 yards, 02:22 #46 J.Hoyland kickoff 65 yards to the KSU00, Touchback. starts at 01:42 #7 D.Crum pass complete to #82 N.Johnson for 22 yards to the KSU47 (#8 R.Weber), 1ST DOWN. #7 D.Crum pass incomplete. #7 D.Crum rush for 37 yards gain to the WYO16 (#8 R.Weber), out of bounds, 1ST DOWN. #7 D.Crum rush for 12 yards gain to the WYO04 (#42 I.White), 1ST DOWN. #1 M.Cooper rush for 1 yard gain to the WYO03 (#48 C.Muma; #94 C.Godbout).	_
1-10 1-10 2-10 1-10	KSU25 KSU47 KSU47 WYO16 WYO04	5 plays, 74 yards, 02:22 #46 J.Hoyland kickoff 65 yards to the KSU00, Touchback. • starts at 01:42 #7 D.Crum pass complete to #82 N.Johnson for 22 yards to the KSU47 (#8 R.Weber), 1ST DOWN. #7 D.Crum pass incomplete. #7 D.Crum rush for 37 yards gain to the WYO16 (#8 R.Weber), out of bounds, 1ST DOWN. #7 D.Crum rush for 12 yards gain to the WYO04 (#42 I.White), 1ST DOWN.	R17

POWERED BY **Senius sports** 



WYO03 #60 A.Glass kick attempt good.

### Kent St. 24, Wyoming 21.

6 plays, 75 yards, 01:18 PENALTY KSU UNS: Unsportsmanlike Conduct (#25 J.Poke) 15 yards from KSU35 to KSU20. NO PLAY. #60 A.Glass kickoff 58 yards to the WYO22 #8 T.Swen return 16 yards to the WYO38 (#19 A.Musolino).

#### Wyoming drive starts at 00:20

1-10 WYO38 #15 L.Williams rush for 5 yards gain to the WYO43 (#29 C.Holmes), out of bounds.

WYO43 #15 L.Williams pass incomplete to #18 J.Cobbs. 2-5

WYO43 #15 L.Williams sacked for loss of 17 yards to the WYO26 (#53 A.Huntington). 3-5

(00:01) Timeout by KSU.

4-22 WYO26 #6 X.Valladay rush for 5 yards gain to the WYO31 (#28 M.Lawrence-Burke). 4 plays, -7 yards, 00:20

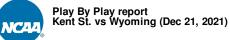
Time				1st D	owns		Conve	ersions				
Summary	Score	Poss	R	Р	Х	т	3rd	4td	Rushing	Passing	Penalties	
Kent St.	10	08:00	5	2	2	9	0-3	0-1	14-149	4-7-0-52	3-25	
Wyoming	14	07:00	2	2	0	4	2-5	0-1	11-69	4-6-0-78	3-29	





SECOND QUARTER								KSU				WYC	)	
Score								10				14		
FIRST DOWNS								9				4		
RUSHES-YARDS (NE	ET)							4-149				11-69	9	
PASSING YDS (NET)	)							52				78		
Passes Cmp-Att-Int								4-7-0				4-6-0	)	
TOTAL OFFENSE PL	AYS-YA	RDS					:	21-201				17-14	7	
Fumble Returns-Yards	6							0-0				0-0		
Punt Returns-Yards								0-0				0-0		
Kickoff Returns-Yards	;							0-0				2-54		
Interception Returns-Y	ards							0-0				0-0		
Punts (Number-Avg)								0-0.0				2-40.	0	
umbles-Lost								0-0				1-0		
Penalties-Yards								3-25				3-29		
Possession Time								08:00				07:00	)	
Third-Down Conversio	ns							0 of 3				2 of \$	5	
Fourth-Down Conversion	ions							0 of 1				0 of <sup>-</sup>	1	
Red-Zone Scores-Cha	inces							2-2				0-0		
		KENT	ST.					,	WYOI	MING				
Rushing	No.	Gain	Loss	Net T	D Lg	Avg	Rushing	No.	Gain	Loss	Net	TD	Lg	Av
Bryan Bradford	5	76	0	76 (	0 54	15.2	Levi Williams	5	74	22	52	1	50	10.
Marquez Cooper	4	49	5	44 (	0 47	11.0	Xazavian Valladay	4	23	0	23	0	9	5.8
Dustin Crum	5	49	20	29 (	0 37	5.8	Titus Swen	1	0	0	0	0	0	0.0
							Isaiah Neyor	1	0	6	-6	0	0	-6.
Passing	C-A-I	١	/ds T	D Lo	ong	Sack	Passing	C-A-	<b>י</b> ا	Yds 1	ГD	Long	3	Sack
Dustin Crum	3-6-0		31	1 :	22	2	Levi Williams	4-6-0	)	78	1	42		2
Collin Schlee	1-1-0		21	0 2	21	0								
Receiving	TAR	No.	Yards	YAC	TD	Long	Receiving	TAR	No.	Yards	Y A	C	TD	Long
Ja'Shaun Poke	2	2	9	1	1	6	Isaiah Neyor	2	2	55	1	4	1	42
Nykeim Johnson	1	1	22	10	0	22	Parker Christensen	2	1	15	1	4	0	15
Dante Cephas	3	1	21	6	0	21	Joshua Cobbs	2	1	8	2	2	0	8
Punting	No.	Yds	Avg	Long	In20	ТВ	Punting	No.	Yds	Avg	Lor	ng	In20	TE
_							Ralph Fawaz	2	80	40.0	51	-	0	0
Punt Returns	No.		Yards	TD		Long	Punt Returns	No.		Yards	•	TD	L	ong
Kick Returns	No.		Yards	TD		Long	Kick Returns	No.		Yards	-	TD	L	ong
						•	Rome Weber	1		38		0		38
							Titus Swen	1		16		0		16
Tackles	U.	A-A	Total	Sa	cks	TFL	Tackles	UA-	Δ	Total	9	Sacks		TFL
Dean Clark		3-1	4		).0	0.0	Cole Godbout	2-2		4		0.0		0.0
AJ Musolino		3-0	3		).0	0.0	Chad Muma	0-3		3		0.5		0.5
Mandela Lawrence-Bu		2-0	2		).0	0.0	Rome Weber	3-0		3		0.0		0.0
Saivon Davis		2-0	2		.0	1.0	Garrett Crall	1-1		2		1.5		1.5
Qtr Time Scoring		. 0	2	1	.0	1.0	Ganett Orali	1-1		2		1.5		V-H
	•	26 114	EG 6 40	02.29										
2nd 12:21 KSU - #6					land lite	() 1 77 01 F	50							3-0
2nd 05:39 WYO - #1			•			,								3-7
2nd 01:42 WYO - #5														3-14 10-1
2nd 00:24 KSU - #2														





		3rd Quarter	
		#60 A.Glass kickoff 61 yards to the WYO04 #8 T.Swen return 23 yards to the WYO27 (#33 M.Pierre).	
Wyor	ning driv	ve starts at 14:54	
1-10	WYO27	#6 X.Valladay rush for 6 yards gain to the WYO33 (#28 M.Lawrence-Burke).	
2-4	WYO33	#15 L.Williams rush for 2 yards gain to the WYO35 (#41 J.Price).	
3-2	WYO35	#6 X.Valladay rush for 3 yards gain to the WYO38 (#15 M.Harmon), 1ST DOWN.	R9
1-10	WYO38	#6 X.Valladay rush for 1 yard loss to the WYO37 (#53 A.Huntington; #41 J.Price).	
		#5 I.Neyor rush for 7 yards gain to the WYO44 (#14 E.Hines; #33 M.Pierre).	
		#15 L.Williams pass complete to #5 I.Neyor for 20 yards to the KSU36 (#29 C.Holmes), 1ST DOWN.	P10
		#6 X.Valladay rush for 9 yards gain to the KSU27 (#28 M.Lawrence-Burke).	
2-1		#15 L.Williams rush for 27 yards gain to the KSU00 TOUCHDOWN, clock 10:28, 1ST DOWN.	R11
	KSU03	#46 J.Hoyland kick attempt good.	
		Kent St. 24, Wyoming 28.	
		8 plays, 73 yards, 04:26	
14	<b>.</b>	#46 J.Hoyland kickoff 63 yards to the KSU02 #25 J.Poke return 19 yards to the KSU21 (#30 B.Coors), out of bounds.	
		starts at 10:23	
		#1 M.Cooper rush for 5 yards gain to the KSU26 (#94 C.Godbout).	
		#7 D.Crum pass incomplete to #14 D.Cephas.	Dia
3-5		#7 D.Crum pass complete to #82 N.Johnson for 9 yards to the KSU35 (#8 R.Weber), 1ST DOWN.	P19
		#7 D.Crum pass complete to #82 N.Johnson for 7 yards to the KSU42 (#42 I.White).	DOO
		#1 M.Cooper rush for 11 yards gain to the WYO47 (#28 E.Gibbs), 1ST DOWN.	R20
		#7 D.Crum pass incomplete to #82 N.Johnson. #1 M.Cooper rush for 2 yards gain to the WYO45 (#8 R.Weber).	
		PENALTY KSU False Start 5 yards from WYO45 to WYO50. NO PLAY.	
		#7 D.Crum rush for 0 yards to the WYO50 (#88 G.Crall).	
		#96 J.Smith punt 26 yards to the WYO24.	
4 10	1000	8 plays, 29 yards, 03:07	
Wvor	nina driv	ve starts at 07:16	
		#8 T.Swen rush for 2 yards loss to the WYO22 (#14 E.Hines) PENALTY KSU Face Mask 15 yards from WYO24 to	X12
		WY039, 1ST DOWN, NO PLAY.	
1-10	WYO39	#8 T.Swen rush for 1 yard loss to the WYO38 (#33 M.Pierre; #5 K.Sherald Jr.) PENALTY KSU Targeting (#5 K.Sherald	X13
		Jr.) 15 yards from WYO39 to KSU46, 1ST DOWN. NO PLAY.	
1-10	KSU46	#15 L.Williams pass complete to #5 I.Neyor for 4 yards to the KSU42 (#21 M.Miller).	
2-6		#6 X.Valladay rush for 3 yards gain to the KSU39 (#33 M.Pierre).	
3-3	KSU39	#7 T.Smith rush for 9 yards gain to the KSU30 (#3 D.Clark), 1ST DOWN.	R14
1-10	KSU30	#7 T.Smith rush for 7 yards gain to the KSU23 (#3 D.Clark).	
		#15 L.Williams rush for 4 yards gain to the KSU19 (#21 M.Miller), 1ST DOWN.	R15
1-10	KSU19	#15 L.Williams pass complete to #5 I.Neyor for 8 yards to the KSU11 (#3 D.Clark).	
		#15 L.Williams rush for 5 yards gain to the KSU06 (#53 A.Huntington), 1ST DOWN.	R16
		#15 L.Williams rush for 3 yards gain to the KSU03 (#19 A.Musolino).	
2-G	KSU03	#6 X.Valladay rush for 3 yards gain to the KSU00 TOUCHDOWN, clock 02:42.	
· · · · · ·	KSU03	#46 J.Hoyland kick attempt good.	
L		Kent St. 24, Wyoming 35.	
		9 plays, 76 yards, 04:34	
		#46 J.Hoyland kickoff 65 yards to the KSU00 #25 J.Poke return 31 yards to the KSU31 (#12 C.Stone) PENALTY KSU	

หอบ31 (#12 C.Stone) PENALTY KSU оке Holding 10 yards from KSU21 to KSU11. Kent St. drive starts at 02:30

1-10	WYO44	#1 M.Cooper rush for 6 yards gain to the WYO38 (#28 E.Gibbs; #44 V.Jones).	
		Unnecessary Roughness (#44 V.Jones) 15 yards from KSU41 to WYO44, 1ST DOWN.	
3-5	KSU31	#31 B.Bradford rush for 10 yards gain to the KSU41 (#48 C.Muma; #28 E.Gibbs), 1ST DOWN, PENALTY WYO UNR:	RX23
2-5	KSU31	#7 D.Crum pass incomplete to #25 J.Poke.	
1-10	KSU26	#7 D.Crum pass complete to #82 N.Johnson for 5 yards to the KSU31 (#28 E.Gibbs), out of bounds.	
3-18			R21
		(01:05) Timeout by KSU.	
2-18	KSU03	#31 B.Bradford rush for 0 yards to the KSU03 (#44 V.Jones).	
		#7 D.Crum sacked for loss of 3 yards to the KSU03 (#42 I.White).	
		NO PLAY.	
1-10	KSU11	#7 D.Crum pass incomplete to #14 D.Cephas PENALTY KSU Ineligible Downfield on Pass 5 yards from KSU11 to KSU06.	
Kent	St. unve		

		1st D	owns		Conve	ersions					
Summary	Score	Poss	R	Р	Х	т	3rd	4td	Rushing	Passing	Penalties
Kent St.	0	05:54	3	1	1	5	3-4	0-0	9-54	3-6-0-21	5-50
Wyoming	14	09:06	5	1	2	8	3-3	0-0	14-87	3-3-0-32	1-15



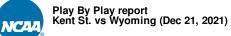


0-14

THIRD QUARTER									KSU				WYC	)		
Score									0				14			
FIRST DOWNS									5				8			
RUSHES-YARDS (NE	T)								9-54				14-87	7		
PASSING YDS (NET)									21				32			
Passes Cmp-Att-Int									3-6-0				3-3-0	)		
TOTAL OFFENSE PL	AYS-YAF	RDS							15-75				17-11	9		
Fumble Returns-Yards									0-0				0-0			
Punt Returns-Yards									0-0				0-0			
Kickoff Returns-Yards									2-40				1-23			
Interception Returns-Y	ards								0-0				0-0			
Punts (Number-Avg)									1-26.0				0-0.0	)		
Fumbles-Lost									0-0				0-0			
Penalties-Yards									5-50				1-15			
Possession Time									05:54				09:06	3		
Third-Down Conversion	าร								3 of 4				3 of 3	3		
Fourth-Down Conversion	ons								0 of 0				0 of (	C		
Red-Zone Scores-Cha	nces								0-1				1-1			
		KENT	ST.						,	WYON	IING					
Rushing	No.	Gain	Loss	Net	TD	Lg	Avg	Rushing	No.	Gain	Loss	Net	TD	Lg	Av	
Bryan Bradford	3	33	0	33	0	23	11.0	Levi Williams	5	41	0	41	1	27	8.2	
Marquez Cooper	4	24	0	24	0	11	6.0	Xazavian Valladay	6	24	1	23	1	9	3.8	
Dustin Crum	2	0	3	-3	0	0	-1.5	Trey Smith	2	16	0	16	0	9	8.0	
								Isaiah Neyor	1	7	0	7	0	7	7.0	
Passing	C-A-I	Y	′ds 1	D	Long	3	Sack	Passing	C-A-I	Y	ds T	D	Long	3	Sack	
Dustin Crum	3-6-0	:	21	0	9	-	1	Levi Williams	3-3-0	3	32	0	20	-	0	
Receiving	TAR	No.	Yards	Y	AC	TD	Long	Receiving	TAR	No.	Yards	YA	C	TD	Long	
Nykeim Johnson	4	3	21	(	6		9	Isaiah Neyor	3	3 32		2 29		0	20	
Dante Cephas	1	0	0	(	0	0	0	-								
Ja'Shaun Poke	1	0	0	(	0	0	0									
Punting	No.	Yds	Avg	Loi	ng	In20	ТВ	Punting	No.	Yds	Avg	Lor	ng	In20	TE	
Josh Smith	1	26	26.0	26	6	0	0						-			
Punt Returns	No.		Yards		TD	L	ong	Punt Returns	No.		Yards		TD	L	ong	
Kick Returns	No.		Yards		TD		ong	Kick Returns	No.		Yards		TD		Long	
Ja'Shaun Poke			0	21		Titus Swen	1		23		0	23				
Tackles	UA-A Total			Sacks		TFL	Tackles	UA-	A	-		Sacks				
Dean Clark	3-0		3		0.0		0.0	Easton Gibbs	2-3		5	0.0		-		
Marvin Pierre	2-1		3		0.0		0.0	Isaac White	2-0		2		1.0		1.0	
Adin Huntington	1-1		2	0.0			0.5	Rome Weber	2-0		2	0.0				
Jabbar Price	1-1		2		0.0		0.5	Victor Jones	1-1		2		0.0		0.0	
Qtr Time Scoring F			-		0.0		0.0		1-1		-		0.0		0.0 V-H	
															v-r	

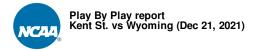
3rd 02:42 WYO - #6 X.Valladay 3 yd rush (#46 J.Hoyland kick), 9-76, 04:34





## 4th Quarter

	(01:05) Timeout by KSU. WYO38 PENALTY KSU False Start (#67 N.Monnin) 5 yards from WYO38 to WYO43. NO PLAY.	
2-9 V	NYO43 #7 D.Crum pass complete to #80 K.Abram for 23 yards to the WYO20 (#20 A.Hearn), out of bounds, 1ST DOWN. NYO20 #82 N.Johnson rush for 7 yards gain to the WYO13, out of bounds.	P24
	NYO13 #1 M.Cooper rush for 3 yards loss to the WYO16 (#94 C.Godbout).	
3-6 V	NYO16 #19 C.Schlee rush for 4 yards gain to the WYO12 (#28 E.Gibbs; #48 C.Muma).	
4-2 V	NYO12 #60 A.Glass field goal attempt from 29 yards NO GOOD, clock 13:01. 12 plays, 77 yards, 04:29	
Wyomi	ing drive starts at 13:01	
1-10 V	NYO20 #15 L.Williams rush for 80 yards gain to the KSU00 TOUCHDOWN, clock 12:49, 1ST DOWN.	R17
r	KSU03 #46 J.Hoyland kick attempt good. Kent St. 24, Wyoming 42.	
	1 plays, 80 yards, 00:12	
Kont S	#46 J.Hoyland kickoff 63 yards to the KSU02 #25 J.Poke return 27 yards to the KSU29 (#7 T.Smith).	
	(SU29 #19 C.Schlee pass complete to #82 N.Johnson for 51 yards to the WYO20, out of bounds, 1ST DOWN.	P25
1-10 V	NYO20 #25 J.Poke rush for 2 yards gain to the WYO18 (#42 I.White).	
2-8 V	NYO18 #7 D.Crum rush for 12 yards gain to the WYO06 (#20 A.Hearn), 1ST DOWN. NYO06 #7 D.Crum pass complete to #87 H.Junker for 6 yards to the WYO00 TOUCHDOWN, clock 11:13.	R26
	NYO03 #60 A.Glass kick attempt good.	<u> </u>
	Kent St. 31, Wyoming 42.	
	<i>4 plays, 71 yards, 01:29</i> #60 A.Glass kickoff 41 yards to the WYO24 #86 N.Miles return 6 yards to the WYO30 (#12 C.Blue).	
	ing drive starts at 11:08	_
	NYO30 #8 T.Swen rush for 11 yards gain to the WYO41 (#53 A.Huntington), 1ST DOWN. NYO41 #6 X.Valladay rush for 9 yards gain to the WYO50 (#52 S.Davis; #3 D.Clark).	R18
2-1 V	NYO50 #15 L.Williams rush for 14 yards gain to the KSU36 (#3 D.Clark; #14 E.Hines), 1ST DOWN.	R19
1-10 k	KSU36 #5 I.Neyor rush for 7 yards gain to the KSU29 (#3 D.Clark), out of bounds.	
	(SU29 #8 T.Swen rush for 2 yards gain to the KSU27 (#28 M.Lawrence-Burke; #19 A.Musolino). (SU27 #8 T.Swen rush for 0 yards to the KSU27 (#19 A.Musolino; #3 D.Clark). The previous play is under review. The ruling on	
	the field stands.	
4-1 k	KSU27 #46 J.Hoyland field goal attempt from 44 yards GOOD, clock 07:29. Kent St. 31, Wyoming 45.	
l	7 plays, 43 yards, 03:39	
Kont S	#46 J.Hoyland kickoff 59 yards to the KSU06 #1 M.Cooper return 24 yards to the KSU30 (#54 S.Harsh), out of bounds. it. drive starts at 07:24	
	(SU30 #1 M.Cooper rush for 3 yards loss to the KSU27 (#96 J.Bertagnole).	
2-13 k	(SU27 #1 M.Cooper rush for 2 yards gain to the KSU29 (#48 C.Muma; #44 V.Jones).	
	KSU29 #7 D.Crum pass complete to #14 D.Cephas for 14 yards to the KSU43 (#28 E.Gibbs; #42 I.White), 1ST DOWN. KSU43 #7 D.Crum rush for 3 yards gain to the KSU46 (#94 C.Godbout).	P27
	(SU46 #7 D.Crum pass complete to #88 L.Floriea for 4 yards to the KSU50 (#21 C.Coldon; #8 R.Weber).	
	(SU50 #1 M.Cooper rush for 6 yards gain to the WYO44 (#44 V.Jones), 1ST DOWN.	R28
2-10 V	NYO44   #7 D.Crum pass incomplete. NYO44   #7 D.Crum rush for 6 yards gain to the WYO38, out of bounds.	
3-4 V	VYO38 #1 M.Cooper rush for 0 yards to the WYO38 (#90 G.Meyer).	
4-4 V	NYO38 #7 D.Crum pass incomplete to #25 J.Poke. 10 plays, 32 yards, 03:21	
	ing drive starts at 04:03	
1-10 V 2-2 V	NYO38 #15 L.Williams rush for 8 yards gain to the WYO46, End Of Play. NYO46 #15 L.Williams rush for 4 yards gain to the WYO50 (#50 C.West) PENALTY KSU Illegal Substitution 5 yards from WYO46 to	¥20
2-2 V	KSU49, 1ST DOWN. NO PLAY.	720
	(SU49 #7 T.Smith rush for 49 yards gain to the KSU00 TOUCHDOWN, clock 03:11, 1ST DOWN.	R21
r	KSU03 #46 J.Hoyland kick attempt good. Kent St. 31, Wyoming 52.	
	2 plays, 62 yards, 00:52	<u> </u>
Kent S	#46 J.Hoyland kickoff 62 yards to the KSU03 #1 M.Cooper return 24 yards to the KSU27 (#96 J.Bertagnole). it. drive starts at 03:05	
	(SU27 #7 D.Crum pass complete to #81 D.Walker for 73 yards to the WYO00 TOUCHDOWN, clock 02:54, 1ST DOWN.	P29
	NYO03 #60 A.Glass kick attempt good.	
	Kent St. 38, Wyoming 52. 1 plays, 73 yards, 00:11	
	(02:54) Timeout by WYO.	
	(02:54) Timeout by KSU. #60 A.Glass onside kickoff 6 yards to the KSU41, End Of Play.	
Wyomi	ing drive starts at 02:53	
	(SU41 #6 X.Valladay rush for 9 yards gain to the KSU32, End Of Play PENALTY WYO Holding 10 yards from KSU41 to WYO49.	
2-10 k	NYO49 #6 X.Valladay rush for 10 yards gain to the KSU41 (#35 B.Coleman). KSU41 #7 T.Smith rush for 2 yards gain to the KSU39 (#52 S.Davis).	
	(01:57) Timeout by KŚU.	Dee
3-8 k 1-10 k	(SU39 #8 T.Swen rush for 9 yards gain to the KSU30 (#3 D.Clark), out of bounds, 1ST DOWN. (SU30 #7 T.Smith rush for 6 yards gain to the KSU24 (#29 C.Holmes).	R22
2-4 k	(SU24 Kneel down by Wyoming at KSU26 for loss of 2 yards.	
	(SU26 Kneel down by Wyoming at KSU28 for loss of 2 yards.	
	POWERED BY genius sports	



# 7 plays, 6 yards, 02:53

		Time		1st Downs			Conve	ersions			
Summary	Score	Poss	R	Р	Х	Т	3rd	4td	Rushing	Passing	Penalties
Kent St.	14	07:18	2	4	0	6	2-4	0-1	11-36	6-8-0-171	2-10
Wyoming	17	07:42	5	0	1	6	1-3	0-0	16-196	0-0-0-0	1-10





2

2

2-0

0-2

0.0

0.0

1.0

0.0

V-H

0-7

7-7

7-10

7-17

14-17

FOURTH QUARTER									KSU				WYC	)	
Score									14				17		
FIRST DOWNS									6				6		
RUSHES-YARDS (NET	Г)								11-36				16-19	96	
PASSING YDS (NET)									171				0		
Passes Cmp-Att-Int									6-8-0				0-0-0	)	
TOTAL OFFENSE PLA	AYS-YAF	rds						1	9-207				16-19	96	
Fumble Returns-Yards									0-0				0-0		
Punt Returns-Yards									0-0				0-0		
Kickoff Returns-Yards									3-75				1-6		
Interception Returns-Ya	ards								0-0				0-0		
Punts (Number-Avg)									0-0.0				0-0.0	)	
Fumbles-Lost									0-0				0-0		
Penalties-Yards									2-10				1-10	)	
Possession Time									07:18				07:4	2	
Third-Down Conversion	IS							2	2 of 4				1 of 3	3	
Fourth-Down Conversion	ons								0 of 1				0 of	0	
Red-Zone Scores-Char	nces								1-1				0-0		
	KENT ST.								١	NYON	<b>/ING</b>				
Rushing	No.	Gain	Loss	Net	TD	Lg	Avg	Rushing	No.	Gain	Loss	Net	TD	Lg	Avg
Dustin Crum	3	21	0	21	0	12	7.0	Levi Williams	3	102	0	102	1	80	34.0
Nykeim Johnson	1	7	0	7	0	7	7.0	Trey Smith	3	57	0	57	1	49	19.0
Collin Schlee	1	4	0	4	0	4	4.0	Titus Swen	4	22	0	22	0	11	5.5
Marquez Cooper	5	8	6	2	0	6	0.4	Xazavian Valladay	3	19	7	12	0	10	4.0
Passing	C-A-I	Y	ds 1	٢D	Long	3	Sack	Passing	C-A-I	۲	/ds	TD	Long	g	Sack
Dustin Crum	5-7-0	12	20	2	73		0								
Collin Schlee	1-1-0	5	1	0	51		0								
Receiving	TAR	No.	Yards	Y A	AC	TD	Long	Receiving	TAR	No.	Yard	s Y	AC	TD	Long
Devontez Walker	1	1	73	3	0	1	73								
Nykeim Johnson	1	1	51	5	5	0	51								
Keshunn Abram	1	1	23	8	3	0	23								
Dante Cephas	1	1	14	4	ļ (	0	14								
Punting	No.	Yds	Avg	Lor	ng	In20	ТВ	Punting	No.	Yds	Avg	Lo	ng	In20	ТВ
Punt Returns	No.		Yards	•	TD	L	.ong	Punt Returns	No.		Yards		TD	L	.ong
Kick Returns	No.		Yards	-	TD	L	.ong	Kick Returns	No.		Yards		TD	L	.ong
Marquez Cooper	2		48		0	24		Nick Miles	es 1		6	6 0		6	
Ja'Shaun Poke	1		27		0		27								
Tackles	UA-A	4	Total		Sacks		TFL	Tackles	UA-A		Total	otal Sack		cks Ti	
Dean Clark	2-3		5		0.0		0.0	Azizi Hearn	2-0		2		0.0		0.0
AJ Musolino	0-2		2		0.0		0.0	Chad Muma	0-2		2		0.0		0.0

## Qtr Time Scoring Play

Saivon Davis

Adin Huntington

4th 12:49 WYO - #15 L.Williams 80 yd rush (#46 J.Hoyland kick), 1-80, 00:12

4th 11:13 KSU - #87 H.Junker 6 yd pass from #7 D.Crum (#60 A.Glass kick), 4-71, 01:29

2

1

0.0

0.0

0.0

0.0

Cole Godbout

Easton Gibbs

4th 07:29 WYO - #46 J.Hoyland 44 yd FG, 7-43, 03:39

1-1

1-0

4th 03:11 WYO - #7 T.Smith 49 yd rush (#46 J.Hoyland kick), 2-62, 00:52

4th 02:54 KSU - #81 D.Walker 73 yd pass from #7 D.Crum (#60 A.Glass kick), 1-73, 00:11

