

SCORE BY QUARTERS

Team	1st	2nd	3rd	4th	Total
LSU	0	7	0	13	20
Kansas St.	7	14	7	14	42

SCORING SUMMARY

Qtr	Time	Scoring Play	V-H
1st	09:13	KSU - #4 M.Knowles 25 yd pass from #7 S.Thompson (#8 T.Zentner kick), 11-75, 05:47	0-7
2nd	11:39	KSU - #22 D.Vaughn 1 yd rush (#8 T.Zentner kick), 18-71, 09:16	0-14
2nd	07:01	KSU - #4 M.Knowles 5 yd pass from #7 S.Thompson (#8 T.Zentner kick), 6-43, 03:00	0-21
2nd	00:20	LSU - #10 J.Jenkins 23 yd pass from #13 J.Kirklin (#43 P.Stafford kick), 13-75, 06:41	7-21
3rd	08:46	KSU - #22 D.Vaughn 18 yd rush (#8 T.Zentner kick), 7-61, 03:53	7-28
4th	14:56	KSU - #22 D.Vaughn 2 yd pass from #7 S.Thompson (#8 T.Zentner kick), 3-55, 01:03	7-35
4th	10:15	KSU - #22 D.Vaughn 1 yd rush (#8 T.Zentner kick), 6-70, 03:11	7-42
4th	03:35	LSU - #8 M.Nabers 15 yd pass from #13 J.Kirklin (#43 P.Stafford kick), 11-75, 06:40	14-42
4th	00:00	LSU - #17 C.Hilton 81 yd pass from #13 J.Kirklin, 3-87, 00:48	20-42

TIME DETAILS

Kickoff time: 08:10 PM End of Game: 11:20 PM Total elapsed: 03:10

OFFICIALS

Referee: John O'Neill Umpire: Tim Gover Line judge: Ryan MacDonald Back judge: Michael Elliott Field judge: Timothy Maguire Side judge: Steven Thielen Center judge: Gregory Nelson

WEATHER

Indoor





Rushing98Pensity21Pensity21NET YARDS RUSHING170133Bakhing Alcohog3734Avcage Per Rush4.65.4Rushing Tochobons03Yards Galend Rushing177212Yards Elost Rushing739NET YARDS PASSING138259Completions-Attempts-Int21.59.2Average Per Attempt12.59.2Average Per Attempt12.59.2Average Per Attempt308442Completions-Attempts-Int3.33TOTAL OFFENSE YARDS308442Cale attempt Per Attempt6.47.1Total attempt Pays6.47.1Average Per Completion9.00.0Pensitics: Number-YardS9.152.66Average Varits Per Purt45.03.0Ner Yards Per Purt45.00.0Touchbacks00.0Touchbacks00.0Touchbacks00.0Touchbacks00.0Part atch10.0Touchbacks00.0Purt ettums: Number-Yards D0.0Purt ettums: Number-Yards D0.0Purt ettums: Number-Yards D0.0Purt ettums: Number-Yards D0.0Part atch0.00.0Part atch0.00.0Part atch0.00.0Part atch0.00.0 <t< th=""><th>FULL GAME</th><th>LSU</th><th>KSU</th></t<>	FULL GAME	LSU	KSU
Pashig413Pandiy211NET YARDS RUSHING170183Bachting Altempte3734Avarage Per Rush03Yands Gained Rushing7722Yands Gained Rushing7723Completion-Attempts-Int71-1221-28-00Avarage Per Rompletion18.712.3Pashing Touchdowns33Completion-Attempts-Int3.844Control Offense Rusy4848Avarage Per Completion18.712.3Pashing Touchdowns33Control Offense Rusy4882Avarage Per Completion3.93Total Offense Rusy4882Avarage Ver Rusy4882Avarage Ver Rusy4882Avarage Ver Rusy4983Avarage Ver Rusy4983Avarage Ver Rusy4882Avarage Ver Rusy4882Avarage Ver Rusy4882Avarage Ver Rusy4882Avarage Ver Rusy597.75PUNTS-NADS91-35266Avarage Ver Rusy5091Avarage Ver Rusy5092Avarage Ver Rusy<	FIRST DOWNS	15	22
Parally 2 1 Net Y ANDS PUSHING 170 183 Bashing Altempts 37 34 Avenage Per Flush 4.6 5.4 Raching Touchdooma 0 3 Yaads Galand Raching 177 212 Yaads Galand Raching 7 29 Net Y ANDS PASSING 138 259 Completions- Humstensisht 7.142 21:28-00 Avenage Per Attempt 12.5 9.2 Avenage Per Attempt 12.5 9.2 Avenage Per Attempt 12.3 9.3 Passing Touchdooms 3 3 10.1 Catal difense pays 48 62 4.4 Avenage Per Attempt 6.4 7.1 10.1 Paralles: Number Stath 0 0 0 Paralles: Number Stath 0.0 0.0 1 Paralles: Number Yards 0.0 0 1 Paralles: Number Yards 0.0 0 1 Narcage Yards Per Punt <td< td=""><td>Rushing</td><td>9</td><td>8</td></td<>	Rushing	9	8
NET VARDS RUSHING170183Rushing Attempts3734Average Per Rush03Yards Gaired Rushing177212Yards Gaired Rushing729Completions-Attempts-Int118259Completions-Attempts-Int12.59.2Average Per Completion18.712.3Passing Touchdowns33Average Par Attempt Sector30.8442Catal Effections Attempts-Int6.47.1Average Catal Per Nay4862Average Catal Per Nay6.47.1Varads Per Attempt6.47.1Average Catal Per Nay6.47.1Varads Per Nather0.00.0Partisity Standards Per Nay48.062Average Catal Per Nay6.47.6Purtes VARDS6.47.7Purtes VARDS6.47.6Purtes VARDS6.97.75Purtes VARDS00Partifies: Kundard Per Punt38.733.0Net Yards Per Punt38.733.0Touchbacks00Pari Catch1.00Vards Per Rickoff38.044.1Touchbacks00Pari Catch Yards0.010.0Vards Per Rickoff38.044.1Vards Per Rickoff38.044.1Vards Per Rickoff38.044.1Vards Per Rickoff38.044.1Vards Per Rickoff38.044.1 <td>Passing</td> <td>4</td> <td>13</td>	Passing	4	13
Rushing Altempts3744Average Per Rush4.65.4Rushing Touchbowns03Yards Call Rushing177212Yards Last Rushing Altempts729NET YARDS PASSING138259Completions Altempts711-2212.82-0Average Per Attempt12.59.2Average Per Completion19.712.3Passing Touchowns33Tot Al OFFENSE YARDS308442Tot Al OFFENSE YARDS308442Tot Al OFFENSE YARDS308442Tot Al OFFENSE YARDS308442Average Cain Per Play6.47.1Fumbles : Number Vards6.597.75PUNTS-YARDS3-1852.66Average Vards Per Punt45.038.0Nat' Rush Per Punt8.73Inside 2000So' Yards00Touchbacks00Part Cath10KICKOFF-YARDS32017.445Average Yards Per Rush6.41.10Kuckoff Hours: Number Yards-TD0.000Part Cath Yards00Punt teurs: Sumber Yards-TD0.000Average Par Rum0.00.0Kuckoff Hours: Number Yards-TD0.000.0Average Par Rum0.000.0Average Par Rum0.000.0Average Par Rum0.000.0Average Par Rum0.000.0	Penalty	2	1
Average Par hash4.65.4Rushing Touchdowns03Yands Gaired Rushing177212Yands Gaired Rushing729Completions-Attemptication138259Completions-Attemptication12.59.2Average Per Attemptication12.712.3Passing Touchdowns33Total offense plays4862Average Per Attemptication00Passing Touchdowns647.1Passing Touchdowns6397.75Puntise: Number-Lost0.00.0Puntise: Number-Lost0.00.0Net Yands Per Punt38.30.0Inside 200.00.0Sov Yards0.00.0Sov Yards0.00.0Pari catch1.00.0Touchbacks00.0Pari catch1.00.0Pari catch0.00.0Pari catch0.00.0Pari catch Yards0.00.0Pari catch Yards0.00.0Pari catch Yards <td>NET YARDS RUSHING</td> <td>170</td> <td>183</td>	NET YARDS RUSHING	170	183
Rushing Touchdowns03Yards Galinde Rushing177212Yards Galinde Rushing723NET YARDS PASSING138259Completions Attempts Int7-11-221-28-0Average Per Attempt12.59.2Average Per Completion119.712.3Passing Touchdowns33TOTAL OFFENSE YARDS308442Total offense plays647.11Challer Play647.11Penalties: Number-Vards6-597.75PUNTS YARDS3-1352-66Average Vards Per Punt45.033.0Nat Yards Per Punt38.733Isolds Per Punt38.733Isolds Per Punt36.00Touchbacks00Fair catch10RUCKOFF-YARDS32.017.445Average Per Ruth6.030.0Fair catch10Net Yards Per Kickoff67.063.6Nat Yards Per Kickoff67.063.6Nat Yards Per Kickoff6.00Punt truums: Yumber-Yards-TD0-0.00Average Per Return0.00Nat Yards Per Kickoff7.336.0Nat Yards Per Kickoff6.30Nat Yards Per Kickoff0.00Average Per Return0.00.0Average Per Return0.000.0Average Per Return0.000.0Average Per Return0.000.0 <td>Rushing Attempts</td> <td>37</td> <td>34</td>	Rushing Attempts	37	34
Yards Losing177212Yards Losing Rushing7729PT YARDS PASSING138269Completions-Attempts-Int12.59.2Average Per Attempt12.59.2Average Per Attempt13.712.3Passing Touchdowns308442Total OFFENSE YARDS308442Total OFFENSE YARDS3135266Paratites: NumberVards6.69775PUNTS-XARDS3135268Average Qaral Per Punt45.033.0Net Yards Per Punt38.733Touchacks00Out Yards0.00Net Yards Per Kickoff6.10Net Yards Per Kickoff38.344.1Touchacks22Pair Catch Yards00Net Yards Per Kickoff0.011.90Average Per Return0.00Nutrater Yards00Pair Catch Yards00Pair Catch Yards00Pair Catch Yards00Pair Catch Yards00Pair Catch Yards00	Average Per Rush	4.6	5.4
Yards Lost Rushing 7 29 NET YARDS PASSING 138 259 Completions-Attempte.Int 12.5 9.2 Average Per Completion 13.7 12.3 Passing Touchdowns 3 3 Total offense plays 34 64 Average Per Completion 64 7.1 Total offense plays 64 62 Average Ver Completion 6.4 7.1 Total offense plays 6.4 7.1 Average Varias Per Play 6.4 7.1 Punts-YARDS 3.135 2.66 Average Varias Per Plant 3.8.7 33.0 Inside 20 0 2 50 Son-Yards 0 0 2 Son-Yards 0 0 2 Average Varias Per Kickoff 87.01 2.6 Touchoacks 2 2 2 Fair catch 1 0 1 Touchoacks 2 2 2 Fair catch </td <td>Rushing Touchdowns</td> <td>0</td> <td>3</td>	Rushing Touchdowns	0	3
NET YARDS PASSINC138259Completions-Attempts-Int71221-28-0Average Per Attempt12.59.2Average Per Attempt12.59.2Passing Touchdowns33TOTAL OFFENSE YARDS308442Total offense plays6.47.1Fundess Diards Per Play6.47.1Fundess Diards Per Play6.47.1Fundess Number-Lost0-00.0Pontifiers Munder-Lost0.033.0Net Yards Per Punt36.733.0Inside 2000Net Yards Per Punt38.733Inside 2000Sob Yards0.00Touchacks00Pair catch10KCKOFF YARDS3.2017.445Average Yards Per Kickoff6.030.0Net Yards Per Kickoff0.050Punt retickoft38.344.1Touchacks2.4030.0Pair catch0.050Punt retickoft0.050Punt retickoft0.050Punt retickoft0.00Average Per Return1.8.038.0Interceptions : Number Yds-TD0.400.0Average Per Return0.13666.1Interceptions : Number Yds-TD0.400.0Average Per Return0.1861.1Average Per Return0.1866.1Interceptions : Number Yds-TD0.400.0Ave	Yards Gained Rushing	177	212
Completions-Attempts-Int 711-2 21-28-0 Average Pr Completion 12.5 9.2 Average Pr Completion 19.7 12.3 Passing Touchdowns 3 3 Total offense Plays 48 62 Total offense plays 48 62 Average Pr Completion 0-0 0-0 Penalties: Number-Yards 6-59 7.75 PUNTS-YARDS 33.0 33.0 Average Yards Per Punt 45.0 33.0 Inside 20 0 0 Solv Ards Per Punt 38.7 33 Inside 20 0 0 Solv Ards Per Kickoff 67.0 63.6 Net Yards Per Kickoff 7.40 0 Vacrage Yards Per Kickoff 67.0 63.6 Net Yards Per Kickoff 60.0 <td>Yards Lost Rushing</td> <td>7</td> <td>29</td>	Yards Lost Rushing	7	29
Average Per Attempt12.59.2Average Per Completion19.712.3Passing Touchdowns33TOTAL OFFENSE YARDS308442Average Gain Per Play6.47.1Fumbles: Number-Lost0-00-0Puntse: Number-Vards6.597.75Puntse: Number Yards3.1952.66Average Gain Per Play4.5033.0Average Yards Per Punt4.5033.0Nut Yards Per Punt3.6733Inside 200050- Yards00Touchbacks00Fair Catch10KCKOFF-YARDS38.344.1Average Yards Per Klotoff67.063.6Net Yards Per Klotoff67.063.6Net Yards Per Klotoff00Touchbacks019.0Net Yards Per Klotoff0.019.0Average Par Ber Mich3.636.0Net Yards Per Klotoff0.019.0Average Per Retur0.019.0Average Per Retur0.00.0Average Per Retur0.00.0Average Per Retur0.00.0Nickoff returns: Number Yards TD0-0.0Average Per Retur0.00.0Nickoff returns: Number Yards TD0.00.0Nickoff returns: Number Yards TD0.00.0Nickoff returns: Number Yards TD0.00.0Nickoff returns: Number Yards TD0.00.0Nic	NET YARDS PASSING	138	259
Average Per Completion 19.7 12.3 Passing Touchdowns 3 3 Ottal OFFENS VARDS 308 442 Total offense plays 48 62 Average Gain Per Play 64 7.1 Fumbles: Number-Lost 0-0 0-0 Penalties: Number-Yards 6-59 7.75 PUNTS-YARDS 330 330 Average Vards Per Punt 45.0 33.0 Inside 20 0 2 50- Yards 0 0 Touchbacks 0 0 StockCOFF-YARDS 3-201 7.445 Average Yards Per Kickoff 67.0 63.6 Net Yards Per Kickoff 67.0 63.6 Vards Per Kickoff 67.0 63.6 Vards Per Kickoff 67.0 63.6 Net Yards Per Kickoff 67.0 63.6 Vards Per Kickoff 67.0 63.6 Vards Per Kickoff 67.0 19.0 Kickoff-Yards 0.0 19.0	Completions-Attempts-Int	7-11-2	21-28-0
Passing Touchdowns 3 3 TOTAL OFFENSE YARDS 308 442 Total offense plays 48 62 Average Gain Per Play 6.4 7.1 Funbles: Number-Lost 6.9 7.75 PUNTS-YARDS 3.105 2.66 Average Vards Per Punt 38.7 33 Inside 20 0 2 50- Yards 0 0 0 Touchbacks 0 0 0 Fair catch 1 0 0 KCKOFFYARDS 3.201 7.445 0 Net Yards Per Kicht 63.6 3.0 3 Touchbacks 2 2 2 Fair Catch Yards 0.0 1.90 3 Net Yards Per Kicht 6.0 0.0 0 Net Yards Per Return	Average Per Attempt	12.5	9.2
Passing Touchdowns 3 3 TOTAL OFFENSE YARDS 308 442 Total offense plays 48 62 Average Gain Per Play 6.4 7.1 Fumbles : Number-Vards 6.59 7.75 PUNTS: YARDS 3.155 2.66 Average Yards Per Punt 38.7 33 Inside 20 0 2 50- Yards 0 0 0 Touchbacks 0 0 0 Touchbacks 0 0 0 Vards Per Funt 3.83 44.1 0 Touchbacks 2 2 2 Fair Catch 65.9 -745 0 Net Yards Per Kickoff 53.0 -745 Average Yards Per Kickoff 63.6 -745 Touchbacks 2 2 Fair Catch Yards 0 1.90 Average Per Return 0.0 1.90 Average Per Return 0.0 0 Inter Geptions: Number Yards TD <td>Average Per Completion</td> <td>19.7</td> <td>12.3</td>	Average Per Completion	19.7	12.3
Total offense plays4862Average Gain Per Play6.47.1Funbles: Number-Lost0.00.0Penalties: Number-Lost6.597.75PUNTS-YARDS3.1552.66Averaga Yards Per Punt38.733Inside 200250- Yards00Touchbacks00Touchbacks00Fair catch10KCKOFF-YARDS2.017.45Averaga Yards Per Kickoff67.063.6Net Yards Per Kickoff67.063.6Net Yards Per Kickoff6.02Averaga Yards Per Kickoff6.02Averaga Yards Per Kickoff6.02Average Yards Per Kickoff6.01.1Averaga Per Retur09.0Punt returns: Number-Yards-TD0.0-00.0Average Per Retur18.036.0Interception: Number-Yds-TD0.0-00.0Average Per Retur00Miscellaneous Yards00Possession Time27.3832.22Interception: Number-Yds-TD0.3-1811.422nd Quarter08.190.641.12nd Quarter08.190.64Average Seros-Chances2.25.6Touchbacks2.25.6Touchbacks2.25.6Touchbacks2.25.6Touchbacks2.25.6Touchbacks2.25.6Touchbacks <td< td=""><td></td><td>3</td><td>3</td></td<>		3	3
Average Gain Per Play 6.4 7.1 Fundles: Number-Vards 0.0 0.0 Pendities: Number-Yards 6.59 7.75 PUNTS-YARDS 3.135 2.66 Average Yards Per Punt 45.0 3.0 Net Yards Per Punt 38.7 33 Inside 20 0 2 50+ Yards 0 0 Touchbacks 0 0 Average Yards Per Kickoff 1 0 KCKOFF-YARDS 32.01 7.445 Average Yards Per Kickoff 38.3 44.1 Touchbacks 2 2 Average Yards Per Kickoff 38.3 44.1 Touchbacks 2 2 Fair Catch Yards 0 19.0 Natrage Per Kickoff 38.3 44.1 Touchbacks 2 2 Fair Catch Yards 0 0 Net Yards Per Kickoff 38.3 44.1 Touchbacks 2 2 Puit tetums: Number Ydis-TD	TOTAL OFFENSE YARDS	308	442
Average Gain Per Play 6.4 7.1 Fundies: Number-Yards 0.0 0.0 Punties: Number-Yards 6.59 7.75 PUNTS-YARDS 3135 2.66 Average Yards Per Punt 36.7 33 Inside 20 0 2 50+ Yards 0 0 0 Touchbacks 0 0 0 Fair catch 1 0 0 Average Yards Per Kickoff 32.01 7.445 Average Yards Per Kickoff 38.3 44.11 Ouchbacks 0 50 Average Yards Per Kickoff 38.3 44.11 Touchbacks 2 2 Fair Catch Yards Per Kickoff 38.3 44.11 Touchbacks 0 50 Punt returms: Number-Ydrs-TD 0.40 50 Purt returms: Number-Ydrs-TD 2.36-0 1.36-0 Kickoff returms: Number-Ydrs-TD 0.40 0 Furble Returns: Number-Ydrs-TD 0.40 0 Possesse	Total offense plays	48	62
Funbles: Number-Yards0.00.0Penalties: Number-Yards6.697.75PUNTS-YArds6.697.75PUNTS-YArds Per Punt45.033.0Net Yards Per Punt88.73Inside 200250+ Yards00Touchbacks00Fair catch10KICKOFF-YARDS32017.445Average Yards Per Kickoff63.844.1Touchbacks00Net Yards Per Kickoff63.044.1Touchbacks22Fair catch Yards0.019.0Net Yards Per Kickoff63.014.0Touchbacks019.0Average Per Retkomf10.019.0Average Per Retkomf10.036.0Net arget Per Retkomf10.036.0Nerage Per Retkom0.019.0Kickoff Tettums: Number-Yds-TD0.0-00Nescelancoux Yards00Possession Time27.3832.22Int Guarter07.0307.57Ath Quarter08.1906.413rd Quarter66.5166.21Faird Soces-Chances2.256Field goals0.20.6Sacks By: Number-Yards0.266Field Goals0.00PAT Kicks2.266Field Goals0.00		6.4	7.1
PURTS-YARDS3.1352.66Average Yards Per Punt45.033.0Net Yards Per Punt38.733Inside 200250- Yards00Touchbacks00Fair catch10KICKOFF-YARDS32.017.445Average Yards Per Kickoff38.344.1Touchbacks22Fair Catch Yards0.00Punt returns: Number-Yards-TD0.0.01.19.0Kickoff returns: Number-Yards-TD0.0.01.19.0Average Per Return0.01.90.0Kickoff returns: Number-Yds-TD0.0.01.90.0Kickoff returns: Number-Yds-TD0.0.00.0Average Per Return18.036.0Interceptions: Number-Yds-TD0.0.00Possession Time27.3832.22Ist Quarter0.11.420.0Yards0.101.142Yards0.101.142Yards Quarter0.3108.12Furtures Number-Yds-TD0.430.0Possession Time3.108.12Yard Quarter3.108.12Yard Quarter2.32.2Furtures Number-Yds-TD2.32.2Furtures Number-Yds-TD0.613.10Postession Time3.108.12Yard Quarter3.108.12Yard Quarter2.32.2Furtures Number-Yards2.25.6Furtures Number-Yards2.25.6 <td>Fumbles: Number-Lost</td> <td>0-0</td> <td>0-0</td>	Fumbles: Number-Lost	0-0	0-0
PURTS-YARDS3.1352.66Average Yards Per Punt45.033.0Net Yards Per Punt38.733Inside 200250- Yards00Touchbacks00Fair catch10KICKOFF-YARDS32.017.445Average Yards Per Kickoff38.344.1Touchbacks22Fair Catch Yards0.00Punt returns: Number-Yards-TD0.0.01.19.0Kickoff returns: Number-Yards-TD0.0.01.19.0Average Per Return0.01.90.0Kickoff returns: Number-Yds-TD0.0.01.90.0Kickoff returns: Number-Yds-TD0.0.00.0Average Per Return18.036.0Interceptions: Number-Yds-TD0.0.00Possession Time27.3832.22Ist Quarter0.11.420.0Yards0.101.142Yards0.101.142Yards Quarter0.3108.12Furtures Number-Yds-TD0.430.0Possession Time3.108.12Yard Quarter3.108.12Yard Quarter2.32.2Furtures Number-Yds-TD2.32.2Furtures Number-Yds-TD0.613.10Postession Time3.108.12Yard Quarter3.108.12Yard Quarter2.32.2Furtures Number-Yards2.25.6Furtures Number-Yards2.25.6 <td>Penalties: Number-Yards</td> <td>6-59</td> <td>7-75</td>	Penalties: Number-Yards	6-59	7-75
Net Yards Per Punt 38.7 33 Inside 20 0 2 50+ Yards 0 0 Touchbacks 0 0 Fair catch 1 0 KICKOFF-YARDS 32.01 7.445 Average Yards Per Kickoff 67.0 63.6 Net Yards Per Kickoff 38.3 44.1 Touchbacks 2 2 Fair Catch Yards 0 50 Punt returns: Number-Yards-TD 0-0-0 1.19-0 Average Par Return 0.0 19.0 Kickoff returns: Number-Yds-TD 0-0.0 23-0 Average Per Return 0.0 0 Interceptions: Number-Yds-TD 0-0.0 0 Miscellaneous Yards 0 0 Possession Time 27.38 32.22 1st Quarter 03.18 11.42 2nd Quarter 03.19 06.02 Third-Down Conversions 2-3 6-6 Feid goals 0-2 5-6 Field goals<	PUNTS-YARDS		
Net Yards Per Punt 38.7 33 Inside 20 0 2 50- Yards 0 0 Touchbacks 0 0 Fair catch 1 0 KCKOFF-YARDS 3.201 7.445 Average Yards Per Kickoff 67.0 63.6 Net Yards Per Kickoff 38.3 44.1 Touchbacks 2 2 Fair Catch Yards 0 0 Punt returns: Number-Yards-TD 0-0-0 1.19-0 Average Per Return 0.0 1.9.0 Kickoff returns: Number-Yds-TD 0-0.0 0 Average Per Return 18.0 36.0 Interceptions: Number-Yds-TD 0-0.0 0 Possession Time 27.38 32.22 Ist Quarter 07.3 0.757 4th Quarter 07.3 0.2 Ouch Conversions 2.3 2.2 Stoutart 2.3 2.2 Fair Catch Conversions 2.3 2.2 Stoutarter	Average Yards Per Punt	45.0	33.0
50+ Yards 0 0 Touchbacks 0 0 Fair catch 1 0 KICKOFF-VARDS 3-201 7445 Average Yards Per Kickoff 67.0 63.6 Net Yards Per Kickoff 38.3 44.1 Touchbacks 2 2 Fair Catch Yards 0 50 Punt returms: Number-Yards-TD 0-0-0 1-19-0 Average Per Return 0.0 19.0 Kickoff returms: Number-Yds-TD 0-0-0 2-32-0 Kickoff returms: Number-Yds-TD 0-0-0 2-32-0 Kickoff returms: Number-Yds-TD 0-0-0 0 Miscellaneous Yards 0 0 Possession Time 27.38 32:22 1st Quarter 03:18 11:42 2nd Quarter 08:58 06:02 Third-Down Conversions 3-10 8-12 Fourth-Down Conversions 3-10 8-12 Fourth-Down Conversions 2-2 5-6 Touchdowns 2-2 5-6	-	38.7	
50+ Yards 0 0 Touchbacks 0 0 Fair catch 1 0 KCKOFF-VARDS 3-201 7-445 Average Yards Per Kickoff 67.0 63.6 Net Yards Per Kickoff 38.3 44.1 Touchbacks 2 2 Fair Catch Yards 0 50 Punt returns: Number-Yards-TD 0-0-0 1-19-0 Average Per Return 0.0 19.0 Kickoff returns: Number-Yds-TD 0-0-0 2-32-0 Average Per Return 18.0 36.0 Interceptions: Number-Yds-TD 0-0-0 2-32-0 Kickoff returns: Number-Yds-TD 0-0-0 0 Possession Time 27.38 32:22 Ist Quarter 03:18 11.42 2nd Quarter 08:58 06:02 Third-Down Conversions 3-10 8-12 Fourth-Down Conversions 3-10 8-12 Fourth-Down Conversions 2-2 5-6 Touchdowns 2-2	Inside 20		
Fair catch 1 0 KICKOFF-YARDS 3-201 7-445 Average Yards Per Kickoff 67.0 63.6 Net Yards Per Kickoff 38.3 44.1 Touchbacks 2 2 Fair Catch Yards 0 50 Punt returms: Number-Yards-TD 0-0-0 19.0 Average Per Returm 0.0 19.0 Kickoff returms: Number-Yds-TD 2-36-0 1-36-0 Average Per Returm 18.0 36.0 Interceptions: Number-Yds-TD 0-0-0 0 Miscellaneous Yards 0 0 Puntle Returms: Number-Yds-TD 0-0-0 0 Miscellaneous Yards 0 0 Possession Time 27:38 32:22 1st Quarter 08:19 06:41 2nd Quarter 07:03 07:57 4th Quarter 08:58 06:02 Third-Down Conversions 2-2 5-6 Touchdowns 2-2 5-6 Touchdowns 2-2 5-6	50+ Yards	0	0
Fair catch 1 0 KICKFF-YARDS 3.201 7.445 Average Yards Per Kickoff 38.3 44.1 Touchbacks 2 2 Fair Catch Yards 0 50 Punt returns: Number-Yards-TD 0-0-0 1.19-0 Average Per Return 0.0 19.0 Kickoff returns: Number-Yds-TD 2.36-0 1.36-0 Average Per Return 18.0 36.0 Interceptions: Number-Yds-TD 0-0-0 0 Kickoff returns: Number-Yds-TD 0-0-0 0 Miscellaneous Yards 0 0 0 Possession Time 27:38 32:22 15 Sid Quarter 03:18 11:42 14 2nd Quarter 08:19 06:02 16:02 Third-Down Conversions 3:10 8:12 16:02 Fourth-Down Conversions 2:2 5:6 10:02 Touchdowns 2:2 5:6 10:02 Touchdowns 2:2 5:6 10:02 1	Touchbacks	0	0
Average Yards Per Kickoff 67.0 63.6 Net Yards Per Kickoff 38.3 44.1 Touchbacks 2 2 Fair Catch Yards 0 50 Punt returns: Number-Yards-TD 0-00 1.19-0 Average Per Return 0.0 19.0 Kickoff returns: Number-Yds-TD 2.36-0 1.36-0 Average Per Return 18.0 36.0 Interceptions: Number-Yds-TD 0-0-0 2.32-0 Fumble Returns: Number-Yds-TD 0-0-0 0 Fuscelaneous Yards 0 0 0 Possession Time 27.38 32:22 1st Quarter 0 0 Yard Quarter 08:19 06:41 11:42 2 2 6 Yard Quarter 08:58 06:02 1 1 2 2 Yard Quarter 08:58 06:02 1 3 2 2 6 1 3 2 2 6 1 3 2 2 6 1	Fair catch	1	
Net Yards Per Kickoff 38.3 44.1 Touchbacks 2 2 Fair Catch Yards 0 50 Punt returms: Number-Yads-TD 0-0-0 1-19-0 Average Per Return 0.0 19.0 Kickoff returms: Number-Yds-TD 2-36-0 1-36-0 Average Per Return 18.0 36.0 Interceptions: Number-Yds-TD 0-0-0 2-32-0 Fumble Returns: Number-Yds-TD 0-0-0 2-32-0 Furble Returns: Number-Yds-TD 0-0-0 0 Possession Time 27:38 32:22 1st Quarter 03:18 11:42 2nd Quarter 08:19 06:41 3rd Quarter 08:58 06:02 Fuirtb-Down Conversions 3-10 8-12 Fourth-Down Conversions 2-3 2-2 Red-Zone Scores-Chances 2-2 5-6 Touchdowns 2-2 5-6 Field goals 0-0 0-0 PAT Kicks 2-2 6-6 Field Goals 0-0	KICKOFF-YARDS	3-201	7-445
Net Yards Per Kickoff 38.3 44.1 Touchbacks 2 2 Fair Catch Yards 0 50 Punt returms: Number-Yads-TD 0-0-0 1-19-0 Average Per Return 0.0 19.0 Kickoff returms: Number-Yds-TD 2-36-0 1-36-0 Average Per Return 18.0 36.0 Interceptions: Number-Yds-TD 0-00 2-32-0 Fumble Returns: Number-Yds-TD 0-00 0 Possession Time 0 0 0 Possession Time 27:38 32:22 1st Quarter 08:19 06:641 3rd Quarter 08:19 06:641 3rd Quarter 06:02 17:41 3rd Quarter 08:19 06:641 3rd Quarter 06:02 11:42 Fourth-Down Conversions 3-10 8-12 11:42 11:42 11:42 11:42 11:42 11:42 11:42 11:42 11:42 11:42 11:41 11:42 11:41 11:42 11:41 11:41 11:41 11:	Average Yards Per Kickoff	67.0	63.6
Touchbacks 2 2 Fair Catch Yards 0 50 Punt returms: Number-Yards-TD 0-0-0 1-19-0 Average Per Return 0.0 19.0 Kickoff returns: Number-Yds-TD 2-36-0 1-36-0 Average Per Return 18.0 36.0 Interceptions: Number-Yds-TD 0-0-0 2-32-0 Fumble Returns: Number-Yds-TD 0-0-0 2-32-0 Fumble Returns: Number-Yds-TD 0-0-0 0 Possession Time 27:38 32:22 1st Quarter 03:18 11:42 2nd Quarter 07:03 07:57 4th Quarter 08:58 06:02 Third-Down Conversions 3-10 8-12 Fourth-Down Conversions 2-3 2-2 Field goals 0-2 5-6 Touchdowns 2-2 5-6 Field goals 0-2 6-6 Field Goals 0-0 -2	-	38.3	44.1
Punt returns: Number-Yards-TD 0-0-0 1-19-0 Average Per Return 0.0 19.0 Kickoff returns: Number-Yds-TD 2-36-0 1-36-0 Average Per Return 18.0 36.0 Interceptions: Number-Yds-TD 0-0-0 2-32-0 Fumble Returns: Number-Yds-TD 0-0-0 0 Fumble Returns: Number-Yds-TD 0-0-0 0 Possession Time 27:38 32:22 1st Quarter 03:18 11:42 2nd Quarter 08:19 06:41 3rd Quarter 08:58 06:02 Third-Down Conversions 3-10 8-12 Fourth-Down Conversions 2-3 2-2 Red-Zone Scores-Chances 2-2 5-6 Touchdowns 2-2 5-6 Touchdowns 2-2 5-6 Sacks By: Number-Yards 0-0 0 PAT Kicks 2-2 6-6 Field Goals 0-0 0-1	Touchbacks	2	2
Average Per Return 0.0 19.0 Kickoff returns: Number-Yds-TD 2-36-0 1-36-0 Average Per Return 18.0 36.0 Interceptions: Number-Yds-TD 0-0-0 2-32-0 Fumble Returns: Number-Yds-TD 0-0-0 0 Miscellaneous Yards 0 0 0 Possession Time 27:38 32:22 32:12 1st Quarter 03:18 11:42 2 2nd Quarter 07:03 07:57 4th Quarter 08:58 06:02 Third-Down Conversions 3-10 8-12 2 2 2 Fourth-Down Conversions 2-3 2-2 5-6 2 2 3 2 2 3 2 2 3	Fair Catch Yards	0	50
Kickoff returns: Number-Yds-TD 2-36-0 1-36-0 Average Per Return 18.0 36.0 Interceptions: Number-Yds-TD 0-0-0 2-32-0 Fumble Returns: Number-Yds-TD 0-0-0 0 Miscellaneous Yards 0 0 Possession Time 27:38 32:22 1st Quarter 03:18 11:42 2nd Quarter 08:19 06:41 3rd Quarter 07:03 07:57 4th Quarter 08:58 06:02 Third-Down Conversions 3-10 8-12 Fourth-Down Conversions 2-3 2-2 Red-Zone Scores-Chances 2-2 5-6 Touchdowns 2-2 5-6 Field goals 0-2 0-6 Sacks By: Number-Yards 0-2 0-6 PAT Kicks 2-2 6-6 Field Goals 0-0 0-1	Punt returns: Number-Yards-TD	0-0-0	1-19-0
Kickoff returns: Number-Yds-TD 2-36-0 1-36-0 Average Per Return 18.0 36.0 Interceptions: Number-Yds-TD 0-0-0 2-32-0 Fumble Returns: Number-Yds-TD 0-0-0 0 Miscellaneous Yards 0 0 Possession Time 27:38 32:22 1st Quarter 03:18 11:42 2nd Quarter 08:19 06:41 3rd Quarter 07:03 07:57 4th Quarter 08:58 06:02 Third-Down Conversions 3-10 8-12 Fourth-Down Conversions 2-3 2-2 Red-Zone Scores-Chances 2-2 5-6 Touchdowns 2-2 5-6 Field goals 0-2 0-6 Sacks By: Number-Yards 2-2 5-6 Field Goals 0-0 0-1	Average Per Return	0.0	19.0
Interceptions: Number-Yds-TD 0-0-0 2-32-0 Fumble Returns: Number-Yds-TD 0-0-0 0 Miscellaneous Yards 0 0 Possession Time 27:38 32:22 1st Quarter 03:18 11:42 2nd Quarter 08:19 06:41 3rd Quarter 07:03 07:57 4th Quarter 08:58 06:02 Third-Down Conversions 3-10 8-12 Fourth-Down Conversions 2-3 2-2 Red-Zone Scores-Chances 2-2 5-6 Touchdowns 2-2 5-6 Field goals 0-2 0-6 Sacks By: Number-Yards 2-18 0-0 PAT Kicks 2-2 6-6 Field Goals 0-0 0-1	Kickoff returns: Number-Yds-TD	2-36-0	1-36-0
Fumble Returns: Number-Yds-TD 0-0-0 Miscellaneous Yards 0 0 Possession Time 27:38 32:22 1st Quarter 03:18 11:42 2nd Quarter 08:19 06:41 3rd Quarter 07:03 07:57 4th Quarter 08:58 06:02 Third-Down Conversions 3-10 8-12 Fourth-Down Conversions 2-3 2-2 Red-Zone Scores-Chances 2-2 5-6 Touchdowns 2-2 5-6 Field goals 0-2 0-6 Sacks By: Number-Yards 2-18 0-0 PAT Kicks 2-2 6-6 Field Goals 0-0 0-1	Average Per Return	18.0	36.0
Miscellaneous Yards 0 Possession Time 27:38 32:22 1st Quarter 03:18 11:42 2nd Quarter 08:19 06:41 3rd Quarter 07:03 07:57 4th Quarter 08:58 06:02 Third-Down Conversions 3-10 8-12 Fourth-Down Conversions 2-3 2-2 Red-Zone Scores-Chances 2-2 5-6 Touchdowns 2-2 5-6 Field goals 0-2 0-6 Sacks By: Number-Yards 2-18 0-0 PAT Kicks 2-2 6-6 Field Goals 0-0 0-1	Interceptions: Number-Yds-TD	0-0-0	2-32-0
Possession Time 27:38 32:22 1st Quarter 03:18 11:42 2nd Quarter 08:19 06:41 3rd Quarter 07:03 07:57 4th Quarter 08:58 06:02 Third-Down Conversions 3-10 8-12 Fourth-Down Conversions 2-3 2-2 Red-Zone Scores-Chances 2-2 5-6 Touchdowns 2-2 5-6 Field goals 0-2 0-6 Sacks By: Number-Yards 2-18 0-0 PAT Kicks 2-2 6-6 Field Goals 0-0 0-1	Fumble Returns: Number-Yds-TD	0-0-0	0-0-0
1st Quarter 03:18 11:42 2nd Quarter 08:19 06:41 3rd Quarter 07:03 07:57 4th Quarter 08:58 06:02 Third-Down Conversions 3-10 8-12 Fourth-Down Conversions 2-3 2-2 Red-Zone Scores-Chances 2-2 5-6 Touchdowns 2-2 5-6 Field goals 0-2 5-6 Sacks By: Number-Yards 2-18 0-0 PAT Kicks 2-2 6-6 Field Goals 0-0 0-1	Miscellaneous Yards	0	0
2nd Quarter 08:19 06:41 3rd Quarter 07:03 07:57 4th Quarter 08:58 06:02 Third-Down Conversions 3-10 8-12 Fourth-Down Conversions 2-3 2-2 Red-Zone Scores-Chances 2-2 5-6 Touchdowns 2-2 5-6 Field goals 0-2 0-6 Sacks By: Number-Yards 2-18 0-0 PAT Kicks 2-2 6-6 Field Goals 0-0 0-1	Possession Time	27:38	32:22
3rd Quarter 07:03 07:57 4th Quarter 08:58 06:02 Third-Down Conversions 3-10 8-12 Fourth-Down Conversions 2-3 2-2 Red-Zone Scores-Chances 2-2 5-6 Touchdowns 2-2 5-6 Field goals 0-2 0-6 Sacks By: Number-Yards 2-18 0-0 Field Goals 0-0 0-1	1st Quarter	03:18	11:42
4th Quarter 08:58 06:02 Third-Down Conversions 3-10 8-12 Fourth-Down Conversions 2-3 2-2 Red-Zone Scores-Chances 2-2 5-6 Touchdowns 2-2 5-6 Field goals 0-2 0-6 Sacks By: Number-Yards 2-18 0-0 Field Goals 0-0 0-1	2nd Quarter	08:19	06:41
Third-Down Conversions3-108-12Fourth-Down Conversions2-32-2Red-Zone Scores-Chances2-25-6Touchdowns2-25-6Field goals0-20-6Sacks By: Number-Yards2-180-0PAT Kicks2-26-6Field Goals0-00-1	3rd Quarter	07:03	07:57
Third-Down Conversions3-108-12Fourth-Down Conversions2-32-2Red-Zone Scores-Chances2-25-6Touchdowns2-25-6Field goals0-20-6Sacks By: Number-Yards2-180-0PAT Kicks2-26-6Field Goals0-00-1	4th Quarter		
Fourth-Down Conversions2-32-2Red-Zone Scores-Chances2-25-6Touchdowns2-25-6Field goals0-20-6Sacks By: Number-Yards2-180-0PAT Kicks2-26-6Field Goals0-00-1	Third-Down Conversions		
Red-Zone Scores-Chances2-25-6Touchdowns2-25-6Field goals0-20-6Sacks By: Number-Yards2-180-0PAT Kicks2-26-6Field Goals0-00-1	Fourth-Down Conversions		
Touchdowns2-25-6Field goals0-20-6Sacks By: Number-Yards2-180-0PAT Kicks2-26-6Field Goals0-00-1	Red-Zone Scores-Chances		
Field goals 0-2 0-6 Sacks By: Number-Yards 2-18 0-0 PAT Kicks 2-2 6-6 Field Goals 0-0 0-1	Touchdowns		
Sacks By: Number-Yards 2-18 0-0 PAT Kicks 2-2 6-6 Field Goals 0-0 0-1	Field goals		
PAT Kicks 2-2 6-6 Field Goals 0-0 0-1	Sacks By: Number-Yards		
Field Goals 0-0 0-1	PAT Kicks		
	Field Goals	0-0	
	Points off Turnover		





RUSHING		No.	Gair	1	Loss	Ne	et	TD	Lç	Av	/g
Jontre Kirklin		11	62		1	6	1	0	16	5 5.	5
Corey Kiner		14	54		1	5	3	0	11	3.	8
Josh Williams		7	32		0	3	2	0	11	4.	6
Malik Nabers		4	28		5	2	3	0	13	5.	8
Brian Thomas Jr.		1	1		0	1		0	1	1.	0
	Totals:	37	177		7	17	0	0	16	5 4.	6
PASSING	Ĭ	C-	A-I	١	/ds	TD		Lon	g	Sac	k
Jontre Kirklin		7-1	11-2	-	138	3		81		0	
	Totals:	7-1	11-2	•	138	3		81		0	
RECEIVING		TA	R No).	Yard	ls	YA	с -	TD	Lon	g
Malik Nabers		4	2	2	17		5		1	15	,
Brian Thomas Jr.		3	2	2	15		15	5	0	13	
Chris Hilton		2	1		81		38	3	1	81	
Jaray Jenkins		1	1		23		0		1	23	
Jack Mashburn		1	1		2		2		0	2	
	Totals:	11	7	'	138	3	60)	3	81	

PUNTING		No.	Yds	Avg	Lo	ng	In20	тв	
Avery Atkins			3	135	45.0	4	8	0	0
	Tot	als:	3	135	45.0	4	8	0	0
		•	-		-		•	•	
RETURNS		Punt		H	Kickof	f	- Ii	nterce	pt
	No	Yds	Lg	No	Yds	Lg	No	Yds	Lg
Corey Kiner	0	0	0	2	36	27	0	0	0
Totals:	0	0	0	2	36	27	0	0	0


FIELD GOALS	Qtr	Time		Dist	Result	
KICKOFFS	No.	Yard	S A	Avg	ΤВ	OB
Avery Atkins	3	201		67.0	2	0
ALL-PURPOSE	Rush	Rcv	KR	PR	IR	Total
Corey Kiner	53	0	36	0	0	89
Chris Hilton	0	81	0	0	0	81
Jontre Kirklin	61	0	0	0	0	61
Malik Nabers	23	17	0	0	0	40
FUMBLES				-		

LSU - None

Kansas St. - None

KANSAS ST.

RUSHING			No.	Gair	۱L	oss	Net	TD) Lg	g	Avg
Deuce Vaughn			21	157		11	146	3	48	В	7.0
Jax Dineen			4	18		0	18	0	7	'	4.5
Skylar Thompson			5	28		18	10	0	18	в	2.0
Jordan Schippers	ordan Schippers			5		0	5	0	0 4		1.7
Malik Knowles	Malik Knowles			4		0	4	0	4	ł	4.0
	Tota	ls:	34	212		29	183	3	48	B	5.4
PASSING			С	-A-I	١	Yds	TD	Lo	ong	S	ack
Skylar Thompson			21	28-0	2	259	3	3	34		2
	Tot	als:	21.	28-0		259	3	~	34		2
RECEIVING			TAF	R No) .	Yard	s Y/	٩C	TD	L	ong
Phillip Brooks			7	5	;	69	1	7	0		34
Malik Knowles			5	3	3	42	3	7	2		25
Kade Warner			4	3	3	42	2	27	0		25
Daniel Imatorbhebhe			2	2	2	35	2	6	0		26
Landry Weber			2	2	2	29	1	3	0		24
Deuce Vaughn			2	2	2	-3	(C	1		2
Eric Hommel			1	1		24	(C	0		24
Sammy Wheeler			1	1		12	4	4	0		12
Nick Lenners			2	1		5	(C	0		5
Ben Sinnott			2	1		4	4	4	0		4
	Tot	als:	28	2		259	12	28	3		34
PUNTING	Tot	als:	No.	1		Avg	Lo		In2	ļ.	34 TB
Ty Zentner	Tot	als:	No .	Yc	Is 1	Avg 21.0	Lo	ng 1	In2	ļ.	
	Tot	als:	No.	Yc	Is 1	Avg	Lo 2 4	ng 1 5	In2	ļ.	тв
Ty Zentner	Tot	als:	No. 1 1 2	Yc	Is 1 5 6	Avg 21.0 45.0 33.0	Lo 2 4 4	ng 1 5 5	1 1 1 2	0	TB 0 0 0 0
Ty Zentner	Tot	als: Pu	No. 1 1 2 nt	Yc 2 4	ls 1 5 6 K	Avg 21.0 45.0 33.0	Lo 2 4 4	ng 1 5 5	In20 1 1 2 Inter	cel	TB 0 0 0 0
Ty Zentner Jack Blumer RETURNS		als: Pur Yd	No. 1 1 2 nt s Lg	Yc 2 4	ls 1 5 6 K	Avg 21.0 45.0 33.0	Lo 2 4 4	ng 1 5 5	In20 1 1 2 Inter	cel	TB 0 0 0 0
Ty Zentner Jack Blumer RETURNS Phillip Brooks	Tot No	als: Pu	No. 1 1 2 nt s Lg	Yc 2 4 6 9 N	ls 1 5 6 K 0	Avg 21.0 45.0 33.0	Lo 2 4 4	ng 1 5 5	In20 1 1 2 Inter	0 Cep	TB 0 0 0 0 0 0 0 0 0
Ty Zentner Jack Blumer RETURNS Phillip Brooks Malik Knowles	Tot No 1 0	als: Pur Yd	No. 1 1 1 1 1 2 nt s Lg 9 19 0 19	Yc 2 4 6 9 N	1 5 6 K	Avg 21.0 45.0 33.0 (ickof Yds 0 36	Lo 2 4 4 f Lg	ng 1 5 5 Nc 0	In20	cer ds	TB 0 0 0 pt Lg
Ty Zentner Jack Blumer RETURNS Phillip Brooks	Tot No	als: Pu Yd	No. 1 1 1 1 1 2 nt s Lg 9 19 0 19	Yo 2 44 6 9	ls 1 5 6 K 0	Avg 21.0 45.0 33.0 (ickof Yds 0	Lo 2 4 4 f Lg 0	ng 1 5 5 Nc 0 1	In20 1 2 Inter 0 Yc	0 cep ds	TB 0 0 0 0 0 0 0 0 0 0 0
Ty Zentner Jack Blumer RETURNS Phillip Brooks Malik Knowles	Tot No 1 0	als: Pur Yd	No. 1 1 2 nt s Lg 0 0 0	Yc 2 4 6 9 N 9 0 0	IS 1 5 6 8 8 0 1 1	Avg 21.0 45.0 33.0 (ickof Yds 0 36	Lo 2 4 4 5 Lg 36	ng 1 5 5 Nc 0	In20 1 2 Inter 0 Yc	o ceț ds	TB 0 0 0 0 0 0 0 0 0 0 0
Ty Zentner Jack Blumer RETURNS Phillip Brooks Malik Knowles Russ Yeast Ross Elder Totals:	Tot No 1 0 0	als: Pur Yd 19 0	No. 1 1 2 nt s Lg 0 0 0 0 0 0	Yc 2 4 6 9 N 9 (1 (Is 1 5 6 6 7 7 7 7 7 7 7 7 7 7 7 7 7	Avg 21.0 45.0 33.0 (ickof Yds 0 36 0	Lo 2 4 4 5 1 1 1 1 1 1 1 1 1 1	ng 1 5 5 Nc 0 1	In20 1 2 Inter 0 Yo 0 0 0 0 0 0 0 0 0 0 0 0 0 0 0 0 0 0 0	0 7 7 7 7 7 7 7 7 7 7 7 7 7 7 7 7 7 7 7	TB 0 0 0 pt Lg 0 0 0
Ty Zentner Jack Blumer RETURNS Phillip Brooks Malik Knowles Russ Yeast Ross Elder	Tot No 1 0 0 0	als: Pur Yd 19 0 0 0	No. 1 1 2 nt s Lg 0 0 0 0 0 0	Yc 2 4 6 9 0 0 0 0 0 0 0 0 0 0 0 0 0 0 0 0 0 0	Is 1 5 6 6 7 7 7 7 7 7 7 7 7 7 7 7 7	Avg 21.0 45.0 33.0 (iickof Yds 0 36 0 0 36 0 36	Lo 2 4 4 5 Lg 0 36 0 0 0	ng 1 5 5 Nc 0 1 1 1 2	In20 1 2 Inter 0 7 0 0 0 0 0 0 0 0 0 0 0 0 0 0 0 0 0	0 7 7 7 7 7 7 7 7 7 7 7 7 7 7 7 7 7 7 7	TB 0 0 pt Lg 0 0 0 0 32 32
Ty Zentner Jack Blumer RETURNS Phillip Brooks Malik Knowles Russ Yeast Ross Elder Totals: FIELD GOALS Ty Zentner	Tot No 1 0 0 0	als: Pur Yd 19 0 0 0	No. 1 1 2 mt s L(0 0 0 0 0 0 0 0 0 0 0 0 0	Yc 2 44 60 9 0	Is 1 5 6 6 8 8 1 1 1 1 1 1 1 1 1 1 1 1 1	Avg 21.0 45.0 33.0 (ickof Yds 0 36 0 0 36 0 36 0 36 0 0 36	Lo 2 4 4 5 C 0 36 0 0 36 Dist 54	ng 1 5 5 No 0 0 1 1 1 2	In2(1 2 Inter V(0 0 0 0 0 0 0 0 0 0 0 0 0	0 cer ds 0 0 0 2 2 2 ssu 3 S S S	TB 0 0 0 1 0 0 0 0 0 32 32 1 1 1
Ty Zentner Jack Blumer RETURNS Phillip Brooks Malik Knowles Russ Yeast Ross Elder Totals: FIELD GOALS Ty Zentner KICKOFFS	Tot No 1 0 0 0	als: Pur Yd 19 0 0 0	No. 1 1 1 2 nt s Lg 0 1 1 1 1 1 1 1 1 1 1 1 1 <td>Yc 2 44 60 9 0</td> <td>Is 1 5 6 8 8 9 1 1 1 1 1 1 1 1 1 1 1 1 1</td> <td>Avg 21.0 45.0 33.0 (ickof Yds 0 36 0 0 36 0 0 36 0 0 0 36 0 0 0 36 0 0 0 36</td> <td>Lo 2 4 4 f Lg 0 36 0 0 36 0 0 36 54 Lo 8 4 2 4 4 4 4 4 54 2 4 4 4 4 5 4 54</td> <td>ng 1 5 5 7 0 0 0 1 1 1 2</td> <td>In2(1 1 2 Inter 0 ((() () 3 3 Re MIS TB</td> <td>0 cer ds 0 0 0 2 2 2 ssu 3 S S S</td> <td>TB 0 0 0 0 1 0 0 0 0 32 32 1 1</td>	Yc 2 44 60 9 0	Is 1 5 6 8 8 9 1 1 1 1 1 1 1 1 1 1 1 1 1	Avg 21.0 45.0 33.0 (ickof Yds 0 36 0 0 36 0 0 36 0 0 0 36 0 0 0 36 0 0 0 36	Lo 2 4 4 f Lg 0 36 0 0 36 0 0 36 54 Lo 8 4 2 4 4 4 4 4 54 2 4 4 4 4 5 4 54	ng 1 5 5 7 0 0 0 1 1 1 2	In2(1 1 2 Inter 0 ((() () 3 3 Re MIS TB	0 cer ds 0 0 0 2 2 2 ssu 3 S S S	TB 0 0 0 0 1 0 0 0 0 32 32 1 1
Ty Zentner Jack Blumer RETURNS Phillip Brooks Malik Knowles Russ Yeast Ross Elder Totals: FIELD GOALS Ty Zentner KICKOFFS Ty Zentner	Tot No 1 0 0 0	als: Pur Yd 19 0 0 0	No. 1 1 1 2 nt s Lg 0 1 1	Yc 2 4 6 9 ((() <td< td=""><td>Is 1 5 6 6 7 1 1 1 1 1 1 1 1 1 1 1 1 1</td><td>Avg 21.0 45.0 33.0 G 0 36 0 36 0 36 0 36 0 36 0 36 0 36 0 36 0 36 0 36 0 36 0 36 0 36 0 36 0 36 0 0 36 0 36 5</td><td>Lo 2 4 4 5 Lg 0 36 0 0 36 0 0 36 Dist 54 Avg 63.6</td><td>ng 1 5 5 5 0 0 1 1 2 1 5 1 5 1 1 1 2 1 5 1 1 1 1 1 1 1 1 1 1 1 1 1</td><td>In2(1 1 2 Inter 0 () () () () () () () () () ()</td><td>0 cer ds)) 2 2 2 2 3 5 5 5</td><td>TB 0 0 0 0 0 0 0 0 0 0 32 32 10 32 32 0 0 0 0 0 0 0 0</td></td<>	Is 1 5 6 6 7 1 1 1 1 1 1 1 1 1 1 1 1 1	Avg 21.0 45.0 33.0 G 0 36 0 36 0 36 0 36 0 36 0 36 0 36 0 36 0 36 0 36 0 36 0 36 0 36 0 36 0 36 0 0 36 0 36 5	Lo 2 4 4 5 Lg 0 36 0 0 36 0 0 36 Dist 54 Avg 63.6	ng 1 5 5 5 0 0 1 1 2 1 5 1 5 1 1 1 2 1 5 1 1 1 1 1 1 1 1 1 1 1 1 1	In2(1 1 2 Inter 0 () () () () () () () () () ()	0 cer ds)) 2 2 2 2 3 5 5 5	TB 0 0 0 0 0 0 0 0 0 0 32 32 10 32 32 0 0 0 0 0 0 0 0
Ty Zentner Jack Blumer RETURNS Phillip Brooks Malik Knowles Russ Yeast Ross Elder Totals: FIELD GOALS Ty Zentner KICKOFFS Ty Zentner ALL-PURPOSE	Tot No 1 0 0 0	als: Pur Yd 19 0 0 0	No. 1 1 1 1 2 nt s Lg 0 19 0 0 0 19 0 19 0 19 0 0 0 19 0 19 0 19 0 19 0 19 0 19 0 19 0 19 0 19 0 19 0 19 0 19 0 19 0 19 0 7 Rus 10	Yc 2 4. 60 9 0	Is 1 5 6 6 8 8 8 8 8 8 8 8 8 8 8 8 8	Avg 21.0 45.0 33.0 (ickof Yds 0 36 0 0 36 0 0 36 0 0 36 0 0 36 0 5 , KF	Lo 2 4 4 4 5 0 36 0 0 36 0 0 36 Dist 54 Avg 63.6 2 P	ng 1 5 5 7 8 8	In2(1 1 2 Inter V(c) (C) (C) (C) (C) (C) (C) (C) (C	0 7 7 7 7 7 7 7 7 7 7 7 7 7	TB 0 0 0 0 0 0 0 0 32 32 1 0 0 0 0 0 0
Ty Zentner Jack Blumer RETURNS Phillip Brooks Malik Knowles Russ Yeast Ross Elder Totals: FIELD GOALS Ty Zentner KICKOFFS Ty Zentner ALL-PURPOSE Deuce Vaughn	Tot No 1 0 0 0	als: Pur Yd 19 0 0 0	No. 1 1 1 1 2 mt s Lg 0 1% 0 0	Ycc 2 4 6 9 0 1 0 1 0 1 0 1	Is 1 5 6 K 6 K 6 1 1 1 1 1 1 1 1 1 1 1 1 1	Avg 21.0 45.0 33.0 G 0 36 0 36 0 36 0 36 0 36 0 36 0 36 0 36 0 36 0 5 6 7 KF 0	Lo 2 4 4 5 0 36 0 0 36 0 0 36 0 0 36 54 54 4 vg 63.6 2 9 (ng 1 5 5 Nc 0 0 1 1 2 1 5 R 0	In2(1 1 2 Inter V(() () () () () () () () () (0 7 7 7 7 7 7 7 7 7 7 7 7 7	TB 0 0 0 0 0 0 0 32 32 1t 0
Ty Zentner Jack Blumer RETURNS Phillip Brooks Malik Knowles Russ Yeast Ross Elder Totals: FIELD GOALS Ty Zentner KICKOFFS Ty Zentner ALL-PURPOSE Deuce Vaughn Phillip Brooks	Tot No 1 0 0 0	als: Pur Yd 19 0 0 0	No. 1 1 1 1 1 2 nt 2 nt 0 0 0 0 0 0 0 0 0 0 119 0 0 119 0 120 120 120 120 120 120 120 120 120 120	Ycc 2 4 6 9 0 0 0 0 0 0 0 0 0 0 0 0 0 0 0 0 0 0	Is 1 5 6 6 7 7 1 1 1 1 1 1 1 1 1 1 1 1 1	Avg 21.0 45.0 33.0 33.0 0 36 0 36 0 36 0 36 0 36 0 36 0 36 0 0 36 0 0 0 0 0 0 0 0 0 0 0 0 0 0 0 0 0 0 0	Lo 2 4 4 5 C 3 6 0 3 6 0 0 3 6 0 0 3 6 0 0 3 6 0 0 3 6 0 0 3 6 0 0 3 6 0 0 3 6 0 0 0 3 6 0 0 0 3 6 0 0 2 2 4 4 4 5 7 9 0 3 6 0 0 3 6 0 0 0 1 9 0 0 3 6 0 0 0 1 9 0 0 3 6 0 0 0 1 9 0 0 1 9 1 9 1 9 1 9 1 9 1 9 1	ng 1 5 5 No 0 0 1 1 2 1 5 R 0 9	In20 1 1 2 Inter V(() () () () () () () () () (0 cer ds 0 2 2 2 2 3 5 5 5 1 1 1 1	TB 0
Ty Zentner Jack Blumer RETURNS Phillip Brooks Malik Knowles Russ Yeast Ross Elder Totals: FIELD GOALS Ty Zentner KICKOFFS Ty Zentner ALL-PURPOSE Deuce Vaughn	Tot No 1 0 0 0	als: Pur Yd 19 0 0 0	No. 1 1 1 1 2 mt s Lg 0 1% 0 0	Yc 2 4: 6 9 (1) (2) 9 (1) (1) (2) (1) (1) (1) (1) (1) (2) (1) (2) (1) (2) (2) (1) (2) (1) (2) (2) (2) (2) (2) (2) (2) (2) (3) (4) (5) (1) (2) (2) (2) (2) (3) (4) (5) (6)	Is 1 5 6 K 6 K 6 1 1 1 1 1 1 1 1 1 1 1 1 1	Avg 21.0 45.0 33.0 33.0 0 36 0 36 0 36 0 36 0 36 0 36 0 36 0 36 0 36 0 36 0 36 0 0 36 0 0 0 0 0 36 0 0 0 0 0 36	Lo 2 4 4 5 C 3 6 0 3 6 0 0 3 6 0 0 3 6 0 0 3 6 0 0 3 6 0 0 3 6 0 0 3 6 0 0 3 6 0 0 0 3 6 0 0 0 3 6 0 0 2 2 4 4 4 5 7 9 0 3 6 0 0 3 6 0 0 0 1 9 0 0 3 6 0 0 0 1 9 0 0 3 6 0 0 0 1 9 0 0 1 9 1 9 1 9 1 9 1 9 1 9 1	ng 1 5 5 Noc 0 0 1 1 2 1 8 8 9 9 0 1 1 1 2 1 1 1 1 1 1 1 1 1 1 1 1 1	In2(1 1 2 Inter V(() () () () () () () () () (0 2 2 3 3 3 3 3 5 5 5 5 5 5 5 5 5 5 5 5 5	TB 0 0 0 0 0 0 0 32 32 1t 0





Date: Jan 04, 2022 Site: Houston, Texas Stadium: NRG Stadium Attendance: 52207

FULL GAME

# Na	lame		Solo	Ast	Total	Sacks-Yds	TFL-Yds	FF	FR-Yds	Int-Yds	BrUp	Blks	QBH
4 To	odd Harris Jr.		3	6	9	0.0-0	0.0-0	0	0-0	0-0	1	0	0
5 Ja	ay Ward		3	6	9	0.0-0	0.0-0	0	0-0	0-0	2	0	0
24 Da	Darren Evans		4	3	7	0.0-0	0.0-0	0	0-0	0-0	1	0	1
30 G	Greg Penn III		3	4	7	0.0-0	0.0-0	0	0-0	0-0	0	0	0
38 Pi	Pig Cage		4	2	6	1.0-13	3.0-23	0	0-0	0-0	0	0	0
8 B.	3J Ojulari		4	2	6	1.0-5	1.0-5	0	0-0	0-0	0	0	1
26 Da	Damarius McGhee		3	2	5	0.0-0	0.0-0	0	0-0	0-0	0	0	0
17 Za	avier Carter		3	1	4	0.0-0	1.0-5	0	0-0	0-0	0	0	1
19 M	/like Jones Jr.		1	2	3	0.0-0	0.0-0	0	0-0	0-0	0	0	1
90 Ja	acobian Guillory		1	2	3	0.0-0	1.0-1	0	0-0	0-0	0	0	0
53 S	Soni Fonua		1	2	3	0.0-0	0.0-0	0	0-0	0-0	0	0	0
17 C	Chris Hilton		1	0	1	0.0-0	0.0-0	0	0-0	0-0	0	0	0
15 Sa	Sage Ryan		0	1	1	0.0-0	0.0-0	0	0-0	0-0	0	0	0
18 A	very Atkins		0	1	1	0.0-0	0.0-0	0	0-0	0-0	0	0	0
35 Ni	lick Demas		0	1	1	0.0-0	0.0-0	0	0-0	0-0	0	0	0
39 PI	hillip Webb		0	1	1	0.0-0	0.0-0	0	0-0	0-0	0	0	0
		Totals	31	36	67	2.0-18	6.0-34	0	0-0	0-0	4	0	4

KANSAS ST.

#	Name	Solo	Ast	Total	Sacks-Yds	TFL-Yds	FF	FR-Yds	Int-Yds	BrUp	Blks	QBH
19	Ross Elder	2	9	11	0.0-0	0.0-0	0	0-0	1-32	0	0	0
22	Daniel Green	4	2	6	0.0-0	2.0-6	0	0-0	0-0	0	0	0
55	Cody Fletcher	2	4	6	0.0-0	0.0-0	0	0-0	0-0	0	0	0
23	Julius Brents	3	2	5	0.0-0	0.0-0	0	0-0	0-0	1	0	0
2	Russ Yeast	2	2	4	0.0-0	0.0-0	0	0-0	1-0	0	0	0
41	Austin Moore	2	1	3	0.0-0	0.5-0	0	0-0	0-0	0	0	0
92	Eli Huggins	1	2	3	0.0-0	0.0-0	0	0-0	0-0	0	0	0
7	TJ Smith	0	3	3	0.0-0	0.0-0	0	0-0	0-0	0	0	0
90	Bronson Massie	0	3	3	0.0-0	0.0-0	0	0-0	0-0	0	0	0
1	Reggie Stubblefield	2	0	2	0.0-0	0.0-0	0	0-0	0-0	0	0	1
15	Robert Hentz II	1	1	2	0.0-0	0.5-1	0	0-0	0-0	0	0	0
97	Nate Matlack	1	1	2	0.0-0	0.0-0	0	0-0	0-0	0	0	1
91	Felix Anudike-Uzomah	1	1	2	0.0-0	0.0-0	0	0-0	0-0	0	0	0
93	Jaylen Pickle	1	0	1	0.0-0	0.0-0	0	0-0	0-0	0	0	0
31	Jahron McPherson	1	0	1	0.0-0	0.0-0	0	0-0	0-0	0	0	0
13	Kirmari Gainous	1	0	1	0.0-0	0.0-0	0	0-0	0-0	0	0	0
12	Omar Daniels	1	0	1	0.0-0	0.0-0	0	0-0	0-0	0	0	0
25	Ekow Boye-Doe	0	1	1	0.0-0	0.0-0	0	0-0	0-0	1	0	0
5	Ryan Henington	0	1	1	0.0-0	0.0-0	0	0-0	0-0	0	0	0
14	Marvin Martin	0	1	1	0.0-0	0.0-0	0	0-0	0-0	0	0	0
30	Matthew Maschmeier	0	1	1	0.0-0	0.0-0	0	0-0	0-0	0	0	0
21	Eric Munoz	0	1	1	0.0-0	0.0-0	0	0-0	0-0	0	0	0
	Totals	25	36	61	0.0-0	3.0-7	0	0-0	2-32	2	0	2





LSU

		Drive Started					Driv	ve Ended		Cons	Consumed		
Team	Qtr	Spot	Time	Obtained		Spot	Time		How lost	PI - Yds	TOP		
LSU	1st	LSU27	09:06	Kickoff	L	SU25	05:55		Punt	32	03:11		
LSU	2nd	LSU09	11:33	Kickoff	L	SU09	10:01	Ir	nterception	3 - 0	01:32		
LSU		LSU25	07:01	Kickoff	K	SU00	00:20	*TC	OUCHDOWN	13 - 75	06:41		
LSU	3rd	LSU25	15:00	Kickoff	L	SU32	12:39		Punt	3 - 7	02:21		
LSU		LSU25	08:46	Kickoff	K	SU44	05:14		Downs	6 - 31	03:32		
LSU		LSU19	02:09	Punt	L	SU50	00:59	Ir	nterception	3 - 32	01:10		
LSU	4th	LSU25	14:56	Kickoff	L	SU29	13:26		Punt	3 - 4	01:30		
LSU		LSU25	10:15	Kickoff	K	SU00	03:35	*TC	OUCHDOWN	11 - 75	06:40		
LSU		LSU13	00:48	Punt	K	SU00	00:00	*TC	OUCHDOWN	3 - 87	00:48		
LSU				Q1	Q2	Q	3	Q4	H1	H2	Total		
Time of po	ossession			03:18	08:19	07:0)3	08:58	11:37	16:01	27:38		
3rd down o	conversions			0-1	2-4	0-2	2	1-3	2-5	1-5	3-10		
Average fi	eld position			LSU27	LSU17	LSU	23	LSU21	LSU20	LSU22	LSU21		
4th down o	conversions			0-0	1-1	0-1		1-1	1-1	1-2	2-3		

KANSAS ST.

			Drive Sta	rted	Drive Ende		Ended	Consu	med
Team	Qtr	Spot	Time	Obtained	Spot	Time	How lost	PI - Yds	TOP
KSU	1st	KSU25	15:00	Kickoff	LSU00	09:13	*TOUCHDOWN	11 - 75	05:47
KSU		KSU29	05:55	Punt	LSU00	11:39	*TOUCHDOWN	18 - 71	09:16
KSU	2nd	LSU43	10:01	Interception	LSU00	07:01	*TOUCHDOWN	6 - 43	03:00
KSU		KSU45	00:11	Kickoff	LSU36	00:00	Missed FG	2 - 19	00:11
KSU	3rd	KSU39	12:39	Punt	LSU00	08:46	*TOUCHDOWN	7 - 61	03:53
KSU		KSU44	05:14	Downs	LSU40	02:09	Punt	5 - 16	03:05
KSU		KSU45	00:59	Interception	LSU00	14:56	*TOUCHDOWN	3 - 55	01:03
KSU	4th	KSU30	13:26	Punt	LSU00	10:15	*TOUCHDOWN	6 - 70	03:11
KSU		KSU25	03:35	Kickoff	KSU42	00:48	Punt	5 - 17	02:47

Kansas St.	Q1	Q2	Q3	Q4	H1	H2	Total
Time of possession	11:42	06:41	07:57	06:02	18:23	13:59	32:22
3rd down conversions	4-6	2-2	1-2	1-2	6-8	2-4	8-12
Average field position	KSU27	LSU49	KSU43	KSU28	KSU39	KSU37	KSU38
4th down conversions	2-2	0-0	0-0	0-0	2-2	0-0	2-2





			Drive Sta	rted		Drive E	Ended	Consumed		
Team	Qtr	Spot	Time	Obtained	Spot	Time	How lost	PI - Yds	TOP	
KSU	1st	KSU25	15:00	Kickoff	LSU00	09:13	*TOUCHDOWN	11 - 75	05:47	
LSU		LSU27	09:06	Kickoff	LSU25	05:55	Punt	32	03:11	
KSU		KSU29	05:55	Punt	LSU00	11:39	*TOUCHDOWN	18 - 71	09:16	
LSU	2nd	LSU09	11:33	Kickoff	LSU09	10:01	Interception	3 - 0	01:32	
KSU		LSU43	10:01	Interception	LSU00	07:01	*TOUCHDOWN	6 - 43	03:00	
LSU		LSU25	07:01	Kickoff	KSU00	00:20	*TOUCHDOWN	13 - 75	06:41	
KSU		KSU45	00:11	Kickoff	LSU36	00:00	Missed FG	2 - 19	00:11	
LSU	3rd	LSU25	15:00	Kickoff	LSU32	12:39	Punt	3 - 7	02:21	
KSU		KSU39	12:39	Punt	LSU00	08:46	*TOUCHDOWN	7 - 61	03:53	
LSU		LSU25	08:46	Kickoff	KSU44	05:14	Downs	6 - 31	03:32	
KSU		KSU44	05:14	Downs	LSU40	02:09	Punt	5 - 16	03:05	
LSU		LSU19	02:09	Punt	LSU50	00:59	Interception	3 - 32	01:10	
KSU		KSU45	00:59	Interception	LSU00	14:56	*TOUCHDOWN	3 - 55	01:03	
LSU	4th	LSU25	14:56	Kickoff	LSU29	13:26	Punt	3 - 4	01:30	
KSU		KSU30	13:26	Punt	LSU00	10:15	*TOUCHDOWN	6 - 70	03:11	
LSU		LSU25	10:15	Kickoff	KSU00	03:35	*TOUCHDOWN	11 - 75	06:40	
KSU		KSU25	03:35	Kickoff	KSU42	00:48	Punt	5 - 17	02:47	
LSU		LSU13	00:48	Punt	KSU00	00:00	*TOUCHDOWN	3 - 87	00:48	





1 011

LSU			KANSA	551.	
Pos	##	OFFENSE	Pos	##	OFFENSE
WR	8	Nabers, Malik	WR	4	Knowles, Malik
WR	10	Jenkins, Jaray	QB	7	Thompson, Skylar
QB	13	Kirklin, Jontre	RB	22	Vaughn, Deuce
WR	17	Hilton, Chris	FB	34	Sinnott, Ben
RB	21	Kiner, Corey	OL	50	Beebe, Cooper
OL	56	Shanahan, Liam	OL	63	Adler, Ben
OL	57	Hines, Chasen	OL	69	Johnson, Noah
OL	61	Wire, Cameron	OL	73	Duffie, Christian
OL	70	Ingram, Ed	OL	76	Rivas, Josh
OL	76	Deculus, Austin	TE	87	Lenners, Nick
TE	82	Mashburn, Jack	WR	88	Brooks, Phillip
Pos	##	DEFENSE	Pos	##	DEFENSE
Pos DL	## 0	DEFENSE Smith, Maason	Pos DB	## 1	DEFENSE Stubblefield, Reggie
DL	0	Smith, Maason	DB	1	Stubblefield, Reggie
DL DB	0 4	Smith, Maason Harris Jr., Todd	DB DB	1 2	Stubblefield, Reggie Yeast, Russ
DL DB DB	0 4 5	Smith, Maason Harris Jr., Todd Ward, Jay	DB DB DB	1 2 19	Stubblefield, Reggie Yeast, Russ Elder, Ross
DL DB DB DE	0 4 5 8	Smith, Maason Harris Jr., Todd Ward, Jay Ojulari, BJ	DB DB DB LB	1 2 19 22	Stubblefield, Reggie Yeast, Russ Elder, Ross Green, Daniel
DL DB DB DE LB	0 4 5 8 19	Smith, Maason Harris Jr., Todd Ward, Jay Ojulari, BJ Jones Jr., Mike	DB DB DB LB DB	1 2 19 22 23	Stubblefield, Reggie Yeast, Russ Elder, Ross Green, Daniel Brents, Julius
DL DB DB DE LB DB	0 4 5 8 19 24	Smith, Maason Harris Jr., Todd Ward, Jay Ojulari, BJ Jones Jr., Mike Evans, Darren	DB DB DB LB DB DB	1 2 19 22 23 25	Stubblefield, Reggie Yeast, Russ Elder, Ross Green, Daniel Brents, Julius Boye-Doe, Ekow
DL DB DB DE LB DB DB	0 4 5 8 19 24 26	Smith, Maason Harris Jr., Todd Ward, Jay Ojulari, BJ Jones Jr., Mike Evans, Darren McGhee, Damarius	DB DB DB LB DB DB DB DB	1 2 19 22 23 25 31	Stubblefield, Reggie Yeast, Russ Elder, Ross Green, Daniel Brents, Julius Boye-Doe, Ekow McPherson, Jahron
DL DB DB DE LB DB DB LB	0 4 5 8 19 24 26 30	Smith, Maason Harris Jr., Todd Ward, Jay Ojulari, BJ Jones Jr., Mike Evans, Darren McGhee, Damarius Penn III, Greg	DB DB DB LB DB DB DB LB	1 2 19 22 23 25 31 55	Stubblefield, Reggie Yeast, Russ Elder, Ross Green, Daniel Brents, Julius Boye-Doe, Ekow McPherson, Jahron Fletcher, Cody

KANGAGGT

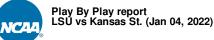
LSU

6-Davis Jr., Derrick, 11-Thomas Jr., Brian, 12-Adams, Alex, 14-Langlois, Matthew, 15-Ryan, Sage, 16-Lee, Devonta, 17-Carter, Zavier, 18-Atkins, Avery, 23-Norman, Corren, 27-Williams, Josh, 32-Cole, Lloyd, 35-Jones, Saivion, 35-Demas, Nick, 37-Faust, Hunter, 39-Webb, Phillip, 43-Stafford, Preston, 49-Ferguson, Jonathan, 51-Gibbs, Dylan, 54-Benfield, Aaron, 67-Payne, Spencer, 80-Bech, Jack, 87-Taylor, Kole, 88-Francioni, Evan, 90-Guillory, Jacobian

Kansas St.

0-Imatorbhebhe, Daniel, 1-Garber, Keenan, 5-Henington, Ryan, 7-Smith, TJ, 8-Zentner, Ty, 12-Weber, Landry, 12-Daniels, Omar, 13-Taylor, Chabastin, 13-Gainous, Kirmari, 14-Martin, Marvin, 15-Howard, Will, 15-Hentz II, Robert, 16-Porter, Seth, 17-Garcia II, RJ, 18-Hommel, Eric, 19-Wheeler, Sammy, 20-Driver, Ben, 21-Munoz, Eric, 29-Dineen, Jax, 30-Maschmeier, Matthew, 36-Henry, Hunter, 37-Jackson, Krew, 38-Mott, Brendan, 39-Schippers, Jordan, 41-Moore, Austin, 42-Plattner, Randen, 43-Blumer, Jack, 54-Panzer, Hadley, 54-Gaskin, Kienen, 55-Gillum, Hayden, 62-Delforge, Dawson, 70-Leveston, KT, 71-Long, Logan, 80-Bowman, Ty, 85-Warner, Kade, 90-Massie, Bronson, 93-Pickle, Jaylen, 95-Strahm, Elliott





R8

1st Quarter

Kansas St. wins toss and will receive; LSU will defend North end-zone. #18 A.Atkins kickoff 65 yards to the KSU00, Touchback.

		#18 A.Alkins kickon 65 yards to the KSUUU, Touchback.	
Kans	as St. d	rive starts at 15:00	
1-10	KSU25	#22 D.Vaughn rush for 5 yards gain to the KSU30 (#19 M.Jones Jr.).	
2-5	KSU30	#7 S.Thompson pass complete to #88 P.Brooks for 6 yards to the KSU36 (#4 T.Harris Jr.), 1ST DOWN.	P1
1-10	KSU36	#22 D.Vaughn rush for 5 yards loss to the KSU31 (#38 P.Cage).	
		#7 S.Thompson pass complete to #12 L.Weber for 5 yards to the KSU36 (#26 D.McGhee; #5 J.Ward).	
3-10	KSU36	#7 S.Thompson pass complete to #12 L.Weber for 24 yards to the LSU40 QB hurried by #17 Z.Carter (#26 D.McGhee; #24	P2
		D.Evans), 1ST DOWN.	
1-10	LSU40	#7 S.Thompson pass incomplete to #4 M.Knowles broken up by #5 J.Ward QB hurried by #24 D.Evans.	
		#22 D.Vaughn rush for 5 yards loss to the LSU45 (#38 P.Cage).	
		#7 S.Thompson pass complete to #19 S.Wheeler for 12 yards to the LSU33 (#26 D.McGhee).	
4-3	LSU33	#7 S.Thompson pass complete to #88 P.Brooks for 8 yards to the LSU25 (#4 T.Harris Jr.), 1ST DOWN.	P3
		#7 S.Thompson pass incomplete to #4 M.Knowles QB hurried by #8 B.Ojulari.	
2-10	LSU25	#7 S.Thompson pass complete to #4 M.Knowles for 25 yards to the LSU00 TOUCHDOWN, clock 09:13, 1ST DOWN.	P4
	LSU03	#8 T.Zentner kick attempt good.	
		LSU 0, Kansas St. 7.	
		11 plays, 75 yards, 05:47	
		#8 T.Zentner kickoff 65 yards to the LSU00 #21 C.Kiner return 27 yards to the LSU27 (#2 R.Yeast).	
		arts at 09:06	
1-10	LSU27	#21 C.Kiner rush for 4 yards gain to the LSU31 (#92 E.Huggins; #55 C.Fletcher).	
		#13 J.Kirklin pass complete to #11 B.Thomas Jr. for 2 yards to the LSU33 (#19 R.Elder; #55 C.Fletcher).	
3-4	LSU33	PENALTY LSU False Start (#70 E.Ingram) 5 yards from LSU33 to LSU28. NO PLAY.	
3-9	LSU28	#13 J.Kirklin rush for 5 yards gain to the LSU33 (#1 R.Stubblefield; #92 E.Huggins) PENALTY LSU Chop Block (#27	
		J.Williams) 14 yards from LSU28 to LSU14. NO PLAY.	
		#27 J.Williams rush for 11 yards gain to the LSU25 (#1 R.Stubblefield).	
4-12	LSU25	#18 A.Atkins punt 46 yards to the KSU29 fair catch by #88 P.Brooks at KSU29.	
		3 plays, -2 yards, 03:11	
		rive starts at 05:55	
		#22 D.Vaughn rush for 10 yards gain to the KSU39 (#4 T.Harris Jr.; #5 J.Ward), 1ST DOWN.	R5
		#7 S.Thompson sacked for loss of 5 yards to the KSU34 (#8 B.Ojulari).	
		#22 D.Vaughn rush for 2 yards gain to the KSU36 (#90 J.Guillory; #30 G.Penn III).	
3-13	KSU36	#7 S.Thompson pass incomplete to #85 K.Warner PENALTY LSU Pass Interference (#38 P.Cage) 15 yards from KSU36 to	X6
		LSU49, 1ST DOWN. NO PLAY.	
		#22 D.Vaughn rush for 1 yard loss to the LSU50 (#90 J.Guillory).	
		#22 D.Vaughn rush for 2 yards gain to the LSU48 (#8 B.Ojulari).	
		#7 S.Thompson pass complete to #4 M.Knowles for 12 yards to the LSU36 (#24 D.Evans), 1ST DOWN.	P7
1-10	LSU36	#7 S.Thompson pass incomplete to #88 P.Brooks broken up by #5 J.Ward.	
2-10	LSU36	#7 S.Thompson pass incomplete to #34 B.Sinnott.	

3-10 LSU36 #7 S.Thompson pass incomplete to #34 B.Similott.
3-10 LSU36 #7 S.Thompson pass complete to #85 K.Warner for 8 yards to the LSU28 (#38 P.Cage; #30 G.Penn III).
4-2 LSU28 #7 S.Thompson rush for 3 yards gain to the LSU25 (#8 B.Ojulari), 1ST DOWN.
1-10 LSU25 #29 J.Dineen rush for 2 yards gain to the LSU23 (#53 S.Fonua; #4 T.Harris Jr.). (12:27) Timeout by KSU.

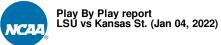
		Time		1st D	owns		Conve	ersions			
Summary	Score	Poss	R	Р	Х	Т	3rd	4td	Rushing	Passing	Penalties
LSU	0	03:18	0	0	0	0	0-1	0-0	2-15	1-1-0-2	3-34
Kansas St.	7	11:42	2	5	1	8	2-4	2-2	10-8	8-12-0-100	0-0





FIRST QUARTER									LSU				KSU		
Score									0				7		
FIRST DOWNS									0				8		
RUSHES-YARDS (NE	Т)								2-15				10-8		
PASSING YDS (NET)									2				100		
Passes Cmp-Att-Int									1-1-0				8-12-	0	
TOTAL OFFENSE PL	AYS-YAF	RDS							3-17				22-10	8	
Fumble Returns-Yards									0-0				0-0		
Punt Returns-Yards									0-0				0-0		
Kickoff Returns-Yards									1-27				0-0		
Interception Returns-Y	ards								0-0				0-0		
Punts (Number-Avg)									1-46.0				0-0.0)	
Fumbles-Lost									0-0				0-0		
Penalties-Yards									3-34				0-0		
Possession Time									03:18				11:42	2	
Third-Down Conversio	าร								0 of 1				2 of 4	4	
Fourth-Down Conversi	ons								0 of 0				2 of 2	2	
Red-Zone Scores-Cha	nces								0-0				1-1		
		LS	U						ĸ		S ST.				
Rushing	No.	Gain	Loss	Net	TD	Lg	Avg	Rushing	No.	Gain	Loss	Net	TD	Lg	
Josh Williams	1	11	0	11	0	11	11.0	Deuce Vaughn	7	19	11	8	0	10	
Corey Kiner	1	4	0	4	0	4	4.0	Jax Dineen	1	2	0	2	0	2	
								Skylar Thompson	2	3	5	-2	0	3	
Passing	C-A-I	١	/ds 1	D	Long	g	Sack	Passing	C-A	-1	Yds	TD	Lon	g	S
Jontre Kirklin	1-1-0		2	0	2		0	Skylar Thompson	8-12	-0	100	1	25		
Receiving	TAR	No.	Yards	Y/	AC	TD	Long	Receiving	TAR	No.	Yards	YA	C	TD	L
Brian Thomas Jr.	1	1	2	ļ	5	0	2	Malik Knowles	4	2	37	3	7	1	
								Landry Weber	2	2	29	1;	3	0	
								Phillip Brooks	3	2	14	5	;	0	
								Sammy Wheeler	1	1	12	4	ļ	0	
Punting	No.	Yds	Avg	Lo	ng	In20	тв	Punting	No.	Yds	Avg	Lor	g	In20	
Avery Atkins	1	46	46.0	40	6	0	0								
Punt Returns	No.		Yards		TD	L	.ong	Punt Returns	No.		Yards	-	ΓD	L	.or
Kick Returns	No.		Yards		TD	L	.ong	Kick Returns	No.		Yards	-	ΓD	L	.or
Corey Kiner	1		27		0		27								
Tackles	UA-A	۱	Total		Sacks		TFL	Tackles	UA-	Α	Total	5	Sacks		1
Todd Harris Jr.	2-2		4		0.0		0.0	Cody Fletcher	0-2	2	2		0.0		
BJ Ojulari	3-0		3		1.0		1.0	Eli Huggins	0-1		1		0.0		
Damarius McGhee	1-2		3		0.0		0.0	Reggie Stubblefield	1-0		1		0.0		
Pig Cage	2-1		3		0.0		2.0	Ross Elder	0-1		1		0.0		
Qtr Time Scoring I															





						2nd Qu	artor				
2-8 LSU23	#22 D.Vaughn	rush for 7	yards gai	n to the	LSU16			17 Z.Carter).		
	#22 D.Vaughn #7 S.Thompso										R9
	#22 D.Vaughn	rush for 6							17 Z.Oanter).		
3-9 LSU10	(12:27) Timeou #7 S.Thompso		nolete to	#88 P.B	rooks fo	or 9 vards	s to the LSL	l01 QB hurr	ried by #19 M.Jo	nes Jr. (#26 D.Mc	Ghee), P10
	1ST DOWN.	•	•								000), 1.10
	#7 S.Thompso #22 D.Vaughn										
	#8 T.Zentner k										1
							sas St. 14. vards, 09:16	3			
LSU drive sta		ickoff 65 ya	ards to th	e LSU0					J09 (#41 A.Moor	e).	
	#21 C.Kiner rus	sh for 0 va	rds to the	LSU09	(#55 C	.Fletcher).				
2-10 LSU09	#21 C.Kiner rus	sh for 0 ya	rds to the	LSU09	(#22 D	.Green; #	92 E.Huggi	ns).	(,		
3-10 LSU09	#13 J.Kirklin pa 0 yards to the l				ist at LS	5043 QB	hurried by #	1 R.Stubbl	efield and #97 N	.Matlack #2 R.Yea	ist return
		,		.,.	3 p	lays, 0 ya	ards, 01:32				
	rive starts at 10 #22 D.Vaughn		vards dai	n to the	I SU40	(#53 S F	onua)				
2-7 LSU40	#22 D.Vaughn	rush for 3	yards gai	n to the	LSU37	(#30 G.F	Penn III; #19				
	#7 S.Thompso #7 S.Thompso						ds to the LS	SU12 (#5 J.)	Ward), 1ST DO\	VN.	P11
2-10 LSU12	#22 D.Vaughn	rush for 7	yards gai	n to the	LSU05	(#4 T.Ha					
	#7 S.Thompso #8 T.Zentner k							JOO TOUCH	HDOWN, clock 0	7:01, 1ST DOWN.	P12
L3003	#01.Zentnerk	ick allemp					sas St. 21.				
	"0 T 7						ards, 03:00				
LSU drive sta	#8 T.Zentner k arts at 07:01	ickoff 65 ya	ards to th	e LSU0	0 fair ca	itch by #2	27 J.William	s at LSU00			
1-10 LSU25	PENALTY LSU							U20. NO PL	_AY.		
1-15 LSU20 2-10 LSU25	#27 J.Williams #13 J.Kirklin ru	rush for 5 sh for 6 va	yards gai Irds gain f	n to the to the L	LSU25 SU31 (#	(#19 R.E 93 J Pick	lder).				
3-4 LSU31	#27 J.Williams	rush for 5	yards gai	n to the	LSU36	(#31 J.N	lcPherson),	1ST DOW	Ν.		R1
1-10 LSU36	#13 J.Kirklin ru #13 J.Kirklin ru	sh for 1 ya	rd gain to	the LS	U37 (#5	55 C.Fleto	cher; #19 R	.Elder).			
3-10 LSU36	#8 M.Nabers ru	ush for 10	yards gai	n to the	LSU46	(#15 R.F	lentz II), 1S	T DOWN.			R2
1-10 LSU46	#13 J.Kirklin ru	sh for 13 y	ards gain	to the l	KSU41	(#41 A.M	oore), 1ST	DOWN.			R3
2-7 KSU38	#21 C.Kiner rus #13 J.Kirklin pa	sn for 3 ya ass comple	ros gain t ete to #82	o the Ka J.Mash	5038 (# burn foi	97 N.Ma r 2 vards	to the KSU	. Elder). 36 (#19 R.E	Elder: #2 R.Yeas	t).	
3-5 KSU36	#27 J.Williams	rush for 3	yards gai	n to the	KSU33	(#7 T.Sr	nith; #25 E.	Boye-Doe).		-)-	-
4-2 KSU33	#13 J.Kirklin ru (00:32) Timeou		ards gain	to the l	KSU18	(#23 J.Br	ents), 1ST	DOWN.			R4
1-10 KSU18	#8 M.Nabers ru	ush for 5 ya	ards loss	to the K	(SU23 (#22 D.Gr	een).				
2 15 KQU22	(00:27) Timeou #13 J.Kirklin pa		to to #10	l lonki	ne for 2	3 varde ti	n tha KSU IO				P5
KSU03	#43 P.Stafford	kick attem	pt good.	J.Jenki	115 101 2	S yarus i			OWIN, CIUCK UU.2	0, 131 DOWN.	FJ
							sas St. 21.				
	PENALTY LSU	UNS: Uns	portsman	like Cor			<i>ards, 06:41</i> / kins) 15 var		U35 to LSU20. N	IO PLAY.	
	#18 A.Atkins ki	ckoff 71 ya	ards to the	KSU09	9 #4 M.H	Knowles i	eturn 36 ya	rds to the k	(SU45 (#18 A.At	kins; #35 N.Dema	s).
	rive starts at 00 PENALTY KSU		Game 5 v	ards fro	om KSU	45 to KSI	J40, NO PI	AY.			
	#7 S.Thompso	n pass con							Of Play, 1ST DO	OWN.	P13
1-10 SU36	(00:05) Timeou #8 T.Zentner fi		tempt fro	m 54 va	ords NO	GOOD	clock 00.00	End Of Pla	av.		
110 20000		ola guai al	.cmpt n0	0 4 ya			ards, 00:11		.y.		
		Time		1st D	owns		Conve	rsions			
Summary	Score	Poss	R	Р	Х	<u>T</u>	3rd	4td	Rushing	Passing	Penalties
LSU Kansas St.	7 14	08:19 06:41	4 1	1 4	0 0	5 5	2-4 4-4	1-1 0-0	13-55 7-32	2-3-1-25 5-7-0-58	2-20 1-5
	17		•	•	5	-					. 🗸





7-14

SECOND QUARTER									LSU				KSU		
Score									7				14		
FIRST DOWNS									5				5		
RUSHES-YARDS (NE	T)								13-55			-	7-32		
PASSING YDS (NET)									25				58		
Passes Cmp-Att-Int									2-3-1			5	5-7-0		
TOTAL OFFENSE PL	AYS-YAF	RDS							16-80			1	4-90		
Fumble Returns-Yards	6								0-0				0-0		
Punt Returns-Yards									0-0				0-0		
Kickoff Returns-Yards									1-9				1-36		
Interception Returns-Y	'ards								0-0				1-0		
Punts (Number-Avg)									0-0.0			(0.0-0		
Fumbles-Lost									0-0				0-0		
Penalties-Yards									2-20				1-5		
Possession Time									08:19			0	6:41		
Third-Down Conversio	ns								2 of 4			4	of 4		
Fourth-Down Conversi	ons								1 of 1			0	of 0		
Red-Zone Scores-Cha	nces								1-1				1-1		
		LS	U						K	ANSA	AS ST.				
Rushing	No.	Gain	Loss	Net	TD	Lg	Avg	Rushing	No.	Gain	Loss	Net	TD	Lg	Avg
Jontre Kirklin	5	35	1	34	0	15	6.8	Deuce Vaughn	7	32	0	32	1	7	4.6
Josh Williams	3	13	0	13	0	5	4.3								
Malik Nabers	2	10	5	5	0	10	2.5								
Corey Kiner	3	3	0	3	0	3	1.0								
Passing	C-A-I	Y	′ds T	D	Long	1	Sack	Passing	C-A-I	Y	′ds T	D L	.ong		Sack
Jontre Kirklin	2-3-1	:	25	1	23		0	Skylar Thompson	5-7-0		58 1		25		0
Receiving	TAR	No.	Yards	YA	C	TD	Long	Receiving	TAR	No.	Yards	YAC	TC)	Long
Jaray Jenkins	1	1	23	0)	1	23	Kade Warner	2	1	25	24	0		25
Jack Mashburn	1	1	2	2	2	0	2	Eric Hommel	1	1	24	0	0		24
Chris Hilton	1	0	0	0)	0	0	Phillip Brooks	1	1	9	2	0		9
								Malik Knowles	1	1	5	0	1		5
Punting	No.	Yds	Avg	Lon	ıg	In20	тв	Punting	No.	Yds	Avg	Long	In	20	тв
Punt Returns	No.		Yards	٦	ΓD	L	.ong	Punt Returns	No.		Yards	TD)	Lo	ong
Kick Returns	No.		Yards	٦	ΓD	L	.ong	Kick Returns	No.		Yards	TD)	Lo	ong
Corey Kiner	1		9		0		9	Malik Knowles	1		36	0		:	36
Tackles	UA-A	4	Total	5	Sacks		TFL	Tackles	UA-A	1	Total	Sa	cks		TFL
Jay Ward	1-1		2		0.0		0.0	Ross Elder	1-3		4	0	.0		0.0
Mike Jones Jr.	0-2		2		0.0		0.0	Daniel Green	2-1		3	0	.0		2.0
Todd Harris Jr.	1-1		2		0.0		0.0	Austin Moore	2-0		2	0	.0		0.0
Zavier Carter	1-1		2		0.0		1.0	Cody Fletcher	1-1		2	0	.0		0.0
Qtr Time Scoring I	Play														V-H
2nd 11:39 KSU - #22	-	in 1 yd	rush (#8	T.Zent	ner kic	ck), 18	8-71, 09:16								0-7
2nd 07:01 KSU - #4	-	•	•			,									0-14
		- , ~					,	- ,,,							

2nd 00:20 LSU - #10 J.Jenkins 23 yd pass from #13 J.Kirklin (#43 P.Stafford kick), 13-75, 06:41





3rd Quarter

	Sid Quar		
	#8 T.Zentner kickoff 64 yards to the LSU01 fair catch by #27	J.Williams at LSU01.	
LSU drive st	tarts at 15:00		
1-10 LSU25	5 #21 C.Kiner rush for 2 yards gain to the LSU27 (#19 R.Elder	; #5 R.Henington).	
	7 #21 C.Kiner rush for 3 yards gain to the LSU30 (#91 F.Anudi		
) #13 J.Kirklin rush for 2 yards gain to the LSU32 (#97 N.Matla		
4-3 LSU32	2 #18 A.Atkins punt 48 yards to the KSU20 #88 P.Brooks retur	n 19 yards to the KSU39 (#30 G.Penn III).	
	3 plays, 7 yard		
Kansas St. d	drive starts at 12:39	- , -	
1-10 KSU39	9 #22 D.Vaughn rush for 5 yards gain to the KSU44 (#4 T.Harr	is Jr.; #8 B.Ojulari).	
2-5 KSU44	4 #7 S.Thompson rush for 18 yards gain to the LSU38, out of t	bounds, 1ST DOWN.	R14
	3 #7 S.Thompson pass complete to #87 N.Lenners for 5 yards		
	3 #4 M.Knowles rush for 4 yards gain to the LSU29 (#24 D.Eva		
	#7 S.Thompson pass complete to #34 B.Sinnott for 4 yards t		P15
1-10 LSU25	5 #7 S.Thompson rush for 7 yards gain to the LSU18 (#8 B.Oju	ılari).	
	3 #22 D.Vaughn rush for 18 yards gain to the LSU00 TOUCHE		R16
	3 #8 T.Zentner kick attempt good.		
	LSU 7, Kansas	s St. 28.	
	7 plays, 61 yard	ls. 03:53	ı
	PENALTY KSU UNS: Unsportsmanlike Conduct (#8 T.Zentne		
	#8 T.Zentner kickoff 56 yards to the LSU24 fair catch by #23		
LSU drive st	tarts at 08:46		
	5 #21 C.Kiner rush for 6 yards gain to the LSU31 (#2 R.Yeast)		
	1 #13 J.Kirklin rush for 16 yards gain to the LSU47 (#91 F.Anu		R6
1-10 LSU47	7 #21 C.Kiner rush for 5 yards gain to the KSU48 (#55 C.Fletcl	ner: #90 B.Massie).	-
2-5 KSU48	8 #13 J.Kirklin rush for 0 yards to the KSU48 (#90 B.Massie; #	22 D.Green).	
	3 #27 J.Williams rush for 4 yards gain to the KSU44 (#19 R.Eld		
	4 #27 J.Williams rush for 0 yards to the KSU44 (#23 J.Brents;		
	6 plays, 31 yard		
Kansas St. d	drive starts at 05:14	,	
1-10 KSU44	4 #22 D.Vaughn rush for 2 yards gain to the KSU46 (#38 P.Ca	ge).	
	8 #7 S.Thompson pass complete to #88 P.Brooks for 34 yards		P17
) #7 S.Thompson sacked for loss of 13 yards to the LSU33 (#3		
	3 #7 S.Thompson pass complete to #0 D.Imatorbhebhe for 9 y		
3-14 LSU24	PENALTY KSU False Start (#73 C.Duffie) 5 yards from LSU2	4 to LSU29. NO PLAY.	
3-19 LSU29	#7 S.Thompson pass complete to #85 K.Warner for 9 yards	to the LSU20 (#38 P.Cage; #5 J.Ward).	
4-10 LSU20) PENALTY KSU UNS: Unsportsmanlike Conduct (#50 C.Beeb	e) 15 yards from LSU20 to LSU35. NO PLAY.	
4-25 LSU35	5 PENALTY KSU False Start (#5 R.Henington) 5 yards from LS	SU35 to LSU40. NO PLAY.	
	(02:18) Timeout by LSU.		
4-30 LSU40) #8 T.Zentner punt 21 yards to the LSU19, out of bounds.		
	5 plays, 16 yard	ls, 03:05	
	tarts at 02:09		
	#13 J.Kirklin pass complete to #11 B.Thomas Jr. for 13 yards		P7
	I PENALTY KSU UNS: Unsportsmanlike Conduct (#2 R.Yeast)		X8
	6 #13 J.Kirklin rush for 4 yards gain to the LSU50 (#19 R.Elder		
2-6 LSU50	#13 J.Kirklin pass intercepted by #19 R.Elder at KSU13 #19		
	3 plays, 32 yard	ls, 01:10	
	drive starts at 00:59		
	5 #7 S.Thompson pass complete to #0 D.Imatorbhebhe for 26		P18
1-10 LSU29	#22 D.Vaughn rush for 27 yards gain to the LSU02 (#24 D.E	vans), 151 DOWN.	R19
	Time 1st Downs	Conversions	

		Time		1st D	owns		Conve	ersions			
Summary	Score	Poss	R	Р	Х	Т	3rd	4td	Rushing	Passing	Penalties
LSU	0	07:03	1	1	1	3	0-2	0-1	10-42	1-2-1-13	0-0
Kansas St.	7	07:57	3	3	0	6	1-2	0-0	8-68	6-6-0-87	5-55





THIRD QUARTER								L	SU				KSU		
Score									0				7		
FIRST DOWNS									3				6		
RUSHES-YARDS (N	ET)							10	-42				8-68		
PASSING YDS (NET	.)							1	13				87		
Passes Cmp-Att-Int								1-	2-1				6-6-0)	
TOTAL OFFENSE P	LAYS-YAF	IDS						12	-55				14-15	5	
Fumble Returns-Yard	s							0	-0				0-0		
Punt Returns-Yards								0	-0				1-19)	
Kickoff Returns-Yard	S							0	-0				0-0		
Interception Returns-	Yards							0	-0				1-32	2	
Punts (Number-Avg)								1-4	18.0				1-21.	0	
Fumbles-Lost								0	-0				0-0		
Penalties-Yards								0	-0				5-55		
Possession Time								07	:03				07:57	7	
Third-Down Conversion	ons							0 (of 2				1 of 2	2	
Fourth-Down Convers	ions							0 0	of 1				0 of (0	
Red-Zone Scores-Cha	ances							0	-0				2-3		
		LSU	J						к		S ST.				
Rushing	No.	Gain	Loss	Net	TD	Lg	Avg	Rushing	No.	Gain	Loss	Net	TD	Lg	Av
Jontre Kirklin	4	22	0	22	0	16	5.5	Deuce Vaughn	4	52	0	52	1	27	13
Corey Kiner	4	16	0	16	0	6	4.0	Skylar Thompson	3	25	13	12	0	18	4.
Josh Williams	2	4	0	4	0	4	2.0	Malik Knowles	1	4	0	4	0	4	4.
Passing	C-A-I	Y	ds T	D	Long	g	Sack	Passing	C-A-I	Y	′ds [·]	TD	Long	3	Sack
Jontre Kirklin	1-2-1	1	3 ()	13	_	0	Skylar Thompson	6-6-0		87	0	34	-	1
Receiving	TAR	No.	Yards	YA	AC	TD	Long	Receiving	TAR	No.	Yards	S Y	AC	TD	Lon
Brian Thomas Jr.	1	1	13	1	0	0	13	Daniel Imatorbhebhe	2	2	35	2	26	0	26
Malik Nabers	1	0	0	()	0	0	Phillip Brooks	1	1	34		7	0	34
								Kade Warner	1	1	9		0	0	9
								Nick Lenners	1	1	5		0	0	5
Punting	No.	Yds	Avg	Lor	ng	In20	ТВ	Punting	No.	Yds	Avg	Lo	ng	In20	т
<u> </u>	1	48	48.0	48	-	0	0	Ty Zentner	1	21	21.0	2	-	1	C
Avery Atkins			Yards		TD	L	ong	Punt Returns	No.		Yards		TD	L	.ong
•	No.						0	Phillip Brooks	1		19		0		19
Avery Atkins Punt Returns	No.												TD	L	ong
•	No.		Yards		TD	L	ong	Kick Returns	No.		Yards				•
Punt Returns Kick Returns			Yards Total		TD Sacks		ong TFL	Tackles	NO. UA-/	A	Total		Sacks		TFL
Punt Returns Kick Returns Tackles	No. UA-A	4	Total		Sacks		TFL	Tackles	UA-		Total		Sacks		
Punt Returns Kick Returns Tackles Jay Ward	No. UA-4 1-2	4	Total 3		Sacks 0.0		TFL 0.0	Tackles Ross Elder	UA- 1-4	ļ	Total 5		Sacks 0.0		0.0
Funt Returns Kick Returns Tackles Jay Ward Pig Cage	No. UA-A 1-2 2-1	4	Total 3 3		Sacks 0.0 1.0		TFL 0.0 1.0	Tackles Ross Elder Bronson Massie	UA-, 1-4 0-2	2	Total 5 2		Sacks 0.0 0.0	i	0.0
Punt Returns	No. UA-4 1-2	A	Total 3		Sacks 0.0		TFL 0.0	Tackles Ross Elder	UA- 1-4	2	Total 5		Sacks 0.0		TFL 0.0 0.0 0.0 0.0





4th Quarter

1-G LSU02 #7 S.Thompson pass complete to #22 D.Vaughn for 2 yards to the LSU00 TOUCHDOWN, clock 14:56.

LSU03	#8 T.Zentner k	ick attempt	t good.			,					
							sas St. 35.				
							ards, 01:03/				
I SI I drivo ot	#8 T.Zentner k arts at 14:56	ickoft 65 ya	ards to tl	he LSU0	0, Iouc	chback.					
	#21 C.Kiner rus	sh for 2 va	rde aain	to the L	SI 127 (+	1 B Stub	blafield)				
	#13 J.Kirklin pa							#92 F Huad	nins)		
	#13 J.Kirklin pa								giii0).		
	#18 A.Atkins pu						,				
		-		,			ards, 01:30				
	Irive starts at 13										
	#22 D.Vaughn										
	#22 D.Vaughn										R20
	#7 S.Thompso							larris Jr			
	#39 J.Schipper #7 S.Thompso								Evane) 1ST D		P21
	#22 D.Vaughn										121
	#8 T.Zentner k				20000	1000112		10.10.			
			. <u>g</u> eea.		LS	U 7, Kan	sas St. 42.				
						,	ards, 03:11				<u>.</u>
	#8 T.Zentner k	ickoff 65 ya	ards to tl	he LSU0			,				
	arts at 10:15	-									
	#13 J.Kirklin ru										
2-10 LSU25	#8 M.Nabers ru						Gainous), 18	ST DOWN, F	PENALTY KSU I	-ace Mask (#90	RX10
1 10 101147	B.Massie) 15 y	ards from I	LSU38 to			OWN.					D11
1-10 KSU4/	#21 C.Kiner rus #21 C.Kiner rus	shi lor i i ya	aros gan	n to the K	NOU30	(#23 J.Bl	enis), isi L	JOWN.			R11
2-1 KSU20	#21 C.Kiner rus	sh for 4 yai	rde gain	to the K	SU27 († SU23 (†	422 D.GN 490 R Ma	ecio: #14 M	Martin) 19			R12
	#13 J.Kirklin ru								DOWN.		1112
2-5 KSU18	#21 C.Kiner rus	sh for 5 va	rds gain	to the K	SU13 (‡	#55 C.Fle	tcher). 1ST	DOWN.			R13
	PENALTY LSU								NO PLAY.		-
1-15 KSU18	#27 J.Williams	rush for 4	yards ga	ain to the	• KSU14	4 (#23 J.E	Brents).				
	#21 C.Kiner rus										
	#13 J.Kirklin pa										D //
	#13 J.Kirklin pa			M.Nabe	rs for 1	b yards to	the KSU00	TOUCHDC	DWN, CIOCK 03:3	5, 1ST DOWN.	P14
KSUU3	#43 P.Stafford	KICK attern	pi good.		1 61	11/ Kar	nsas St. 42.				
						,	yards, 06:40)			
	#18 A.Atkins ki	ckoff 65 va	urds to th	e KSU0			yaius, 00.40	,			
Kansas St. c	Irive starts at 03				0, 1000	nouoli.					
	#29 J.Dineen r		ards gai	n to the	KSU32	(#30 G.P	enn III).				
	(02:45) Timeou	ut by KSU.	-								
2-3 KSU32	#29 J.Dineen r	ush for 5 y	ards gai	n to the	KSU37	(#4 T.Ha	rris Jr.; #5 J	.Ward), 1S	T DOWN.		R22
1-10 KSU37	#39 J.Schipper	s rush for (0 yards 1	to the KS	SU37 (#	24 D.Eva	ins; #30 G.P	enn III).			
2-10 KSU37	#39 J.Schipper		1 yard g	ain to th	e KSU3	8 (#53 S.	Fonua; #90	J.Guillory).			
	(01:10) Timeou		ordo ani	n ta tha	Keliyo	(#0 D Oii	ularii #4 T LL	orrio Ir)			
3-9 KSU38	#29 J.Dineen r (01:03) Timeou		arus gai	n to the	N3042	(#о Б.Ојі	lian, #4 1.⊓i	arris Jr.).			
4-5 KSU42	#43 J.Blumer p		de to the								
10 10042	"-ro o.biumer p	ant 40 yan		20010	5 n	lavs. 17 v	ards, 02:47				
LSU drive st	arts at 00:48				0 10		a. a.o., o=				
	#8 M.Nabers ru										
	#11 B.Thomas										
3-4 LSU19	#13 J.Kirklin pa	ass comple	te to #17	7 C.Hilto				TOUCHDO	WN, clock 00:00	D, 1ST DOWN.	P15
							nsas St. 42.				
					3 p.	lays, 87 y	ards, 00:48/				
		Time		1st D	owns		Conve	rsions			
Summary	Score	Poss	R	Р	Х	Т	3rd	4td	Rushing	Passing	Penalties
LSU	13	08:58	4	2	1	7	1-3	1-1	12-58	3-5-0-98	1-5
Kansas St.	14	06:02	2	1	0	3	1-2	0-0	9-75	2-3-0-14	1-15





FOURTH QUARTER									LSU				KSU	J	
Score									13				14		
FIRST DOWNS									7				3		
RUSHES-YARDS (NET	Г)								12-58				9-75	5	
PASSING YDS (NET)									98				14		
Passes Cmp-Att-Int									3-5-0				2-3-0)	
TOTAL OFFENSE PL	AYS-YAF	RDS							17-156				12-8	9	
Fumble Returns-Yards									0-0				0-0		
Punt Returns-Yards									0-0				0-0		
Kickoff Returns-Yards									0-0				0-0		
Interception Returns-Ya	ards								0-0				0-0		
Punts (Number-Avg)									1-41.0				1-45.	0	
Fumbles-Lost									0-0				0-0		
Penalties-Yards									1-5				1-15	5	
Possession Time									08:58				06:02	2	
Third-Down Conversion	IS								1 of 3				1 of 2	2	
Fourth-Down Conversion	ons								1 of 1				0 of (0	
Red-Zone Scores-Char	nces								1-1				1-1		
		LS	U						K	ANSA	S ST.				
Rushing	No.	Gain	Loss	Net	TD	Lg	Avg	Rushing	No.	Gain	Loss	Net	TD	Lg	Avg
Corey Kiner	6	31	1	30	0	11	5.0	Deuce Vaughn	3	54	0	54	1	48	18.0
Malik Nabers	2	18	0	18	0	13	9.0	Jax Dineen	3	16	0	16	0	7	5.3
Jontre Kirklin	2	5	0	5	0	5	2.5	Jordan Schippers	3	5	0	5	0	4	1.7
Josh Williams	1	4	0	4	0	4	4.0								
Passing	C-A-I	Y	ds T	D	Long		Sack	Passing	C-A-I	Y	ds 1	D	Long	9	Sack
Jontre Kirklin	3-5-0	ç	98 :	2	81		0	Skylar Thompson	2-3-0		14	1	12		0
Receiving	TAR	No.	Yards	YA	с т	D	Long	Receiving	TAR	No.	Yards	Y/	C	TD	Long
Malik Nabers	3	2	17	5		1	15	Phillip Brooks	2	1	12	3	}	0	12
Chris Hilton	1	1	81	38	3	1	81	Deuce Vaughn	1	1	2	()	1	2
Brian Thomas Jr.	1	0	0	0		0	0								
Punting	No.	Yds	Avg	Lon	g l	n20	ТВ	Punting	No.	Yds	Avg	Lor	ng	In20	ТВ
Avery Atkins	1	41	41.0	41		0	0	Jack Blumer	1	45	45.0	45	5	1	0
Punt Returns	No.		Yards	Т	D	L	.ong	Punt Returns	No.		Yards		TD	L	ong
Kick Returns	No.		Yards	Т	D	L	.ong	Kick Returns	No.		Yards		TD	L	ong
Tackles	UA-A	1	Total	S	Sacks		TFL	Tackles	UA-	A	Total	:	Sacks		TFL
Darren Evans	1-1		2		0.0		0.0	Daniel Green	2-0		2		0.0		0.0
Greg Penn III	1-1		2		0.0		0.0	Julius Brents	2-0		2		0.0		0.0
Jay Ward	1-1		2		0.0		0.0	Austin Moore	0-1		1		0.0		0.5
Todd Harris Jr.	0-2		2		0.0		0.0	Bronson Massie	0-1		1		0.0		0.0
Qtr Time Scoring P	lay														V-H
-	-	n 2 yd	pass fror	n #7 S.	Thomp	son	(#8 T.Zenti	ner kick), 3-55, 01:03							0-7
4th 10:15 KSU - #22	-		•				•								0-14
	-							l kick), 11-75, 06:40							7-14
			bass from												13-14

