

### SCORE BY QUARTERS

Team	1st	2nd	3rd	4th	Total
Western III.	0	7	7	7	21
Ball St.	7	0	14	10	31

# SCORING SUMMARY

Qtr	Time	Scoring Play	V-H
1st	08:24	BSU - #11 J.Hall 49 yd pass from #9 D.Plitt (#42 J.Chanove kick), 6-68, 02:05	0-7
2nd	01:58	WIU - #1 T.Tate 1 yd rush (#45 M.Laramie kick), 13-96, 06:55	7-7
3rd	10:29	BSU - #24 W.Jones 21 yd rush (#42 J.Chanove kick), 10-68, 04:27	7-14
3rd	10:17	WIU - #10 D.Houston 75 yd pass from #8 C.Sampson (#45 M.Laramie kick), 1-75, 00:12	14-14
3rd	08:41	BSU - #11 J.Hall 48 yd pass from #9 D.Plitt (#42 J.Chanove kick), 4-69, 01:31	14-21
4th	12:33	BSU - #33 C.Steele 37 yd rush (#42 J.Chanove kick), 5-67, 01:32	14-28
4th	02:50	BSU - #42 J.Chanove 35 yd FG, 8-57, 04:17	14-31
4th	01:19	WIU - #10 D.Houston 3 yd pass from #8 C.Sampson (#45 M.Laramie kick), 7-75, 01:31	21-31

### TIME DETAILS

Kickoff time: 07:05 PM End of Game: 10:28 PM Total elapsed: 03:23

### OFFICIALS

Referee: David Siegle Umpire: Ryan McClellan Linesman: Flore Stabilo Line judge: Calvin Diggs Back judge: Ivan Daniels Field judge: Jason Frank Side judge: David Uyl Center judge: Dan Novak Replay Official: Gerry Bram

# WEATHER

Weather: Sunny 73 F Wind: North East 6 mph





17 2 14 1 70 24 2.9 1 82 12 367 30-43-1 8.5	18 7 8 3 216 40 5.4 2 220 4 188
14 1 70 24 2.9 1 82 12 367 30-43-1	7 8 3 216 40 5.4 2 220 4 188
1 70 24 2.9 1 82 12 367 30-43-1	3 216 40 5.4 2 220 4 188
70 24 2.9 1 82 12 367 30-43-1	216 40 5.4 2 220 4 188
24 2.9 1 82 12 367 30-43-1	40 5.4 2 220 4 188
2.9 1 82 12 367 30-43-1	5.4 2 220 4 188
1 82 12 367 30-43-1	2 220 4 188
1 82 12 367 30-43-1	220 4 188
12 367 30-43-1	4 188
367 30-43-1	188
30-43-1	
30-43-1	17.00.0
	17-28-0
0.0	6.7
12.2	11.1
2	2
437	404
67	68
	5.9
	2-1
	5-26
	6-227
	37.8
	37.8
	4
	0
	0
	5
	6-366
	61.0
	43.8
	1
	58
-	0-0-0
	0.0
	3-47-0
	15.7
	1-0-0
	0-0-0
	0
	28:58
	06:25
	04:29
	10:56
	07:08
	5-14
	2-2
	1-1
	0-1
	1-1
	2-10
	4-4
	4-4 1-1
	0
	437         67         6.5         0-0         7-73         7-290         41.4         3         2         0         3         21         0         3         2         0         3         3.148         49.3         33.7         0         0         0         0         0         0         0         0         0         0         0         0         0         0         0         0         0         0         0         0         0         0         31:02         08:35         10:31         04:04         07:52         3-13         0-2         2-2         2-2         0-2         0-2         0-2         0-2





# FULL GAME

### WESTERN ILL.

RUSHING	No.	Gain	Loss	Net	TD	Lg	Avg
Myles Wanza	8	37	0	37	0	8	4.6
Ludovick Choquette	5	25	2	23	0	23	4.6
Gaej Walker	4	5	0	5	0	3	1.2
Connor Sampson	5	14	10	4	0	7	0.8
Tony Tate	2	1	0	1	1	1	0.5
Totals:	24	82	12	70	1	23	2.9

PASSING		C-A	-I	Yds	Т	D	Long	Sack
Connor Sampson		30-4	3-1	367	2	2	75	2
Tot	als:	30-4	3-1	367	1	2	75	2
RECEIVING		TAR	No.	Yard	s	YAC	C TD	Long
Dennis Houston		14	12	237	'	129	2	75
Dallas Daniels		8	5	39		17	0	10
Ludovick Choquette		5	4	30		23	0	9
Gaej Walker		3	3	19		26	0	10
Tony Tate		3	2	-1		1	0	2
Daniel Bender		2	1	34		0	0	34
Mason Sikes		2	1	5		6	0	5
Nathan Karsjens		4	1	4		1	0	4
Jaylen Reed		2	1	0		0	0	0
Tot	als:	43	30	367	'	203	8 2	75
PUNTING		No.	Yds	Avg		Long	g In2	D TB
Adam Fellner		6	255	42.5	5	53	2	0
Connor Sampson		1	35	35.0	)	35	1	0
Tot	als:	7	290	41.4	ŀ	53	3	0

RETURNS		Punt		I	Kicko	f	Ir	nterce	pt
	No	Yds	Lg	No	Yds	Lg	No	Yds	Lg
Tony Tate	0	0	0	2	30	18	0	0	0
Totals:	0	0	0	2	30	18	0	0	0
FIELD GOALS			Qtr	т	ime	Dis	st	Res	ult

KICKOFFS	No.	Yard	s	Avg	ΤВ	OB
Mason Laramie	3	148		49.3	0	0
ALL-PURPOSE	Rush	Rcv	KR	PR	IR	Total
Dennis Houston	0	237	0	0	0	237
Ludovick Choquette	23	30	0	0	0	53
Dallas Daniels	0	39	0	0	0	39
Myles Wanza	37	0	0	0	0	37
FUMBLES		-				

Western III. - None

Ball St. - Justin Hall 1-1, Carson Steele 1-0

# BALL ST.

RUSHING		No.	Gain	Loss	Net	TD	Lg	Avg
Will Jones		18	93	0	93	1	21	5.2
Carson Steele		7	79	0	79	1	37	11.3
Drew Plitt		5	18	0	18	0	7	3.6
Donny Marcus		4	17	0	17	0	9	4.2
Justin Hall		4	13	1	12	0	5	3.0
Jayshon Jackson		0	0	0	0	0	0	0.0
TEAM		2	0	3	-3	0	0	-1.5
T	otals:	40	220	4	216	2	37	5.4
PASSING	·	C	-A-I	Yds	TD	Lo	ng	Sack
Drew Plitt		17	'-28-0	188	2	4	9	0
	Totals:	17	′-28-0	188	2	4	9	0
RECEIVING		TA	R No	. Yarc	ls Y	AC	TD	Long
Justin Hall		11	18	137	7 7	79	2	49
Yo'Heinz Tyler		8	4	32	-	16	0	14
Jayshon Jackson		4	3	23		8	0	11
Donny Marcus		2	1	3		1	0	3
Jaylen Turner		1	1	-7		0	0	0
	Totals:	26	6 17	' 188	3 1	04	2	49

PUNTING			No.	Yds	Avg	Lo	ng	In20	тв
Nathan Snyder			4	166	41.5	4	6	2	0
Drew Plitt			1	33	33.0	3	3	1	0
Lucas Borrow			1	28	28.0	2	8	1	0
	Tot	als:	6	227	37.8	4	6	4	0
RETURNS		Pun	t	ŀ	Kickof	F	I	nterc	ept
	No	Yds	s Lg	No	Yds	Lg	No	Yd	s Lg
Jimmy Daw	0	0	0	2	23	12	0	0	0
Nic Jones	0	0	0	1	24	24	1	0	0
Totals:	0	0	0	3	47	24	1	0	0
FIELD GOALS		•	Qtr	Ti	ime	Dis	st	Re	sult
Jake Chanove			4th	02	2:50	3	5	GOOD	
KICKOFFS			No.	Ya	rds	Avg	I	тв	OB
Jonathan Hagee			6	36	66	61.0	)	1	0
ALL-PURPOSE			Rush	Rc	v KR	P	R	IR	Total
Justin Hall			12	13	7 0	C	)	0	149
Will Jones			93	0	0	C	)	0	93
Carson Steele			79	0	0	C	)	0	79
Yo'Heinz Tyler			0	32	0	C	)	0	32





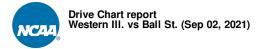
# FULL GAME WESTERN ILL.

#	Name	Solo	Ast	Total	Sacks-Yds	TFL-Yds	FF	FR-Yds	Int-Yds	BrUp	Blks	QBH
41	Michael Lawson	9	5	14	0.0-0	0.0-0	2	1-0	0-0	1	0	0
1	Darius Joiner	7	5	12	0.0-0	1.0-1	0	0-0	0-0	0	0	0
33	Dallas Martin	4	4	8	0.0-0	0.0-0	0	0-0	0-0	0	0	0
2	Greg Benton Jr.	4	2	6	0.0-0	0.0-0	0	0-0	0-0	0	0	1
21	Akil Francisco	3	2	5	0.0-0	0.0-0	0	0-0	0-0	0	0	0
24	JJ Ross	4	0	4	0.0-0	0.0-0	0	0-0	0-0	1	0	0
0	Jalen Powe	2	1	3	0.0-0	0.0-0	0	0-0	0-0	1	0	0
36	Hunter Mason	1	2	3	0.0-0	0.0-0	0	0-0	0-0	0	0	0
98	Daniel Carson	0	2	2	0.0-0	0.0-0	0	0-0	0-0	0	0	0
55	Cole Watts	1	0	1	0.0-0	0.0-0	0	0-0	0-0	0	0	1
34	Ludovick Choquette	1	0	1	0.0-0	0.0-0	0	0-0	0-0	0	0	0
5	Bryce Cross	1	0	1	0.0-0	0.0-0	0	0-0	0-0	0	0	0
22	Nakota Shepard-Greer	1	0	1	0.0-0	0.0-0	0	0-0	0-0	0	0	0
23	Eryk Preston	0	1	1	0.0-0	0.0-0	0	0-0	0-0	0	0	0
54	Sam Cook	0	1	1	0.0-0	0.0-0	0	0-0	0-0	0	0	0
25	Cam Washington	0	1	1	0.0-0	0.0-0	0	0-0	0-0	0	0	0
	Totals	38	26	64	0.0-0	1.0-1	2	1-0	0-0	3	0	2

# BALL ST.

#	Name		Solo	Ast	Total	Sacks-Yds	TFL-Yds	FF	FR-Yds	Int-Yds	BrUp	Blks	QBH
6	Jaylin Thomas		2	7	9	0.0-0	1.0-3	0	0-0	0-0	0	0	0
9	Christian Albright		4	3	7	0.0-0	0.0-0	0	0-0	0-0	0	0	1
3	Amechi Uzodinma		3	2	5	0.0-0	0.0-0	0	0-0	0-0	0	0	0
27	Jimmy Daw		3	2	5	0.0-0	0.0-0	0	0-0	0-0	0	0	0
7	Brandon Martin		2	3	5	0.0-0	0.0-0	0	0-0	0-0	1	0	0
32	Clayton Coll		2	3	5	0.0-0	0.0-0	0	0-0	0-0	0	0	0
23	Brett Anderson		3	1	4	0.0-0	0.0-0	0	0-0	0-0	0	0	0
1	Nic Jones		1	3	4	0.0-0	0.0-0	0	0-0	1-0	2	0	0
5	Bryce Cosby		3	0	3	0.0-0	0.0-0	0	0-0	0-0	0	0	0
98	Justen Ramsey		1	2	3	0.0-0	0.0-0	0	0-0	0-0	0	0	0
14	J.T. Wahee		1	2	3	0.0-0	0.0-0	0	0-0	0-0	0	0	0
94	Jack Sape		1	2	3	0.0-0	1.0-2	0	0-0	0-0	0	0	0
52	Tavion Woodard		2	0	2	2.0-10	2.0-10	0	0-0	0-0	1	0	0
99	Jordan Ward		0	2	2	0.0-0	0.0-0	0	0-0	0-0	0	0	0
0	Chris Agyemang		0	2	2	0.0-0	0.0-0	0	0-0	0-0	1	0	0
93	Kyron Mims		0	1	1	0.0-0	0.0-0	0	0-0	0-0	0	0	0
90	Joshua Tarango		0	1	1	0.0-0	0.0-0	0	0-0	0-0	0	0	0
	Т	otals	28	36	64	2.0-10	4.0-15	0	0-0	1-0	5	0	1





# WESTERN ILL.

			Drive Sta	arted	1		Dri	ve Ended		Consu	umed
Team	Qtr	Spot	Time	Obtained	ļ ,	Spot	Time		How lost	PI - Yds	TOP
WIU	1st	WIU25	15:00	Kickoff		WIU29	13:41		Punt	3 - 4	01:19
WIU		WIU28	12:10	Punt		WIU31	10:29		Punt	3 - 3	01:41
WIU		WIU10	08:18	Kickoff		BSU35	05:27		Downs	6 - 55	02:51
WIU		WIU18	02:47	Punt		WIU36	00:09		Punt	5 - 18	02:38
WIU	2nd	WIU05	12:21	Punt		WIU20	09:42		Punt	6 - 15	02:39
WIU		WIU04	08:53	Punt		BSU00	01:58	*TC	UCHDOWN	13 - 96	06:55
WIU		BSU50	01:45	Fumble		WIU47	00:48		Punt	33	00:57
WIU	3rd	WIU25	10:29	Kickoff		BSU00	10:17	*TC	UCHDOWN	1 - 75	00:12
WIU		WIU17	08:33	Kickoff		BSU37	05:07		Punt	7 - 46	03:26
WIU		WIU40	02:39	Punt		WIU40	02:33	Ir	terception	1 - 0	00:06
WIU		WIU15	00:12	Punt		WIU24	14:05		Punt	3 - 9	01:07
WIU	4th	WIU25	12:33	Kickoff		BSU25	07:07		Downs	9 - 50	05:26
WIU		WIU25	02:50	Kickoff		BSU00	01:19	*TC	OUCHDOWN	7 - 75	01:31
Western II	I.			Q1	Q2		Q3	Q4	H1	H2	Total
Time of po	ssession			08:35	10:31		04:04	07:52	19:06	11:56	31:02
3rd down c	conversions			0-4	2-5		0-2	1-2	2-9	1-4	3-13
Average fi	eld position			WIU20	WIU20	١	NIU24	WIU25	WIU20	WIU25	WIU22
4th down c	onversions			0-1	0-0		0-0	0-1	0-1	0-1	0-2

# BALL ST.

			Drive S			Driv	1	Consumed			
Team	Qtr	Spot	Time	Obta	ained	Spot	Time		How lost	PI - Yds	TOP
BSU	1st	BSU18	13:41	Р	unt	BSU26	12:10		Punt	3 - 8	01:31
BSU		BSU32	10:29	P	unt	WIU00	08:24		*TOUCHDOWN	6 - 68	02:05
BSU		BSU35	05:27	Do	wns	BSU42	02:47		Punt	7 - 7	02:40
BSU		BSU28	00:09	P	unt	WIU38	12:21		Punt	9 - 34	02:48
BSU	2nd	BSU46	09:42	P	unt	BSU47	08:53		Punt	3 - 4	00:49
BSU		BSU31	01:52	Kic	koff	BSU35	01:45		Fumble	1 - 4	00:07
BSU		BSU01	00:48	P	unt	BSU05	00:00		End of half	1 - 4	00:48
BSU	3rd	BSU32	14:56	Kic	koff	WIU00	10:29		*TOUCHDOWN	10 - 68	04:27
BSU		BSU31	10:12	Kic	koff	WIU00	08:41		*TOUCHDOWN	4 - 69	01:31
BSU		BSU02	05:07	P	unt	BSU26	02:39		Punt	5 - 24	02:28
BSU		BSU41	02:33	Interc	eption	WIU43	00:12		Punt	5 - 16	02:21
BSU	4th	BSU33	14:05	P	unt	WIU00	12:33		*TOUCHDOWN	5 - 67	01:32
BSU		BSU25	07:07	Do	wns	WIU18	02:50		*FIELD GOAL	8 - 57	04:17
BSU		WIU41	01:19	Kic	koff	WIU44	00:00		End of half	23	01:19
Ball St.				Q1	Q2	Q3		Q4	H1	H2	Total
Time of pos	ssession			06:25	04:29	10:56		07:08	10:54	18:04	28:58
3rd down c	onversions			3-7	0-1	2-5		0-2	3-8	2-7	5-15
Average fie	eld position	d position BSU28 BSU2			BSU26	BSU27	I	BSU39	BSU27	BSU32	BSU30
4th down c	onversions			1-1	0-0	1-1		0-0	1-1	1-1	2-2





		Drive Started		rted	1	Drive E	Ended	Consu	ned
Team	Qtr	Spot	Time	Obtained	Spot	Time	How lost	PI - Yds	TOP
WIU	1st	WIU25	15:00	Kickoff	WIU29	13:41	Punt	3 - 4	01:19
BSU		BSU18	13:41	Punt	BSU26	12:10	Punt	3 - 8	01:31
WIU		WIU28	12:10	Punt	WIU31	10:29	Punt	3 - 3	01:41
BSU		BSU32	10:29	Punt	WIU00	08:24	<b>*TOUCHDOWN</b>	6 - 68	02:05
WIU		WIU10	08:18	Kickoff	BSU35	05:27	Downs	6 - 55	02:51
BSU		BSU35	05:27	Downs	BSU42	02:47	Punt	7 - 7	02:40
WIU		WIU18	02:47	Punt	WIU36	00:09	Punt	5 - 18	02:38
BSU		BSU28	00:09	Punt	WIU38	12:21	Punt	9 - 34	02:48
WIU	2nd	WIU05	12:21	Punt	WIU20	09:42	Punt	6 - 15	02:39
BSU		BSU46	09:42	Punt	BSU47	08:53	Punt	3 - 4	00:49
WIU		WIU04	08:53	Punt	BSU00	01:58	<b>*TOUCHDOWN</b>	13 - 96	06:55
BSU		BSU31	01:52	Kickoff	BSU35	01:45	Fumble	1 - 4	00:07
WIU		BSU50	01:45	Fumble	WIU47	00:48	Punt	33	00:57
BSU		BSU01	00:48	Punt	BSU05	00:00	End of half	1 - 4	00:48
BSU	3rd	BSU32	14:56	Kickoff	WIU00	10:29	<b>*TOUCHDOWN</b>	10 - 68	04:27
WIU		WIU25	10:29	Kickoff	BSU00	10:17	<b>*TOUCHDOWN</b>	1 - 75	00:12
BSU		BSU31	10:12	Kickoff	WIU00	08:41	<b>*TOUCHDOWN</b>	4 - 69	01:31
WIU		WIU17	08:33	Kickoff	BSU37	05:07	Punt	7 - 46	03:26
BSU		BSU02	05:07	Punt	BSU26	02:39	Punt	5 - 24	02:28
WIU		WIU40	02:39	Punt	WIU40	02:33	Interception	1 - 0	00:06
BSU		BSU41	02:33	Interception	WIU43	00:12	Punt	5 - 16	02:21
WIU		WIU15	00:12	Punt	WIU24	14:05	Punt	3 - 9	01:07
BSU	4th	BSU33	14:05	Punt	WIU00	12:33	<b>*TOUCHDOWN</b>	5 - 67	01:32
WIU		WIU25	12:33	Kickoff	BSU25	07:07	Downs	9 - 50	05:26
BSU		BSU25	07:07	Downs	WIU18	02:50	*FIELD GOAL	8 - 57	04:17
WIU		WIU25	02:50	Kickoff	BSU00	01:19	<b>*TOUCHDOWN</b>	7 - 75	01:31
BSU		WIU41	01:19	Kickoff	WIU44	00:00	End of half	23	01:19





### WESTERN ILL.

Pos	##	OFFENSE	Pos	##	OFFENSE
WR	1	Tate, Tony	WR	6	Tyler, Yo'Heinz
WR	2	Daniels, Dallas	TE	8	Rudy, Cody
RB	5	Walker, Gaej	QB	9	Plitt, Drew
QB	8	Sampson, Connor	WR	11	Hall, Justin
WR	10	Houston, Dennis	RB	24	Jones, Will
TE	47	Karsjens, Nathan	OL	53	Turner, Jaylen
OL	50	Jones, Dejohn	OL	55	Kaylor, Damon
OL	51	Waddell, William	OL	62	Blackwell, Curtis
OL	52	Carter, Yoesph	OL	72	Todd, Anthony
OL	62	Malkow, Brandon	OL	77	Slaven, Kaleb
OL	74	Muetterties, Matt	TE	88	Koch, Dylan
Pos	##	DEFENSE	Pos	##	DEFENSE
Pos DB	<b>##</b> 1	DEFENSE Joiner, Darius	Pos DB	## 1	DEFENSE Jones, Nic
DB	1	Joiner, Darius	DB	1	Jones, Nic
DB LB	1 2	Joiner, Darius Benton Jr., Greg	DB CB	1 3	Jones, Nic Uzodinma, Amechi
DB LB DB	1 2 4	Joiner, Darius Benton Jr., Greg Crumitie, Damien	DB CB DB	1 3 5	Jones, Nic Uzodinma, Amechi Cosby, Bryce
DB LB DB DB	1 2 4 5	Joiner, Darius Benton Jr., Greg Crumitie, Damien Cross, Bryce	DB CB DB LB	1 3 5 6	Jones, Nic Uzodinma, Amechi Cosby, Bryce Thomas, Jaylin
DB LB DB DB DB	1 2 4 5 6	Joiner, Darius Benton Jr., Greg Crumitie, Damien Cross, Bryce Williams, Ziare	DB CB DB LB LB	1 3 5 6 7	Jones, Nic Uzodinma, Amechi Cosby, Bryce Thomas, Jaylin Martin, Brandon
DB LB DB DB DB DB	1 2 4 5 6 14	Joiner, Darius Benton Jr., Greg Crumitie, Damien Cross, Bryce Williams, Ziare Brooks, Braylen	DB CB DB LB LB	1 3 5 6 7 9	Jones, Nic Uzodinma, Amechi Cosby, Bryce Thomas, Jaylin Martin, Brandon Albright, Christian
DB LB DB DB DB DB LB	1 2 4 5 6 14 23	Joiner, Darius Benton Jr., Greg Crumitie, Damien Cross, Bryce Williams, Ziare Brooks, Braylen Preston, Eryk	DB CB DB LB LB S	1 3 5 6 7 9 14	Jones, Nic Uzodinma, Amechi Cosby, Bryce Thomas, Jaylin Martin, Brandon Albright, Christian Wahee, J.T.
DB LB DB DB DB DB LB DL	1 2 4 5 6 14 23 36	Joiner, Darius Benton Jr., Greg Crumitie, Damien Cross, Bryce Williams, Ziare Brooks, Braylen Preston, Eryk Mason, Hunter	DB CB DB LB LB S S	1 3 5 6 7 9 14 23	Jones, Nic Uzodinma, Amechi Cosby, Bryce Thomas, Jaylin Martin, Brandon Albright, Christian Wahee, J.T. Anderson, Brett

BALL ST.

### Western III.

0-Powe, Jalen, 3-Adu, Aaron, 6-Reed, Jaylen, 9-Wanza, Myles, 11-Biggs, D'Angelo, 13-Bender, Daniel, 20-D'Ambra, Nick, 21-Francisco, Akil, 22-Shepard-Greer, Nakota, 24-Ross, JJ, 25-Washington, Cam, 28-Sikes, Mason, 30-Pua'auli, Iosefa, 33-Martin, Dallas, 34-Choquette, Ludovick, 35-Wooten, Alaric, 37-DuRocher, Jacob, 38-Haven, Jordan, 45-Laramie, Mason, 54-Cook, Sam, 55-Watts, Cole, 67-Henson, Zach, 76-O'Janovac, Ty, 78-Dolan, Tim, 81-Heller, Jason, 85-Whyte, Jack, 89-Fellner, Adam, 97-Detiveaux, Jake, 98-Carson, Daniel, 99-Arnold, Brandon

### Ball St.

0-McGaughy, Jalen, 0-Agyemang, Chris, 2-Lee, Malcom, 4-Hohlt, Trevor, 10-McCulley, Derin, 12-Jackson, Jayshon, 12-Baldwin, Thailand, 13-Williams, Jordan, 15-Borrow, Lucas, 16-Littles, Hassan, 18-Riley-Scott, Jordan, 19-Hagee, Jonathan, 20-Marcus, Donny, 25-Newson, Keionte, 26-Hatfield, Trenton, 27-Daw, Jimmy, 32-Coll, Clayton, 33-Steele, Carson, 38-Snyder, Nathan, 40-Pearce, Cole, 42-Chanove, Jake, 44-Burns, Brock, 49-Seiler, Dylan, 52-Woodard, Tavion, 75-Stewart, Corey, 78-McBride, Julian, 81-Lezon, Ryan, 84-Brenson, Chevalier, 90-Tarango, Joshua, 93-Mims, Kyron, 99-Ward, Jordan





R1

R3

P2

# 1st Quarter

### Ball St. wins toss and defers; WIU will receive; BSU will defend North end-zone.

#19 J.Hagee kickoff 65 yards to the WIU00, Touchback.

#### Western III. drive starts at 15:00

- 1-10 WIU25 #8 C.Sampson pass complete to #1 T.Tate for 2 yards to the WIU27, out of bounds.
- 2-8 WIU27 #5 G.Walker rush for 2 yards gain to the WIU29 (#98 J.Ramsey).
- 3-6 WIU29 #8 C.Sampson pass incomplete to #2 D.Daniels.
- 4-6 WIU29 #89 A.Fellner punt 53 yards to the BSU18.

#### 3 plays, 4 yards, 01:19

# Ball St. drive starts at 13:41

- 1-10 BSU18 #11 J.Hall rush for 1 yard loss to the BSU17 (#1 D.Joiner).
- 2-11 BSU17 #24 W.Jones rush for 8 yards gain to the BSU25 (#1 D.Joiner; #41 M.Lawson).
- 3-3 BSU25 #24 W.Jones rush for 1 yard gain to the BSU26 (#33 D.Martin).
- 4-2 BSU26 #38 N.Snyder punt 46 yards to the WIU28 fair catch by #1 T.Tate at WIU28.

3 plays, 8 yards, 01:31

#### Western III. drive starts at 12:10

- 1-10 WIU28 #5 G.Walker rush for 3 yards gain to the WIU31 (#6 J.Thomas; #14 J.Wahee).
- 2-7 WIU31 #34 L.Choquette rush for 0 yards to the WIU31 (#99 J.Ward; #0 C.Agyemang).
- 3-7 WIU31 #8 C.Sampson pass incomplete to #2 D.Daniels.
- 4-7 WIU31 #89 A.Fellner punt 37 yards to the BSU32.

### 3 plays, 3 yards, 01:41

### Ball St. drive starts at 10:29

- 1-10 BSU32 #9 D.Plitt pass incomplete to #12 J.Jackson broken up by #0 J.Powe.
- 2-10 BSU32 #9 D.Plitt pass complete to #12 J.Jackson for 7 yards to the BSU39 (#24 J.Ross), out of bounds.
- 3-3 BSU39 #9 D.Plitt rush for 5 yards gain to the BSU44 (#41 M.Lawson), 1ST DOWN.
- 1-10 BSU44 #24 W.Jones rush for 5 yards gain to the BSU49 (#1 D.Joiner).
- 2-5 BSU49 #9 D.Plitt pass complete to #6 Y.Tyler for 2 yards to the WIU49 (#1 D.Joiner).
- 3-3 WIU49 #9 D.Plitt pass complete to #11 J.Hall for 49 yards to the WIU00 TOUCHDOWN, clock 08:24, 1ST DOWN. P2
- WIU03 #42 J.Chanove kick attempt good.

### Western III. 0, Ball St. 7. 6 plays, 68 yards, 02:05

- 5 plays, 00 yalus, 02.0
- (08:24) Timeout. #19 J.Hagee kickoff 63 yards to the WIU02 #1 T.Tate return 27 yards to the WIU29 (#40 C.Pearce) PENALTY WIU Holding
- (#35 A.Wooten) 10 yards from WIU20 to WIU10.

### Western III. drive starts at 08:18

- 1-10 WIU10 #5 G.Walker rush for 0 yards to the WIU10 (#9 C.Albright; #93 K.Mims).
- 2-10 WIU10 #8 C.Sampson pass complete to #10 D.Houston for 49 yards to the BSU41 (#1 N.Jones), 1ST DOWN. The previous play is under review. The ruling on the field has been overturned. The pass was complete (OVERTURNED PLAY: #8 C.Sampson pass incomplete to #10 D.Houston broken up by #1 N.Jones).

6 plays, 55 yards, 02:51

- 1-10 BSU41 #8 C.Sampson pass complete to #5 G.Walker for 5 yards to the BSU36 (#9 C.Albright).
- 2-5 BSU36 #8 C.Sampson pass incomplete to #6 J.Reed broken up by #1 N.Jones.
- 3-5 BSU36 #8 C.Sampson pass complete to #5 G.Walker for 4 yards to the BSU32 (#3 A.Uzodinma; #6 J.Thomas). (05:32) Timeout by WIU.
  - BSU32 #8 C.Sampson pass complete to #1 T.Tate for 3 yards loss to the BSU35 (#6 J.Thomas).

### Ball St. drive starts at 05:27

4-1

- 1-10 BSU35 #11 J.Hall rush for 4 yards gain to the BSU39 (#0 J.Powe).
- 2-6 BSU39 #20 D.Marcus rush for 4 yards gain to the BSU43 (#33 D.Martin).
- 3-2 BSU43 #9 D.Plitt rush for 1 yard gain to the BSU44 (#41 M.Lawson; #33 D.Martin)
- 4-1 BSU44 #33 C.Steele rush for 1 yard gain to the BSU45 (#21 A.Francisco), 1ST DOWN.
- 1-10 BSU45 #9 D.Plitt pass incomplete to #11 J.Hall.
- 2-10 BSU45 #9 D.Plitt pass complete to #11 J.Hall for 4 yards to the BSU49 (#41 M.Lawson).
- 3-6 BSU49 #9 D.Plitt pass complete to #53 J.Turner for 7 yards loss to the BSU42, End Of Play PENALTY BSU Illegal Touch-Pass declined.
- 4-13 BSU42 #38 N.Snyder punt 40 yards to the WIU18 fair catch by #1 T.Tate at WIU18. 7 plays, 7 yards, 02:40
- Western III. drive starts at 02:47
- 1-10 WIU18 #9 M.Wanza rush for 6 yards gain to the WIU24 (#9 C.Albright).
- 2-4 WIU24 #8 C.Sampson pass complete to #34 L.Choquette for 7 yards to the WIU31 (#7 B.Martin; #94 J.Sape), 1ST DOWN.
- 1-10 WIU31 #5 G.Walker rush for 0 yards to the WIU31 (#27 J.Daw).
- 2-10 WIU31 #8 C.Sampson rush for 5 yards gain to the WIU36, out of bounds.
- 3-5 WIU36 #8 C.Sampson pass incomplete to #10 D.Houston broken up by #1 N.Jones.
- 4-5 WIU36 #89 A Fellner punt 36 yards to the BSU28 fair catch by #11 J.Hall at BSU28.
  - 5 plays, 18 yards, 02:38

### Ball St. drive starts at 00:09

- 1-10 BSU28 #24 W.Jones rush for 3 yards gain to the BSU31 (#55 C.Watts).
  - (12:32) Timeout by BSU.

		Time		1st D	owns		Conve	ersions			
Summary	Score	Poss	R	Р	Х	Т	3rd	4td	Rushing	Passing	Penalties
Western III.	0	08:35	0	2	0	2	0-4	0-1	7-16	6-10-0-64	1-10
Ball St.	7	06:25	2	1	0	3	2-5	1-1	10-31	5-7-0-55	0-0





Date: Sep 02, 2021 Site: Muncie, Indiana Stadium: Scheumann Attendance: 13149

0-7

													Allen	uance	9. 13149
FIRST QUARTER									WIU				BSU		
Score									0				7		
FIRST DOWNS									2				3		
RUSHES-YARDS (NET	Г)								7-16				10-31	1	
PASSING YDS (NET)									64				55		
Passes Cmp-Att-Int									6-10-0				5-7-0	,	
TOTAL OFFENSE PL	AYS-YA	RDS							17-80				17-86	3	
Fumble Returns-Yards									0-0				0-0		
Punt Returns-Yards									0-0				0-0		
Kickoff Returns-Yards									1-18				0-0		
Interception Returns-Ya	ards								0-0				0-0		
Punts (Number-Avg)									3-42.0				2-43.0	C	
Fumbles-Lost									0-0				0-0		
Penalties-Yards									1-10				0-0		
Possession Time									08:35				06:25	5	
Third-Down Conversion	IS								0 of 4				2 of 5	5	
Fourth-Down Conversion	ons								0 of 1				1 of 1	l .	
Red-Zone Scores-Char	nces								0-0				0-0		
	W	ESTE	RN ILL.							BALL	ST.				
Rushing	No.	Gain	Loss	Net	TD	Lg	Avg	Rushing	No.	Gain	Loss	Net	TD	Lg	Avg
Myles Wanza	1	6	0	6	0	6	6.0	Will Jones	4	17	0	17	0	8	4.2
Gaej Walker	4	5	0	5	0	3	1.2	Drew Plitt	2	6	0	6	0	5	3.0
Connor Sampson	1	5	0	5	0	5	5.0	Donny Marcus	1	4	0	4	0	4	4.0
Ludovick Choquette	1	0	0	0	0	0	0.0	Justin Hall	2	4	1	3	0	4	1.5
Passing	C-A-	-1	Yds	TD	Long	1	Sack	Passing	C-A-	I ۱	íds 1	D	Long	J I	Sack
Connor Sampson	6-10-	-0	64	0	49		0	Drew Plitt	5-7-0	)	55	1	49		0
Receiving	TAR	No.	Yards	s YA	IC 7	ГD	Long	Receiving	TAR	No.	Yards	YA	۲C .	TD	Long
Gaej Walker	2	2	9	15	5	0	5	Justin Hall	3	2	53	2	4	1	49
Tony Tate	2	2	-1	1		0	2	Jayshon Jackson	2	1	7	1	1	0	7
Dennis Houston	2	1	49	4	ł	0	49	Yo'Heinz Tyler	1	1	2	2	4	0	2
Ludovick Choquette	1	1	7	8	3	0	7	Jaylen Turner	1	1	-7	(	C	0	0
Punting	No.	Yds	Avg	Lon	ıg	In20	ТВ	Punting	No.	Yds	Avg	Lor	ng	In20	тв
Adam Fellner	3	126	42.0	53	}	1	0	Nathan Snyder	2	86	43.0	46		1	0
Punt Returns	No.		Yards	Г	TD	L	ong	Punt Returns	No.		Yards		TD	L	.ong
Kick Returns	No.		Yards	۲	TD	L	ong	Kick Returns	No.		Yards		TD	L	.ong
Tony Tate	1		18		0		18								
Tackles	UA-	Α	Total	ę	Sacks		TFL	Tackles	UA-	Α	Total	:	Sacks		TFL
Darius Joiner	3-1		4		0.0		1.0	Christian Albright	2-1		3		0.0		0.0
Michael Lawson	2-2	2	4		0.0		0.0	Jaylin Thomas	1-2	2	3		0.0		1.0
Dallas Martin	2-1		3		0.0		0.0	Amechi Uzodinma	0-1		1		0.0		0.0
Akil Francisco	1-0	1	1		0.0		0.0	Brandon Martin	0-1		1		0.0		0.0
Qtr Time Scoring P															V-H

1st 08:24 BSU - #11 J.Hall 49 yd pass from #9 D.Plitt (#42 J.Chanove kick), 6-68, 02:05





# 2nd Quarter

2-7 3-7		#9 D.Plitt pass incomplete to #6 Y.Tyler. #9 D.Plitt sacked for loss of 6 yards to the BSU25 (#23 E.Preston) PENALTY WIU Holding (#21 A.Francisco) 10 yards from	X4
•		BSU31 to BSU41, 1ST DOWN. NO PLAY.	
1-10 2-2		#24 W.Jones rush for 8 yards gain to the BSU49 (#1 D.Joiner; #23 E.Preston). #9 D.Plitt pass incomplete to #6 Y.Tyler.	
2-2 3-2		#9 D.Plitt pass complete to #11 J.Hall for 8 yards to the WIU43 (#41 M.Lawson), out of bounds, 1ST DOWN.	P5
-		#9 D.Plitt pass complete to #11 J.Hall for 14 yards to the WIU29 (#21 A.Francisco), 1ST DOWN.	P6
		#9 D.Plitt pass complete to #6 Y.Tyler for 6 yards to the WIU23, End Of Play.	
2-4	WIU23	#9 D.Plitt pass incomplete to #6 Y.Tyler broken up by #24 J.Ross.	
		#9 D.Plitt pass complete to #11 J.Hall for 3 yards to the WIU20 (#21 A.Francisco) PENALTY BSU Chop Block 15 yards from	
		WIU23 to WIU38. NO PLAY.	
		(12:32) Timeout by BSU.	
3-19	WIU38	#9 D.Plitt pass incomplete to #11 J.Hall broken up by #41 M.Lawson.	
4-19	WI038	#9 D.Plitt punt 33 yards to the WIU05, out of bounds. 9 plays, 34 yards, 02:48	
West	ern III. d	rive starts at 12:21	
		#9 M.Wanza rush for 7 yards gain to the WIU12 (#27 J.Daw).	
		#9 M.Wanza rush for 1 yard gain to the WIU13 (#98 J.Ramsey; #99 J.Ward).	
		#8 C.Sampson rush for 2 yards gain to the WIU15, End Of Play, 1ST DOWN.	R3
		#8 C.Sampson pass incomplete to #10 D.Houston broken up by #7 B.Martin.	
		#8 C.Sampson pass complete to #28 M.Sikes for 5 yards to the WIU20 (#5 B.Cosby).	
		#8 C.Sampson pass incomplete to #1 T.Tate.	
4-5	WI020	#89 A.Fellner punt 34 yards to the BSU46 fair catch by #11 J.Hall at BSU46.	
Ball	St drive	6 plays, 15 yards, 02:39 starts at 09:42	
		#33 C.Steele rush for 1 yard gain to the BSU47 (#98 D.Carson; #54 S.Cook).	
2-9		#9 D.Plitt pass incomplete QB hurried by #55 C.Watts.	
3-9		#9 D.Plitt pass incomplete to #6 Y.Tyler.	
		(09:01) Timeout by WIU.	
4-9	BSU47	#38 N.Snyder punt 46 yards to the WIU07 fair catch by #1 T.Tate at WIU07 PENALTY WIU Holding (#24 J.Ross) 3 yards	
		from WIU07 to WIU04. 3 plays, 4 yards, 00:49	
West	ern III. d	lrive starts at 08:53	
		#8 C.Sampson pass complete to #10 D.Houston for 7 yards to the WIU11, out of bounds.	
		#8 C.Sampson pass complete to #2 D.Daniels for 10 yards to the WIU21 (#7 B.Martin), 1ST DOWN.	P4
1-10	WIU21	#8 C.Sampson pass complete to #5 G.Walker for 10 yards to the WIU31, out of bounds, 1ST DOWN.	P5
		#8 C.Sampson pass complete to #10 D.Houston for 5 yards to the WIU36 (#9 C.Albright; #1 N.Jones).	
		#8 C.Sampson pass complete to #10 D.Houston for 21 yards to the BSU43 (#3 A.Uzodinma), 1ST DOWN.	P6
		#8 C.Sampson pass incomplete to #47 N.Karsjens.	
2-10 3-5		#8 C.Sampson pass complete to #2 D.Daniels for 5 yards to the BSU38 (#27 J.Daw). #8 C.Sampson pass incomplete PENALTY WIU Holding offsetting BSU Holding offsetting. NO PLAY.	
3-5		#8 C.Sampson pass complete to #2 D.Daniels for 7 yards to the BSU31 (#23 B.Anderson), out of bounds, 1ST DOWN.	P7
		#1 T.Tate rush for 0 yards to the BSU31 (#6 J.Thomas).	.,
		#8 C.Sampson pass complete to #6 J.Reed for 0 yards to the BSU31, out of bounds.	
		(03:09) Timeout by WIU.	
		#8 C.Sampson pass complete to #2 D.Daniels for 8 yards to the BSU23 (#6 J.Thomas; #32 C.Coll), out of bounds.	
4-2	BSU23	#45 M.Laramie field goal attempt from 39 yards NO GOOD, clock 02:31 PENALTY BSU Illegal Formation (#99 J.Ward) 6	X8
		yards from BSU23 to BSU17, 1ST DOWN. NO PLAY.	-
		#8 C.Sampson pass complete to #10 D.Houston for 16 yards to the BSU01 (#1 N.Jones; #23 B.Anderson), 1ST DOWN.	P9
1-G	BSU01	#1 T.Tate rush for 1 yard gain to the BSU00 TOUCHDOWN, clock 01:58. #45 M.Laramie kick attempt good.	
	00000	Western III. 7, Ball St. 7.	
I		13 plays, 96 yards, 06:55	
		10 piago, 00 galad, 00.00	

#45 M.Laramie kickoff 46 yards to the BSU19 #27 J.Daw return 12 yards to the BSU31 (#34 L.Choquette). Ball St. drive starts at 01:52

1-10 BSU31 #9 D.Plitt pass complete to #11 J.Hall for 4 yards to the BSU35 fumbled by #11 J.Hall at BSU33 forced by #41 M.Lawson recovered by WIU #41 M.Lawson at BSU35, End Of Play PENALTY WIU UNS: Unsportsmanlike Conduct (#0 J.Powe) 15 yards from BSU35 to BSU50. 1 plays, 4 yards, 00:07

### Western III. drive starts at 01:45

- 1-10 BSU50 #8 C.Sampson sacked for loss of 3 yards to the WIU47 (#52 T.Woodard).
- 2-13 WIU47 #8 C.Sampson sacked for loss of 7 yards to the WIU40 (#52 T.Woodard). (01:02) Timeout by BSU.
- 3-20 WIU40 #9 M.Wanza rush for 7 yards gain to the WIU47 (#7 B.Martin; #32 C.Coll). (00:57) Timeout by BSU.
- 4-13 WIU47 #89 A.Fellner punt 52 yards to the BSU01.

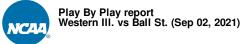
#### Ball St. drive starts at 00:48

- 1-10 BSU01 PENALTY BSU False Start (#8 C.Rudy). NO PLAY.
- 1-10 BSU01 PENALTY BSU False Start (#53 J.Turner). NO PLAY.
- 1-10 BSU01 #9 D.Plitt rush for 4 yards gain to the BSU05 (#36 H.Mason; #33 D.Martin).

1 plays, 4 yards, 00:48

3 plays, -3 yards, 00:57





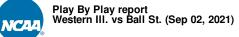
		Time		1st D	owns		Conve	rsions			
Summary	Score	Poss	R	Р	Х	т	3rd	4td	Rushing	Passing	Penalties
Western III.	7	10:31	1	5	1	7	2-5	0-0	8-8	11-14-0-94	3-28
Ball St.	0	04:29	0	2	1	3	1-3	0-0	3-13	4-10-0-32	4-21





SECOND QUARTER								WIU				BSU		
Score								7				0		
FIRST DOWNS								7				3		
RUSHES-YARDS (NE	T)							8-8				3-13		
PASSING YDS (NET)								94				32		
Passes Cmp-Att-Int								11-14-0				4-10-	0	
TOTAL OFFENSE PL	AYS-YAF	RDS						22-102				13-45	5	
Fumble Returns-Yards	;							0-0				0-0		
Punt Returns-Yards								0-0				0-0		
Kickoff Returns-Yards								0-0				1-12		
Interception Returns-Y	ards							0-0				0-0		
Punts (Number-Avg)								2-43.0				2-39.	5	
Fumbles-Lost								0-0				1-1		
Penalties-Yards								3-28				4-21		
Possession Time								10:31				04:29	9	
Third-Down Conversion	ns							2 of 5				1 of 3	3	
Fourth-Down Conversi	ons							0 of 0				0 of (	)	
Red-Zone Scores-Cha	nces							1-1				0-0		
	WE	STE	RN ILL.						BAL	L ST.				
Rushing	No.	Gain	Loss	Net T	D Lg	Avg	Rushing	No.	Gain	Loss	Net	TD	Lg	A
Myles Wanza	3	15	0	15 (	07	5.0	Will Jones	1	8	0	8	0	8	8.
Tony Tate	2	1	0	1	1 1	0.5	Drew Plitt	1	4	0	4	0	4	4.
Connor Sampson	3	2	10	-8 (	0 2	-2.7	Carson Steele	1	1	0	1	0	1	1.
Passing	C-A-	·I	Yds	TD L	.ong	Sack	Passing	C-A-	ŀ	Yds	TD	Lon	g	Sac
Connor Sampson	11-14	-0	94	0	21	2	Drew Plitt	4-10-	0	32	0	14		0
Receiving	TAR	No.	Yards	YAC	TD	Long	Receiving	TAR	No.	Yards	YA	C	TD	Lon
Dennis Houston	5	4	49	24	0	21	Justin Hall	4	3	26	15	5	0	14
Dallas Daniels	4	4	30	13	0	10	Yo'Heinz Tyler	5	1	6	1		0	6
Gaej Walker	1	1	10	11	0	10								
Mason Sikes	1	1	5	6	0	5								
Punting	No.	Yds	Avg	Long	In20	тв	Punting	No.	Yds	Avg	Lon	g	In20	Т
Adam Fellner	2	86	43.0	52	1	0	Nathan Snyder	1	46	46.0	46		1	(
							Drew Plitt	1	33	33.0	33		1	(
Punt Returns	No.		Yards	TD	I	ong	Punt Returns	No.		Yards	٦	D	L	.ong
Kick Returns	No.		Yards	TD		ong	Kick Returns	No.		Yards	٦	D	L	.ong
						-	Jimmy Daw	1		12		0		12
Tackles	UA-A	1	Total	Sac	ks	TFL	Tackles	UA-	Α	Total	5	Sacks		TFL
Michael Lawson	2-0		2	0.	0	0.0	Brandon Martin	1-1		2		0.0		0.0
Akil Francisco	1-0		1	0.	0	0.0	Brett Anderson	1-1		2		0.0		0.0
Dallas Martin	0-1		1	0.	0	0.0	Clayton Coll	0-2		2		0.0		0.0
Daniel Carson	0-1		1	0.		0.0	Jaylin Thomas	1-1		2		0.0		0.0
	Play						-							V-

POWERED BY genius sports



#### -40 ~ o ret

3rd Quarter	
#45 M.Laramie kickoff 57 yards to the BSU08 #1 N.Jones return 24 yards to the BSU32 (#1 D.Joiner), out of bounds	S.
Ball St. drive starts at 14:56 1-10 BSU32 #24 W.Jones rush for 14 yards gain to the BSU46 (#1 D.Joiner), 1ST DOWN. 1-10 BSU46 #11 J.Hall rush for 5 yards gain to the WIU49 (#41 M.Lawson).	R7
2-5 WIU49 #24 W.Jones rush for 3 yards gain to the WIU46 (#2 G.Benton Jr.).	
<ul> <li>3-2 WIU46 #24 W.Jones rush for 1 yard gain to the WIU45 (#98 D.Carson; #41 M.Lawson).</li> <li>4-1 WIU45 #9 D.Plitt rush for 1 yard gain to the WIU44, End Of Play, 1ST DOWN.</li> </ul>	R8
1-10 WIU44 #20 D.Marcus rush for 4 yards gain to the WIU40 (#1 D.Joiner; #2 G.Benton Jr.).	i
2-6 WIU40 #9 D.Plitt pass complete to #6 Y.Tyler for 10 yards to the WIU30 (#24 J.Ross), out of bounds, 1ST DOWN. The preveating on the field is confirmed.	vious P9
1-10 WIU30 #20 D.Marcus rush for 9 yards gain to the WIU21 (#36 H.Mason).	
<ul> <li>2-1 WIU21 #20 D.Marcus rush for 0 yards to the WIU21 (#41 M.Lawson).</li> <li>3-1 WIU21 #24 W.Jones rush for 21 yards gain to the WIU00 TOUCHDOWN, clock 10:29, 1ST DOWN.</li> </ul>	R10
#44 B.Bruce, #41 M.Lawson injured on the play.	
WIU03 #42 J.Chanove kick attempt good. Western III. 7, Ball St. 14.	
10 plays, 68 yards, 04:27	I
#19 J.Hagee kickoff 62 yards to the WIU03 fair catch by #1 T.Tate at WIU03. Western III. drive starts at 10:29	
1-10 WIU25 #8 C.Sampson pass complete to #10 D.Houston for 75 yards to the BSU00 TOUCHDOWN, clock 10:17, 1ST DOWN	N. P10
BSU03 #45 M.Laramie kick attempt good. Western III. 14, Ball St. 14.	
1 plays, 75 yards, 00:12	1
#45 M.Laramie kickoff 45 yards to the BSU20 #27 J.Daw return 11 yards to the BSU31 (#5 B.Cross). Ball St. drive starts at 10:12	
1-10 BSU31 #24 W.Jones rush for 3 yards gain to the BSU34 (#33 D.Martin; #25 C.Washington).	
<ul> <li>2-7 BSU34 #24 W.Jones rush for 4 yards gain to the BSU38 (#41 M.Lawson).</li> <li>3-3 BSU38 #9 D.Plitt pass complete to #6 Y.Tyler for 14 yards to the WIU48 (#21 A.Francisco), 1ST DOWN.</li> </ul>	P11
3-3 BSU38 #9 D.Plitt pass complete to #6 Y.Tyler for 14 yards to the WIU48 (#21 A.Francisco), 1ST DOWN. 1-10 WIU48 #9 D.Plitt pass complete to #11 J.Hall for 48 yards to the WIU00 TOUCHDOWN, clock 08:41, 1ST DOWN.	P12
WIU03 #42 J.Chanove kick attempt good. Western III. 14, Ball St. 21.	
4 plays, 69 yards, 01:31	
#19 J.Hagee kickoff 60 yards to the WIU05 #1 T.Tate return 12 yards to the WIU17 (#32 C.Coll).	
Western III. drive starts at 08:33 1-10 WIU17 #9 M.Wanza rush for 8 yards gain to the WIU25 (#94 J.Sape; #6 J.Thomas).	
2-2 WIU25 #8 C.Sampson pass complete to #10 D.Houston for 8 yards to the WIU33 (#3 A.Uzodinma; #7 B.Martin), 1ST DOW	N. P11
<ul> <li>1-10 WIU33 #8 C.Sampson pass complete to #34 L.Choquette for 5 yards to the WIU38 (#9 C.Albright).</li> <li>2-5 WIU38 #34 L.Choquette rush for 23 yards gain to the BSU39 (#7 B.Martin), out of bounds, 1ST DOWN.</li> </ul>	R12
1-10 BSU39 #8 C.Sampson pass incomplete to #47 N.Karsjens.	
<ul> <li>2-10 BSU39 #9 M.Wanza rush for 2 yards gain to the BSU37 (#3 A.Uzodinma).</li> <li>3-8 BSU37 #8 C.Sampson pass incomplete to #34 L.Choquette broken up by #52 T.Woodard.</li> </ul>	
(05:14) Timeout by WIU.	
4-8 BSU37 #8 C.Sampson punt 35 yards to the BSU02. 7 plays, 46 yards, 03:26	
Ball St. drive starts at 05:07	
1-10 BSU02 #24 W.Jones rush for 1 yard gain to the BSU03 (#1 D.Joiner). 2-9 BSU03 #24 W.Jones rush for 2 yards gain to the BSU05 (#41 M.Lawson).	
3-7 BSU05 #9 D.Plitt pass incomplete PENALTY WIU Pass Interference (#21 A.Francisco) 15 yards from BSU05 to BSU20, 1ST	DOWN. X13
NO PLAY. 1-10 BSU20 #11 J.Hall rush for 4 yards gain to the BSU24 (#33 D.Martin).	
2-6 BSU24 #24 W.Jones rush for 2 yards gain to the BSU26 (#0 J.Powe).	
<ul> <li>3-4 BSU26 #9 D.Plitt pass incomplete to #20 D.Marcus.</li> <li>4-4 BSU26 #38 N.Snyder punt 34 yards to the WIU40 fair catch by #41 M.Lawson at WIU40.</li> </ul>	
4-4 BSU26 #38 N.Snyder punt 34 yards to the WIU40 fair catch by #41 M.Lawson at WIU40. 5 plays, 24 yards, 02:28	
Western III. drive starts at 02:39	
1-10 WIU40 #8 C.Sampson pass intercepted by #1 N.Jones at BSU41 QB hurried by #9 C.Albright, End Of Play. 1 plays, 0 yards, 00:06	
Ball St. drive starts at 02:33	
<ul> <li>1-10 BSU41 #24 W.Jones rush for 2 yards gain to the BSU43 (#33 D.Martin).</li> <li>2-8 BSU43 #9 D.Plitt pass complete to #12 J.Jackson for 11 yards to the WIU46 (#24 J.Ross), 1ST DOWN.</li> </ul>	P14
1-10 WIU46 #9 D.Plitt pass incomplete to #11 J.Hall.	
2-10 WIU46 PENALTY BSU False Start 5 yards from WIU46 to BSU49. NO PLAY. 2-15 BSU49 #9 D.Plitt pass complete to #20 D.Marcus for 3 yards to the WIU48 (#2 G.Benton Jr.).	
3-12 WIU48 #9 D.Plitt pass complete to #12 J.Jackson for 5 yards to the WIU43 (#2 G.Benton Jr.; #36 H.Mason).	
4-7 WIU43 #15 L.Borrow punt 28 yards to the WIU15 fair catch by #41 M.Lawson at WIU15. 5 plays, 16 yards, 02:21	
Western III. drive starts at 00:12	
1-10 WIU15 #8 C.Sampson pass complete to #47 N.Karsjens for 4 yards to the WIU19 (#5 B.Cosby), out of bounds.	
Time 1st Downs Conversions Summary Score Poss B P X T 3rd 4td Bushing Passing	Penalties

		rime		ISLD	owns		Conve	ISIONS				
Summary	Score	Poss	R	Р	Х	Т	3rd	4td	Rushing	Passing	Penalties	
Western III.	7	04:04	1	2	0	3	0-1	0-0	3-33	4-7-1-92	1-15	
Ball St.	14	10:56	3	4	1	8	2-5	1-1	16-76	6-8-0-91	1-5	



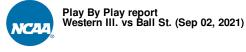






THIRD QUARTER								WIU				BSU	
Score								7				14	
FIRST DOWNS								3				8	
RUSHES-YARDS (NE	T)							3-33				16-76	
PASSING YDS (NET)								92				91	
Passes Cmp-Att-Int								4-7-1				6-8-0	
TOTAL OFFENSE PL	AYS-YA	RDS						10-125			2	4-167	
Fumble Returns-Yards								0-0				0-0	
Punt Returns-Yards								0-0				0-0	
Kickoff Returns-Yards								1-12				2-35	
Interception Returns-Y	ards							0-0				1-0	
Punts (Number-Avg)								1-35.0			2	2-31.0	
Fumbles-Lost								0-0				0-0	
Penalties-Yards								1-15				1-5	
Possession Time								04:04				10:56	
Third-Down Conversior	-							0 of 1				2 of 5	
Fourth-Down Conversion								0 of 0				1 of 1	
Red-Zone Scores-Chai								0-0				0-0	
	W	ESTER	RN ILL.						BALL	ST.			
Rushing	No.	Gain	Loss	Net TI	Ū	Avg	Rushing	No.	Gain	Loss			Lg .
Ludovick Choquette	1	23	0	23 0	) 23	23.0	Will Jones	10	53	0	53	1 :	21
Myles Wanza	2	10	0	10 0	) 8	5.0	Donny Marcus	3	13	0	13	0	9
							Justin Hall	2	9	0	9	0	5
							Drew Plitt	1	1	0	1	0	1
Passing	C-A-I	Y	/ds T		ong	Sack	Passing	C-A-I	}	/ds T	DI	Long	Sa
Connor Sampson	4-7-1	9	92 1	. 7	75	0	Drew Plitt	6-8-0	)	91 *		48	(
Receiving	TAR	No.	Yards	YAC	TD	Long	Receiving	TAR	No.	Yards	YAC	; TD	Lo
Dennis Houston	2	2	83	74	1	75	Yo'Heinz Tyler	2	2	24	11	0	-
Ludovick Choquette	2	1	5	1	0	5	Jayshon Jackson	2	2	16	7	0	-
Nathan Karsjens	2	1	4	1	0	4	Justin Hall	2	1	48	20	1	4
Mason Sikes		•	0	•	•	•	Develop Menerie					0	
	1	0	0	0	0	0	Donny Marcus	2	1	3	1	0	
Punting	1 <b>No.</b>	0 Yds	Avg	0 Long	0 In20	0 <b>TB</b>	Punting	2 <b>No.</b>	1 Yds	3 <b>Avg</b>	1 Long	-	20
Punting	-	-	-	-	-	-					-	-	-
Punting	No.	Yds	Avg	Long	In20	TB	Punting	No.	Yds	Avg	Long	l In:	)
Punting Connor Sampson	No.	Yds	Avg	Long	<b>In20</b> 1	TB	Punting Nathan Snyder	<b>No.</b> 1	Yds 34	<b>Avg</b> 34.0	Long	<b> n</b> : (	)
Punting Connor Sampson Punt Returns	<b>No.</b> 1	Yds	<b>Avg</b> 35.0	Long 35	<b>In20</b> 1	<b>TB</b> 0	Punting Nathan Snyder Lucas Borrow	No. 1 1	Yds 34	Avg 34.0 28.0	<b>Long</b> 34 28	i In: () 1 D	)
	No. 1 No.	Yds	Avg 35.0 Yards	<b>Long</b> 35 <b>TD</b>	<b>In20</b> 1	<b>TB</b> 0	Punting Nathan Snyder Lucas Borrow Punt Returns	No. 1 1 No.	Yds 34	Avg 34.0 28.0 Yards	Long 34 28 TI	In: ( 1 ) )	) Long
Punting Connor Sampson Punt Returns Kick Returns	No. 1 No. No.	Yds	Avg 35.0 Yards Yards	Long 35 TD TD	<b>In20</b> 1	TB 0 .ong	PuntingNathan SnyderLucas BorrowPunt ReturnsKick Returns	No. 1 1 No. No.	Yds 34	Avg 34.0 28.0 Yards Yards	Long 34 28 TI TI	In: ( 1 ) )	Long
Punting Connor Sampson Punt Returns Kick Returns	No. 1 No. No.	<b>Yds</b> 35	Avg 35.0 Yards Yards	Long 35 TD TD	In20 1 L	TB 0 .ong	PuntingNathan SnyderLucas BorrowPunt ReturnsKick ReturnsNic Jones	No. 1 1 No. No. 1	Yds 34 28	Avg           34.0           28.0           Yards           24	Long 34 28 TI TI 0 0	In: ( 1 ) )	Long Long 24
Punting Connor Sampson Punt Returns Kick Returns Tony Tate Tackles	No. 1 No. No. 1	Yds 35	Avg           35.0           Yards           12	Long 35 TD TD 0	In20 1 L ks	TB           0           ong           ong           12	PuntingNathan SnyderLucas BorrowPunt ReturnsKick ReturnsNic JonesJimmy Daw	No. 1 No. No. 1 1	Yds 34 28	Avg 34.0 28.0 Yards Yards 24 11	Long 34 28 TI TI 0 0 Sa	i In: ( 1 ) )	Long Long 24 11
Punting Connor Sampson Punt Returns Kick Returns Tony Tate Tackles Michael Lawson	No. 1 No. 1 1 UA-	Yds 35	Avg 35.0 Yards Yards 12 Total	Long 35 TD TD 0 Sacl	In20 1 L ks	TB           0           .ong           .ong           12           TFL	PuntingNathan SnyderLucas BorrowPunt ReturnsKick ReturnsNic JonesJimmy DawTackles	No. 1 No. No. 1 1 UA-	Yds 34 28	Avg           34.0           28.0           Yards           24           11           Total	Long 34 28 TI 0 0 0 0 0 0 0 0	i In: () 1 D D acks	Long Long 24 11 TI
Punting Connor Sampson Punt Returns Kick Returns Tony Tate Tackles Michael Lawson Darius Joiner	No. 1 No. 1 No. 1 UA- 4-1	Yds 35	Avg           35.0           Yards           12           Total           5	Long 35 TD 0 Sacl	In20 1 L ks	TB           0           .ong           .ong           12           TFL           0.0	PuntingNathan SnyderLucas BorrowPunt ReturnsKick ReturnsNic JonesJimmy DawTacklesAmechi Uzodinma	No. 1 No. No. 1 1 UA- 1-1	Yds 34 28	Avg           34.0           28.0           Yards           24           11           Total           2	Long 34 28 TI 00 00 Sa (0 (0)	acks 0.0	Long 24 11 TI 0
Punting Connor Sampson Punt Returns Kick Returns Tony Tate	No. 1 No. 1 UA- 4-1 3-1	Yds 35 A	Avg           35.0           Yards           12           Total           5           4	Long 35 TD 0 0 Sacl 0.0	in20 1 L ks ) )	TB           0           .ong           .ong           12           TFL           0.0           0.0	PuntingNathan SnyderLucas BorrowPunt ReturnsKick ReturnsNic JonesJimmy DawTacklesAmechi UzodinmaBrandon Martin	No. 1 No. No. 1 1 UA- 1-1	Yds 34 28 A	Avg           34.0           28.0           Yards           24           11           Total           2           2	Long 34 28 TI 0 0 0 0 5 2 ( ( ( ( ( ( (	acks 0.0 0.0	Long 24 11 TI 0 0
Punting Connor Sampson Punt Returns Kick Returns Tony Tate Tackles Michael Lawson Darius Joiner Greg Benton Jr. Dallas Martin	No. 1 No. 1 UA-, 4-1 3-1 2-2 2-1	Yds 35 A	Avg           35.0           Yards           12           Total           5           4           4	Long 35 TD 0 Sacl 0.0 0.0	in20 1 L ks ) )	TB           0           ong           index           12           TFL           0.0           0.0           0.0	PuntingNathan SnyderLucas BorrowPunt ReturnsKick ReturnsNic JonesJimmy DawTacklesAmechi UzodinmaBrandon MartinBryce Cosby	No. 1 No. No. 1 1 UA- 1-1 1-1 1-1	Yds 34 28 A	Avg 34.0 28.0 Yards 24 11 Total 2 2 2 2 1	Long 34 28 TI 0 0 0 0 5 2 ( ( ( ( ( ( (	acks 0.0 0.0 0.0	Long 24 11 TI 0 0 0 0
Punting Connor Sampson Punt Returns Kick Returns Tony Tate Tackles Michael Lawson Darius Joiner Greg Benton Jr. Dallas Martin Qtr Time Scoring F	No. 1 No. 1 UA- 4-1 3-1 2-2 2-1 Play	Yds 35	Avg           35.0           Yards           12           Total           5           4           3	Long 35 TD 0 Sacl 0.0 0.0 0.0 0.0	in20 1 L ks ) ) )	TB           0           .ong           12           TFL           0.0           0.0           0.0           0.0	PuntingNathan SnyderLucas BorrowPunt ReturnsKick ReturnsNic JonesJimmy DawTacklesAmechi UzodinmaBrandon MartinBryce CosbyChristian Albright	No. 1 No. No. 1 1 UA- 1-1 1-1 1-1	Yds 34 28 A	Avg 34.0 28.0 Yards 24 11 Total 2 2 2 2 1	Long 34 28 TI 0 0 0 0 5 2 ( ( ( ( ( ( (	acks 0.0 0.0 0.0	Long Long 24 11 TI 0 0 0 0 0
Punting Connor Sampson Punt Returns Kick Returns Tony Tate Tackles Michael Lawson Darius Joiner Greg Benton Jr.	No. 1 No. 1 UA- 4-1 3-1 2-2 2-1 Play ¥ W.Jone:	Yds 35 A s 21 yd	Avg 35.0 Yards 12 Total 5 4 4 3 4 4 3	Long 35 TD 0 0 Sac 0.0 0.0 0.0 0.0 0.0 0.0 0.0	In20 1 L L ks ) ) ) ) ) ) ) ) ) ) ) ) ) ) ) ) ) )	TB           0           .ong           .ong	PuntingNathan SnyderLucas BorrowPunt ReturnsKick ReturnsNic JonesJimmy DawTacklesAmechi UzodinmaBrandon MartinBryce CosbyChristian Albright	No. 1 No. No. 1 1 UA- 1-1 1-1 1-1	Yds 34 28 A	Avg 34.0 28.0 Yards 24 11 Total 2 2 2 2 1	Long 34 28 TI 0 0 0 0 5 2 ( ( ( ( ( ( (	acks 0.0 0.0 0.0	Long 24 11 TI 0 0 0 0





40 Quarter	
2-6 WIU19 #9 M.Wanza rush for 5 yards gain to the WIU24 (#6 J.Thomas; #27 J.Daw).	
3-1 WIU24 #8 C.Sampson pass incomplete to #47 N.Karsjens broken up by #0 C.Agyemang.	
#7 B.Martin injured on the play.	
4-1 WIU24 #89 A.Fellner punt 43 yards to the BSU33 fair catch by #11 J.Hall at BSU33.	
3 plays, 9 yards, 01:07	
Ball St. drive starts at 14:05	
1-10 BSU33 #9 D.Plitt pass complete to #11 J.Hall for 1 yard to the BSU34 (#41 M.Lawson; #21 A.Francisco).	
2-9 BSU34 #9 D.Plitt pass incomplete QB hurried by #2 G.Benton Jr.	
3-9 BSU34 #9 D.Plitt rush for 7 yards gain to the BSU41 (#24 J.Ross) PENALTY WIU Face Mask (#24 J.Ross) 15 yards from BSL	I41 to X15
WIU44, 1ST DOWN.	
1-10 WIU44 #24 W.Jones rush for 7 yards gain to the WIU37 (#1 D.Joiner; #33 D.Martin).	
2-3 WIU37 #33 C.Steele rush for 37 yards gain to the WIU00 TOUCHDOWN, clock 12:33, 1ST DOWN.	R16
WIU03 #42 J.Chanove kick attempt good.	
Western III. 14, Ball St. 28.	
5 plays, 67 yards, 01:32	
#19 J.Hagee kickoff 54 yards to the WIU11 fair catch by #11 D.Biggs at WIU11.	
Western III. drive starts at 12:33	
1-10 WIU25 #9 M.Wanza rush for 1 yard gain to the WIU26 (#6 J.Thomas; #98 J.Ramsey).	D/A
2-9 WIU26 #8 C.Sampson pass complete to #10 D.Houston for 16 yards to the WIU42 (#3 A.Uzodinma), 1ST DOWN.	P13
1-10 WIU42 #8 C.Sampson pass complete to #10 D.Houston for 13 yards to the BSU45 (#23 B.Anderson), 1ST DOWN.	P14
1-10 BSU45 #8 C.Sampson pass complete to #34 L.Choquette for 9 yards to the BSU36 (#32 C.Coll; #9 C.Albright).	D/-
2-1 BSU36 #8 C.Sampson pass complete to #10 D.Houston for 2 yards to the BSU34 (#5 B.Cosby), 1ST DOWN.	P15
1-10 BSU34 #8 C.Sampson rush for 7 yards gain to the BSU27 (#9 C.Albright).	
2-3 BSU27 #34 L.Choquette rush for 0 yards to the BSU27 (#0 C.Agyemang; #6 J.Thomas).	
3-3 BSU27 #34 L.Choquette rush for 2 yards gain to the BSU25 (#27 J.Daw; #90 J.Tarango).	
4-1 BSU25 #8 C.Sampson pass incomplete to #2 D.Daniels.	
9 plays, 50 yards, 05:26 Ball St. drive starts at 07:07	
1-10 BSU25 #33 C.Steele rush for 4 yards gain to the BSU29 (#2 G.Benton Jr.).	
2-6 BSU29 #9 D.Plitt pass complete to #11 J.Hall for 9 yards to the BSU38 (#21 A.Francisco; #41 M.Lawson), 1ST DOWN.	P17
1-10 BSU38 #33 C.Steele rush for 2 yards gain to the BSU40 (#1 D.Joiner).	F17
2-8 BSU40 #33 C.Steele rush for 33 yards gain to the WIU27 fumbled by #33 C.Steele at WIU28 forced by #41 M.Lawson recove	rod by P18
BSU #12 J.Jackson at WIU27, End Of Play, 1ST DOWN.	euby mo
1-10 WIU27 #24 W.Jones rush for 5 yards gain to the WIU22 (#0 J.Powe; #1 D.Joiner).	
2-5 WIU22 #24 W.Jones rush for 3 yards gain to the WIU19 (#2 G.Benton Jr.).	
3-2 WIU19 #33 C.Steele rush for 1 yard gain to the WIU18 (#22 N.Shepard-Greer).	
(02:54) Timeout by WIU.	
4-1 WIU18 #42 J.Chanove field goal attempt from 35 yards GOOD, clock 02:50.	
Western III. 14, Ball St. 31.	
8 plays, 57 yards, 04:17	I
#19 J.Hagee kickoff 62 yards to the WIU03 fair catch by #11 D.Biggs at WIU03.	
Western III. drive starts at 02:50	
1-10 WIU25 #8 C.Sampson pass incomplete to #13 D.Bender.	
2-10 WIU25 #8 C.Sampson pass complete to #34 L.Choquette for 9 yards to the WIU34 (#14 J.Wahee; #1 N.Jones).	
3-1 WIU34 #8 C.Sampson pass complete to #10 D.Houston for 22 yards to the BSU44 (#32 C.Coll), 1ST DOWN.	P16
1-10 BSU44 #8 C.Sampson pass complete to #2 D.Daniels for 9 yards to the BSU35 (#23 B.Anderson).	
2-1 BSU35 #8 C.Sampson pass complete to #13 D.Bender for 34 yards to the BSU01 (#14 J.Wahee), 1ST DOWN.	P17
1-G BSU01 #34 L.Choquette rush for 2 yards loss to the BSU03 (#94 J.Sape).	
(01:24) Timeout by WIU.	
2-G BSU03 #8 C.Sampson pass complete to #10 D.Houston for 3 yards to the BSU00 TOUCHDOWN, clock 01:19.	
BSU03 #45 M.Laramie kick attempt good.	,
Western III. 21, Ball St. 31.	

4th Quarter

Western III. 21, Ball St. 31. 7 plays, 75 yards, 01:31

(01:19) Timeout by BSU. #45 M.Laramie onside kickoff 11 yards to the WIU46, End Of Play PENALTY WIU Offside (#24 J.Ross) 5 yards from WIU46

to WIU41.

Ball St. drive starts at 01:19

1-10 WIU41 Kneel down by #9 D.Plitt at WIU43 for loss of 2 yards. 2-12 WIU43 Kneel down by #9 D.Plitt at WIU44 for loss of 1 yard.

2 plays, -3 yards, 01:19

		Time		1st Downs			Conve	ersions			
Summary	Score	Poss	R	Р	Х	Т	3rd	4td	Rushing	Passing	Penalties
Western III.	7	07:52	0	5	0	5	1-3	0-1	6-13	9-12-0-117	2-20
Ball St.	10	07:08	2	1	1	4	0-1	0-0	11-96	2-3-0-10	0-0





Date: Sep 02, 2021 Site: Muncie, Indiana Stadium: Scheumann Attendance: 13149

7-10

FIRST DOWNS4RUSHES/VARDS (NET)6-1311-36Passing Yorg (NET)9-12-02-3-0Passing Yorg (NET)9-12-09-12-00.00.0Punt Butums-Yards0.00.00.000.00Punt Butums-Yards0.000.000.000.000.000.000.000.000.000.000.000.000.000.000.000.000.000.000.000.000.000.000.000.000.000.000.000.000.000.000.000.000.000.000.000.000.000.000.000.000.000.000.000.000.000.000.000.000.000.000.000.000.000.000.000.00	FOURTH QUARTER										WIU				BSI	J		
Rushes Charlow (NeT)In 1-96In 1-96Passes Cinp-AtternIn 1-96In 1-96Passes Cinp-AtternIn 1-96In 1-96TOTAL OPTENSE PLAYS-YARDSIn 1-96In 1-96Puntile Returns-YardsIn 1-96In 1-96Intro-DOPENSE PLAYS-YARDSIn 1-96In 1-96Puntile Returns-YardsIn 1-96In 1-96Puntile Meturns-YardsIn 1-96In 1-96Pandite System ConversionsIn 1-96In 1-96Pandite System ConversionsIn 1-96In 1-96Retaring No.Retaring No.Retaring No.Retaring No.Retaring No.In 1-96Retaring No.Varing No.In 1-96In 1-96Retaring No.Varing No.In 1-96In 1-96Retaring No.Varing No. <td>Score</td> <td></td> <td></td> <td></td> <td></td> <td></td> <td></td> <td></td> <td></td> <td></td> <td>7</td> <td></td> <td></td> <td></td> <td>10</td> <td></td> <td></td>	Score										7				10			
PASSING YDS (NET)       117       10       230         Passes Omp-Att-Int       9120       230       230         Punt Patums-Yands       0.0       0.0       0.0         Punt Returns-Yands       0.0       0.0       0.0       0.0         Punt Returns-Yands       0.0       0.0       0.0       0.0       0.0         Punt Returns-Yands       0.0       0.0       0.0       0.0       0.0       0.0       0.0       0.0       0.0       0.0       0.0       0.0       0.0       0.0       0.0       0.0       0.0       0.0       0.0       0.0       0.0       0.0       0.0       0.0       0.0       0.0       0.0       0.0       0.0       0.0       0.0       0.0 <t< td=""><td>FIRST DOWNS</td><td></td><td></td><td></td><td></td><td></td><td></td><td></td><td></td><td></td><td>5</td><td></td><td></td><td></td><td>4</td><td></td><td></td></t<>	FIRST DOWNS										5				4			
Passes Cmp-Ait int         9120         2.30           TOTAL OFFENSE PLAYS-YARDS         181-130         141-106         141-106           TOTAL OFFENSE PLAYS-YARDS         0.0         0.0         0.0         0.0           Punt Returms-Yards         0.0         0.0         0.0         0.0         0.0         0.0         0.0         0.0         0.0         0.0         0.0         0.0         0.0         0.0         0.0         0.0         0.0         0.0         0.0         0.0         0.0         0.0         0.0         0.0         0.0         0.0         0.0         0.0         0.0         0.0         0.0         0.0         0.0         0.0         0.0         0.0         0.0         0.0         0.0         0.0         0.0         0.0         0.0         0.0         0.0         0.0         0.0         0.0         0.0         0.0         0.0         0.0         0.0         0.0         0.0         0.0         0.0         0.0         0.0         0.0         0.0         0.0         0.0         0.0         0.0         0.0         0.0         0.0         0.0         0.0         0.0         0.0         0.0         0.0         0.0         0.0         0.0	RUSHES-YARDS (NE	T)									6-13				11-9	6		
18-130         14-106           FUNDLE PERTURNEY Yards         0.0         0.0         0.0           PURT Returnes Yards         0.0         0.0         0.0         0.0           VIET RUTURNEY Yards         0.0         0.0         0.0         0.0         0.0         0.0         0.0         0.0         0.0         0.0         0.0         0.0         0.0         0.0         0.0         0.0         0.0         0.0         0.0         0.0         0.0         0.0         0.0         0.0         0.0         0.0         0.0         0.0         0.0         0.0         0.0         0.0         0.0         0.0         0.0         0.0         0.0         0.0         0.0         0.0         0.0         0.0         0.0         0.0 <th co<="" td=""><td>PASSING YDS (NET)</td><td></td><td></td><td></td><td></td><td></td><td></td><td></td><td></td><td></td><td>117</td><td></td><td></td><td></td><td>10</td><td></td><td></td></th>	<td>PASSING YDS (NET)</td> <td></td> <td></td> <td></td> <td></td> <td></td> <td></td> <td></td> <td></td> <td></td> <td>117</td> <td></td> <td></td> <td></td> <td>10</td> <td></td> <td></td>	PASSING YDS (NET)										117				10		
Fund Returns Yards       0,0       0,0       0,0       0,0       0,0       0,0       0,0       0,0       0,0       0,0       0,0       0,0       0,0       0,0       0,0       0,0       0,0       0,0       0,0       0,0       0,0       0,0       0,0       0,0       0,0       0,0       0,0       0,0       0,0       0,0       0,0       0,0       0,0       0,0       0,0       0,0       0,0       0,0       0,0       0,0       0,0       0,0       0,0       0,0       0,0       0,0       0,0       0,0       0,0       0,0       0,0       0,0       0,0       0,0       0,0       0,0       0,0       0,0       0,0       0,0       0,0       0,0       0,0       0,0       0,0       0,0       0,0       0,0       0,0       0,0       0,0       0,0       0,0       0,0       0,0       0,0       0,0       0,0       0,0       0,0       0,0       0,0       0,0       0,0       0,0       0,0       0,0       0,0       0,0       0,0       0,0       0,0       0,0       0,0       0,0       0,0       0,0       0,0       0,0       0,0       0,0       0,0       0,0       0,0       0,0 </td <td>Passes Cmp-Att-Int</td> <td></td> <td></td> <td></td> <td></td> <td></td> <td></td> <td></td> <td></td> <td></td> <td>9-12-0</td> <td></td> <td></td> <td></td> <td>2-3-</td> <td>0</td> <td></td>	Passes Cmp-Att-Int										9-12-0				2-3-	0		
Punt Returns-Yards       0.0       0.0       0.0         Kickoff Returns-Yards       0.0       0.0       0.0         Punts (Number-Avg)       1.43.0       0.0       0.0       0.0         Punts (Number-Avg)       1.43.0       0.0       0.0       0.0       0.0         Punts (Number-Avg)       2.20       0.0       0.0       0.0       0.0       0.0         Punts (Number-Avg)       1.43.0       0.0       0.0       0.0       0.0       0.0       0.0       0.0       0.0       0.0       0.0       0.0       0.0       0.0       0.0       0.0       0.0       0.0       0.0       0.0       0.0       0.0       0.0       0.0       0.0       0.0       0.0       0.0       0.0       0.0       0.0       0.0       0.0       0.0       0.0       0.0       0.0       0.0       0.0       0.0       0.0       0.0       0.0       0.0       0.0       0.0       0.0       0.0       0.0       0.0       0.0       0.0       0.0       0.0       0.0       0.0       0.0       0.0       0.0       0.0       0.0       0.0       0.0       0.0       0.0       0.0       0.0       0.0       0.0	TOTAL OFFENSE PL	AYS-YA	RDS								18-130				14-10	06		
Kickoff Returns-Yards       0-0       0-0       0-0         Punts (Number-Avg)       1-43.0       0-0       0-0       0-0         Fumbles-Lost       0-0       0-0       0-0       0-0       0-0         Penalties-Yards       0-0       0-0       0-0       0-0       0-0       0-0         Penalties-Yards       0-0       0-0       0-0       0-0       0-0       0-0       0-0       0-0       0-0       0-0       0-0       0-0       0-0       0-0       0-0       0-0       0-0       0-0       0-0       0-0       0-0       0-0       0-0       0-0       0-0       0-0       0-0       0-0       0-0       0-0       0-0       0-0       0-0       0-0       0-0       0-0       0-0       0-0       0-0       0-0       0-0       0-0       0-0       0-0       0-0       0-0       0-0       0-0       0-0       0-0       0-0       0-0       0-0       0-0       0-0       0-0       0-0       0-0       0-0       0-0       0-0       0-0       0-0       0-0       0-0       0-0       0-0       0-0       0-0       0-0       0-0       0-0       0-0       0-0       0-0       0-0	Fumble Returns-Yards										0-0				0-0			
Interception Returns-Yards       0.0       0.0       1.43.0       0.0.0.0         Fundise-Lost       0.0       0.00       0.00       0.00         Possession Time       2.20       0.00       0.00       0.00         Possession Time       0.03       0.00       0.00       0.00       0.00         Possession Time       0.03       0.00       0.00       0.00       0.00       0.00         Red-Zone Scores-Chances       VESTERN ILL.       1.1       0.00       0.00       0.00       0.00       0.00       0.00       0.00       0.00       0.00       0.00       0.00       0.00       0.00       0.00       0.00       0.00       0.00       0.00       0.00       0.00       0.00       0.00       0.00       0.00       0.00       0.00       0.00       0.00       0.00       0.00       0.00       0.00       0.00       0.00       0.00       0.00       0.00       0.00       0.00       0.00       0.00       0.00       0.00       0.00       0.00       0.00       0.00       0.00       0.00       0.00       0.00       0.00       0.00       0.00       0.00       0.00       0.00       0.00       0.00       0.00       0.00 <td>Punt Returns-Yards</td> <td></td> <td></td> <td></td> <td></td> <td></td> <td></td> <td></td> <td></td> <td></td> <td>0-0</td> <td></td> <td></td> <td></td> <td>0-0</td> <td></td> <td></td>	Punt Returns-Yards										0-0				0-0			
Punkin (Number-Avg)       1-43.0       0-0.0       1-0         Fumbles-Lost       0-0       1-0       2-0.0       1-0         Ponalties-Yards       2.00       0-0.0       0-0.0       0-0.0       0-0.0         Possession Time       0-0.0       0-0.0       0-0.0       0-0.0       0-0.0       0-0.0         Possession Time       0-0.0       0-0.0       0-0.0       0-0.0       0-0.0       0-0.0       0-0.0       0-0.0       0-0.0       0-0.0       0-0.0       0-0.0       0-0.0       0-0.0       0-0.0       0-0.0       0-0.0       0-0.0       0-0.0       0-0.0       0-0.0       0-0.0       0-0.0       0-0.0       0-0.0       0-0.0       0.0       0.0       0.0       0.0       0.0       0.0       0.0       0.0       0.0       0.0       0.0       0.0       0.0       0.0       0.0       0.0       0.0       0.0       0.0       0.0       0.0       0.0       0.0       0.0       0.0       0.0       0.0       0.0       0.0       0.0       0.0       0.0       0.0       0.0       0.0       0.0       0.0       0.0       0.0       0.0       0.0       0.0       0.0       0.0       0.0       0.0	Kickoff Returns-Yards										0-0				0-0			
Fumbles-Lost       0-0       1-0         Penalties-Yards       2-20       0-0         Possession Time       2-20       0-0         Possession Time       1 of 3       0-0         Fumthes-Lost       1 of 3       0-0         Fourth-Down Conversions       0 of 1       0 of 0         Fourth-Down Conversions       0 of 1       0 of 0         Red-Zore Scores-Chances       1-1       1-1       1-1         Rushing       No.       Gain       Loss       Net       TD       Lg       Avg         Myles Wanza       2       6       0       5       3.0       Undwick Choquette       3       2       2       0       7       7.0         Passing       C-A-I       Ydrs       TD       Long       Saeck       Drew Plitt       1       7       0       7       7       5         Daniel Bender       2       1       9       4       0       9       Derwin Hull       2.0       0       0       9       0       9         Daniel Bender       2       1       3       0       0       9       0       9       0       9       0       9       0       9	Interception Returns-Y	ards									0-0				0-0			
Penalties-Yards       2.20       0.0         Possession Time       07.52       0.0       0.0       0.0       0.0       0.0       0.0       0.0       0.0       0.0       0.0       0.0       0.0       0.0       0.0       0.0       0.0       0.0       0.0       0.0       0.0       0.0       0.0       0.0       0.0       0.0       0.0       0.0       0.0       0.0       0.0       0.0       0.0       0.0       0.0       0.0       0.0       0.0       0.0       0.0       0.0       0.0       0.0       0.0       0.0       0.0       0.0       0.0       0.0       0.0       0.0       0.0       0.0       0.0       0.0       0.0       0.0       0.0       0.0       0.0       0.0       0.0       0.0       0.0       0.0       0.0       0.0       0.0       0.0       0.0       0.0       0.0       0.0       0.0       0.0       0.0       0.0       0.0       0.0       0.0       0.0       0.0       0.0       0.0       0.0       0.0       0.0       0.0       0.0       0.0       0.0       0.0       0.0       0.0       0.0       0.0       0.0       0.0       0.0       0.0	Punts (Number-Avg)										1-43.0				0-0.	0		
Possession Time         07:52         07:08           Third-Down Conversions         1 of 3         0 of 1	Fumbles-Lost										0-0				1-0			
1 of 3       0 of 1       0 of 1         Fourth-Down Conversions       0 of 1       0 of 1       0 of 1         Red-Zon Scores-Chances       1-1       1-1       0 of 1         Red-Zon Scores-Chances       ILL       ILL <td>Penalties-Yards</td> <td></td> <td></td> <td></td> <td></td> <td></td> <td></td> <td></td> <td></td> <td></td> <td>2-20</td> <td></td> <td></td> <td></td> <td>0-0</td> <td></td> <td></td>	Penalties-Yards										2-20				0-0			
O of 1         O of 1         O of 0           ILL	Possession Time										07:52				07:0	8		
1-1       1-1       1-1         Backing       No.       Gain       Loss       Net       TO       G       Net       TO       S       7       0       C       Net       TO       S       77       0       S       TO       10       0       TO       C       Net       TO       0       7       7       0       C       V       V       V       V       V       V       V       V       V       V       V       V       V       V       V       V       V       V       V       V       V       V <th< td=""><td>Third-Down Conversior</td><td>ns</td><td></td><td></td><td></td><td></td><td></td><td></td><td></td><td></td><td>1 of 3</td><td></td><td></td><td></td><td>0 of</td><td>1</td><td></td></th<>	Third-Down Conversior	ns									1 of 3				0 of	1		
No.         Gain         Loss         Net         TD         Lg         Avg           Connor Sampson         1         7         0         7         0         7         7.0           Myles Warza         2         6         0         6         0         5         3.0         Uil Jones         3         15         0         75         0         7         7           Passing         C-A-I         Vds         TD         Long         Sack         Passing         C-A-I         Yds         TD         Long         Sack           Connor Sampson         9-12-0         117         1         34         0         0         0         0         0         0         0         0         0         0         0         0         0         0         0         0         0         0         0         0         0         0         0         0         0         0         0         0         0         0         0         0         0         0         0         0         0         0         0         0         0         0         0         0         0         0         0         0         0	Fourth-Down Conversion	ons									0 of 1				0 of	0		
Rushing         No.         Gain         Loss         Net         TD         Lg         Avg           Connor Sampson         1         7         0         7         0         7         7.0         7.0         7.0         7.0         7.0         7.0         7.0         7.0         7.0         7.0         7.0         7.0         7.0         7.0         7.0         7.0         7.0         7.0         7.0         7.0         7.0         7.0         7.0         7.0         7.0         7.0         7.0         7.0         7.0         7.0         7.0         7.0         7.0         7.0         7.0         7.0         7.0         7.0         7.0         7.0         7.0         7.0         7.0         7.0         7.0         7.0         7.0         7.0         7.0         7.0         7.0         7.0         7.0         7.0         7.0         7.0         7.0         7.0         7.0         7.0         7.0         7.0         7.0         7.0         7.0         7.0         7.0         7.0         7.0         7.0         7.0         7.0         7.0         7.0         7.0         7.0         7.0         7.0         7.0         7.0         7.0 <td>Red-Zone Scores-Cha</td> <td>nces</td> <td></td> <td></td> <td></td> <td></td> <td></td> <td></td> <td></td> <td></td> <td>1-1</td> <td></td> <td></td> <td></td> <td>1-1</td> <td></td> <td></td>	Red-Zone Scores-Cha	nces									1-1				1-1			
Connor Sampson         1         7         0         7         0         7         7.0         7.0         7.7         1         3.7         1.5         3.7         1.5         3.7         1.5         3.7         1.5         3.7         1.5         3.7         1.5         3.7         1.5         3.7         1.5         3.7         1.5         0         7.7         1         3.7         1.5         3.7         1.5         0         7.7         1         3.7         1.5         1.5         0         7.7         1         3.7         1.5         1.5         0         7.7         1.5         3.7         1.5         0         7.7         1.5         3.7         1.5         0         7.7         1.5         3.7         1.5         0         7.7         1.5         3.7         1.5         0         7.7         1.5         3.7         7.7         1.5         3.7         7.7         1.5         3.7         7.7         1.5         3.7         7.7         1.5         3.7         7.7         1.5         3.7         7.7         1.5         3.7         7.7         1.5         3.7         7.7         1.5         3.7         7.7         1.5		WESTERN ILL										BALL ST.						
Myles Wanza       2       6       0       6       0       5       3.0         Ludovick Choquette       3       2       2       0       0       2       0.0       0       0       0       0       0       0       0       0       0       0       0       0       0       0       0       0       0       0       0       0       0       0       0       0       0       0       0       0       0       0       0       0       0       0       0       0       0       0       0       0       0       0       0       0       0       0       0       0       0       0       0       0       0       0       0       0       0       0       0       0       0       0       0       0       0       0       0       0       0       0       0       0       0       0       0       0       0       0       0       0       0       0       0       0       0       0       0       0       0       0       0       0       0       0       0       0       0       0       0       0	Rushing	No.	Gain	Loss	Net	TD	Lg	Avg		Rushing	No.	Gain	Loss	Net	TD	Lg	Av	
Ludovick Choquette       3       2       2       0       0       2       0.0       0       0       0       0       0       0       0       0       0       0       0       0       0       0       0       0       0       0       0       0       0       0       0       0       0       0       0       0       0       0       0       0       0       0       0       0       0       0       0       0       0       0       0       0       0       0       0       0       0       0       0       0       0       0       0       0       0       0       0       0       0       0       0       0       0       0       0       0       0       0       0       0       0       0       0       0       0       0       0       0       0       0       0       0       0       0       0       0       0       0       0       0       0       0       0       0       0       0       0       0       0       0       0       0       0       0       0       0       0       0	Connor Sampson	1	7	0	7	0	7	7.0		Carson Steele	5	77	0	77	1	37	15	
Passing         C-A-I         Yds         TD         Long         Sack           Connor Sampson         9-12-0         117         1         34         0           Receiving         TAR         No.         Yards         YAC         TD         Long           Dennis Houston         5         5         56         27         1         22         10         0         9         0         9           Dennis Houston         5         5         56         27         1         22         10         20         0         9           Dariel Bender         2         1         34         0         9         9         9         9         9         9         9         9         9         9         9         9         9         9         9         9         9         9         9         9         9         9         9         9         9         9         9         9         9         9         9         9         9         9         9         9         9         9         9         9         9         9         9         9         9         9         9         9         9	Myles Wanza	2	6	0	6	0	5	3.0		Will Jones	3	15	0	15	0	7	5.	
Passing         C-A-I         Yds         TD         Long         Sack           Connor Sampson         9-12-0         117         1         34         0           Receiving         TAR         No.         Yards         YAC         TD         Long           Dennis Houston         5         5         56         27         1         22         10         20         0         9           Dennis Houston         5         5         56         27         1         22         10         20         0         9           Daniel Bender         2         1         34         0         9         9         9         9         9         9         9         9         9         9         9         9         9         9         9         9         9         9         9         9         9         9         9         9         9         9         9         9         9         9         9         9         9         9         9         9         9         9         9         9         9         9         9         9         9         9         9         9         9         9	Ludovick Choquette	3	2	2	0	0	2	0.0		Drew Plitt	1	7	0	7	0	7	7.	
Connor Sampson         9-12-0         117         1         34         0           Receiving         TAR         No.         Yards         YAC         TD         Long           Dennis Houston         5         5         56         27         1         22         1         34         0         9         0         9         0         9         0         9         0         9         0         9         0         9         0         9         0         9         0         9         0         9         0         9         0         9         0         9         0         9         0         9         0         9         0         9         0         9         0         9         0         9         0         9         0         9         0         9         0         9         0         9         0         9         0         9         0         9         0         9         0         9         0         9         0         9         0         9         0         9         0         0         9         0         0         0         0         0         0         0										Jayshon Jackson	0	0	0	0	0	0	0.	
Receiving         TAR         No.         Yards         YAC         TD         Long           Dennis Houston         5         5         56         27         1         22           Ludovick Choquette         2         2         18         14         0         9           Daniel Bender         2         1         34         0         0         34           Dallas Daniels         2         1         9         4         0         9           Punting         No.         Yds         Avg         Long         Punting         No.         Yds         Avg         Long           Kick Returns         No.         Yards         TD         Long         Kick Returns         No.         Yards         TD         Long           Michael Lawson         1-2         3         0.0         0.0         No.         Yards         TD         Long           Greg Benton Jr.         2-0         2         0.0         0.0         No.         Yards         TD         Long           Att Time Scoring Play         2-0         0.0         0.0         No.         Yards         TO         Long           Attil Trancisco         0-2	Passing	C-A-I Y		Yds	TD	Long	g	Sack		Passing	C-A-I	١	⁄ds <sup>·</sup>	TD	Lon	g	Sack	
Dennis Houston         5         5         56         27         1         22           Ludovick Choquette         2         2         18         14         0         9           Daniel Bender         2         1         34         0         0         34           Dallas Daniels         2         1         9         4         0         9           Punting         No.         Yds         Avg         Long         No.         Yds         Avg         Long           Adam Fellner         1         43         43.0         43         0         0         0           Punt Returns         No.         Yards         TD         Long         Kick Returns         No.         Yards         TD         Long           Tackles         UA-A         Total         Sacks         TFL         Jaylin Thomas         0.3         3         0.0         0.0           Michael Lawson         1-2         3         0.0         0.0         Brett Anderson         2-0         2         0.0         0.0           Greg Benton Jr.         2-0         2         0.0         0.0         Clayton Coll         1-1         2         0.0         0.	Connor Sampson	Sampson 9-12-0		117 1 3		34	4 0			Drew Plitt	2-3-0		10	0 0			0	
Ludovick Choquette       2       2       18       14       0       9         Daniel Bender       2       1       34       0       0       34         Dallas Daniels       2       1       9       4       0       9         Punting       No.       Yds       Avg       Long       Punting       No.       Yds       Avg       Long         Adam Fellner       1       43       43.0       43       0       0       0         Punt Returns       No.       Yards       TD       Long       Kick Returns       No.       Yards       TD       Long         Kick Returns       No.       Yards       TD       Long       Kick Returns       No.       Yards       TD       Long         Michael Lawson       1-2       3       0.0       0.0       0.0       Brett Anderson       2-0       2       0.0       0.0         Akil Francisco       0-2       2       0.0       0.0       Christian Albright       1-1       2       0.0       0.0         Qur Time       Scoring Play       V       V       V       V       V       V       V         4th       12:33	Receiving	TAR	No.	Yards	s YA	C 1	TD	Long		Receiving	TAR	No.	Yards	s Y	AC	TD	Lon	
Daniel Bender         2         1         34         0         0         34           Dallas Daniels         2         1         9         4         0         9           Punting         No.         Yds         Avg         Long         No.         Yds         Avg         Long           Adam Fellner         1         43         43.0         43         0         0         Punting         No.         Yards         TD         Long           Kick Returns         No.         Yards         TD         Long         Kick Returns         No.         Yards         TD         Long           Michael Lawson         1-2         3         0.0         0.0         Returns         No.         Yards         TD         Long           Michael Lawson         1-2         3         0.0         0.0         Returns         No.         Yards         TD         Long           Greg Benton Jr.         2-0         2         0.0         0.0         0.0         Brett Anderson         2-0         2         0.0         0.0           Qur Hut 12:33         BSU - #33 C.Steele 37 yd rush (#42 J.Chanove kick), 5-67, 01:32         0.0         0.0         0.0	Dennis Houston	5	5	56	2	7	1	22		Justin Hall	2	2	10	2	20	0	9	
Dallas Daniels         2         1         9         4         0         9           Punting         No.         Yds         Avg         Long         TB           Adam Fellner         1         43         43.0         43.0         0         0           Punt Returns         No.         Yards         TD         Long           Kick Returns         No.         Yards         TD         Long           Tackles         UA-A         Total         Sacks         TFL           Darius Joiner         1-2         3         0.0         0.0           Michael Lawson         1-2         3         0.0         0.0         Brett Anderson         2-0         2         0.0         0.0           Greg Benton Jr.         2-0         2         0.0         0.0         0.0         Christian Albright         1-1         2         0.0         0.0           Mt         12:33         BSU - #33 C.Steele 37 yd rush (#42 J.Chanove kick), 5-67, 01:32         567, 01:32         578         578	Ludovick Choquette	2	2	18	1.	4	0	9										
Punting         No.         Yds         Avg         Long         TB           Adam Fellner         1         43         43.0         43         0         0         0         0         0         0         0         0         0         0         0         0         0         0         0         0         0         0         0         0         0         0         0         0         0         0         0         0         0         0         0         0         0         0         0         0         0         0         0         0         0         0         0         0         0         0         0         0         0         0         0         0         0         0         0         0         0         0         0         0         0         0         0         0         0         0         0         0         0         0         0         0         0         0         0         0         0         0         0         0         0         0         0         0         0         0         0         0         0         0         0         0         0	Daniel Bender	2	1	34	C	)	0	34										
Adam Fellner       1       43       43.0       43       0       0         Punt Returns       No.       Yards       TD       Long       Punt Returns       No.       Yards       TD       Long         Kick Returns       No.       Yards       TD       Long       Kick Returns       No.       Yards       TD       Long         Tackles       UA-A       Total       Sacks       TFL       No.       Yards       TD       Long         Michael Lawson       1-2       3       0.0       0.0       Brett Anderson       2-0       2       0.0       0.0         Greg Benton Jr.       2-0       2       0.0       0.0       Christian Albright       1-1       2       0.0       0.0         Qtr Time       Scoring Play       V         4th       12:33       BSU - #33 C.Steele 37 yd rush (#42 J.Chanove kick), 5-67, 01:32       0       0	Dallas Daniels	2	1	9	4	Ļ	0	9										
Punt Returns         No.         Yards         TD         Long           Kick Returns         No.         Yards         TD         Long           Kick Returns         No.         Yards         TD         Long           Tackles         UA-A         Total         Sacks         TFL           Darius Joiner         1-2         3         0.0         0.0           Michael Lawson         1-2         3         0.0         0.0           Akil Francisco         0-2         2         0.0         0.0           Greg Benton Jr.         2-0         2         0.0         0.0           Qtr< Time         Scoring Play         Varus (#42 J.Chanove kick), 5-67, 01:32         Punt Returns         No.         Yards         TD         Long           Visit         Total         Sacks         TFL         No.         Yards         0.0         Sacks         TFL           Darius Joiner         1-2         3         0.0         0.0         Brett Anderson         2-0         2         0.0         0.0           Kitck Returns         No.         Yards         TD         Long         Mo.         Yards         TD         Long           Michael Lawson <td>Punting</td> <td>No.</td> <td>Yds</td> <td>Avg</td> <td>Lor</td> <td>ng</td> <td>In20</td> <td>тв</td> <td></td> <td>Punting</td> <td>No.</td> <td>Yds</td> <td>Avg</td> <td>Lo</td> <td>ng</td> <td>In20</td> <td>T</td>	Punting	No.	Yds	Avg	Lor	ng	In20	тв		Punting	No.	Yds	Avg	Lo	ng	In20	T	
Kick ReturnsNo.YardsTDLongTacklesUA-ATotalSacksTFLDarius Joiner1-230.00.0Michael Lawson1-230.00.0Akil Francisco0-220.00.0Greg Benton Jr.2-020.00.0Qtr Time Scoring PlayV4th 12:33BSU - #33 C.Steele 37 yd rush (#42 J.Chanove kick), 5-67, 01:32	Adam Fellner	1	43	43.0	43	}	0	0							-			
Tackles         UA-A         Total         Sacks         TFL           Darius Joiner         1-2         3         0.0         0.0         Jaylin Thomas         0-3         3         0.0         0.0           Michael Lawson         1-2         3         0.0         0.0         Brett Anderson         2-0         2         0.0         0.0           Akil Francisco         0-2         2         0.0         0.0         Christian Albright         1-1         2         0.0         0.0           Greg Benton Jr.         2-0         2         0.0         0.0         Clayton Coll         1-1         2         0.0         0.0           Qtr         Time         Scoring Play         V         V         V         V         V	unt Returns No.		Yards	TD		Long			Punt Returns No		Yards		TD		Long			
Darius Joiner         1-2         3         0.0         0.0         Jaylin Thomas         0-3         3         0.0         0.0           Michael Lawson         1-2         3         0.0         0.0         Brett Anderson         2-0         2         0.0         0.0           Akil Francisco         0-2         2         0.0         0.0         Christian Albright         1-1         2         0.0         0.0           Greg Benton Jr.         2-0         2         0.0         0.0         Clayton Coll         1-1         2         0.0         0.0           Qtr         Time         Scoring Play         V           4th         12:33         BSU - #33 C.Steele 37 yd rush (#42 J.Chanove kick), 5-67, 01:32         O	Kick Returns	eturns No.		Yards	TD					Kick Returns	No.		Yards TD		TD			
Michael Lawson       1-2       3       0.0       0.0       Brett Anderson       2-0       2       0.0       0.0         Akil Francisco       0-2       2       0.0       0.0       Christian Albright       1-1       2       0.0       0.0         Greg Benton Jr.       2-0       2       0.0       0.0       Clayton Coll       1-1       2       0.0       0.0         Qtr       Time       Scoring Play       V       V       V         4th       12:33       BSU - #33 C.Steele 37 yd rush (#42 J.Chanove kick), 5-67, 01:32       V       V	Tackles	UA-A		Total	al Sack		s TFL			Tackles	UA-	4	Total	Sack		ks TFL		
Akil Francisco       0-2       2       0.0       0.0       Christian Albright       1-1       2       0.0       0.0         Greg Benton Jr.       2-0       2       0.0       0.0       Clayton Coll       1-1       2       0.0       0.0         Qtr       Time       Scoring Play       V         4th       12:33       BSU - #33 C.Steele 37 yd rush (#42 J.Chanove kick), 5-67, 01:32       5-67, 01:32       5-67, 01:32       5-67, 01:32       5-67, 01:32       5-67, 01:32       5-67, 01:32       5-67, 01:32       5-67, 01:32       5-67, 01:32       5-67, 01:32       5-67, 01:32       5-67, 01:32       5-67, 01:32       5-67, 01:32       5-67, 01:32       5-67, 01:32       5-67, 01:32       5-67, 01:32       5-67, 01:32       5-67, 01:32       5-67, 01:32       5-67, 01:32       5-67, 01:32       5-67, 01:32       5-67, 01:32       5-67, 01:32       5-67, 01:32       5-67, 01:32       5-67, 01:32       5-67, 01:32       5-67, 01:32       5-67, 01:32       5-67, 01:32       5-67, 01:32       5-67, 01:32       5-67, 01:32       5-67, 01:32       5-67, 01:32       5-67, 01:32       5-67, 01:32       5-67, 01:32       5-67, 01:32       5-67, 01:32       5-67, 01:32       5-67, 01:32       5-67, 01:32       5-67, 01:32       5-67, 01:32       5-67, 01:32       5	Darius Joiner	1-2		3	0.0		0.0			Jaylin Thomas	0-3		3		0.0		0.0	
Akil Francisco       0-2       2       0.0       0.0       Christian Albright       1-1       2       0.0       0.0         Greg Benton Jr.       2-0       2       0.0       0.0       Clayton Coll       1-1       2       0.0       0.0         Qtr       Time       Scoring Play       V         4th       12:33       BSU - #33 C.Steele 37 yd rush (#42 J.Chanove kick), 5-67, 01:32       5-67, 01:32       5-67, 01:32       5-67, 01:32       5-67, 01:32       5-67, 01:32       5-67, 01:32       5-67, 01:32       5-67, 01:32       5-67, 01:32       5-67, 01:32       5-67, 01:32       5-67, 01:32       5-67, 01:32       5-67, 01:32       5-67, 01:32       5-67, 01:32       5-67, 01:32       5-67, 01:32       5-67, 01:32       5-67, 01:32       5-67, 01:32       5-67, 01:32       5-67, 01:32       5-67, 01:32       5-67, 01:32       5-67, 01:32       5-67, 01:32       5-67, 01:32       5-67, 01:32       5-67, 01:32       5-67, 01:32       5-67, 01:32       5-67, 01:32       5-67, 01:32       5-67, 01:32       5-67, 01:32       5-67, 01:32       5-67, 01:32       5-67, 01:32       5-67, 01:32       5-67, 01:32       5-67, 01:32       5-67, 01:32       5-67, 01:32       5-67, 01:32       5-67, 01:32       5-67, 01:32       5-67, 01:32       5-67, 01:32       5	Michael Lawson	1-2		3	0.0			0.0		Brett Anderson	2-0		2		0.0		0.0	
Greg Benton Jr.         2-0         2         0.0         0.0         Clayton Coll         1-1         2         0.0         0.0           Qtr         Time         Scoring Play         V         V         V         V         V           4th         12:33         BSU - #33 C.Steele 37 yd rush (#42 J.Chanove kick), 5-67, 01:32         V         0	Akil Francisco																0.0	
Qtr         Time         Scoring Play         V-           4th         12:33         BSU - #33 C.Steele 37 yd rush (#42 J.Chanove kick), 5-67, 01:32         0-									-							0.0		
4th         12:33         BSU - #33 C.Steele 37 yd rush (#42 J.Chanove kick), 5-67, 01:32         0-	-									,					-			
			37 vo	rush (#4	2.1 Ch	nove	kick)	5-67 01.	32									
							,,	0.07, 01.									0-1	

4th 01:19 WIU - #10 D.Houston 3 yd pass from #8 C.Sampson (#45 M.Laramie kick), 7-75, 01:31

