

## SCORE BY QUARTERS

Team	1st	2nd	3rd	4th	Total
Texas St.	0	7	0	0	7
Baylor	7	14	7	14	42

### SCORING SUMMARY

Qtr	Time	Scoring Play	V-H
1st	08:35	BU - #29 R.Reese 14 yd rush (#95 J.Mayers kick), 13-75, 06:25	0-7
2nd	11:45	BU - #0 C.Williams 30 yd rush (#95 J.Mayers kick), 9-69, 03:40	0-14
2nd	01:59	TXST - #2 A.Hawkins 12 yd pass from #3 L.Hatcher (#6 S.Keller kick), 5-54, 01:42	7-14
2nd	00:26	BU - #12 B.Shapen 35 yd rush (#95 J.Mayers kick), 9-96, 01:33	7-21
3rd	04:42	BU - #6 G.Holmes 28 yd pass from #12 B.Shapen (#95 J.Mayers kick), 6-51, 02:24	7-28
4th	14:19	BU - #29 R.Reese 52 yd rush (#95 J.Mayers kick), 2-69, 00:41	7-35
4th	12:19	BU - #29 R.Reese 5 yd rush (#95 J.Mayers kick), 2-50, 00:27	7-42

## TIME DETAILS

Kickoff time: 11:03 AM End of Game: 02:15 PM Total elapsed: 03:11

## OFFICIALS

Referee: Steve Baron Umpire: Sheldon Davis Linesman: Cat Conti Line judge: Jay Bilbo Back judge: Donnie Aultman Field judge: Scott Gaines Side judge: Rick Ockey Center judge: Marvel July Replay Official: Brad Van Vark

## WEATHER

Weather: Sunny 85 F Wind: South 12 mph





## FULL GAME

## TEXAS ST.

RUSHING		No.	Gain	Loss	Net	TD	Lg	Avg
Calvin Hill		12	43	2	41	0	8	3.4
Josh Berry		8	36	0	36	0	14	4.5
Jahmyl Jeter		4	16	0	16	0	7	4.0
Lincoln Pare		5	15	5	10	0	13	2.0
TEAM		1	0	2	-2	0	0	-2.0
Ashtyn Hawkins		1	0	4	-4	0	0	-4.0
Layne Hatcher		3	3	18	-15	0	3	-5.0
То	otals:	34	113	31	82	0	14	2.4
PASSING		С	-A-I	Yds	TD	Lon	g	Sack
Layne Hatcher		24	-36-0	186	1	29	)	2
T	otals:	24	-36-0	186	1	29		2

RECEIVING	TAR	No.	Yards	YAC	TD	Long
Ashtyn Hawkins	16	13	114	67	1	29
Julian Ortega-Jones	5	4	34	32	0	18
Calvin Hill	4	3	21	32	0	16
Demarcus Gregory	1	1	13	9	0	13
Marcell Barbee	4	1	6	10	0	6
Tyler Huff	1	1	0	2	0	0
Javen Banks	3	1	-2	-2	0	0
Charles Brown	1	0	0	0	0	0
Dennis Robinson	1	0	0	0	0	0
Totals:	36	24	186	150	1	29

PUNTING			No.	Yds	Avg	Lo	ng	In20	ТВ
Seamus O'Kelly			5	196	39.2	4	5	0	0
	Tot	als:	5	196	39.2	4	5	0	0
RETURNS		Pun	t K		<b>Cicko</b>		Intercept		
	No	Yds	s Lg	No	Yds	Lg	No	y Yd	s Lg
Ashtyn Hawkins	1	-3	0	0	0	0	0	0	0
Donnovan Moorer	0	0	0	2	33	18	0	0	0
Sione Tupou	0	0	0	0	0	0	1	6	6
Totals:	1	-3	0	2	33	18	1	6	6
FIELD GOALS		-	Qtr	Tin	ne	Dist	-	Res	ult
Seth Keller			3rd	00:	00	46	E	BLOC	KED
KICKOFFS			No.	Ya	rds	Avg		тв	OB
Mason Shipley			2	12	29	64.5	5	1	0
ALL-PURPOSE			Rush	Rc	v K	R P	R	IR	Total
Ashtyn Hawkins			-4	114	4 0	-:	3	0	107
Calvin Hill			41	21	0	C	)	0	62
Josh Berry			36	0	0	C	)	0	36
Julian Ortega-Jones			0	34	0	C	)	0	34

FUMBLES

Texas St. - Javen Banks 1-1

Baylor - Craig Williams 1-1, Josh Fleeks 1-1

## BAYLOR

RUSHING			No.	G	ain	Los	s I	Net	TD	) Lę	J	Avg
Richard Reese			19	1	57	1	-	156	3	52	2	8.2
Craig Williams			8	Ę	59	3		56	1	30	)	7.0
Blake Shapen			3	4	12	0		42	1	3	5	14.0
Josh Fleeks			3	2	27	0		27	0	1:	3	9.0
Qualan Jones			1		5	0		5	0	5		5.0
Kyron Drones			2		5	0		5	0	4		2.5
Hal Presley			1		2	0		2	0	2		2.0
	Tota	s:	37	2	97	4	2	293	5	52	2	7.9
PASSING				C-A	-1	Yds	s	TD	Lo	ong	S	ack
Blake Shapen			1	5-26	6-1	184	1	1		45		0
Kyron Drones				2-2-	0	24		0		14		0
	Tot	als	: 1	7-28	3-1	208	3	1		45		0
RECEIVING			T	AR	No.	Ya	rds	; Y/	AC	TD	L	.ong
Gavin Holmes				3	3	4	16	1	5	1		28
Seth Jones				5	2	2	28	1	3	0		18
Javon Gipson				3	2	2	22	(	C	0		13
Kelsey Johnson				2	2		9	:	3	0		6
Craig Williams				2	2		5	!	5	0		6
Josh Fleeks				1	1	4	15	3	2	0		45
Richard Reese				2	1	-	17	1	8	0		17
Josh Cameron				1	1	-	14		1	0		14
Gavin Yates				1	1	-	10		7	0		10
Drake Dabney				2	1		6	4	4	0		6
Hal Presley				6	1		6	(	)	0		6
	Tot	als	: 2	28	17	2	80	9	8	1		45
PUNTING			N	о.	Yds	S A	vg	Lo	ng	In2	0	тв
Issac Power				3	129	43	3.0	4	8	0		1
	Tot	als	:  :	3	129	43	3.0	4	8	0		1
RETURNS		Pu	nt			Kic	coff			Inter	ce	pt
	No	Yc	ls	Lg	No	Yc	ls	Lg	No	o Ye	sb	Lg
Jordan Nabors	1	2	4	24	0	C	)	0	0	(	)	0
Craig Williams	0	C	)	0	1	3	;	3	0	(	)	0
Totals:	1	2	4	24	1	3	;	3	0	0	)	0
FIELD GOALS				Qtr	-	Time		Di	et	B	20	ult
TILLD GOALD				œu			•	01.	31		03	un
KICKOFFS			N	lo.	Y	ards		Avg	I	тв		ОВ
Noah Rauschenberg				7		452	Т	64.6	3	5		0
ALL-PURPOSE			R	ush	R	cv	KR	Ρ	R	IR	Т	otal
Richard Reese			1	156	1	7	0	0	)	0		173
Josh Fleeks				27	4	5	0	0	)	0		72
Craig Williams				56		5	3	0	)	0		64
Gavin Holmes				0	4	6	0	0	)	0		46





FULL GAME	TXST	BU
FIRST DOWNS	17	23
Rushing	7	13
Passing	8	8
Penalty	2	2
NET YARDS RUSHING	82	293
Rushing Attempts	34	37
Average Per Rush	2.4	7.9
Rushing Touchdowns	0	5
Yards Gained Rushing	113	297
Yards Lost Rushing	31	4
NET YARDS PASSING	186	208
Completions-Attempts-Int	24-36-0	17-28-1
Average Per Attempt	5.2	7.4
Average Per Completion	7.8	12.2
Passing Touchdowns	1	1
TOTAL OFFENSE YARDS	268	501
Total offense plays	70	65
Average Gain Per Play	3.8	7.7
Fumbles: Number-Lost	1-1	2-2
Penalties: Number-Yards	3-25	5-55
PUNTS-YARDS	5-196	3-129
Average Yards Per Punt	39.2	43.0
Net Yards Per Punt	34.4	37.3
Inside 20	0	0
50+ Yards	0	0
Touchbacks	0	1
Fair catch	2	0
KICKOFF-YARDS	2-129	7-452
Average Yards Per Kickoff	64.5	64.6
Net Yards Per Kickoff	50.5	42
Touchbacks	1	5
Fair Catch Yards	0	0
Punt returns: Number-Yards-TD	13-0	1-24-0
Average Per Return	-3.0	24.0
Kickoff returns: Number-Yds-TD	2-33-0	1-3-0
Average Per Return	16.5	3.0
Interceptions: Number-Yds-TD	1-6-0	0-0-0
Fumble Returns: Number-Yds-TD	0-0-0	0-0-0
Miscellaneous Yards	-2	0
Possession Time	31:32	28:28
1st Quarter	06:37	08:23
2nd Quarter	08:17	06:43
3rd Quarter	08:28	06:32
4th Quarter	08:10	06:50
Third-Down Conversions	4-14	4-11
Fourth-Down Conversions Red-Zone Scores-Chances	1-4	3-4
	1-2	2-2
Touchdowns	1-2	2-2
Field goals	0-2	0-2
Sacks By: Number-Yards	0-0	2-18
PAT Kicks	1-1	6-6
2Pts Conversions	0-0	0-0
Field Goals	0-1	0-0
Points off Turnover	0	0





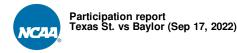
# FULL GAME TEXAS ST.

#	Name		Solo	Ast	Total	Sacks-Yds	TFL-Yds	FF	FR-Yds	Int-Yds	BrUp	Blks	QBH
3	Kordell Rodgers		7	0	7	0.0-0	0.0-0	0	0-0	0-0	0	0	0
54	Levi Bell		5	2	7	0.0-0	1.0-1	0	0-0	0-0	0	0	0
5	DeJordan Mask		4	1	5	0.0-0	0.0-0	0	0-0	0-0	0	0	0
55	Sione Tupou		4	1	5	0.0-0	0.0-0	0	0-0	1-6	1	0	0
8	Jordan Revels		3	1	4	0.0-0	0.0-0	0	0-0	0-0	0	0	0
4	Alonzo Edwards, Jr.		3	1	4	0.0-0	0.0-0	1	0-0	0-0	0	0	0
33	Ben Bell		3	0	3	0.0-0	1.0-1	1	0-0	0-0	0	0	0
91	Nelson Mbanasor		2	1	3	0.0-0	0.0-0	0	0-0	0-0	1	0	0
27	London Harris		0	3	3	0.0-0	0.0-0	0	0-0	0-0	0	0	1
96	Davon Sears Jr.		1	1	2	0.0-0	1.0-3	0	0-0	0-0	1	0	0
95	Nico Ezidore		0	2	2	0.0-0	0.0-0	0	0-0	0-0	0	0	0
0	Jarron Morris		1	0	1	0.0-0	0.0-0	0	0-0	0-0	0	0	0
1	Rodrick Hockley		1	0	1	0.0-0	0.0-0	0	0-0	0-0	0	0	0
17	Julian Ortega-Jones		1	0	1	0.0-0	0.0-0	0	0-0	0-0	0	0	0
9	DeMarrquese Hayes		0	1	1	0.0-0	0.0-0	0	0-0	0-0	0	0	0
10	Issiah Nixon		0	1	1	0.0-0	0.0-0	0	0-0	0-0	0	0	0
37	Brian Holloway		0	1	1	0.0-0	0.0-0	0	0-0	0-0	0	0	0
2	Kevin Anderson		0	0	0	0.0-0	0.0-0	0	1-0	0-0	0	0	1
23	Peyton Tuggle		0	0	0	0.0-0	0.0-0	0	1-0	0-0	0	0	0
	1	otals	35	16	51	0.0-0	3.0-5	2	2-0	1-6	3	0	2

## BAYLOR

#	Name		Solo	Ast	Total	Sacks-Yds	TFL-Yds	FF	FR-Yds	Int-Yds	BrUp	Blks	QBH
13	Al Walcott		4	5	9	0.0-0	2.0-5	1	0-0	0-0	0	0	0
19	AJ McCarty		5	2	7	0.0-0	0.0-0	0	0-0	0-0	0	0	0
14	Devin Neal		4	1	5	0.0-0	0.0-0	0	0-0	0-0	0	0	0
41	Brooks Miller		3	2	5	1.0-9	1.5-9	0	0-0	0-0	0	0	0
9	TJ Franklin		2	3	5	0.5-4	0.5-4	0	0-0	0-0	0	0	0
2	Matt Jones		1	4	5	0.5-5	1.0-7	0	0-0	0-0	0	0	0
33	Will Williams		3	0	3	0.0-0	0.0-0	0	0-0	0-0	1	0	0
91	Jaxon Player		2	1	3	0.0-0	1.0-2	0	0-0	0-0	0	0	0
46	Tony Anyanwu		2	1	3	0.0-0	1.0-1	0	0-0	0-0	0	0	0
35	Jackie Marshall		2	0	2	0.0-0	0.0-0	0	0-0	0-0	0	0	0
55	Garmon Randolph		2	0	2	0.0-0	0.0-0	0	0-0	0-0	0	0	1
93	Victor Obi		2	0	2	0.0-0	0.0-0	0	0-0	0-0	0	0	1
97	Cooper Lanz		2	0	2	0.0-0	0.0-0	0	0-0	0-0	0	0	0
20	Devin Lemear		1	1	2	0.0-0	0.0-0	0	0-0	0-0	0	0	0
28	Devyn Bobby		1	1	2	0.0-0	0.0-0	0	0-0	0-0	0	0	0
16	Mike Harris		0	2	2	0.0-0	0.0-0	0	1-0	0-0	0	0	0
31	Griffin Speaks		0	2	2	0.0-0	0.0-0	0	0-0	0-0	0	0	0
36	Tyrone Brown		0	2	2	0.0-0	0.0-0	0	0-0	0-0	0	0	0
54	Brayden Utley		1	0	1	0.0-0	0.0-0	0	0-0	0-0	0	0	1
11	Lorando Johnson		1	0	1	0.0-0	0.0-0	0	0-0	0-0	0	0	0
7	Bryson Jackson		1	0	1	0.0-0	1.0-3	0	0-0	0-0	0	0	1
27	Tevin Williams III		1	0	1	0.0-0	0.0-0	0	0-0	0-0	0	0	0
95	Gabe Hall		0	1	1	0.0-0	0.0-0	0	0-0	0-0	0	0	0
26	Garrison Grimes		0	1	1	0.0-0	0.0-0	0	0-0	0-0	0	0	0
5	Dillon Doyle		0	1	1	0.0-0	0.0-0	0	0-0	0-0	0	0	0
62	Siaki Ika		0	0	0	0.0-0	0.0-0	0	0-0	0-0	2	0	0
12	Alfonzo Allen		0	0	0	0.0-0	0.0-0	0	0-0	0-0	1	0	0
98	Chidi Ogbonnaya		0	0	0	0.0-0	0.0-0	0	0-0	0-0	0	1	0
		Totals	40	30	70	2.0-18	8.0-31	1	1-0	0-0	4	1	4





## TEXAS ST.

Pos	##	OFFENSE	Pos	##	OFFENSE
WR	1	Banks, Javen	QB	12	Shapen, Blake
RB	11	Hill, Calvin	WR	16	Presley, Hal
WR	13	Brown, Charles	RB	28	Jones, Qualan
WR	2	Hawkins, Ashtyn	OL	58	Byers, Gavin
QB	3	Hatcher, Layne	WR	6	Holmes, Gavin
OL	60	Hergel, Kyle	OL	63	Miller, Grant
OL	66	Baker, Russell	OL	65	Mazzccua, Micah
OL	72	Costilla, Alex	OL	66	Gall, Jacob
OL	73	Cooper, Dalton	OL	76	Galvin, Connor
OL	74	West, Richard	WR	88	Jones, Seth
TE	83	Hilts, Micah	TE	89	Dabney, Drake
Pos	##	DEFENSE	Pos	##	DEFENSE
СВ	0	Morris, Jarron	CB	11	Johnson, Lorando
CB S	0 2	Morris, Jarron Anderson, Kevin	CB S		Johnson, Lorando Walcott, Al
		•		11	•
S	2	Anderson, Kevin	S	11 13	Walcott, Al
S LB	2 27	Anderson, Kevin Harris, London	S S	11 13 14	Walcott, Al Neal, Devin
S LB CB	2 27 3	Anderson, Kevin Harris, London Rodgers, Kordell	S LB	11 13 14 2	Walcott, Al Neal, Devin Jones, Matt
S LB CB CB	2 27 3 4	Anderson, Kevin Harris, London Rodgers, Kordell Edwards, Jr., Alonzo	S S LB S	11 13 14 2 20	Walcott, Al Neal, Devin Jones, Matt Lemear, Devin
S LB CB CB S	2 27 3 4 5	Anderson, Kevin Harris, London Rodgers, Kordell Edwards, Jr., Alonzo Mask, DeJordan	S S LB S CB	11 13 14 2 20 3	Walcott, Al Neal, Devin Jones, Matt Lemear, Devin Milton, Mark
S LB CB CB S DL	2 27 3 4 5 54	Anderson, Kevin Harris, London Rodgers, Kordell Edwards, Jr., Alonzo Mask, DeJordan Bell, Levi	S S LB S CB LB	11 13 14 2 20 3 36	Walcott, Al Neal, Devin Jones, Matt Lemear, Devin Milton, Mark Brown, Tyrone
S LB CB CB S DL LB	2 27 3 4 5 54 55	Anderson, Kevin Harris, London Rodgers, Kordell Edwards, Jr., Alonzo Mask, DeJordan Bell, Levi Tupou, Sione	S S LB S CB LB LB	11 13 14 2 20 3 36 55	Walcott, AI Neal, Devin Jones, Matt Lemear, Devin Milton, Mark Brown, Tyrone Randolph, Garmon

BAYLOR

#### Texas St.

1-Hockley, Rodrick, 10-Nixon, Issiah, 14-Haynes, Kenny, 16-Ware, Javen, 17-Ortega-Jones, Julian, 18-Barbee, Marcell, 19-Williams, CJ, 19-Robinson, Dennis, 20-Berry, Josh, 22-Pare, Lincoln, 23-Tuggle, Peyton, 24-Martinez, Devin, 28-Jeter, Jahmyl, 29-Johnson, Drake, 30-Emmanuel, Josh, 33-Bell, Ben, 36-Shipley, Mason, 37-Holloway, Brian, 41-Huff, Tyler, 45-Olivia, Kaydon, 46-Harris, Durham, 5-Gregory, Demarcus, 6-Moorer, Donnovan, 6-Keller, Seth, 76-Cooks, Kylar, 78-Hover, Ian, 79-Smith, Jaydan, 80-Speights, Chandler, 87-Lanam, Jackson, 9-Jackson, Drue, 9-Hayes, DeMarrquese, 96-Sears Jr., Davon, 97-Ratcliff, Dominique, 99-O'Kelly, Seamus

### Baylor

0-Williams, Craig, 1-Power, Issac, 12-Allen, Alfonzo, 14-Winfield, Armani, 15-Drones, Kyron, 16-Harris, Mike, 18-Nabors, Jordan, 19-McCarty, AJ, 19-Gipson, Javon, 21-Fleeks, Josh, 22-Bush, Reggie, 24-Gordon Jr., Corey, 25-Hanspard Jr., Byron, 26-Grimes, Garrison, 27-Williams III, Tevin, 28-Bobby, Devyn, 29-Reese, Richard, 29-Noel, Romario, 31-Speaks, Griffin, 33-Williams, Will, 34-Cameron, Josh, 35-Marshall, Jackie, 41-Miller, Brooks, 43-Yates, Gavin, 44-White, Josh, 46-Anyanwu, Tony, 47-Parker, Caleb, 49-Garner, Will, 5-Doyle, Dillon, 51-Jordan, Kyler, 53-Hamilton, Ben, 54-Utley, Brayden, 7-Jackson, Bryson, 72-Jeffery, Mose, 77-Williams, Tate, 84-Ellis, Jaylen, 87-Johnson, Kelsey, 91-Player, Jaxon, 93-Obi, Victor, 95-Mayers, John, 97-Lanz, Cooper, 98-Ogbonnaya, Chidi, 99-Rauschenberg, Noah





## TEXAS ST.

			Drive Started			Drive End	ed	Cons	umed
Team	Qtr	Spot	Time	Obtained	Spot	Time	How lost	PI - Yds	TOP
TXST	1st	TXST15	08:35	Kickoff	TXST24	06:42	Punt	3 - 9	01:53
TXST		TXST24	05:09	Punt	BU31	00:25	Downs	10 - 45	04:44
TXST	2nd	TXST25	11:45	Kickoff	BU04	05:36	Downs	14 - 71	06:09
TXST		TXST46	03:41	Punt	BU00	01:59	<b>*TOUCHDOWN</b>	5 - 54	01:42
TXST		TXST25	00:26	Kickoff	TXST23	00:00	End of half	12	00:26
TXST	3rd	TXST25	15:00	Kickoff	BU37	12:57	Fumble	6 - 38	02:03
TXST		TXST30	08:57	Interception	BU49	07:06	Downs	6 - 21	01:51
TXST		TXST21	04:42	Kickoff	TXST18	03:15	Punt	33	01:27
TXST		BU45	03:07	Fumble	BU29	00:00	Missed FG	8 - 16	03:07
TXST	4th	TXST25	14:19	Kickoff	TXST18	12:46	Punt	37	01:33
TXST		TXST25	12:19	Kickoff	TXST40	10:27	Punt	4 - 15	01:52
TXST		TXST20	06:29	Punt	TXST29	04:15	Punt	3 - 9	02:14
TXST		TXST31	02:31	Fumble	BU42	00:00	End of half	5 - 27	02:31
Texas St.			Q1	Q2	Q3	Q4	H1	H2	Total
Time of po	ossession		06:37	08:17	08:28	08:10	14:54	16:38	31:32
3rd down d	conversions	3	1-3	2-3	1-5	0-3	3-6	1-8	4-14
Average fi	eld positior	ı	TXST20	TXST32	TXST33	TXST25	TXST27	TXST29	TXST28
4th down o	conversions	6	0-1	0-1	1-2	0-0	0-2	1-2	1-4

## BAYLOR

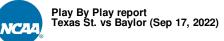
			Drive S	tarted			Drive End	led	Consu	med
Team	Qtr	Spot	Time	Obtained		Spot	Time	How lost	PI - Yds	TOP
BU	1st	BU25	15:00	Kickoff		TXST00	08:35	*TOUCHDOWN	13 - 75	06:25
BU		BU32	06:42	Punt		BU38	05:09	Punt	3 - 6	01:33
BU		BU31	00:25	Downs		TXST00	11:45	*TOUCHDOWN	9 - 69	03:40
BU	2nd	BU04	05:36	Downs		BU03	03:41	Punt	31	01:55
BU		BU04	01:59	Kickoff		TXST00	00:26	*TOUCHDOWN	9 - 96	01:33
BU	3rd	BU37	12:57	Fumble		TXST36	08:57	Interception	8 - 27	04:00
BU		BU49	07:06	Downs		TXST00	04:42	*TOUCHDOWN	6 - 51	02:24
BU		BU37	03:15	Punt		BU45	03:07	Fumble	1 - 8	00:08
BU	4th	BU31	15:00	FieldGoalMis	sed	TXST00	14:19	*TOUCHDOWN	2 - 69	00:41
BU		TXST50	12:46	Punt		TXST00	12:19	*TOUCHDOWN	2 - 50	00:27
BU		BU28	10:27	Punt		TXST43	06:29	Punt	6 - 29	03:58
BU		TXST48	04:15	Punt		TXST31	02:31	Fumble	3 - 17	01:44
Baylor				Q1	Q2	Q3	Q4	H1	H2	Total
Time of p	ossession			08:23	06:43	06:32	06:50	15:06	13:22	28:28
3rd down	conversior	IS		1-4	0-2	3-4	0-1	1-6	3-5	4-11
Average f	ield positio	n		BU29	BU04	BU41	BU40	BU19	BU41	BU32
4th down conversions		2-2	1-1	0-1	0-0	3-3	0-1	3-4		





			Drive S	Started		Drive E	nded	Consumed				
Team	Qtr	Spot	Time	Obtained	Spot	Time	How lost	PI - Yds	TOP			
BU	1st	BU25	15:00	Kickoff	TXST00	08:35	*TOUCHDOWN	13 - 75	06:25			
TXST		TXST15	08:35	Kickoff	TXST24	06:42	Punt	3 - 9	01:53			
BU		BU32	06:42	Punt	BU38	05:09	Punt	3 - 6	01:33			
TXST		TXST24	05:09	Punt	BU31	00:25	Downs	10 - 45	04:44			
BU		BU31	00:25	Downs	TXST00	11:45	<b>*TOUCHDOWN</b>	9 - 69	03:40			
TXST	2nd	TXST25	11:45	Kickoff	BU04	05:36	Downs	14 - 71	06:09			
BU		BU04	05:36	Downs	BU03	03:41	Punt	31	01:55			
TXST		TXST46	03:41	Punt	BU00	01:59	<b>*TOUCHDOWN</b>	5 - 54	01:42			
BU		BU04	01:59	Kickoff	TXST00	00:26	<b>*TOUCHDOWN</b>	9 - 96	01:33			
TXST		TXST25	00:26	Kickoff	TXST23	00:00	End of half	12	00:26			
TXST	3rd	TXST25	15:00	Kickoff	BU37	12:57	Fumble	6 - 38	02:03			
BU		BU37	12:57	Fumble	TXST36	08:57	Interception	8 - 27	04:00			
TXST		TXST30	08:57	Interception	BU49	07:06	Downs	6 - 21	01:51			
BU		BU49	07:06	Downs	TXST00	04:42	<b>*TOUCHDOWN</b>	6 - 51	02:24			
TXST		TXST21	04:42	Kickoff	TXST18	03:15	Punt	33	01:27			
BU		BU37	03:15	Punt	BU45	03:07	Fumble	1 - 8	80:00			
TXST		BU45	03:07	Fumble	BU29	00:00	Missed FG	8 - 16	03:07			
BU	4th	BU31	15:00	FieldGoalMissed	TXST00	14:19	<b>*TOUCHDOWN</b>	2 - 69	00:41			
TXST		TXST25	14:19	Kickoff	TXST18	12:46	Punt	37	01:33			
BU		TXST50	12:46	Punt	TXST00	12:19	<b>*TOUCHDOWN</b>	2 - 50	00:27			
TXST		TXST25	12:19	Kickoff	TXST40	10:27	Punt	4 - 15	01:52			
BU		BU28	10:27	Punt	TXST43	06:29	Punt	6 - 29	03:58			
TXST		TXST20	06:29	Punt	TXST29	04:15	Punt	3 - 9	02:14			
BU		TXST48	04:15	Punt	TXST31	02:31	Fumble	3 - 17	01:44			
TXST		TXST31	02:31	Fumble	BU42	00:00	End of half	5 - 27	02:31			





R1

X2

R3

P4

R5

R3

**1st Quarter** Texas St. wins toss and defers; BAY will receive; TXS will defend South end-zone. #36 M.Shipley kickoff 65 yards to the BU00, Touchback. Baylor drive starts at 15:00 No Huddle #12 B.Shapen pass complete short right to #89 D.Dabney for 6 yards to the BU31 (#3 K.Rodgers). 1-10 BU25 2-4 BU31 No Huddle-Shotgun #29 R.Reese rush right for 2 yards gain to the BU33 (#54 L.Bell). #29 R.Reese rush left for 5 yards gain to the BU38 (#5 D.Mask), 1ST DOWN. 3-2 BU33 1-10 BU38 No Huddle-Shotgun #12 B.Shapen pass incomplete short left to #89 D.Dabney broken up by #55 S.Tupou. 2-10 BU38 No Huddle-Shotgun #29 R.Reese rush left for 9 yards gain to the BU47 (#8 J.Revels). No Huddle #12 B.Shapen rush middle for 3 yards gain to the BU50 (#30 J.Emmanuel) PENALTY TXST Offside (#96 3-1 BU47 D.Sears Jr.) 5 yards from BU47 to TXST48, 1ST DOWN. NO PLAY. 1-10 TXST48 No Huddle-Shotgun #12 B.Shapen pass complete short left to #0 C.Williams for 6 yards to the TXST42 (#55 S.Tupou), out of bounds. No Huddle-Shotgun #0 C.Williams rush middle for 7 yards gain to the TXST35 (#0 J.Morris), 1ST DOWN. No Huddle #12 B.Shapen pass complete short left to #87 K.Johnson for 7 yards to the TXST28 (#33 B.Bell) PENALTY BU 2-4 TXST42 1-10 TXST35 Illegal Block in Back (#76 C.Galvin) 10 yards from TXST35 to TXST45. NO PLAY. 1-20 TXST45 No Huddle-Shotgun #12 B.Shapen pass incomplete short right to #16 H.Presley broken up by #96 D.Sears Jr.. 2-20 TXST45 No Huddle-Shotgun #12 B.Shapen pass incomplete short middle to #29 R.Reese broken up by #91 N.Mbanasor 3-20 TXST45 No Huddle-Shotgun #12 B.Shapen pass complete deep middle to #88 S.Jones for 18 yards to the TXST27, End Of Play. 4-2 TXST27 #12 B.Shapen pass complete short right to #43 G.Yates for 10 yards to the TXST17 (#3 K.Rodgers), 1ST DOWN. 1-10 TXST17 No Huddle-Shotgun #12 B.Shapen pass complete short right to #87 K.Johnson for 3 yards to the TXST14 (#3 K.Rodgers), out of bounds TXST14 No Huddle #29 R.Reese rush middle for 14 yards gain to the TXST00 TOUCHDOWN, clock 08:35, 1ST DOWN. 2-7 TXST03 #95 J.Mayers kick attempt good (H: #1 I.Power, LS: #26 G.Grimes) Texas St. 0, Baylor 7. 13 plays, 75 yards, 06:25 #99 N.Rauschenberg kickoff 65 yards to the TXST00 #6 D.Moorer return 15 yards to the TXST15 (#16 M.Harris; #31 G.Speaks) Texas St. drive starts at 08:35 1-10 TXST15 No Huddle-Shotgun #11 C.Hill rush middle for 2 yards gain to the TXST17 (#95 G.Hall; #2 M.Jones). 2-8 TXST17 No Huddle-Shotgun #3 L.Hatcher pass complete short right to #11 C.Hill for 4 yards to the TXST21 (#13 A.Walcott). 3-4 TXST21 No Huddle-Shotgun #3 L.Hatcher pass complete short left to #2 A.Hawkins for 3 yards to the TXST24 (#13 A.Walcott; #36 T.Brown) 4-1 TXST24 #99 S.O'Kelly punt 44 yards to the BU32 fair catch by #6 G.Holmes at BU32. 3 plays, 9 yards, 01:53 Baylor drive starts at 06:42 1-10 BU32 No Huddle-Shotgun #12 B.Shapen pass complete short right to #16 H.Presley for 6 yards to the BU38, End Of Play. 2-4 BU38 No Huddle-Shotgun #12 B.Shapen pass incomplete short right to #88 S.Jones. No Huddle #29 R.Reese rush right for 0 yards to the BU38 (#3 K.Rodgers), out of bounds. 3-4 BU38 4-4 **BU38** #1 I.Power punt 38 yards to the TXST24. 3 plays, 6 yards, 01:33

#### Texas St. drive starts at 05:09

1-10 TXST24 No Huddle-Shotgun #11 C.Hill rush left for 8 yards gain to the TXST32 (#14 D.Neal; #20 D.Lemear).

- 2-2 TXST32 No Huddle-Shotgun #11 C.Hill rush middle for 2 yards loss to the TXST30 (#91 J.Player).
- 3-4 TXST30 No Huddle-Shotgun #3 L.Hatcher pass complete short right to #2 A.Hawkins for 7 yards to the TXST37 (#19 A.McCarty), P1 1ST DOWN.
- 1-10 TXST37 No Huddle-Shotgun #3 L.Hatcher pass complete short left to #2 A.Hawkins for 1 yard loss to the TXST36 (#13 A.Walcott; X2 #41 B.Miller) PENALTY BU Face Mask (#13 A.Walcott) 15 yards from TXST36 to BU49, 1ST DOWN.
- 1-10 BU49 No Huddle-Shotgun #3 L.Hatcher pass complete short left to #17 J.Ortega-Jones for 8 yards to the BU41 (#19 A.McCarty), out of bounds.
- 2-2 BU41 No Huddle-Shotgun #22 L.Pare rush left for 2 yards gain to the BU39 (#35 J.Marshall), 1ST DOWN.
- 1-10 BU39 No Huddle-Shotgun #22 L.Pare rush left for 1 yard loss to the BU40, out of bounds at BU40.
- 2-11 BU40 No Huddle-Shotgun #2 A.Hawkins rush right for 4 yards loss to the BU44 (#13 A.Walcott; #2 M.Jones).
- 3-15 BU44 No Huddle-Shotgun #3 L.Hatcher pass complete deep right to #5 D.Gregory for 13 yards to the BU31 (#55 G.Randolph).
- 4-2 BU31 No Huddle-Shotgun #3 L.Hatcher pass incomplete short right to #2 A.Hawkins.
  - 10 plays, 45 yards, 04:44

## Baylor drive starts at 00:25

1-10 BU31 No Huddle #29 R.Reese rush middle for 1 yard loss to the BU30 (#54 L.Bell).

		Time		1st D	owns		Conve	ersions			
Summary	Score	Poss	R	Р	Х	Т	3rd	4td	Rushing	Passing	Penalties
Texas St.	0	06:37	1	1	1	3	1-3	0-1	6-5	6-7-0-34	1-5
Baylor	7	08:23	3	1	1	5	1-3	1-1	7-36	6-10-0-49	2-25



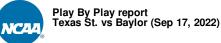


0-7

FIRST QUARTER Score FIRST DOWNS RUSHES-YARDS (NET) PASSING YDS (NET)	<b>TXST</b> 0 3 6-5				<b>BU</b> 7		
FIRST DOWNS RUSHES-YARDS (NET) PASSING YDS (NET)	3				-		
RUSHES-YARDS (NET) PASSING YDS (NET)							
PASSING YDS (NET)	6-5				5		
					7-36		
	34				49		
Passes Cmp-Att-Int	6-7-0				6-10-0	)	
TOTAL OFFENSE PLAYS-YARDS	13-39				17-85	5	
Fumble Returns-Yards	0-0				0-0		
Punt Returns-Yards	0-0				0-0		
Kickoff Returns-Yards	1-15				0-0		
Interception Returns-Yards	0-0				0-0		
Punts (Number-Avg)	1-44.0				1-38.0	)	
Fumbles-Lost	0-0				0-0		
Penalties-Yards	1-5				2-25		
Possession Time	06:37				08:23	}	
Third-Down Conversions	1 of 3				1 of 3	3	
Fourth-Down Conversions	0 of 1				1 of 1		
Red-Zone Scores-Chances	0-0				1-1		
TEXAS ST.		BAY	LOR				
Rushing No. Gain Loss Net TD Lg Avg Rushing	No.	Gain	Loss	Net	TD	Lg	Avg
Calvin Hill    3    10    2    8    0    8    2.7    Richard Reese	6	30	1	29	1	14	4.8
Lincoln Pare    2    2    1    1    0    2    0.5    Craig Williams	1	7	0	7	0	7	7.0
Ashtyn Hawkins 1 0 4 -4 0 0 -4.0							
Passing C-A-I Yds TD Long Sack Passing	C-A-	I	Yds	TD	Long	9	Sack
Layne Hatcher6-7-0340130Blake Shapen	6-10-	0	49	0	18		0
Receiving TAR No. Yards YAC TD Long Receiving	TAR	No.	Yards	S YA	AC	TD	Long
Ashtyn Hawkins 4 3 9 7 0 7 Seth Jones	2	1	18	3	3	0	18
Demarcus Gregory 1 1 13 9 0 13 Gavin Yates	1	1	10	7	7	0	10
Julian Ortega-Jones 1 1 8 7 0 8 Drake Dabney	2	1	6	4	4	0	6
Calvin Hill    1    1    4    10    0    4    Craig Williams	1	1	6	3	3	0	6
Punting No. Yds Avg Long In20 TB Punting	No.	Yds	Avg	Loi	ng	In20	тв
Seamus O'Kelly    1    44    44.0    44    0    0    Issac Power	1	38	38.0	38	8	0	0
Punt Returns No. Yards TD Long Punt Returns	No.		Yards		TD	L	ong
Kick Returns    No.    Yards    TD    Long    Kick Returns	No.		Yards		TD	L	ong
Donnovan Moorer 1 15 0 15							
	UA-A	4	Total	:	Sacks		TFL
Tackles    UA-A    Total    Sacks    TFL    Tackles			4		0.0		1.0
TacklesUA-ATotalSacksTFLTacklesKordell Rodgers4-040.00.0Al Walcott	1-3		-				
	1-3 2-0		2		0.0		0.0
Kordell Rodgers 4-0 4 0.0 0.0 Al Walcott	-				0.0 0.0		0.0 0.5
Kordell Rodgers4-040.00.0Al WalcottLevi Bell2-020.01.0AJ McCarty	2-0		2				

1st 08:35 BU - #29 R.Reese 14 yd rush (#95 J.Mayers kick), 13-75, 06:25





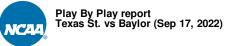
## 2nd Quarter

		2nd Quarter	
2-1	1 BU30	No Huddle-Shotgun #12 B.Shapen pass complete short right to #87 K.Johnson for 6 yards to the BU36 (#4 A.Edwards, Jr.), out of bounds.	
3-5		No Huddle-Shotgun #0 C.Williams rush left for 4 yards gain to the BU40 (#55 S.Tupou).	D.
4-1 1-1	BU40 0 BU44	#29 R.Reese rush right for 4 yards gain to the BU44 (#54 L.Bell; #95 N.Ezidore), 1ST DOWN. No Huddle #29 R.Reese rush left for 3 yards gain to the BU47 (#33 B.Bell).	R6
2-7	BU47	No Huddle #29 R.Reese rush left for 8 yards gain to the TXST45 (#54 L.Bell), 1ST DOWN.	R7
1-1 2-5		No Huddle-Shotgun #12 B.Shapen rush right for 5 yards gain to the TXST40, End Of Play. No Huddle #15 K.Drones pass complete short left to #88 S.Jones for 10 yards to the TXST30 (#3 K.Rodgers), 1ST DOWN.	P8
	0 TXST30	Shotgun #0 C.Williams rush left for 30 yards gain to the TXST00 TOUCHDOWN, clock 11:45, 1ST DOWN.	R9
	TXST03	#95 J.Mayers kick attempt good (H: #1 I.Power, LS: #26 G.Grimes).	
		Texas St. 0, Baylor 14. 9 plays, 69 yards, 03:40	
Те	kas St. driv	#99 N.Rauschenberg kickoff 65 yards to the TXST00, Touchback.	
1-1	0 TXST25	No Huddle-Shotgun #3 L.Hatcher pass incomplete short left to #18 M.Barbee QB hurried by #55 G.Randolph.	
		PENALTY TXST False Start (#17 J.Ortega-Jones) 5 yards from TXST25 to TXST20. NO PLAY. No Huddle-Shotgun #3 L.Hatcher pass complete deep middle to #2 A.Hawkins for 12 yards to the TXST32 (#93 V.Obi)	X4
		PENALTY BU Roughing The Passer (#9 T.Franklin) 15 yards from TXST32 to TXST47, 1ST DOWN.	
1-1 2-1	0 TXST47 0 TXST47	No Huddle-Shotgun #3 L.Hatcher pass incomplete short middle to #1 J.Banks. No Huddle-Shotgun #3 L.Hatcher pass complete deep left to #2 A.Hawkins for 17 yards to the BU36 (#14 D.Neal), 1ST	P5
1-1	0 BU36	DOWN. No Huddle-Shotgun #3 L.Hatcher pass complete short right to #11 C.Hill for 1 yard to the BU35 (#41 B.Miller).	
2-9		No Huddle-Shotgun #3 L.Hatcher pass complete short middle to #17 J.Ortega-Jones for 4 yards to the BU31 (#33 W.Williams).	
3-5	BU31	No Huddle-Shotgun #3 L.Hatcher pass complete short left to #2 A.Hawkins for 9 yards to the BU22, out of bounds at BU22, 1ST DOWN.	P6
	0 BU22	No Huddle-Shotgun #3 L.Hatcher pass complete short left to #17 J.Ortega-Jones for 4 yards to the BU18 (#54 B.Utley).	
2-6 3-2		No Huddle-Shotgun #11 C.Hill rush middle for 4 yards gain to the BU14 (#13 A.Walcott; #36 T.Brown). No Huddle-Shotgun #11 C.Hill rush right for 5 yards gain to the BU09 (#19 A.McCarty), 1ST DOWN.	R7
1-0		No Huddle-Shotgun #3 L.Hatcher pass complete short right to #41 T.Huff for 0 yards to the BU09 (#14 D.Neal).	117
	BU09	No Huddle-Shotgun #3 L.Hatcher pass complete short middle to #2 A.Hawkins for 3 yards to the BU06 (#55 G.Randolph).	
	à BU06 <i>T.Franklin i</i> i	No Huddle-Shotgun #28 J.Jeter rush middle for 2 yards gain to the BU04 (#9 T.Franklin; #2 M.Jones). njured on the play.	
		(05:49) Timeout.	
	BU04	No Huddle-Shotgun #3 L.Hatcher pass incomplete short right to #1 J.Banks broken up by #33 W.Williams. 14 plays, 71 yards, 06:09	
	ylor drive s 0 BU04	tarts at 05:36 #0 C.Williams rush left for 3 yards loss to the BU01 (#96 D.Sears Jr.).	
	3 BU01	#29 R.Reese rush middle for 2 yards gain to the BU03 (#8 J.Revels).	
3-1	1 BU03	No Huddle-Shotgun #12 B.Shapen pass incomplete short right to #88 S.Jones.	
4-1	1 BU03	#1 I.Power punt 48 yards to the TXST49 #2 A.Hawkins return for loss of 3 yards to the TXST46 (#16 M.Harris; #26 G.Grimes).	
_	o	3 plays, -1 yards, 01:55	
		e starts at 03:41 No Huddle-Shotgun #3 L.Hatcher pass complete deep right to #17 J.Ortega-Jones for 18 yards to the BU36 (#20	P8
	0 BU36	D.Lemear), out of bounds, 1ST DOWN. No Huddle-Shotgun #11 C.Hill rush left for 6 yards gain to the BU30 (#9 T.Franklin).	10
	BU30	No Huddle-Shotgun #3 L.Hatcher pass complete deep middle to #2 A.Hawkins for 11 yards to the BU19 (#33 W.Williams), 1ST DOWN.	P9
1-1	0 BU19	No Huddle-Shotgun #11 C.Hill rush right for 7 yards gain to the BU12 (#9 T.Franklin). (02:04) Timeout by BAY.	
2-3	BU12	No Huddle-Shotgun #3 L.Hatcher pass complete deep middle to #2 A.Hawkins for 12 yards to the BU00 TOUCHDOWN, clock 01:59, 1ST DOWN.	P10
<b>—</b>	BU03	#6 S.Keller kick attempt good (H: #99 S.O'Kelly, LS: #45 K.Olivia).	1
		Texas St. 7, Baylor 14. 5 plays, 54 yards, 01:42	
		#36 M.Shipley kickoff 64 yards to the BU01 #0 C.Williams return 3 yards to the BU04 (#9 D.Hayes; #10 I.Nixon).	
		tarts at 01:59	
1-1	0 BU04	No Huddle #29 R.Reese rush middle for 1 yard gain to the BU05 (#54 L.Bell; #96 D.Sears Jr.). (01:46) Timeout by TXS.	
2-9	BU05	No Huddle-Shotgun #12 B.Shapen pass complete deep middle to #6 G.Holmes for 13 yards to the BU18 (#8 J.Revels), 1ST DOWN.	P10
1-1	0 BU18	No Huddle-Shotgun #12 B.Shapen pass complete short right to #6 G.Holmes for 5 yards to the BU23, out of bounds at BU23.	
2-5		No Huddle-Shotgun #12 B.Shapen pass complete deep left to #19 J.Gipson for 13 yards to the BU36, out of bounds at BU36, 1ST DOWN.	P11
	0 BU36	No Huddle-Shotgun #28 Q.Jones rush middle for 5 yards gain to the BU41 (#91 N.Mbanasor) PENALTY TXST UNS: Unsportsmanlike Conduct (#27 L.Harris) 15 yards from BU41 to TXST44, 1ST DOWN.	X12
		Shotgun #12 B.Shapen pass incomplete short right to #19 J.Gipson. No Huddle-Shotgun #12 B.Shapen pass complete short right to #19 J.Gipson for 9 yards to the TXST35 (#3 K.Rodgers).	
2 1	TVOTOS	(00:39) Timeout by BAY.	

3-1

TXST35 No Huddle-Shotgun #12 B.Shapen pass incomplete short middle to #16 H.Presley QB hurried by #2 K.Anderson. TXST35 No Huddle-Shotgun #12 B.Shapen rush right for 35 yards gain to the TXST00 TOUCHDOWN, clock 00:26, 1ST DOWN. TXST03 #95 J.Mayers kick attempt good (H: #1 I.Power, LS: #26 G.Grimes). R13 4-1





## Texas St. 7, Baylor 21.

#99 N.Rauschenberg kickoff 65 yards to the TXST00, Touchback. 1-10 TXST25 No Huddle Cite 1-10 TXST25 No Huddle-Shotgun Texas St. rush middle for 2 yards loss to the TXST23, End Of Play. *1 plays, -2 yards, 00:26* 

		Time		1st D	owns		Conve	rsions			
Summary	Score	Poss	R	Р	Х	Т	3rd	4td	Rushing	Passing	Penalties
Texas St.	7	08:17	1	5	1	7	2-3	0-1	6-22	11-14-0-91	2-20
Baylor	14	06:43	4	3	1	8	0-3	2-2	11-94	6-9-0-56	1-15



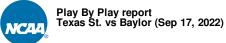


7-14

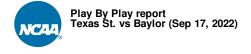
Kordell Rodgers    2-0    2    0.0    0.0    AJ McCarty    1-0    1    0.0    0.0      Qtr    Time    Scoring Play    V-H      2nd    11:45    BU - #0 C.Williams 30 yd rush (#95 J.Mayers kick), 9-69, 03:40    AJ McCarty    1-0    1    0.0    0.0	SECOND QUARTER									TXST				BU						
RuSHES-YARDS (NET)9156PASSING /OS (NET)9156PASSING /OS (NET)9156PASSING /OS (NET)9156PASSING /OS (NET)9156POTAL OPTENSE PLAYS-XADS20130000000000000Punt Returns-Yards000 <th colspan<="" td=""><td>Score</td><td></td><td></td><td></td><td></td><td></td><td></td><td></td><td></td><td>7</td><td></td><td></td><td></td><td>14</td><td></td><td></td></th>	<td>Score</td> <td></td> <td></td> <td></td> <td></td> <td></td> <td></td> <td></td> <td></td> <td>7</td> <td></td> <td></td> <td></td> <td>14</td> <td></td> <td></td>	Score									7				14					
PASSING VDS (NET)    91    56      Passes Omp-Art-Int    11-14-0    6-3-0      Passes Omp-Art-Int    11-14-0    0-0    0-0      Punt Returns-Yards    0-0    1-3    0-0    0-0      Punts (Number-Nards)    0-0    1-15    0-0    1-15      Punts (Number-Nards)    0-0    0-0    0-0    0-0      Penalties-Vards    0-0    0-0    0-0    0-0    0-0      Penalties-Vards    0-0    0-0    0-0    0-0    0-0    0-0      Penalties-Vards    Statistical Penalties    0-0    0-0    0-0    0-0    0-0    0-0    0-0    0-0    0-0    0-0    0-0    0-0    0-0    0-0    0-0    0-0	FIRST DOWNS									7				8						
Passes Gnp-Ait-Int    11-14-0    6-9-0      TOTA LOFFENSE PLAYS-YARDS    20-150    20-150      Fumble Returns-Yards    0-0    0-0    0-0      Fumble Returns-Yards    0-0    0-0    0-0    0-0      Interception Returns-Yards    0-0    0-0    0-0    0-0    0-0      Fumble Returns-Yards    0-0    0-0    0-0    0-0    0-0    0-0      Punts (Number-Avg)    0-0 <td>RUSHES-YARDS (NE</td> <td>T)</td> <td></td> <td></td> <td></td> <td></td> <td></td> <td></td> <td></td> <td>6-22</td> <td></td> <td></td> <td></td> <td>11-94</td> <td>1</td> <td></td>	RUSHES-YARDS (NE	T)								6-22				11-94	1					
20-113    20-113    20-113      Colspan="2">20-113    20-113      0-0    1-3    0-0      Vertex Number-Aradis    0-0    0-0    0-0      Paralles Yards    0-0    0-0    0-0      Tird-Dom Conversions    2    0    0    0    0      Tird-Dom Conversions    12    0    0    0    0    0    0    0    0    0    0    0    0    0    0    0    0     0 <th< td=""><td>PASSING YDS (NET)</td><td></td><td></td><td></td><td></td><td></td><td></td><td></td><td></td><td>91</td><td></td><td></td><td></td><td>56</td><td></td><td></td></th<>	PASSING YDS (NET)									91				56						
Fund be Returns-Yards    0-0    0-0      Punt Returns-Yards    0-0    1-3    0-0      Interception Returns-Yards    0-0    1-3    0-0      Punts (Kuchf Returns-Yards    0-0    1-3    0-0      Punts (Kuchf Returns-Yards    0-0    1-48.0    0-0      Punts (Kuchf Returns-Yards    0-0    1-48.0    0-0      Prunts (Kuchf Returns-Yards    0-0    1-48.0    0-0      Possession Time    0-0    0-0    0-0      Possession Time    2-0    2-0    2-0    0-0      Tind-Down Conversions    2-0    2    0-1    2    0-0    3      Red-Zone Scores-Chances    1-2    0    2    0    2.0	Passes Cmp-Att-Int									11-14-0				6-9-0	)					
Punt Returns-Yards	TOTAL OFFENSE PL	AYS-YA	RDS							20-113				20-15	0					
Kickoff Returns-Yards    0-0    1-3      Unter optimize returns / and second returns / and seco	Fumble Returns-Yards									0-0				0-0						
nterception Returns-Yards    0-0    0-0      CAU    0-0    0-0      Prunts (Mumber-Avg)    0-0    0-0      Prunts (Mumber-Avg)    0-0    0	Punt Returns-Yards									13				0-0						
Punks (Number-Avg)  0-0.0  0-0.0  0-0.0    Punks (Number-Avg)  0.0  0-0.0  0-0.0    Possession Time  2.20  1.13  0.00  0.03    Possession Time  0.01  2.20  0.03  0.043    Possession Time  0.01  2.03  0.03  0.043    Red-Zone Scores-Chances  0.01  2.00  7  5.5    Red-Zone Scores-Chances  1.2  0  2.0  7  5.5    Rushing  O  O  2.0  2  0.0  2.0  2.0  0.0  2.0  0.0  2.0  0.0	Kickoff Returns-Yards									0-0				1-3						
Demails - Yands    Demails - Yands <t< td=""><td>Interception Returns-Y</td><td>ards</td><td></td><td></td><td></td><td></td><td></td><td></td><td></td><td>0-0</td><td></td><td></td><td></td><td>0-0</td><td></td><td></td></t<>	Interception Returns-Y	ards								0-0				0-0						
Penalties-Yards  2:20  1:15    Possession Time  06:17  06:43  06:43    Possession Time  00 of 1  0.017  0.017  0.017    Prote-Down Conversions  00 of 1  0.017  0.017  0.017  0.017  0.017    Red-Zone Scores-Chances  EXAS  T  T  L  0.017  0.01  0.01  0.017  <	Punts (Number-Avg)									0-0.0				1-48.	0					
Possession Time    08:17    06:43      2 of 3    0 of 3      Third-Dom Conversions    0 of 3      Conversions    0 of 1    2 of 3    0 of 3      TEXAS ST.    ISA Con Scores Chances    ISA Con Scores Chances    ISA Con Score Chances <th cols<="" td=""><td>Fumbles-Lost</td><td></td><td></td><td></td><td></td><td></td><td></td><td></td><td></td><td>0-0</td><td></td><td></td><td></td><td>0-0</td><td></td><td></td></th>	<td>Fumbles-Lost</td> <td></td> <td></td> <td></td> <td></td> <td></td> <td></td> <td></td> <td></td> <td>0-0</td> <td></td> <td></td> <td></td> <td>0-0</td> <td></td> <td></td>	Fumbles-Lost									0-0				0-0					
2 of 3  0 of 3    Sourh-Down Conversions  0 of 1  2 of 3  0 of 3    Faurh-Down Conversions  12 0 0  0 of 1  2 of 3  0 of 3    TEXA ST  SUMAING  No.  Od 2  0   0 <th< td=""><td>Penalties-Yards</td><td></td><td></td><td></td><td></td><td></td><td></td><td></td><td></td><td>2-20</td><td></td><td></td><td></td><td>1-15</td><td></td><td></td></th<>	Penalties-Yards									2-20				1-15						
O of 1    2 of 2      Red-Zone Scores-Chances    1-2    0.      TEXAS ST.    Second Scores-Chances    1-2    0.    Calvin Hill    4    22    0    2    40    0.    2    0    1    2    40    0    40    0    1    2    40    0    4      CAL    CAL    CAL    CAL    CAL    Val    0    2    40    0    4    3 <th <="" colspan="4" td=""><td>Possession Time</td><td></td><td></td><td></td><td></td><td></td><td></td><td></td><td></td><td>08:17</td><td></td><td></td><td></td><td>06:43</td><td>3</td><td></td></th>	<td>Possession Time</td> <td></td> <td></td> <td></td> <td></td> <td></td> <td></td> <td></td> <td></td> <td>08:17</td> <td></td> <td></td> <td></td> <td>06:43</td> <td>3</td> <td></td>				Possession Time									08:17				06:43	3	
Red-Zone Scores-Chances  1.2  0  0  0    TEXAS ST.    Rashing  No.  Galvin Hill  4  2  0  2  0  0  Calvin Hill  4  2  0  2  0  Calvin Hill  4  2  0  Calvin Hill  4  2  0  Calvin Hill  4  VG  V  Calvin Hill  3  3  3  3  3  3  3  3  Calvin Hill  Calvin Hill  Calvin Hill  1  5  6  6  6  6  Calvin Hill  Calvin Hill <th c<="" td=""><td>Third-Down Conversior</td><td>าร</td><td></td><td></td><td></td><td></td><td></td><td></td><td></td><td>2 of 3</td><td></td><td></td><td></td><td>0 of 3</td><td>3</td><td></td></th>	<td>Third-Down Conversior</td> <td>าร</td> <td></td> <td></td> <td></td> <td></td> <td></td> <td></td> <td></td> <td>2 of 3</td> <td></td> <td></td> <td></td> <td>0 of 3</td> <td>3</td> <td></td>	Third-Down Conversior	าร								2 of 3				0 of 3	3				
EXA ST.    EXA ST. <t< td=""><td>Fourth-Down Conversion</td><td>ons</td><td></td><td></td><td></td><td></td><td></td><td></td><td></td><td>0 of 1</td><td></td><td></td><td></td><td>2 of 2</td><td>2</td><td></td></t<>	Fourth-Down Conversion	ons								0 of 1				2 of 2	2					
Rushing    No.    Gain    Loss    Net    TD    Lg    Avg      Calvin Hill    4    22    0    22    0    7    5.5      Jahmyi Jeter    1    2    0    2    0    2    2.0      TEAM    1    2    0    2    0    2    2.0      Passing    C-A-I    Vds    TD    Long    Sack    Passing    1    0    1    0    3    3    0    0    5    5.0      Passing    C-A-I    Yds    TD    Long    Sack    Passing    C-A-I    Yds    TD    Long      Receiving    TAR    No.    Yds    YD    Long    Javin Gipson Gipson    3    2    2    0    0    1      Sativi Hauwins    6    6    64    37    1    1    1    1    1    1    1    1    1    1    1    1    1	Red-Zone Scores-Char	nces								1-2				0-0						
Calvin Hill  4  22  0  22  0  7  5.5    Calvin Hill  1  2  0  2  0  2  2.0    TEAM  1  0  2  0  2  2.0  0  1.0  0  1.0  0  1.0  0  1.0  0  1.0  0  1.0  0  1.0  0  1.0  0  1.0  0  1.0  0  1.0  0  1.0  0  1.0  0  1.0  0  1.0  0  1.0  0  1.0  0			TEXA	S ST.							BAYL	OR								
Calvin Hill  4  22  0  22  0  7  5.5    Jahmyi Jeter  1  2  0  2  0  2  0  2  0  2  0  2  0  2  0  2  0  1  35  20.    TEAM  1  0  2  -2  0  -2.0  0  -2.0  0  -2.0  Craig Williams  3  34  3  31  1  30  10.    Passing  C-A-I  Vds  TD  Long  Sack  Passing  C-A-I  Vds  TD  Long  Sack    Ashtyn Hawkins  6  6  64  37  1  17  Javon Gipson  3  2  2  0  0  10  0  0  10  0  0  13  0  13  0  13  0  13  0  13  0  10  0  0  0  10  0  0  10  0  0  10  0  10  0  10  0  10 <th< td=""><td>Rushing</td><td>No.</td><td>Gain</td><td>Loss</td><td>Net</td><td>TD</td><td>Lg</td><td>Avg</td><td>Rushing</td><td>No.</td><td>Gain</td><td>Loss</td><td>Net</td><td>TD</td><td>Lg</td><td>Av</td></th<>	Rushing	No.	Gain	Loss	Net	TD	Lg	Avg	Rushing	No.	Gain	Loss	Net	TD	Lg	Av				
Jahmyl Jeter    1    2    0    2    0    2    2.0      TEAM    1    0    2    -2    0    0    -2.0    Richard Reese    5    18    0    18    0    8    3.6    3.6    3.6    3.6    0    5    0.0    5    5.6    Cualu Jones    1    5    0    5    5.6    Cualu Jones    1    5    0    5    5.6    Cualu Jones    1    5    0    5    5.6    Cualu Jones    1    1    5    0    1    5    0    5    5.6    Cualu Jones    1    1    0    0    1    0    0    1    0	Calvin Hill	4	22	0	22	0			Blake Shapen	2	40	0	40	1						
TEAM  1  0  2  -2  0  0  -2.0  Richard Reese  5  18  0  18  0  8  3.6    Passing  C-A-I  Yds  TD  Long  Sack  Passing  C-A-I  Yds  TD  Long  Sack  Passing  C-A-I  Yds  TD  Long  Sack    Receiving  TAR  No.  Yards  YAC  TD  Long  Sack  Blake Shapen  5-8:0  46  0  13  0  0  70  Long    Ashtyn Hawkins  6  6  64  37  1  17  Javon Gipson  3  2  22  0  0  13  0    Julian Ortega-Jones  3  3  26  25  0  18  0  0  13  0  13  0  13  0  13  0  13  0  13  0  13  0  13  0  13  0  13  0  13  0  13  0  13  0  13  0 <t< td=""><td>Jahmvl Jeter</td><td>1</td><td>2</td><td>0</td><td>2</td><td>0</td><td>2</td><td></td><td></td><td></td><td>34</td><td>3</td><td>31</td><td></td><td>30</td><td></td></t<>	Jahmvl Jeter	1	2	0	2	0	2				34	3	31		30					
Passing    C-A-I    Yds    TD    Long    Sack      Layne Hatcher    11-14-0    91    1    18    0    5-8-0    46    0    13    5    6    6    6    6    6    6    7    1    17    10    0    10    0    10    0    10    0    10    0    10    0    10    0    10    0    10    0    10    0    0    10    0    0    10    0    0    10    0    0    10    0    0    10    0    0    13    Javon Gipson    3    2    2    18    0    0    13    Javon Gipson    3    2    10		1	0	2	-2	0	0		0	5	18	0	18	0	8					
Passing    C-A-I    Vds    TD    Long    Sack      Layne Hatcher    11:14-0    91    1    18    0    Blake Shapen    5-8-0    46    0    13    0      Receiving    TAR    No.    Yards    YAC    TD    Long    Kyron Drones    1-1-0    10    0    10    0    10    0    10    0    10    0    10    0    10    0    10    0    10    0    10    0    10    0    10    0    10    0    13    Gavin Holmes    2    2    18    0    0    13    Gavin Holmes    2    2    18    0    0    10			•			•	•		Qualan Jones	-	-		-		-					
Layne Hatcher  11-14-0  91  1  18  0  Blake Shapen  5-8-0  46  0  13  0    Receiving  TAR  No.  Yards  YAC  TD  Long    Ashtyn Hawkins  6  6  64  37  1  17    Julian Ortega-Jones  3  3  26  25  0  18  Gavin Holmes  2  2  18  0  0  13    Julian Ortega-Jones  3  3  26  25  0  18  Gavin Holmes  2  2  10  0  10  0  13    Galvin Hill  1  1  6  0  1  7  6  0  13    Galvin Holmes  2  2  1  10  0  2  0  10  0  10  0  10  0  10  0  10  0  10  0  10  0  10  0  10  0  10  0  10  0  10  0  10  0  10  0  10	Passing	C-A	-	Yds	TD	Lor	าต	Sack	Passing	C-A-	I Y	′ds T	D	Lond	1					
Kyron Drones    1-1-0    10    0    10    0      Receiving    TAR    No.    Yards    YAC    TD    Long      Ashtyn Hawkins    6    6    64    37    1    17      Julian Ortega-Jones    3    3    26    25    0    18      Calvin Hill    1    1    0    2    0    0      Tyler Huff    1    1    0    2    0    0      Punting    No.    Yds    Avg    Long    Nc    Kelsey Johnson    1    1    6    0    1      Ashtyn Hawkins    1    -3    0    0    0    0    0    0      Kick Returns    No.    Yards    TD    Long    Nc    Yards    TD    Long      Ashtyn Hawkins    1    -3    0    0    0    0    0    0    0    0    0    0    0    0    0    0 <t< td=""><td><b>.</b></td><td></td><td></td><td></td><td></td><td></td><td>•</td><td></td><td></td><td></td><td></td><td></td><td></td><td></td><td>,</td><td></td></t<>	<b>.</b>						•								,					
Receiving    TAR    No.    Yards    YAC    TD    Long      Ashtyn Hawkins    6    6    64    37    1    17      Julian Ortega-Jones    3    3    26    25    0    18      Calvin Hill    1    1    1    6    0    1      Tyler Huff    1    1    0    2    0    0      Punting    No.    Yds    Avg    Long    No    Yds    Avg    Long      Ashtyn Hawkins    1    -3    0    0    Punting    No.    Yards    TD    Long      Kick Returns    No.    Yards    TD    Long    Kick Returns    No.    Yards    TD    Long      Ashtyn Hawkins    1    -3    0    0    Vards    TD    Long      Davon Sears Jr.    1-1    2    0.0    1.0    Jateles    UA-A    Total    Sacks    TFL      Davon Sears Jr.    1-1				0.			-	°,			-	-	-							
Ashtyn Hawkins  6  6  64  37  1  17    Julian Ortega-Jones  3  3  26  25  0  18    Calvin Hill  1  1  1  6  0  1    Tyler Huff  1  1  0  2  0  0    Punting  No.  Yads  Avg  Long  In20  TB    Punt Returns  No.  Yards  TD  Long    Ashtyn Hawkins  1  -3  0  0    Kick Returns  No.  Yards  TD  Long    Ashtyn Hawkins  1  -3  0  0    Tackles  UA-A  Total  Sacks  TFL    Levi Bell  1-2  3  0.0  0.0    Davon Sears Jr.  1-1  2  0.0  0.0    Mordell Rodgers  2-0  2  0.0  0.0    Mordell Rodgers  2-0  2  0.0  0.0    Mordell Rodgers  2-0  2  0.0  0.0    At 11:45  BU	Receiving	TAR	No.	Yards	YA	C	TD	Long	•		-	-	-	-	TD	-				
Julian Ortega-Jones  3  3  26  25  0  18    Gavin Hill  1  1  1  6  0  1    Tyler Huff  1  1  0  2  0  0    Punting  No.  Yds  Avg  Long  To  Punting  No.  Yds  Avg  Long    Ashtyn Hawkins  1  -3  0  0  Craig Williams  1  3  0  0    Kick Returns  No.  Yards  TD  Long  Kick Returns  No.  Yards  TD  Long    Moon Sears Jr.  1-1  2  0.0  0.0  10.0  0.0  0.0    Jordan Revels  2-0  2  0.0 </td <td></td> <td></td> <td></td> <td></td> <td></td> <td></td> <td></td> <td>-</td> <td></td> <td></td> <td></td> <td></td> <td></td> <td></td> <td></td> <td></td>								-												
Calvin Hill  1  1  1  1  1  1  1  1  1  1  1  0  2  0  1    Tyler Huff  1  1  0  2  0  0  1  1  1  6  2  0  0    Punting  No.  Yds  Avg  Long  No.  Yds  Avg  To  Long    Ashtyn Hawkins  1  -3  0  0  0  1  3  0  0    Kick Returns  No.  Yards  TD  Long  Kick Returns  No.  Yards  TD  Long    Kick Returns  No.  Yards  TD  Long  Kick Returns  No.  Yards  TD  Long    Tackles  UA-A  Total  Sacks  TFL  Tackles  UA-A  Total  Sacks  TFL    Levi Bell  1-2  3  0.0  0.0  0  Devin Neal  2-0  2  0.0  0.0    Jordan Revels  2-0  2  0.0  0.0  0.0<	•	-			-				•				-							
No.  Yds  Avg  Long  In20  TB    Punting  No.  Yds  Avg  Long  Relsey Johnson  1  1  6  2  0  6    Punting  No.  Yds  Avg  Long  TB  Mole  Punting  No.  Yds  Avg  Long    Ashtyn Hawkins  1  -3  0  O    Kick Returns  No.  Yards  TD  Long    Tackles  UA-A  Total  Sacks  TFL    Levi Bell  1-2  3  0.0  0.0  Mole  UA-A  Total  Sacks  TFL    Jordan Revels  2-0  2  0.0  0.0  O  Mole  UA-A  0.0  0.0    At Mocearty  1-0  2  0.0  0.0  O  O  O  O  O  O	-																			
Punting    No.    Yds    Avg    Long    In20    TB      Punt Returns    No.    Yards    TD    Long    Issac Power    1    48    48.0    48    0    0      Ashtyn Hawkins    1    -3    0    0    Punt Returns    No.    Yards    TD    Long    Issac Power    1    48    48.0    48    0    0    0      Kick Returns    No.    Yards    TD    Long    Issac Power    1    48    48.0    48    0    0    0      Kick Returns    No.    Yards    TD    Long    Issac Power    No.    Yards    TD    Long      Kick Returns    No.    Yards    TD    Long    Craig Williams    1    3    0    3      Tackles    UA-A    Total    Sacks    TFL    TJ Franklin    2-1    3    0.0    0.0      Davon Sears Jr.    1-1    2    0.0    0.0    AJ M																				
Punt Returns    No.    Yards    TD    Long      Ashtyn Hawkins    1    -3    0    0      Kick Returns    No.    Yards    TD    Long      Kick Returns    No.    Yards    TD    Long      Kick Returns    No.    Yards    TD    Long      Tackles    UA-A    Total    Sacks    TFL      Levi Bell    1-2    3    0.0    0.0      Davon Sears Jr.    1-1    2    0.0    1.0      Jordan Revels    2-0    2    0.0    0.0      Kordell Rodgers    2-0    2    0.0    0.0      At 11:45 BU - #0 C.Williams 30 yd rush (#95 J.Mayers kick), 9-69, 03:40    0-7    0-7	,														-					
Punt Returns    No.    Yards    TD    Long      Ashtyn Hawkins    1    -3    0    0   <	Fulling	NO.	Tus	Avy	LUI	iy	11120	ID				-		-						
Kick Returns    No.    Yards    TD    Long      Kick Returns    No.    Yards    TD    Long      Tackles    UA-A    Total    Sacks    TFL      Levi Bell    1-2    3    0.0    0.0    TJ Franklin    2-1    3    0.0    0.0      Davon Sears Jr.    1-1    2    0.0    0.0    Will Williams    2-0    2    0.0    0.0      Jordan Revels    2-0    2    0.0    0.0    Will Williams    2-0    2    0.0    0.0      Qtr Time    Scoring Play    V-treat    30 yd rush (#95 J.Mayers kick), 9-69, 03:40    0-7    0-7	Dunt Dolumo	Ne		Varda	-						40				-	-				
Kick Returns    No.    Yards    TD    Long      Kick Returns    No.    Yards    TD    Long    Craig Williams    1    3    0    3      Tackles    UA-A    Total    Sacks    TFL    Craig Williams    1    3    0    3      Levi Bell    1-2    3    0.0    0.0    TJ Franklin    2-1    3    0.0    0.0      Davon Sears Jr.    1-1    2    0.0    1.0    Devin Neal    2-0    2    0.0    0.0      Jordan Revels    2-0    2    0.0    0.0    Will Williams    2-0    2    0.0    0.0      Kordell Rodgers    2-0    2    0.0    0.0    AJ McCarty    1-0    1    0.0    0.0      Qr    Time    Scoring Play    V=    V=    V=    V=    V=							L	<u> </u>	Punt Returns	NO.		Yaras		שו	L	ong				
Tackles    UA-A    Total    Sacks    TFL      Levi Bell    1-2    3    0.0    0.0      Davon Sears Jr.    1-1    2    0.0    1.0      Jordan Revels    2-0    2    0.0    0.0      Kordell Rodgers    2-0    2    0.0    0.0      At Time    Scoring Play    V-H    0.0    0.0	,				-								_							
Tackles    UA-A    Total    Sacks    TFL      Levi Bell    1-2    3    0.0    0.0    TJ Franklin    2-1    3    0.0    0.0      Davon Sears Jr.    1-1    2    0.0    1.0    Devin Neal    2-0    2    0.0    0.0      Jordan Revels    2-0    2    0.0    0.0    Will Williams    2-0    2    0.0    0.0      Kordell Rodgers    2-0    2    0.0    0.0    AJ McCarty    1-0    1    0.0    0.0      Qtr    Time    Scoring Play    V=    V=    V=    V=    V=    V=	Kick Returns	No.		Yards		ΓD	L	ong							L	-				
Levi Bell  1-2  3  0.0  0.0    Davon Sears Jr.  1-1  2  0.0  1.0    Jordan Revels  2-0  2  0.0  0.0    Kordell Rodgers  2-0  2  0.0  0.0    Qtr  Time  Scoring Play  V-H    2nd  11:45  BU - #0 C.Williams 30 yd rush (#95 J.Mayers kick), 9-69, 03:40  0.10									-			-		-		-				
Davon Sears Jr.    1-1    2    0.0    1.0    Devin Neal    2-0    2    0.0    0.0      Jordan Revels    2-0    2    0.0    0.0    Will Williams    2-0    2    0.0    0.0      Kordell Rodgers    2-0    2    0.0    0.0    AJ McCarty    1-0    1    0.0    0.0      Qtr    Time    Scoring Play    Start (#95 J.Mayers kick), 9-69, 03:40    Start Sta	Tackles	UA-	Α	Total		Sacks	;	TFL	Tackles	UA	-A	Total	Ś	Sacks		TFL				
Jordan Revels    2-0    2    0.0    0.0    Will Williams    2-0    2    0.0    0.0      Kordell Rodgers    2-0    2    0.0    0.0    AJ McCarty    1-0    1    0.0    0.0      Qtr    Time    Scoring Play    V-H      2nd    11:45    BU - #0 C.Williams 30 yd rush (#95 J.Mayers kick), 9-69, 03:40    O-7	Levi Bell	1-2	2	3		0.0		0.0	TJ Franklin	2-1	1	3		0.0		0.0				
Kordell Rodgers    2-0    2    0.0    0.0    AJ McCarty    1-0    1    0.0    0.0      Qtr    Time    Scoring Play    V-H      2nd    11:45    BU - #0 C.Williams 30 yd rush (#95 J.Mayers kick), 9-69, 03:40    AJ McCarty    1-0    1    0.0    0.0	Davon Sears Jr.	1-1		2		0.0		1.0	Devin Neal	2-0	C	2		0.0		0.0				
Qtr    Time    Scoring Play    V-F      2nd    11:45    BU - #0 C.Williams 30 yd rush (#95 J.Mayers kick), 9-69, 03:40    0-7	Jordan Revels	2-0		2		0.0		0.0	Will Williams	2-0	C	2		0.0		0.0				
2nd    11:45    BU - #0 C.Williams 30 yd rush (#95 J.Mayers kick), 9-69, 03:40    0-7	Kordell Rodgers	2-0	)	2		0.0		0.0	AJ McCarty	1-(	C	1		0.0		0.0				
	Qtr Time Scoring F	Play														V-H				
2nd 01:59 TXST - #2 A.Hawkins 12 yd pass from #3 L.Hatcher (#6 S.Keller kick), 5-54, 01:42 7-7	2nd 11:45 BU - #0 C.	.Williams	30 yd	rush (#95	J.May	ers ki	ck), 9-	69, 03:40								0-7				
	2nd 01:59 TXST - #2	A.Hawk	ins 12	yd pass fr	om #3	L.Hat	cher (#	6 S.Kelle	kick), 5-54, 01:42							7-7				

2nd 00:26 BU - #12 B.Shapen 35 yd rush (#95 J.Mayers kick), 9-96, 01:33





							uarter					
Texas St. driv	#99 N.Rauso e starts at 15		ckoff 65	yards to	the TX	ST00, T	ouchback.					
			L.Hatche	er pass c	complet	e deep r	niddle to #2 A	.Hawkins	for 29 yards to t	he BU46 (#14 D.Nea	al), 1ST	P11
1-10 BU46 2-7 BU43									bounds at BU43. 6 yards to the B	U37 (#14 D.Neal), c	out of	
3-1 BU37 <i>#2 M.Jones inj</i>	No Huddle-S		C.Hill ru	ush right	for 2 y	ards gai	n to the BU35	(#5 D.Do	yle; #9 T.Frankli	n), 1ST DOWN.		R12
1-10 BU35 2-10 BU35	No Huddle-S No Huddle-S	Shotgun #3 Shotgun #3	L.Hatche	er pass c	complet tt recov	e short r ered by		anks for 2		e BU37 fumbled by a	#1	
Baylor drive s					,	<b>,</b> ,						
1-10 BU37 1-10 BU48	No Huddle-S (12:25) Time	Shotgun #12 eout by BAY	2 B.Shap 7.	en pass	incomp	olete sho	e BU48 (#54 rt middle to #	16 H.Pres	ley.			R14
2-10 BU48 3-1 TXST43 1-10 TXST41	#12 B.Shape	en rush mid	dle for 2	yards ga	ain to th	ie TXST		ay, 1ST D		rris)		R15
2-6 TXST37 3-7 TXST38	No Huddle-S Shotgun #0 Shotgun #12	Shotgun #12 C.Williams r 2 B.Shapen	2 B.Shap rush left f	en pass for 2 yar	comple ds gain	ete short to the T	right to #0 C. XST36 (#95	Williams f N.Ezidore	or 1 yard loss to ; #27 L.Harris).	the TXST38 (#33 B ds to the TXST30, o	,	
	bounds at T	XS130.			8 p	lays, 27	yards, 04:00					
Texas St. driv 1-10 TXST30			l Hatcho	vr nace i	, ncompl	oto chor		Jawkine				
2-10 TXST30	No Huddle-S DOWN.	Shotgun #3	L.Hatche	er pass c	complet	e deep l	eft to #11 C.H	lill for 16 y		T46 (#93 V.Obi), 1S	т	P13
1-10 TXST46 2-5 BU49	No Huddle-S	Shotgun #11	l C.Hill ru	ush right	for 0 y	ards to t	he BU49 (#35	J.Marsha	all).			
3-5 BU49 4-5 BU49	No Huddle-S	Shotgun #3 Shotgun #3	L.Hatche L.Hatche	er pass ii er pass ii	ncompl	ete shor	t middle to #1 t middle to #2 yards, 01:51	A.Hawkin	a-Jones broken i is broken up by #	up by #62 S.Ika. #62 S.Ika.		
Baylor drive s			D Chan		•	•	-	C longo	OP burried by #			
1-10 BU49 2-10 BU49	No Huddle-S	Shotgun #29	R.Rees	e rùsh n	niddle İ	or 2 yard	is gain to the	TXST49 (	QB hurried by #2 #55 S.Tupou).	#5 D.Mask), 1ST D		R16
1-10 TXST27 1-15 TXST32	PENALTY B	U False Sta	rt (#14 A	.Winfield	d) 5 yar	ds from	TXST27 to TX			#3 D.IVIASK), 131 D	OVVIN.	mo
2-15 TXST32	No Huddle-S No Huddle-S	Shotgun #29 Shotgun #12	R.Rees 2 B.Shap	e rush ri	ight for	4 yards	gain to the T)	KST28 (#9 G.Holmes	1 N.Mbanasor). for 28 yards to	the TXST00 TOUCH	HDOWN,	P17
TXST03	clock 04:42, #95 J.Mayer			(H: #1 I	.Power,	LS: #26	G.Grimes).					
							7, Baylor 28. yards, 02:24					
Texas St. driv	e starts at 04	:42			the TX	ST03 #6	D.Moorer re	turn 18 ya		21 (#13 A.Walcott).		
		Shotgun #3							M.Jones, #9 T.I r 6 yards to the	<sup>-</sup> ranklin). FXST18 (#19 A.McC	Carty),	
3-13 TXST18 4-13 TXST18	No Huddle-S	Shotgun #3			fair ca	tch by #6	6 G.Holmes a		urried by #7 B.Ja	ckson.		
Baylor drive s	tarts at 03:15	5			3 p	olays, -3	yards, 01:27					
1-10 BU37	No Huddle # A.Edwards, 、	0 C.William Jr. recovere	s rush rig d by TXS	ght for 8 ST #23 F	P.Tuggl	e at BU4	ne BU45 fumb I5, End Of Pla vards, 00:08	oled by #0 ay.	C.Williams at Bl	J39 forced by #4		
Texas St. driv					,		, , ,					
1-10 BU45 2-8 BU43	No Huddle-S	Shotgun #11	C.Hill ru	ush right	for 2 y	ards gai		(#13 A.W	/alcott; #19 A.Mc			
3-6 BU41 4-1 BU36									bounds at BU36. McCarty), out of	bounds, 1ST DOWN	۷.	R14
1-10 BU29 2-7 BU26									r 3 yards to the I on QB hurried by	BU26 (#2 M.Jones).		
3-7 BU26	No Huddle-S	Shotgun #22	2 L.Pare	rush mic	dle for	3 yards	loss to the BL	J29 (#7 B.	Jackson).			
4-10 BU29	#6 S.Keller fi clock 00:00 i				rown at	: BU31, I		od U.Ugbo	mnaya (H: #99 S	3.O'Kelly, LS: #45 K.	uivia),	
		Time		1st Do	wns		Convers	ions				
Summary Texas St.	Score	Poss 08:28	<b>R</b> 2	<b>P</b>	<b>X</b>	<b>T</b> 4	3rd 1-5	4td 1-2	Rushing 10-14	Passing 6-12-0-58	Penaltie 0-0	es
10103 01.	0	00.20	<u> </u>	4	0	4	1-5	1-2	10-14	0-12-0-00	0-0	



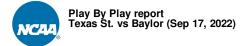
Baylor	7	06:32	3	1	0	4	3-4	0-1	9-64	2-6-1-27	1-5
-											





THIRD QUARTER									TXST				BU		
Score									0				7		
FIRST DOWNS									4				4		
RUSHES-YARDS (NE	Т)								10-14				9-64		
PASSING YDS (NET)									58				27		
Passes Cmp-Att-Int									6-12-0				2-6-1		
TOTAL OFFENSE PL	AYS-YAF	RDS							22-72				15-91	1	
Fumble Returns-Yards									0-0				0-0		
Punt Returns-Yards									0-0				0-0		
Kickoff Returns-Yards									1-18				0-0		
Interception Returns-Y	ards								1-6				0-0		
Punts (Number-Avg)									1-45.0				0-0.0	)	
Fumbles-Lost									1-1				1-1		
Penalties-Yards									0-0				1-5		
Possession Time									08:28				06:32	2	
Third-Down Conversion	าร								1 of 5				3 of 4	4	
Fourth-Down Conversion	ons								1 of 2				0 of <sup>-</sup>	1	
Red-Zone Scores-Char	nces								0-0				0-0		
	Г	EXA	S ST.							BAYL	.OR				
Rushing	No.	Gain	Loss	Net	TD	Lg	Avg	Rushing	No.	Gain	Loss	Net	TD	Lg	Avg
Jahmyl Jeter	2	12	0	12	0	7	6.0	<b>Richard Reese</b>	6	52	0	52	0	22	8.7
Calvin Hill	5	11	0	11	0	5	2.2	Craig Williams	2	10	0	10	0	8	5.0
Lincoln Pare	1	0	3	-3	0	0	-3.0	Blake Shapen	1	2	0	2	0	2	2.0
Layne Hatcher	2	3	9	-6	0	3	-3.0								
Passing	C-A-I		Yds	TD	Long	g	Sack	Passing	C-A-I	Y	'ds T	D	Long	3	Sack
Layne Hatcher	6-12-0	)	58	0	29		1	Blake Shapen	2-6-1	2	27	1	28		0
Receiving	TAR	No.	Yards	s ya	C	TD	Long	Receiving	TAR	No.	Yards	Y	C	TD	Long
Ashtyn Hawkins	5	3	38	19	9	0	29	Gavin Holmes	1	1	28	1	5	1	28
Calvin Hill	2	1	16	1	6	0	16	Craig Williams	1	1	-1	2	2	0	0
Marcell Barbee	1	1	6	1	0	0	6	Hal Presley	3	0	0	(	)	0	0
Javen Banks	1	1	-2	-2	2	0	0	Seth Jones	1	0	0	(	)	0	0
Punting	No.	Yds	Avg	Lor	ng	In20	тв	Punting	No.	Yds	Avg	Loi	ng	In20	тв
Seamus O'Kelly	1	45	45.0	45	5	0	0								
Punt Returns	No.		Yards	-	TD	L	.ong	Punt Returns	No.		Yards		TD	L	.ong
Kick Returns	No.		Yards	-	TD	L	.ong	Kick Returns	No.		Yards		TD	L	.ong
Donnovan Moorer	1		18		0		18								
Tackles	UA-A	۱.	Total	9	Sacks		TFL	Tackles	UA-A	4	Total	:	Sacks		TFL
Alonzo Edwards, Jr.	1-1		2		0.0		0.0	Al Walcott	3-1		4		0.0		1.0
DeJordan Mask	1-1		2		0.0		0.0	AJ McCarty	2-1		3		0.0		0.0
London Harris	0-2		2		0.0		0.0	Devin Neal	2-0		2		0.0		0.0
Nelson Mbanasor	1-1		2		0.0		0.0	Matt Jones	1-1		2		0.5		0.5





4th Quarter

#### Baylor drive starts at 15:00 1-10 BU31 No Huddle #12 B.Shapen pass complete deep left to #29 R.Reese for 17 yards to the BU48 (#5 D.Mask), out of bounds, P18 1ST DOWN. 1-10 BU48 No Huddle-Shotgun #29 R.Reese rush right for 52 yards gain to the TXST00 TOUCHDOWN, clock 14:19, 1ST DOWN. R19 TXST03 #95 J.Mayers kick attempt good (H: #1 I.Power, LS: #26 G.Grimes) Texas St. 7, Baylor 35. 2 plays, 69 yards, 00:41 #99 N.Rauschenberg kickoff 65 yards to the TXST00, Touchback. Texas St. drive starts at 14:19 1-10 TXST25 No Huddle-Shotgun #3 L.Hatcher pass incomplete short left to #18 M.Barbee QB hurried by #93 V.Obi. 2-10 TXST25 No Huddle-Shotgun #3 L.Hatcher sacked for loss of 9 yards to the TXST16 (#41 B.Miller). 3-19 TXST16 No Huddle-Shotgun #28 J.Jeter rush right for 2 yards gain to the TXST18 (#41 B.Miller; #19 A.McCarty). 4-17 TXST18 #99 S.O'Kelly punt 32 yards to the TXST50, out of bounds at TXST50. 3 plays, -7 yards, 01:33 Baylor drive starts at 12:46 1-10 TXST50 No Huddle #12 B.Shapen pass complete deep left to #21 J.Fleeks for 45 yards to the TXST05 (#5 D.Mask), 1ST DOWN. P20 #5 D.Mask injured on the play. TXST05 No Huddle #29 R.Reese rush middle for 5 yards gain to the TXST00 TOUCHDOWN, clock 12:19. 1-G TXST03 #95 J.Mayers kick attempt good (H: #1 I.Power, LS: #26 G.Grimes) Texas St. 7, Baylor 42. 2 plays, 50 yards, 00:27 #99 N.Rauschenberg kickoff 65 yards to the TXST00, Touchback. Texas St. drive starts at 12:19 1-10 TXST25 No Huddle-Shotgun #22 L.Pare rush middle for 13 yards gain to the TXST38 (#28 D.Bobby; #46 T.Anyanwu), 1ST DOWN. R15 1-10 TXST38 No Huddle-Shotgun #3 L.Hatcher pass complete short right to #2 A.Hawkins for 3 yards to the TXST41 (#27 T.Williams III). 2-7 TXST41 No Huddle-Shotgun #22 L.Pare rush middle for 1 yard loss to the TXST40 (#46 T.Anyanwu). TXST40 No Huddle-Shotgun #3 L.Hatcher pass incomplete short left to #18 M.Barbee broken up by #12 A.Allen. 3-8 4-8 TXST40 #99 S.O'Kelly punt 32 yards to the BU28, out of bounds at BU28. 4 plays, 15 yards, 01:52 Baylor drive starts at 10:27 1-10 BU28 No Huddle-Shotgun #15 K.Drones rush right for 4 yards gain to the BU32 (#55 S.Tupou). BU32 No Huddle-Shotgun #0 C.Williams rush left for 7 yards gain to the BU39 (#3 K.Rodgers), 1ST DOWN. R21 2-6 No Huddle #15 K.Drones pass complete deep right to #34 J.Cameron for 14 yards to the TXST47, out of bounds at 1-10 BU39 P22 TXST47, 1ST DOWN. TXST47 No Huddle-Shotgun #0 C.Williams rush left for 1 yard gain to the TXST46 (#27 L.Harris; #37 B.Holloway). TXST46 No Huddle-Shotgun #16 H.Presley rush right for 2 yards gain to the TXST44 (#1 R.Hockley). TXST47 1-10 2-9 3-7 TXST44 No Huddle-Shotgun #15 K.Drones rush right for 1 yard gain to the TXST43 (#55 S.Tupou; #8 J.Revels). TXST43 #1 I.Power punt 43 yards to the TXST00, Touchback. 4-6 6 plays, 29 yards, 03:58 Texas St. drive starts at 06:29 1-10 TXST20 No Huddle-Shotgun #20 J.Berry rush middle for 4 yards gain to the TXST24 (#33 W.Williams). TXST24 No Huddle-Shotgun #20 J.Berry rush middle for 2 yards gain to the TXST26 (#97 C.Lanz). 2-6 TXST26 No Huddle-Shotgun #20 J.Berry rush right for 3 yards gain to the TXST29 (#41 B.Miller) 3-4 TXST29 #99 S.O'Kelly punt 43 yards to the BU28 #18 J.Nabors return 24 yards to the TXST48 (#17 J.Ortega-Jones). 4-1 3 plays, 9 yards, 02:14 Baylor drive starts at 04:15 1-10 TXST48 No Huddle-Shotgun #21 J.Fleeks rush middle for 11 yards gain to the TXST37 (#4 A.Edwards, Jr.), 1ST DOWN. R23 Shotgun #21 J.Fleeks rush right for 5 yards gain to the TXST32 (#54 L.Bell), out of bounds PENALTY BU Holding (#6 1-10 TXST37 G.Holmes) 10 yards from TXST37 to TXST47. NO PLAY. 1-20 TXST47 No Huddle-Shotgun #21 J.Fleeks rush right for 3 yards gain to the TXST44 (#54 L.Bell). 2-17 TXST44 No Huddle-Shotgun #21 J.Fleeks rush right for 13 yards gain to the TXST31 fumbled by #21 J.Fleeks at TXST36 forced by #33 B.Bell recovered by TXST #2 K.Anderson at TXST31, End Of Play. 3 plays, 17 yards, 01:44 Texas St. drive starts at 02:31 1-10 TXST31 No Huddle-Shotgun #20 J.Berry rush middle for 14 yards gain to the TXST45 (#28 D.Bobby), 1ST DOWN. **R16** TXST45 No Huddle-Shotgun #20 J.Berry rush middle for 3 yards gain to the TXST48 (#97 C.Lanz). 1-10 2-7 TXST48 No Huddle-Shotgun #20 J.Berry rush left for 7 yards gain to the BU45 (#31 G.Speaks; #91 J.Player), 1ST DOWN. R17 1-10 BU45 No Huddle-Shotgun #20 J.Berry rush middle for 2 yards gain to the BU43 (#91 J.Player). No Huddle-Shotgun #20 J.Berry rush left for 1 yard gain to the BU42 (#46 T.Anyanwu). 2-8 BU43 5 plays, 27 yards, 02:31 Time 1st Downs Conversions Summary Score Poss R Ρ т 3rd 4td Rushing Passing Penalties Х



3

3

0

14

08:10

06:50

Texas St.

Baylor

0

3

0

0

3

6

0-3

0-1

0-0

0-0

12-41

10-99

1-3-0-3

3-3-0-76

0-0

1 - 10



FOURTH QUARTER									TXST				BU		
Score									0				14		
FIRST DOWNS									3				6		
RUSHES-YARDS (NET	<b>[</b> )								12-41				10-9	9	
PASSING YDS (NET)									3				76		
Passes Cmp-Att-Int									1-3-0				3-3-	0	
TOTAL OFFENSE PLA	AYS-YAF	DS							15-44				13-17	75	
Fumble Returns-Yards									0-0				0-0		
Punt Returns-Yards									0-0				1-24	1	
Kickoff Returns-Yards									0-0				0-0		
Interception Returns-Ya	ards								0-0				0-0		
Punts (Number-Avg)									3-35.7				1-43	0	
Fumbles-Lost									0-0				1-1		
Penalties-Yards									0-0				1-1(	)	
Possession Time									08:10				06:5	0	
Third-Down Conversion	s								0 of 3				0 of	1	
Fourth-Down Conversion	ns								0 of 0				0 of	0	
Red-Zone Scores-Char	ces								0-0				1-1		
	т	EXAS	S ST.							BAYL	OR				
Rushing	No.	Gain	Loss	Net	TD	Lg	Avg	Rushing	No.	Gain	Loss	Net	TD	Lg	Avg
Josh Berry	8	36	0	36	0	14	4.5	Richard Reese	2	57	0	57	2	52	28.5
Lincoln Pare	2	13	1	12	0	13	6.0	Josh Fleeks	3	27	0	27	0	13	9.0
Jahmyl Jeter	1	2	0	2	0	2	2.0	Craig Williams	2	8	0	8	0	7	4.0
Layne Hatcher	1	0	9	-9	0	0	-9.0	Kyron Drones	2	5	0	5	0	4	2.5
Passing	C-A-I	Y	′ds T	D	Long		Sack	Passing	C-A-	I Y	′ds	TD	Lon	g	Sack
Layne Hatcher	1-3-0		3	0	3		1	Blake Shapen	2-2-0	) (	62	0	45		0
								Kyron Drones	1-1-0	)	14	0	14		0
Receiving	TAR	No.	Yards	YA	C 1	D	Long	Receiving	TAR	No.	Yards	s Y	AC	TD	Long
Ashtyn Hawkins	1	1	3	4	Ļ	0	3	Josh Fleeks	1	1	45	3	2	0	45
Marcell Barbee	2	0	0	0	)	0	0	<b>Richard Reese</b>	1	1	17	1	8	0	17
								Josh Cameron	1	1	14		1	0	14
Punting	No.	Yds	Avg	Lon	ig I	In20	ТВ	Punting	No.	Yds	Avg	Lo	ng	In20	тв
Seamus O'Kelly	3	107	35.7	43	-	0	0	Issac Power	1	43	43.0	4	3	0	1
Punt Returns	No.		Yards	1	ΓD	L	.ong	Punt Returns	No.		Yards		TD	L	.ong
							<u> </u>	Jordan Nabors	1		24		0		24
Kick Returns	No.		Yards	٦	ГD	L	ong	Kick Returns	No.		Yards		TD	L	ong
Tackles	UA-A	1	Total	5	Sacks		TFL	Tackles	UA-	A	Total		Sacks	;	TFL
DeJordan Mask	2-0		2		0.0		0.0	Brooks Miller	2-1		3		1.0		1.0
Sione Tupou	1-1		2		0.0		0.0	Tony Anyanwu	2-1		3		0.0		1.0
Alonzo Edwards, Jr.	1-0		1		0.0		0.0	Cooper Lanz	2-0		2		0.0		0.0
	1-0		1		0.0		0.0	Devyn Bobby	1-1		2		0.0		0.0
Ben Bell					0.0		0.0	201,11 2000			-		0.0		0.0
Ben Bell Qtr Time Scoring P															V-H

