

SCORE BY QUARTERS

Team	1st	2nd	3rd	4th	Total
Idaho St.	7	7	7	7	28
Utah St.	7	44	14	13	78

SCORING SUMMARY

Qtr	Time	Scoring Play	V-H
1st	14:33	USU - #2 R.Briggs 58 yd rush (#59 W.Testa kick), 2-65, 00:27	0-7
1st	10:59	ISU - #15 C.Fredrickson 9 yd pass from #1 J.Cooke (#35 T.Kopcho kick), 7-75, 03:34	7-7
2nd	14:51	USU - #6 D.Booth 8 yd rush (#59 W.Testa kick), 8-80, 02:40	7-14
2nd	12:09	USU - #6 D.Booth 40 yd rush (#59 W.Testa kick), 3-67, 01:25	7-21
2nd	06:35	USU - #0 T.Vaughn 4 yd pass from #5 C.Legas (#59 W.Testa kick), 11-75, 04:02	7-28
2nd	05:44	USU - #6 I.Larsen 47 yd interception return (rush failed), 00:51	7-34
2nd	05:24	USU - #1 J.Royals 20 yd pass from #5 C.Legas (#89 E.Nimrod kick), 1-20, 00:07	7-41
2nd	04:08	USU - #3 R.Faison 60 yd rush (#89 E.Nimrod kick), 2-60, 00:19	7-48
2nd	00:16	ISU - #15 C.Fredrickson 15 yd pass from #7 H.Hays (#35 T.Kopcho kick), 10-75, 03:52	14-48
2nd	00:01	USU - #89 E.Nimrod 37 yd FG, 1-0, 00:05	14-51
3rd	08:58	USU - #0 T.Vaughn 5 yd pass from #16 L.Williams (#89 E.Nimrod kick), 11-62, 03:48	14-58
3rd	03:58	USU - #4 M.Davis 47 yd pass from #16 L.Williams (#89 E.Nimrod kick), 2-46, 00:32	14-65
3rd	00:00	ISU - #14 M.Shulikov 12 yd pass from #7 H.Hays (#35 T.Kopcho kick), 11-75, 03:58	21-65
4th	09:15	ISU - #5 R.Hunter 1 yd rush (#35 T.Kopcho kick), 13-77, 00:00	28-65
4th	04:25	USU - #31 C.Jones 1 yd rush (#89 E.Nimrod kick missed), 11-63, 04:44	28-71
4th	00:54	USU - #10 J.Francois 75 yd interception return (#89 E.Nimrod kick), 03:23	28-78

TIME DETAILS

Kickoff time: 06:02 PM End of Game: 09:05 PM Total elapsed: 03:02

OFFICIALS

Referee: Gary Leeper Umpire: Curnelius Arnick Linesman: George Shoup Line judge: James Brigance Back judge: Brandon Bullock Field judge: Henry Howard Side judge: Josh Hewitt Center judge: Chris Booker Replay Official: Rodney Johnstone

WEATHER

Weather: Sunny 78 F Wind: West 8 mph





Date: Sep 09, 2023 Site: Logan, Utah Stadium: Maverik Stadium Attendance: 20034

FULL GAME

IDAHO ST.

RUSHING	No.	Gain	Loss	Net	TD	Lg	Avg
Soujah Gasu	6	32	2	30	0	16	5.0
Keoua Kauhi	6	27	0	27	0	16	4.5
Raiden Hunter	10	26	7	19	1	8	1.9
Aiden Taylor	3	13	0	13	0	9	4.3
Hunter Hays	1	9	0	9	0	9	9.0
Jordan Cooke	4	12	9	3	0	12	0.8
Totals:	30	119	18	101	1	16	3.4

PASSING			C-A	- -I	Yds	TD	Lo	ong	Sack
Jordan Cooke			20-3	0-1	185	1	2	28	2
Hunter Hays			11-1	7-0	114	2	2	21	0
Matthew Cavallero			3-6	-1	24	0	2	21	0
	Tot	als:	34-5	3-2	323	3	2	28	2
RECEIVING			TAR	No.	Yard	s Y/	AC	TD	Long
Chedon James			13	9	48	1	7	0	10
Christian Fredrickson			12	8	116	2	27	2	28
Alfred Jordan Jr.			6	4	31	1	0	0	13
Shane Dailey Jr.			4	2	26	1	2	0	21
Michael Shulikov			2	2	25		1	1	13
Cyrus Wallace			4	2	20		1	0	11
Raiden Hunter			3	2	10	1	7	0	12
Keoua Kauhi			2	2	0		2	0	1
Kaysen Isom			2	1	18		1	0	16
Soujah Gasu			1	1	17	1	7	0	17
Julian Mason			2	1	12		9	0	12
Aaron Blancas			2	0	0		0	0	0
	Tot	als:	53	34	323	1	14	3	28
PUNTING			No.	Yds	Avg	Lo	ng	In20) TB
Ross Bolger			7	283	40.4	4	6	0	1
	Tot	als:	7	283	40.4	4	6	0	1
RETURNS		Pun	t		Kicko	ff		Inter	cept
	No	Yds	s Lg	No	Yds	Lg	No	o Yd	s Lg
Chedon James	0	0	0	2	39	24	0	0	0
Deville Dickerson	0	0	0	1	20	20	0	0	0
Totals:	0	0	0	3	59	24	0	0	0

FIELD GOALS	Qtr	Tim	е	Dist	R	esult
KIOKOEEO	Na	Vaud	-	A	TD	00
KICKOFFS	No.	Yard	S /	Avg	тв	OB
Yoann Kinaga	4	178	4	44.5	0	1
Thomas Kopcho	1	35	;	35.0	0	1
ALL-PURPOSE	Rush	Rcv	KR	PR	IR	Total
Christian Fredrickson	0	116	0	0	0	116
Chedon James	0	48	39	0	0	87
Chedon James Soujah Gasu	0 30	48 17	39 0	0 0	0 0	87 47
	-			-	-	-

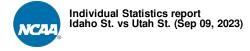
Idaho St. - Raiden Hunter 1-0, Keoua Kauhi 1-1

UTAH ST.

RUSHING		No.	Ga	in	Loss	Ne	ť	TD	Lg	Avg
Robert Briggs		9	10	D1	0	10	1	1	58	11.2
Rahsul Faison		5	9	6	1	95	;	1	60	19.0
Davon Booth		6	8	7	4	83	;	2	40	13.8
Cooper Jones		8	3	2	0	32	2	1	15	4.0
Levi Williams		4	3	0	0	30)	0	11	7.5
Cooper Legas		6	2	7	9	18	3	0	9	3.0
McCae Hillstead		2	1	8	1	17	'	0	18	8.5
Terrell Vaughn		1	4	4	0	4		0	4	4.0
То	tals:	41	39	95	15	38	0	5	60	9.3
PASSING		C)-A-	ł	Yds	TC)	Lo	ng	Sack
Cooper Legas		14	I-16	-0	125	2		2	2	1
Levi Williams		5	5-7-(C	68	2		4	7	0
McCae Hillstead		3	8-5-0	C	18	0		1	0	0
1	fotals:	: 22	2-28	-0	211	4		4	7	1
RECEIVING		TA	R	No.	Yard	ls `	YA	С	TD	Long
Terrell Vaughn		12	2	11	73		34	ŀ	2	21
Jalen Royals		4	-	3	49		12	2	1	22
Kahanu Davis		3	;	2	14		7		0	10
Micah Davis		1		1	47		13	3	1	47
Colby Bowman		2	2	1	12		2		0	12
Broc Lane		1		1	8		7		0	8
Kyrese Rowan		3	:	1	4		8		0	4
Will Monney		1		1	3		3		0	3
Davon Booth		1		1	1		5		0	1
1	fotals:	: 28	В	22	21	1	91		4	47

PUNTING			No.	Yds	Avg	Lo	ng	In20	ТВ
Stephen Kotsanlee			3	136	45.3	6	9	2	0
	Tot	als:	3	136	45.3	6	9	2	0
RETURNS		Pun	t	I	Kicko f	f	I	nterc	ept
	No	Yds	: Lg	No	Yds	Lg	No	Yds	s Lg
Micah Davis	3	16	14	0	0	0	0	0	0
Terrell Vaughn	0	0	0	1	15	15	0	0	0
Robert Briggs	0	0	0	1	50	50	0	0	0
Cooper Jones	0	0	0	1	5	5	0	0	0
Ike Larsen	0	0	0	0	0	0	1	47	47
Jaiden Francois	0	0	0	0	0	0	1	75	75
Totals:	3	16	14	3	70	50	2	122	2 75
FIELD GOALS			Qtr	Т	ime	Di	st	Re	sult
Elliott Nimrod			2nd	0	0:01	3	7	GC	DOD
KICKOFFS			No.	Ya	rds	Avg	ا	тв	OB
Elliott Nimrod			9	5	34	64.9)	6	0
Ryan Marks			3	19	94	64.7	7	0	0
ALL-PURPOSE			Rush	Rc	v KF	R P	R	IR	Total
Robert Briggs			101	0	50) ()	0	151
Rahsul Faison			95	0	0	C)	0	95
Terrell Vaughn			4	73	15	5 ()	0	92
Davon Booth			83	1	0	0)	0	84





Utah St. - Micah Davis 1-0





Rushing916Passing187Penalty10NET YARDS RUSHING101380Rushing Attempts3041Average Per Rush3.49.3Rushing Touchdowns15Yards Gained Rushing119395Yards Lost Rushing1815NET YARDS PASSING323211Completions-Attempts-Int34-53-222-28-0Average Per Completion9.5.66Passing Touchdowns34TOTAL OFFENSE YARDS424591Total offense plays6.18.6Average Gain Per Play5.18.6Fumbles: Number-Lost2.11-0	FULL GAME	ISU	USU
Passing187Pendry1360Rushing Altengis361380Rushing Altengis36141Average Per Rush3.49.3Rushing Touchdoons15Yards Canof Rushing1815Yards Canof Rushing1815Yards Canof Rushing82.322.28-0Xaverage Per Kangt5.17.5Xaverage Per Completion9.59.6Passing Touchdoons3.34.4TOTAL OFFENSE YARDS42.459.1Yards Rand Rushing5.18.6Purshing Xaverage Can Rushing0.04.5Varenge Per Completion9.59.6Passing Touchdoons3.34.5Total Offense Pars8.38.9Varenge Can Rushing0.04.5Purshing Xaverage Can Rushing0.04.5Purshing Xaverage Can Rushing0.02.2Purshing Xaverage Varia Rushing0.01.0Nerage Yards Per Puru3.51.0Inside 200.02.2Shi Yards0.03.1Nerage Yards Per Kikoli3.01.0Pari Catch3.11.0Pari Catch0.03.1Pari Catch0.03.1Purshing Xaverage Yards Per Kikoli0.03.1Nerage Yards Per Kikoli0.03.1Purshing Xaverage Yards Per Kikoli0.03.1Purshing Xaverage Per Rushing0.03.1Nerage Per R	FIRST DOWNS	28	23
Prentary10Rivery VADDS RNSING3041Average Par Bush3.49.3Rushing Toxibodows15Yards Gained Rushing19395Yards Gained Rushing1815NET VADDS PASSING323211Completions Attompts Int945 9.22280Average Par Completion9.59.6Passing Toxibodows34Completions Attompts Int9.59.6Passing Toxibodows34Completions Attompts3.49.0Completions Attompts9.34.6Passing Toxibodows3.44.0Contal dense pays6.18.6Average Cain Per Play5.18.6Passing Toxibodows9.04.35Paratiles Number-Lot2.11.0Paratiles Number-Rust0.04.35Paratiles Number-Rust0.01Paratiles Number-Rust0.01Paratiles Number-Rust0.01Rust Par Play5.1312.778Average Par Kloyfi2.214.12Stards01Stards01Net Yards0.01Rust Par Play3.01Net Yards0.01Rust Par Play3.01Net Yards0.01Net Yards0.03.1Net Yards0.05.3Net Yards0.05.3Net Yards0.0<	Rushing	9	16
NET YADDS RUSHING101380Rushing Atempts3841Rushing Touchdoms18Rushing Touchdoms18Yards Gaind Rushing1815Yards Gaind Rushing1815Yards Gaind Rushing8322280Completions Attempts Int34-53222280Average Per Completion9.59.6Passing Touchdoms9.59.6Passing Touchdoms9.59.6Average Per Completion9.59.6Passing Touchdoms8.369Total affense plays8.18.8Furndese plays8.18.8Furndese plays8.18.6Purte YADDS2.21.0Purte YADDS7.2833.18Rushing Atempts9.04.24Furndese Plays5.18.8Furndese Park0.01.0Purte YADDS7.2833.18Net Yands Per Purt3.51.0Inside 2000Stards01.0Fair Catch31Net Yands Per Kikoff2.241.2Net Yands Per Kikoff0.03.16Net Yands Per Kikoff0.03.16Fair Catch Yands0.00Parket Per Kikoff0.00Average Per Return0.00.0Average Per Return0.00.0Average Per Return0.00.0Average Per Return0.336.61 <td< td=""><td>Passing</td><td>18</td><td>7</td></td<>	Passing	18	7
Rushing Nationpis3041Average Per Rush3.49.3Average Per Rushing15Yards Gained Rushing19395Yards Gained Rushing1815Net Y ARDS PASSING23211Completions-Attempt-Int24-55.222:28.0Average Per Attempt-Int6.17.5Average Per Completion9.59.6Passing Touchdowns34TOTAL OFFENSE YARDS28.368Average Re Completion6.18.5Passing Touchdowns34TOTAL OFFENSE YARDS6.04.55Passing Touchdowns3.368Average Re Completion6.18.6Passing Touchdowns3.46.9Average Varits Par Part6.04.55Purtiss YARDS7.2833.138Average Varits Per Punt35.345.3Inside 2001Stards01Touchboks10Fair Catch Yards01Average Yards Per Punt3.52.1Average Yards Per Klooff2.241.2Touchboks03.160Purt returns: Number Yards06Pari Catch Yards00Pari Catch Yards03.160Average Per Return0.93.160Average Per Return0.93.160Average Per Return0.93.160Average Per Return0.90.0Pari Cat	Penalty	1	0
Average Per Rush3.49.3Bushing Touchdowns15Yards Garde Rushing119395Yards Cairde Rushing1815Der Y ANDS PASSING32322.28.0Completions-Attempts-Init34.55.222.28.0Average Per Attempt6.17.5Average Per Attempt6.17.5Average Per Attempt3.04Ortal. OFFENSE Y ANDS3.04Vards Garde Marken2.11.0Total Offense plays3.068Average Gard Per Pay5.18.6Fumbles: Number-Lost2.11.0Purst-NARDS7.833.6Average Yards Per Part35.345.3Average Yards Per Part35.345.3Inside Situmber Yards02Devalues: Number-Lost3.10Purst-NARDS3.41.0Average Yards Per Part35.345.3Inside Situmber Yards02Sita Yards Per Rust3.11.2Tourbiacks10Fair catch31Average Yards Per Kickoff2.241.2Average Yards Per Kickoff2.241.2Average Yards Per Kickoff3.03.5Average Yards Per Kickoff0.06Pair Catch Yards0.03.6Average Yards Per Kickoff0.03.3Average Yards Per Kickoff0.03.3Average Yards Per Kickoff0.03.3Av	NET YARDS RUSHING	101	380
Average Per Rushin3.49.3Marking Toucklowins15Yards Gained Rushing119395Yards Lait Rushing8222.11Completions-Attempts-Int34.5222.28.0Average Per Attempts-Int34.539.6Average Per Attempt6.17.5Average Per Attempt6.59.6Passing Toucklowins34Total OFFENSE YARDS424591Total offense plays6.368Average Gain Per Play5.18.6Fumbles: Number-Lost2.110.0Purster Strate Print0.445.3Vareage Varia Per Play3.345.3Naverage Varia Per Play3.345.3Naverage Varia Per Play3.345.3Naverage Varia Per Play3.43.0Naverage Varia Per Play3.345.3Naverage Varia Per Play3.345.3Naverage Varia Per Play3.345.3Naverage Varia Per Play3.43.0Naverage Varia Per Play3.43.0Naverage Varia Per Play3.345.3Inside Stat1.07.0Stat Stat Per Play3.01.0Naverage Varia Per Play3.01.0Naverage Varia Per Nush3.01.0Naverage Varia Per Nush3.01.0Naverage Varia Per Nush3.01.0Naverage Varia Per Nush3.01.0Naverage Varia Per Nush3.03.0Na	Rushing Attempts	30	41
Fighting Touchdowns15Yards Galmed Pushing19395Yards Galmed Pushing1815NET YARDS PASSING223211Completions Attempts-Int284-58-222228-00Average Per Attempt6.17.5Average Per Attempt6.17.5Average Per Completions3.34TOTAL OFFENSE YARDS242991Total offeres pays3.368Average Galm Per Play5.18.6Total offeres pays0.04.55PUNTS YARDS7.2833.138Average YardDS7.2833.138Average YardDS0.02Stor YardS0.01Ner YardS0.01Incide 200250.4 YardS0.01Touchbacks10Fair catch31Ner YardS Per Kickoff22.644.8Ner YardS Per Kickoff22.644.8Ner YardS Per Kickoff24.664.8Ner YardS Per Kickoff0.05.3Kickoff Per Kickoff0.05.3Vaerage VardS Per Kickoff0.05.3Kickoff Per Kickoff0.05.3Kickoff Per Kickoff0.05.3Vaerage VardS Per Kickoff0.00.0Vaerage VardS Per Kickoff0.05.3Kickoff Per Kickoff0.00.0Vaerage VardS Per Kickoff0.00.0Vaerage VardS Par Cickoff0.400.0		3.4	9.3
Yards Los Flushing1815NET VARDS PASSING28211Completions-Attempts Int34-53-222.860Average Per Completion9.59.6Passing Touchdowns34Vardsge Per Completion9.59.6Passing Touchdowns34Total offense plays8369Average Per Completion2.11.0Total offense plays8369Average Re Completions2.11.0Penalties: Number-Lost2.11.0Penalties: Number-Lost7.833.136Average Yards Per Punt40.445.3Average Yards Per Punt35.345.3Inside 2002So Yards01Touchbacks10Fair catch31.2Net Yards Per Kickoff2.241.2Touchbacks06Fair Catch Yards0.05.3Average Yards Per Kickoff2.66.4.3Net Yards Per Kickoff3.66.1Average Per Retum0.05.3Ner Galer Per Retum<		1	5
NET VARDS PASSING323211Completions-Attempt3453222280Average Per Attempt6.17.5Average Per Attempt9.59.6Passing Touchdowns9.34TOTAL OFFENSE VARDS424591Total offense plays43.8691Average Gain Per Nay5.18.6Fundese Number-Lost2.11.0Panalites: Kunher-Vards0.04.35PuntS-VARDS7.2833136Average Gain Per Play5.18.6Average Gain Per Play5.34.5Average Yards Per Punt6.53.4Notage Yards Per Punt5.34.5Touchbacks10Fair catch3.11CockCOFF-VARDS2.211.2Net Wards Per Kickoff2.664.8Net Wards Per Kickoff2.664.8Net Wards Per Kickoff2.664.8Net Wards Per Kickoff2.63.70Average Per Return0.05.3Kickoff ettoms: Number/Vards-TD0.40-03.60Average Per Return0.10Kickoff ettoms: Number/Vards-TD0.40-03.60Average Per Return0.74.00.0Average Per Return0.74.00.0Average Per Return0.74.00.0Average Per Return0.3.36.6Fourter0.3.36.6Fourter0.3.36.6Fourter0.3.36.6Fourter<	Yards Gained Rushing	119	395
Completions-Attempts-Init34-83-222-8-0Average Per Completion9.159.6Passing Touchdowns34Passing Touchdowns34Total OrfenSRE XANDS8.889Average Der Completion5.18.6Total offenSRE XANDS5.18.6Total offenSRE XANDS7.2833.136Average Gain Per Play0.04.35Purntise: Number-Yards0.04.35Purntise: Namber-Yards0.02DUNTS-YANDS7.2833.136Average Yards Per Punt40.445.3Not Yards Per Punt35.345.3Touchbacks01Touchbacks10Fair catch31.7Average Yards Per Kickoff42.664.8Net Yards Per Kickoff2.241.2Touchbacks06Fair Catch Yards0.03.160Average Per Return0.05.3Average Per Return0.05.160Average Per Return0.03.160Average Per Return0.00.0Catch Yards0.00.0Average Per Return0.60<	-	18	15
Average Per Attempt6.17.5Average Per Completion9.59.6Passing Touchdowns34Tot AL OFFENSE YARDS424591Total offense plays8.366Average Gain Per Play5.18.6Fundies: NumberLost2.11.0Punters: NumberYards7.2833.136Punters: NumberYards04.35Punters: NumberYards02Naverage Yards Per Punt36.345.3Naverage Yards Per Punt35.345.3Touchbacks10Touchbacks10Solv Yards5.21312.778Naverage Yards Per Kickoff2241.2Touchbacks06Pair catch06Pair catch07.4Not Yards Per Kickoff0.03.160Not Yards Per Kickoff0.03.160Punt returns: Number-Yards-TD0.03.160Not Yards Per Kickoff19.723.3Intercaptions: Number-Yards-TD0.00Average Per Return0.00Notards00Pair catch Yards00Pair catch Yards00Pair catch Yards0.00Pair catch Yards0.00Pair Catch Yards0.00Pair Catch Yards0.00Pair Catch Yards0.00Pair Catch Yards0.00Pair Catch Yards0.0 <td>NET YARDS PASSING</td> <td>323</td> <td>211</td>	NET YARDS PASSING	323	211
Average Per Attempt6.17.5Average Per Completion9.59.6Passing Touchdowns3.042Total offense plays8.396Average Gain Per Play5.18.6Fundies: NumberLost2.11.0Punters: NumberVards0.04.35Punters: NumberVards0.04.35Punters: NumberVards0.02.0Average Vards Per Punt35.345.3Inside 2002So Yards01Touchbacks10Fair catch3.01Net Yards Per Vickoff2.241.2Touchbacks06Fair catch3.01Not Yards Per Kickoff2.241.2Not Yards Per Kickoff2.03.160Net Yards Per Kickoff3.070.0Average Par Kickoff3.070.0Average Per Rickoff0.03.160Average Per Return0.03.0Not Marks Per Kickoff2.33.0Average Per Return0.00Average Per Return0.3 <td>Completions-Attempts-Int</td> <td>34-53-2</td> <td>22-28-0</td>	Completions-Attempts-Int	34-53-2	22-28-0
Average Per Completion 9.5 9.6 Passing Touchdowns 3 4 Passing Touchdowns 3 9 Total OFERS VARDS 83 99 Average Gain Per Play 5.1 8.6 Fumbles: Number-Vards 0.0 4.35 PuntRS* Vards 0.0 4.35 Average Gain Per Play 35.3 45.3 Net Yards Per Punt 40.4 45.3 Inside 20 0 2 50 + Yards Per Punt 36.3 1 Touchbacks 0 1 1 Touchbacks 0 1 1 Fair Catch Yards 0.0 2 44.3 Net Yards Per Kickoff 2.6 64.8 3 Net Yards Per Kickoff 2.6 64.3 3 1 Touchbacks 0 74 2 41.2 Touchbacks 0 6 5.3 3 Net Yards Per Kickoff 2.6 64.3 3 3 6		6.1	7.5
Passing Touchdowns34TOTA LOFFENSE YARDS424591TOtal offense plays8369Average Gain Per Play5.18.6Pumbles: Number-Vards0.04.35Pumbles: Number-Yards0.04.35Pumts-Yards Per Punt35.345.3Naverage Vards Per Punt35.345.3Naverage Vards Per Punt35.345.3Insida 2001Touchbacks10Fair catch31Net Yards Per Punt6.45.213Touchbacks10Fair catch31Net Yards Per Kickoff2.241.2Net Yards Per Kickoff2.241.2Touchbacks06Fair Catch Per Kickoff0.05.3Net Yards Per Kickoff2.93.70Punt returns: Number YardsTD0.06.3Average Per Return19.723.3Interceptions: Number YardsTD0.02.2Fundle Returns: Number YardsTD0.02.2Fundle Returns: Number YardsTD0.02.2Fundle Returns: Number YardsTD0.00Possession7.63.10Stouter0.00.0Possession0.00.0Possession0.00.0Possession0.00.2Stouter0.10.0Stouter0.00.0Possession0.00.0Stouter0.00.0 <td>-</td> <td>9.5</td> <td>9.6</td>	-	9.5	9.6
Total offense jays424591Total offense plays8369Average Gain Per Play5.18.6Fumbles: Number-Lost2.11.0Penalties: Number-Yards0.04.35PUNTS-YARDS7.2833-136Average Vards Per Punt35.345.3Nu Yards Per Punt35.345.3Inside 200250 + Yards01Touchbacks10Fair catch31KICKOFF-YARDS5.21312.778Average Yards Per Kickoff42.664.8Net Yards Per Kickoff2241.2Touchbacks06Fair catch31Net Yards Per Kickoff42.664.8Net Yards Per Kickoff0.05.3Yards Per Kickoff0.03.160Punt returns: Number-Yards-TD0.003.3Yaverage Per Return19.723.3Yaverage Per Return19.723.3Yaverage Per Return0.00Possession Time27.3726.29Yard Quarter03.306.11Yard Quarter03.306.51Turid-Zour Conversions3.36.6Touchbacks3.36.6Touchbacks3.36.6Touchbacks3.36.6Touchbacks3.36.6Touchbacks3.36.6Touchbacks3.36.6Touchbacks3.36.6Touchbac		3	4
Average Gain Per Play5.18.6Fundbes: Number-Lost2-11-0Pundties: Number-Yards0.04.35PUNTS-YARDS7.2833.136Average Yards Per Punt40.445.3Net Yards Per Punt35.345.3Inside 200250 + Yards01Touchbacks10Fair catch31KICKOFF-YARDS5-21312.778Average Yards Per Klokoff2241.2Yards Per Klokoff2241.2Touchbacks06Fair Catch Yards06Punt returns: Number-Yards-TD0-0-03.16-0Average Per Rickoff3.93.70-0Average Per Rickoff9.03.0Klokoff returns: Number-Yards-TD0-0-03.16-0Average Per Return19.723.3Interceptions: Number-Yds-TD0-0-02.122.2Furble Returns: Number-Yds-TD0-0-01.0-0Miscellaneous Yards000Possession Time27.3726:291st Quarter0.3.366:1Yard Quarter0.3.366:51Yard Quarter0.366:51Tourbown Conversions1.22.2Red-Zone Socce-Chances3.366Fiel dogals0.366:51Fiel dogals0.366:51Fiel dogals0.366:51Fiel dogals0.364Touchbarke1.4910 <td>TOTAL OFFENSE YARDS</td> <td>424</td> <td>591</td>	TOTAL OFFENSE YARDS	424	591
Average Gain Per Play5.18.6Fundbes: Number-Lost2-11-0Pundties: Number-Yards0.04.35PUNTS-YARDS7.2833.136Average Yards Per Punt40.445.3Net Yards Per Punt35.345.3Inside 200250 + Yards01Touchbacks10Fair catch31KICKOFF-YARDS5-21312.778Average Yards Per Klokoff2241.2Yards Per Klokoff2241.2Touchbacks06Fair Catch Yards06Punt returns: Number-Yards-TD0-0-03.16-0Average Per Rickoff3.93.70-0Average Per Rickoff9.03.0Klokoff returns: Number-Yards-TD0-0-03.16-0Average Per Return19.723.3Interceptions: Number-Yds-TD0-0-02.122.2Furble Returns: Number-Yds-TD0-0-01.0-0Miscellaneous Yards000Possession Time27.3726:291st Quarter0.3.366:1Yard Quarter0.3.366:51Yard Quarter0.366:51Tourbown Conversions1.22.2Red-Zone Socce-Chances3.366Fiel dogals0.366:51Fiel dogals0.366:51Fiel dogals0.366:51Fiel dogals0.364Touchbarke1.4910 <td>Total offense plays</td> <td>83</td> <td>69</td>	Total offense plays	83	69
Fundbes: Number-Yards 2-1 1-0 Penalise: NumberYards 0-0 435 PUNTS-YARDS 7.283 3-136 Average Yards Per Punt 40.4 45.3 Net Yards Per Punt 35.3 45.3 Inside 20 0 2 50- Yards 0 1 Touchbacks 1 0 Fair catch 3 1 KICKOFF-VARDS 5.213 12.778 Average Yards Per Kickoff 22 41.2 Not Yards Per Kickoff 24.6 64.8 Net Yards Per Kickoff 0 6 Fair Catch Yards 0 74 Purt reture: Number-Yards-TD 0-00 3.16-0 Average Per Return 0.0 74 Purt reture: Number-Yards-TD 0-00 22 Kockoff troum: Sumber-Yards-TD 0-00 0 Average Per Return 0.0 0 Net Segin Time 27.37 2629 131 Quarer 07.40 72.0		5.1	
Penalties: Number/Yards0-04-35PUNTS-VARDS7.2833.136Net Yards Per Punt40.445.3Net Yards Per Punt35.345.3Inside 200250- Yards01Touchbacks10Fair catch31KICKOFF-VARDS5.21312-778Average Yards Per Kickoff42.664.8Net Yards Per Kickoff2241.2Touchbacks06Fair catch06Fair Catch Yards074Punt returns: Number-Yards-TD0-003.16-0Average Per Return0.05.3Kickoff returns: Number-Yds-TD0-003.70-0Average Per Return19.723.3Interceptions: Number-Yds-TD0-0-01.40Miscelancous Yards00Possession Time27.3726:291st Quarter0.33506:51Turd-Yards7.465.10Fourth-Down Conversions7.465.10Fourth-Down Conversions7.465.10Fourth-Down Conversions7.433.66Field gaals3.36.61Field gaals3.36.61Field gaals6.36.61Field gaals6.36.61Field gaals6.36.61Field gaals6.36.61Field gaals6.36.61Field gaals6.36.61Field gaals6.49.10 </td <td>Fumbles: Number-Lost</td> <td></td> <td></td>	Fumbles: Number-Lost		
PUNTS-YARDS7.2833.136Average Yards Per Punt0.045.3Inside 200250- Yards01Touchbacks10Fair catch31KICKOFF-YARDS521312.778Nevrage Yards Per Kickoff2241.2Touchbacks06Fair catch2241.2Nevrage Yards Per Kickoff0.06Fair Catch Yards0.06Fair Catch Yards0.05.3Nevrage Per Ritum0.05.3Nevrage Per Retum0.05.3Nevrage Per Retum0.02.122.2Average Per Retum0.02.122.2Furbel Returns: Number-Yds-TD0.00Nevrage Per Retum0.00Nevrage Ter Retum0.00Nevrage Ter Return0.00Nevrage Ter Return0.00Nevrage Ter Return0.00Nevrage Ter Return0.00Nevrage Ter Return0.00Nevrage Ter Return0.00Nevrage Ter Return0.30Nevrage Ter Return0.30Nevrage Ter Return0.30Nevrage Ter Return <td>Penalties: Number-Yards</td> <td></td> <td></td>	Penalties: Number-Yards		
Average Yards Per Punt40.445.3Net Yards Per Punt55.345.3Inside 200250+ Yards01Touchbacks10Fair catch31KICKOFF-YARDS521312-778Average Yards Per Kickoff42.664.8Net Yards Per Kickoff2241.2Touchbacks06Fair Catch Yards06Fair Catch Yards03.16-0Average Per Return0.05.3Kickoff returns: Number-Yards-TD0-0-02.122.2Punt returns: Number-Yards-TD0-0-02.122.2Funderequinos: Number-Yards-TD0-0-02.122.2Funde Return0.73728.629Funde Returns: Number-Yards-TD0-0-00Moscellaneous Yards00Possession Time27.3728.6291st Quarter07.3906.014th Quarter07.3906.51Third-Dour Conversions7.165.10Fourth-Down Conversions7.165.10Fourth-Down Conversions3.36.6Touchbowns3.36.6Touchbowns3.36.6Sacka By: Number-Yards0.31.6Sacka By: Number-Yards1.82.9PAT Kicks4.49.10PAT Kicks4.49.10PAT Kicks4.49.10PAT Kicks4.49.10PAT Kicks0.00.1PAT Kicks <td>PUNTS-YARDS</td> <td></td> <td></td>	PUNTS-YARDS		
Net Yards Per Punt1 35.3 45.3 Inside 20 0 2 50+ Yards 0 1 Touchbacks 1 0 Fair catch 3 1 KCKOFF-YARDS 5213 12-778 Average Yards Per Kickoff 42.6 64.8 Net Yards Per Kickoff 22 41.2 Touchbacks 0 6 Fair Catch Yards 0 74 Punt returns: Number-Yards-TD 0-0-0 3-16-0 Average Per Return 0.0 5.3 Kickoff returns: Number-Yds-TD 3590 3-70-0 Average Per Return 19.7 23.3 Interceptions: Number-Yds-TD 0-0-0 0 Miscellaneous Yards 0 0 Possession Time 27:37 26:29 1st Quarter 07:40 07:20 2nd Quarter 03:35 06:61 3rd Quarter 33:3 66 Third-Down Conversions 7-16 5-10 Fourt			
Inside 20 0 2 50+ Yards 0 1 Touchbacks 1 0 Fair catch 3 1 KKCOFF-YARDS 5213 12-778 Average Yards Per Kickoff 22 41.2 Touchbacks 0 6 Fair Catch Yards 0 6 Fair Catch Yards 0 6 Fair Catch Yards 0 74 Punt returns: Number-Yards-TD 0-0 3-16-0 Average Per Return 0.0 5.3 Kickoff returns: Number-Yds-TD 3-59-0 3-70-0 Average Per Return 19.7 23.3 Interceptions: Number-Yds-TD 0-0.0 1-00 Miscellaneous Yards 0 0 Possesion Time 27.3 26:29 1st Quarter 07:40 07:20 2rd Quarter 08:43 06:17 3rd Quarter 03:3 06:51 Fourth-Down Conversions 1-2 22 Red-Zone Scores-Chances	-		
50+ Yards 0 1 Touchbacks 1 0 Fair catch 3 1 KCKOFF-YARDS 5/213 12-778 Average Yards Per Kickoff 42.6 64.8 Net Yards Per Kickoff 0 6 Touchbacks 0 6 Fair Catch Yards 0 74 Punt returms: Number Yards-TD 0.0 3-16.0 Average Per Returm 3.5 3-70.0 Average Per Returm 3.5 3-70.0 Average Per Returm 9.0 2.3.3 Interceptions: Number Yds-TD 0-0.0 2.122.2 Fumble Returms: Number Yds-TD 0-0.0 1.0.0 Miscellaneous Yards 0 0 0 Possession Time 27:37 28:29 1.1 St Quarter 07:30 06:01 4.1 Autorer 07:39 06:01 4.1 Autorer 07:30 06:01 1.2 2.2 Autorer 03.3 6-6 1.			
Touchbacks 1 0 Fair catch 3 1 KICKOFF-YARDS 5213 12-778 Average Yards Per Kickoff 42.6 64.8 Net Yards Per Kickoff 22 41.2 Touchbacks 0 6 Fair Catch Yards 0 0 Prun returns: Number-Yards-TD 0-00 3-16-0 Average Per Return 0.0 5.3 Kickoff returns: Number-Yds-TD 0-00 2122-2 Fumble Returns: Number-Yds-TD 0-00 2132-2 Fumble Returns: Number-Yds-TD 0-00 2122-2 Fumble Returns: Number-Yds-TD 0-00 0 Miscellaneous Yards 0 0 0 Possession Time 27:37 26:29 11 1st Quarter 07:40 07:20 21 2nd Quarter 08:43 06:17 37 3rd Quarter 03:35 06:51 11 Fuirb-Down Conversions 1:2 22 22 Red Zone Scores-Chances			
Fair catch 3 1 KICKOFF-YARDS 5-213 12-778 Average Yards Per Kickoff 42.6 64.8 Net Yards Per Kickoff 22 41.2 Touchbacks 0 6 Fair Catch Yards 0 74 Punt returms: Number-Yards-TD 0-0-0 316-0 Average Per Returm 0.0 5.3 Kickoff frutums: Number-Yds-TD 3-58-0 3-70-0 Average Per Returm 19.7 23.3 Interceptions: Number-Yds-TD 0-0-0 122-2 Fumble Returms: Number-Yds-TD 0-0-0 0 Miscellareous Yards 0 0 0 Possession Time 27:37 26:29 151 1st Quarter 07:40 07:20 212 2nd Quarter 08:43 06:11 33 3rd Quarter 03:5 06:51 141 Hub-Quarter 03:3 66:11 141 Field goals 3:3 66:11 151 Furth-Down Con			
KICKOFF-YARDS 5-213 12-778 Average Yards Per Kickoff 42.6 64.8 Net Yards Per Kickoff 22 41.2 Touchbacks 0 6 Fair Catch Yards 0 74 Punt returns: Number-Yards-TD 0-0-0 3.16-0 Average Per Return 0.0 5.3 Kickoff returns: Number-Yds-TD 3-59-0 370-0 Average Per Return 19.7 23.3 Interceptions: Number-Yds-TD 0-0-0 2-122-2 Fumble Returns: Number-Yds-TD 0-0-0 0 Miscellaneous Yards 0 0 Possession Time 27:37 26:29 1 st Quarter 07:40 07:20 2 nd Quarter 08:43 06:17 3 rd Quarter 03:35 06:51 Third-Down Conversions 7-16 5-10 Fourth-Down Conversions 3-3 5-6 Field goals 0-3 1-6 Sacks By: Number-Yards 1-8 2-9 PAT Kicks <td< td=""><td></td><td></td><td></td></td<>			
Average Yards Per Kickoff 42.6 64.8 Net Yards Per Kickoff 22 41.2 Touchbacks 0 6 Fair Catch Yards 0 74 Punt returns: Number-Yards-TD 0-0-0 3.16-0 Average Per Return 0.0 5.3 Kickoff returns: Number-Yds-TD 3-59-0 3-70-0 Average Per Return 19.7 23.3 Interceptions: Number-Yds-TD 0-0-0 1-0-0 Miscellaneous Yards 0 0 0 Possession Time 27.37 26:29 1 1st Quarter 07:40 07:20 21 2nd Quarter 08:43 06:17 33 3rd Quarter 03:35 06:51 1 Fuit-Down Conversions 7-16 5-10 1 Fourt-Down Conversions 7-16 5-10 1 Fuit-Down Conversions 7-16 5-10 1 Fourt-Down Conversions 7-16 5-10 1 Fuit-Down Conversions 3-3			· ·
Net Yards Per Kickoff 22 41.2 Touchbacks 0 6 Fair Catch Yards 0 74 Punt returns: Number-Yards-TD 0-0-0 3-16-0 Average Per Return 0.0 5.3 Kickoff returns: Number-Yds-TD 3-59-0 3-70-0 Average Per Return 19.7 23.3 Interceptions: Number-Yds-TD 0-0-0 2-122-2 Fumble Returns: Number-Yds-TD 0-0-0 1-0-0 Miscellaneous Yards 0 0 0 Possession Time 27:37 26:29 151 Quarter 07:40 07:20 2nd Quarter 07:39 06:01 3 3 3 3rd Quarter 07:39 06:01 3 3 3 Fourth-Down Conversions 7-16 5-10 3			
Touchbacks 0 6 Fair Catch Yards 0 74 Punt returns: Number-Yards-TD 0-00 3-16-0 Average Per Return 0.0 5.3 Kickoff returns: Number-Yds-TD 3-59-0 3-70-0 Average Per Return 19.7 23.3 Interceptions: Number-Yds-TD 0-0-0 2-122-2 Fumble Returns: Number-Yds-TD 0-0-0 1-0-0 Miscellaneous Yards 0 0 Possession Time 27:37 26:29 1st Quarter 07:40 07:20 2nd Quarter 08:43 06:17 3rd Quarter 03:35 06:51 Third-Down Conversions 7-16 5.10 Fouth-Down Conversions 1-2 2 Red-Zone Scores-Chances 3.3 6-6 Touchdowns 3-3 6-6 Touchdowns 3-3 6-6 Touchdowns 3-3 6-6 Touchdowns 3-3 5-6 Field goals 0-3 1-6 <	-		
Fair Catch Yards 0 74 Punt returms: Number-Yards-TD 0.00 3-16-0 Average Per Return 0.0 5.3 Kickoff returns: Number-Yds-TD 3-59-0 3-70-0 Average Per Return 19.7 23.3 Interceptions: Number-Yds-TD 0-0-0 2-122-2 Fumble Returns: Number-Yds-TD 0-0-0 1-0-0 Miscellaneous Yards 0 0 0 Possession Time 27:37 26:29 1 1st Quarter 07:40 07:20 2 2nd Quarter 08:43 06:17 3 3rd Quarter 03:35 06:51 1 Fuirt-Down Conversions 7-16 5-10 1 Fuirt-Down Conversions 1-2 2-2 2 Red-Zone Scores-Chances 3-3 6-6 1 Touchdowns 3-3 5-6 1 1 Field goals 0-3 1-6 1 1 Sacks By: Number-Yards 3-3 5-6 1			
Punt returns: Number-Yards-TD 0-0-0 3-16-0 Average Per Return 0.0 5.3 Kickoff returns: Number-Yds-TD 3-59-0 3-70-0 Average Per Return 19.7 23.3 Interceptions: Number-Yds-TD 0-0-0 2-122-2 Fumble Returns: Number-Yds-TD 0-0-0 0 Miscellaneous Yards 0 0 Possession Time 27:37 26:29 1st Quarter 07:40 07:20 2nd Quarter 08:43 06:17 3rd Quarter 03:35 06:51 Third-Down Conversions 7-16 5-10 Fourth-Down Conversions 1-2 2-2 Red-Zone Scores-Chances 3-3 6-6 Touchdowns 3-3 5-6 Field goals 0-3 1-6 Sacks By: Number-Yards 2-9 2-9 PAT Kicks 4-4 9-10 PAT Kicks 0-0 0-1			
Average Per Return 0.0 5.3 Kickoff returns: Number-Yds-TD 3-59-0 3-70-0 Average Per Return 19.7 23.3 Interceptions: Number-Yds-TD 0-0-0 2-122-2 Fumble Returns: Number-Yds-TD 0-0-0 1-0-0 Miscellaneous Yards 0 0 0 Possession Time 27:37 26:29 1 1st Quarter 07:40 07:20 2 2nd Quarter 08:43 06:17 2 3rd Quarter 03:35 06:51 1 Fourth-Down Conversions 7-16 5-10 1 Fourth-Down Conversions 1-2 22 2 Red-Zone Scores-Chances 3-3 6-6 1 Touchdowns 3-3 5-6 1 2 Field goals 3-3 5-6 2 2 PAT Kicks 4-4 9-10 2 2 Stacks By: Number-Yards 1-8 2-9 2 PAT Kicks 0-0 0-1			
Kickof returns: Number-Yds-TD 3-59-0 3-70-0 Average Per Return 19.7 23.3 Interceptions: Number-Yds-TD 0-0-0 2-122-2 Fumble Returns: Number-Yds-TD 0-0-0 1-0-0 Miscellaneous Yards 0 0 0 Possession Time 27:37 26:29 1 1st Quarter 07:40 07:20 2 2nd Quarter 08:43 06:17 3 3rd Quarter 03:35 06:51 0 Fourth-Down Conversions 7-16 5-10 1 Fourth-Down Conversions 7-16 5-10 1 Fourth-Down Conversions 7-16 5-10 1 Fourth-Down Conversions 7-16 5-10 1 1 Fourth-Down Conversions 7-2 2.2 2 1 <td></td> <td></td> <td></td>			
Average Per Return 19.7 23.3 Interceptions: Number-Yds-TD 0-00 2-122-2 Fumble Returns: Number-Yds-TD 0-00 1-0-0 Miscellaneous Yards 0 0 Possession Time 27:37 26:29 1st Quarter 07:40 07:20 2nd Quarter 08:43 06:17 3rd Quarter 03:35 06:01 4th Quarter 03:35 06:51 Third-Down Conversions 7-16 5-10 Fourth-Down Conversions 1-2 2-2 Red-Zone Scores-Chances 3-3 6-6 Touchdowns 3-3 5-6 Field goals 0-3 1-6 Sacks By: Number-Yards 1-8 2-9 PAT Kicks 4-4 9-10 2Pts Conversions 0-0 0-1	-		
Interceptions: Number-Yds-TD 0-0-0 2-122-2 Fumble Returns: Number-Yds-TD 0-0-0 1-0-0 Miscellaneous Yards 0 0 0 Possession Time 27:37 26:29 1 1st Quarter 07:40 07:20 2 2nd Quarter 08:43 06:17 3 3rd Quarter 03:35 06:01 3 4th Quarter 03:35 06:51 3 Fourth-Down Conversions 7:16 5:10 3 Fourth-Down Conversions 3:3 6:6 3 3 6:6 3 3 6:6 3 3 5:6 1 3 3 5:6 1 3 3 5:6 1 3 3 5:6 1 3 3 5:6 1 3 3 5:6 1 3 3 5:6 1 3 3 5:6 1 3 3 3 3 3 3 5:0 1 3			
Fumble Returns: Number-Yds-TD 0-0-0 1-0-0 Miscellaneous Yards 0 0 Possession Time 27:37 26:29 1st Quarter 07:40 07:20 2nd Quarter 08:43 06:17 3rd Quarter 07:39 06:01 4th Quarter 03:35 06:51 Fourth-Down Conversions 7-16 5-10 Fourth-Down Conversions 1-2 2-2 Red-Zone Scores-Chances 3-3 6-6 Touchdowns 3-3 5-6 Field goals 0-3 1-6 Sacks By: Number-Yards 1-8 2-9 PAT Kicks 4-4 9-10 2Pts Conversions 0-0 0-1	-		
Miscellaneous Yards 0 0 Possession Time 27:37 26:29 1st Quarter 07:40 07:20 2nd Quarter 08:43 06:17 3rd Quarter 07:39 06:01 4th Quarter 03:35 06:51 Third-Down Conversions 7-16 5-10 Fourth-Down Conversions 1-2 2-2 Red-Zone Scores-Chances 3-3 6-6 Touchdowns 3-3 5-6 Field goals 0-3 1-6 Sacks By: Number-Yards 1-8 2-9 PAT Kicks 4-4 9-10 2Pts Conversions 0-0 0-1 Field Goals 0-0 1-1			
Possession Time 27:37 26:29 1st Quarter 07:40 07:20 2nd Quarter 08:43 06:17 3rd Quarter 07:39 06:01 4th Quarter 03:35 06:51 Third-Down Conversions 7-16 5-10 Fourth-Down Conversions 1-2 2-2 Red-Zone Scores-Chances 3-3 6-6 Touchdowns 3-3 5-6 Field goals 0-3 1-6 Sacks By: Number-Yards 1-8 2-9 PAT Kicks 4-4 9-10 2Pts Conversions 0-0 0-1 Field Goals 0-0 1-1			
1st Quarter 07:40 07:20 2nd Quarter 08:43 06:17 3rd Quarter 07:39 06:01 4th Quarter 03:35 06:51 Third-Down Conversions 7-16 5-10 Fourth-Down Conversions 1-2 2-2 Red-Zone Scores-Chances 3-3 6-6 Touchdowns 3-3 5-6 Field goals 0-3 1-6 Sacks By: Number-Yards 1-8 2-9 PAT Kicks 4-4 9-10 2Pts Conversions 0-0 0-1 Field Goals 0-0 1-1			
2nd Quarter 08:43 06:17 3rd Quarter 07:39 06:01 4th Quarter 03:35 06:51 Third-Down Conversions 7-16 5-10 Fourth-Down Conversions 1-2 2-2 Red-Zone Scores-Chances 3-3 6-6 Touchdowns 3-3 5-6 Field goals 0-3 1-6 Sacks By: Number-Yards 1-8 2-9 PAT Kicks 4-4 9-10 2Pts Conversions 0-0 0-1 Field Goals 0-0 1-1			
3rd Quarter 07:39 06:01 4th Quarter 03:35 06:51 Third-Down Conversions 7-16 5-10 Fourth-Down Conversions 1-2 2-2 Red-Zone Scores-Chances 3-3 6-6 Touchdowns 3-3 5-6 Field goals 0-3 1-6 Sacks By: Number-Yards 1-8 2-9 PAT Kicks 4-4 9-10 2Pts Conversions 0-0 0-1 Field Goals 0-0 1-1			
4th Quarter 03:35 06:51 Third-Down Conversions 7-16 5-10 Fourth-Down Conversions 1-2 2-2 Red-Zone Scores-Chances 3-3 6-6 Touchdowns 3-3 5-6 Field goals 0-3 1-6 Sacks By: Number-Yards 1-8 2-9 PAT Kicks 4-4 9-10 2Pts Conversions 0-0 0-1 Field Goals 0-0 1-1			
Third-Down Conversions 7-16 5-10 Fourth-Down Conversions 1-2 2-2 Red-Zone Scores-Chances 3-3 6-6 Touchdowns 3-3 5-6 Field goals 0-3 1-6 Sacks By: Number-Yards 1-8 2-9 PAT Kicks 4-4 9-10 2Pts Conversions 0-0 0-1 Field Goals 0-0 1-1			
Fourth-Down Conversions1-22-2Red-Zone Scores-Chances3-36-6Touchdowns3-35-6Touchdowns0-31-6Field goals0-31-6Sacks By: Number-Yards1-82-9PAT Kicks4-49-102Pts Conversions0-00-1Field Goals0-01-1			
Red-Zone Scores-Chances3-36-6Touchdowns3-35-6Field goals0-31-6Sacks By: Number-Yards1-82-9PAT Kicks4-49-102Pts Conversions0-00-1Field Goals0-01-1			
Touchdowns3-35-6Field goals0-31-6Sacks By: Number-Yards1-82-9PAT Kicks4-49-102Pts Conversions0-00-1Field Goals0-01-1			
Field goals 0-3 1-6 Sacks By: Number-Yards 1-8 2-9 PAT Kicks 4-4 9-10 2Pts Conversions 0-0 0-1 Field Goals 0-0 1-1			
Sacks By: Number-Yards 1-8 2-9 PAT Kicks 4-4 9-10 2Pts Conversions 0-0 0-1 Field Goals 0-0 1-1			
PAT Kicks 4-4 9-10 2Pts Conversions 0-0 0-1 Field Goals 0-0 1-1	-		
2Pts Conversions 0-0 0-1 Field Goals 0-0 1-1			
Field Goals 0-0 1-1			
Points off Turnover 0 20			
	Points off Turnover	0	20





FULL GAME IDAHO ST.

#	Name		Solo	Ast	Total	Sacks-Yds	TFL-Yds	FF	FR-Yds	Int-Yds	BrUp	Blks	QBH
4	Kris Sanchez		2	7	9	0.0-0	0.0-0	0	0-0	0-0	0	0	0
9	Herman Smith		4	4	8	0.0-0	0.0-0	0	0-0	0-0	1	0	0
18	Nick Larriva		3	4	7	0.0-0	0.5-0	0	0-0	0-0	0	0	0
23	Teilor Tuioti		4	1	5	0.0-0	0.0-0	0	0-0	0-0	0	0	0
22	Mason Young		4	1	5	0.0-0	0.0-0	0	0-0	0-0	0	0	0
28	Dason Brooks		2	3	5	0.0-0	0.0-0	0	0-0	0-0	0	0	0
96	David Rowe		2	3	5	0.0-0	0.5-1	0	0-0	0-0	0	0	0
6	Calvin Pitcher		3	1	4	0.0-0	0.0-0	0	0-0	0-0	0	0	0
2	Tylor Bohannon		3	1	4	1.0-8	1.0-8	0	0-0	0-0	0	0	0
11	Junior Damuni		2	2	4	0.0-0	1.0-1	0	0-0	0-0	0	0	0
10	Jagger Giles		2	2	4	0.0-0	0.0-0	0	0-0	0-0	0	0	0
29	Cortland Horton		0	4	4	0.0-0	0.0-0	0	0-0	0-0	0	0	1
31	Riis Weber		2	1	3	0.0-0	0.0-0	0	0-0	0-0	0	0	0
43	Tuaoa Tauili'lil		1	2	3	0.0-0	1.0-4	0	0-0	0-0	0	0	0
1	Josh Alford		1	2	3	0.0-0	0.0-0	0	0-0	0-0	0	0	0
14	Tyler Williams		0	3	3	0.0-0	0.0-0	0	0-0	0-0	0	0	0
7	Chestar Geffard		1	0	1	0.0-0	1.0-1	0	0-0	0-0	0	0	0
47	Zack Conner		0	1	1	0.0-0	0.0-0	0	0-0	0-0	0	0	0
14	Michael Shulikov		0	1	1	0.0-0	0.0-0	0	0-0	0-0	0	0	0
21	Jihad Brown		0	1	1	0.0-0	0.0-0	0	0-0	0-0	0	0	0
		Totals	36	44	80	1.0-8	5.0-15	0	0-0	0-0	1	0	1

UTAH ST.

#	Name	Solo	Ast	Total	Sacks-Yds	TFL-Yds	FF	FR-Yds	Int-Yds	BrUp	Blks	QBH
1	Anthony Switzer	5	5	10	0.0-0	0.0-0	0	0-0	0-0	0	0	0
12	Simeon Harris	3	5	8	0.0-0	0.0-0	0	0-0	0-0	1	0	0
10	Jaiden Francois	1	6	7	0.0-0	1.5-2	0	0-0	1-75	0	0	1
22	Michael Anyanwu	4	2	6	0.0-0	0.0-0	1	0-0	0-0	0	0	0
32	Paul Fitzgerald	4	2	6	1.0-7	2.5-14	0	0-0	0-0	0	0	0
6	Ike Larsen	1	4	5	0.0-0	0.5-0	0	0-0	1-47	0	0	0
20	Cole Joyce	1	3	4	1.0-2	1.0-2	0	0-0	0-0	0	0	0
18	JD Drew	3	0	3	0.0-0	0.0-0	0	0-0	0-0	0	0	0
14	Bronson Olevao	2	1	3	0.0-0	0.0-0	0	0-0	0-0	0	0	0
40	Gavin Barthiel	1	2	3	0.0-0	0.5-1	0	0-0	0-0	1	0	0
24	Gabriel Bryan	2	0	2	0.0-0	0.0-0	0	0-0	0-0	2	0	0
16	Devin Dye	2	0	2	0.0-0	0.0-0	0	0-0	0-0	1	0	0
17	Avante Dickerson	1	1	2	0.0-0	0.0-0	0	0-0	0-0	2	0	0
7	Xavion Steele	0	2	2	0.0-0	0.0-0	0	0-0	0-0	1	0	0
52	Blaine Spires	0	2	2	0.0-0	0.5-0	0	0-0	0-0	0	0	0
2	MJ Tafisi	0	2	2	0.0-0	1.0-2	0	0-0	0-0	0	0	0
45	Enoka Migao	0	2	2	0.0-0	0.0-0	0	0-0	0-0	0	0	0
41	Make Tu'akoi	1	0	1	0.0-0	0.0-0	0	0-0	0-0	0	0	0
98	Cian Slone	1	0	1	0.0-0	0.0-0	0	1-0	0-0	0	0	2
55	Siaosi Lauhingoa	1	0	1	0.0-0	0.0-0	0	0-0	0-0	0	0	0
42	John Ward	0	1	1	0.0-0	0.0-0	0	0-0	0-0	0	0	0
44	Bo Maile	0	1	1	0.0-0	0.0-0	0	0-0	0-0	0	0	0
48	Seni Tuiaki	0	1	1	0.0-0	0.5-0	0	0-0	0-0	0	0	0
9	Poukesi Vakauta	0	1	1	0.0-0	0.0-0	0	0-0	0-0	0	0	0
13	AI Ashford	0	1	1	0.0-0	0.0-0	0	0-0	0-0	0	0	0
26	Kyrese Rowan	0	1	1	0.0-0	0.0-0	0	0-0	0-0	0	0	0
96	Adam Tomczyk	0	1	1	0.0-0	0.0-0	0	0-0	0-0	0	0	0
3	Javar Strong	0	1	1	0.0-0	0.0-0	0	0-0	0-0	0	0	0
11	Zion Andreasen	0	1	1	0.0-0	0.0-0	0	0-0	0-0	0	0	0









IDAHO ST.

Pos	##	OFFENSE	Pos	##	OFFENSE
QB	1	Cooke, Jordan	WR	0	Vaughn, Terrell
WR	15	Fredrickson, Christian	WR	1	Royals, Jalen
TE	17	Wallace, Cyrus	RB	2	Briggs, Robert
WR	2	James, Chedon	QB	5	Legas, Cooper
RB	24	Kauhi, Keoua	OL	56	Motes, Cole
WR	4	Blancas, Aaron	OL	65	Motu'apuaka, Tavo
OL	50	Ramirez, Alex	OL	69	Alo, Falepule
OL	54	Miller, Jorgen	OL	77	Frias, Ralph
OL	58	Hughes, Vicente	OL	79	Meacham, Wade
OL	64	Davis, Mike	WR	8	Bowman, Colby
OL	76	Garcia, Jaedon	TE	86	Monney, Will
Pos	##	DEFENSE	Pos	##	DEFENSE
Pos LB	## 0	DEFENSE Rodriguez, Adrian	Pos S	## 1	DEFENSE Switzer, Anthony
LB	0	Rodriguez, Adrian	S	1	Switzer, Anthony
LB CB	0 1	Rodriguez, Adrian Alford, Josh	S DB	1 10	Switzer, Anthony Francois, Jaiden
LB CB CB	0 1 2	Rodriguez, Adrian Alford, Josh Bohannon, Tylor	S DB S	1 10 12	Switzer, Anthony Francois, Jaiden Harris, Simeon
LB CB CB LB	0 1 2 23	Rodriguez, Adrian Alford, Josh Bohannon, Tylor Tuioti, Teilor	S DB S CB	1 10 12 18	Switzer, Anthony Francois, Jaiden Harris, Simeon Drew, JD
LB CB CB LB DL	0 1 2 23 29	Rodriguez, Adrian Alford, Josh Bohannon, Tylor Tuioti, Teilor Horton, Cortland	S DB S CB CB	1 10 12 18 22	Switzer, Anthony Francois, Jaiden Harris, Simeon Drew, JD Anyanwu, Michael
LB CB CB LB DL LB	0 1 2 23 29 4	Rodriguez, Adrian Alford, Josh Bohannon, Tylor Tuioti, Teilor Horton, Cortland Sanchez, Kris	S DB S CB CB CB	1 10 12 18 22 24	Switzer, Anthony Francois, Jaiden Harris, Simeon Drew, JD Anyanwu, Michael Bryan, Gabriel
LB CB CB LB DL LB LB DL	0 1 2 3 29 4 43	Rodriguez, Adrian Alford, Josh Bohannon, Tylor Tuioti, Teilor Horton, Cortland Sanchez, Kris Tauili'lil, Tuaoa	S DB S CB CB CB DE	1 10 12 18 22 24 32	Switzer, Anthony Francois, Jaiden Harris, Simeon Drew, JD Anyanwu, Michael Bryan, Gabriel Fitzgerald, Paul
LB CB CB LB DL LB DL LB	0 1 2 23 29 4 43 43	Rodriguez, Adrian Alford, Josh Bohannon, Tylor Tuioti, Teilor Horton, Cortland Sanchez, Kris Tauili'lil, Tuaoa Conner, Zack	S DB S CB CB CB DE DT	1 10 12 18 22 24 32 48	Switzer, Anthony Francois, Jaiden Harris, Simeon Drew, JD Anyanwu, Michael Bryan, Gabriel Fitzgerald, Paul Tuiaki, Seni

UTAH ST.

Idaho St.

0-Cavallero, Matthew, 10-Giles, Jagger, 11-Damuni, Junior, 13-Isom, Kaysen, 14-Williams, Tyler, 14-Shulikov, Michael, 18-Larriva, Nick, 20-Taylor, Aiden , 21-Brown, Jihad, 22-Young, Mason, 25-Payne, Todd, 28-Brooks, Dason, 31-Weber, Riis, 32-Gasu, Soujah, 34-Dickerson, Deville, 35-Kopcho, Thomas, 37-Atkinson, Scott, 39-Kinaga, Yoann, 49-Bolger, Ross, 5-Hunter, Raiden, 6-Sanders, Jake , 7-Hays, Hunter, 7-Geffard, Chestar, 80-Mason, Julian, 84-Dailey Jr., Shane, 9-Jordan Jr. , Alfred , 96-Rowe, David

Utah St.

10-Hillstead, McCae, 11-Davis, Kahanu, 11-Andreasen, Zion, 12-Tuatagaloa, Chase, 13-Ashford, Al, 14-Olevao, Bronson, 16-Williams, Levi, 16-Dye, Devin, 17-Dickerson, Avante, 19-Okerwa, Austin, 2-Tafisi, MJ, 20-Joyce, Cole, 26-Rowan, Kyrese, 3-Strong, Javar, 3-Faison, Rahsul, 31-Jones, Cooper, 4-Davis, Micah, 40-Barthiel, Gavin, 41-Tu'akoi, Make, 42-Ward, John, 44-Maile, Bo, 45-Migao, Enoka, 47-Marks, Ryan, 49-Garcia, Jacob, 52-Spires, Blaine, 54-Andersen, Teague, 55-Lauhingoa, Siaosi, 56-Raass, Ioholani, 58-Asoau Fua, Shively, 59-Testa, William, 6-Booth, Davon, 62-Maui, Aloali'i, 63-Kotsanlee, Stephen, 7-Steele, Xavion, 72-Knapp, Calvin, 75-Radford, Bryce, 87-Lane, Broc, 89-Nimrod, Elliott, 9-Vakauta, Poukesi, 91-Bowles, Wyatt, 95-Mells, Sir, 96-Tomczyk, Adam





IDAHO ST.

			Drive Sta	rted		Driv	e Ended		Consu	med
Team	Qtr	Spot	Time	Obtained	Spot	Time	Ho	w lost	PI - Yds	TOP
ISU	1st	ISU25	14:33	Kickoff	USU00	10:59	*TOU	CHDOWN	7 - 75	03:34
ISU		ISU08	06:37	Punt	USU46	02:31		Punt	9 - 46	04:06
ISU	2nd	ISU25	14:51	Kickoff	ISU22	13:34	I	Punt	33	01:17
ISU		ISU25	12:09	Kickoff	ISU46	10:37	I	Punt	4 - 21	01:32
ISU		ISU25	06:35	Kickoff	ISU45	05:44	Inte	rception	3 - 20	00:51
ISU		ISU15	05:39	Kickoff	ISU20	05:31	F	umble	1 - 5	80:00
ISU		ISU25	05:24	Kickoff	ISU26	04:27		Punt	3 - 1	00:57
ISU		ISU25	04:08	Kickoff	USU00	00:16	*TOU	CHDOWN	10 - 75	03:52
SU		ISU25	00:01	Kickoff	ISU24	00:00	Enc	d of half	11	00:01
ISU	3rd	ISU25	15:00	Kickoff	ISU28	12:46	Punt		4 - 3	02:14
ISU		ISU25	08:53	Kickoff	ISU30	07:31	Punt		3 - 5	01:22
ISU					ISU07	04:30		Punt	3 - 0	00:00
ISU		ISU25	03:58	Kickoff	USU00	00:00	*TOU	CHDOWN	11 - 75	03:58
ISU	4th				USU00	09:15	*TOU	CHDOWN	13 - 77	00:00
ISU		ISU20	04:17	Kickoff	USU40	00:54	Inte	rception	8 - 40	03:23
Idaho St.				Q1	Q2	Q3	Q4	H1	H2	Total
Time of po	ossession			07:40	08:43	07:39	03:35	16:23	11:14	27:37
3rd down o	conversions			2-3	2-5	1-4	2-4	4-8	3-8	7-16
Average fi	eld position			ISU17	ISU24	ISU25	ISU20	ISU22	ISU24	ISU23
4th down o	conversions			0-0	0-0	0-0	1-2	0-0	1-2	1-2

UTAH ST.

	Drive Start			ed		Drive	Ended	Consumed		
Team	Qtr	Spot	Time	Obtained	Spot	Time	How lost	PI - Yds	TOP	
USU	1st	USU35	15:00	Kickoff	ISU00	14:33	*TOUCHDOWN	2 - 65	00:27	
USU		USU28	10:53	Kickoff	ISU40	06:37	Punt	10 - 32	04:16	
USU		USU20	02:31	Punt	ISU00	14:51	*TOUCHDOWN	8 - 80	02:40	
USU	2nd	USU33	13:34	Punt	ISU00	12:09	*TOUCHDOWN	3 - 67	01:25	
USU		USU25	10:37	Punt	ISU00	06:35	*TOUCHDOWN	11 - 75	04:02	
USU		ISU20	05:31	Fumble	ISU00	05:24	*TOUCHDOWN	1 - 20	00:07	
USU		USU40	04:27	Punt	ISU00	04:08	*TOUCHDOWN	2 - 60	00:19	
USU		ISU20	00:06	Kickoff	ISU20	00:01	*FIELD GOAL	1 - 0	00:05	
USU	3rd	USU38	12:46	Punt	ISU00	08:58	*TOUCHDOWN	11 - 62	03:48	
USU		USU30	07:31	Punt				36	00:00	
USU		ISU46	04:30	Punt	ISU00	03:58	*TOUCHDOWN	2 - 46	00:32	
USU	4th	USU35	15:00	Kickoff				3 - 7	00:00	
USU		USU37	09:09	Kickoff	ISU00	04:25	*TOUCHDOWN	11 - 63	04:44	
USU		ISU31	00:50	Kickoff	ISU31	00:00	End of half	2 - 0	00:50	

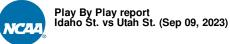
Utah St.	Q1	Q2	Q3	Q4	H1	H2	Total
Time of possession	07:20	06:17	06:01	06:51	13:37	12:52	26:29
3rd down conversions	2-3	1-1	1-3	1-3	3-4	2-6	5-10
Average field position	USU28	ISU48	USU41	USU47	USU43	USU44	USU43
4th down conversions	0-0	0-0	1-1	1-1	0-0	2-2	2-2





			Drive Starte	ed		Drive I	Ended	Consumed			
Team	Qtr	Spot	Time	Obtained	Spot	Time	How lost	PI - Yds	TOP		
USU	1st	USU35	15:00	Kickoff	ISU00	14:33	*TOUCHDOWN	2 - 65	00:27		
ISU		ISU25	14:33	Kickoff	USU00	10:59	*TOUCHDOWN	7 - 75	03:34		
USU		USU28	10:53	Kickoff	ISU40	06:37	Punt	10 - 32	04:16		
ISU		ISU08	06:37	Punt	USU46	02:31	Punt	9 - 46	04:06		
USU		USU20	02:31	Punt	ISU00	14:51	*TOUCHDOWN	8 - 80	02:40		
ISU	2nd	ISU25	14:51	Kickoff	ISU22	13:34	Punt	33	01:17		
USU		USU33	13:34	Punt	ISU00	12:09	*TOUCHDOWN	3 - 67	01:25		
ISU		ISU25	12:09	Kickoff	ISU46	10:37	Punt	4 - 21	01:32		
USU		USU25	10:37	Punt	ISU00	06:35	*TOUCHDOWN	11 - 75	04:02		
ISU		ISU25	06:35	Kickoff	ISU45	05:44	Interception	3 - 20	00:51		
ISU		ISU15	05:39	Kickoff	ISU20	05:31	Fumble	1 - 5	80:00		
USU		ISU20	05:31	Fumble	ISU00	05:24	*TOUCHDOWN	1 - 20	00:07		
ISU		ISU25	05:24	Kickoff	ISU26	04:27	Punt	3 - 1	00:57		
USU		USU40	04:27	Punt	ISU00	04:08	*TOUCHDOWN	2 - 60	00:19		
ISU		ISU25	04:08	Kickoff	USU00	00:16	*TOUCHDOWN	10 - 75	03:52		
USU		ISU20	00:06	Kickoff	ISU20	00:01	*FIELD GOAL	1 - 0	00:05		
ISU		ISU25	00:01	Kickoff	ISU24	00:00	End of half	11	00:01		
ISU	3rd	ISU25	15:00	Kickoff	ISU28	12:46	Punt	4 - 3	02:14		
USU		USU38	12:46	Punt	ISU00	08:58	*TOUCHDOWN	11 - 62	03:48		
ISU		ISU25	08:53	Kickoff	ISU30	07:31	Punt	3 - 5	01:22		
USU		USU30	07:31	Punt				36	00:00		
ISU					ISU07	04:30	Punt	3 - 0	00:00		
USU		ISU46	04:30	Punt	ISU00	03:58	*TOUCHDOWN	2 - 46	00:32		
ISU		ISU25	03:58	Kickoff	USU00	00:00	*TOUCHDOWN	11 - 75	03:58		
USU	4th	USU35	15:00	Kickoff				3 - 7	00:00		
ISU					USU00	09:15	*TOUCHDOWN	13 - 77	00:00		
JSU		USU37	09:09	Kickoff	ISU00	04:25	*TOUCHDOWN	11 - 63	04:44		
SU		ISU20	04:17	Kickoff	USU40	00:54	Interception	8 - 40	03:23		
USU		ISU31	00:50	Kickoff	ISU31	00:00	End of half	2 - 0	00:50		





1st Quarter

							1st Q	uarter					
Idaho	o St. wins	toss and defe											
lltab	St drive	#39 Y.Kinaga		yards to	the US	U07, out	of bound	ds at USU07					
		e starts at 15:0 No Huddle-Sh		C.Legas	pass co	mplete s	hort righ	t to #0 T.Va	ughn for 7	yards to the USI	J42 (#9 H.Smith), o	ut of	
		bounds.								-			
2-3		No Huddle-Sh	notgun #2	R.Briggs	rush let	ft for 58 y	ards gai	n to the ISU	00 TOUCH	IDOWN, clock 14	:33, 1ST DOWN.		R1
	ISU03	#59 W.Testa	KICK attem	pt good (H: #63			, Utah St. 7					1
								<u>, otan St. 7</u> yards, 00:21					
		#89 E.Nimrod	kickoff 65	vards to	the ISI	⊿ ∠ 100 fair c	atch by	#2 C .lames	at ISU00				
Idaho	o St. driv	e starts at 14		yurub to			aton by	72 0.0ames	ut 10000.				
1-10	ISU25	No Huddle-Sh bounds, 1ST		J.Cooke	pass co	mplete s	hort righ	t to #17 C.V	allace for	11 yards to the I	SU36 (#18 J.Drew)	, out of	P1
1-10	ISU36	No Huddle-Sh		K.Kauhi	i rush le	ft for 0 y	ards to tl	ne ISU36 (#	1 A.Switze	r).			
	ISU36	No Huddle-Sh	notgun #1	J.Cooke	pass co	mplete s	hort righ	t to #24 K.K	auhi for 1	ard loss to the I	SU35 (#10 J.Franco	ois).	_
	ISU35	No Huddle-Sh	otgun #24	K.Kauhi	i rush m	iddle for	16 yard	gain to the	USU49 (#	12 S.Harris; #6 I.	Larsen), 1ST DOW	N.	R2
1-10	USU49		notgun #1	J.Cooke	pass co	mplete s	hort mid	dle to #15 C	.Fredricks	on for 28 yards to	o the USU21 (#24 C	à.Bryan),	P3
1-10	1191121	1ST DOWN.	notaun #1	I Cooko	naee co	molata c	hort righ	t to #5 B Hu	ntor for 12	varde to the US	U09 (#18 J.Drew),	191	P4
1-10	00021	DOWN.	lotgun #1	0.000Ke	pass co	implete a	non ngn	1 10 #5 11.110		. yaius to the OS	003 (#10 0.DIEW),	101	14
1-G	USU09	-	notgun #1	J.Cooke	pass co	mplete s	hort left	to #15 C.Fre	edrickson f	or 9 yards to the	USU00 TOUCHDO	WN,	
	USU03	#35 T.Kopchc	kick atter	npt good	(H: #6	J.Sandei	s, LS: #2	25 T.Pavne)					
								, Utah St. 7					
								yards, 03:34					
lltak				yards to	the US	U13 #0 T	.Vaughr	i return 15 y	ards to the	e USU28 (#28 D.I	Brooks; #9 H.Smith).	
		e starts at 10:5			n	malata c	bort righ	+ +o #97 D I	ano for Q y	arda ta tha USU	36 (#6 C.Pitcher).		
2-2										3 T.Tuioti), 1ST E			R2
										ards to the USU			112
2-1		No Huddle-Sh	notgun #5								46 (#4 K.Sanchez;	#9	P3
1-10	ISU46			C.Legas	pass co	mplete s	short left	to #0 T.Vau	ghn for 1 y	ard to the ISU45	(#6 C.Pitcher; #29		
2.0	ISU45	C.Horton).	otaun #E		ruch lof	t for 7 ve	rda anin	to the ICU 12	0 (#00 M)	(ound)			
2-9 3-2	ISU38	No Huddle-Sh								(Sanchez), 1ST			R4
	ISU34									n; #23 T.Tuioti).	bown.		114
	ISU34	No Huddle-Sh											
	ISU42	No Huddle-Sh											
4-16	ISU40	#63 S.Kotsan	lee punt 3	2 yards to	o the IS					3.			
Idaha	o St. driv	ve starts at 06	.37			10	olays, 32	yards, 04:1	6				
	ISU08				nass co	mnlata s	hort righ	t to #2 C. la	mes for 5 y	ards to the ISI I1	3 (#22 M.Anyanwu)	
	ISU13									J.Francois; #1 A)•	
3-3	ISU15										SU23 (#22 M.Anyar	iwu).	P5
		1ST DOWN.	•		•		•			•		,,	
	ISU23									witzer; #22 M.Any			
2-7	ISU26			J.Cooke	pass co	mplete s	hort righ	t to #9 A.Jo	rdan Jr. foi	13 yards to the	ISU39, out of bound	ds at	P6
1 10	ISU39	ISU39, 1ST D		0 C C C C C C C C C C C C C C C C C C C	ruch m	iddle fer	16 vorde	agin to the		7 V Staalas #EO F	Coiroo) 10T DOM	/NI	70
										J.Francois; #52 I	B.Spires), 1ST DOW	IN.	R7
2-11	USU46	No Huddle-Sh	notarin #32	J.Cooke	pass in	complete	deen le	ft to #4 A R	ancas OR I	nurried by #98 C.	Slone.		
3-11	USU46	No Huddle-Sh	notaun #1	J.Cooke	pass in	complete	short rid	aht to #17 C	Wallace b	roken up by #24	G.Brvan.		
		#49 R.Bolger						,		 ,	- ,		
						9 p	lays, 46	yards, 04:00	5				
		e starts at 02:3		01			0			K Oswah (CC)			
										K.Sanchez; #28			DE
2-1 1-10		No Huddle-Sh								Sanchez), 1ST D T Tauili'lil)	OVVIN.		R5
		No Huddle-Sh											
											46 (#18 N.Larriva),	1ST	P6
		DOWN.	U	Ũ	•				0		(),		-
	ISU46									yards to the ISU			
2-3	ISU39	No Huddle-Sh	notgun #6	D.Booth	rush rig	ht for 31	yards ga	ain to the ISI	J08 (#2 T.	Bohannon), 1ST	DOWN.		R7
			Time		1.04 0	owno		Conve	alona				
Sum	marv	Score	Time Poss	R	P	owns X	т	Convei 3rd	sions 4td	Rushing	Passing	Penalti	96
Idaho		7	07:40	2	5	0	7	2-3	0-0	6-36	8-10-0-85	0-0	
Litab		<u>'</u>	07.40	Ē	õ	õ	-	20	00	10 111	77050	0.0	

		THHE		1310	OWIIS		COllive	1310113			
Summary	Score	Poss	R	Р	Х	Т	3rd	4td	Rushing	Passing	Penalties
Idaho St.	7	07:40	2	5	0	7	2-3	0-0	6-36	8-10-0-85	0-0
Utah St.	7	07:20	5	2	0	7	2-3	0-0	12-111	7-7-0-58	0-0





7-7

FIRST QUARTER									ISU				USI	J	
Score									7				7		
FIRST DOWNS									7				7		
RUSHES-YARDS (NET	Γ)								6-36				12-1	11	
PASSING YDS (NET)									85				58		
Passes Cmp-Att-Int									8-10-0				7-7-	0	
TOTAL OFFENSE PL	AYS-YA	RDS							16-121				19-16	69	
Fumble Returns-Yards									0-0				0-0)	
Punt Returns-Yards									0-0				0-0)	
Kickoff Returns-Yards									0-0				1-1	5	
Interception Returns-Ya	ards								0-0				0-0)	
Punts (Number-Avg)									1-46.0				1-32	.0	
Fumbles-Lost									0-0				0-0)	
Penalties-Yards									0-0				0-0)	
Possession Time									07:40				07:2	20	
Third-Down Conversion	IS								2 of 3				2 of	3	
Fourth-Down Conversion	ons								0 of 0				0 of	0	
Red-Zone Scores-Char	nces								1-1				1-1		
		IDAH	O ST.							UTAH	ST.				
Rushing	No.	Gain	Loss	Net	TD	Lg	Avg	Rushing	No.	Gain	Loss	Net	TD	Lg	Avg
Keoua Kauhi	4	21	0	21	0	16	5.2	Robert Briggs	4	66	0	66	1	58	16.5
Soujah Gasu	2	16	1	15	0	16	7.5	Davon Booth	2	31	4	27	0	31	13.5
								Cooper Legas	6	27	9	18	0	9	3.0
Passing	C-A	-1	Yds	TD	Lon	g	Sack	Passing	C-A-I	Y	′ds ¯	٢D	Lon	g	Sack
Jordan Cooke	8-10	-0	85	1	28		0	Cooper Legas	7-7-0	į	58	0	21		1
Receiving	TAR	No.	Yards	s YA	AC	TD	Long	Receiving	TAR	No.	Yards	Y.	AC	TD	Long
Christian Fredrickson	2	2	37	1	6	1	28	Terrell Vaughn	6	6	50	2	23	0	21
Alfred Jordan Jr.	2	2	21	1	0	0	13	Broc Lane	1	1	8		7	0	8
Raiden Hunter	1	1	12	1	7	0	12								
Cyrus Wallace	2	1	11	()	0	11								
Punting	No.	Yds	Avg	Lor	ng	In20	тв	Punting	No.	Yds	Avg	Lo	ng	In20	тв
Ross Bolger	1	46	46.0	46	6	0	1	Stephen Kotsanlee	1	32	32.0	3	2	1	0
Punt Returns	No.		Yards		TD	L	ong	Punt Returns	No.		Yards		TD	L	ong
Kick Returns	No.		Yards		TD	L	ong	Kick Returns	No.		Yards		TD	L	ong
							<u> </u>	Terrell Vaughn	1		15		0		15
Tackles	UA-	A	Total	:	Sacks		TFL	Tackles	UA-/	A	Total		Sacks	3	TFL
Herman Smith	3-2	>	5		0.0		0.0	Anthony Switzer	1-2		3		0.0	-	0.0
Kris Sanchez	2-2		4		0.0		0.0	Jaiden Francois	1-2		3		0.0		1.5
Calvin Pitcher	1-1		2		0.0		0.0	Michael Anyanwu	2-1		3		0.0		0.0
Cortland Horton	0-2		2		0.0		0.0	Blaine Spires	0-2		2		0.0		0.5
Qtr Time Scoring P			-		0.0		0.0		02		_		0.0		0.0 V-Н
1st 14:33 USU - #2 I	-	58 vd	rush (#59	W.Tes	ta kici	() 2-6	5. 00.27								0-7
1at 10:50 IOU #15								 							-7

1st 10:59 ISU - #15 C.Fredrickson 9 yd pass from #1 J.Cooke (#35 T.Kopcho kick), 7-75, 03:34



2nd Quarter ards gain to the ISU00 TOUCHDOWN, clock 14:51. 1 C ISLING No Huddle Shota up #6 D Pooth ruch right for 9

1-G		#59 W.Testa kick attempt good (H: #63 S.Kotsanlee, LS: #49 J.Garcia).	
		Idaho St. 7, Utah St. 14.	
Idah	o St. driv	<i>8 plays, 80 yards, 02:40</i> #89 E.Nimrod kickoff 65 yards to the ISU00, Touchback. re starts at 14:51	
		No Huddle-Shotgun #1 J.Cooke pass complete short left to #2 C.James for 3 yards to the ISU28 (#1 A.Switzer; #12 S.Harris).	
2-7	ISU28	No Huddle-Shotgun #5 R.Hunter rush middle for 6 yards loss to the ISU22 fumbled by #5 R.Hunter at ISU22 recovered by ISU #1 J.Cooke at ISU22 (#32 P.Fitzgerald).	
3-13 4-13	ISU22 ISU22	No Huddle-Shotgun #1 J.Cooke pass incomplete short left to #2 C.James QB hurried by #98 C.Slone. #49 R.Bolger punt 45 yards to the USU33 #4 M.Davis return 0 yards to the USU33 (#23 T.Tuioti). <i>3 plays, -3 yards, 01:17</i>	
		e starts at 13:34 No Huddle-Shotgun #5 C.Legas pass complete short right to #1 J.Royals for 22 yards to the ISU45 (#9 H.Smith; #18 N.Larriva), 1ST DOWN.	P8
	ISU45 ISU40 ISU03	No Huddle-Shotgun #6 D.Booth rush middle for 5 yards gain to the ISU40 (#29 C.Horton; #47 Z.Conner). No Huddle-Shotgun #6 D.Booth rush right for 40 yards gain to the ISU00 TOUCHDOWN, clock 12:09, 1ST DOWN. #59 W.Testa kick attempt good (H: #63 S.Kotsanlee, LS: #49 J.Garcia).	R9
		Idaho St. 7, Utah St. 21.	
		<i>3 plays, 67 yards, 01:25</i> #89 E.Nimrod kickoff 65 yards to the ISU00, Touchback.	
		re starts at 12:09 No Huddle-Shotgun #1 J.Cooke pass complete short left to #32 S.Gasu for 17 yards to the ISU42 (#1 A.Switzer), 1ST	P8
	ISU42 ISU42	DOWN. No Huddle-Shotgun #1 J.Cooke pass incomplete short left to #5 R.Hunter. No Huddle-Shotgun #1 J.Cooke pass complete short right to #2 C.James for 4 yards to the ISU46 (#22 M.Anyanwu), out of	
3-6	ISU46	bounds. No Huddle-Shotgun #1 J.Cooke pass incomplete short left to #2 C.James broken up by #12 S.Harris QB hurried by #10	
4-6	ISU46	J.Francois. #49 R.Bolger punt 43 yards to the USU11 #4 M.Davis return 14 yards to the USU25 (#96 D.Rowe; #29 C.Horton). 4 plays, 21 yards, 01:32	
Utah	St. drive	e starts at 10:37	
1-10 2-6		No Huddle-Shotgun #0 T.Vaughn rush right for 4 yards gain to the USU29 (#4 K.Sanchez; #14 T.Williams). No Huddle-Shotgun #5 C.Legas pass complete short left to #0 T.Vaughn for 5 yards to the USU34 (#4 K.Sanchez; #14 T.Williams).	
3-1 1-10		No Huddle-Shotgun #3 R.Faison rush middle for 3 yards gain to the USU37 (#10 J.Giles), 1ST DOWN. No Huddle-Shotgun #5 C.Legas pass incomplete deep left to #1 J.Royals.	R10
2-10	USU37	No Huddle-Shotgun #2 R.Briggs rush right for 10 yards gain to the USU47 (#10 J.Giles; #43 T.Tauili'lil), 1ST DOWN. No Huddle-Shotgun #5 C.Legas pass complete short left to #0 T.Vaughn for 4 yards to the ISU49 (#10 J.Giles; #1 J.Alford).	R11
2-6	ISU49 ISU20	No Huddle-Shotgun #3 R.Faison rush left for 29 yards gain to the ISU20 (#11 J.Damuni), out of bounds, 1ST DOWN. No Huddle-Shotgun #3 R.Faison rush left for 4 yards gain to the ISU16 (#22 M.Young).	R12
	ISU16 ISU09	No Huddle-Shotgun #5 C.Legas pass complete short left to #1 J.Royals for 7 yards to the ISU09 (#10 J.Giles), 1ST DOWN. No Huddle-Shotgun #5 C.Legas pass complete short right to #0 T.Vaughn for 5 yards to the ISU04 (#2 T.Bohannon; #14 T.Williams).	P13
2-G	ISU04	No Huddle-Shotgun #5 C.Legas pass complete short left to #0 T.Vaughn for 4 yards to the ISU00 TOUCHDOWN, clock 06:35.	
	ISU03	#59 W.Testa kick attempt good (H: #63 S.Kotsanlee, LS: #49 J.Garcia).	
		Idaho St. 7, Utah St. 28.	
Idah	o St. driv	<i>11 plays, 75 yards, 04:02</i> #89 E.Nimrod kickoff 65 yards to the ISU00, Touchback. re starts at 06:35	
	ISU25	No Huddle-Shotgun #1 J.Cooke pass complete short middle to #2 C.James for 5 yards to the ISU30 (#1 A.Switzer), out of bounds.	
2-5	ISU30	No Huddle-Shotgun #1 J.Cooke rush left for 0 yards to the ISU30 (#12 S.Harris) PENALTY USU Personal Foul (#45 E.Migao) 15 yards from ISU30 to ISU45, 1ST DOWN.	X9
1-10	ISU45	No Huddle-Shotgun #1 J.Cooke pass intercepted by #6 I.Larsen at ISU47 #6 I.Larsen return 47 yards to the ISU00 TOUCHDOWN, clock 05:44.	
	ISU03	rush attempt failed. Idaho St. 7, Utah St. 34.	
		3 plays, 20 yards, 00:51	
Idah	o St. driv	#89 E.Nimrod kickoff 65 yards to the ISU00 #2 C.James return 15 yards to the ISU15 (#42 J.Ward; #20 C.Joyce).	
-	ISU15	No Huddle-Shotgun #24 K.Kauhi rush middle for 5 yards gain to the ISU20 fumbled by #24 K.Kauhi at ISU20 forced by #22 M.Anyanwu recovered by USU #98 C.Slone at ISU20 #98 C.Slone return 0 yards to the ISU20, End Of Play. <i>1 plays, 5 yards, 00:08</i>	
	St. drive	e starts at 05:31 No Huddle-Shotgun #5 C.Legas pass complete deep middle to #1 J.Royals for 20 yards to the ISU00 TOUCHDOWN, clock 05:24, 1ST DOWN.	P14
	ISU03	#89 E.Nimrod kick attempt good (H: #63 S.Kotsanlee, LS: #49 J.Garcia).	
		Idaho St. 7, Utah St. 41. 1 plays, 20 yards, 00:07	
		#89 E.Nimrod kickoff 65 yards to the ISU00, Touchback.	





	Attendance:	20034
Idaho St	drive starts at 05:24	
1-10 ISU		
2-10 ISU		
3-9 ISU	26 No Huddle-Shotgun #7 H.Hays pass incomplete short right to #17 C.Wallace broken up by #17 A.Dickerson.	
4-9 ISU		
	3 plays, 1 yards, 00:57	
	rive starts at 04:27 I40 No Huddle-Shotgun #5 C.Legas pass incomplete short right to #11 K.Davis broken up by #9 H.Smith.	
2-10 USU	140 No Huddle-Shotgun #3 C.Legas pass incomplete short right to #11 K.Davis broken up by #9 H.Smith. 140 No Huddle-Shotgun #3 R.Faison rush right for 60 yards gain to the ISU00 TOUCHDOWN, clock 04:08, 1ST DOWN.	R15
ISU	3 #89 E.Nimrod kick attempt good (H: #63 S.Kotsanlee, LS: #49 J.Garcia).	1115
	Idaho St. 7, Utah St. 48.	
	2 plays, 60 yards, 00:19	1
	#89 E.Nimrod kickoff 65 yards to the ISU00, Touchback.	
	drive starts at 04:08	
1-10 ISU		
2-11 ISU:	24 No Huddle-Shotgun #7 H.Hays pass complete short middle to #2 C.James for 10 yards to the ISU34, out of bounds at ISU34.	
3-1 ISU	No Huddle-Shotgun #5 R.Hunter rush middle for 7 yards gain to the ISU41 (#6 I.Larsen; #44 B.Maile), 1ST DOWN.	R10
1-10 ISU	11 No Huddle-Shotgun #7 H.Hays pass complete short middle to #9 A.Jordan Jr. for 10 yards to the USU49, End Of Play, 1ST DOWN.	P11
1-10 USL	149 No Huddle-Shotgun #7 H.Hays pass complete short middle to #5 R.Hunter for 2 yards loss to the ISU49 (#2 M.Tafisi; #40 G.Barthiel).	
2-12 ISU		
	143 No Huddle-Shotgun #7 H.Hays pass complete short left to #2 C.James for 7 yards to the USU36 (#12 S.Harris), 1ST	P12
	DOWN.	
1-10 USL	I36 No Huddle-Shotgun #7 H.Hays pass incomplete short left to #9 A.Jordan Jr	
	(00:32) Timeout by USU.	
2-10 USL	I36 No Huddle-Shotgun #7 H.Hays pass complete short left to #15 C.Fredrickson for 21 yards to the USU15 (#1 A.Switzer; #7 X.Steele), 1ST DOWN.	P13
	(00:24) Timeout by ISU.	
1-10 USL	115 No Huddle-Shotgun #7 H.Hays pass complete short left to #15 C.Fredrickson for 15 yards to the USU00 TOUCHDOWN,	P14
	clock 00:16, 1ST DOWN.	
030	103 #35 T.Kopcho kick attempt good (H: #6 J.Sanders, LS: #25 T.Payne). Idaho St. 14, Utah St. 48.	<u> </u>
	10 plays, 75 yards, 03:52	
	#39 Y.Kinaga kickoff 35 yards to the USU30 #2 R.Briggs return 50 yards to the ISU20 (#1 J.Alford; #14 M.Shulikov).	
Utah St. c	rive starts at 00:06	
	(00:06) Timeout by USU.	
<u>1-10 ISU</u>		
	Idaho St. 14, Utah St. 51.	
	1 plays, 0 yards, 00:05	
Idaha Ct	#89 E.Nimrod kickoff 65 yards to the ISU00, Touchback.	
	drive starts at 00:01 25 No Huddle-Shotgun #32 S.Gasu rush middle for 1 yard loss to the ISU24 (#32 P.Fitzgerald; #48 S.Tuiaki).	
1-10 150	<i>i plays1 yards. 00:01</i> 25.0000 #32 5.0000 rush middle for 1 yard loss to the 15024 (#32 P.Fitzgeraid; #48 5.1 ulaki).	
	1 piayo, 1 yarao, 00.01	

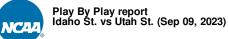
		Time		1st D	owns		Conve	rsions			
Summary	Score	Poss	R	Р	Х	Т	3rd	4td	Rushing	Passing	Penalties
Idaho St.	7	08:43	1	5	1	7	2-5	0-0	8-13	10-17-1-90	0-0
Utah St.	44	06:17	5	3	0	8	1-1	0-0	9-163	7-9-0-67	1-15





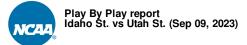
SECOND QUARTER										ISU				USU		
Score										7				44		
FIRST DOWNS										7				8		
RUSHES-YARDS (NET	Г)									8-13				9-163	3	
PASSING YDS (NET)										90				67		
Passes Cmp-Att-Int										10-17-1				7-9-0		
TOTAL OFFENSE PLA	AYS-YA	RDS								25-103				18-23	0	
Fumble Returns-Yards										0-0				1-0		
Punt Returns-Yards										0-0				2-14		
Kickoff Returns-Yards										1-15				1-50		
Interception Returns-Ya	ards									0-0				1-47		
Punts (Number-Avg)										3-40.7				0-0.0		
Fumbles-Lost										2-1				0-0		
Penalties-Yards										0-0				1-15		
Possession Time										08:43				06:17	7	
Third-Down Conversion	IS									2 of 5				1 of 1		
Fourth-Down Conversion	ons									0 of 0				0 of 0)	
Red-Zone Scores-Char	nces									1-1				3-3		
		IDAH	O ST.								UTAH	ST.				
Rushing	No.	Gain	Loss	Net	TD	Lg	Avg		Rushing	No.	Gain	Loss	Net	TD	Lg	Avg
Raiden Hunter	5	16	7	9	0	8	1.8		Rahsul Faison	4	96	0	96	1	60	24.0
Keoua Kauhi	1	5	0	5	0	5	5.0		Davon Booth	3	53	0	53	2	40	17.7
Jordan Cooke	1	0	0	0	0	0	0.0		Robert Briggs	1	10	0	10	0	10	10.0
Soujah Gasu	1	0	1	-1	0	0	-1.0		Terrell Vaughn	1	4	0	4	0	4	4.0
Passing	C-A-	I [.]	Yds 1	D	Long		Sack		Passing	C-A-	I Y	′ds T	TD	Long	I	Sack
Hunter Hays	6-9-0)	61	1	21		0		Cooper Legas	7-9-0) (67	2	22		0
Jordan Cooke	4-8-1		29	0	17		0									
Receiving	TAR	No.	Yards	YA	C 1	D	Long		Receiving	TAR	No.	Yards	S YA	C	TD	Long
Chedon James	8	5	29	14	4	0	10		Terrell Vaughn	4	4	18	1	1	1	5
Christian Fredrickson	2	2	36	3	}	1	21		Jalen Royals	4	3	49	1:	2	1	22
Soujah Gasu	1	1	17	1	7	0	17		Kahanu Davis	1	0	0	C		0	0
Alfred Jordan Jr.	2	1	10	0)	0	10									
Punting	No.	Yds	Avg	Lon	ıg	In20	тв		Punting	No.	Yds	Avg	Lor	g	In20	тв
Ross Bolger	3	122	40.7	45	;	0	0									
Punt Returns	No.		Yards	٦	ГD	L	ong		Punt Returns	No.		Yards	-	ГD	L	ong
									Micah Davis	2		14		0		14
Kick Returns	No.		Yards	٦	ΓD	L	ong		Kick Returns	No.		Yards	-	ΓD	L	ong
Chedon James	1		15		0		15		Robert Briggs	1		50		0		50
Tackles	UA-	A	Total	ę	Sacks		TFL		Tackles	UA-	A	Total	ę	Sacks		TFL
Jagger Giles	2-2	2	4		0.0		0.0		Anthony Switzer	2-2	2	4		0.0		0.0
Tyler Williams	0-3		3		0.0		0.0		Paul Fitzgerald	2-1		3		0.0		1.5
Cortland Horton	0-2		2		0.0		0.0		Simeon Harris	2-1		3		0.0		0.0
Josh Alford	0-2		2		0.0		0.0		Ike Larsen	0-2		2		0.0		0.5
Qtr Time Scoring P			_									-				V-H
2nd 14:51 USU - #6 [8 vd ri	ush (#59 W	/ Testa	kick).	8-80.	02:40									0-7
2nd 12:09 USU - #6 [•	•		,											0-14
2nd 06:35 USU - #0 1		,	``		,	·	,	ick)	11-75. 04:02							0-21
2nd 05:44 USU - #6 I	-							,,	-,							0-27
2nd 05:24 USU - #1		-						kick)	1-20, 00:07							0-34
2nd 04:08 USU - #3 F									,0, 00.07							0-41
		-							kick), 10-75, 03:52							7-41
2nd 00:01 USU - #89						ay 3 (†		0110	Nony, 10 70, 00.02							7-44
00.01 000 #03		50 07 y	, a i a, i 0	, 00.00												, 44





3rd Quarter

		3rd Quarter	
	.	#89 E.Nimrod kickoff 64 yards to the ISU01 fair catch by #2 C.James at ISU01.	
	o St. driv ISU25	ve starts at 15:00 No Huddle-Shotgun #1 J.Cooke pass complete short left to #15 C.Fredrickson for 12 yards to the ISU37, End Of Play, 1ST DOWN.	P15
	ISU37 ISU30	No Huddle-Shotgun #1 J.Cooke sacked for loss of 7 yards to the ISU30 (#32 P.Fitzgerald). No Huddle-Shotgun #1 J.Cooke pass complete short left to #9 A.Jordan Jr. for 0 yards to the ISU30 (#10 J.Francois; #9 P.Vakauta) PENALTY ISU Holding declined.	
	ISU30 ISU28	No Huddle-Shotgun #1 J.Cooke sacked for loss of 2 yards to the ISU28 (#20 C.Joyce). #49 R.Bolger punt 34 yards to the USU38 fair catch by #4 M.Davis at USU38. 4 plays, 3 yards, 02:14	
Utah	St. drive	e starts at 12:46	
1-10		No Huddle-Shotgun #16 L.Williams rush middle for 11 yards gain to the USU49 (#6 C.Pitcher), 1ST DOWN. No Huddle-Shotgun #2 R.Briggs rush right for 13 yards gain to the ISU38 (#22 M.Young), 1ST DOWN. No Huddle-Shotgun #16 L.Williams pass incomplete short right to #0 T.Vaughn.	R16 R17
2-10 3-1	ISU38	No Huddle-Shotgun #16 L.Williams rush right for 9 yards gain to the ISU29 (#23 T.Tuioti), out of bounds. No Huddle-Shotgun #2 R.Briggs rush middle for 10 yards gain to the ISU19 (#22 M.Young; #4 K.Sanchez), 1ST DOWN. No Huddle-Shotgun #16 L.Williams rush right for 8 yards gain to the ISU11 (#2 T.Bohannon), out of bounds PENALTY USU	R18
	ISU29 ISU17	Holding (#69 F.Alo) 10 yards from ISU19 to ISU29. NO PLAY. No Huddle-Shotgun #16 L.Williams pass complete short middle to #8 C.Bowman for 12 yards to the ISU17 (#9 H.Smith). No Huddle-Shotgun #16 L.Williams rush middle for 6 yards gain to the ISU11, End Of Play.	
3-2 4-1	ISU11 ISU10	No Huddle-Shotgun #2 R.Briggs rush middle for 1 yard gain to the ISU10 (#18 N.Larriva). No Huddle-Shotgun #16 L.Williams rush middle for 4 yards gain to the ISU06 (#23 T.Tuioti), 1ST DOWN.	R19
1-G 2-G	ISU06 ISU05	No Huddle-Shotgun #2 R.Briggs rush middle for 1 yard gain to the ISU05 (#96 D.Rowe). No Huddle-Shotgun #16 L.Williams pass complete short middle to #0 T.Vaughn for 5 yards to the ISU00 TOUCHDOWN, clock 08:58.	
	ISU03	#89 E.Nimrod kick attempt good (H: #63 S.Kotsanlee, LS: #49 J.Garcia).	
		Idaho St. 14, Utah St. 58. 11 plays, 62 yards, 03:48	
ldah	o St. driv	#47 R.Marks kickoff 64 yards to the ISU01 #2 C.James return 24 yards to the ISU25 (#13 A.Ashford; #26 K.Rowan). // plays, 62 yards, 03.46 // plays, 62 yards, 03.46 // plays, 62 yards, 03.46	
1-10 2-5	ISU25 ISU30	No Huddle-Shotgun #5 R.Hunter rush right for 5 yards gain to the ISU30 (#1 A.Switzer; #6 I.Larsen). No Huddle-Shotgun #5 R.Hunter rush middle for 0 yards to the ISU30 (#32 P.Fitzgerald).	
3-5 4-5	ISU30 ISU30	No Huddle-Shotgun #7 H.Hays pass incomplete short left to #15 C.Fredrickson broken up by #7 X.Steele. #49 R.Bolger punt 42 yards to the USU28 muffed by #4 M.Davis at USU28 recovered by USU #4 M.Davis at USU30, End Of Play.	
	0	3 plays, 5 yards, 01:22	
	USU30	e starts at 07:31 No Huddle-Shotgun #16 L.Williams pass complete short left to #86 W.Monney for 3 yards to the USU33 (#6 C.Pitcher). No Huddle-Shotgun #16 L.Williams pass complete short left to #6 D.Booth for 1 yard to the USU34 (#28 D.Brooks).	
3-6 3-11 4-11	USU34 USU29 USU29	PENALTY USU False Start (#54 T.Andersen) 5 yards from USU34 to USU29. NO PLAY. No Huddle-Shotgun #16 L.Williams pass incomplete deep right to #26 K.Rowan QB hurried by #29 C.Horton. PENALTY USU False Start (#32 P.Fitzgerald) 5 yards from USU29 to USU24. NO PLAY. #63 S.Kotsanlee punt 69 yards to the ISU07.	
		3 plays, -6 yards, 01:41	
1-10	ISU07	<i>re starts at</i> No Huddle-Shotgun #1 J.Cooke pass incomplete short middle to #9 A.Jordan Jr.	
	ISU07 ISU07	No Huddle-Shotgun #32 S.Gasu rush middle for 0 yards to the ISU07 (#1 A.Switzer). No Huddle-Shotgun #1 J.Cooke pass complete short left to #2 C.James for 17 yards to the ISU24, End Of Play PENALTY ISU Holding offsetting USU Roughing The Passer offsetting. NO PLAY.	
	ISU07 ISU07	No Huddle-Shotgun #1 J.Cooke pass incomplete deep left to #15 C.Fredrickson broken up by #17 A.Dickerson. #49 R.Bolger punt 39 yards to the ISU46 fair catch by #4 M.Davis at ISU46. 3 plays, 0 yards, 00:00	
		e starts at 04:30	
	ISU46 ISU47	No Huddle-Shotgun #3 R.Faison rush right for 1 yard loss to the ISU47 (#7 C.Geffard). No Huddle-Shotgun #16 L.Williams pass complete deep right to #4 M.Davis for 47 yards to the ISU00 TOUCHDOWN, clock 03:58, 1ST DOWN.	P20
	ISU03	#89 E.Nimrod kick attempt good (H: #63 S.Kotsanlee, LS: #49 J.Garcia).	i
		Idaho St. 14, Utah St. 65.	
ldah	o St. driv	<i>2 plays, 46 yards, 00:32</i> #47 R.Marks kickoff 65 yards to the ISU00 fair catch by #2 C.James at ISU00. /e starts at 03:58	
	ISU25	No Huddle-Shotgun #7 H.Hays rush middle for 9 yards gain to the ISU34 (#14 B.Olevao).	D10
2-1	ISU34 ISU36	No Huddle-Shotgun #20 A.Taylor rush middle for 2 yards gain to the ISU36 (#14 B.Olevao), 1ST DOWN. No Huddle-Shotgun #20 A.Taylor rush middle for 9 yards gain to the ISU45 (#16 D.Dye).	R16
2-1	ISU45 ISU47	No Huddle-Shotgun #20 A.Taylor rush middle for 2 yards gain to the ISU47 (#14 B.Olevao; #20 C.Joyce), 1ST DOWN. No Huddle-Shotgun #7 H.Hays pass complete short right to #84 S.Dailey Jr. for 5 yards to the USU48 (#10 J.Francois; #20 C.Joyce).	R17
2-5 3-5		No Huddle-Shotgun #7 H.Hays pass incomplete short left to #13 K.Isom. No Huddle-Shotgun #7 H.Hays pass complete short right to #17 C.Wallace for 9 yards to the USU39 (#18 J.Drew), 1ST DOWN, PENALTY USU Offside declined.	P18
1-10 2-10	USU39 USU39	No Huddle-Shotgun #7 H.Hays pass incomplete short left to #15 C.Fredrickson broken up by #24 G.Bryan. No Huddle-Shotgun #7 H.Hays pass complete short left to #15 C.Fredrickson for 14 yards to the USU25 (#10 J.Francois;	P19
1-10	USU25	#45 E.Migao), 1ST DOWN. No Huddle-Shotgun #7 H.Hays pass complete short left to #14 M.Shulikov for 13 yards to the USU12, out of bounds at	P20
		POWERED BY genius sports	



USU12, 1ST DOWN.

1-10 USU12 No Huddle-Shotgun #7 H.Hays pass complete short left to #14 M.Shulikov for 12 yards to the USU00 TOUCHDOWN, clock P21 00:00, 1ST DOWN.
USU03 #35 T.Kopcho kick attempt good (H: #6 J.Sanders, LS: #25 T.Payne).

#00 1.10pcnc	Rick atten	ipi goot	μ (Π. π Ο C							
				Idah	io St. 21	. Utah St. (65.			
						,				
				11 μ	olays, 75	o yards, 03:	58			
						•				
			_			-				
	Time		1st De	owns		Conve	ersions			
Score	Poss	R	Ρ	Х	Т	3rd	4td	Rushing	Passing	Penalties
7	07:39	2	5	0	7	1-4	0-0	9-18	7-12-0-65	0-0
14	06:01	4	1	0	5	1-3	1-1	9-54	5-7-0-68	3-20
	Score 7	Time Score Poss 7 07:39	Time Score Poss R 7 07:39 2	Time 1st D Score Poss R P 7 07:39 2 5	Idah Idah 11 µ 11 µ Time 1st Downs Score Poss R P X 7 07:39 2 5 0	Idaho St. 21 11 plays, 75 Time 1st Downs Score Poss R P X T 7 07:39 2 5 0 7	Idaho St. 21, Utah St. 0 11 plays, 75 yards, 03: Time 1st Downs Conve Score Poss R P X T 3rd 7 07:39 2 5 0 7 1-4	Score Poss R P X T 3rd 4td 7 07:39 2 5 0 7 1-4 0-0	Idaho St. 21, Utah St. 65. 11 plays, 75 yards, 03:58 Time 1st Downs Conversions Score Poss R P X T 3rd 4td Rushing 7 07:39 2 5 0 7 1-4 0-0 9-18	Idaho St. 21, Utah St. 65. 11 plays, 75 yards, 03:58 Time 1st Downs Conversions Score Poss R P X T Group of the second seco



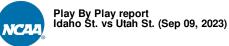


7-14

THIRD QUARTER									ISU				USL	J	
Score									7				14		
FIRST DOWNS									7				5		
RUSHES-YARDS (NET	Г)								9-18				9-54	ŀ	
PASSING YDS (NET)									65				68		
Passes Cmp-Att-Int									7-12-0				5-7-0)	
TOTAL OFFENSE PLA	AYS-YAF	rds							21-83				16-12	22	
Fumble Returns-Yards									0-0				0-0		
Punt Returns-Yards									0-0				1-2		
Kickoff Returns-Yards									1-24				0-0		
Interception Returns-Ya	ards								0-0				0-0		
Punts (Number-Avg)									3-38.3				1-69.	0	
Fumbles-Lost									0-0				1-0		
Penalties-Yards									0-0				3-20)	
Possession Time									07:39				06:0	1	
Third-Down Conversion	S								1 of 4				1 of		
Fourth-Down Conversion	ons								0 of 0				1 of	1	
Red-Zone Scores-Char	ices								1-1				1-1		
		рано	O ST.							UTAH	IST.				
Rushing		Gain	Loss	Net	TD	Lg	Avg	Rushing	No.	Gain	Loss	Net	TD	Lg	Avç
Aiden Taylor	3	13	0	13	0	9	4.3	Levi Williams	4	30	0	30	0	11	7.5
Hunter Hays	1	9	0	9	0	9	9.0	Robert Briggs	4	25	0	25	0	13	6.2
Raiden Hunter	2	5	0	5	0	5	2.5	Rahsul Faison	1	0	1	-1	0	0	-1.0
Soujah Gasu	1	0	0	0	0	0	0.0		·	Ũ		·	Ŭ	Ū	
Passing	C-A-I	-	-	D	Long	-	Sack	Passing	C-A-	ı)	/ds	ГD	Lon	n	Sack
Hunter Hays	5-8-0			-	14		0	Levi Williams	5-7-0		68	2	47	9	0
Jordan Cooke	2-4-0			0	12		2	Levi Williams	070	,	00	-	-17		0
Receiving	TAR	No.	Yards	-		٢D	Long	Receiving	TAR	No.	Yards	x	AC	TD	Long
Christian Fredrickson	5	2	26	8		0	14	Micah Davis	1	1	47		3	1	47
Michael Shulikov	2	2	25	1		1	13	Colby Bowman	1	1	12		2	0	12
Cyrus Wallace	1	1	9	1		0	9	Terrell Vaughn	2	1	5		- 0	1	5
Shane Dailey Jr.	1	1	5	4		0	5	Will Monney	1	1	3		3	0	3
Punting	No.	Yds	Avg	Lon		0 In20	тв	Punting	No.	Yds	Avg	Loi		0 In20	тв
Ross Bolger	3	115	38.3	42	3	0	0	Stephen Kotsanlee	1	69	69.0	69	•	1	0
-	-	115				-	-	· ·		69		-	-		-
Punt Returns	No.		Yards	I	ſD	L	.ong	Punt Returns	No.		Yards		TD	L	.ong
Kiels Detunne	Na		Vanda	-				Micah Davis	1		2 Marida		0 TD		2
Kick Returns	No.		Yards 24		D		. ong 24	Kick Returns	No.		Yards		TD	L	.ong
Chedon James	1				-			Teeklee		•	Total		Cooke		TEI
Tackles	UA-A	•	Total	3	Sacks		TFL	Tackles	UA-		Total		Sacks	1	TFL
Calvin Pitcher	2-0		2		0.0		0.0	Bronson Olevao	2-1		3		0.0		0.0
Mason Young	1-1		2		0.0		0.0	Cole Joyce	1-2		3		1.0		1.0
Teilor Tuioti	2-0		2		0.0		0.0	Jaiden Francois	0-3		3		0.0		0.0
Chestar Geffard	1-0		1		0.0		1.0	Anthony Switzer	1-1		2		0.0		0.0
Qtr Time Scoring P	-														V-H
3rd 08:58 USU - #0 1	-					•									0-7
3rd 03:58 USU - #4 M															0-14

3rd 00:00 ISU - #14 M.Shulikov 12 yd pass from #7 H.Hays (#35 T.Kopcho kick), 11-75, 03:58





/+h () rt.

		#35 T.Kopcho	kickoff 35	varde t	n the USI	130 out		luarter	h				
		e starts at 15:0	00										
1-10	08035	No Huddle-Sr J.Brown).	notgun #10	M.Hillst	ead pass	comple	te short	left to #26 P	.Rowan fo	r 4 yards to the	USU39 (#4 K.San	chez; #21	
2-6 3-3 4-3	USU42	No Huddle-Sh No Huddle-Sh #63 S.Kotsan	notgun #10	M.Hillst	ead pass	incomp					Holding declined		
-		ve starts at		o yarao i			olays, 7	yards, 01:11					
	ISU23 ISU27	No Huddle-Sh	notgun #1								27 (#1 A.Switzer). ISU39 (#10 J.Fra	ncois; #12	P22
	ISU39 USU49	No Huddle-Sh	notgun #1 . notgun #1 .	J.Cooke J.Cooke	rush left pass con	for 12 ya nplete sl	ards gai hort left	n to the USL to #15 C.Fre	J49 (#41 M edrickson f	I.Tu'akoi), out of or 9 yards to the	bounds, 1ST DO USU40 (#17 A.Di	WN. ickerson),	R23
	USU39	No Huddle-Sh No Huddle-Sh	notgun #24 notgun #1	J.Cooke	pass inco	omplete	short le	ft to #15 C.F	redrickson	l.	.Fitzgerald), 1ST 31 (#22 M.Anyan		R24
	USU28	No Huddle-Sh No Huddle-Sh K.Isom for 16	notgun #1 . yards gair	J.Cooke to the I	pass con JSU04 (#	nplete sl 12 S.Ha	hort left Irris), ou	to #15 C.Fre it of bounds,	drickson for 1ST DOW		DOWN. e USU04 lateral to		R25 P26
2-G	USU04	No Huddle-Shotgun #1 J.Cooke pass incomplete short right to #80 J.Mason. No Huddle-Shotgun #5 R.Hunter rush middle for 1 yard gain to the USU03 (#12 S.Harris; #45 E.Migao). No Huddle-Shotgun #1 J.Cooke pass complete short right to #2 C.James for 2 yards to the USU01 (#6 I.Larsen). (09:20) Timeout by ISU.											
4-G			notgun #5	R.Hunte						DOWN, clock 09	:15.		
				inpr good	. (ldah	o St. 28	8, Utah St. 6	5.				
		#39 Y.Kinaga	kickoff 33	vards to	the USU			7 <i>yards, 00:0</i> s return 5 ya		JSU37 (#28 D.B	rooks).		
		e starts at 09:0	09	•				-		· ·	,		
1-10 2-3										Alford), out of b 31 R.Weber), 1S			R21
1-10	ISU41	No Huddle-Sh	notgun #31	C.Jone	s rush rig	ht for 7	vards g	ain to the ISI	J34 (#31 F	R.Weber; #28 D.I			
2-3	ISU34	No Huddle-Sh	notgun #10	M.Hillst	ead pass	incomp	lete sho	ort middle to	#8 C.Bown	nan.			
3-3 4-4	ISU34 ISU35		notgun #10							96 D.Rowe; #18 10 yards to the I	SU25 (#9 H.Smith	n; #18	P22
2-8	ISU25 ISU23		notgun #10	M.Hillst	ead pass	comple	te short	right to #11	K.Davis fo	r 4 yards to the	ISU19 (#96 D.Rov		R23
1-G										1125			
2-0	ISU03	#89 E.Nimrod	kick atten	npt failed	d (H: #63	S.Kotsa	nlee, LS	5: #49 J.Gard	;ia).		04.25.		
								3, Utah St. 7 3 yards, 04:4					
اما مام		#47 R.Marks	kickoff 65	yards to	the ISU0	0 #34 Ď	.Dickers	on return 20	yards to t	he ISU20, End C	of Play.		
	ISU20			M.Caval	lero pass	complet	te short	right to #84	S.Dailey Jı	r. for 21 yards to	the ISU41 (#16 E	D.Dye),	P27
1-10	ISU41										by #40 G.Barthiel	l.	
	ISU41									Tomczyk; #3 J.S			DOO
3-1 1-10	ISU50 USU43	No Huddle-Sh									Z.Andreasen), 19	ST DOWN.	R28
	USU43	No Huddle-Sh	notgun #0	M.Caval	lero pass	complet	te short	right to #13	K.Isom for	2 yards to the L	ISU41 (#40 G.Bar		
3-8											USU40 (#55 S.La		
4-7	05040	no Huddle-Sr return 75 yard							ois at USU	25 broken up by	#16 D.Dye #10 J.	Francois	
	ISU03	#89 E.Nimrod	kick atten	boop ta	(H: #63 \$	S.Kotsar	nlee, LS	: #49 J.Garc	ia).				
						ldah	o St. 28	8, Utah St. 7	8.				
 - -	C+	#47 R.Marks		koff 34 y	ards to th			yards, 03:23	3				
	ISU31	e starts at 00: No Huddle-Sh		C.Jone	s rush mi	ddle for	0 vards	to the ISU3	1 (#96 D <i>.</i> R	owe; #11 J.Dam	uni).		
	ISU31					ddle for	0 yards		1 (#4 K.Sa	nchez; #11 J.Da			
-		-	Time	_	1st Do		_	Conver			_ .		
Sumi Idaho		Score 7	Poss 03:35	R 4	<u>Р</u> 3	X 0	<u>T</u> 7	3rd 2-4	4td 1-2	Rushing 7-34	Passing 9-14-1-83	Penaltie 0-0	S
Utah		13	03:35 06:51	4 2	3	0	3	2-4 1-3	1-2	11-52	9-14-1-83 3-5-0-18	0-0	





FOURTH QUARTER								ISU				USU		
Score								7				13		
FIRST DOWNS								7				3		
RUSHES-YARDS (NET)							7-34				11-52	2	
PASSING YDS (NET)								83				18		
Passes Cmp-Att-Int								9-14-1				3-5-0)	
TOTAL OFFENSE PLA	YS-YAF	RDS					:	21-117				16-70)	
Fumble Returns-Yards								0-0				0-0		
Punt Returns-Yards								0-0				0-0		
Kickoff Returns-Yards								1-20				1-5		
Interception Returns-Ya	ırds							0-0				1-75		
Punts (Number-Avg)								0-0.0				1-35.	0	
Fumbles-Lost								0-0				0-0		
Penalties-Yards								0-0				0-0		
Possession Time								03:35				06:5	1	
Third-Down Conversion	s							2 of 4				1 of 3		
Fourth-Down Conversio	-							1 of 2				1 of 1		
Red-Zone Scores-Chan	-							0-0				1-1		
		DAHO	т ет						UTAH	TP				
Rushing		Gain	Loss	Net 1	D Lg	Avg	Rushing	No.	Gain	Loss	Net	TD	Lg	Av
Soujah Gasu	2	16	0		<u> </u>	8.0	Cooper Jones	8	32	0	32	1	15	4.
Jordan Cooke	1	12	0		0 12		McCae Hillstead	2	18	1	17	0	18	8.
Raiden Hunter	3	5	0		1 3	1.7	Davon Booth	1	3	0	3	0	3	3.0
Keoua Kauhi	1	1	0		0 1	1.0		·	U	°,	Ū	Ũ	Ũ	0.
Passing	C-A-I Yds TD Long Sack		Passing	C-A-	Y	′ds 1	D	Long	1	Sack				
Jordan Cooke			McCae Hillstead	3-5-0		18	0	10		0				
Matthew Cavallero			0					•			•			
Receiving	TAR	No.	Yards	YAC	TD	Long	Receiving	TAR	No.	Yards	Y A	C	TD	Long
Chedon James	4	3	14	3	0	8	Kahanu Davis	2	2	14	7	7	0	10
Christian Fredrickson	3	2	17	0	0	9	Kyrese Rowan	2	1	4	ξ	3	0	4
Shane Dailey Jr.	2	1	21	8	0	21	Colby Bowman	1	0	0	C)	0	0
Kaysen Isom	1	1	18	1	0	16			•	-			•	-
Punting	No.	Yds	Avg	Long	In20	TB	Punting	No.	Yds	Avg	Lor	na	In20	TE
g							Stephen Kotsanlee	1	35	35.0	35	<u> </u>	0	0
Punt Returns	No.		Yards	TD		Long	Punt Returns	No.		Yards		TD		ong
Kick Returns	No.			TD		Long	Kick Returns	No.		Yards		TD		ong
Deville Dickerson	1		20	0		20	Cooper Jones	1		5		0		5
Tackles	UA-A Total Sacks TFL		Tackles					Sacks						
David Rowe	1-2		3		.0	0.5	Simeon Harris	1-3		4		0.0		0.0
Nick Larriva	0-3		3		.0	0.5	Avante Dickerson	1-1		2		0.0		0.0
Riis Weber	2-1		3		.0	0.0	Gavin Barthiel	1-1		2		0.0		0.0
Dason Brooks	1-1		2		.0	0.0	Adam Tomczyk	0-1		1		0.0		0.0
Qtr Time Scoring P			-	Ū	-	0.0	i dan i oniczjic					0.0		V-I
4th 09:15 ISU - #5 R.	-	vdru	ah (#25 T	Konchal	ick) 12	77 00.00								7-(
+u U2.10 IOU - #0 B.	IUIILEI	yuius	ວາ (#ວວ .	INUPUTIO P		<i>i i</i> , 00.00								7-0
4th 04:25 USU - #31		•	•		,		04:44							7-6

