

SCORE BY QUARTERS

Team	1st	2nd	3rd	4th	Total
Wagner	0	0	0	0	0
Navy	7	10	0	7	24

SCORING SUMMARY

Qtr	Time	Scoring Play	V-H
1st	07:46	Navy - #45 D.Fofana 3 yd rush (#6 E.Warren kick), 7-77, 03:33	0-7
2nd	02:20	Navy - #6 E.Warren 27 yd FG, 12-57, 06:06	0-10
2nd	80:00	Navy - #89 C.Williams 12 yd pass from #1 T.Lavatai (#6 E.Warren kick), 5-80, 00:40	0-17
4th	10:44	Navy - #22 E.Heidenreich 46 yd rush (#6 E.Warren kick), 2-53, 00:43	0-24

TIME DETAILS

Kickoff time: 03:55 PM End of Game: 08:22 PM Total elapsed: 04:26

OFFICIALS

Referee: Darryl DeBerry Umpire: Joseph Pennucci Linesman: Joaquin Davis Line judge: Lance Thompson Back judge: Jeff Muha Field judge: Chris Junjulas Side judge: Tom O'Mara Center judge: Patrick Charles Replay Official: Mark Larson

WEATHER

Weather: Sunny 85 F Wind: East 10 mph





FULL GAME

WAGNER

RUSHING	No.	Gain	Loss	Net	TD	Lg	Avg
Zachary Palmer-Smith	13	53	1	52	0	14	4.0
Rickey Spruill	10	33	7	26	0	8	2.6
Steven Krajewski	1	8	0	8	0	8	8.0
Piotr Partyla	3	2	0	2	0	1	0.7
Sekou Kamau	2	0	0	0	0	0	0.0
TEAM	1	0	1	-1	0	0	-1.0
Damien Mazil	2	2	5	-3	0	2	-1.5
Totals:	32	98	14	84	0	14	2.6

PASSING	C-A-I	Yds	TD	Long	Sack
Damien Mazil	11-23-1	100	0	27	1
Steven Krajewski	7-12-0	43	0	10	0
Totals:	18-35-1	143	0	27	1

RECEIVING	TAR	No.	Yards	YAC	TD	Long
Mark Didio, Jr.	10	8	57	20	0	12
Rickey Spruill	3	2	17	4	0	13
Guenson Alexis	8	2	17	2	0	10
Jeremiah Colclough	2	2	13	10	0	7
Jaylen Bonelli	3	1	27	0	0	27
Trevor Shorter	5	1	6	2	0	6
Jeff Nyamekye	2	1	4	7	0	4
Sekou Kamau	1	1	2	2	0	2
Totals:	34	18	143	47	0	27

PUNTING			No.	Yds	Avg	Lo	ng	In20	тв
Bailey Marzola			9	317	35.2	4	5	1	0
	Tot	als:	9	317	35.2	4	5	1	0
RETURNS		Punt	t	ł	Kickof	ł	I	nterce	pt
	No	Yds	Lg	No	Yds	Lg	No	Yds	Lg
Jordan Murrell	0	0	0	1	17	17	0	0	0
Totals:	0	0	0	1	17	17	0	0	0
	-							•	-
FIELD GOALS			Qtr	Ti	ime	Dis	st	Res	ult

KICKOFFS	No.	Yard	S .	Avg	тв	OB
Ryan Liszner	1	65		65.0	1	0
ALL-PURPOSE	Rush	Rcv	KR	PR	IR	Total
Mark Didio, Jr.	0	57	0	0	0	57
Zachary Palmer-Smith	52	0	0	0	0	52
Rickey Spruill	26	17	0	0	0	43
Jaylen Bonelli	0	27	0	0	0	27
FUMBLES						

Wagner - Rickey Spruill 1-1

Navy - Blake Horvath 1-0

NAVY

Eli Heidenreich 4 66 0 66 1 45 0 11 4.1 Daba Fofana 8 34 0 34 1 12 4.2 Brandon Chatman 5 31 0 13 0 13 6.3 Braxton Woodson 3 25 0 13 0 13 0 13 8.3 Tyler Bradley 1 13 0 13 0 13 0 13 13.1 3.3 Amin Hassan 2 9 0 6 4.5 3.4 28 13 245 2 46 5.6 PASSING C-A-I Yds TD Long Sack 7.5 7.7 7.7 7.7 7.6 <	RUSHING			No.	G	ain	Lo	SS	Ne	ət	TD) L	g	Avg
No. Statut No.	Eli Heidenreich			4	6	66	C)	6	6	1	4	6	16.5
Daba Fofana 8 34 0 34 1 12 4.2 Brandon Chatman 5 31 0 13 0 13 6.2 Braxton Woodson 3 25 0 25 0 13 0 13 8.3 Tyle Bradley 1 13 0 13 0 13 0 13 13.0 Amin Hassan 2 5 11 66 0 5 3.0 Alex Tecza 3 9 1 8.0 7 2.5 3.0 Blake Horvath 2 55 11 66 0 5 3.0 Blake Horvath 2.30 1 0 1 0 1 0 Braxton Woodson 1.20 1 0 1 0 1 0 Braxton Woodson 1.20 1 0 1 0 1 0 Braxton Woodson 1.20 1 0 1 1 1 1 Braxton Woodson 1.20 1 1 1 1 1 1 Nathan Kent 2 2 2 1 7 1 1 Cod	Tai Lavatai			16	6	66	1		6	5	0	1	1	4.1
Braxton Woodson 3 25 0 25 0 11 8.3 Tyler Bradley 1 13 0 13 0 13 0 13 13.0 Amin Hassan 2 9 0 9 0 6 4.5 Alex Tecza 3 9 1 8 0 7 2.7 Blake Horvath 2 5 11 -6 0 5 -3.0 Totals: 8-13-0 161 1 45 0 Blake Horvath 2-3.0 1 0 1 0 1 0 1 0 1 0 1 0 1 0 1 0 1 0 1 0 1 0 1 0 1 10 1 10 1 10 1 10 1 10 1 10 1 11 11 11 11 11 11 11 11 11 11 11 11 11 11 11 11 11	Daba Fofana			8	3	34	C)	34	4	1	1	2	4.2
Braxton Woodson 3 25 0 25 0 11 8.3 Tyler Bradley 1 13 0 13 0 13 0 13 13.0 Amin Hassan 2 9 0 9 0 6 4.5 Alex Tecza 3 9 1 8 0 7 2.7 Blake Horvath 2 5 11 -6 0 5 -3.0 Totals: 8-13-0 161 1 45 0 Blake Horvath 2-3.0 1 0 1 0 1 0 1 0 1 0 1 0 1 0 1 0 1 0 1 0 1 0 1 0 1 10 1 10 1 10 1 10 1 10 1 10 1 11 11 11 11 11 11 11 11 11 11 11 11 11 11 11 11 11				-			-		-		0		_	6.2
Tyler Bradley 1 13 0 13 0 13 0 13 13.0 Amin Hassan 2 9 0 9 0 6 4.5 Alex Tecza 3 9 1 8 0 7 2.7 Blake Horvath 2 5 11 -6 0 5 -3.0 PASSING C-A-I Yds TD Long Sack Tai Lavatai 8-13-0 161 1 45 0 Blake Horvath 2-3-0 1 0 1 0 1 Braxton Woodson 1-2-0 1 0 1 0 1 Braxton Woodson 1-2-0 1 0 1 1 1 RECEIVING TAR No. Yars YD Long Nathan Kent 2 2 2 2 0 35 Camari Williams 2 2 2 1 1 122 Brandon Chatman 3 2 1 2 0 34 Alex Tecza 3 1 14 1 0 4 Axavier Arline 1 1 1 4							-		-		0		-	-
Amin Hassan 2 9 0 9 0 6 4.5 Alex Tecza 3 9 1 8 0 7 2.7 Blake Horvath 2 5 11 -6 0 5 -3.0 Totals: 44 258 13 245 2 46 5.6 PASSING C-A-I Yds TD Long Sack Tai Lavatai 8-13-0 161 1 4.5 0 Blake Horvath 2-3-0 1 0 1 0 Braxton Woodson 1-2-0 1 0 1 0 Totals: TAR No. Yarts YAC TD Long Nathan Kent 2 2 2 1 </td <td></td> <td></td> <td></td> <td>-</td> <td></td> <td></td> <td>-</td> <td></td> <td></td> <td>-</td> <td>-</td> <td></td> <td></td> <td></td>				-			-			-	-			
Alex Teoza 3 9 1 8 0 7 2.7 Blake Horvath 2 5 11 -6 0 5 -3.0 Totals: 44 258 13 245 2 46 5.6 PASSING C-A-I Yds TO Long Sack Tai Lavatai 8-13-0 161 1 4.5 0 Blake Horvath 2-3-0 1 0 1 0 Braxton Woodson 1-2-0 1 0 1 0 RECEIVING TAR No. Yarts YAC TD Long Nathan Kent 2 2 2 2 0 35 Camari Williams 2 2 2 1 2 0 11 Anton Hall 1 1 3 2 1 2 0 32 Alex Teoza 3 1 14 9 0 14 Jayden Umbarger 3 1 14 9 0 1 Arier Arline 1 1 1 4 0 1 0 Arier Arline 1 3 22 44.4 51<				-		-	-			-	-		-	
Blake Horvath 2 5 11 -6 0 5 -3.0 Totals: 44 258 13 245 2 46 5.6 PASSING C-A-I Yds TD Long Sack Tai Lavatai 8-13-0 161 1 45 0 Blake Horvath 2-3-0 1 0 1 0 Braxton Woodson 1-2-0 1 0 1 0 Totals: 11-18-0 163 1 45 0 RECEIVING TAR No. Yarts YAC TD Long Nathan Kent 2 2 2 1 1 12 0 35 Camari Williams 2 2 2 1 1 1 12 0 1 Anton Hall 1 1 1 1 3 1 44 9 0 14 Agaden Umbarger 3 1				-		-	-		-		-			-
Totals: 44 258 13 245 2 46 5.6 PASSING C-A-I Yds TD Long Sack Tai Lavatai 8-13-0 161 1 45 0 Blake Horvath 2-3-0 1 0 1 0 1 0 Braxton Woodson 1-2-0 1 0 1 45 0 RECEIVING TAR No. Yarts YAC TD Long Nathan Kent 2 2 45 2 0 35 Camari Williams 2 2 2 1 1 12 0 1 Anton Hall 1 1 14 9 0 14 Alex Tecza 3 1 14 10 4 Areir Arline 1 1 1 4 0 1 Amin Hassan 2 0 0 0 0 0 0						-			-		-			
PASSINGC-A-IYdsTDLongSackTai Lavatai8-13-01611450Blake Horvath2-3-010101Braxton Woodson1-2-010101Totals:11-2-01631450RECEIVINGTARNo.YardsYACTDLongNathan Kent2222171122Brandon Chatman3214525045Cody Howard11149014Jayden Umbarger31149014Jayden Umbarger31149014Amin HassanTotals:181116353145PUNTINGNo.YdsAvgLong10000RETURNSPunting522244.451100RETURNSPuntS138380000000Return Hassan1383800		Total	e.			-				-	-	_		
Tai Lavatai 8-13-0 161 1 45 0 Blake Horvath 2-3-0 1 0 1 0 Braxton Woodson 1-2-0 1 0 1 0 Totals: 11-1-0 163 1 45 0 RECEIVING TAR No. Yards YAC TD Long Nathan Kent 2 2 45 2 0 35 Camari Williams 2 2 21 7 1 122 Brandon Chatman 3 2 1 2 0 35 Cody Howard 1 1 14 9 0 14 Jayden Umbarger 3 1 14 9 0 14 Awire Arline 1 1 1 1 4 1 0 4 Awire Arline 1 1 1 1 1 1 0 1 0 0 0 0 0 0 0 0 0 0 0 0		Tota	J.					-					-	
Blake Horvath 2-3-0 1 0 1 0 Braxton Woodson 1-2-0 1 0 1 0 Totals: 11-18-0 163 1 45 0 RECEIVING TAR No. Yarcs YAC TD Long Nathan Kent 2 2 455 2 0 35 Camari Williams 2 2 2 1 1 122 Brandon Chatman 3 2 1 1 2 0 35 Camari Williams 2 3 1 14 9 0 11 Anton Hall 1 1 32 3 1 14 9 0 14 Jayden Umbarger 3 1 14 9 0 14 Amin Hassan 2 0 0 0 0 0 PUNTING Val Mo Yds Mo Yds Mo I0 0 Reiley Riethman 5 222 44.4 51	Tai Lavatai			8	-13	-0	16	51	1	1		•	T	0
Braxton Woodson 1-2-0 1 0 1 0 Totals: 11-18-0 163 1 45 0 RECEIVING TAR No. Yards YAC TD Long Nathan Kent 2 2 2 45 2 0 35 Camari Williams 2 2 2 1 12 2 0 35 Camari Williams 2 3 2 1 1 2 0 35 Brandon Chatman 1 1 1 45 25 0 45 Cody Howard 1 1 1 32 3 0 32 Anten Hall 1 1 1 1 4 9 0 14 Jayden Umbarger 3 1 1 1 1 4 0 1 0 Amin Hassan 2 0 0 0 0 0 0 0 0 RETURNS Puntin S 222 44.4 51				1	2.3.	0	1		()		1		-
Totals: 11-18-0 163 1 45 0 RECEIVING TAR No. Yards YAC TD Long Nathan Kent 2 2 45 2 0 35 Camari Williams 2 2 21 7 1 12 Brandon Chatman 3 2 1 2 0 35 Cody Howard 1 1 45 25 0 45 Cody Howard 1 1 32 3 0 32 Alex Tecza 3 1 14 9 0 14 Jayden Umbarger 3 1 14 0 0 0 Xavier Arline 1 1 1 14 0 0 0 Amin Hassan 5 222 44.4 51 1 0 RETURNS PUNTING 5 222 44.4 51 1 0 Re					-	-	-					-		-
RECEIVINGTARNo.YardsYACTDLongNathan Kent22452035Camari Williams22217112Brandon Chatman321201Anton Hall114525045Cody Howard111323032Alex Tecza31149014Jayden Umbarger3114901Amin Hassan200000Totals:181116353145ReturnsVat18111635310Returns522244.451100Returns522244.451100Returns1383800000Rayana Lane00001000Gold1383800100FIELD GOALSQr2rr2rr3rr111Evan Warren13rd12:21318L11Evan Warren3rd12:21318L110Gold7rr3rr13rr1110Returns13838 </td <td></td> <td>Tot</td> <td>ale</td> <td></td> <td></td> <td>-</td> <td></td> <td></td> <td></td> <td></td> <td></td> <td></td> <td></td> <td>-</td>		Tot	ale			-								-
Nathan Kent 2 2 45 2 0 35 Camari Williams 2 2 21 7 1 12 Brandon Chatman 3 2 1 2 0 1 Anton Hall 1 1 45 25 0 45 Cody Howard 1 1 1 32 3 0 32 Alex Tecza 3 1 14 9 0 14 Jayden Umbarger 3 1 44 0 1 Amin Hassan 2 0 0 0 0 Totals: 18 11 163 53 1 45 PUNTING No. Yds Avg Long In20 TB Riley Riethman 5 222 44.4 51 1 0 RETURNS Punt Kickoff Intercept No Vds Lg No Vds Lg Amin Hassan 1 38 38 0 0 0 0 0 Rayuan Lane 0 0 0 0 0 0 0 0 FIELD GOALS Ctr Time	BECEIVING		u.c.							-			'	-
Camari Williams 2 2 2 21 7 1 12 Brandon Chatman 3 2 1 2 0 1 Anton Hall 1 1 45 25 0 45 Cody Howard 1 1 32 3 0 32 Alex Tecza 3 1 14 9 0 14 Jayden Umbarger 3 1 14 9 0 1 Amin Hassan 2 0 0 0 0 0 0 Totals: 18 11 163 53 1 45 PUNTING No. Yds Avg Long In20 TB Riley Riethman 5 222 44.4 51 1 0 0 RETURNS Punt Kickoff Intercept Intercept No Yds Lg No Yds Lg No Yds Lg No 0 0 0 0 0 0 0 0 0				-			- 				-		Т	•
Brandon Chatman 3 2 1 2 0 1 Anton Hall 1 1 45 25 0 45 Cody Howard 1 1 32 3 0 32 Alex Tecza 3 1 14 9 0 14 Jayden Umbarger 3 1 14 9 0 1 Amin Hassan 2 0 0 0 0 0 Amin Hassan 2 0 0 0 0 0 Riley Riethman 5 222 44.4 51 1 0 RETURNS Punt Kickorf No Yds kg No Yds kg Amin Hassan 1 38 38 0 0 0 0 0 0 Amin Hassan 1 38 38 0 0 1 0 0 0 0 0 0 0 0 0 0 0 0 0 0 0 0 0												-		
Anton Hall 1 1 45 25 0 45 Cody Howard 1 1 32 3 0 32 Alex Tecza 3 1 14 9 0 14 Jayden Umbarger 3 1 14 9 0 1 Xavier Arline 1 1 1 4 0 1 Amin Hassan 2 0 0 0 0 0 Totals: 18 11 163 53 1 45 PUNTING No. Yds Avg Kog No N														
Cody Howard 1 1 32 3 0 32 Alex Tecza 3 1 14 9 0 14 Jayden Umbarger 3 1 4 1 0 4 Xavier Arline 1 1 1 4 0 1 Amin Hassan 2 0 0 0 0 0 Totals: 18 11 163 53 1 45 PUNTING No. Yds Avg Long In20 TB Riley Riethman 5 222 44.4 51 1 0 <				-								-		
Alex Tecza 3 1 14 9 0 14 Jayden Umbarger 3 1 44 1 0 4 Xavier Arline 1 1 1 1 4 0 1 Amin Hassan 2 0 0 0 0 0 0 Totals: 18 11 163 53 1 45 PUNTING No. Yds Avg Long In20 TB Riley Riethman 5 222 44.4 51 1 0						-		-				-		-
Jayden Umbarger314104Xavier Arline1111401Amin Hassan2000000Totals:181116353145PUNTINGNo.YdsAvgLongIn20TBRiley Riethman522244.45110RETURNSPuntKickoffInterceptNoYdsLgNoYdsLgNo7dsLgRETURNSPuntKickoffInterceptInterceptNoYdsLgNo00000Rayuan Lane000000000FIELD GOALSQtr<TimeDistResultEvan Warren1st02:2027GOU0Evan Warren3rd12:2131BLOCKEDKiCKOFFSNo.YardsAvgTBOBEvan Warren528857.620Evan Warren528857.620Evan Warren528857.620Evan Warren528857.620Evan Warren528857.620Evan Warren528857.620Euli Heidenreich66000066Ta						-		-				-		-
Xavier Arline 1 1 1 1 1 4 0 1 Amin Hassan 2 0<				-		-						-		
Amin Hassan 2 0 0 0 0 0 Totals: 18 11 163 53 1 45 PUNTING Vo. Yds Avg Long In20 TB Riley Riethman 5 222 44.4 51 1 0 RETURNS Punt 5 222 44.4 51 1 0 RETURNS Punt Kickoff No Yds Lg No Yds Lg Amin Hassan 1 38 38 0 0 0 0 0 Amin Hassan 1 38 38 0 0 0 0 0 Rayuan Lane 0 0 0 0 0 0 0 0 0 FIELD GOALS Qtr Time Dist Result Evan Warren St 02:20 27 GOOD Var Warren St 28 </td <td>, 0</td> <td></td> <td>-</td> <td></td> <td></td>	, 0											-		
Totals: 18 11 163 53 1 45 PUNTING No. Yds Avg Long In20 TB Riley Riethman 5 222 44.4 51 1 0 RETURNS Punt S 222 44.4 51 1 0 RETURNS Punt Kickoff Intercert Intercert Intercert Mo Yds Lg No Yds Lg No 0 <th< td=""><td></td><td></td><td></td><td></td><td></td><td></td><td></td><td></td><td></td><td></td><td>-</td><td>-</td><td></td><td>-</td></th<>											-	-		-
PUNTING No. Yds Avg Long In20 TB Riley Riethman 5 222 44.4 51 1 0 Totals: 5 222 44.4 51 1 0 RETURNS Punt Kickoff Intercept Intercept Amin Hassan 1 38 38 0 0 0 0 0 Amin Hassan 1 38 38 0	Amin Hassan	Tot	20	-		-		-	,		_	-	_	-
S 222 44.4 5 222 44.4 51 1 0 Totals: 5 222 44.4 51 1 0 RETURNS Funt Kickoff Intercept Mo Yds Lg No Yds Lg No Yds Lg No Yds Lg Amin Hassan 1 38 38 0	PUNTING	101	a13.									-	20	-
Totals: 5 222 44.4 51 1 0 RETURNS Punt Kickoff Intercept No Yds Lg No Yds Lg No Yds Lg Amin Hassan 1 38 38 0 0 0 0 0 0 0 Rayuan Lane 0 0 0 0 0 0 0 0 1 0 0 FIELD GOALS Qtr Time Dist Result Evan Warren 1st 02:41 49 MISSED Evan Warren 3rd 12:21 31 BLOCKED KICKOFFS No. Yards Avg TB OB Evan Warren 5 288 57.6 2 0 KICKOFFS No. Yards Avg TB OB Evan Warren 5 288 57.6 2 0 Eua Marren <	Rilev Riethman			5	;	222		-	- 1		-	1	-	0
RETURNS Punt KICKOFFS No Yds Lg No O <td></td> <td>Tot</td> <td>als</td> <td>: 5</td> <td>;</td> <td>222</td> <td>2 4</td> <td>4.4</td> <td></td> <td>5</td> <td>1</td> <td>1</td> <td></td> <td>0</td>		Tot	als	: 5	;	222	2 4	4.4		5	1	1		0
NoYdsLgNoYdsLgNoYdsLgAmin Hassan13838000000Rayuan Lane0000000100Totals:13838000100FIELD GOALSVTimeDistResultEvan Warren113rd02:2027GOODEvan Warren13rd12:2131BLOCKEDEvan Warren1528857.620Evan Warren528857.620Evan Warren528657.620Evan Warren528657.620Evan Warren528657.620Evan Warren528657.620Evan Warren528657.620Evan Warren528657.620Evan Warren528657.620Evan Warren528600066ALL-PURPOSE66000065Amin Hassan900038047	RETURNS									-		Inte	rce	ept
Amin Hassan 1 38 38 0 0 0 0 0 0 Rayuan Lane 0		No	Yd	ls L	.a	No	Y	ds	L	a	No			•
Totals: 1 38 38 0 0 0 1 0 0 FIELD GOALS Qtr Time Dist Result Evan Warren 1st 02:20 27 GOOD Evan Warren 2nd 02:20 27 GOOD Evan Warren 3rd 12:21 31 BLOCKED KICKOFFS No. Yards Avg TB OB Evan Warren 5 288 57.6 2 0 ALL-PURPOSE Rush Rcv KR PR IR Total Eli Heidenreich 66 0 0 0 65 0 0 0 65 Amin Hassan 9 0 0 38 0 47	Amin Hassan	1	38	1	-	0		0	1	-	0		0	-
Totals: 1 38 38 0 0 0 1 0 0 FIELD GOALS Qtr Time Dist Result Evan Warren 1st 02:20 27 GOOD Evan Warren 3rd 12:21 31 BLOCKED Evan Warren 3rd 12:21 31 BLOCKED KICKOFFS No. Yards Avg TB OB Evan Warren 5 288 57.6 2 0 Evan Warren 66 0 0 0 66 Bush Rcv KR PR IR Total Evan Warren 66 0 0 0 66 Bush Rcv KR PR IR Total Eli Heidenreich 666 0 0 0 65 Amin Hassan 9 0 0 38 0 47	Rayuan Lane	0	0)	0	0		0	(0	1		0	0
Evan Warren 1st 02:41 49 MISSED Evan Warren 2nd 02:20 27 GOOD Evan Warren 3rd 12:21 31 BLOCKED KICKOFFS No. Yards Avg TB OB Evan Warren 5 288 57.6 2 0 ALL-PURPOSE Rush Rcv KR PR IR Total Eli Heidenreich 66 0 0 0 66 65 0 0 0 65 Amin Hassan 9 0 0 38 0 47		1	3	в :	38	0		0	(D	1		0	0
Evan Warren 2nd 02:20 27 GO∪L Evan Warren 3rd 12:21 31 BLOCKED KICKOFFS No. Yards Avg TB OB Evan Warren 5 288 57.6 2 0 ALL-PURPOSE Rush Rcv KR PR IR Total Eli Heidenreich 66 0 0 0 66 66 0 0 0 65 Amin Hassan 9 0 0 38 0 47	FIELD GOALS			Q	tr	Ti	ime		Dis	st		Re	su	lt
Evan Warren 3rd 12:21 31 BLOCKED KICKOFFS No. Yards Avg TB OB Evan Warren 5 288 57.6 2 0 ALL-PURPOSE Rush Rcv KR PR IR Total Eli Heidenreich 66 0 0 0 66 65 0 0 0 65 Amin Hassan 9 0 0 38 0 47	Evan Warren			1:	st	02	2:41		49	Э		MIS	SSE	ED
KICKOFFS No. Yards Avg TB OB Evan Warren 5 288 57.6 2 0 ALL-PURPOSE Rush Rcv KR PR IR Total Eli Heidenreich 66 0 0 0 66 66 0 0 66 66 0 0 66 <td>Evan Warren</td> <td></td> <td></td> <td>2r</td> <td>nd</td> <td>02</td> <td>2:20</td> <td></td> <td>27</td> <td>7</td> <td></td> <td>GC</td> <td>00</td> <td>D</td>	Evan Warren			2r	nd	02	2:20		27	7		GC	00	D
Evan Warren 5 288 57.6 2 0 ALL-PURPOSE Rush Rcv KR PR IR Total Eli Heidenreich 66 0 0 0 0 66 Tai Lavatai 65 0 0 0 65 Amin Hassan 9 0 0 38 0 47	Evan Warren			3	rd	12	2:21		3-	1		BLO	СК	ED
ALL-PURPOSERushRcvKRPRIRTotalEli Heidenreich66000066Tai Lavatai65000065Amin Hassan90038047	KICKOFFS			N	о.	Y	ard	s	A	٧g		ΤВ		ОВ
Eli Heidenreich6600066Tai Lavatai6500065Amin Hassan9038047	Evan Warren			Ę	5		288		5	7.6	5	2		0
Tai Lavatai 65 0 0 0 65 Amin Hassan 9 0 0 38 0 47	ALL-PURPOSE			R	ısh	R	cv	K	R	P	R	IR	٦	Total
Amin Hassan 9 0 0 38 0 47	Eli Heidenreich			6	66		0	0)	0)	0		66
	Tai Lavatai			6	65		0	0)	0)	0		65
Anton Hall 0 45 0 0 45	Amin Hassan				9		0	0		3	8	0		47
	Anton Hall				0	4	45	0)	0)	0		45





FULL GAME	Wagner	Navy
FIRST DOWNS	12	18
Rushing	3	12
Passing	9	6
Penalty	0	0
NET YARDS RUSHING	84	245
Rushing Attempts	32	44
Average Per Rush	2.6	5.6
Rushing Touchdowns	0	2
Yards Gained Rushing	98	258
Yards Lost Rushing	14	13
NET YARDS PASSING	143	163
Completions-Attempts-Int	18-35-1	11-18-0
Average Per Attempt	4.1	9.1
Average Per Completion	7.9	14.8
Passing Touchdowns	0	1
TOTAL OFFENSE YARDS	227	408
Total offense plays	67	62
Average Gain Per Play	3.4	6.6
Fumbles: Number-Lost	1-1	1-0
Penalties: Number-Yards	9-65	4-35
PUNTS-YARDS	9-317	5-222
Average Yards Per Punt	35.2	44.4
Net Yards Per Punt	31	44.4
Inside 20	1	1
50+ Yards	0	1
Touchbacks	0	0
Fair catch	3	3
KICKOFF-YARDS	1-65	5-288
Average Yards Per Kickoff	65.0	57.6
Net Yards Per Kickoff	40	40
Touchbacks	1	2
Fair Catch Yards	0	21
Punt returns: Number-Yards-TD	0-0-0	1-38-0
Average Per Return	0.0	38.0
Kickoff returns: Number-Yds-TD	1-17-0	0-0-0
Average Per Return	17.0	0.0
Interceptions: Number-Yds-TD	0-0-0	1-0-0
Fumble Returns: Number-Yds-TD	0-0-0	0-0-0
Miscellaneous Yards	22	0
Possession Time	29:18	26:23
1st Quarter	07:28	07:32
2nd Quarter	03:13	08:56
3rd Quarter	10:09	04:51
4th Quarter	08:28	05:04
Third-Down Conversions	6-17	4-13
Fourth-Down Conversions	1-2	0-1
Red-Zone Scores-Chances	0-0	3-4
Touchdowns	0-0	2-4
Field goals	0-0	1-4
-		
Sacks By: Number-Yards	0-0	1-5
	0-0	3-3
2Pts Conversions	0-0	0-0
Field Goals	0-0	1-3
Points off Turnover	0	7





FULL GAME WAGNER

#	Name		Solo	Ast	Total	Sacks-Yds	TFL-Yds	FF	FR-Yds	Int-Yds	BrUp	Blks	QBH
5	John Gioia		3	6	9	0.0-0	0.0-0	0	0-0	0-0	0	0	0
45	Justin Reilly		3	4	7	0.0-0	0.0-0	0	0-0	0-0	0	0	0
42	Junior Wily		3	3	6	0.0-0	0.0-0	0	0-0	0-0	0	0	0
1	Christian Davis		2	3	5	0.0-0	0.0-0	0	0-0	0-0	0	0	0
3	Prince Hall		1	4	5	0.0-0	0.0-0	0	0-0	0-0	0	0	0
99	Franklin Simms		2	2	4	0.0-0	0.0-0	0	0-0	0-0	0	0	0
31	Olanrewaju Adeyemi		2	1	3	0.0-0	0.5-0	0	0-0	0-0	0	0	0
9	Jayden Brown		2	1	3	0.0-0	0.0-0	0	0-0	0-0	0	1	0
13	Jorel Liverpool		2	1	3	0.0-0	0.0-0	0	0-0	0-0	0	0	0
41	Armani Itote		2	1	3	0.0-0	0.0-0	0	0-0	0-0	0	0	0
0	Justin Smith		0	3	3	0.0-0	0.0-0	0	0-0	0-0	0	0	0
2	Roberto Auguste		0	3	3	0.0-0	0.0-0	0	0-0	0-0	0	0	0
6	Jalin Justice		2	0	2	0.0-0	0.0-0	0	0-0	0-0	0	0	0
23	Janaasah Boone		2	0	2	0.0-0	1.0-1	0	0-0	0-0	0	0	0
11	Sam Okeyo		0	2	2	0.0-0	0.5-1	0	0-0	0-0	0	0	0
7	Travis Laster		1	0	1	0.0-0	0.0-0	0	0-0	0-0	0	0	0
96	Jehu Andrews		1	0	1	0.0-0	0.0-0	0	0-0	0-0	0	0	0
35	Aaron Forde		1	0	1	0.0-0	0.0-0	0	0-0	0-0	0	0	0
29	Abdoul Idriss		1	0	1	0.0-0	0.0-0	0	0-0	0-0	0	0	0
46	Justin Garcia		1	0	1	0.0-0	0.0-0	0	0-0	0-0	0	0	0
8	Lennox Lamar		0	1	1	0.0-0	0.0-0	0	0-0	0-0	0	0	0
93	Cameron Darmody		0	1	1	0.0-0	0.0-0	0	0-0	0-0	0	0	0
44	Nicholas Gadson		0	1	1	0.0-0	0.0-0	0	0-0	0-0	0	0	0
90	Daniel Caloca		0	1	1	0.0-0	0.0-0	0	0-0	0-0	1	0	0
		Totals	31	38	69	0.0-0	2.0-2	0	0-0	0-0	1	1	0

NAVY

# Name	:	Solo	Ast	Total	Sacks-Yds	TFL-Yds	FF	FR-Yds	Int-Yds	BrUp	Blks	QBH
97 Clay Cromwell		2	6	8	0.0-0	1.0-2	0	0-0	0-0	0	0	0
3 Elias Larry		4	3	7	0.0-0	1.0-2	0	0-0	0-0	2	0	0
7 Mbiti Williams Jr.		2	5	7	0.0-0	0.0-0	0	0-0	0-0	0	0	0
33 Jordan Sanders		0	6	6	0.0-0	0.0-0	0	0-0	0-0	0	0	0
54 Will HARBOUR		2	3	5	0.0-0	1.0-4	1	0-0	0-0	0	0	0
11 Eavan Gibbons		2	2	4	0.0-0	0.0-0	0	0-0	0-0	0	0	0
44 Colin Ramos		2	2	4	0.0-0	0.0-0	0	0-0	0-0	0	0	0
96 Landon Robinson		2	2	4	0.0-0	0.5-0	0	0-0	0-0	0	0	0
18 Rayuan Lane		2	2	4	0.0-0	0.5-0	0	0-0	1-0	2	0	0
94 Justin Reed		2	1	3	0.0-0	0.0-0	0	0-0	0-0	0	0	1
31 Xavier MCDONALD		1	2	3	0.0-0	0.0-0	0	0-0	0-0	0	0	0
0 Donald BERNIARDJ	r	0	3	3	0.0-0	0.0-0	0	0-0	0-0	0	0	1
13 Andrew Duhart		1	1	2	0.0-0	0.0-0	0	0-0	0-0	0	0	0
52 Jianni Woodson-Bro	oks	0	2	2	0.0-0	0.0-0	0	0-0	0-0	0	0	1
35 Luke Pirris		0	2	2	0.0-0	0.0-0	0	0-0	0-0	0	0	0
41 James Perkins		1	0	1	0.0-0	0.0-0	0	0-0	0-0	0	0	0
95 Jacob Busic		1	0	1	1.0-5	1.0-5	0	1-0	0-0	0	0	2
53 Trey Jamison		1	0	1	0.0-0	0.0-0	0	0-0	0-0	0	0	0
16 Joe Hutson		0	1	1	0.0-0	0.0-0	0	0-0	0-0	0	0	0
2 Marcus Moore		0	1	1	0.0-0	0.0-0	0	0-0	0-0	0	0	0
	Totals	25	44	69	1.0-5	5.0-13	1	1-0	1-0	4	0	5





WAGNER

	ER		NAVY		
Pos	##	OFFENSE	Pos	##	OFFENSE
TE	10	Stafford, Chase	QB	1	Lavatai, Tai
WR	15	Didio, Jr., Mark	RB	24	Chatman, Brandon
WR	17	Shorter, Trevor	RB	28	Hassan, Amin
RB	36	Spruill, Rickey	FB	45	Fofana, Daba
OT	50	Williams, Antonio	OT	59	McMahon, Connor
OT	54	Guitian, Prinz	OG	62	Bouton, Javan
WR	7	Alexis, Guenson	OC	65	Self, Brent
OC	71	Anderson, Brady	OT	66	Cummings, Trey
OG	77	Zilienski, Mateusz	OG	71	Pena, Joshua
OG	78	Lucero, Mateo	WR	87	Umbarger, Jayden
QB	8	Krajewski, Steven	WR	89	Williams, Camari
Pos	##	DEFENSE	Pos	##	DEFENSE
DB	0	Smith, Justin	DL	0	BERNIARDJr, Donald
DB	1	Davis, Christian	CB	13	Duhart, Andrew
DE	13	Liverpool, Jorel	S	18	Lane, Rayuan
LB	42	Wily, Junior	CB	3	Larry, Elias
DB	45	Reilly, Justin	LB	31	MCDONALD, Xavier
LB	5	Gioia, John	LB	33	Sanders, Jordan
DB	7	Laster, Travis	LB	44	Ramos, Colin
DL	73	Hallenbeck, Najae	LB	54	HARBOUR, Will
	8	Lamar, Lennox	CB	7	Williams Jr., Mbiti
LB	0				
LB DB	9	Brown, Jayden	DE	95	Busic, Jacob

ΝΔVΥ

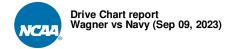
Wagner

0-Ray-Reed, Kobi, 1-Mazil, Damien, 11-Okeyo, Sam, 19-Johnson, Brendan, 2-Colclough, Jeremiah, 2-Auguste, Roberto, 20-Liszner, Ryan, 23-Boone, Janaasah, 24-Ricci, Zachary, 25-Romulus, Jouvenson, 26-Johnson, Keyshawn, 27-Vanderwiel, Mo, 29-Idriss, Abdoul, 3-Palmer-Smith, Zachary, 3-Hall, Prince, 30-Partyla, Piotr, 31-Adeyemi, Olanrewaju, 33-Kamau, Sekou, 34-MacNair, Ethan, 35-Forde, Aaron, 37-Lyons, Ahkee, 4-Murrell, Jordan, 41-Itote, Armani, 44-Gadson, Nicholas, 46-Garcia, Justin, 5-Valeriano, Kristian, 51-Cali, Salvatore, 59-Riley Jr., Kaleef, 6-Nyamekye, Jeff, 6-Justice, Jalin, 62-Ciucci, Nick, 69-Kirner, Joey, 74-Kabuli, Arman, 80-Batts, Ahmir, 83-Spezio, Louis, 84-Hoffler, Mike, 85-Umansky, Ian, 88-Bonelli, Jaylen, 89-Marzola, Bailey, 9-Wolf, Justin, 90-Caloca, Daniel, 93-Darmody, Cameron, 96-Andrews, Jehu, 99-Simms, Franklin

Navy

11-Horvath, Blake, 11-Gibbons, Eavan, 14-Campbell, Jaxson, 15-Meagher, John, 15-Grave de Peralta, Kellen, 16-Hutson, Joe, 2-Moore, Marcus, 21-Puailoa-Rojas, Kai, 21-McLean, JaSean, 22-Heidenreich, Eli, 23-Bradley, Tyler, 25-France, Fabian, 32-Stepp, Turner, 34-Hall, Anton, 35-Pirris, Luke, 4-Walker, Adam, 40-CRAWFORD, Khalil, 41-Perkins, James, 46-Tecza, Alex, 5-Woodson, Braxton, 5-Collins, Willie, 52-Woodson-Brooks, Jianni, 53-Jamison, Trey, 57-Spelios, Dylan, 6-Warren, Evan, 61-Larson, Alistair, 64-Purvis, Ben, 67-Foulger, Creedyn, 7-Arline, Xavier, 72-Crawford, Greyson, 74-Petrof, Mike, 75-Glover, Sam, 79-Smith II, Hoke, 81-O'Connor, Colin, 82-Kent, Nathan, 83-Howard, Cody, 84-Velez, Regis, 88-Scully, Thomas, 90-Riethman, Riley, 94-Reed, Justin, 96-Robinson, Landon, 97-Donovan, D.J., 98-Williams, Cole, 99-Narayan, Tyler





WAGNER

			Drive S	tarted			Drive Er	nded	Consumed			
Team	Qtr	Spot	Time	Obtained		Spot	Time	How lost	PI - Yds	ТОР		
Wagner	1st	Wagner18	15:00	Kickoff		Wagner36	11:19	Punt	5 - 17	03:41		
Wagner		Wagner25	07:46	Kickoff		Wagner35 05:32		Wagner35 05:32 Punt		Punt	6 - 10	02:14
Wagner		Wagner32	02:41	FieldGoalMiss	ed	Wagner34	01:08	Punt	3 - 2	01:33		
Wagner	2nd					Navy24	11:59	Fumble	6 - 15	00:00		
Wagner		Wagner23	09:59	Punt		Wagner27	08:26	Punt	3 - 4	01:33		
Wagner		Wagner25	02:20	Kickoff		Navy38	00:48	Interception	7 - 37	01:32		
Wagner		Wagner31	00:08	Kickoff		Wagner30	00:00	End of half	11	00:08		
Wagner	3rd	Wagner30	12:21	FieldGoalMiss	ed	Navy41 09:		Punt	8 - 29	02:47		
Wagner		Wagner22	07:45	Punt		Navy37	00:23	Punt	12 - 41	07:22		
Wagner	4th	Wagner35	13:28	Punt		Navy47	11:27	Downs	7 - 18	02:01		
Wagner		Wagner25	10:44	Kickoff		Wagner26	08:30	Punt	3 - 1	02:14		
Wagner		Wagner32	07:01	Downs					313	00:00		
Wagner		Wagner12	03:25	Punt		Wagner14	01:20	Punt	3 - 2	02:05		
Wagner			Q1	Q2	Q3	Q	4	H1	H2	Total		
Time of pos	session		07:28	03:13	10:09	08:	28	10:41	18:37	29:18		
3rd down co	nversions 1-4 1-3		3-5	1-	5	2-7	4-10	6-17				
Average fiel	d position		Wagner25	Wagner26	Wagner26	er26 Wagner26		Wagner26	Wagner26	Wagner26		
4th down co	nversions		0-0	1-1 0-0		0-	1	1-1	0-1	1-2		

NAVY

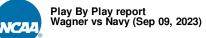
			Drive Started			Drive Ende	ed	Consumed			
Team	Qtr	Spot	Time	Obtained	Spot	Time	How lost	PI - Yds	TOP		
Navy	1st	Navy23	11:19	Punt	Wagner00	07:46	*TOUCHDOWN	7 - 77	03:33		
Navy		Wagner48	05:32	Punt	Wagner32	02:41	Missed FG	5 - 16	02:51		
Navy		Navy27	01:08	Punt				324	00:00		
Navy	2nd	Navy24	11:59	Fumble	Navy29	09:59	Punt	3 - 5	02:00		
Navy		Navy33	08:26	Punt	Wagner10	02:20	*FIELD GOAL	12 - 57	06:06		
Navy		Navy20	00:48	Interception	Wagner00	00:08	*TOUCHDOWN	5 - 80	00:40		
Navy	3rd	Navy25	15:00	Kickoff	Wagner14	12:21	Missed FG	9 - 61	02:39		
Navy		Navy20	09:34	Punt	Navy27	07:45	Punt	3 - 7	01:49		
Navy		Navy02	00:23	Punt	Navy22	13:28	Punt	5 - 20	01:55		
Navy	4th	Navy47	11:27	Downs	Wagner00	10:44	*TOUCHDOWN	2 - 53	00:43		
Navy		Wagner30	08:30	Punt	Wagner32	07:01	Downs	52	01:29		
Navy					Navy44	03:25	Punt	3 - 4	00:00		
Navy		Navy41	01:20	Punt	Wagner40	00:00	End of half	3 - 19	01:20		
Navy			Q1	Q2	Q3	Q4	H1	H2	Total		
Time of p	ossession		07:32	08:56	04:51	05:04	16:28	09:55	26:23		
3rd down	conversion	s	0-2	2-4	1-4	1-3	2-6	2-7	4-13		
Average f	ield positio	n	Navy34	Navy26	Navy16	Wagner47	Navy30	Navy34	Navy32		
4th down	conversion	s	0-0	0-0	0-0	0-1	0-0	0-1	0-1		





			Drive St	arted	1	Drive Er	nded	Consu	med
Team	Qtr	Spot	Time	Obtained	Spot	Time	How lost	PI - Yds	TOP
Wagner	1st	Wagner18	15:00	Kickoff	Wagner36	11:19	Punt	5 - 17	03:41
Navy		Navy23	11:19	Punt	Wagner00	07:46	*TOUCHDOWN	7 - 77	03:33
Wagner		Wagner25	07:46	Kickoff	Wagner35	05:32	Punt	6 - 10	02:14
Navy		Wagner48	05:32	Punt	Wagner32	02:41	Missed FG	5 - 16	02:51
Wagner		Wagner32	02:41	FieldGoalMissed	Wagner34	01:08	Punt	3 - 2	01:33
Navy		Navy27	01:08	Punt				324	00:00
Wagner	2nd				Navy24	11:59	Fumble	6 - 15	00:00
Navy		Navy24	11:59	Fumble	Navy29	09:59	Punt	3 - 5	02:00
Wagner		Wagner23	09:59	Punt	Wagner27	08:26	Punt	3 - 4	01:33
Navy		Navy33	08:26	Punt	Wagner10	02:20	*FIELD GOAL	12 - 57	06:06
Wagner		Wagner25	02:20	Kickoff	Navy38	00:48	Interception	7 - 37	01:32
Navy		Navy20	00:48	Interception	Wagner00	00:08	*TOUCHDOWN	5 - 80	00:40
Wagner		Wagner31	00:08	Kickoff	Wagner30	00:00	End of half	11	00:08
Navy	3rd	Navy25	15:00	Kickoff	Wagner14	12:21	Missed FG	9 - 61	02:39
Wagner		Wagner30	12:21	FieldGoalMissed	Navy41	09:34	Punt	8 - 29	02:47
Navy		Navy20	09:34	Punt	Navy27	07:45	Punt	3 - 7	01:49
Wagner		Wagner22	07:45	Punt	Navy37	00:23	Punt	12 - 41	07:22
Navy		Navy02	00:23	Punt	Navy22	13:28	Punt	5 - 20	01:55
Wagner	4th	Wagner35	13:28	Punt	Navy47	11:27	Downs	7 - 18	02:01
Navy		Navy47	11:27	Downs	Wagner00	10:44	*TOUCHDOWN	2 - 53	00:43
Wagner		Wagner25	10:44	Kickoff	Wagner26	08:30	Punt	3 - 1	02:14
Navy		Wagner30	08:30	Punt	Wagner32	07:01	Downs	52	01:29
Wagner		Wagner32	07:01	Downs				313	00:00
Navy					Navy44	03:25	Punt	3 - 4	00:00
Wagner		Wagner12	03:25	Punt	Wagner14	01:20	Punt	3 - 2	02:05
Navy		Navy41	01:20	Punt	Wagner40	00:00	End of half	3 - 19	01:20





1st Quarter

							ist Qu	arter				
Navy	wins toss al		en kickoff 6						17 yards to	the Wagner19 (#11 E.Gibbons; ;	#7
Waar	ner drive sta											
1-9 1-14	Wagner19 Wagner14	(15:00) PE #3 Z.Palmo Shotgun #8	NALTY Water-Smith ru	ish middle	e for 8 y	ards ga	in to the	Nagner22 (#54 Ŵ.HAF) to Wagner14. N BOUR; #7 M.Wi yards to the Wa		Play, 1ST P1
1-15 2-11 3-9 3-14	Wagner27 Wagner31	Shotgun #8 Shotgun #8 PENALTY Shotgun #8	8 S.Krajews 8 S.Krajews Wagner Fa 8 S.Krajews	ski pass c ski pass c alse Start ski rush ri	complete complete (#7 G.A ght for 8	e short r e short l llexis) 5 8 yards avy23 fa	ight to #3 eft to #15 yards fro gain to th ir catch b	86 R.Spruill M.Didio, Ji m Wagner3 e Wagner3	for 4 yards for 2 yard 3 to Wagne 6 (#97 C.Cr	s to the Wagners er28. NO PLAY. romwell).	I (#54 W.HARBC 33 (#7 M.William	
Navv	drive starts	s at 11·19				υpi	ayo, 17 y	urus, 00.47				
1-10 2-8 1-10	Navy23 Navy25 Navy38 Navy44	Shotgun # No Huddle #28 A.Has	#24 B.Cha san rush le	atman rus eft for 6 ya	h right f Irds gair	for 13 ya n to the	ards gain Navy44 (to the Navy #31 O.Ade	/emi).). oia), 1ST DOWN II), 1ST DOWN.	۱.	R1 R2
1-10 1-G	Navy49 Wagner06 Wagner03	#1 T.Lavat #45 D.Fofa	ai pass coi ana rush m ana rush m	mplete de iddle for 3 iddle for 3	ep right 3 yards 3 yards	t to #34 gain to t gain to t <u>5 K.Gra</u>	A.Hall for the Wagr the Wagr <u>ve de Per</u>	* 45 yards to er03 (#1 C er00 TOUC ralta, LS: #9	o the Wagn Davis; #11 HDOWN, c	er06 (#45 J.Reill S.Okeyo). lock 07:46.	y; #42 J.Wily), 1	ST DOWN. P3
						V	Vagner 0	, Navy 7.				
								ards, 03:33				
		#6 E.Warre	en kickoff 6	65 yards to	o the Wa	agner00), Touchb	ack.				
	ner drive sta											
1-10 2-7											; #0 D.BERNIARI e QB hurried by a	
3-7	Wagner28	Shotgun #8 DOWN.	8 S.Krajew	ski pass c	complete	e short l	eft to #15	M.Didio, Ji	. for 8 yard	s to the Wagner	36 (#44 C.Ramo	s), 1ST P2
1-10	U	bounds.			•		0		5	0	er40 (#41 J.Perki	ns), out of
2-6	U	(05:46) Tir	neout by W	Vag.			U		•	by #3 E.Larry.		
3-6										er35. NO PLAY.		
	Wagner35 Wagner35					agner48	3, out of b		agner48.	ne.		
Navy	drive starts	s at 05:32				- 1-	,,					
1-10 2-10	Wagner35 Wagner35 Wagner33	Shotgun # Shotgun # Shotgun #	11 B.Horva 24 B.Chatn 11 B.Horva	ath pass c nan rush i ath pass c	omplete right for omplete	e short le 2 yards e short le	eft to #24 s gain to t eft to #24	B.Chatmar he Wagner B.Chatmar	1 for 0 yards 33 (#6 J.Jus 1 for 1 yard	stice). to the Wagner32	35 (#45 J.Reilly).	
<i>ч і</i>	Wagneroz		si nela goz	anationipi	10111 40			ards. 02:51		craita, LO. #50	0. Williams), cloc	N 02.41.
1-10		Shotgun #3	3 Z.Palmer			, lle for 3	yards ga	in to the Wa	Igner35 (#5		ooks; #97 C.Cro	mwell).
2-7 3-8 4-8	Wagner34		8 S.Krajew	ski pass ir	ncomple	ete shor	t left to #	17 T.Shorte	r QB hurrie	C.Cromwell; #9 d by #94 J.Reed w27.		
			5.5. p 6 0					ards. 01:33				
Navv	drive starts	s at 01:08				υp		,				
	Navy27 Navy29 Navy29	Shotgun #4 #11 B.Horv	vath pass ii vath rush m	ncomplete niddle for	e deep r 11 yard	right to #	487 J.Um	barger.		ar; #93 C.Darmo Horvath at Navy	dy). 25 recovered by	Navy #11
		Dinorvalli	at 1 va v y 10,		ay.							
			Time		1st Do	owns		Conve	rsions			
Sumr	mary	Score	Poss	R	Р	Х	Т	3rd	4td	Rushing	Passing	Penalties
Wagr		0	07:28	0	2	0	2	1-4	0-0	5-21	5-9-0-28	4-20
Navy		7	07:32	3	1	Ō	4	0-2	0-0	10-38	3-4-0-46	0-0
,		-		-		-		-				

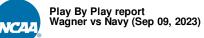




FIRST QUARTER									Wagner				Navy	/	
Score									0				7		
FIRST DOWNS									2				4		
RUSHES-YARDS (NET)								5-21				10-3	3	
PASSING YDS (NET)									28				46		
Passes Cmp-Att-Int									5-9-0				3-4-()	
TOTAL OFFENSE PLA	YS-YAF	RDS							14-49				14-8	4	
Fumble Returns-Yards									0-0				0-0		
Punt Returns-Yards									0-0				0-0		
Kickoff Returns-Yards									1-17				0-0		
Interception Returns-Ya	rds								0-0				0-0		
Punts (Number-Avg)									3-31.0				0-0.0)	
Fumbles-Lost									0-0				1-0		
Penalties-Yards									4-20				0-0		
Possession Time									07:28				07:3	2	
Third-Down Conversions	6								1 of 4				0 of 2	2	
Fourth-Down Conversion	ns								0 of 0				0 of	0	
Red-Zone Scores-Chan	ces								0-0				1-1		
	,	WAGN	NER							NA\	/Υ				
Rushing	No.	Gain	Loss	Net	TD	Lg	Avg	Rushing	No.	Gain	Loss	Net	TD	Lg	Avg
Zachary Palmer-Smith	4	14	1	13	0	8	3.2	Brandon Chatman	3	20	0	20	0	13	6.7
Steven Krajewski	1	8	0	8	0	8	8.0	Tyler Bradley	1	13	0	13	0	13	13.0
								Daba Fofana	3	8	0	8	1	3	2.7
								Amin Hassan	1	6	0	6	0	6	6.0
Passing	C-A-I	Y	ds 1	ГD	Long	3	Sack	Passing	C-A-I	Y	ds T	D	Long	9	Sack
Steven Krajewski	5-9-0	2	28	0	10		0	Tai Lavatai	1-1-0	4	45	0	45		0
								Blake Horvath	2-3-0		1	0	1		0
Receiving	TAR	No.	Yards	Y A	AC	TD	Long	Receiving	TAR	No.	Yards	Y	AC	TD	Long
Mark Didio, Jr.	4	4	24	8	3	0	10	Brandon Chatman	2	2	1	:	2	0	1
Rickey Spruill	1	1	4	1	1	0	4	Anton Hall	1	1	45	2	25	0	45
Trevor Shorter	2	0	0	(D	0	0	Jayden Umbarger	1	0	0	(0	0	0
Guenson Alexis	1	0	0	()	0	0								
Punting	No.	Yds	Avg	Lor	ng	In20	ТВ	Punting	No.	Yds	Avg	Lo	ng	In20	ТВ
Bailey Marzola	3	93	31.0	41	1	0	0								
Punt Returns	No.		Yards		TD	L	.ong	Punt Returns	No.		Yards		TD	L	ong
Kick Returns	No.		Yards		TD	L	.ong	Kick Returns	No.		Yards		TD	L	.ong
Jordan Murrell	1		17		0		17								
Tackles	UA-A	۱	Total	:	Sacks		TFL	Tackles	UA-A	4	Total		Sacks		TFL
Justin Reilly	2-1		3		0.0		0.0	Clay Cromwell	1-2		3		0.0		0.5
John Gioia	1-1		2		0.0		0.0	Mbiti Williams Jr.	1-2		3		0.0		0.0
Junior Wily	1-1		2		0.0		0.0	Will HARBOUR	1-2		3		0.0		0.0
Cameron Darmody	0-1		1		0.0		0.0	Colin Ramos	1-0		1		0.0		0.0

0-7





2nd Quarter

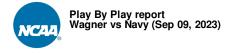
1-10	ner drive sta Navy39	Shotgun #8 S.Krajewski pass incomplete deep middle to #7 G.Alexis.	
	Navy39 Navy31	Shotgun #8 S.Krajewski pass complete short middle to #15 M.Didio, Jr. for 8 yards to the Navy31 (#11 E.Gibbons). Shotgun #36 R.Spruill rush middle for 2 yards loss to the Navy33 (#3 E.Larry). (13:30) Timeout by Wag.	
4-4	Navy33	Shotgun #8 S.Krajewski pass complete short middle to #15 M.Didio, Jr. for 7 yards to the Navy26 (#16 J.Hutson; #35 L.Pirris), 1ST DOWN.	P3
1-10 2-4	Navy26 Navy20	Shotgun #1 D.Mazil pass complete short right to #17 T.Shorter for 6 yards to the Navy20 (#3 E.Larry). Shotgun #36 R.Spruill rush middle for 4 yards loss to the Navy24 fumbled by #36 R.Spruill at Navy21 forced by #54 W.HARBOUR recovered by Navy #95 J.Busic at Navy24, End Of Play. 6 plays, 15 yards, 00:00	
	drive starts Navy24	s at 11:59 #46 A.Tecza rush middle for 2 yards gain to the Navy26 (#13 J.Liverpool).	
2-8 3-5	Navy26 Navy29 Navy29 Navy29	 #28 A.Hassan rush left for 3 yards gain to the Navy20 (#42 J.Wily). #1 T.Lavatai rush middle for 0 yards to the Navy29 (#99 F.Simms). #90 R.Riethman punt 48 yards to the Wagner23, out of bounds at Wagner23. <i>3 plays</i>, <i>5 yards</i>, <i>02:00</i> 	
		arts at 09:59	
2-8 3-6	Wagner25 Wagner27	Shotgun #3 Z.Palmer-Smith rush middle for 2 yards gain to the Wagner25 (#97 C.Cromwell; #33 J.Sanders). Shotgun #1 D.Mazil rush middle for 2 yards gain to the Wagner27, End Of Play. Shotgun #1 D.Mazil pass incomplete short left to #88 J.Bonelli.	
4-6	wagner27	#89 B.Marzola punt 40 yards to the Navy33 fair catch by #28 A.Hassan at Navy33. 3 plays, 4 yards, 01:33	
	drive starts	s at 08:26	R5
1-10	Navy33 Navy44	#1 T.Lavatai rush right for 11 yards gain to the Navy44 (#1 C.Davis), 1ST DOWN, PENALTY Wagner Offside declined. #1 T.Lavatai rush middle for 4 yards gain to the Navy48 (#44 N.Gadson; #5 J.Gioia). #1 T.Lavatai rush middle for 4 yards gain to the Navy48 (#44 N.Gadson; #5 J.Gioia).	сл
3-2		 #1 T.Lavatai rush middle for 4 yards gain to the Wagner48 (#31 O.Adeyemi). #1 T.Lavatai rush middle for 7 yards gain to the Wagner41 (#5 J.Gioia; #13 J.Liverpool), 1ST DOWN. #45 D.Fofana rush middle for 6 yards gain to the Wagner35 (#13 J.Liverpool). 	R6
2-4	Wagner35	#1 T.Lavatai rush middle for 3 yards gain to the Wagner32 (#6 J.Justice).	_
	Wagner27	 #45 D.Fofana rush middle for 5 yards gain to the Wagner27 (#0 J.Smith; #2 R.Auguste), 1ST DOWN. #22 E.Heidenreich rush right for 11 yards gain to the Wagner16 (#3 P.Hall; #45 J.Reilly), 1ST DOWN. #45 D.Fofana rush middle for 2 yards gain to the Wagner14 (#3 P.Hall; #99 F.Simms). 	R7 R8
	Wagner14	#1 T.Lavatai rush middle for 3 yards gain to the Wagner11 (#3 P.Hall; #45 J.Reilly). #45 D.Fofana rush middle for 1 yard gain to the Wagner10 (#1 C.Davis; #45 J.Reilly).	
4-4	Wagner10	#6 E.Warren field goal attempt from 27 yards GOOD (H: #15 K.Grave de Peralta, LS: #98 C.Williams), clock 02:20.	
		Wagner 0, Navy 10. 12 plays, 57 yards, 06:06	
		#6 E.Warren kickoff 65 yards to the Wagner00, Touchback.	
		arts at 02:20 Shotgun #3 Z.Palmer-Smith rush middle for 10 yards gain to the Wagner35 (#33 J.Sanders; #7 M.Williams Jr.), 1ST DOWN.	R4
1-10	Wagner35	Shotgun #3 Z.Palmer-Smith rush middle for 14 yards gain to the Wagner49 (#7 M.Williams Jr.; #13 A.Duhart), 1ST DOWN.	R5
	Wagner49 Navy44	Shotgun #1 D.Mazil pass complete short right to #7 G.Alexis for 7 yards to the Navy44 (#3 E.Larry). Shotgun #1 D.Mazil pass incomplete short left to #17 T.Shorter.	
3-3	Navy44	Shotgun #1 D.Mazil pass complete short left to #15 M.Didio, Jr. for 6 yards to the Navy38 (#7 M.Williams Jr.), 1ST DOWN.	P6
2-10	Navy38 Navy38	No Huddle-Shotgun #1 D.Mazil pass incomplete deep right to #7 G.Alexis broken up by #3 E.Larry. Shotgun #1 D.Mazil pass intercepted by #18 R.Lane at Navy00 QB hurried by #95 J.Busic, Touchback. 7 plays, 37 yards, 01:32	
	drive starts Navy20	s at 00:48 #1 T.Lavatai pass complete deep middle to #82 N.Kent for 35 yards to the Wagner45 (#9 J.Brown), 1ST DOWN.	P9
1-10	Wagner45	#1 T.Lavatai pass complete short left to #82 N.Kent for 10 yards to the Wagner35, End Of Play, 1ST DOWN. #1 T.Lavatai pass complete short middle to #46 A.Tecza for 14 yards to the Wagner21 (#5 J.Gioia; #1 C.Davis), 1ST DOWN.	P10 P11
1-10	Wagner21	(00:23) Timeout by Nav. #1 T.Lavatai pass complete short left to #89 C.Williams for 9 yards to the Wagner12 (#42 J.Wily; #9 J.Brown).	
	Wagner12	(00:12) Timeout by Nav. #1 T.Lavatai pass complete short left to #89 C.Williams for 12 yards to the Wagner00 TOUCHDOWN, clock 00:08, 1ST DOWN.	P12
2-1	Wagner03	#6 E.Warren kick attempt good (H: #15 K.Grave de Peralta, LS: #98 C.Williams).	
2-1	magneree		
2-1 	Magneree	Wagner 0, Navy 17. 5 plays, 80 yards, 00:40	

Time

1st Downs

Conversions

POWERED BY genius sports



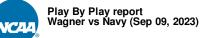
Summary	Score	Poss	R	Р	х	т	3rd	4td	Rushing	Passing	Penalties
Wagner	0	03:13	2	2	0	4	1-3	1-1	7-21	5-10-1-34	0-0
Navy	10	08:56	4	4	0	8	2-4	0-0	14-62	5-5-0-80	1-15





SECOND QUARTER									Wagner				Nav	у	
Score									0				10		
FIRST DOWNS									4				8		
RUSHES-YARDS (NET)								7-21				14-6	2	
PASSING YDS (NET)									34				80		
Passes Cmp-Att-Int									5-10-1				5-5-0	0	
TOTAL OFFENSE PLA	YS-YAR	DS							17-55				19-14	12	
Fumble Returns-Yards									0-0				0-0		
Punt Returns-Yards									0-0				0-0		
Kickoff Returns-Yards									0-0				0-0		
Interception Returns-Ya	rds								0-0				1-0		
Punts (Number-Avg)									1-40.0				2-42.	0	
Fumbles-Lost									1-1				0-0		
Penalties-Yards									0-0				1-15	5	
Possession Time									03:13				08:5	6	
Third-Down Conversions	5								1 of 3				2 of	4	
Fourth-Down Conversion	าร								1 of 1				0 of	0	
Red-Zone Scores-Chano	ces								0-0				2-2		
	١	WAGI	NER							NAV	/Υ				
Rushing	No.	Gain	Loss	Net	TD	Lg	Avg	Rushing	No.	Gain	Loss	Net	TD	Lg	Avg
Zachary Palmer-Smith	3	26	0	26	0	14	8.7	Tai Lavatai	7	32	0	32	0	11	4.6
Damien Mazil	1	2	0	2	0	2	2.0	Daba Fofana	4	14	0	14	0	6	3.5
TEAM	1	0	1	-1	0	0	-1.0	Eli Heidenreich	1	11	0	11	0	11	11.0
Rickey Spruill	2	0	6	-6	0	0	-3.0	Amin Hassan	1	3	0	3	0	3	3.0
Passing	C-A-I	Y	′ds '	TD	Lon	g	Sack	Passing	C-A-I	Y	′ds ⁻	TD	Long	g	Sack
Damien Mazil	3-7-1		19	0	7		0	Tai Lavatai	5-5-0)	80	1	35		0
Steven Krajewski	2-3-0		15	0	8		0								
Receiving	TAR	No.	Yards	5 Y/	AC	TD	Long	Receiving	TAR	No.	Yards	s YA	AC	TD	Long
Mark Didio, Jr.	3	3	21		4	0	8	Nathan Kent	2	2	45	2	2	0	35
Guenson Alexis	4	1	7	2	2	0	7	Camari Williams	2	2	21	7	7	1	12
Trevor Shorter	2	1	6	:	2	0	6	Alex Tecza	1	1	14	ę	Э	0	14
Jaylen Bonelli	1	0	0	(0	0	0								
Punting	No.	Yds	Avg	Lo	ng	In20	тв	Punting	No.	Yds	Avg	Loi	ng	In20	тв
Bailey Marzola	1	40	40.0	4(0	0	0	Riley Riethman	2	84	42.0	48	3	0	0
Punt Returns	No.		Yards		TD	L	.ong	Punt Returns	No.		Yards		TD	L	ong
Kick Returns	No.		Yards		TD		.ong	Kick Returns	No.		Yards		TD		.ong
Tackles	UA-A	<u>۱</u>	Total		Sacks	3	TFL	Tackles	UA-	A	Total	:	Sacks	;	TFL
Christian Davis	1-2		3		0.0		0.0	Elias Larry	3-0		3		0.0		1.0
John Gioia	0-3		3		0.0		0.0	Mbiti Williams Jr.	1-2		3		0.0		0.0
Jorel Liverpool	2-1		3		0.0		0.0	Jordan Sanders	0-2		2		0.0		0.0
Justin Reilly	0-3		3		0.0		0.0	Andrew Duhart	0-1		1		0.0		0.0
,			-												
Qtr Time Scoring Pl	av														V-H





3rd Quarter

		#20 R.Liszner kickoff 65 yards to the Navy00, Touchback.	
	drive starts		
	Navy25	#1 T.Lavatai pass incomplete deep right to #28 A.Hassan.	
2-10	Navy25	#1 T.Lavatai rush right for 7 yards gain to the Navy32 (#5 J.Gioia; #0 J.Smith).	
3-3	Navy32	#11 B.Horvath rush middle for 5 yards gain to the Navy37 (#5 J.Gioia), 1ST DOWN.	R13
	Navy37	#1 T.Lavatai pass complete deep middle to #83 C.Howard for 32 yards to the Wagner31 (#42 J.Wily), 1ST DOWN.	P14
		#45 D.Fofana rush middle for 12 yards gain to the Wagner19 (#0 J.Smith; #2 R.Auguste), 1ST DOWN.	R15
			1115
		#1 T.Lavatai pass incomplete short middle to #24 B.Chatman.	
		#22 E.Heidenreich rush right for 5 yards gain to the Wagner14 (#41 A.Itote).	
		#1 T.Lavatai pass incomplete short right to #28 A.Hassan.	
4-5	Wagner14	#6 E.Warren field goal attempt from 31 yards NO GOOD blocked by #9 J.Brown (H: #15 K.Grave de Peralta, LS: #98	
		C.Williams), clock 12:21 recovered by Wagner #0 J.Smith at Wagner08 #0 J.Smith return 22 yards to the Wagner30 (#94	
		J.Reed).	
		9 plays, 61 yards, 02:39	
Wagr	ner drive sta	arts at 12:21	
1-10	Wagner30	#3 Z.Palmer-Smith rush middle for 1 yard gain to the Wagner31 (#31 X.MCDONALD).	
2-9		#3 Z.Palmer-Smith rush middle for 0 yards to the Wagner31 (#31 X.MCDONALD; #97 C.Cromwell).	
3-9		Shotgun #1 D.Mazil pass complete short right to #15 M.Didio, Jr. for 12 yards to the Wagner43 (#7 M.Williams Jr.; #2	P7
0-3	wayneisi		17
1 10	Wegner 40	M.Moore), 1ST DOWN.	
		Shotgun #1 D.Mazil pass incomplete deep right to #15 M.Didio, Jr	DO
		Shotgun #1 D.Mazil pass complete short middle to #36 R.Spruill for 13 yards to the Navy44 (#18 R.Lane), 1ST DOWN.	P8
	Navy44	Shotgun #36 R.Spruill rush middle for 3 yards gain to the Navy41 (#97 C.Cromwell).	
2-7	Navy41	Shotgun #1 D.Mazil pass incomplete short left to #7 G.Alexis.	
3-7	Navy41	Shotgun #1 D.Mazil pass incomplete short right to #36 R.Spruill QB hurried by #0 D.BERNIARDJr. The previous play is	
	•	under review. The ruling on the field stands.	
4-7	Navy41	#89 B.Marzola punt 21 yards to the Navy20, out of bounds at Navy20.	
		8 plays, 29 yards, 02:47	
Navy	drive starts		
	Navy20	#1 T.Lavatai rush left for 4 yards gain to the Navy24 (#3 P.Hall).	
	Navy24	#1 T.Lavatai rush middle for 1 yard loss to the Navy23 (#11 S.Ókeyo; #31 O.Adeyemi).	
3-7	Navy23	#1 T.Lavatai pass complete short right to #87 J.Umbarger for 4 yards to the Navy27 (#7 T.Laster).	
4-3	Navy27	#90 R.Riethman punt 51 yards to the Wagner22 fair catch by #15 M.Didio, Jr. at Wagner22.	
4-0	Navy21		
Woor	oor drivo ot	3 plays, 7 yards, 01:49	
		arts at 07:45 Obstance #4 D Maril and a consultate ale at sinkt to #0. L Ostale web for 7 yeards to the Marmar 200 (#40 D L and #0. E L arm.)	
1-10	wagner22	Shotgun #1 D.Mazil pass complete short right to #2 J.Colclough for 7 yards to the Wagner29 (#18 R.Lane; #3 E.Larry).	
		PENALTY Wagner False Start (#77 M.Zilienski) 5 yards from Wagner29 to Wagner24. NO PLAY.	
2-8		Shotgun #3 Z.Palmer-Smith rush middle for 7 yards gain to the Wagner31 (#3 E.Larry; #33 J.Sanders).	
3-1	Wagner31	Shotgun #3 Z.Palmer-Smith rush middle for 1 yard gain to the Wagner32 (#0 D.BERNIARDJr; #33 J.Sanders), 1ST	R9
	-	DOWN.	
1-10	Wagner32	Shotgun #1 D.Mazil pass incomplete short right to #88 J.Bonelli.	
		Shotgun #36 R.Spruill rush middle for 3 yards gain to the Wagner35 (#44 C.Ramos; #0 D.BERNIARDJr).	
3-7		Shotgun #1 D.Mazil pass complete deep left to #88 J.Bonelli for 27 yards to the Navy38 (#3 E.Larry), 1ST DOWN.	P10
		Shotgun #36 R.Spruill rush left for 8 yards gain to the Navy30 (#96 L.Robinson).	110
	Navy38		P11
2-2	Navy30	Shotgun #1 D.Mazil pass complete short middle to #2 J.Colclough for 6 yards to the Navy24 (#44 C.Ramos), 1ST DOWN.	r"
	NL 04		
	Navy24	PENALTY Wagner False Start (#78 M.Lucero) 5 yards from Navy24 to Navy29. NO PLAY.	
	Navy29	Shotgun #1 D.Mazil sacked for loss of 5 yards to the Navy34 (#95 J.Busic).	
2-20	Navy34	Shotgun #36 R.Spruill rush left for 6 yards gain (3) to the Navy28 (#3 E.Larry; #7 M.Williams Jr.) PENALTY Wagner	
o 07	NL 44	Holding (#54 P.Guitian) 10 yards from Navy31 to Navy41.	
	Navy41	Shotgun #3 Z.Palmer-Smith rush middle for 0 yards to the Navy41 (#33 J.Sanders; #44 C.Ramos).	
	Navy41	Shotgun #3 Z.Palmer-Smith rush middle for 4 yards gain to the Navy37 (#11 E.Gibbons).	
4-23	Navy37	#89 B.Marzola punt 35 yards to the Navy02, out of bounds at Navy02.	
		12 plays, 41 yards, 07:22	
	drive starts		
1-10	Navy02	#1 T.Lavatai rush middle for 2 yards gain to the Navy04 (#5 J.Gioia; #99 F.Simms).	

#1 T.Lavatai rush middle for 2 yards gain to the Navy04 (#5 J.Gioia; #99 F.Simms). 1-10 Navy02

(14:03) Timeout by Nav.

		Time		1st D	owns		Conve	rsions			
Summary	Score	Poss	R	Р	Х	Т	3rd	4td	Rushing	Passing	Penalties
Wagner	0	10:09	1	4	0	5	3-5	0-0	11-25	5-9-0-65	3-20
Navy	0	04:51	2	1	0	3	1-3	0-0	7-34	2-5-0-36	0-0





Mark Didio, Jr.

Bailey Marzola

Punt Returns

Kick Returns

Punting

Tackles

John Gioia

Justin Smith

Armani Itote

Franklin Simms

Qtr Time Scoring Play

2

No.

2

No.

No.

UA-A

1-2

0-2

1-0

0-1

1

Yds

56

12

Avg

28.0

Yards

Yards

Total

3

2

1

1

8

Long

35

TD

TD

Sacks

0.0

0.0

0.0

0.0

0

In20

1

12

ΤВ

0

Long

Long

TFL

0.0

0.0

0.0

0.0

Brandon Chatman

Riley Riethman

Punt Returns

Kick Returns

Colin Ramos

Jordan Sanders

Clay Cromwell

Elias Larry

Punting

Tackles

1

No.

1

No.

No.

UA-A

1-2

1-2

0-3

1-1

0

Yds

51

0

Avg

51.0

Yards

Yards

Total

3

3

3

2

0

Long

51

TD

TD

Sacks

0.0

0.0

0.0

0.0

0

In20

0

0

ΤВ

0

Long

Long

TFL

0.0

0.0

0.0

0.0

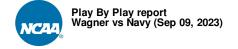
V-H

THIRD QUARTER									Wagner				Navy	'	
Score									0				0		
FIRST DOWNS									5				3		
RUSHES-YARDS (NET)								11-25				7-34		
PASSING YDS (NET)									65				36		
Passes Cmp-Att-Int									5-9-0				2-5-0		
TOTAL OFFENSE PLA	YS-YA	RDS							20-90				12-70)	
Fumble Returns-Yards									0-0				0-0		
Punt Returns-Yards									0-0				0-0		
Kickoff Returns-Yards									0-0				0-0		
Interception Returns-Ya	ırds								0-0				0-0		
Punts (Number-Avg)									2-28.0				1-51.0	C	
Fumbles-Lost									0-0				0-0		
Penalties-Yards									3-20				0-0		
Possession Time									10:09				04:51		
Third-Down Conversions	S								3 of 5				1 of 3	3	
Fourth-Down Conversion	ns								0 of 0				0 of ()	
Red-Zone Scores-Chan	ces								0-0				0-1		
		WAGN	NER							NAV	/Υ				
Rushing	No.	Gain	Loss	Net	TD	Lg	Avg	Rushing	No.	Gain	Loss	Net	TD	Lg	Avg
Rickey Spruill	4	17	0	17	0	8	4.2	Tai Lavatai	4	13	1	12	0	7	3.0
Zachary Palmer-Smith	6	13	0	13	0	7	2.2	Daba Fofana	1	12	0	12	0	12	12.0
Damien Mazil	1	0	5	-5	0	0	-5.0	Blake Horvath	1	5	0	5	0	5	5.0
								Eli Heidenreich	1	5	0	5	0	5	5.0
Passing	C-A-I	Y	ds T	D	Long	I	Sack	Passing	C-A-	I Y	′ds T	ſD	Long	I	Sack
Damien Mazil	5-9-0	6	65	0	27		1	Tai Lavatai	2-5-0) 3	36	0	32		0
Receiving	TAR	No.	Yards	YA	C .	TD	Long	Receiving	TAR	No.	Yards	S YA	AC	TD	Long
Jeremiah Colclough	2	2	13	1(0	0	7	Cody Howard	1	1	32	:	3	0	32
Jaylen Bonelli	2	1	27	0)	0	27	Jayden Umbarger	1	1	4		1	0	4
Rickey Spruill	2	1	13	3	}	0	13	Amin Hassan	2	0	0	(0	0	0

0.0	No O 4	4th Quarter	DIO
2-8 1-10	Navy04 Navy14	 #1 T.Lavatai rush middle for 10 yards gain to the Navy14 (#1 C.Davis), 1ST DOWN. #1 T.Lavatai rush middle for 1 yard gain to the Navy15 (#5 J.Gioia). (14:03) Timeout by Nav. 	R16
2-9	Navy15	#1 T.Lavatai rush right for 3 yards gain to the Navy18 (#99 F.Simms).	
3-6 4-2	Navy18 Navy22	#22 E.Heidenreich rush left for 4 yards gain to the Navy22 (#2 R.Auguste; #42 J.Wily), out of bounds. #90 R.Riethman punt 43 yards to the Wagner35 fair catch by #15 M.Didio, Jr. at Wagner35.	
	-	5 plays, 20 yards, 01:55	
		arts at 13:28	
2-10	Wagner35 Wagner35	Shotgun #1 D.Mazil pass incomplete short middle to #15 M.Didio, Jr Shotgun #1 D.Mazil pass incomplete short right to #17 T.Shorter.	
3-10	Wagner35	Shotgun #1 D.Mazil pass complete short right to #7 G.Alexis for 10 yards to the Wagner45, End Of Play, 1ST DOWN.	P12
1-10 2-2		Shotgun #36 R.Spruill rush middle for 8 yards gain to the Navy47 (#11 E.Gibbons; #35 L.Pirris). Shotgun #36 R.Spruill rush middle for 1 yard gain to the Navy46 (#97 C.Cromwell; #33 J.Sanders).	
		(11:36) Timeout by Wag.	
3-1 4-1	Navy46 Navy46	Shotgun #1 D.Mazil pass incomplete short middle to #7 G.Alexis QB hurried by #52 J.Woodson-Brooks. Shotgun #36 R.Spruill rush middle for 1 yard loss to the Navy47 (#97 C.Cromwell; #18 R.Lane). 7 plays, 18 yards, 02:01	
	drive starts	s at 11:27	
	Navy47 Wagner46	#24 B.Chatman rush left for 7 yards gain to the Wagner46 (#45 J.Reilly). #22 E.Heidenreich rush right for 46 yards gain to the Wagner00 TOUCHDOWN, clock 10:44, 1ST DOWN.	R17
20	Wagner03	#6 E.Warren kick attempt good (H: #15 K.Ġrave de Peralta, LS: #98 C.Williams).	
		Wagner 0, Navy 24.	
Waqu	ner drive st	<i>2 plays, 53 yards, 00:43</i> #6 E.Warren kickoff 61 yards to the Wagner04 fair catch by #4 J.Murrell at Wagner04. arts at 10:44	
•		Shotgun #1 D.Mazil rush middle for 8 yards gain to the Wagner33 (#31 X.MCDONALD; #54 W.HARBOUR) PENALTY	
1-20	Wagner15	Wagner Holding (#71 B.Anderson) 10 yards from Wagner25 to Wagner15. NO PLAY. Shotgun #1 D.Mazil pass complete short right to #6 J.Nyamekye for 4 yards to the Wagner19 (#54 W.HARBOUR; #3 E.Larry).	
2-16	Wagner19	Shotgun #1 D.Mazil pass incomplete short right to #6 J.Nyamekye. (09:31) Timeout by Wag.	
3-16 4-9	Wagner19 Wagner26	Shotgun #36 R.Spruill rush middle for 7 yards gain to the Wagner26 (#18 R.Lane). #89 B.Marzola punt 42 yards to the Navy32 #28 A.Hassan return 38 yards to the Wagner30 (#41 A.Itote). 3 plays, 1 yards, 02:14	
	drive starts	s at 08:30	
	-	#24 B.Chatman rush right for 16 yards gain (4) to the Wagner14 (#35 A.Forde) PENALTY Navy Holding (#34 A.Hall) 10 yards from Wagner26 to Wagner36.	
1-16	Wagner36	#46 A.Tecza rush right for 1 yard loss to the Wagner37 (#23 J.Boone). #1 T.Lavatai rush middle for 5 yards gain to the Wagner32 (#90 D.Caloca; #41 A.Itote).	
		#1 T.Lavatai pass incomplete short middle to #46 A.Tecza broken up by #90 D.Caloca. (07:05) Timeout by Nav.	
4-12	Wagner32	#1 T.Lavatai pass incomplete short right to #87 J.Umbarger. 5 plays, -2 yards, 01:29	
		arts at 07:01	
		Shotgun #33 S.Kamau rush middle for 0 yards to the Wagner32 (#94 J.Reed; #52 J.Woodson-Brooks). Shotgun #33 S.Kamau rush middle for 0 yards to the Wagner32 (#31 X.MCDONALD; #96 L.Robinson).	
		Shotgun #1 D.Mazil pass complete short left to #33 S.Kamau for 2 yards to the Wagner34 (#13 A.Duhart).	
4-8	Wagner34	#89 B.Marzola punt 41 yards to the Navy25 PENALTY Wagner Kick Catch Interference (#0 J.Smith) 15 yards from Navy25 to Navy40.	
		3 plays, -13 yards, 02:08	
	drive starts		
1-10 2-6	Navy40 Navy44	#5 B.Woodson rush middle for 4 yards gain to the Navy44 (#96 J.Andrews). #5 B.Woodson pass incomplete short left to #46 A.Tecza.	
3-6	Navy44	PENALTY Navy False Start (#71 J.Pena) 5 yards from Navy44 to Navy39. NO PLAY.	
	Navy39 Navy34	PENALTY Navy False Start (#46 A.Tecza) 5 yards from Navy39 to Navy34. NO PLAY. Shotgun #5 B.Woodson rush middle for 10 yards gain to the Navy44 (#23 J.Boone).	
4-6	Navy44	#90 Ř.Riethman punt 44 yards to the Wagner12 fair catch by #15 M.Didio, Jr. at Wagner12. 3 plays, 4 yards, 00:00	
•		arts at 03:25 Shotgun #30 P.Partyla rush middle for 0 yards to the Wagner12 (#96 L.Robinson).	
		Shotgun #30 P.Partyla rush middle for 1 yard gain to the Wagner12 (#50 T.Jamison).	
3-9 4-8		Shotgun #30 P.Partyla rush middle for 1 yard gain to the Wagner14 (#94 J.Reed). #89 B.Marzola punt 45 yards to the Navy41, out of bounds at Navy41. 3 plays, 2 yards, 02:05	
Navy	drive starts		
	Navy41	Shotgun #46 A.Tecza rush left for 7 yards gain to the Navy48 (#35 A.Forde).	
2-3 3-2	Navy48 Navy49	Shotgun #5 B.Woodson pass complete short right to #7 X.Arline for 1 yard to the Navy49 (#29 A.Idriss). Shotgun #5 B.Woodson rush middle for 11 yards gain to the Wagner40 (#46 J.Garcia), 1ST DOWN. <i>3 plays, 19 yards, 01:20</i>	R18

		Time		1st D	owns		Conve	ersions			
Summary	Score	Poss	R	Р	Х	Т	3rd	4td	Rushing	Passing	Penalties
Wagner	0	08:28	0	1	0	1	1-5	0-1	9-17	3-7-0-16	2-25

POWERED BY **Senius sports**



Date: Sep 09, 2023
Site: Annapolis, Maryland
Stadium: Navy-Marine Corps Memorial
Attendance: 29798

Navy	7	05:04	3	0	0	3	1-4	0-1	13-111	1-4-0-1	3-20
-											





FOURTH QUARTER									Wagner				Nav	у		
Score									0				7			
FIRST DOWNS									1				3			
RUSHES-YARDS (NE	T)								9-17				13-1	11		
PASSING YDS (NET))								16				1			
Passes Cmp-Att-Int									3-7-0				1-4-	0		
TOTAL OFFENSE PL	AYS-YAF	RDS							16-33				17-1	12		
Fumble Returns-Yards	6								0-0				0-0)		
Punt Returns-Yards									0-0				1-3	8		
Kickoff Returns-Yards									0-0				0-0)		
nterception Returns-Y	'ards								0-0				0-0)		
Punts (Number-Avg)									3-42.7				2-43	.5		
Fumbles-Lost									0-0				0-0)		
Penalties-Yards									2-25				3-2	D		
Possession Time									08:28				05:0	4		
Third-Down Conversio	ns								1 of 5				1 of	4		
Fourth-Down Conversi	ions								0 of 1				0 of	1		
Red-Zone Scores-Cha	inces								0-0				0-0)		
	,	WAG	NER							NA	VY					
Rushing	No.	Gain	Loss	Net	TD	Lg	Avg	Rushing	No.	Gain	Loss	Net	TD	Lg	Av	
Rickey Spruill	4	16	1	15	0	8	3.8	Eli Heidenreich	2	50	0	50	1	46	25	
Piotr Partyla	3	2	0	2	0	1	0.7	Braxton Woodson	3	25	0	25	0	11	8.	
Sekou Kamau	2	0	0	0	0	0	0.0	Tai Lavatai	4	19	0	19	0	10	4.	
								Brandon Chatman	2	11	0	11	0	7	5.	
Passing	C-A-I	C-A-I Yds T		TD Long		g	Sack	Passing	C-A-I	١	/ds	TD	Lon	g	Sack	
Damien Mazil	3-7-0		16	0	10	-	0	Braxton Woodson	1-2-0		1	0	1		0	
								Tai Lavatai	0-2-0		0	0	0		0	
Receiving	TAR	No.	Yards	Y/	AC	TD	Long	Receiving	TAR	No.	Yards	s Y	AC	TD	Lon	
Guenson Alexis	2	1	10	()	0	10	Xavier Arline	1	1	1		4	0	1	
Jeff Nyamekye	2	1	4	7	7	0	4	Alex Tecza	2	0	0		0	0	0	
Sekou Kamau	1	1	2	2	2	0	2	Jayden Umbarger	1	0	0		0	0	0	
Mark Didio, Jr.	1	0	0	()	0	0	, .								
Punting	No.	Yds	Avg	Lor	ng	In20	тв	Punting	No.	Yds	Avg	Lo	ng	In20	TI	
Bailey Marzola	3	128	42.7	45	-	0	0	Riley Riethman	2	87	43.5		4	1	C	
Punt Returns	No.		Yards		TD	I	ong	Punt Returns	No.		Yards		TD	L	ong	
							y	Amin Hassan	1		38		0		38	
Kick Returns	No.		Yards		TD		ong	Kick Returns	No.		Yards		TD	L	_ong	
Tackles	UA-A Total			Sacks			TFL	Tackles	UA-	A	Total		Sacks		_	
Armani Itote	1-1 2		0.0			0.0	Clay Cromwell	0-2		2		0.0		0.5		
Janaasah Boone	2-0		2	0.0			1.0	Justin Reed	1-1		2		0.0		0.0	
			1	0.0			0.0	Landon Robinson	1-1			0.0		0.0		
					0.0		0.0				-		0.0		5.5	
Aaron Forde Abdoul Idriss	1-0		1		0.0		0.0	Rayuan Lane	1-1		2		0.0		0.5	

