

SCORE BY QUARTERS

Team	1st	2nd	3rd	4th	Total
James Madison	3	10	3	0	16
Troy	0	7	0	7	14

SCORING SUMMARY

Qtr	Time	Scoring Play	V-H
1st	00:00	JMU - #40 C.Wise 28 yd FG, 5-41, 03:01	3-0
2nd	14:06	JMU - #40 C.Wise 36 yd FG, 5-14, 00:54	6-0
2nd	11:10	TROY - #7 D.Ross 14 yd pass from #18 G.Watson (#40 S.Renfroe kick), 7-75, 02:56	6-7
2nd	02:24	JMU - #13 E.Sarratt 9 yd pass from #2 J.McCloud (#40 C.Wise kick), 9-52, 04:04	13-7
3rd	09:32	JMU - #40 C.Wise 32 yd FG, 11-71, 05:14	16-7
4th	13:49	TROY - #1 J.Barber 24 yd pass from #18 G.Watson (#40 S.Renfroe kick), 8-63, 03:03	16-14

TIME DETAILS

Kickoff time: 06:16 PM End of Game: 09:44 PM Total elapsed: 03:28

OFFICIALS

Referee: Ted Pitts Umpire: Ryan Aulds Linesman: Richard Godfrey Line judge: Dion Quinn Back judge: Wayne Johnson Field judge: Brandon Harris Side judge: Gary Wiley Center judge: Lonnie Brickman Replay Official: Chris Rape

WEATHER

Weather: Cloudy 80 F Wind: West 6 mph





FULL GAME

JAMES MADISON

RUSHING		No.	Ga	in	Loss	Ne	et	TD	Lg	Avg
Kaelon Black		13	7	8	0	78	3	0	28	6.0
Ty Son Lawton		14	6	1	6	55	5	0	12	3.9
Latrele Palmer		2	1	1	2	-1		0	1	-0.5
TEAM		2	C)	21	-2	1	0	0	-10.5
Jordan McCloud		8	7	7	28	-2	1	0	5	-2.6
То	tals:	39	14	17	57	90)	0	28	2.3
PASSING		(C-A	-1	Yds	Ţ	D	Lo	ong	Sack
Jordan McCloud		18	8-26	6-0	200		1	;	36	3
1	Totals:	18	8-26	6-0	200		1		36	3
RECEIVING		TA	R	No	. Yar	ds	Y	AC	TD	Long
Elijah Sarratt		7	7	6	62	2	1	4	1	22
Reggie Brown		8	3	4	57	7	1	9	0	36
Kaelon Black		4	1	4	42	2	4	6	0	34
Latrele Palmer		2	2	2	26	5	2	26	0	13
Kyi Wright		1	l I	1	8			4	0	8
Taji Hudson		1	l I	1	5		-	1	0	5
Zach Horton		1	l I	0	0			0	0	0
Maxwell Moss		1	I I	0	0			0	0	0
Phoenix Sproles		1		0	0			0	0	0
1	Totals:	2	6	18	20	0	1	08	1	36

PUNTING			No.	Yds	Avg	Lo	ng	In20	ТВ
Ryan Hanson			8	296	37.0	4	5	3	0
	Tot	als:	8	296	37.0	4	5	3	0
RETURNS		Pun	t	ŀ	Kickof	f		Interc	ept
	No	Yds	Lg	No	Yds	Lg	No	Yd:	s Lg
Sammy Malignaggi	0	0	0	2	30	16	0	0	0
Devyn Coles	0	0	0	0	0	0	1	7	7
Totals:	0	0	0	2	30	16	1	7	7
FIELD GOALS			Qtr	т	ime	Di	st	Re	sult
Camden Wise			1st	0	0:00	28	3	GC	DOD
Camden Wise			2nd	14	4:06	36	6	GC	DOD
Camden Wise			3rd	0	9:32	32	2	GC	DOD
KICKOFFS			No.	Ya	rds	Avg		тв	OB
Connor Madden			5	3	14	62.8	3	1	0
				•					
ALL-PURPOSE			Rush	Rc	v KR	P	R	IR	Total
Kaelon Black			78	42	2 0	C)	0	120
Elijah Sarratt			0	62	0	C)	0	62
Reggie Brown			0	57	0	C)	0	57
Ty Son Lawton			55	0	0	C)	0	55

FUMBLES

James Madison - None

Troy - Gunnar Watson 2-0

TROY

RUSHING			No.	Ga	ain	Loss	Net	TD	Lg		Avg
Kimani Vidal			11	3	35	8	27	0	11		2.5
Jordan Lovett			1	(6	0	6	0	6		6.0
Jarris Williams			1	(0	1	-1	0	0		-1.0
Gunnar Watson			6	(0	44	-44	0	0		-7.3
	Tota	ls:	19	4	11	53	-12	0	11		-0.6
					•		-	-			
PASSING			С	-A-I	I _	Yds	TD	Lo	ng	S	ack
Gunnar Watson			25	-46	-1	333	2	3	30		6
	Tot	als:	25	-46	-1	333	2	3	80		6
RECEIVING			TA	R	No.	Yard	s Y/	٩C	TD	L	ong
Jabre Barber			11		6	89	6	6	1		24
Devonte Ross			8		6	69	(3	1		29
Deshon Stoudemire			8		6	52	2	2	0		26
Chris Lewis			8		4	94	:	3	0		30
Landon Parker			3		1	18	()	0		18
Asa Martin			1		1	6	(3	0		6
Kimani Vidal			2		1	5	ł	5	0		5
Caleb Ransaw			1		0	0	()	0		0
Clayton Ollendieck			2		0	0	()	0		0
Peyton Higgins			1		0	0	()	0		0
Marcus Rogers			1		0	0	()	0		0
	Tot	als:	46	;	25	333	4	8	2		30
PUNTING			No	. `	Yds	Avg	Lo	ng	In20)	ТВ
Robert Cole			7	;	308	44.0	6	0	4		0
	Tot		1		308	44.0	1 -	0	4		0
RETURNS		Pur				Kicko	-		Inter		pt
	No	Yd	s L	g	No	Yds	Lg	No	Yd	S	Lg
Jabre Barber	2	6	4	1	1	20	20	0	0		0
Devonte Ross	0	0	0)	1	12	12	0	0		0
Totals:	2 6		4	. 1	2	32	20	0			0
FIELD GOALS			Qt	-		ime	Dist		Res		
Scott Taylor Renfroe			4t	h	05	5:35	49		MIS	SE	ED

KICKOFFS	No.	Yard	s .	Avg	тв	OB
Zach Long	2	129		64.5	1	0
Scott Taylor Renfroe	1	64		64.0	0	0
ALL-PURPOSE	Rush	Rcv	KR	PR	IR	Total
Jabre Barber	0	89	20	6	0	115
Chris Lewis	0	94	0	0	0	94
Devonte Ross	0	69	12	0	0	81
Deshon Stoudemire	0	52	0	0	0	52





Running51Pensing815Pensing8012Pensing Natempts8012Pasting Attempts8919Average Per Patah2.30.6Pasting Touchdoma00Yadis Gaton Rushing14741Yadis Gaton Rushing7753Nett YADS PASSING200333Completions-Humple777.2Average Per Completion11.113.3Passing Touchdowns12Varage Dec Tompletion11.113.3Passing Touchdowns12Total Offense Pays6565Average Per Completion1.02.0Total Offense Pays6565Average Sector Park3.02.0Park Table Park3.77.2Average Sector Park64.064.0Portal Offense Pays6565Average Sector Park3.02.0Park Table Park3.74.4Inside 203.14.1Set Yands02.0Park Table Park6.34.3Net Yands Per Park6.34.3Net Yands Per Park3.03.0Net Yands Per Park3.03.0Net Yands Per Park6.33.0Net Yands Per Park6.33.0Net Yands Per Park6.33.0Net Yands Per Rickorf6.43.0Net Yands Per Rickorf6.43.0Net Y	FULL GAME	JMU	TROY
Passing815Pendity02NET YARDS RUSHING90-12Rushing Attempts9819Average Per Rush2.3-0.6Rushing Touchdooras00Yards Gaired Rushing5753Compelions-Attempts-Int18.28-028.46-11Vards Gaired Rushing7.77.2Average Per Attempts-Int18.28-028.46-11Average Per Attempts-Int102Total OFFENSE YARDS20032.1Tall affiname plays6.56.5Average Per Attempt7.77.2Average Per Attempt1.113.3Passing Touchdoora12.0Tall affiname plays6.66.5Average Par Neth4.54.9Purst-YARDS2.003.1Varage Gair Per Play4.54.0Purst-YARDS3.04.0Nerage Varial Ser Nether Yards6.06.0Average Varial Ser Nether Yards0.00Nerage Varial Ser Nether Yards0.00Nerage Yards Per Play4.42Nerage Yards Per Play4.42Nerage Per Neth4.00Nerage Per Neth0.00Touchbacks00Part etturns: Number-Yards Per Neth0.00Nerage Per Neth0.00Nerage Per Nether0.00Nerage Per Nether0.00Nerage Per Nether0.00 </td <td>FIRST DOWNS</td> <td>13</td> <td>18</td>	FIRST DOWNS	13	18
Panaly02Part YAODS PINING9012Rushing YAUDSPINIG3919Average Per Rush2.3-0.6Rushing Toutlooms00Yards Galand Rushing14741Yards Lost Rushing5753NET YADDS PASSING20028-64-11Completions Arthorgs Int182.8028-64-11Average Per Completion11.113.3Passing Toutlooms11.113.3Passing Toutlooms20120TOTAL OFFENSE YABDS203201TOTAL OFFENSE YABDS203201Total offense plays6565Average Qiain Per Play4.54.9Pumbes Number-Not1-02.0Panalies Number-Not38.144Net Yadds Per Punt37.04.4.0Net Yadds Per Punt37.04.4.0Net Yadds Per Punt37.04.4.0Net Yadds Per Punt38.144Sor Yada'00Net Yadds Per Klooff62.864.3Net Yadds Per	Rushing	5	1
NEY ANDS RUSHING90-12Rushing Attempts3990Average Per Rush2.340.8Rushing Touchdooms00Yards Gained Rushing7743Yards Gained Rushing7783Compelfores-Attempts-Int18.28-025.44-11Average Per Attempts7.77.2Average Per Attempts7.77.2Average Per Completion11.113.3Pasing Touchdowns12.2Total offeres Parts260321Total offeres Parts4.54.9Average Cain Per Ray4.54.9Pasing Touchdowns1.42.0Pasing Touchdowns6.66.6Average Vall Per Ray6.66.6Average Vall Per Ray6.66.6Average Vall Per Ray8.2867.08Partifiers: Number Ads6.406.40Partifiers: Number Yads02.0Partifiers: Number Yads02.0Far catch42.0Varage Vards0.02.0Touchbacks00Part atter Kickoff6.36.43Net Yads Per Kickoff0.00.0Part atter Kickoff0.00.0<	Passing	8	15
Rashing Altempts3919Average Per Rush2.3.0.6Radning Touchdowns00Yards Galmed Rushing14741Yards Lost Rushing20.33NET YARDS PASSING200.333Completions Attempts I-m18.98:00.254:4-1Average Per Completion1.1.1.13.3Passing Touchdowns1.2Total OFFENSE YARDS.26.65Average Per Completion1.1.1.2Total OFFENSE YARDS.65.65Average Per Completion1.0.2Passing Touchdowns1.0.2Total OFFENSE YARDS.65.65Average Per Completion.65.65Average Per Completion.10.64Ponaltics: Number-Lost.640.640Ponaltics: Number-Lost.640.640Ponaltics: Number-Lost.65.65Average Yards Per Punt.37.0.44.0Inside 20.3.4So Yards.0.2Tourbacks.0.0Fair catch.4.2Vards Per Klochf.62.8.64.3Nu Yards Per Klochf.64.0.3.0Nu Yards Per Klochf.23.00.24.0Nu Yards Per Klochf.24.00.0Part catch Yards.0.0Part catch Yards.0.0Part catch Yards.0.0Part catch Yards.0.0Part catch Yards.0.0 <td>Penalty</td> <td>0</td> <td>2</td>	Penalty	0	2
Average Par hanh2.3-0.6Bushing Touchdowns00Yards Gaired Rushing14741Yards Gaired Rushing5753Bry YARDS PASSING200333Completions-Attempts-Int18.26.025.46-1Average Par Attempt7.77.2Average Par Attempt7.77.2Average Par Attempt113.3Passing Touchdowne12Total OFFENSE YARDS290321Total OFFENSE YARDS6.66.6Average Carl Par Nay6.66.6Average Par Nay6.66.6Average Carl Par Nay6.66.6Panlleis: Kumber-Lost0.406.40Purters-KARDS6.867.308Average Varias Par Part3.7.04.40Inside 203.04Nay Yards Par Part3.6.14.4Inside 203.42.0Yourbacks00Fair carch4.42.KICKOFFYARDS53144.64Yourbacks11Fair carch4.00.0Average Yards Par Kickoff4.344.6Yourbacks1.7.00.00Part etturns: NumberYardsTD0.003.0Average Par Relum0.03.0Kickoff Attards0.00.0Park etturns: NumberYardsTD0.003.0Average Par Relum0.00.0Restores Strates3.13.6Average Par Relum </td <td>NET YARDS RUSHING</td> <td>90</td> <td>-12</td>	NET YARDS RUSHING	90	-12
Bushing Touchdowns00Yards Gained Rushing14741Yards Gained Rushing15753NET YARDS PASSING200333Completions-Rutingtis-Int18-28-025-48-1Average Per Attempt7.77.2Average Per Completion11.113.3Passing Touchdowns12TOTAL OFFENSE YARDS290321Total offense plays6665Average Per Completion1-02.0Penalties: Number-Yards64.064.0PUNTS-YARDS8-2967.308Average Variaties Number-Yards64.064.0PUNTS-YARDS3.7.044.0Ner Yards Per Punt37.044.0Ner Yards Per Punt37.044.0Ner Yards Per Punt37.044.0Ner Yards Per Funt68.144Sol-Yards00Fair catch42Ner Yards Per Kickoff52.864.3Ner Yards Per Kickoff62.864.3Ner Yards Per Kickoff63.064.3Ner Yards Per Kickoff15.016.0Ner Yards Per Kickoff15.065.0Ner Yards Per Kickoff64.364.3Ner Yards Per Kickoff65.965.6Average Per Return15.065.0Ner Yards00Ner Yards00Ner Yards00Ner Yards0.665.5Zicch Yards0.665.5	Rushing Attempts	39	19
Yands Gained Rushing14741Yands Dast Rushing5753EY VARDS PLASSING200333Completions-Attempts-Int18-86-025-46-1Average Per Attempt7.77.2Average Per Attempt1.113.3Dasing Toculotowns12TOTAL OFFENSE YARDS200321Total offense plays6565Average Gain Per Play4.54.9Fumbles: Number-Lost6.40640PUNTS-VARDS8.2667.308Average Gain Per Play38.144.0Inside 2034Newage Yards Per Punt38.144.0Inside 2034So Yards02Touchbacks11Pari catch43.446Touchbacks11Pari catch43.446Touchbacks10Pari catch400Purt runs: Number-YardsTD0.002-840Average Park Rickoff43.446Touchbacks10Pari Catch Yards00Purt runs: Number-YardsTD0.700-840Average Per Rehu15.016.0Interceptions: Number-YardsTD0.76340Average Per Rehu15.016.0Interceptions: Number-YardsTD0.76346Pari Catch Yards00Pari Catch Yards0.84.5366It Loater0.84.5366	Average Per Rush	2.3	-0.6
Yards Lasi Reshing14741Yards Lasi Reshing5753NET YARDS PASSING200333Completions-Attempts-Int18.850254.61Average Per Attempt7.77.2Average Per Attempt1.113.3TOTAL OFFENSE YARDS200331Total offense plays6665Average Der Attempt4.54.9Fumbles: Number Last640640Purtise: Number Last640640Purtise: Number Last640640Purtise: Number Last7.7044.0Nevage Varia Per Punt38.144Inside 20304So Yards Per Punt63.14Inside 20302So Yards5344.9Touchacks11Fair catch42Verage Yards Per Kickoff52864.3Newage Yards Per Kickoff62864.3Touchacks11Fair Catch Yards0.024.0Verage Park Kickoff15.016.0Interaceptions: Number Yards TD0.00.0Park Catch Yards00Park	Rushing Touchdowns	0	0
NET YARDS PASSING200333Completions-Attempts-Int1926-02846-1Average Par Attempt7.77.2Average Par Attempt11.113.3Dasing Touchdowns1.12TOTAL OFFENSE YARDS290321Total offense plays6865Average Gair Par Play4.54.9Purbles: Number-Lost1.02.0Penalities: Number-Lost640640PUTS-YARDS8.2987.308Average Gair Par Play3.14.4Inside 203.14.4Nu Yards Par Punt3.14.4Inside 203.14.4Nu Yards Par Punt6.612.0Touchdoxis002.Touchdoxis11Inside 205.143.10Nu Yards Par Nut6.643.0Nu Yards Par Nut6.643.0Nu Yards Par Kickoff6.8.864.3Nu Yards Par Kickoff6.8.446Touchdoxis11Fair catch4.00.0Nu Yards Par Kickoff6.630.0Nu Yards Par Kickoff6.643.0Nu Yards Par Kickoff6.643.0Nu Yards Par Kickoff6.640.0Nu Yards Par Kickoff6.640.0 <tr< td=""><td></td><td>147</td><td>41</td></tr<>		147	41
Completions-Attempti.nt18 26-025 46-1Average Per Attempti7.77.2Average Per Completion11.113.3Passing Touchdowns12Total OFERSE VARDS290321Total OferBes Pays6565Average Per Play4.54.9Embles : Number-Yards6-406-40Penatrics : Number-Yards6-8267.308Average Yards Per Play3.144Inside 20343.1441Inside 20343.1442Ster Kort5143193Average Yards Per Plant3.144Inside 20343.144110 cuchbacks00Fair catch4.42KCKOFF-YARDS5143193Average Yards Per Kickoff62.864.3Net Yards Per Kickoff62.864.3Net Yards Per Kickoff62.864.3Net Yards Per Kickoff62.864.3Net Yards Per Kickoff62.864.3Average Per Relum0.03.0Kickoff Prittinnes' Yards-TD0.0026-0Average Per Relum15.016.0Interceptions: Number Yards-TD0.600-0-0Pur taturs: Kumber Yards-TD0.600-0-0Pur taturs: Kumber Yards-TD0.6590.546Interceptions: Number Yards00Possession Time33.4324.02 <t< td=""><td>Yards Lost Rushing</td><td>57</td><td>53</td></t<>	Yards Lost Rushing	57	53
Average Per Completion7.77.2Average Per Completion11.113.3Passing Touchdowns10.12.3TOTAL OFFENSE YARDS290321Total offense plays6565Average Gain Per Play4.54.9Fundus: Number/Lost1-02.0Puntis: Number/Vards640640Puntis: Number/Vards8.2967.308Average Vards Per Punt36.144Inside 2034Sol- Yards02Touchbacks02Touchbacks02Touchbacks5.3143.193Average Yards Per Kickoff62.864.3Nut Yards Per Kickoff63.446Touchbacks11Touchbacks11Touchbacks1.00Pair Catch Yards0.02.2KCKOFF-YARDS5.3143.193Average Parks Per Kickoff62.864.3Touchbacks11Touchbacks1.00.0Pair Catch Yards0.00.0Punt returns: Number Yards-TD0.0-00.0Punt returns: Number Yards-TD0.0-00.0Fundie Return15.016.0Interception: Number Yds-TD0.0-00.0Fundie Return0.00.0Fundie Returns: Number Yds-TD0.0-00.0Fundie Returns: Number Yds-TD0.0-00.0Fundie Returns: Number Yds-TD0.0-00.0	NET YARDS PASSING	200	333
Average Per Completion 11.1 13.3 Passing Touchdowns 1 2 Total OFFENS VARDS 290 321 Total Offense plays 65 65 Average Gain Per Play 4.5 4.9 Emitteis: Number-Yards 6-40 6-40 Penaltis: Number-Yards 6-20 7.38 Average Yards Per Punt 37.0 44.0 Net Yards Per Punt 37.0 44.0 Inside 20 3 4 50- Yards 0 2 Touchbacks 0 0 Fair catch 4 2 KICKOFF-VARDS 5-314 3.133 Average Yards Per Kickoff 62.8 64.3 Net Yards Per Kickoff 62.8 64.3 Net Yards Per Kickoff 62.8 64.3 Net Yards Per Kickoff 63.0 0 Fair Catch Yards 0 0 0 Net Yards Per Kickoff 62.9 63.3 0 Net Yards Per Kickoff 63.4	Completions-Attempts-Int	18-26-0	25-46-1
Passing Touchdowns 1 2 TOTAL OFFENSE YARDS 280 321 TOTA Lol offense Plays 65 65 Average Gain Per Play 4.5 4.9 Pumbles: Number-Yards 640 640 Pumbles: Number-Yards 640 640 Average Yards Per Punt 36.1 44 Inside 20 3 4 Sob Yards Per Punt 38.1 44 Inside 20 3 4 Sob Yards Per Punt 30 2 Touchbacks 0 0 2 Fair catch 0 2 2 KICKOFT-VARDS 5314 3193 3 Average Yards Per Kickoff 45.4 46 3 Touchbacks 1 1 1 1 Fair catch Nards 0 0 0 2 KICKOFT-VARDS 5314 3183 42 3 Average Park Kickoff 1 1 1 1 1 1		7.7	7.2
Passing Touchdowns12TOTAL OFFENSE YARDS280321Total offense plays6565Average Gain Per Play4.54.9Pinubles: Number-Yards6.406.40Puntiss: Number-Yards6.406.40Puntiss: Yards Per Punt30.04.0Naverage Yards Per Punt30.144Soverage Yards Per Punt30.144Inside 2002Touchbacks02Touchbacks02Touchbacks53143193Average Yards Per Kickoff4.446Nut Yards Per Kickoff4.446Touchbacks11Touchbacks11Touchbacks1.00Nut Yards Per Kickoff3.03.0Kickoff returns: Number YardsTD0.03.0Nut Yards Per Return15.016.0Punt returns: Number Yds-TD0.00.0Kickoff returns: Number Yds-TD0.00.0Funceroptions: Number Yds-TD0.00.0Funderequiens: Number Yds-TD0.00.0Funderequiens: Number Yds-TD0.00.0Passasion Time3.14.41st Cutarér0.00.0Stockorff0.11.1Passasion Time3.13.16Stockores1.12.4Red Zone Scores-Chances1.41.1Fair Catch Yards0.44.4Fair Catch Yards0.44.4<	Average Per Completion	11.1	13.3
Total offense YANDS290321Total offense plays6565Average Gan Per Play4.54.9Fumbles: Number-Lost1-02-0Penatties: Number-Yards6406-40PUNTS-YANDS8.2967-308Average Yands Per Punt37.044.0Inside 203450+ Yards02Touchbacks00Fair catch42Average Yands Per Kickoff62.864.3Net Yards Per Kickoff62.864.3Stouchbacks00Fair catch4.00Average Yands Per Kickoff62.864.3Net Yards Per Kickoff62.864.3Net Yards Per Kickoff60.03.0Fair Catch Yards0.00Punt returns: Number Yards-TD0.00.0Average Yards Per Return15.016.0Interception: Number Yds-TD15.016.0Interception: Number Yds-TD0.40.00Possession Time33.4324.02Yard Quarter0.00Possession Time33.4324.02Yard Quarter0.65.165.19Yard Quarter0.65.165.19Yard Quarter0.65.965.46Yard Quarter0.65.965.46Yard Quarter0.441.1Touchbacks1.41.4Yard Quarter0.441.1Fed Zone Sciones4.41.1Touchbacks		1	2
Average Gain Per Play 4.5 4.9 Fundies: Number-Latt 1-0 20 Pendities: Number-Yards 640 640 PUNTS-YARDS 8-296 7-308 Average Yards Per Punt 37.0 44.0 Inside 20 3 4 50+ Yards 0 2 Touchbacks 0 0 Fair catch 4 2 Nexrage Yards Per Kickoff 62.8 64.3 Nexrage Yards Per Kickoff 62.8 64.3 Nexrage Yards Per Kickoff 62.8 64.3 Net Yards Per Kickoff 43.4 46 Touchbacks 1 1 Touchbacks 1 1 Fair Catch Yards 0.0 3.0 Kickoff returms: NumberYards-TD 0.0 0 Fair Catch Yards 0.0 0 Verage Per Returm 15.0 16.0 Interceptions: Number Yds-TD 0.00 0 Parbies Returms: Number Yds-TD 0.00 0	TOTAL OFFENSE YARDS	290	321
Funbles: Number-Lost1-02-0Penaltis: Number-Yards6-406-40Penaltis: Number-Yards6-2967-308Average Yards Per Punt37.044.0Net Yards Per Punt37.044.0Inside 203450+ Yards02Touchbacks00Fair catch42KICKOFF-YARDS5-3143-193Average Yards Per Kickoff62.864.3Net Yards Per Kickoff62.864.3Net Yards Per Kickoff00Purt returns: Number-Yards-TD0-0-02-6-0Average Per Return0.03.0Kickoff returns: Number-Yards-TD0-0-02-32-0Average Per Return15.016.0Inter-ceptions: Number-Yards-TD0-0-02-32-0Average Per Return0.00Inter-ceptions: Number-Yards-TD0-0-02-32-0Average Per Return15.016.0Inter-ceptions: Number-Yards-TD0-0-00Poscesion Time33-4324021st Ouarter0.84506.152nd Quarter0.96305544th Ouarter06.590546Third-Down Conversions3-163-16Fourt-Down Conversions3-1411Field goals3-440-1Sacks By: Number-Yards0-443-16Field goals3-40-1Sacks By: Number-Yards3-40-1Field goals3-40-1 <td>Total offense plays</td> <td>65</td> <td>65</td>	Total offense plays	65	65
Funbles: Number-Last102.0Penaltis: Number-Yards6-406-40Penaltis: Number-Yards6-2967-308Average Yards Per Punt37.044.0Net Yards Per Punt38.14450+ Yards02Touchbacks00Fair catch42KICKOFF-YARDS5-3143-193Average Yards Per Kickoff62.864.3Net Yards Per Kickoff62.864.3Net Yards Per Kickoff62.864.3Touchbacks11Touchbacks11Touchbacks00Pair Catch Yards0.02.6-0Purt returns: Number-Yards-TD0.0-02.6-0Average Per Return0.03.0Kickoff returns: Number-Yards-TD0.0-02.6-0Average Per Return15.016.0Interceptions: Number Yards00Possesion Time34.324.021st Quarter0.84.50.61.52nd Quarter0.84.50.65.93rd Quarter0.65.90.54.6Third-Down Conversions1-12.4Faird Stoch Sortes4.41-1Field goals3.40.1Sacks By: Number-Yards3.40.1Field goals3.40.1Sacks By: Number-Yards0.643.6Purt Kickis1-12.22nd Coursersions3.40.1Field goals3.40.1Sacks		4.5	4.9
PURTS-YARDS8-2967-308Average Yards Per Punt37.044.0Inside 20341nside 203450+ Yards02Touchbacks02Touchbacks02Nerage Yards Per Kickoff42Average Yards Per Kickoff43.446Ner Yards Per Kickoff43.446Touchbacks11Fair catch400Ner Yards Per Kickoff43.446Touchbacks11Fair Catch Yards0.03.0Nerage Par Rickoff2.30.03.0Kickoff Punt Futurs: Number Yards-TD0.0.03.0Nerage Per Return0.03.0Kickoff Petturns: Number Yds-TD2.30.03.0Nerage Per Return1.7-00.0-0Norder Petturn1.7-00.0-0Norder Yds-TD3.14324.02Fundle Returns: Number Yds-TD0.00Scalause Yards0.00Posesesion Time3.34324.021st Quarter0.65.90.546Third-Down Conversions3.163.16Third-Down Conversions1.12.4Red-Zone Scores-Chances4.41.1Touchdowns1.41.1Scoks By: Number-Yards6.443.26PAT Kicks3.40.1Scoks By: Number-Yards6.443.26PAT Kicks3.40.1Scoks By: Number-Yards <t< td=""><td>Fumbles: Number-Lost</td><td>1-0</td><td>2-0</td></t<>	Fumbles: Number-Lost	1-0	2-0
PURTS-YARDS8-2967-308Average Yards Per Punt38.144.0Inside 203410 Stay Per Punt38.144Inside 203450+ Yards02Touchbacks02Touchbacks42KICKOFF-YARDS5-3143-193Average Yards Per Kickoff23.446Touchbacks11Fair catch400Average Yards Per Kickoff0.02.6Touchbacks11Fair Catch Yards0.03.0Net Yards Per Kickoff2.303.0Touchbacks11Fair Catch Yards0.03.0Verage Per Return0.03.0Kickoff returns: Number Yds-TD2.30-03.0Verage Per Return1.7-00.0-0Nerder Per Return0.00Notener Yds-TD1.7-00.0-0Fundle Returns: Number Yds-TD0.00Scalause Yards00Prosession Time33.4324.021st Quater0.90805.522nd Quater0.90905.522nd Quater3.441.1Touchbown Conversions1.12.4Red-Zone Scienes-Chances4.41.1Third-Dourd Conversions1.12.4PAT Kicks3.40.1Sciks By: Number-Yards6.443.26PAT Kicks3.40.1Sciks By: Number-Yards<	Penalties: Number-Yards	6-40	6-40
Net Yards Per Punt38.144Inside 203450+ Yards 2002Touchbacks00Fair catch42KICKOFF-YARDS53.13.193Average Yards Per Kickoff62.864.3Net Yards Per Kickoff43.446Touchbacks11Fair Catch Yards400Punt returns: Number-Yards-TD0-0-02-6-0Average Per Return0.03.0Kickoff returns: Number-Yds-TD15.016.0Interceptions: Number-Yds-TD17-00-0-0Average Per Return0.00Noteseesion Time33:4324:021st Quarter09:0805:524th Quarter06:5906:46Third-Down Conversions1-124Red-Zone Scores-Chances4-41-1Touchbowns1-124Red-Zone Scores-Chances4-41-1Field goals3-40-1Stacks By: Number-Yards6-443-26PAT Kicks1-12-2PAT Kicks1-12-2	PUNTS-YARDS	8-296	7-308
Net Yards Per Punt38.144Inside 203450+ Yards02Touchbacks00Fair catch42KICKOFF-YARDS5.143.193Average Yards Per Kickoff62.864.3Net Yards Per Kickoff43.446Touchbacks11Fair Catch Yards400Punt returns: Number-Yards-TD0.002.60Average Per Return0.03.0Kickoff returns: Number-Yds-TD1.601.60Interceptions: Number-Yds-TD1.7-00.00Average Per Return0.00.0Inscellanceus Yards00Possession Time33:4324:021st Quarter09:0805:524th Quarter09:0805:524th Quarter66:5906:46Third-Down Conversions1.124Red-Zone Scores-Chances4.41.1Touchdowns1.41.4Field goals3.40.1Stacks By: Number-Yards64.43.26PAT Kicks1.12.22PS Conversions6.443.26PAT Kicks1.12.2PAT Kicks1.42.4PAT Kicks3.40.0Field Goals3.30.0Field Goals3.30.0	Average Yards Per Punt	37.0	44.0
50+ Yards 0 2 Touchbacks 0 0 Fair catch 4 2 KCKOFF-YARDS 5:314 3-193 Average Yards Per Kickoff 62.8 64.3 Net Yards Per Kickoff 62.8 64.3 Net Yards Per Kickoff 62.8 64.3 Touchbacks 1 1 Fair Catch Yards 40 0 Punt returms: Number-Yds-TD 0.0 3.0 Kickoff returms: Number-Yds-TD 2.300 2.32.0 Average Per Return 15.0 16.0 Interceptions: Number-Yds-TD 0-0.0 0 Pumble Returms: Number-Yds-TD 0-0.0 0 Inscellaneous Yards 0 0 0 Possession Time 33:43 24:02 1 St Quarter 09:08 05:52 0 Jot Quarter 09:08 05:52 4th Quarter 3:16 3:16 Fuirt-Down Conversions 1-1 2.4 1 1 1 <tr< td=""><td></td><td>38.1</td><td>44</td></tr<>		38.1	44
Touchbacks 0 0 Fair catch 4 2 KICKOFF-YARDS 5314 3-1933 Average Yards Per Kickoff 62.8 64.3 Net Yards Per Kickoff 43.4 46 Touchbacks 1 1 Fair Catch Yards 0 0 Punt returns: Number-Yards-TD 0-00 2-6-0 Average Per Return 0.0 3.0 Kickoff returns: Number-Yds-TD 2-30-0 2-32-0 Average Per Return 1.5.0 16.0 Interceptions: Number-Yds-TD 0-0-0 0-0-0 Fumble Returns: Number-Yds-TD 0-0-0 0-0-0 Fundle Returns: Number-Yds-TD 0-0-0 0-0-0 Fundle Returns: Number-Yds-TD 0-0-0 0-0-0 Sessession Time 33:43 24:02 1st Quarter 08:51 06:09 3rd Quarter 09:08 05:52 4th Quarter 06:59 05:46 Flive-Down Conversions 1-1 2-4 Red-Zone Scoree-Chances<	Inside 20	3	4
Fair catch 4 2 KICKPF-YARDS 5.314 3.193 Average Yards Per Kickoff 62.8 64.3 Net Yards Per Kickoff 43.4 46 Touchbacks 1 1 Fair Catch Yards 40 0 Punt returns: Number-Yards-TD 0.0 3.0 Kickoff returns: Number-Yds-TD 2:30-0 2:32-0 Average Per Return 15.0 16.0 Interceptions: Number-Yds-TD 0.0 0 Interceptions: Number-Yds-TD 0.0 0.0 Furble Returns: Number-Yds-TD 0.0 0.0 Interceptions: Number-Yds-TD 0.0 0.0 Furble Returns: Number-Yds-TD 0.0 0.0 Furble Returns: Number-Yds-TD 0.0 0.0 Stocater 0 0 0 Varage Per Return 0.0 0.0 0 Stocater 0 0 0 0 Stocater 0 0.0 0 0 1st Quarter 08:55	50+ Yards	0	2
KICKOFF-YARDS 5-314 3-193 Average Yards Per Kickoff 62.8 64.3 Net Yards Per Kickoff 43.4 46 Touchbacks 1 1 Fair Catch Yards 40 0 Punt returms: Number-Yards-TD 0-0-0 2-6-0 Average Per Return 0.0 3.0 Kickoff returms: Number-Yds-TD 2-30-0 2-32-0 Average Per Return 15.0 16.0 Interceptions: Number-Yds-TD 1-7-0 0-0-0 Kickoff returms: Number-Yds-TD 0-0 0 Netscelaneous Yards 0 0 0 Possession Time 3:43 24:02 15 St Quarter 08:51 06:09 3:16 St Quarter 09:08 05:52 14 Varda Per Scison Time 3-16 3-16 St Quarter 06:59 05:46 11 Yard Quarter 06:59 05:46 11 Field Soals 3-16 3-16 3-16 S	Touchbacks	0	0
Average Yards Per Kickoff 62.8 64.3 Net Yards Per Kickoff 43.4 46 Touchbacks 1 1 Fair Catch Yards 40 0 Punt returns: Number-Yards-TD 0-0-0 2-6-0 Average Per Return 0.0 3.0 Kickoff returns: Number-Yds-TD 2-30-0 2-32-0 Average Per Return 15.0 16.0 Interceptions: Number-Yds-TD 0-0-0 0-0-0 Fumble Returns: Number-Yds-TD 0-0-0 0-0-0 Fusce Janeous Yards 0 0 0 Possession Time 33:43 24:02 15 Sack Quarter 09:08 06:52 0 Yards Quarter 06:59 05:46 0 Third-Down Conversions 3-16 3-16 3-16 Fourth-Down Conversions 1-1 2-4 4-1 Touchdowns 1-4 1-1 1-1 Field goals 3-4 0-1 3-4 PAT Kicks 3-4 3-4	Fair catch	4	2
Net Yards Per Kickoff 43.4 46 Touchbacks 1 1 Fair Catch Yards 40 0 Punt returns: Number-Yards-TD 0-0-0 2-6-0 Average Per Return 0.0 3.0 Kickoff returns: Number-Yds-TD 2-30-0 2-32-0 Average Per Return 15.0 16.0 Interceptions: Number-Yds-TD 1-7-0 0-0-0 Fumble Returns: Number-Yds-TD 0-0-0 0 Fumble Returns: Number-Yds-TD 0-0-0 0 Session Time 33:43 24:02 1st Quarter 08:45 06:15 2nd Quarter 09:08 05:52 4th Quarter 06:59 05:46 Third-Down Conversions 3-16 3-16 Fourth-Down Conversions 1-1 2-4 Field goals 3-4 0-1 Sacks By: Number-Yards 6-44 3-26 PAT Kickos 1-1 2-2 PAT Kicks 3-4 0-1 Field Goals 0-1	KICKOFF-YARDS	5-314	3-193
Touchbacks 1 1 Fair Catch Yards 40 0 Punt returns: Number-Yards-TD 0-00 2-6-0 Average Per Return 0.0 3.0 Kickoff returns: Number-Yds-TD 2-30-0 2-32-0 Average Per Return 15.0 16.0 Interceptions: Number-Yds-TD 0-0-0 0-0-0 Fumble Returns: Number-Yds-TD 0-0-0 0-0-0 Miscellaneous Yards 0 0 0 Possession Time 33:43 24:02 15:0 1st Quarter 08:65 06:15 06:09 3rd Quarter 09:08 05:52 06:15 1nd Quarter 09:08 05:52 06:09 05:46 Third-Down Conversions 3-16 3-16 06:09 06:01 Touchdowns 1-1 2-4 06:01 06:01 06:01 06:01 06:01 06:01 06:01 06:01 06:01 06:01 06:01 06:01 06:01 06:01 06:01 06:01 06:01 </td <td>Average Yards Per Kickoff</td> <td>62.8</td> <td>64.3</td>	Average Yards Per Kickoff	62.8	64.3
Fair Catch Yards 40 0 Punt returns: Number-Yards-TD 0.00 2-6-0 Average Per Return 0.0 3.0 Kickoff returns: Number-Yds-TD 2-30-0 2-32-0 Average Per Return 15.0 16.0 Interceptions: Number-Yds-TD 0-0-0 0 Fimble Returns: Number-Yds-TD 0-0-0 0 Fimble Returns: Number-Yds-TD 0-0-0 0 Miscellaneous Yards 0 0 0 Possession Time 33:43 24:02 1st Quarter 08:45 06:15 2nd Quarter 08:45 06:15 0 0 0 0 3rd Quarter 09:08 05:52 05:46 0 <td>-</td> <td>43.4</td> <td>46</td>	-	43.4	46
Punt returns: Number-Yards-TD 0-0-0 2-6-0 Average Per Return 0.0 3.0 Kickoff returns: Number-Yds-TD 2-30-0 2-32-0 Average Per Return 15.0 16.0 Interceptions: Number-Yds-TD 1-7-0 0-0-0 Fumble Returns: Number-Yds-TD 0-0-0 0 Miscellaneous Yards 0 0 0 Possession Time 33:43 24:02 15 1st Quarter 08:45 06:15 0 Yand Quarter 09:08 05:52 0 Yand Quarter 06:59 05:46 0 Fourth-Down Conversions 3-16 3-16 3-16 Fourth-Down Conversions 1-1 2-4 1-1 Touchdowns 1-1 1-1 1-1 Field goals 3-4 0-1 1-1 Sacks By: Number-Yards 644 3-26 1-1 Field Goals 1-1 2-2 2-15 2-2	Touchbacks	1	1
Average Per Return 0.0 3.0 Kickoff returns: Number-Yds-TD 2-30-0 2-32-0 Average Per Return 15.0 16.0 Interceptions: Number-Yds-TD 1-7-0 0-0-0 Fumble Returns: Number-Yds-TD 0-0-0 0 Fumble Returns: Number-Yds-TD 0-0-0 0 Miscellaneous Yards 0 0 0 Possession Time 33:43 24:02 1st Quarter 08:45 06:15 2nd Quarter 08:45 06:15 06:09 3:16 0 1 Youth-Down Conversions 3-16 3-	Fair Catch Yards	40	0
Kickoff returns: Number-Yds-TD 2-30-0 2-32-0 Average Per Return 15.0 16.0 Interceptions: Number-Yds-TD 0-0-0 0 Fumble Returns: Number-Yds-TD 0-0-0 0 Fumble Returns: Number-Yds-TD 0-0-0 0 Miscellaneous Yards 0 0 0 Possession Time 33:43 24:02 1st Quarter 08:61 06:09 3rd Quarter 08:61 06:09 0 <td>Punt returns: Number-Yards-TD</td> <td>0-0-0</td> <td>2-6-0</td>	Punt returns: Number-Yards-TD	0-0-0	2-6-0
Average Per Return 15.0 16.0 Interceptions: Number-Yds-TD 0-00 0-00 Fumble Returns: Number-Yds-TD 0-00 0 Miscellaneous Yards 0 0 0 Possession Time 33:43 24:02 24:02 1st Quarter 08:45 06:15 20:00 2nd Quarter 09:08 05:52 0 4th Quarter 09:08 05:52 0 4th Quarter 06:59 05:46 0 Fourth-Down Conversions 3-16 3-16 3-16 Fourth-Down Conversions 1-1 2-4 1-1 1-1 Touchdowns 1-4 1-1 1-1 1-1 1-1 Field goals 3-4 0-1 3-26 1-1 1-1 1-1 Sacks By: Number-Yards 6-44 3-26 1-1 2-2 2-1 2-1 2-1 2-1 2-2 2-1 2-2 2-1 2-2 2-1 2-2 2-1 2-2 2-1 2	Average Per Return	0.0	3.0
Interceptions: Number-Yds-TD 1-7-0 0-0-0 Fumble Returns: Number-Yds-TD 0-0-0 0 Miscellaneous Yards 0 0 0 Possession Time 33:43 24:02 1st 1 st Quarter 08:45 06:15 0 2nd Quarter 08:51 06:09 0 3rd Quarter 09:08 05:52 0 4th Quarter 06:59 05:46 0 Fourth-Down Conversions 3-16 3-16 3-16 Fourth-Down Conversions 1-1 2-4 0 1-1 Touchdowns 1-4 1-1 1-1 1-1 1-1 Fourdh-Down Conversions 3-46 0-1 1-1 <td>Kickoff returns: Number-Yds-TD</td> <td>2-30-0</td> <td>2-32-0</td>	Kickoff returns: Number-Yds-TD	2-30-0	2-32-0
Fumble Returns: Number-Yds-TD 0-0-0 0-0-0 Miscellaneous Yards 0 0 0 Possession Time 33:43 24:02 1st Quarter 08:45 06:15 2nd Quarter 08:51 06:09 3rd Quarter 09:08 05:52 4th Quarter 06:59 05:46 Third-Down Conversions 3-16 3-16 Fourth-Down Conversions 1-1 2-4 Red-Zone Scores-Chances 4-4 1-1 Touchdowns 1-4 1-1 Field goals 3-4 0-1 Sacks By: Number-Yards 6-44 3-26 PAT Kicks 1-1 2-2 2Pts Conversions 0-0 0-0 Field Goals 3-3 0-1	Average Per Return	15.0	16.0
Fumble Returns: Number-Yds-TD 0-0-0 0-0-0 Miscellaneous Yards 0 0 0 Possession Time 33:43 24:02 1st Quarter 08:45 06:15 2nd Quarter 08:51 06:09 3rd Quarter 09:08 05:52 4th Quarter 06:59 05:46 Third-Down Conversions 3-16 3-16 Fourth-Down Conversions 1-1 2-4 Red-Zone Scores-Chances 4-4 1-1 Touchdowns 1-4 1-1 Field goals 3-4 0-1 Sacks By: Number-Yards 6-44 3-26 PAT Kicks 1-1 2-2 2Pts Conversions 0-0 0-0 Field Goals 3-3 0-1	Interceptions: Number-Yds-TD	1-7-0	0-0-0
Possession Time 33:43 24:02 1st Quarter 08:45 06:15 2nd Quarter 08:51 06:09 3rd Quarter 09:08 05:52 4th Quarter 06:59 05:46 Third-Down Conversions 3-16 3-16 Fourth-Down Conversions 1-1 2-4 Red-Zone Scores-Chances 4-4 1-1 Touchdowns 1-4 1-1 Field goals 3-4 0-1 Sacks By: Number-Yards 6-44 3-26 PAT Kicks 1-1 2-2 2Pts Conversions 0-0 0-0 Field Goals 3-3 0-1	Fumble Returns: Number-Yds-TD	0-0-0	0-0-0
1st Quarter 08:45 06:15 2nd Quarter 08:51 06:09 3rd Quarter 09:08 05:52 4th Quarter 06:59 05:46 Third-Down Conversions 3-16 3-16 Fourth-Down Conversions 1-1 2-4 Red-Zone Scores-Chances 4-4 1-1 Touchdowns 1-4 1-1 Field goals 3-4 0-1 Sacks By: Number-Yards 6-44 3-26 PAT Kicks 1-1 2-2 2Pts Conversions 0-0 0-0 Field Goals 3-3 0-1	Miscellaneous Yards	0	0
2nd Quarter 08:51 06:09 3rd Quarter 09:08 05:52 4th Quarter 06:59 05:46 Third-Down Conversions 3-16 3-16 Fourth-Down Conversions 1-1 2-4 Red-Zone Scores-Chances 4-4 1-1 Touchdowns 1-4 1-1 Field goals 3-4 0-1 Sacks By: Number-Yards 6-44 3-26 PAT Kicks 1-1 2-2 2Pts Conversions 0-0 0-0 Field Goals 3-3 0-1	Possession Time	33:43	24:02
3rd Quarter 09:08 05:52 4th Quarter 06:59 05:46 Third-Down Conversions 3-16 3-16 Fourth-Down Conversions 1-1 2-4 Red-Zone Scores-Chances 4-4 1-1 Touchdowns 1-4 1-1 Field goals 3-4 0-1 Sacks By: Number-Yards 6-44 3-26 PAT Kicks 1-1 2-2 2Pts Conversions 0-0 0-0 Field Goals 3-3 0-1	1st Quarter	08:45	06:15
4th Quarter 06:59 05:46 Third-Down Conversions 3-16 3-16 Fourth-Down Conversions 1-1 2-4 Red-Zone Scores-Chances 4-4 1-1 Touchdowns 1-4 1-1 Field goals 3-4 0-1 Sacks By: Number-Yards 6-44 3-26 PAT Kicks 1-1 2-2 2Pts Conversions 0-0 0-0 Field Goals 3-3 0-1	2nd Quarter	08:51	06:09
Third-Down Conversions 3-16 3-16 Fourth-Down Conversions 1-1 2-4 Red-Zone Scores-Chances 4-4 1-1 Touchdowns 1-4 1-1 Field goals 3-4 0-1 Sacks By: Number-Yards 6-44 3-26 PAT Kicks 1-1 2-2 2Pts Conversions 0-0 0-0 Field Goals 3-3 0-1	3rd Quarter	09:08	05:52
Fourth-Down Conversions 1-1 2-4 Red-Zone Scores-Chances 4-4 1-1 Touchdowns 1-4 1-1 Field goals 3-4 0-1 Sacks By: Number-Yards 6-44 3-26 PAT Kicks 1-1 2-2 2Pts Conversions 0-0 0-0 Field Goals 3-3 0-1	4th Quarter	06:59	05:46
Fourth-Down Conversions 1-1 2-4 Red-Zone Scores-Chances 4-4 1-1 Touchdowns 1-4 1-1 Field goals 3-4 0-1 Sacks By: Number-Yards 6-44 3-26 PAT Kicks 1-1 2-2 2Pts Conversions 0-0 0-0 Field Goals 3-3 0-1	Third-Down Conversions		
Red-Zone Scores-Chances4-41-1Touchdowns1-41-1Field goals3-40-1Sacks By: Number-Yards6-443-26PAT Kicks1-12-22Pts Conversions0-00-0Field Goals3-30-1	Fourth-Down Conversions		
Touchdowns1-41-1Field goals3-40-1Sacks By: Number-Yards6-443-26PAT Kicks1-12-22Pts Conversions0-00-0Field Goals3-30-1	Red-Zone Scores-Chances		
Field goals 3-4 0-1 Sacks By: Number-Yards 6-44 3-26 PAT Kicks 1-1 2-2 2Pts Conversions 0-0 0-0 Field Goals 3-3 0-1	Touchdowns		
Sacks By: Number-Yards 6-44 3-26 PAT Kicks 1-1 2-2 2Pts Conversions 0-0 0-0 Field Goals 3-3 0-1			
PAT Kicks 1-1 2-2 2Pts Conversions 0-0 0-0 Field Goals 3-3 0-1			
2Pts Conversions 0-0 0-0 Field Goals 3-3 0-1			
Field Goals 3-3 0-1	2Pts Conversions		
	Points off Turnover	0	0





FULL GAME JAMES MADISON

#	Name		Solo	Ast	Total	Sacks-Yds	TFL-Yds	FF	FR-Yds	Int-Yds	BrUp	Blks	QBH
9	Jamree Kromah		4	2	6	1.5-12	2.5-13	0	0-0	0-0	0	0	0
10	Jalen Green		2	4	6	1.5-8	2.0-9	0	0-0	0-0	1	0	0
12	Josh Sarratt		4	1	5	0.0-0	0.0-0	0	0-0	0-0	1	0	0
11	Aiden Fisher		4	1	5	0.0-0	0.0-0	0	0-0	0-0	1	0	1
1	Que Reid		4	1	5	0.0-0	0.0-0	0	0-0	0-0	2	0	0
59	Tyrique Tucker		2	2	4	0.0-0	0.5-0	0	0-0	0-0	0	0	0
3	Mikail Kamara		3	0	3	2.0-16	3.0-22	2	0-0	0-0	0	0	0
99	James Carpenter		3	0	3	1.0-8	2.0-9	0	0-0	0-0	0	0	0
49	Francis Meehan		2	1	3	0.0-0	0.0-0	0	0-0	0-0	0	0	0
19	D'Angelo Ponds		1	2	3	0.0-0	0.0-0	0	0-0	0-0	1	0	0
24	Trent Hendrick		0	3	3	0.0-0	0.0-0	0	0-0	0-0	0	0	0
2	Chauncey Logan		0	2	2	0.0-0	0.0-0	0	0-0	0-0	0	0	0
26	Devyn Coles		1	0	1	0.0-0	0.0-0	0	0-0	1-7	2	0	0
27	Jacob Thomas		1	0	1	0.0-0	0.0-0	0	0-0	0-0	0	0	0
34	Chris Chukwuneke		1	0	1	0.0-0	0.0-0	0	0-0	0-0	1	0	0
28	Kye Holmes		0	1	1	0.0-0	0.0-0	0	0-0	0-0	0	0	0
9	Omarion Dollison		0	1	1	0.0-0	0.0-0	0	0-0	0-0	0	0	0
7	Jarius Reimonenq		0	1	1	0.0-0	0.0-0	0	0-0	0-0	0	0	0
		Totals	32	22	54	6.0-44	10.0-53	2	0-0	1-7	9	0	1
TD	N												

TROY

#	Name		Solo	Ast	Total	Sacks-Yds	TFL-Yds	FF	FR-Yds	Int-Yds	BrUp	Blks	QBH
10	Jayden McDonald		6	2	8	0.0-0	2.0-4	0	0-0	0-0	0	0	0
8	Irshaad Davis		5	1	6	0.0-0	0.0-0	0	0-0	0-0	0	0	0
9	Richard Jibunor		5	1	6	1.0-7	2.0-9	0	0-0	0-0	0	0	0
12	Terry Thomas		5	1	6	0.0-0	0.0-0	0	0-0	0-0	0	0	0
11	O'shai Fletcher		4	2	6	0.0-0	0.5-1	0	0-0	0-0	0	0	0
1	Dell Pettus		2	3	5	0.0-0	0.0-0	0	0-0	0-0	1	0	0
6	Javon Solomon		3	1	4	1.0-13	1.0-13	0	0-0	0-0	0	0	0
14	Caleb Ransaw		1	2	3	0.0-0	0.5-0	0	0-0	0-0	0	0	0
2	Reddy Steward		1	2	3	0.0-0	0.0-0	0	0-0	0-0	1	0	0
44	Jordan Stringer		2	0	2	0.0-0	0.0-0	0	0-0	0-0	0	0	0
4	Buddha Jones		1	1	2	0.0-0	1.0-2	0	0-0	0-0	0	0	1
95	Luis Medina		1	1	2	0.0-0	0.0-0	0	0-0	0-0	0	0	0
32	Phillip Lee		1	1	2	0.0-0	0.5-1	0	0-0	0-0	0	0	0
15	Zach Edwards		1	1	2	0.0-0	0.0-0	0	0-0	0-0	0	0	0
31	Raymond Cutts		1	1	2	1.0-6	1.0-6	0	0-0	0-0	0	0	0
3	Keyshawn Swanson		0	2	2	0.0-0	0.5-1	0	0-0	0-0	0	0	0
14	Ethan Conner		1	0	1	0.0-0	0.0-0	0	0-0	0-0	0	0	0
97	AJ Pierce		1	0	1	0.0-0	0.0-0	0	0-0	0-0	0	0	1
42	Blake Matthews		1	0	1	0.0-0	0.0-0	0	0-0	0-0	0	0	0
5	Don Callis		1	0	1	0.0-0	0.0-0	0	0-0	0-0	0	0	0
23	Landon Parker		1	0	1	0.0-0	0.0-0	0	0-0	0-0	0	0	0
		Totals	44	22	66	3.0-26	9.0-37	0	0-0	0-0	2	0	2





JAMES MADISON

JAMES	MADIS	ON	TROY		
Pos	##	OFFENSE	Pos	##	OFFENSE
WR	0	Sproles, Phoenix	WR	1	Barber, Jabre
WR	1	Brown, Reggie	WR	11	Stoudemire, Deshon
WR	19	Hudson, Taji	QB	18	Watson, Gunnar
QB	2	McCloud, Jordan	RB	28	Vidal, Kimani
TE	44	Horton, Zach	WR	6	Lewis, Chris
OL	52	Wyatt, Tyshawn	OL	63	Burt, Carson
OL	56	Kidwell, Nick	OL	66	Russ, Eli
OL	58	Morris, Tanner	OL	67	Betts, Grant
RB	6	Black, Kaelon	OL	74	King, Daniel
OL	66	Potts, Cole	OL	77	Graham, Derrick
OL	74	Stephens, Tyler	TE	89	Ollendieck, Clayton
Pos	##	DEFENSE	Pos	##	DEFENSE
LB	11	Fisher, Aiden	S	1	Pettus, Dell
S	12	Sarratt, Josh	LB	10	McDonald, Jayden
CB	2	Logan, Chauncey	CB	11	Fletcher, O'shai
LB	24	Hendrick, Trent	LB	12	Thomas, Terry
CB	26	Coles, Devyn	CB	14	Ransaw, Caleb
DL	3	Kamara, Mikail	CB	2	Steward, Reddy
S	34	Chukwuneke, Chris	DL	4	Jones, Buddha
S	49	Meehan, Francis	DE	6	Solomon, Javon
DL	59	Tucker, Tyrique	S	8	Davis, Irshaad
DL	9	Kromah, Jamree	DE	9	Jibunor, Richard
DL	99	Carpenter, James	DT	95	Medina, Luis

James Madison

1-Reid, Que, 10-Green, Jalen, 13-Sarratt, Elijah, 14-Barnett III, Alonza, 15-Wright, Kyi, 19-Ponds, D'Angelo, 23-Malignaggi, Sammy, 23-Austin, Brent, 25-Knight, Wayne, 27-Thomas, Jacob, 28-Holmes, Kye, 32-Barksdale, DJ, 40-Wise, Camden, 47-Schickel, Kaden, 48-Hanson, Ryan, 5-Palmer, Latrele, 50-Miller, Carter, 52-Naotala, Seth, 55-Altman, Ronald, 6-Ayamel, Julio, 7-Reimoneng, Jarius, 7-Lawton, Ty Son, 72-Toner, Josh, 8-Moss, Maxwell, 9-Dollison, Omarion, 96-Madden, Connor

Troy

13-Thompson, TJ, 14-Conner, Ethan, 15-Lovett, Jordan, 15-Edwards, Zach, 16-Jackson, Dasheen, 16-Higgins, Peyton, 19-Starling, Darrell, 2-Lewis, Deyunkrea, 20-Martin, Asa, 20-Campbell, Keyshawn, 21-Williams, Jarris, 23-Rodgers, Chris, 23-Parker, Landon, 24-Taylor, Damien, 25-Powe, Justin, 27-Butler, John, 28-Roberson, Tim, 29-Tchienchou, Jack, 3-Swanson, Keyshawn, 31-Cutts, Raymond, 32-Lee, Phillip, 4-Rogers, Marcus, 40-Renfroe, Scott Taylor, 42-Matthews, Blake, 44-Stringer, Jordan, 45-Hodge, Luke, 46-Long, Zach, 48-Cole, Robert, 5-Callis, Don, 53-Skinner, Quentin, 69-Smith, Colby, 7-Ross, Devonte, 75-Williams, Kobe, 79-Austin, Blake, 84-Chappelle, Caleb, 87-Walls, Colton, 9-Crowder, Goose, 92-Peterson, Julian, 97-Pierce, AJ, 98-Jackson, T.J.





JAMES MADISON

			Drive	e Started			Drive En	ded	Cons	umed
Team	Qtr	Spot	Time	O	otained	Spot	Time	How lost	PI - Yds	TOP
JMU	1st	TROY42	13:45	Inte	erception	TROY35	09:56	Punt	7 - 7	03:49
JMU		JMU19	08:50		Punt	JMU28	06:55	Punt	3 - 9	01:55
JMU		JMU49	03:01	[Downs	TROY10	00:00	*FIELD GOAL	5 - 41	03:01
JMU	2nd	TROY32	15:00		Punt	TROY18	14:06	*FIELD GOAL	5 - 14	00:54
JMU		JMU25	11:10	ŀ	Kickoff	TROY40	08:02	Punt	6 - 35	03:08
JMU		JMU48	06:28		Punt	TROY00	02:24	*TOUCHDOWN	9 - 52	04:04
JMU		JMU01	00:45		Punt	JMU03	00:00	End of half	3 - 2	00:45
JMU	3rd	JMU15	14:46	ŀ	Kickoff	TROY14	09:32	*FIELD GOAL	11 - 71	05:14
JMU		JMU22	07:33		Punt	JMU28	05:51	Punt	3 - 6	01:42
JMU		JMU11	03:50		Punt	JMU29	01:52	Punt	4 - 18	01:58
JMU	4th	JMU17	13:41	ŀ	Cickoff	JMU16	12:13	Punt	31	01:28
JMU		JMU06	10:07		Punt	JMU10	07:50	Punt	3 - 4	02:17
JMU		JMU31	05:35	Field	GoalMissed	TROY45	03:03	Punt	5 - 24	02:32
JMU		JMU43	00:34	[Downs	JMU41	00:00	End of half	12	00:34
James M	adison			Q1	Q2	Q3	Q4	H1	H2	Total
Time of p	ossession			08:45	08:51	09:08	06:59	17:36	16:07	33:43
3rd down	conversior	าร		0-4	2-5	1-4	0-3	2-9	1-7	3-16
Average f	ield positio	on		JMU42	JMU36	JMU16	JMU24	JMU38	JMU21	JMU30
4th down	conversior	าร		1-1	0-0	0-0	0-0	1-1	0-0	1-1

TROY

			Drive Started			Drive Ende	ed	Cons	umed
Team	Qtr	Spot	Time	Obtained	Spot	Time	How lost	PI - Yds	TOP
TROY	1st	TROY25	15:00	Kickoff	TROY44	13:45	Interception	4 - 19	01:15
TROY		TROY06	09:56	Punt	TROY41	08:50	Punt	4 - 35	01:06
TROY		TROY32	06:55	Punt	JMU49	03:01	Downs	8 - 19	03:54
TROY	2nd	TROY12	15:00	Kickoff	TROY06	15:00	Punt	26	00:00
TROY		TROY25	14:06	Kickoff	JMU00	11:10	*TOUCHDOWN	7 - 75	02:56
TROY		TROY05	08:02	Punt	TROY13	06:28	Punt	3 - 8	01:34
TROY		TROY25	02:24	Kickoff	TROY43	00:45	Punt	4 - 18	01:39
TROY	3rd	TROY21	09:32	Kickoff	TROY29	07:33	Punt	4 - 8	01:59
TROY		TROY27	05:51	Punt	TROY29	03:50	Punt	3 - 2	02:01
TROY		TROY37	01:52	Punt	JMU00	13:49	*TOUCHDOWN	8 - 63	03:03
TROY	4th	TROY34	12:13	Punt	JMU44	10:07	Punt	4 - 22	02:06
TROY					JMU31	05:35	Missed FG	5 - 16	00:00
TROY		TROY10	03:03	Punt	JMU43	00:34	Downs	10 - 47	02:29
Troy			Q1	Q2	Q3	Q4	H1	H2	Total
Time of pos	ssession		06:15	06:09	05:52	05:46	12:24	11:38	24:02
3rd down c	onversions		1-4	1-4	1-4	0-4	2-8	1-8	3-16
Average fie	eld position		TROY21	TROY17	TROY28	TROY22	TROY19	TROY26	TROY22
4th down c	onversions		0-1	0-0	1-1	1-2	0-1	2-3	2-4





			Drive S	tarted		Drive E	nded	Consu	med
Team	Qtr	Spot	Time	Obtained	Spot	Time	How lost	PI - Yds	TOP
TROY	1st	TROY25	15:00	Kickoff	TROY44	13:45	Interception	4 - 19	01:15
JMU		TROY42	13:45	Interception	TROY35	09:56	Punt	7 - 7	03:49
TROY		TROY06	09:56	Punt	TROY41	08:50	Punt	4 - 35	01:06
JMU		JMU19	08:50	Punt	JMU28	06:55	Punt	3 - 9	01:55
TROY		TROY32	06:55	Punt	JMU49	03:01	Downs	8 - 19	03:54
JMU		JMU49	03:01	Downs	TROY10	00:00	*FIELD GOAL	5 - 41	03:01
TROY	2nd	TROY12	15:00	Kickoff	TROY06	15:00	Punt	26	00:00
JMU		TROY32	15:00	Punt	TROY18	14:06	*FIELD GOAL	5 - 14	00:54
TROY		TROY25	14:06	Kickoff	JMU00	11:10	*TOUCHDOWN	7 - 75	02:56
JMU		JMU25	11:10	Kickoff	TROY40	08:02	Punt	6 - 35	03:08
TROY		TROY05	08:02	Punt	TROY13	06:28	Punt	3 - 8	01:34
JMU		JMU48	06:28	Punt	TROY00	02:24	*TOUCHDOWN	9 - 52	04:04
TROY		TROY25	02:24	Kickoff	TROY43	00:45	Punt	4 - 18	01:39
JMU		JMU01	00:45	Punt	JMU03	00:00	End of half	3 - 2	00:45
JMU	3rd	JMU15	14:46	Kickoff	TROY14	09:32	*FIELD GOAL	11 - 71	05:14
TROY		TROY21	09:32	Kickoff	TROY29	07:33	Punt	4 - 8	01:59
JMU		JMU22	07:33	Punt	JMU28	05:51	Punt	3 - 6	01:42
TROY		TROY27	05:51	Punt	TROY29	03:50	Punt	3 - 2	02:01
JMU		JMU11	03:50	Punt	JMU29	01:52	Punt	4 - 18	01:58
TROY		TROY37	01:52	Punt	JMU00	13:49	*TOUCHDOWN	8 - 63	03:03
JMU	4th	JMU17	13:41	Kickoff	JMU16	12:13	Punt	31	01:28
TROY		TROY34	12:13	Punt	JMU44	10:07	Punt	4 - 22	02:06
JMU		JMU06	10:07	Punt	JMU10	07:50	Punt	3 - 4	02:17
TROY					JMU31	05:35	Missed FG	5 - 16	00:00
JMU		JMU31	05:35	FieldGoalMissed	TROY45	03:03	Punt	5 - 24	02:32
TROY		TROY10	03:03	Punt	JMU43	00:34	Downs	10 - 47	02:29
JMU		JMU43	00:34	Downs	JMU41	00:00	End of half	12	00:34





R1

1st Quarter

James Madison wins toss and defers; TRO will receive; JMU will defend South end-zone. #96 C.Madden kickoff 65 yards to the TROY00 fair catch by #7 D.Ross at TROY00. **Troy drive starts at 15:00** 1-10 TROY25. No Huddle-Shotgun #18 G Watson pass complete short left to #1 L Barber for 12 yards to

1-10 TROY25 No Huddle-Shotgun #18 G.Watson pass complete short left to #1 J.Barber for 12 yards to the TROY37 (#12 J.Sarratt), P1 1ST DOWN.

4 plays, 19 yards, 01:15

- 1-10 TROY37 No Huddle-Shotgun #18 G.Watson pass complete short left to #11 D.Stoudemire for 6 yards to the TROY43 (#11 A.Fisher).
- 2-4 TROY43 No Huddle-Shotgun #28 K.Vidal rush left for 1 yard gain to the TROY44 (#12 J.Sarratt).
- 3-3 TROY44 No Huddle-Shotgun #18 G.Watson pass intercepted by #26 D.Coles at TROY49 #26 D.Coles return 7 yards to the TROY42 (#14 E.Conner).

James Madison drive starts at 13:45

- 1-10 TROY42 No Huddle-Shotgun #2 J.McCloud pass complete short left to #19 T.Hudson for 5 yards to the TROY37 (#14 C.Ransaw).
- 2-5 TROY37 No Huddle-Shotgun #6 K.Black rush left for 1 yard gain to the TROY36 (#4 B.Jones; #95 L.Medina).
- 3-4 TROY36 No Huddle-Shotgun #6 K.Black rush right for 3 yards gain to the TROY33 (#95 L.Medina).
- 4-1 TROY33 No Huddle-Shotgun #6 K.Black rush middle for 1 yard gain to the TROY32 (#6 J.Solomon; #8 I.Davis), 1ST DOWN.
- 1-10 TROY32 No Huddle-Shotgun #7 T.Lawton rush middle for 5 yards gain to the TROY27 (#10 J.McDonald).
 2-5 TROY27 No Huddle-Shotgun James Madison rush middle for 19 yards loss to the TROY46 fumbled by James Madison at TROY46 recovered by JMU #2 J.McCloud at TROY46, End Of Play.
- 3-24 TROY46 No Huddle-Shotgun #7 T.Lawton rush left for 11 yards gain to the TROY35 (#32 P.Lee).

4-13 TROY35 #48 R.Hanson punt 29 yards to the TROY06. 7 plays, 7 yards, 03:49

Troy drive starts at 09:56

- 1-10 TROY06 No Huddle-Shotgun #18 G.Watson pass complete deep left to #6 C.Lewis for 30 yards to the TROY36 (#26 D.Coles), out P2 of bounds, 1ST DOWN, PENALTY JMU Pass Interference declined.
- 1-10 TROY36 No Huddle-Shotgun #28 K.Vidal rush right for 5 yards gain to the TROY41 (#10 J.Green; #12 J.Sarratt).
- 2-5 TROY41 No Huddle-Shotgun #18 G.Watson pass incomplete deep left to #1 J.Barber.
- 3-5 TROY41 No Huddle-Shotgun #18 G.Watson pass incomplete deep left to #89 C.Ollendieck broken up by #34 C.Chukwuneke.
- 4-5 TROY41 #48 R.Cole punt 40 yards to the JMU19 fair catch by #12 J.Sarratt at JMU19.
 - 4 plays, 35 yards, 01:06

James Madison drive starts at 08:50

- 1-10 JMU19 PENALTY TROY Disconcerting Signals (#10 J.McDonald) 5 yards from JMU19 to JMU24. NO PLAY.
- 1-5 JMU24 No Huddle-Shotgun #6 K.Black rush middle for 3 yards gain to the JMU27 (#9 R.Jibunor).
- 2-2 JMU27 No Huddle-Shotgun #2 J.McCloud pass complete short left to #13 E.Sarratt for 1 yard loss to the JMU26 (#3 K.Swanson; #14 C.Ransaw).
- 3-3 JMU26 No Huddle-Shotgun #2 J.McCloud pass complete short right to #6 K.Black for 2 yards to the JMU28 (#10 J.McDonald).
- 4-1 JMU28 #48 R.Hanson punt 40 yards to the TROY32 fair catch by #1 J.Barber at TROY32.
 - 3 plays, 9 yards, 01:55

Troy drive starts at 06:55

- 1-10 TROY32 No Huddle-Shotgun #18 G.Watson pass complete short right to #1 J.Barber for 17 yards to the TROY49 (#1 Q.Reid), 1ST P3 DOWN.
- 1-10 TROY49 No Huddle-Shotgun #21 J.Williams rush middle for 1 yard loss to the TROY48 (#10 J.Green; #59 T.Tucker).
- 2-11 TROY48 No Huddle-Shotgun #18 G.Watson pass complete short middle to #11 D.Stoudemire for 4 yards to the JMU48 (#11 A.Fisher).
- 3-7 JMU48 No Huddle-Shotgun #18 G.Watson pass complete short middle to #11 D.Stoudemire for 9 yards to the JMU39 (#11 P4 A.Fisher), 1ST DOWN.
- 1-10 JMU39 No Huddle-Shotgun #18 G.Watson sacked for loss of 6 yards to the JMU45 (#3 M.Kamara), fumble by #18 G.Watson recovered by TROY #14 E.Conner at JMU45, End Of Play.
- 2-16 JMU45 No Huddle-Shotgun #18 G.Watson pass incomplete deep left to #16 P.Higgins.
- 3-16 JMU45 No Huddle-Shotgun #18 G.Watson pass complete short middle to #20 A.Martin for 6 yards to the JMU39 (#2 C.Logan; #24 T.Hendrick).
- 4-10 JMU39 No Huddle-Shotgun #18 G.Watson sacked for loss of 10 yards to the JMU49 (#3 M.Kamara), fumble by #18 G.Watson recovered by TROY #79 B.Austin at JMU49, End Of Play. 8 plays, 19 yards, 03:54

James Madison drive starts at 03:01

1-10 JMU49 No Huddle-Shotgun #2 J.McCloud pass complete deep left to #1 R.Brown for 36 yards to the TROY15, out of bounds at P2 TROY15, 1ST DOWN.

- 1-10 TROY15 No Huddle-Shotgun #2 J.McCloud pass incomplete short right to #1 R.Brown QB hurried by #97 A.Pierce.
- 2-10 TROY15 No Huddle-Shotgun #2 J.McCloud rush left for 5 yards gain to the TROY10 (#8 I.Davis).
- 3-5 TROY10 No Huddle-Shotgun #2 J.McCloud pass incomplete short right to #44 Z.Horton.
- 4-5 TROY10 #40 C.Wise field goal attempt from 28 yards GOOD (H: #48 R.Hanson, LS: #47 K.Schickel), clock 00:00.

James Madison 3, Troy 0. 5 plays, 41 yards, 03:01

		Time		1st D	owns		Conve	rsions			
Summary	Score	Poss	R	Р	Х	Т	3rd	4td	Rushing	Passing	Penalties
James Madison	3	08:45	1	1	0	2	0-4	1-1	8-10	4-6-0-42	0-0
Troy	0	06:15	0	4	0	4	1-4	0-1	511	7-11-1-84	1-5





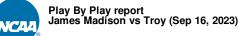
FIRST QUARTER									JMU				TROY	,	
Score									3				0		
FIRST DOWNS									2				4		
RUSHES-YARDS (N	IET)								8-10				511		
PASSING YDS (NE	T)								42				84		
Passes Cmp-Att-Int									4-6-0				7-11-1		
TOTAL OFFENSE F	PLAYS-Y	ARDS							14-52				16-73		
Fumble Returns-Yar	ds								0-0				0-0		
Punt Returns-Yards									0-0				0-0		
Kickoff Returns-Yard	ds								0-0				0-0		
Interception Returns	-Yards								1-7				0-0		
Punts (Number-Avg)									2-34.5				1-40.0)	
Fumbles-Lost									1-0				2-0		
Penalties-Yards									0-0				1-5		
Possession Time									08:45				06:15		
Third-Down Convers	ions								0 of 4				1 of 4		
Fourth-Down Conver	sions								1 of 1				0 of 1		
Red-Zone Scores-Ch	nances								1-1				0-0		
	JA	MES M	ADISO	Ν						TRC	Y				
Rushing	No.	Gain	Loss	Net	TD	Lg	Avg	Rushing	No.	Gain	Loss	Net	TD	Lg	Avg
Ty Son Lawton	2	16	0	16	0	11	8.0	Kimani Vidal	2	6	0	6	0	5	3.0
Kaelon Black	4	8	0	8	0	3	2.0	Blake Austin	0	0	0	0	0	0	0.0

Kaelon Black4Jordan McCloud1	8	0	8		
			0	0 3	2.0
	5	0	5	0 5	5.0
TEAM 1	0	19	-19	0 0	-19.0
Passing C-	A-I	Yds Ti	DI	ong	Sack
Jordan McCloud 4-6	6-0	42 0		36	0
Receiving TAI	R No.	Yards	YAC	TD	Long
Reggie Brown 2	1	36	7	0	36
Taji Hudson 1	1	5	-1	0	5
Kaelon Black 1	1	2	1	0	2
Elijah Sarratt 1	1	-1	1	0	0
Punting No.	Yds	a Avg	Long	In20) ТВ
Ryan Hanson 2	69	34.5	40	1	0
Punt Returns No	о.	Yards	T)	Long
	-	Yards	TC)	Long
Kick Returns N	0.			-	•
	o. A-A	Total	Sa	icks	TFL
Tackles U		Total 3		icks	TFL 0.0
TacklesUAiden Fisher3	A-A		(
TacklesUAiden Fisher3Josh Sarratt3	A-A 3-0	3	().0	0.0
TacklesUAiden Fisher3Josh Sarratt3Jalen Green0	A-A 3-0 2-1	3	().0).0	0.0

		TR	ΟΥ				
Rushing	No.	Gain	Loss	Net	TD	Lg	Avg
Kimani Vidal	2	6	0	6	0	5	3.0
Blake Austin	0	0	0	0	0	0	0.0
Ethan Conner	0	0	0	0	0	0	0.0
Jarris Williams	1	0	1	-1	0	0	-1.0
Passing	C-A-	·I	Yds	TD	Lon	g	Sack
Gunnar Watson	7-11-	·1	84	0	30		2
Receiving	TAR	No.	Yards	s ya	C	TD	Long
Deshon Stoudemire	3	3	19	8	;	0	9
Jabre Barber	3	2	29	-1	l	0	17
Chris Lewis	1	1	30	C)	0	30
Asa Martin	1	1	6	6	;	0	6
Punting	No.	Yds	Avg	Lon	g	In20	тв
Robert Cole	1	40	40.0	40)	1	0
Punt Returns	No.		Yards	-	ГD	L	ong
Kick Returns	No.		Yards	-	ΓD	L	ong
Tackles	UA-	Α	Total	ę	Sacks		TFL
Caleb Ransaw	1-1		2		0.0		0.5
Irshaad Davis	1-1		2		0.0		0.0
Jayden McDonald	2-0)	2		0.0		0.0
Luis Medina	1-1		2		0.0		0.0
							V-H
							3-0

1st 00:00 JMU - #40 C.Wise 28 yd FG, 5-41, 03:01





		2nd Quarter	
_		#96 C.Madden kickoff 65 yards to the TROY00 #7 D.Ross return 12 yards to the TROY12 (#49 F.Meehan).	
		ts at 15:00	
		No Huddle-Shotgun #18 G.Watson pass incomplete short right to #7 D.Ross.	
2-10	TROVI2	No Huddle-Shotgun #28 K.Vidal rush left for 1 yard loss to the TROY11 (#99 J.Carpenter). No Huddle-Shotgun #18 G.Watson pass complete short left to #7 D.Ross for 13 yards to the TROY24 (#1 Q.Reid)	
5-11	morn	PENALTY TROY Illegal Forward Pass (#18 G.Watson) 5 yards from TROY11 to TROY06. NO PLAY.	
4-16	TROY06	#48 R.Cole punt 26 yards to the TROY32, out of bounds at TROY32.	
		2 plays, -6 yards, 00:00	
		n drive starts at 15:00	
1-10	TROY32	No Huddle-Shotgun #2 J.McCloud pass complete short middle to #5 L.Palmer for 13 yards to the TROY19 (#2 R.Steward),	P3
1-10		1ST DOWN. No Huddle-Shotgun #5 L.Palmer rush middle for 1 yard gain to the TROY18 (#6 J.Solomon).	
2-9		No Huddle-Shotgun #2 J.McCloud pass incomplete short right to #8 M.Moss.	
	TROY18	No Huddle-Shotgun #2 J.McCloud pass incomplete short left to #13 E.Sarratt broken up by #2 R.Steward.	
4-9	TROY18	#40 C.Wise field goal attempt from 36 yards GOOD (H: #48 R.Hanson, LS: #47 K.Schickel), clock 14:06.	
		James Madison 6, Troy 0.	
		5 plays, 14 yards, 00:54	
Trov	driva atar	#96 C.Madden kickoff 55 yards to the TROY10 fair catch by #20 A.Martin at TROY10.	
		ts at 14:06 (14:06) No Huddle-Shotgun #18 G.Watson pass complete short left to #1 J.Barber for 15 yards to the TROY40 (#10	P5
1-10	1110123	J.Green), 1ST DOWN.	15
1-10	TROY40	No Huddle-Shotgun #18 G.Watson pass complete deep left to #7 D.Ross for 29 yards to the JMU31 (#12 J.Sarratt), 1ST	P6
		DOWN.	
1-10	JMU31	No Huddle-Shotgun #18 G.Watson pass complete short right to #7 D.Ross for 5 yards to the JMU26, out of bounds at JMU26.	
2-5	JMU26	No Huddle-Shotgun #18 G.Watson pass incomplete short right to #6 C.Lewis.	
3-5	JMU26	No Huddle-Shotgun #18 G.Watson pass incomplete deep right to #6 C.Lewis PENALTY JMU Pass Interference (#2	X7
		C.Logan) 10 yards from JMU26 to JMU16, 1ST DOWN. NO PLAY.	
	JMU16	No Huddle-Shotgun #28 K.Vidal rush left for 2 yards gain to the JMU14 (#59 T.Tucker).	
2-8	JMU14 JMU14	No Huddle-Shotgun #18 G.Watson pass incomplete short left to #1 J.Barber.	00
3-8	JIVIU14	No Huddle-Shotgun #18 G.Watson pass complete short left to #7 D.Ross for 14 yards to the JMU00 TOUCHDOWN, clock 11:10, 1ST DOWN.	P8
	JMU03	#40 S.Renfroe kick attempt good (H: #48 R.Cole, LS: #53 Q.Skinner).	
		James Madison 6, Troy 7.	
		7 plays, 75 yards, 02:56	
1	. Madiaa	#46 Z.Long kickoff 65 yards to the JMU00, Touchback.	
	JMU25	n drive starts at 11:10 No Huddle-Shotgun #2 J.McCloud pass complete short left to #6 K.Black for 34 yards to the TROY41 (#8 I.Davis), 1ST	P4
1-10	JIVI025	DOWN.	Г4
1-10	TROY41	No Huddle-Shotgun #7 T.Lawton rush middle for 4 yards gain to the TROY37 (#8 I.Davis).	
		No Huddle-Shotgun #2 J.McCloud pass complete short left to #13 E.Sarratt for 8 yards to the TROY29 (#1 D.Pettus; #2	P5
	TROVOS	R.Steward), 1ST DOWN.	
		No Huddle-Shotgun #7 T.Lawton rush middle for 2 yards loss to the TROY31 (#10 J.McDonald).	
	INUISI		
00		No Huddle-Shotgun #2 J.McCloud pass complete short right to #6 K.Black for 4 yards to the TROY27 (#44 J.Stringer).	
		No Huddle-Shotgun #2 J.McCloud pass complete short right to #6 K.Black for 4 yards to the TROY27 (#44 J.Stringer). No Huddle-Shotgun #2 J.McCloud sacked for loss of 13 yards to the TROY40 (#6 J.Solomon).	
4-21	TROY27	No Huddle-Shotgun #2 J.McCloud pass complete short right to #6 K.Black for 4 yards to the TROY27 (#44 J.Stringer). No Huddle-Shotgun #2 J.McCloud sacked for loss of 13 yards to the TROY40 (#6 J.Solomon). (08:09) Timeout by TRO. #48 R.Hanson punt 35 yards to the TROY05.	
	TROY27 TROY40	No Huddle-Shotgun #2 J.McCloud pass complete short right to #6 K.Black for 4 yards to the TROY27 (#44 J.Stringer). No Huddle-Shotgun #2 J.McCloud sacked for loss of 13 yards to the TROY40 (#6 J.Solomon). (08:09) Timeout by TRO. #48 R.Hanson punt 35 yards to the TROY05. 6 plays, 35 yards, 03:08	
Troy	TROY27 TROY40 drive star	No Huddle-Shotgun #2 J.McCloud pass complete short right to #6 K.Black for 4 yards to the TROY27 (#44 J.Stringer). No Huddle-Shotgun #2 J.McCloud sacked for loss of 13 yards to the TROY40 (#6 J.Solomon). (08:09) Timeout by TRO. #48 R.Hanson punt 35 yards to the TROY05. <i>6 plays, 35 yards, 03:08</i> ts at 08:02	
Troy 1-10	TROY27 TROY40 drive star TROY05	No Huddle-Shotgun #2 J.McCloud pass complete short right to #6 K.Black for 4 yards to the TROY27 (#44 J.Stringer). No Huddle-Shotgun #2 J.McCloud sacked for loss of 13 yards to the TROY40 (#6 J.Solomon). (08:09) Timeout by TRO. #48 R.Hanson punt 35 yards to the TROY05. <i>6 plays, 35 yards, 03:08</i> ts at 08:02 No Huddle-Shotgun #18 G.Watson pass incomplete short left to #1 J.Barber.	
Troy 1-10 2-10	TROY27 TROY40 drive star TROY05 TROY05	No Huddle-Shotgun #2 J.McCloud pass complete short right to #6 K.Black for 4 yards to the TROY27 (#44 J.Stringer). No Huddle-Shotgun #2 J.McCloud sacked for loss of 13 yards to the TROY40 (#6 J.Solomon). (08:09) Timeout by TRO. #48 R.Hanson punt 35 yards to the TROY05. <i>6 plays, 35 yards, 03:08</i> ts at 08:02 No Huddle-Shotgun #18 G.Watson pass incomplete short left to #1 J.Barber. No Huddle-Shotgun #28 K.Vidal rush right for 4 yards gain to the TROY09 (#1 Q.Reid).	
Troy 1-10 2-10 3-6	TROY27 TROY40 drive star TROY05 TROY05 TROY05 TROY09	No Huddle-Shotgun #2 J.McCloud pass complete short right to #6 K.Black for 4 yards to the TROY27 (#44 J.Stringer). No Huddle-Shotgun #2 J.McCloud sacked for loss of 13 yards to the TROY40 (#6 J.Solomon). (08:09) Timeout by TRO. #48 R.Hanson punt 35 yards to the TROY05. <i>6 plays, 35 yards, 03:08</i> ts at 08:02 No Huddle-Shotgun #18 G.Watson pass incomplete short left to #1 J.Barber. No Huddle-Shotgun #28 K.Vidal rush right for 4 yards gain to the TROY09 (#1 Q.Reid). No Huddle-Shotgun #18 G.Watson pass complete short middle to #7 D.Ross for 4 yards to the TROY13 (#1 Q.Reid).	
Troy 1-10 2-10 3-6	TROY27 TROY40 drive star TROY05 TROY05 TROY05 TROY09	No Huddle-Shotgun #2 J.McCloud pass complete short right to #6 K.Black for 4 yards to the TROY27 (#44 J.Stringer). No Huddle-Shotgun #2 J.McCloud sacked for loss of 13 yards to the TROY40 (#6 J.Solomon). (08:09) Timeout by TRO. #48 R.Hanson punt 35 yards to the TROY05. <i>6 plays, 35 yards, 03:08</i> ts at 08:02 No Huddle-Shotgun #18 G.Watson pass incomplete short left to #1 J.Barber. No Huddle-Shotgun #28 K.Vidal rush right for 4 yards gain to the TROY09 (#1 Q.Reid).	
Troy 1-10 2-10 3-6 4-2 Jame	TROY27 TROY40 drive star TROY05 TROY05 TROY09 TROY13 es Madiso	No Huddle-Shotgun #2 J.McCloud pass complete short right to #6 K.Black for 4 yards to the TROY27 (#44 J.Stringer). No Huddle-Shotgun #2 J.McCloud sacked for loss of 13 yards to the TROY40 (#6 J.Solomon). (08:09) Timeout by TRO. #48 R.Hanson punt 35 yards to the TROY05. 6 plays, 35 yards, 03:08 ts at 08:02 No Huddle-Shotgun #18 G.Watson pass incomplete short left to #1 J.Barber. No Huddle-Shotgun #28 K.Vidal rush right for 4 yards gain to the TROY09 (#1 Q.Reid). No Huddle-Shotgun #18 G.Watson pass complete short middle to #7 D.Ross for 4 yards to the TROY13 (#1 Q.Reid). #48 R.Cole punt 39 yards to the JMU48, out of bounds at JMU48. <i>3 plays, 8 yards, 01:34</i>	
Troy 1-10 2-10 3-6 4-2 Jame 1-10	TROY27 TROY40 drive stan TROY05 TROY05 TROY09 TROY13 es Madiso JMU48	No Huddle-Shotgun #2 J.McCloud pass complete short right to #6 K.Black for 4 yards to the TROY27 (#44 J.Stringer). No Huddle-Shotgun #2 J.McCloud sacked for loss of 13 yards to the TROY40 (#6 J.Solomon). (08:09) Timeout by TRO. #48 R.Hanson punt 35 yards to the TROY05. 6 plays, 35 yards, 03:08 ts at 08:02 No Huddle-Shotgun #18 G.Watson pass incomplete short left to #1 J.Barber. No Huddle-Shotgun #28 K.Vidal rush right for 4 yards gain to the TROY09 (#1 Q.Reid). No Huddle-Shotgun #18 G.Watson pass complete short middle to #7 D.Ross for 4 yards to the TROY13 (#1 Q.Reid). #48 R.Cole punt 39 yards to the JMU48, out of bounds at JMU48. <i>3 plays, 8 yards, 01:34</i> No Huddle-Shotgun #2 J.McCloud pass incomplete deep to #1 R.Brown broken up by #1 D.Pettus.	
Troy 1-10 2-10 3-6 4-2 Jame 1-10 2-10	TROY27 TROY40 drive star TROY05 TROY05 TROY09 TROY13 es Madiso JMU48 JMU48	No Huddle-Shotgun #2 J.McCloud pass complete short right to #6 K.Black for 4 yards to the TROY27 (#44 J.Stringer). No Huddle-Shotgun #2 J.McCloud sacked for loss of 13 yards to the TROY40 (#6 J.Solomon). (08:09) Timeout by TRO. #48 R.Hanson punt 35 yards to the TROY05. <i>6 plays, 35 yards, 03:08</i> ts at 08:02 No Huddle-Shotgun #18 G.Watson pass incomplete short left to #1 J.Barber. No Huddle-Shotgun #18 G.Watson pass complete short left to #1 J.Barber. No Huddle-Shotgun #18 G.Watson pass complete short middle to #7 D.Ross for 4 yards to the TROY13 (#1 Q.Reid). No Huddle-Shotgun #18 G.Watson pass complete short middle to #7 D.Ross for 4 yards to the TROY13 (#1 Q.Reid). #48 R.Cole punt 39 yards to the JMU48, out of bounds at JMU48. <i>3 plays, 8 yards, 01:34</i> n drive starts at 06:28 No Huddle-Shotgun #2 J.McCloud pass incomplete deep to #1 R.Brown broken up by #1 D.Pettus. No Huddle-Shotgun #5 L.Palmer rush middle for 2 yards loss to the JMU46 (#11 O.Fletcher; #32 P.Lee).	P6
Troy 1-10 2-10 3-6 4-2 Jame 1-10 2-10	TROY27 TROY40 drive stan TROY05 TROY05 TROY09 TROY13 es Madiso JMU48	No Huddle-Shotgun #2 J.McCloud pass complete short right to #6 K.Black for 4 yards to the TROY27 (#44 J.Stringer). No Huddle-Shotgun #2 J.McCloud sacked for loss of 13 yards to the TROY40 (#6 J.Solomon). (08:09) Timeout by TRO. #48 R.Hanson punt 35 yards to the TROY05. <i>6 plays, 35 yards, 03:08</i> ts at 08:02 No Huddle-Shotgun #18 G.Watson pass incomplete short left to #1 J.Barber. No Huddle-Shotgun #28 K.Vidal rush right for 4 yards gain to the TROY09 (#1 Q.Reid). No Huddle-Shotgun #18 G.Watson pass complete short middle to #7 D.Ross for 4 yards to the TROY13 (#1 Q.Reid). #48 R.Cole punt 39 yards to the JMU48, out of bounds at JMU48. <i>3 plays, 8 yards, 01:34</i> n drive starts at 06:28 No Huddle-Shotgun #2 J.McCloud pass incomplete deep to #1 R.Brown broken up by #1 D.Pettus. No Huddle-Shotgun #2 J.McCloud pass incomplete deep to #1 R.Brown broken up by #1 D.Pettus. No Huddle-Shotgun #2 J.McCloud pass complete short middle to #13 E.Sarratt for 22 yards to the TROY32 (#11	P6
Troy 1-10 2-10 3-6 4-2 Jame 1-10 2-10	TROY27 TROY40 drive star TROY05 TROY05 TROY09 TROY13 es Madiso JMU48 JMU48	No Huddle-Shotgun #2 J.McCloud pass complete short right to #6 K.Black for 4 yards to the TROY27 (#44 J.Stringer). No Huddle-Shotgun #2 J.McCloud sacked for loss of 13 yards to the TROY40 (#6 J.Solomon). (08:09) Timeout by TRO. #48 R.Hanson punt 35 yards to the TROY05. <i>6 plays, 35 yards, 03:08</i> ts at 08:02 No Huddle-Shotgun #18 G.Watson pass incomplete short left to #1 J.Barber. No Huddle-Shotgun #18 G.Watson pass complete short left to #1 J.Barber. No Huddle-Shotgun #18 G.Watson pass complete short middle to #7 D.Ross for 4 yards to the TROY13 (#1 Q.Reid). No Huddle-Shotgun #18 G.Watson pass complete short middle to #7 D.Ross for 4 yards to the TROY13 (#1 Q.Reid). #48 R.Cole punt 39 yards to the JMU48, out of bounds at JMU48. <i>3 plays, 8 yards, 01:34</i> n drive starts at 06:28 No Huddle-Shotgun #2 J.McCloud pass incomplete deep to #1 R.Brown broken up by #1 D.Pettus. No Huddle-Shotgun #5 L.Palmer rush middle for 2 yards loss to the JMU46 (#11 O.Fletcher; #32 P.Lee).	P6
Troy 1-10 2-10 3-6 4-2 Jame 1-10 2-10 3-12 1-10	TROY27 TROY40 drive star TROY05 TROY05 TROY09 TROY13 es Madiso JMU48 JMU48 JMU48 JMU48 JMU48 TROY32	No Huddle-Shotgun #2 J.McCloud pass complete short right to #6 K.Black for 4 yards to the TROY27 (#44 J.Stringer). No Huddle-Shotgun #2 J.McCloud sacked for loss of 13 yards to the TROY40 (#6 J.Solomon). (08:09) Timeout by TRO. #48 R.Hanson punt 35 yards to the TROY05. <i>6 plays, 35 yards, 03:08</i> ts at 08:02 No Huddle-Shotgun #18 G.Watson pass incomplete short left to #1 J.Barber. No Huddle-Shotgun #28 K.Vidal rush right for 4 yards gain to the TROY09 (#1 Q.Reid). No Huddle-Shotgun #18 G.Watson pass complete short middle to #7 D.Ross for 4 yards to the TROY13 (#1 Q.Reid). #48 R.Cole punt 39 yards to the JMU48, out of bounds at JMU48. <i>3 plays, 8 yards, 01:34</i> n drive starts at 06:28 No Huddle-Shotgun #2 J.McCloud pass incomplete deep to #1 R.Brown broken up by #1 D.Pettus. No Huddle-Shotgun #2 J.McCloud pass complete short middle to #13 E.Sarratt for 22 yards to the TROY32 (#11 O.Fletcher; #1 D.Pettus), 1ST DOWN. (04:56) Timeout by JMU. No Huddle-Shotgun #7 T.Lawton rush middle for 7 yards gain to the TROY25 (#12 T.Thomas; #3 K.Swanson).	
Troy 1-10 2-10 3-6 4-2 Jame 1-10 2-10 3-12	TROY27 TROY40 drive star TROY05 TROY05 TROY09 TROY13 es Madiso JMU48 JMU48 JMU48 JMU48 JMU48 TROY32	No Huddle-Shotgun #2 J.McCloud pass complete short right to #6 K.Black for 4 yards to the TROY27 (#44 J.Stringer). No Huddle-Shotgun #2 J.McCloud sacked for loss of 13 yards to the TROY40 (#6 J.Solomon). (08:09) Timeout by TRO. #48 R.Hanson punt 35 yards to the TROY05. <i>6 plays, 35 yards, 03:08</i> ts at 08:02 No Huddle-Shotgun #18 G.Watson pass incomplete short left to #1 J.Barber. No Huddle-Shotgun #28 K.Vidal rush right for 4 yards gain to the TROY09 (#1 Q.Reid). No Huddle-Shotgun #18 G.Watson pass complete short middle to #7 D.Ross for 4 yards to the TROY13 (#1 Q.Reid). #48 R.Cole punt 39 yards to the JMU48, out of bounds at JMU48. <i>3 plays, 8 yards, 01:34</i> n drive starts at 06:28 No Huddle-Shotgun #2 J.McCloud pass incomplete deep to #1 R.Brown broken up by #1 D.Pettus. No Huddle-Shotgun #2 J.McCloud pass complete short middle to #13 E.Sarratt for 22 yards to the TROY32 (#11 O.Fletcher; #1 D.Pettus), 1ST DOWN. (04:56) Timeout by JMU. No Huddle-Shotgun #7 T.Lawton rush middle for 7 yards gain to the TROY25 (#12 T.Thomas; #3 K.Swanson). No Huddle-Shotgun #2 J.McCloud pass complete short right to #1 R.Brown for 6 yards to the TROY19 (#11 O.Fletcher),	P6 P7
Troy 1-10 2-10 3-6 4-2 Jame 1-10 2-10 3-12 1-10 2-3	TROY27 TROY40 drive star TROY05 TROY05 TROY09 TROY13 es Madiso JMU48 JMU48 JMU48 JMU46 TROY32 TROY25	No Huddle-Shotgun #2 J.McCloud pass complete short right to #6 K.Black for 4 yards to the TROY27 (#44 J.Stringer). No Huddle-Shotgun #2 J.McCloud sacked for loss of 13 yards to the TROY40 (#6 J.Solomon). (08:09) Timeout by TRO. #48 R.Hanson punt 35 yards to the TROY05. <i>6 plays, 35 yards, 03:08</i> ts at 08:02 No Huddle-Shotgun #18 G.Watson pass incomplete short left to #1 J.Barber. No Huddle-Shotgun #28 K.Vidal rush right for 4 yards gain to the TROY09 (#1 Q.Reid). No Huddle-Shotgun #18 G.Watson pass complete short middle to #7 D.Ross for 4 yards to the TROY13 (#1 Q.Reid). #48 R.Cole punt 39 yards to the JMU48, out of bounds at JMU48. <i>3 plays, 8 yards, 01:34</i> n drive starts at 06:28 No Huddle-Shotgun #2 J.McCloud pass incomplete deep to #1 R.Brown broken up by #1 D.Pettus. No Huddle-Shotgun #2 J.McCloud pass complete short middle to #13 E.Sarratt for 22 yards to the TROY32 (#11 O.Fletcher; #1 D.Pettus), 1ST DOWN. (04:56) Timeout by JMU. No Huddle-Shotgun #7 T.Lawton rush middle for 7 yards gain to the TROY25 (#12 T.Thomas; #3 K.Swanson). No Huddle-Shotgun #2 J.McCloud pass complete short right to #1 R.Brown for 6 yards to the TROY19 (#11 O.Fletcher), 1ST DOWN.	P7
Troy 1-10 2-10 3-6 4-2 Jame 1-10 2-10 3-12 1-10 2-3 1-10	TROY27 TROY40 drive star TROY05 TROY05 TROY09 TROY13 es Madiso JMU48 JMU48 JMU48 JMU46 TROY22 TROY25 TROY19	No Huddle-Shotgun #2 J.McCloud pass complete short right to #6 K.Black for 4 yards to the TROY27 (#44 J.Stringer). No Huddle-Shotgun #2 J.McCloud sacked for loss of 13 yards to the TROY40 (#6 J.Solomon). (08:09) Timeout by TRO. #48 R.Hanson punt 35 yards to the TROY05. <i>6 plays, 35 yards, 03:08</i> ts at 08:02 No Huddle-Shotgun #18 G.Watson pass incomplete short left to #1 J.Barber. No Huddle-Shotgun #28 K.Vidal rush right for 4 yards gain to the TROY09 (#1 Q.Reid). No Huddle-Shotgun #18 G.Watson pass complete short middle to #7 D.Ross for 4 yards to the TROY13 (#1 Q.Reid). #48 R.Cole punt 39 yards to the JMU48, out of bounds at JMU48. <i>3 plays, 8 yards, 01:34</i> n drive starts at 06:28 No Huddle-Shotgun #2 J.McCloud pass incomplete deep to #1 R.Brown broken up by #1 D.Pettus. No Huddle-Shotgun #2 J.McCloud pass complete short middle to #13 E.Sarratt for 22 yards to the TROY32 (#11 O.Fletcher; #1 D.Pettus), 1ST DOWN. (04:56) Timeout by JMU. No Huddle-Shotgun #7 T.Lawton rush middle for 7 yards gain to the TROY25 (#12 T.Thomas; #3 K.Swanson). No Huddle-Shotgun #7 T.Lawton rush middle for 11 yards gain to the TROY26 (#11 O.Fletcher), 1ST DOWN. No Huddle-Shotgun #7 T.Lawton rush middle for 11 yards gain to the TROY08 (#11 O.Fletcher), 1ST DOWN.	
Troy 1-10 2-10 3-6 4-2 Jame 1-10 2-10 3-12 1-10 2-3 1-10 1-G 2-G	TROY27 TROY40 drive star TROY05 TROY05 TROY09 TROY13 es Madiso JMU48 JMU48 JMU46 TROY32 TROY25 TROY25 TROY19 TROY08 TROY10	No Huddle-Shotgun #2 J.McCloud pass complete short right to #6 K.Black for 4 yards to the TROY27 (#44 J.Stringer). No Huddle-Shotgun #2 J.McCloud sacked for loss of 13 yards to the TROY40 (#6 J.Solomon). (08:09) Timeout by TRO. #48 R.Hanson punt 35 yards to the TROY05. <i>6 plays, 35 yards, 03:08</i> ts at 08:02 No Huddle-Shotgun #18 G.Watson pass incomplete short left to #1 J.Barber. No Huddle-Shotgun #18 G.Watson pass complete short middle to #7 D.Ross for 4 yards to the TROY13 (#1 Q.Reid). #48 R.Cole punt 39 yards to the JMU48, out of bounds at JMU48. <i>3 plays, 8 yards, 01:34</i> n drive starts at 06:28 No Huddle-Shotgun #2 J.McCloud pass incomplete deep to #1 R.Brown broken up by #1 D.Pettus. No Huddle-Shotgun #2 J.McCloud pass complete short middle to #13 E.Sarratt for 22 yards to the TROY32 (#11 O.Fletcher; #10 D.Pettus), 1ST DOWN. (04:56) Timeout by JMU. No Huddle-Shotgun #7 T.Lawton rush middle for 7 yards gain to the TROY25 (#12 T.Thomas; #3 K.Swanson). No Huddle-Shotgun #7 T.Lawton rush middle for 1 yards gain to the TROY26 (#11 O.Fletcher), 1ST DOWN. No Huddle-Shotgun #7 T.Lawton rush middle for 1 yards gain to the TROY08 (#11 O.Fletcher), 1ST DOWN. No Huddle-Shotgun #7 T.Lawton rush middle for 1 yards gain to the TROY08 (#11 O.Fletcher), 1ST DOWN. No Huddle-Shotgun #7 T.Lawton rush middle for 1 yards gain to the TROY08 (#11 O.Fletcher), 1ST DOWN. No Huddle-Shotgun #7 T.Lawton rush middle for 1 yards gain to the TROY08 (#11 O.Fletcher), 1ST DOWN. No Huddle-Shotgun #7 T.Lawton rush middle for 1 yards gain to the TROY08 (#11 O.Fletcher), 1ST DOWN. No Huddle-Shotgun #7 T.Lawton rush middle for 1 yards gain to the TROY08 (#11 O.Fletcher), 1ST DOWN. No Huddle-Shotgun #7 T.Lawton rush middle for 1 yards gain to the TROY08 (#11 O.Fletcher), 1ST DOWN. No Huddle-Shotgun #7 T.Lawton rush middle for 1 yards gain to the TROY08 (#11 O.Fletcher), 1ST DOWN. No Huddle-Shotgun #7 T.Lawton rush middle for 1 yards gain to the TROY08 (#11 O.Fletcher), 1ST DOWN. No Huddle-Shotgun #7 T.Lawton rush middle for 1 yards gain to t	P7
Troy 1-10 2-10 3-6 4-2 Jame 1-10 2-10 3-12 1-10 2-3 1-10 1-G 2-G	TROY27 TROY40 drive star TROY05 TROY05 TROY09 TROY13 es Madiso JMU48 JMU48 JMU46 TROY32 TROY25 TROY25 TROY19 TROY08 TROY10	No Huddle-Shotgun #2 J.McCloud pass complete short right to #6 K.Black for 4 yards to the TROY27 (#44 J.Stringer). No Huddle-Shotgun #2 J.McCloud sacked for loss of 13 yards to the TROY40 (#6 J.Solomon). (08:09) Timeout by TRO. #48 R.Hanson punt 35 yards to the TROY05. <i>6 plays, 35 yards, 03:08</i> ts at 08:02 No Huddle-Shotgun #18 G.Watson pass incomplete short left to #1 J.Barber. No Huddle-Shotgun #28 K.Vidal rush right for 4 yards gain to the TROY09 (#1 Q.Reid). No Huddle-Shotgun #18 G.Watson pass complete short middle to #7 D.Ross for 4 yards to the TROY13 (#1 Q.Reid). #48 R.Cole punt 39 yards to the JMU48, out of bounds at JMU48. <i>3 plays, 8 yards, 01:34</i> n drive starts at 06:28 No Huddle-Shotgun #2 J.McCloud pass incomplete deep to #1 R.Brown broken up by #1 D.Pettus. No Huddle-Shotgun #2 J.McCloud pass complete short middle to #13 E.Sarratt for 22 yards to the TROY32 (#11 O.Fletcher; #1 D.Pettus), 1ST DOWN. (04:56) Timeout by JMU. No Huddle-Shotgun #7 T.Lawton rush middle for 7 yards gain to the TROY25 (#12 T.Thomas; #3 K.Swanson). No Huddle-Shotgun #7 T.Lawton rush middle for 11 yards gain to the TROY08 (#11 O.Fletcher), 1ST DOWN. No Huddle-Shotgun #7 T.Lawton rush middle for 11 yards gain to the TROY08 (#11 O.Fletcher), 1ST DOWN. No Huddle-Shotgun #7 T.Lawton rush middle for 1 yards gain to the TROY08 (#11 O.Fletcher), 1ST DOWN. No Huddle-Shotgun #7 T.Lawton rush middle for 1 yards gain to the TROY08 (#11 O.Fletcher), 1ST DOWN. No Huddle-Shotgun #7 T.Lawton rush middle for 1 yards gain to the TROY08 (#11 O.Fletcher), 1ST DOWN. No Huddle-Shotgun #7 T.Lawton rush middle for 1 yards gain to the TROY08 (#11 O.Fletcher), 1ST DOWN. No Huddle-Shotgun #7 T.Lawton rush middle for 1 yards gain to the TROY08 (#11 O.Fletcher), 1ST DOWN. No Huddle-Shotgun #7 T.Lawton rush middle for 1 yards gain to the TROY09 (#12 T.Thomas). No Huddle-Shotgun #7 X.Buccloud pass complete short middle to #13 E.Sarratt for 9 yards to the TROY00 TOUCHDOWN,	P7
Troy 1-10 2-10 3-6 4-2 Jame 1-10 2-10 3-12 1-10 2-3 1-10 1-G 2-G	TROY27 TROY40 drive star TROY05 TROY09 TROY13 es Madiso JMU48 JMU48 JMU48 JMU46 TROY32 TROY25 TROY25 TROY19 TROY08 TROY09	No Huddle-Shotgun #2 J.McCloud pass complete short right to #6 K.Black for 4 yards to the TROY27 (#44 J.Stringer). No Huddle-Shotgun #2 J.McCloud sacked for loss of 13 yards to the TROY40 (#6 J.Solomon). (08:09) Timeout by TRO. #48 R.Hanson punt 35 yards to the TROY05. <i>6 plays, 35 yards, 03:08</i> ts at 08:02 No Huddle-Shotgun #18 G.Watson pass incomplete short left to #1 J.Barber. No Huddle-Shotgun #18 G.Watson pass complete short left to #1 J.Barber. No Huddle-Shotgun #18 G.Watson pass complete short middle to #7 D.Ross for 4 yards to the TROY13 (#1 Q.Reid). Wo Huddle-Shotgun #18 G.Watson pass complete short middle to #7 D.Ross for 4 yards to the TROY13 (#1 Q.Reid). Wo Huddle-Shotgun #18 G.Watson pass incomplete short middle to #7 D.Ross for 4 yards to the TROY13 (#1 Q.Reid). #48 R.Cole punt 39 yards to the JMU48, <i>3 plays, 8 yards, 01:34</i> n drive starts at 06:28 No Huddle-Shotgun #2 J.McCloud pass incomplete deep to #1 R.Brown broken up by #1 D.Pettus. No Huddle-Shotgun #2 J.McCloud pass complete short middle to #13 E.Sarratt for 22 yards to the TROY32 (#11 O.Fletcher; #1 D.Pettus), 1ST DOWN. (04:56) Timeout by JMU. No Huddle-Shotgun #7 T.Lawton rush middle for 7 yards gain to the TROY25 (#12 T.Thomas; #3 K.Swanson). No Huddle-Shotgun #7 T.Lawton rush middle for 1 yards gain to the TROY08 (#11 O.Fletcher), 1ST DOWN. No Huddle-Shotgun #7 T.Lawton rush middle for 11 yards gain to the TROY08 (#11 O.Fletcher), 1ST DOWN. No Huddle-Shotgun #7 T.Lawton rush middle for 1 yards gain to the TROY08 (#11 O.Fletcher), 1ST DOWN. No Huddle-Shotgun #7 T.Lawton rush middle for 1 yards gain to the TROY09 (#12 T.Thomas). No Huddle-Shotgun #7 T.Lawton rush middle for 1 yard gain to the TROY09 (#12 T.Thomas). No Huddle-Shotgun #6 K.Black rush middle for 1 yard gain to the TROY09 (#12 T.Thomas). No Huddle-Shotgun #6 K.Black rush middle for 1 yard gain to the TROY09 (#12 T.Thomas). No Huddle-Shotgun #2 J.McCloud pass complete short middle to #13 E.Sarratt for 9 yards to the TROY00 TOUCHDOWN, clock 02:24.	P7
Troy 1-10 2-10 3-6 4-2 Jame 1-10 2-10 3-12 1-10 2-3 1-10 1-G 2-G	TROY27 TROY40 drive star TROY05 TROY09 TROY13 es Madiso JMU48 JMU48 JMU48 JMU46 TROY32 TROY25 TROY25 TROY19 TROY08 TROY09	No Huddle-Shotgun #2 J.McCloud pass complete short right to #6 K.Black for 4 yards to the TROY27 (#44 J.Stringer). No Huddle-Shotgun #2 J.McCloud sacked for loss of 13 yards to the TROY40 (#6 J.Solomon). (08:09) Timeout by TRO. #48 R.Hanson punt 35 yards to the TROY05. <i>6 plays, 35 yards, 03:08</i> ts at 08:02 No Huddle-Shotgun #18 G.Watson pass incomplete short left to #1 J.Barber. No Huddle-Shotgun #28 K.Vidal rush right for 4 yards gain to the TROY09 (#1 Q.Reid). No Huddle-Shotgun #18 G.Watson pass complete short middle to #7 D.Ross for 4 yards to the TROY13 (#1 Q.Reid). #48 R.Cole punt 39 yards to the JMU48, out of bounds at JMU48. <i>3 plays, 8 yards, 01:34</i> n drive starts at 06:28 No Huddle-Shotgun #2 J.McCloud pass incomplete deep to #1 R.Brown broken up by #1 D.Pettus. No Huddle-Shotgun #2 J.McCloud pass complete short middle to #13 E.Sarratt for 22 yards to the TROY32 (#11 O.Fletcher; #1 D.Pettus), 1ST DOWN. (04:56) Timeout by JMU. No Huddle-Shotgun #7 T.Lawton rush middle for 7 yards gain to the TROY25 (#12 T.Thomas; #3 K.Swanson). No Huddle-Shotgun #7 T.Lawton rush middle for 11 yards gain to the TROY08 (#11 O.Fletcher), 1ST DOWN. No Huddle-Shotgun #7 T.Lawton rush middle for 11 yards gain to the TROY08 (#11 O.Fletcher), 1ST DOWN. No Huddle-Shotgun #7 T.Lawton rush middle for 1 yards gain to the TROY08 (#11 O.Fletcher), 1ST DOWN. No Huddle-Shotgun #7 T.Lawton rush middle for 1 yards gain to the TROY08 (#11 O.Fletcher), 1ST DOWN. No Huddle-Shotgun #7 T.Lawton rush middle for 1 yards gain to the TROY08 (#11 O.Fletcher), 1ST DOWN. No Huddle-Shotgun #7 T.Lawton rush middle for 1 yards gain to the TROY08 (#11 O.Fletcher), 1ST DOWN. No Huddle-Shotgun #7 T.Lawton rush middle for 1 yards gain to the TROY08 (#11 O.Fletcher), 1ST DOWN. No Huddle-Shotgun #7 T.Lawton rush middle for 1 yards gain to the TROY09 (#12 T.Thomas). No Huddle-Shotgun #7 X.Buccloud pass complete short middle to #13 E.Sarratt for 9 yards to the TROY00 TOUCHDOWN,	P7

#96 C.Madden kickoff 65 yards to the TROY00, Touchback. Troy drive starts at 02:24





- 1-10 TROY25 No Huddle-Shotgun #18 G.Watson pass complete short middle to #11 D.Stoudemire for 26 yards to the JMU49 (#19 P9 D.Ponds), 1ST DOWN.
- 1-10 JMU49 No Huddle-Shotgun #18 G.Watson pass incomplete deep right to #6 C.Lewis.
- 2-10 JMU49 No Huddle-Shotgun #18 G.Watson pass incomplete short right to #11 D.Stoudemire QB hurried by #11 A.Fisher.
- 3-10 JMU49 No Huddle-Shotgun #18 G.Watson sacked for loss of 8 yards to the TROY43 (#99 J.Carpenter).

4-18 TROY43 #48 R.Cole punt 56 yards to the JMU01.

4 plays, 18 yards, 01:39

James Madison drive starts at 00:45

1-10 JMU01 No Huddle-Shotgun #2 J.McCloud rush middle for 1 yard gain to the JMU02 (#15 Z.Edwards). (00:40) Timeout by TRO.
2-9 JMU02 No Huddle-Shotgun #2 J.McCloud rush middle for 1 yard gain to the JMU03 (#12 T.Thomas). (00:38) Timeout by TRO.

3-8 JMU03 No Huddle-Shotgun #2 J.McCloud rush middle for 0 yards to the JMU03 (#97 A.Pierce). 3 plays, 2 yards, 00:45

		Time		1st D	owns		Conve	ersions			
Summary	Score	Poss	R	Р	Х	Т	3rd	4td	Rushing	Passing	Penalties
James Madison	10	08:51	1	5	0	6	2-5	0-0	12-7	7-10-0-96	1-10
Troy	7	06:09	0	4	1	5	1-4	0-0	43	6-12-0-93	1-5





_													711101	laanov	0. 2000
SECOND QUARTER									JMU				TRO	Y	
Score									10				7		
FIRST DOWNS									6				5		
RUSHES-YARDS (NET	Т)								12-7				43	;	
PASSING YDS (NET)									96				93		
Passes Cmp-Att-Int									7-10-0				6-12-	-0	
TOTAL OFFENSE PL	AYS-YAF	RDS							22-103				16-9	0	
Fumble Returns-Yards									0-0				0-0		
Punt Returns-Yards									0-0				0-0		
Kickoff Returns-Yards									0-0				1-12	2	
Interception Returns-Ya	ards								0-0				0-0		
Punts (Number-Avg)									1-35.0				3-40.	3	
Fumbles-Lost									0-0				0-0		
Penalties-Yards									1-10				1-5		
Possession Time									08:51				06:0	9	
Third-Down Conversion	าร								2 of 5				1 of	4	
Fourth-Down Conversion	ons								0 of 0				0 of	0	
Red-Zone Scores-Char	nces								2-2				1-1		
	JAM	ES N	IADISO	N						TR	ΟΥ				
Rushing	No.	Gain	Loss	Net	TD	Lg	Avg	Rushing	No.	Gain	Loss	Net	TD	Lg	Avg
Ty Son Lawton	5	22	4	18	0	11	3.6	Kimani Vidal	3	6	1	5	0	4	1.7
Kaelon Black	1	1	0	1	0	1	1.0	Gunnar Watson	1	0	8	-8	0	0	-8.0
Latrele Palmer	2	1	2	-1	0	1	-0.5								
Jordan McCloud	4	2	13	-11	0	1	-2.8								
Passing	C-A-	I	Yds	TD	Lon	g	Sack	Passing	C-A	-1	Yds	TD	Lon	g	Sack
Jordan McCloud	7-10-	0	96	1	34		1	Gunnar Watson	6-12	-0	93	1	29		1
Receiving	TAR	No.	Yards	s YA	AC	TD	Long	Receiving	TAR	No.	Yards	\$ Y/	AC	TD	Long
Elijah Sarratt	4	3	39	1	0	1	22	Devonte Ross	5	4	52	ļ	5	1	29
Kaelon Black	2	2	38	4	5	0	34	Deshon Stoudemire	2	1	26	1	0	0	26
Latrele Palmer	1	1	13	1	3	0	13	Jabre Barber	3	1	15	:	2	0	15
Reggie Brown	2	1	6	1	1	0	6	Chris Lewis	2	0	0	(0	0	0
Punting	No.	Yds	Avg	Lor	ng	In20	тв	Punting	No.	Yds	Avg	Loi	ng	In20	ТВ
Ryan Hanson	1	35	35.0	35	5	1	0	Robert Cole	3	121	40.3	56	6	1	0
Punt Returns	No.		Yards		TD	L	.ong	Punt Returns	No.		Yards		TD	L	Long
Kick Returns	No.		Yards		TD	L	.ong	Kick Returns	No.		Yards		TD	L	Long
								Devonte Ross	1		12		0		12
Tackles	UA-A	٨	Total		Sacks		TFL	Tackles	UA-	A	Total		Sacks	;	TFL
	UA-A	~													
James Carpenter	2-0		2		1.0		2.0	O'shai Fletcher	2-2	2	4		0.0		0.5
James Carpenter Que Reid	-						2.0 0.0	O'shai Fletcher Terry Thomas	2-2 2-1		4 3		0.0		0.5 0.0

2nd 14:06 JMU - #40 C.Wise 36 yd FG, 5-14, 00:54

1-0

Francis Meehan

Qtr Time Scoring Play

2nd 11:10 TROY - #7 D.Ross 14 yd pass from #18 G.Watson (#40 S.Renfroe kick), 7-75, 02:56

0.0

0.0

Irshaad Davis

2-0

2

0.0

0.0

V-H

3-0

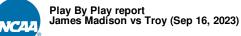
3-7

10-7

2nd 02:24 JMU - #13 E.Sarratt 9 yd pass from #2 J.McCloud (#40 C.Wise kick), 9-52, 04:04

1





2rd () o rt

				3rc	l Quart	er				
	#40 S.Renfroe kick		o the JMU0	1 #23 S.I	Maligna	ggi return 1	4 yards to	the JMU15 (#42	2 B.Matthews).	
James Madiso 1-10 JMU15	on drive starts at 14		uch middlo	for 1 yor	d agin ta			upor)		
2-9 JMU16	No Huddle-Shotgur No Huddle-Shotgur								1124 (#12 T Th	omas)
3-1 JMU24	No Huddle-Shotgur	n #6 K.Black ri	ush middle	for 28 ya	ards gair	to the TR	OY48 (#12	T.Thomas), 1S	T DOWN.	R9
1-10 TROY48	No Huddle-Shotgur	n #2 J.McClou	d pass inco	omplete s	short right	nt to #1 R.E	Brown.			
2-10 TROY48	No Huddle-Shotgur	1 #7 T.Lawton	rush midd	le for 12	yards ga	ain to the T	ROY36 (#8	3 I.Davis), out of	bounds, 1ST E	OWN. R10
	No Huddle-Shotgur									#ua) 10T D11
2-9 100133	No Huddle-Shotgur DOWN.	1 #2 J.IVICOIOU	u pass con	inplete si	on nym	10 # I N.DI	JWITIOLITS	yarus to the Th	0122 (#1 D.Fe	
1-10 TROY22	No Huddle-Shotgur	n #2 J.McClou	d pass inco	omplete s	short left	to #0 P.Sp	roles.			
2-10 TROY22	PENALTY TROY D	isconcerting S	ignals (#44	4 J.String	er) 5 ya	rds from T	ROY22 to T	ROY17. NO PL	AY.	
	No Huddle-Shotgur									
3-4 TROY16	No Huddle-Shotgur B.Jones (#1 D.Petti		d pass con	nplete sh	ort midd	le to #1 R.I	Brown for 2	yards to the Th	ROY14 QB hurr	ied by #4
4-2 TROY14	#40 C.Wise field go		m 32 vards	GOOD ((H: #48	R.Hanson.	LS: #47 K.	Schickel), clock	09:32.	
	,					6, Troy 7.				
				11 plays,						
Trov drivo eta	#96 C.Madden kick	off 64 yards to	o the TRO	Y01 #1 J.	Barber r	eturn 20 ya	ards to the	TROY21 (#12 J	l.Sarratt).	
1-10 TROV21	No Huddle-Shotgur	#28 K Vidal ı	ruch left for	r 11 varde	s agin to	the TROV	32 (#49 F I	Meehan) 1ST [R10
	No Huddle-Shotgur									
	No Huddle-Shotgur								()
	No Huddle-Shotgur							en up by #1 Q.F	Reid.	
4-13 IROY29	#48 R.Cole punt 49	yards to the	JMU22 fair				/U22.			
James Madiso	on drive starts at 07	:33		4 plays,	o yarus	, 01.59				
1-10 JMU22	No Huddle-Shotgur		d sacked fo	or loss of	7 yards	to the JML	J15 (#9 R.J	libunor).		
2-17 JMU15	No Huddle-Shotgur	n #7 T.Lawton	rush midd	le for 0 ya	ards to t	he JMU15	(#9 R.Jibu	nor).		
3-17 JMU15	No Huddle-Shotgur	n #2 J.McClou	d pass con	nplete sh	ort right	to #5 L.Pa	Imer for 13	yards to the JM	1U28 (#5 D.Call	is).
4-4 JMU28	#48 R.Hanson punt	t 45 yards to t	he IROY2	7 fair cato 3 plays,			t TROY27.			
Troy drive sta	rts at 05:51			s plays,	o yaius	, 01.42				
•	No Huddle-Shotgur	n #28 K.Vidal ı	rush middle	e for 14 y	ards gai	n to the TF	OY41 (#1	Q.Reid; #24 T.H	lendrick) PENA	LTY
	TROY Holding (#66									
	No Huddle-Shotgur									(mah)
	No Huddle-Shotgur No Huddle-Shotgur									oman).
	#48 R.Cole punt 60			ompiete	Shorting	III 10 #20 L	.i aikei bit		D.00163.	
		-		3 plays,	2 yards	, 02:01				
	on drive starts at 03			(05						
1-10 JMU11	No Huddle-Shotgur Holding (#1 R.Brow					n (24) to the	9 JMU46 (#	18 I.Davis), 15 I	DOWN, PENAL	IYJMU R12
1-10 JMU25	No Huddle-Shotgur					the JMU2	7 (#12 T.Tł	nomas).		
2-8 JMU27	No Huddle-Shotgur									
3-6 JMU29	No Huddle-Shotgur	n #2 J.McClou	d pass inco	omplete s	short righ	nt to #1 R.E	Brown.	, 		
4-6 JMU29	#48 R.Hanson punt	t 36 yards to t					to the TR	OY37 (#28 K.Ho	olmes; #11 A.Fis	sher).
Troy drive sta	rts at 01:52			4 plays,	io yaiu:	5, 01.30				
	No Huddle-Shotgur	n #18 G.Watso	on pass inc	omplete	short mi	ddle to #4	M.Rogers b	proken up by #1	1 A.Fisher.	
2-10 TROY37	No Huddle-Shotgur	n #28 K.Vidal ı	rush left for	r 1 yard lo	oss to th	e TROY36	(#9 J.Kron	nah).		
3-11 TROY36	No Huddle-Shotgur	n #18 G.Watso	on pass coi	mplete sh	nort right	t to #7 D.R	oss for 11 y	ards to the TR	OY47 (#11 A.Fi	sher), P11
1-10 TROV/7	1ST DOWN. No Huddle-Shotgur	#18 G Water	00 0366 CO	molata sh	ort right		Stoudomiro	for 2 vards to t	ha TROV19 (#1	0
110 110147	J.Green; #9 O.Dolli		511 pass 001	inpicie Si	Sittigit					0
	,	,								
0	0	Time		Downs	-		rsions	Dualities	Descience	Demolities
Summary James Madisor	Score	Poss F	R P 3 1	X 0	<u> </u>	<u>3rd</u> 1-4	<u>4td</u> 0-0	Rushing 10-64	Passing 4-7-0-36	Penalties 1-10
Troy	ר 3 0		3 I I 1	0	4 2	1-4 1-3	0-0	4-10	4-7-0-36 4-7-0-22	2-15
	0	30.02		v	-	. 0	00			2.10





V-H

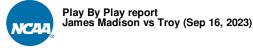
3-0

														711101	laanoe	. 2000 1
THIRD QUARTER										JMU				TRO	Y	
Score										3				0		
FIRST DOWNS										4				2		
RUSHES-YARDS (NE	ET)									10-64				4-10		
PASSING YDS (NET))									36				22		
Passes Cmp-Att-Int										4-7-0				4-7-0)	
TOTAL OFFENSE PL	AYS-YAF	RDS								17-100				11-32	2	
Fumble Returns-Yards	S									0-0				0-0		
Punt Returns-Yards										0-0				1-2		
Kickoff Returns-Yards	5									1-14				1-20		
Interception Returns-	/ards									0-0				0-0		
Punts (Number-Avg)										2-40.5				2-54.	5	
Fumbles-Lost										0-0				0-0		
Penalties-Yards										1-10				2-15		
Possession Time										09:08				05:52	2	
Third-Down Conversion	ons									1 of 4				1 of 3	3	
Fourth-Down Convers	ions									0 of 0				0 of (C	
Red-Zone Scores-Cha	ances									1-1				0-0		
	JAM	ES M	ADISO	Ν							TRO	YC				
Rushing	No.	Gain	Loss	Net	TD	Lg	Avg		Rushing	No.	Gain	Loss	Net	TD	Lg	Avg
Kaelon Black	4	54	0	54	0	28	13.5		Kimani Vidal	2	11	1	10	0	11	5.0
Ty Son Lawton	5	17	0	17	0	12	3.4		Jordan Lovett	1	6	0	6	0	6	6.0
Jordan McCloud	1	0	7	-7	0	0	-7.0		Gunnar Watson	1	0	6	-6	0	0	-6.0
Passing	C-A-I	Y	′ds	TD	Long	g	Sack		Passing	C-A-I	Y	′ds '	TD	Long	3	Sack
Jordan McCloud	4-7-0	;	36	0	13		1	-	Gunnar Watson	4-7-0		22	0	11		1
Receiving	TAR	No.	Yards	s Y	AC	TD	Long		Receiving	TAR	No.	Yards	5 Y/	AC	TD	Long
Reggie Brown	4	2	15	1	1	0	13		Devonte Ross	2	2	17		1	0	11
Latrele Palmer	1	1	13	1	3	0	13		Jabre Barber	1	1	3	4	4	0	3
Kyi Wright	1	1	8		4	0	8		Deshon Stoudemire	1	1	2	4	4	0	2
Phoenix Sproles	1	0	0		0	0	0		Chris Lewis	1	0	0	(0	0	0
Punting	No.	Yds	Avg	Lo	ng	In20	тв		Punting	No.	Yds	Avg	Lo	ng	In20	тв
Ryan Hanson	2	81	40.5	4	5	0	0	_	Robert Cole	2	109	54.5	60	0	1	0
Punt Returns	No.		Yards		TD	L	ong		Punt Returns	No.		Yards		TD	L	.ong
								-	Jabre Barber	1		2		0		2
Kick Returns	No.		Yards		TD	L	ong		Kick Returns	No.		Yards		TD	L	.ong
Sammy Malignaggi	1		14		0		14	-	Jabre Barber	1		20		0		20
Tackles	UA-A	4	Total		Sacks		TFL		Tackles	UA-	A	Total		Sacks		TFL
Jamree Kromah	3-1		4		0.0		1.0	-	Richard Jibunor	3-0		3		1.0		1.0
Aiden Fisher	1-1		2		0.0		0.0		Terry Thomas	3-0		3		0.0		0.0
Jalen Green	1-1		2		1.0		1.0		Dell Pettus	2-0		2		0.0		0.0
Francis Meehan	1-0		1		0.0		0.0		Irshaad Davis	2-0		2		0.0		0.0

Qtr Time Scoring Play

3rd 09:32 JMU - #40 C.Wise 32 yd FG, 11-71, 05:14

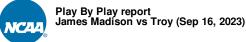




4th Quarter TROY49 No Huddle-Shotgun #18 G.Watson pass complete short left to #28 K.Vidal for 5 yards to the JMU46 (#7 J.Reimonenq; #2 2-8 C.Logan). 3-3 JMU46 No Huddle-Shotgun #18 G.Watson pass incomplete short left to #89 C.Ollendieck broken up by #12 J.Sarratt. JMU46 No Huddle-Shotgun #18 G.Watson pass complete deep right to #6 C.Lewis for 22 yards to the JMU24 (#27 J.Thomas), P12 4-3 1ST DOWN. P13 1-10 JMU24 No Huddle-Shotgun #18 G.Watson pass complete deep right to #1 J.Barber for 24 yards to the JMU00 TOUCHDOWN, clock 13:49, 1ST DOWN. JMU03 #40 S.Renfroe kick attempt good (H: #48 R.Cole, LS: #53 Q.Skinner) James Madison 16, Troy 14. 8 plays, 63 yards, 03:03 #46 Z.Long kickoff 64 yards to the JMU01 #23 S.Malignaggi return 16 yards to the JMU17 (#23 L.Parker). James Madison drive starts at 13:41 1-10 JMU17 No Huddle-Shotgun #6 K.Black rush middle for 3 yards gain to the JMU20 (#15 Z.Edwards; #9 R.Jibunor) No Huddle-Shotgun #2 J.McCloud pass complete short left to #6 K.Black for 2 yards to the JMU22 (#1 D.Pettus; #2 2-7 JMU20 R.Steward) JMU22 No Huddle-Shotgun #2 J.McCloud pass incomplete short right QB hurried by #31 R.Cutts PENALTY JMU Intentional 3-5 Grounding (#2 J.McCloud). (13:41) Timeout by JMU. 4-11 JMU16 #48 R.Hanson punt 39 yards to the TROY45 #1 J.Barber return 9 yards to the JMU46 (#2 C.Logan) PENALTY TROY Personal Foul (#29 J.Tchienchou) 15 yards from TROY49 to TROY34. 3 plays, -1 yards, 01:28 Trov drive starts at 12:13 1-10 TROY34 No Huddle-Shotgun #18 G.Watson pass complete deep left to #6 C.Lewis for 26 yards to the JMU40, End Of Play, 1ST P14 DOWN. 1-10 JMU40 No Huddle-Shotgun #28 K.Vidal rush middle for 0 yards to the JMU40 (#59 T.Tucker). No Huddle-Shotgun #18 G.Watson pass incomplete short right to #7 D.Ross broken up by #19 D.Ponds. 2-10 JMU40 3-10 JMU40 No Huddle-Shotgun #18 G.Watson sacked for loss of 4 yards to the JMU44 (#10 J.Green, #9 J.Kromah). 4-14 JMU44 #48 R.Cole punt 38 yards to the JMU06. 4 plays, 22 yards, 02:06 James Madison drive starts at 10:07 1-10 JMU06 No Huddle-Shotgun #2 J.McCloud pass complete short left to #13 E.Sarratt for 7 yards to the JMU13 (#10 J.McDonald; #14 C.Ransaw). 2-3 JMU13 No Huddle-Shotgun #6 K.Black rush middle for 2 yards gain to the JMU15 (#10 J.McDonald; #31 R.Cutts). No Huddle-Shotgun #6 K.Black rush middle for 0 yards to the JMU15 (#10 J.McDonald). JMU15 3-1 4-1 JMU15 PENALTY JMU Delay Of Game 5 yards from JMU15 to JMU10. NO PLAY JMU10 #48 R.Hanson punt 37 yards to the JMU47 fair catch by #1 J.Barber at JMU47. 4-6 3 plays, 4 yards, 02:17 Troy drive starts at 07:50 1-10 JMU47 0 plays, 0 yards, 00:00 Troy drive starts at 1-10 JMU47 No Huddle-Shotgun #28 K.Vidal rush right for 6 yards gain to the JMU41 (#19 D.Ponds; #59 T.Tucker). No Huddle-Shotgun #18 G.Watson pass incomplete deep right to #6 C.Lewis PENALTY JMU Holding (#2 C.Logan) 10 2-4 JMU41 X15 yards from JMU41 to JMU31, 1ST DOWN. NO PLAY. 1-10 JMU31 No Huddle-Shotgun #28 K.Vidal rush middle for 6 yards loss to the JMU37 (#3 M.Kamara). 2-16 JMU37 No Huddle-Shotgun #28 K.Vidal rush middle for 6 yards gain to the JMU31 (#99 J.Carpenter). No Huddle-Shotgun #18 G.Watson pass incomplete short left to #28 K.Vidal. 3-10 JMU31 #40 S.Renfroe field goal attempt from 49 yards NO GOOD (H: #48 R.Cole, LS: #53 Q.Skinner), clock 05:35. 4-10 JMU31 5 plays, 16 yards, 00:00 James Madison drive starts at 05:35 1-10 JMU31 No Huddle-Shotgun #7 T.Lawton rush left for 6 yards gain to the JMU37 (#10 J.McDonald). 2-4 JMU37 No Huddle-Shotgun #2 J.McCloud pass complete short middle to #13 E.Sarratt for 17 yards to the TROY46 (#11 P13 O.Fletcher), 1ST DOWN. 1-10 TROY46 No Huddle-Shotgun #7 T.Lawton rush middle for 2 yards loss to the TROY48 (#10 J.McDonald). 2-12 TROY48 PENALTY JMU False Start (#66 C.Potts) 5 yards from TROY48 to JMU47. NO PLAY. No Huddle-Shotgun #2 J.McCloud rush middle for 2 yards loss to the JMU45 (#9 R.Jibunor). 2-17 JMU47 (03:14) Timeout by TRO 3-19 JMU45 No Huddle-Shotgun #6 K.Black rush right for 10 yards gain to the TROY45 (#11 O.Fletcher). (03:11) Timeout by TRO. TROY45 #48 R.Hanson punt 35 yards to the TROY10 fair catch by #1 J.Barber at TROY10. 4-9 5 plays, 24 yards, 02:32 Troy drive starts at 03:03 1-10 TROY10 No Huddle-Shotgun #18 G.Watson pass incomplete short middle to #1 J.Barber broken up by #10 J.Green. 2-10 TROY10 No Huddle-Shotgun #18 G.Watson pass incomplete short middle to #1 J.Barber broken up by #1 Q.Reid. 3-10 TROY10 No Huddle-Shotgun #18 G.Watson pass incomplete deep left to #6 C.Lewis broken up by #26 D.Coles. 4-10 TROY10 No Huddle-Shotgun #18 G.Watson pass complete short left to #6 C.Lewis for 16 yards to the TROY26 (#1 Q.Reid; #24 P16 T.Hendrick), 1ST DOWN. 1-10 TROY26 No Huddle-Shotgun #18 G.Watson pass complete short middle to #1 J.Barber for 18 yards to the TROY44 (#34 P17 C.Chukwuneke), 1ST DOWN. 1-10 TROY44 No Huddle-Shotgun #18 G.Watson pass complete short left to #23 L.Parker for 18 yards to the JMU38 (#1 Q.Reid), 1ST P18 DOWN. (01:32) Timeout by JMU.

1-10 JMU38 No Huddle-Shotgun #18 G.Watson pass complete short right to #11 D.Stoudemire for 5 yards to the JMU33 (#19 D.Ponds; #49 F.Meehan).

POWERED BY genius sports



2-5 JMU33 No Huddle-Shotgun #18 G.Watson pass incomplete deep right to #23 L.Parker.

3-5 JMU33 No Huddle-Shotgun #18 G.Watson pass incomplete short right QB hurried by #9 J.Kromah PENALTY TROY Intentional Grounding (#18 G.Watson).

4-15 JMU43 No Huddle-Shotgun #18 G.Watson pass incomplete deep right to #11 D.Stoudemire. 10 plays, 47 yards, 02:29

James Madison drive starts at 00:34

1-10 JMU43 Kneel down by #2 J.McCloud at JMU41 for loss of 2 yards.

1 plays, -2 yards, 00:34

		Time		1st D	owns		Conve	ersions			
Summary	Score	Poss	R	Р	Х	Т	3rd	4td	Rushing	Passing	Penalties
James Madison	0	06:59	0	1	0	1	0-3	0-0	9-9	3-3-0-26	4-20
Troy	7	05:46	0	6	1	7	0-5	2-3	68	8-16-0-134	2-15





_													,	laanoo	. 2000
FOURTH QUARTER									JMU				TROY	(
Score									0				7		
FIRST DOWNS									1				7		
RUSHES-YARDS (NE	T)								9-9				68		
PASSING YDS (NET)									26				134		
Passes Cmp-Att-Int									3-3-0				8-16-	C	
TOTAL OFFENSE PL	AYS-YAR	DS							12-35				22-12	6	
Fumble Returns-Yards									0-0				0-0		
Punt Returns-Yards									0-0				1-4		
Kickoff Returns-Yards									1-16				0-0		
Interception Returns-Y	ards								0-0				0-0		
Punts (Number-Avg)									3-37.0				1-38.	C	
Fumbles-Lost									0-0				0-0		
Penalties-Yards									4-20				2-15		
Possession Time									06:59				05:46	6	
Third-Down Conversion	ns								0 of 3				0 of 5	5	
Fourth-Down Conversi	ons								0 of 0				2 of 3	3	
Red-Zone Scores-Cha	nces								0-0				0-0		
	JAM	ES M	ADISON							TRO	ΟΥ				
Rushing	No.	Gain	Loss	Net	TD	Lg	Avg	Rushing	No.	Gain	Loss	Net	TD	Lg	Av
Kaelon Black	4	15	0	15	0	10	3.8	Kimani Vidal	4	12	6	6	0	6	1.5
Ty Son Lawton	2	6	2	4	0	6	2.0	Gunnar Watson	2	0	14	-14	0	0	-7.
TEAM	1	0	2	-2	0	0	-2.0								
Jordan McCloud	2	0	8	-8	0	0	-4.0								
Passing	C-A-I	Y	ds T	D	Long	3	Sack	Passing	C-A-	I	Yds	TD	Lon	g	Sack
Jordan McCloud	3-3-0	2	26 ()	17		1	Gunnar Watson	8-16-	0	134	1	26		2
Receiving	TAR	No.	Yards	YA	AC	TD	Long	Receiving	TAR	No.	Yards	Y A	AC	TD	Long
Elijah Sarratt	2	2	24	3	3	0	17	Chris Lewis	4	3	64	(3	0	26
Kaelon Black	1	1	2	()	0	2	Jabre Barber	4	2	42	-	I	1	24
								Landon Parker	2	1	18	()	0	18
								Kimani Vidal	2	1	5	Ę	5	0	5
Punting	No.	Yds	Avg	Lor	ng	In20	TB	Punting	No.	Yds	Avg	Loi	ng	In20	TE
-	0	111	37.0	39	9	1	0	Robert Cole	1	38	38.0	38	3	1	0
Ryan Hanson	3		Yards	•	TD	L	ong	Punt Returns	No.		Yards		TD	L	ong
Ryan Hanson Punt Returns	3 No.		Talus				•						0		4
Ryan Hanson Punt Returns			Talus					Jabre Barber	1		4		0		
•			Yards		TD	L	ong	Jabre Barber Kick Returns	1 No.		4 Yards		TD	L	ong
Punt Returns Kick Returns	No.				TD 0		ong 16							L	ong
Funt Returns Kick Returns Sammy Malignaggi	No. No.		Yards 16	•	0		16	Kick Returns	No.	A	Yards		TD	L	
Punt Returns Kick Returns Sammy Malignaggi Tackles	No. No. 1 UA-A		Yards 16 Total	•	0 Sacks		16 TFL	Kick Returns Tackles	No. UA-/		Yards Total		TD Sacks	L	TFL
Punt Returns Kick Returns Sammy Malignaggi Tackles D'Angelo Ponds	No. No. 1 UA-A 0-2		Yards 16 Total 2	•	0 Sacks 0.0		16 TFL 0.0	Kick Returns Tackles Jayden McDonald	No. UA-/ 3-2		Yards Total 5		TD Sacks 0.0	L	TFL 1.0
Punt Returns Kick Returns Sammy Malignaggi Tackles D'Angelo Ponds Jamree Kromah	No. 1 UA-A 0-2 1-1		Yards 16 Total 2 2	•	0 Sacks 0.0 1.5		16 TFL 0.0 1.5	Kick Returns Tackles Jayden McDonald O'shai Fletcher	No. UA-4 3-2 2-0		Yards Total 5 2		Sacks 0.0 0.0	L	TFL 1.0 0.0
Punt Returns Kick Returns Sammy Malignaggi Tackles D'Angelo Ponds	No. No. 1 UA-A 0-2		Yards 16 Total 2	•	0 Sacks 0.0		16 TFL 0.0	Kick Returns Tackles Jayden McDonald	No. UA-/ 3-2		Yards Total 5		TD Sacks 0.0	L	TFL 1.0

