

SCORE BY QUARTERS

Team	1st	2nd	3rd	4th	Total
Oklahoma	28	10	21	7	66
Tulsa	0	14	3	0	17

SCORING SUMMARY

Qtr	Time	Scoring Play	V-H
1st	12:31	OU - #3 J.Farooq 34 yd pass from #8 D.Gabriel (#34 Z.Schmit kick), 2-84, 00:42	7-0
1st	04:49	OU - #12 D.Stoops 4 yd pass from #8 D.Gabriel (#34 Z.Schmit kick), 11-92, 04:14	14-0
1st	03:34	OU - #28 D.Stutsman 30 yd interception return (#34 Z.Schmit kick), 01:15	21-0
1st	01:25	OU - #12 D.Stoops 4 yd pass from #8 D.Gabriel (#34 Z.Schmit kick), 4-37, 01:19	28-0
2nd	12:30	TLS - #4 M.Shoulders 19 yd pass from #7 C.Williams (#91 C.Meyer kick), 11-75, 03:55	28-7
2nd	09:32	OU - #4 N.Anderson 28 yd pass from #8 D.Gabriel (#34 Z.Schmit kick), 8-78, 02:52	35-7
2nd	05:30	TLS - #19 D.Williams 18 yd pass from #7 C.Williams (#91 C.Meyer kick), 10-82, 03:58	35-14
2nd	00:00	OU - #34 Z.Schmit 20 yd FG, 11-73, 03:30	38-14
3rd	09:54	TLS - #91 C.Meyer 21 yd FG, 11-73, 05:06	38-17
3rd	07:08	OU - #4 N.Anderson 42 yd pass from #8 D.Gabriel (#34 Z.Schmit kick), 6-73, 02:38	45-17
3rd	03:23	OU - #2 J.Barnes 1 yd rush (#34 Z.Schmit kick), 7-42, 02:06	52-17
3rd	02:07	OU - #4 N.Anderson 50 yd pass from #10 J.Arnold (#34 Z.Schmit kick), 1-50, 00:08	59-17
4th	14:09	OU - #27 G.Sawchuk 1 yd rush (#34 Z.Schmit kick), 2-4, 00:43	66-17

TIME DETAILS

Kickoff time: 02:35 PM End of Game: 05:56 PM Total elapsed: 03:20

OFFICIALS

Referee: Tutashinda Salaam Umpire: Bill Bishop Linesman: Matt Burks Line judge: Kelly Deterding Back judge: Christopher Alston Field judge: Bich Almeroth Side judge: Eric Hartman Center judge: Dan Scanlan Replay Official: Jack McDonald

WEATHER

Weather: Cloudy 79 F Wind: North West 6 mph





FULL GAME

OKLAHOMA

RUSHING			No.	Ga	ain	Los	s	Net	Т)	Lg		Avg
Jovantae Barnes			13	7	0	2		68	1		17		5.2
Gavin Sawchuk			9	2	5	0		25	1		5		2.8
Daylan Smothers			2	2	0	0		20	0		16	1	10.0
Jaquaize Pettaway			1	1	0	0		10	0		10	1	10.0
Jackson Arnold			1	(0	0		0	0		0		0.0
TEAM			2	()	4		-4	0		0	-	-2.0
	Total	s:	28	12	25	6		119	2		17		4.2
PASSING			C	-A-	ı.	Yd	s	TD	L	on	g	Sa	ack
Dillon Gabriel			28	-31	-1	42	1	5		55			0
Jackson Arnold			2	-4-(0	55		1		50	1		0
	Tot	als:	30	-35	-1	476	6	6		55	i		0
RECEIVING			TA	R	No.	Ya	Irds	5 Y.	AC	1	D	Lo	ong
Drake Stoops			8		8	ţ	53	3	34		2		16
Jalil Farooq			6		6	1	26	1	01		1	:	37
Andrel Anthony			5		4	1	12	3	32		0	ł	55
Nic Anderson			3		3	1	20	4	8		3	ł	50
Gavin Sawchuk			2		2		9	1	2		0		9
Gavin Freeman			4		2		1		3		0		4
Jayden Gibson			1		1	;	34		5		0	34	
Austin Stogner			1		1		10		3		0	-	10
Jovantae Barnes			1		1		5		1		0		5
Jaquaize Pettaway			1		1		5		0		0		5
LV Bunkley-Shelton			2		1		1		0		0		1
Blake Smith			1		0		0		0		0		0
Totals			_			-		-		-			
	Tot	als:			30		76		39		6		55
PUNTING	Tot	als:	No		Yds	A	vg	Lo	ng		n20		тв
PUNTING Josh Plaster			No		Yds 36	A	vg 6.0	Lo 3	ng 6		n20 0		TB 0
Josh Plaster	Tot Tot	als:	No 1 1		Yds	A 36 36	vg 6.0 6.0	Lo 3 3	ng		n20 0 0)	TB 0 0
	Tot	als: Pu	No 1 1 nt	 	Yds 36 36	A 36 36 Kicl	vg 6.0 6.0 kof	Lo 3 3	ng 6 6	In	n20 0 0) Cep	TB 0 0
Josh Plaster RETURNS	Tot No	als: Pur Yd	No 1 1 nt s L	g	Yds 36 36 No	A 30 30 Kicl Yo	vg 6.0 6.0 kof ls	Lo 3 3 f Lg	ng 6 6 N	I In o	n20 0 tero Yd) Cep S	TB 0 0 t Lg
Josh Plaster RETURNS Gavin Freeman	Tota No 2	als: Pu Yd	No 1 1 nt s L	g	Yds 36 36 No 0	A 30 30 Kicl Yc	vg 6.0 6.0 kofi ls	Lo 3 3 5 Lg 0	ng 6 6 N	In 0	n20 0 tero Yd) cep s	TB 0 0 bt Lg 0
Josh Plaster RETURNS Gavin Freeman Jalil Farooq	Tot No 2 0	als: Pur Yd 8	No 1 1 nt s L { (g 3	Yds 36 36 No 0 3	A 30 30 Kicl Yc 10	vg 6.0 6.0 kof 1s))5	Lo 3 3 5 Lg 0 62	ng 6 6 N 0	 	n20 0 tero Yd 0	cep s	TB 0 0 t Lg 0 0
Josh Plaster RETURNS Gavin Freeman Jalil Farooq Gentry Williams	Tot No 2 0 0	als: Pur Yd 8 0	No 1 1 nt s L ((g 33 00	Yds 36 36 No 0 3 0	A 30 30 Kicl Y 0 10 0	vg 6.0 5.0 kof ls)) 5	Lo 3 3 Lg 0 62 0	ng 6 6 N 0 1	In 0)	n20 0 tero Yd 0 11) Cep s	TB 0 0 t Lg 0 0 11
Josh Plaster RETURNS Gavin Freeman Jalil Farooq Gentry Williams Danny Stutsman	Tot 2 0 0 0	als: Pui Yd 8 0 0	No 1 1 s L (((g 33 30 30 30	Yds 36 36 No 0 3 0 0 0	A 30 30 Kicl Yc 10 10 00	vg 5.0 5.0 koff 1s))))	Lo 3 3 1 1 1 1 1 1 1 1 1 1	ng 6 6 0 0 0 0 1 1	 	n20 0 0 ttero Yd 0 11 30	s s	TB 0 0 t Lg 0 11 30
Josh Plaster RETURNS Gavin Freeman Jalil Farooq Gentry Williams Danny Stutsman Kendel Dolby	Tot 2 0 0 0 0	als: Pur Yd 8 0 0 0 0	No 1 1 s L ((((((g 33 00 00 00	Yds 36 36 No 0 3 0 0 0 0	A 30 30 Kicl Yo 10 10 00 00 00 00	vg 5.0 5.0 koff 1s)))))	Lo 3 3 5 62 0 62 0 0 0 0	ng 6 8 0 0 0 1 1 1	In 0)	n20 0 tero Yd 0 11 30 0) cep s	TB 0 0 t 2 0 0 11 30 0
Josh Plaster RETURNS Gavin Freeman Jalil Farooq Gentry Williams Danny Stutsman Kendel Dolby Key Lawrence	Tot 2 0 0 0 0 0 0 0	als: Pur Yd 8 0 0 0 0 0 0 0	No 1 1 s L (((((((((((((((((((g 33 00 00 00 00	Yds 36 36 0 0 3 0 0 0 0 0 0	A 36 36 10 10 00 00 00 00 00 00 00 00 00 00 00 00	vg 6.0 5.0 koff ls))))))	Lo 3 3 5 Lg 0 62 0 0 0 0 0 0 0 0	ng 6 8 0 0 0 1 1 1 1 1 1	In 0)	n20 0 tterr Yd 0 11 30 0 0) cep s	TB 0 0 1 11 300 0 12 0 0 10 0
Josh Plaster RETURNS Gavin Freeman Jalil Farooq Gentry Williams Danny Stutsman Kendel Dolby Key Lawrence Trace Ford	Tot 2 0 0 0 0 0 0 0 0 0 0	als: Pur Yd 8 0 0 0 0 0 0 0 0 0	No 1 1 s L (((((((((((((((((((• g 3 0 0 0 0 0 0 0 0 0 0 0 0 0	Yds 36 36 0 0 3 0 0 0 0 0 0 0 0 0 0	A 36 36 Kicl 70 00 10 00 00 00 00 00 00 00 00 00 00 00	vg 5.0 5.0 kof 1s)))))))))	Lo 3 3 5 Lg 0 62 0 0 0 0 0 0 0 0 0 0 0	ng 6 8 0 0 0 0 1 1 1 1 1 1 1	In 0)	n20 0 tero Yd 0 11 30 0 0 26	s s	TB 0 D Lg 0 11 300 0 26
Josh Plaster RETURNS Gavin Freeman Jalil Farooq Gentry Williams Danny Stutsman Kendel Dolby Key Lawrence Trace Ford Totals:	Tot 2 0 0 0 0 0 0 0	als: Pur Yd 8 0 0 0 0 0 0 0	No 1	g 33 00 00 00 00 00 00 00 00 00 00 00 00	Yds 36 36 0 0 0 0 0 0 0 0 3 3 3 3 3 3 3 3 3 3 3 3 3	A 36 36 Kicl 70 00 10 00 00 00 00 00 00 00 00 00 00 00	vg 3.0 5.0 koff 1s)))))))))))))	Lo 3 3 5 62 0 0 0 0 0 0 0 0 0 0 0 62	ng 6 7 7 7 7 7 7 7 7 7 7 7 7 7 7 7 7 7 7	In 0)	n20 0 1tero 7d 0 0 11 30 0 0 26 67) cep s 1))	TB 0 0 0 0 0 0 11 300 0 26 30
Josh Plaster RETURNS Gavin Freeman Jalil Farooq Gentry Williams Danny Stutsman Kendel Dolby Key Lawrence Trace Ford Totals: FIELD GOALS	Tot 2 0 0 0 0 0 0 0 0 0 0	als: Pur Yd 8 0 0 0 0 0 0 0 0 0	No 1 1 1 1 1 1 1 (((((((((((((g 3 0 0 0 0 0 0 0 0 0 0 0 0 0 0 0 0 0 0	Yds 36 36 0 0 3 0 0 0 0 0 0 3	A 36 36 Kicl Yc 0 10 0 0 0 0 0 0 0 0 0 0 0 0 0 0 0 0 0	vg 6.0 5.0 koff 1s)))))))))))))	Lo 3 3 62 0 0 0 0 0 0 0 0 0 0 0 0 0 0 0 0 0 0	ng 6 7 7 7 7 7 7 7 7 7 7 7 7 7 7 7 7 7 7	In 0)	n20 0 1tero 7d 0 11 30 0 0 26 67 Re) s cep s i))))))))))))))))))	TB 0 0 0 0 0 0 0 0 11 30 0 26 30 Ilt
Josh Plaster RETURNS Gavin Freeman Jalil Farooq Gentry Williams Danny Stutsman Kendel Dolby Key Lawrence Trace Ford Totals: FIELD GOALS Zach Schmit	Tot 2 0 0 0 0 0 0 0 0 0 0	als: Pur Yd 8 0 0 0 0 0 0 0 0 0	No 1 1 s 2 0	g g g g g g g g	Yds 36 36 0 0 3 0 0 0 0 0 0 0 0 0 0 0 0 0 0	A 36 Kicl 7 0 0 10 0 0 0 0 0 0 0 0 0 0 0 0 0 0 0	vg 6.0 6.0 6.0 15 0 0 0 0 0 0 0 0 0 0 0 0 0	Lo 3 3 Lg 0 62 0 0 0 0 0 0 0 0 0 0 0 0 0 0 0 0 0	ng 6 7 8 7 7 7 7 7 7 7 7 7 7 7 7 7 7 7 7 7		n20 0 Vd 0 11 30 0 0 26 67 Ref	s cep s i)) ; ; ; ; ; ; ; ; ; ; ; ; ; ; ; ; ;	TB 0 0 0 1 0 0 0 0 0 0 0 0 0 0 0 0 0 0 0
Josh Plaster RETURNS Gavin Freeman Jalil Farooq Gentry Williams Danny Stutsman Kendel Dolby Key Lawrence Trace Ford Totals: FIELD GOALS Zach Schmit KICKOFFS	Tot 2 0 0 0 0 0 0 0 0 0 0	als: Pur Yd 8 0 0 0 0 0 0 0 0 0	No 1 1 1 1 1 1 1 0 0 0 0 0 0 0 0 0 0 0 0	g 3 3 0 0 0 0 0 0 0 0 0 0 0 0 0 0 0 0 0	Yds 36 36 0 0 3 0 0 0 0 0 0 0 0 0 0 0 0 0 0	A 36 36 Kicl 7 0 10 0 0 0 0 0 0 0 0 0 0 0 0 0 0 0 0	vg 6.0 6.0 6.0 15 0 0 0 0 0 0 0 0 0 0 0 0 0	Lo 3 3 62 0 0 0 0 0 0 0 0 0 0 0 0 0 0 0 0 0 0	ng 6 8 0 1 1 1 1 1 1 1 5 5 5 0 0		n20 0 Vd 7 0 0 11 30 0 0 26 67 Re G	s cep s i)) ; ; ; ; ; ; ; ; ; ; ; ; ; ; ; ; ;	TB 0 0 0 0 0 0 0 0 11 30 0 26 30 11 26 30 11 0 <
Josh Plaster RETURNS Gavin Freeman Jalil Farooq Gentry Williams Danny Stutsman Kendel Dolby Key Lawrence Trace Ford Totals: FIELD GOALS Zach Schmit Zach Schmit	Tot 2 0 0 0 0 0 0 0 0 0 0	als: Pur Yd 8 0 0 0 0 0 0 0 0 0	No 1	g 33 00 00 00 00 00 00 00 00 00 00 00 00	Yds 36 36 0 0 3 0 0 0 0 0 0 0 0 0 0 0 0 0 0	A 36 36 Kicl 70 00 00 00 00 00 00 00 00 00 00 00 00	vg 6.0 6.0 6.0 15 0 0 0 0 0 0 0 0 0 0 0 0 0	Lo 3 3 6 2 0 0 0 0 0 0 0 0 0 0 0 0 0 0 0 0 0 0	ng 6 8 0 1 1 1 1 1 1 1 1 1 1 1 1 1 1 1 1 1 1		n20 0 1tero 7d 0 11 30 0 0 26 67 Re 67 Re 67	s cep s i)) ; ; ; ; ; ; ; ; ; ; ; ; ; ; ; ; ;	TB 0 0 0 0 0 0 0 11 300 0 26 300 11 0 0 0 0 0 0 0 0 0 0 0 0 0 0 0 0
Josh Plaster RETURNS Gavin Freeman Jalil Farooq Gentry Williams Danny Stutsman Kendel Dolby Key Lawrence Trace Ford Totals: FIELD GOALS Zach Schmit Gavin Marshall	Tot 2 0 0 0 0 0 0 0 0 0 0	als: Pur Yd 8 0 0 0 0 0 0 0 0 0	No 1	g 33 00 00 00 00 00 00 00 00 00 00 00 00	Y ds 36 36 0 0 0 0 0 0 0 0 0 0 0 0 0	A 36 36 Kicl 70 00 00 00 00 00 00 00 00 00 00 37 8 3 8 3	vg 5.0 5.0 koff 1s 0 0 0 0 0 0 0 0 0 0 0 0 0	Lo 3 3 0 62 0 0 0 0 0 0 0 0 0 0 0 0 0 0 0 0 0	ng 6 7 7 7 7 7 7 7 7 7 7 7 7 7 7 7 7 7 7		n20 0 ttero Yd 0 0 11 30 0 0 26 67 Re GC 67 Re 1) s i)) i)) ; ; ; ; ; ; ; ; ; ; ; ; ; ;	TB 0 0 0 0 0 0 11 30 0 26 30 11 20 30 0 0 0 0 0 0 0 0 0 0 0 0 0 0 0
Josh Plaster RETURNS Gavin Freeman Jalil Farooq Gentry Williams Danny Stutsman Kendel Dolby Key Lawrence Trace Ford Totals: FIELD GOALS Zach Schmit Gavin Marshall ALL-PURPOSE	Tot 2 0 0 0 0 0 0 0 0 0 0	als: Pur Yd 8 0 0 0 0 0 0 0 0 0	No 1 1 s L % ()	g 33 30 30 30 30 30 30 30 30 30 30 30 30	Y ds 36 36 0 0 0 0 0 0 0 0 0 0 0 0 0	A 36 36 Kicl 7 0 0 0 0 0 0 0 0 0 0 0 0 0 0 0 0 0 0	vg 6.0 6.0 koff 1s 0 0 0 0 0 0 0 0 0 0 KR	Lo 3 3 5 62 0 0 0 0 0 0 0 0 0 0 0 0 0 0 0 0 0 0	ng 6 7 8 8 1 1 1 1 1 1 1 1 1 1 1 1 1 1 1 1 1		n20 0 0 1 1 30 0 1 1 30 0 0 2 6 7 Re 6 7 Re 6 7 8 4 1 R	5 5 7 7 5 7 7 7 7 7 7 7 7 7 7 7 7 7 7 7	TB 0 0 0 0 0 0 0 11 30 0 26 30 0 0 0 0 0 0 0 0 0 0 0 0 0 0 0 0 0 0 0
Josh Plaster RETURNS Gavin Freeman Jalil Farooq Gentry Williams Danny Stutsman Kendel Dolby Key Lawrence Trace Ford Totals: FIELD GOALS Zach Schmit Gavin Marshall ALL-PURPOSE Jalil Farooq	Tot 2 0 0 0 0 0 0 0 0 0 0	als: Pur Yd 8 0 0 0 0 0 0 0 0 0	No 1	g g 33 00 00 00 00 00 00 00 00 00 00 00 00	Y ds 36 36 0 0 0 0 0 0 0 0 0 0 0 0 0	A 36 36 36 36 36 10 10 00 00 00 00 100	vg 5.0 5.0 koff 1s 0 0 0 0 0 0 0 0 0 0 0 0 0	Lo 3 3 Lg 0 62 0 0 0 0 0 0 0 0 0 0 0 0 0	ng 6 7 7 7 7 7 7 7 7 7 7 7 7 7 7 7 7 7 7		n20 0 1 7 0 0 0 1 1 30 0 0 2 6 7 8 6 7 8 6 7 8 4 1 8 7 8 7 8 7 8 7 7 7 7 7 7 7 7 7 7 7 7	cep s i j	TB 0
Josh Plaster RETURNS Gavin Freeman Jalil Farooq Gentry Williams Danny Stutsman Kendel Dolby Key Lawrence Trace Ford Totals: FIELD GOALS Zach Schmit KICKOFFS Zach Schmit Gavin Marshall ALL-PURPOSE Jalil Farooq Nic Anderson	Tot 2 0 0 0 0 0 0 0 0 0 0	als: Pur Yd 8 0 0 0 0 0 0 0 0 0	No 1	g g 3 0 0 0 0 0 0 0 0 0 0 0 0 0 0 0 0 0	Y ds 36 36 0 0 0 0 0 0 0 0 0 0 0 0 0	A 36 36 36 56 57 57 57 57 57 57 57 57 57 57	vg 3.0 5.0 koff 1s 0 0 0 0 0 0 0 0 0 KR 105 0 0 0 0 0 0 0 0 0 0 0 0 0	Lo 3 3 62 0 0 0 0 0 0 0 0 0 0 0 0 0 0 0 0 0 0	ng 6 6 10 11 11 11 11 11 11 11 11 11 11 11 11		n20 0 0 11 30 0 0 26 67 Re 67 Re 67 Re 67 Re 67 8	cep s i j i j i j i j i j i j	TB 0
Josh Plaster RETURNS Gavin Freeman Jalil Farooq Gentry Williams Danny Stutsman Kendel Dolby Key Lawrence Trace Ford Totals: FIELD GOALS Zach Schmit Gavin Marshall ALL-PURPOSE Jalil Farooq	Tot 2 0 0 0 0 0 0 0 0 0 0	als: Pur Yd 8 0 0 0 0 0 0 0 0 0	No 1	g 33 00 00 00 00 00 00 00 00 00 00 00 00	Y ds 36 36 0 0 0 0 0 0 0 0 0 0 0 0 0	A 36 36 36 36 36 10 10 00 00 00 00 100	vg 3.0 3.0 koff 1s 0 0 0 0 0 0 0 0 0 0 105 0 0 0 0 0 0 0 0 0 0 0 0 0	Lo 3 3 Lg 0 62 0 0 0 0 0 0 0 0 0 0 0 0 0	ng 6 6 1		n20 0 1 7 0 0 0 1 1 30 0 0 2 6 7 8 6 7 8 6 7 8 4 1 8 7 8 7 8 7 8 7 7 7 7 7 7 7 7 7 7 7 7	5 5 7 7 7 7 7 7 7 7 7 7 7 7 7 7 7 7 7 7	TB 0

Oklahoma - Jalil Farooq 1-1 Tulsa - Cardell Williams 1-0 Date: Sep 16, 2023 Site: Tulsa, Oklahoma Stadium: H.A. Chapman Attendance: 30855

TULSA

RUSHING		No.	Gain	Loss	Net	TD	Lç	g Avg
Bill Jackson		10	40	0	40	0	19	9 4.0
Anthony Watkins		15	38	6	32	0	9	2.1
Tahj Gary		6	13	1	12	0	8	2.0
Jordan Ford		9	23	13	10	0	16	6 1.1
Roman Fuller		1	0	4	-4	0	0	-4.0
Cardell Williams		5	8	23	-15	0	4	-3.0
	Totals:	46	122	47	75	0	19	9 1.6
PASSING		C-	A-I	Yds	TD	Lo	ng	Sack
Cardell Williams		11-	17-2	196	2	3	5	3
Roman Fuller		6-10-3		21	0	8	3	0
Totals:		17-3	27-5	217	2	3	5	3
RECEIVING		TAR	No.	Yard	s YA	AC	TD	Long
RECEIVING Devan Williams		TAF 9	No.	Yard 71	-	AC 4	TD	Long 26
			-		4	-		
Devan Williams		9	6	71		1	1	26
Devan Williams Marquis Shoulders		9 6	6 3	71 52	2 2 1	1 1	1	26 21
Devan Williams Marquis Shoulders Ethan Hall		9 6 4	6 3 3	71 52 23	1 2	1 1 2	1 1 0	26 21 21
Devan Williams Marquis Shoulders Ethan Hall Kamdyn Benjamin		9 6 4 2	6 3 3 2	71 52 23 61	1 2 2 1 2 2 3	1 1 2 3	1 1 0 0	26 21 21 35
Devan Williams Marquis Shoulders Ethan Hall Kamdyn Benjamin Colby Powers		9 6 4 2 1	6 3 3 2 1	71 52 23 61 8	2 1 2 3 3	4 4 2 3 3	1 1 0 0 0	26 21 21 35 8
Devan Williams Marquis Shoulders Ethan Hall Kamdyn Benjamin Colby Powers Luke McGary		9 6 4 2 1 1	6 3 3 2 1 1	71 52 23 61 8 3	2 1 2 3 3 3 2	4 4 2 3 3 3	1 1 0 0 0 0	26 21 21 35 8 3
Devan Williams Marquis Shoulders Ethan Hall Kamdyn Benjamin Colby Powers Luke McGary Anthony Watkins		9 6 4 2 1 1 1	6 3 3 2 1 1 1 1	71 52 23 61 8 3 -1		4 4 2 3 3 3 3 2	1 1 0 0 0 0 0	26 21 21 35 8 3 0
Devan Williams Marquis Shoulders Ethan Hall Kamdyn Benjamin Colby Powers Luke McGary Anthony Watkins Braylin Presley		9 6 4 2 1 1 1 1 1	6 3 3 2 1 1 1 1 0	71 52 23 61 8 3 -1 0		4 4 2 3 3 3 3 2 0	1 1 0 0 0 0 0 0 0 0	26 21 21 35 8 3 0 0

PUNTING			No.	Yds	Avg	Lo	ng	In20	тв
Angus Davies			5	209	41.8	5	3	2	0
	Tot	als:	5	209	41.8	5	3	2	0
RETURNS		Punt		ł	Kickof	f	I	nterce	pt
	No	Yds	Lg	No	Yds	Lg	No	Yds	Lg
Jordan Ford	0	0	0	1	16	16	0	0	0
Demarco Jones	0	0	0	0	0	0	1	0	0
Totals:	0	0	0	1	16	16	1	0	0

Qtr	Tim	е	Dist	R	esult
3rd	09:5	54	21	G	OOD
No.	Yard	s	Avg	тв	OB
4	252		63.0	1	0
Rush	Rcv	KR	PR	IR	Total
0	71	0	0	0	71
0	61	0	0	0	61
0	52	0	0	0	52
40	0	0	0	0	40
	3rd No. 4 Rush 0 0 0	3rd 09:5 No. Yard 4 252 Rush Rcv 0 71 0 61 0 52	3rd 09:54 No. Yards 4 252 Rush Rcv KR 0 71 0 0 61 0 0 52 0	3rd 09:54 21 No. Yards Avg 4 252 63.0 Rush Rcv KR PR 0 71 0 0 0 61 0 0 0 52 0 0	3rd 09:54 21 G No. Yards Avg TB 4 252 63.0 1 Rush Rcv KR PR IR 0 71 0 0 0 0 61. 0 0 0 0 52 0 0 0



FULL GAME	OU	TLS
FIRST DOWNS	27	17
Rushing	7	8
Passing	18	9
Penalty	2	0
NET YARDS RUSHING	119	75
Rushing Attempts	28	46
Average Per Rush	4.2	1.6
Rushing Touchdowns	2	0
Yards Gained Rushing	125	122
Yards Lost Rushing	6	47
NET YARDS PASSING	476	217
Completions-Attempts-Int	30-35-1	17-27-5
Average Per Attempt	13.6	8.0
Average Per Completion	15.9	12.8
Passing Touchdowns	6	2
TOTAL OFFENSE YARDS	595	292
Total offense plays	63	73
Average Gain Per Play	9.4	4.0
Fumbles: Number-Lost	1-1	1-0
Penalties: Number-Yards	7-65	7-33
PUNTS-YARDS	1-36	5-209
Average Yards Per Punt	36.0	41.8
Net Yards Per Punt	36	40.2
Inside 20	0	2
50+ Yards	0	1
Touchbacks	0	0
Fair catch	1	1
KICKOFF-YARDS	10-631	4-252
Average Yards Per Kickoff	63.1	63.0
Net Yards Per Kickoff	40.7	30.5
Touchbacks	5	1
Fair Catch Yards	83	0
Punt returns: Number-Yards-TD	2-8-0	0-0-0
Average Per Return	4.0	0.0
Kickoff returns: Number-Yds-TD	3-105-0	1-16-0
Average Per Return	35.0	16.0
Interceptions: Number-Yds-TD	5-67-1	1-0-0
Fumble Returns: Number-Yds-TD	0-0-0	0-0-0
Miscellaneous Yards	0	0
Possession Time	26:54	33:06
1st Quarter	06:26	08:34
2nd Quarter	06:35	08:25
3rd Quarter	05:00	10:00
4th Quarter	08:53	06:07
Third-Down Conversions	7-9	8-19
Fourth-Down Conversions	1-1	1-1
Red-Zone Scores-Chances	5-5	3-3
Touchdowns	4-5	2-3
Field goals	1-5	1-3
Sacks By: Number-Yards	3-25	0-0
PAT Kicks	9-9	2-2
2Pts Conversions	0-0	0-0
Field Goals	1-1	1-1
Points off Turnover	35	0





FULL GAME

# Name	Solo	Ast	Total	Sacks-Yds	TFL-Yds	FF	FR-Yds	Int-Yds	BrUp	Blks	QBH
28 Danny Stutsman	4	5	9	0.0-0	2.0-6	0	0-0	1-30	0	0	0
9 Gentry Williams	5	1	6	0.0-0	1.0-3	0	0-0	1-11	0	0	0
21 Reggie Pearson	3	2	5	0.0-0	0.5-1	0	0-0	0-0	0	0	0
7 Jaren Kanak	2	3	5	1.0-2	2.0-3	1	0-0	0-0	0	0	0
40 Ethan Downs	3	1	4	0.0-0	0.5-1	0	0-0	0-0	0	0	0
30 Trace Ford	2	2	4	0.0-0	0.0-0	0	0-0	1-26	0	0	0
94 Isaiah Coe	0	4	4	0.0-0	0.5-1	0	0-0	0-0	0	0	0
10 Kip Lewis	3	0	3	0.0-0	0.0-0	0	0-0	0-0	0	0	0
11 Kobie McKinzie	3	0	3	0.0-0	0.0-0	0	0-0	0-0	0	0	0
3 Robert Spears-Jennir	igs 2	1	3	0.0-0	0.0-0	0	0-0	0-0	0	0	0
26 Kani Walker	2	1	3	0.0-0	0.0-0	0	0-0	0-0	0	0	0
5 Woodi Washington	2	1	3	0.0-0	0.5-1	0	0-0	0-0	0	0	0
34 Adepoju Adebawore	2	1	3	1.0-10	2.5-12	0	0-0	0-0	0	0	0
42 Konnor Near	2	0	2	0.0-0	0.0-0	0	0-0	0-0	0	0	0
22 Peyton Bowen	1	1	2	0.0-0	0.0-0	0	0-0	0-0	2	0	0
95 Da'Jon Terry	1	1	2	0.0-0	0.5-1	0	0-0	0-0	0	0	0
88 Jordan Kelley	1	1	2	0.0-0	1.0-1	0	0-0	0-0	0	0	0
6 Makari Vickers	1	1	2	0.0-0	0.0-0	0	0-0	0-0	1	0	0
8 Jonah Laulu	1	1	2	0.0-0	0.5-1	0	0-0	0-0	0	0	0
56 Gracen Halton	1	1	2	0.0-0	1.5-5	0	0-0	0-0	0	0	1
12 Key Lawrence	0	2	2	0.0-0	0.0-0	0	0-0	1-0	0	0	0
33 Marcus Stripling	1	0	1	1.0-13	1.0-13	0	0-0	0-0	0	0	0
54 Jacob Lacey	0	1	1	0.0-0	0.0-0	0	0-0	0-0	0	0	0
20 Lewis Carter	0	1	1	0.0-0	0.5-0	0	0-0	0-0	0	0	0
14 Reggie Grimes	0	1	1	0.0-0	0.5-1	0	0-0	0-0	0	0	0
44 Kelvin Gilliam	0	1	1	0.0-0	0.0-0	0	0-0	0-0	0	0	0
15 Kendel Dolby	0	0	0	0.0-0	0.0-0	0	0-0	1-0	0	0	0
	Totals 42	34	76	3.0-25	15.0-50	1	0-0	5-67	3	0	1

TULSA

# Name		Solo	Ast	Total	Sacks-Yds	TFL-Yds	FF	FR-Yds	Int-Yds	BrUp	Blks	QBH
1 Kendari	n Ray	2	9	11	0.0-0	1.5-1	0	0-0	0-0	0	0	0
41 Dorian I	Hopkins	2	6	8	0.0-0	0.0-0	0	0-0	0-0	0	0	0
9 Kanion	Williams	3	4	7	0.0-0	0.5-1	0	0-0	0-0	0	0	0
8 Coleton	Smith	3	3	6	0.0-0	0.0-0	0	0-0	0-0	0	0	0
25 Jaise C	liver	2	2	4	0.0-0	0.0-0	1	0-0	0-0	1	0	0
4 Tyree C	arlisle	1	3	4	0.0-0	0.0-0	0	0-0	0-0	1	0	0
26 Zach N	eilsen	1	3	4	0.0-0	0.0-0	0	0-0	0-0	0	0	0
99 Everitt	Rogers	0	4	4	0.0-0	0.5-1	0	0-0	0-0	0	0	0
5 Keuan I	Parker	3	0	3	0.0-0	0.0-0	0	0-0	0-0	0	0	0
13 NuNu C	ampbell	2	1	3	0.0-0	0.0-0	0	0-0	0-0	0	0	0
11 Demarc	o Jones	2	0	2	0.0-0	0.0-0	0	0-0	1-0	0	0	0
24 Julien S	Simon	1	1	2	0.0-0	0.0-0	0	0-0	0-0	0	0	0
0 Ben Ko	penski	1	1	2	0.0-0	0.0-0	0	0-0	0-0	0	0	0
32 Vontroy	Malone	1	1	2	0.0-0	0.0-0	0	0-0	0-0	0	0	0
95 R.J. Ja	ckson Jr.	1	1	2	0.0-0	0.0-0	0	0-0	0-0	0	0	0
3 Reggie	Ellis	0	2	2	0.0-0	0.5-2	0	0-0	0-0	0	0	0
19 Devan	Villiams	1	0	1	0.0-0	0.0-0	0	0-0	0-0	0	0	0
4 Marquis	Shoulders	1	0	1	0.0-0	0.0-0	0	0-0	0-0	0	0	0
7 Cardell	Williams	1	0	1	0.0-0	0.0-0	0	0-0	0-0	0	0	0
94 Justin L	ohrenz	1	0	1	0.0-0	0.0-0	0	0-0	0-0	0	0	0
39 Dayne I	Hodge	1	0	1	0.0-0	0.0-0	0	0-0	0-0	0	0	0
48 Owen C	Stroski	0	1	1	0.0-0	0.0-0	0	0-0	0-0	0	0	1





44 Joseph Anderson		0	1	1	0.0-0	0.0-0	0	0-0	0-0	0	0	0
33 William Alexander		0	1	1	0.0-0	0.0-0	0	0-0	0-0	0	0	0
35 C.J. Turner III		0	1	1	0.0-0	0.0-0	0	0-0	0-0	0	0	0
50 Connor Strudwick		0	1	1	0.0-0	0.0-0	0	0-0	0-0	0	0	0
12 Donte Burton		0	0	0	0.0-0	0.0-0	0	1-0	0-0	0	0	0
	Totals	30	46	76	0.0-0	3.0-5	1	1-0	1-0	2	0	1





OKLAHOMA

Pos	##	OFFENSE	Pos	##	OFFENSE
WR	12	Stoops, Drake	QB	10	Fuller, Roman
RB	2	Barnes, Jovantae	WR	19	Williams, Devan
WR	3	Farooq, Jalil	RB	23	Watkins, Anthony
WR	5	Anthony, Andrel	WR	4	Shoulders, Marquis
OL	59	Byrd, Savion	TE	47	Hall, Ethan
OL	60	Guyton, Tyler	WR	5	Presley, Braylin
OL	72	Mettauer, McKade	OL	51	Li'o Marks, Tautai
OL	73	Raym, Andrew	OC	56	Farniok, Will
OT	75	Rouse, Walter	OL	57	Herbert, Kai-Leon
QB	8	Gabriel, Dillon	OL	76	Baah, Chester
TE	81	Stogner, Austin	OL	79	Simpson, Darrell
Pos	##	DEFENSE	Pos	##	DEFENSE
DB	"" 2	Bowman, Billy	DE	## 0	Kopenski, Ben
DB	21	Pearson, Reggie	DB	1	Ray, Kendarin
DB	22	Bowen, Peyton	LB	24	Simon, Julien
LB	28	Stutsman, Danny	DB	25	Oliver, Jaise
DL	40	Downs, Ethan	DB	4	Carlisle, Tyree
DB	5	Washington, Woodi	DL	44	Anderson, Joseph
DL	54	Lacey, Jacob	DL	48	Ostroski, Owen
LB	7	Kanak, Jaren	DB	5	Parker, Keuan
DL	8	Laulu, Jonah	LB	8	Smith, Coleton
DL	80	Bothroyd, Rondell	S	9	Williams, Kanion
			•	•	

TULSA

Oklahoma

1-Gibson, Jayden, 10-Lewis, Kip, 10-Arnold, Jackson, 11-McKinzie, Kobie, 12-Lawrence, Key, 13-Whitter, Shane, 14-Grimes, Reggie, 15-Dolby, Kendel, 16-Smith, Blake, 17-Pettaway, Jaquaize, 19-Johnson, Jacobe, 20-Carter, Lewis, 24-Omosigho, Samuel, 24-Major, Marcus, 26-Walker, Kani, 27-Sawchuk, Gavin, 29-Walker, Tawee, 3-Spears-Jennings, Robert, 30-Ford, Trace, 33-Stripling, Marcus, 34-Schmit, Zach, 34-Adebawore, Adepoju, 36-Plaster, Josh, 38-Heinecke, Owen, 4-Anderson, Nic, 42-Near, Konnor, 44-Gilliam, Kelvin, 46-Marshall, Gavin, 49-Hudgens, Pierce, 50-Anderson, Ben, 52-Everett, Troy, 53-Shaffer, Caleb, 53-DeQuasie, Reed, 55-Parks, Aaryn, 56-Halton, Gracen, 6-Vickers, Makari, 6-Bunkley-Shelton, LV, 69-Anderson, Nate, 7-Smothers, Daylan, 70-Green, Cayden, 76-Sexton, Jacob, 79-Taylor, Jake, 80-Fanuiel, Josh, 82-Freeman, Gavin, 83-Melson, Major, 87-Llewellyn, Jason, 88-Kelley, Jordan, 89-Merck, Eli, 93-Paea, Phil, 94-Coe, Isaiah, 95-Terry, Da'Jon, 98-Bray, Hayden

Tulsa

10-O'Keefe, Sean, 11-Jones, Demarco, 12-Burton, Donte, 13-Campbell, NuNu, 15-Chester, Carl, 16-Robinson, Devin, 18-Slaba, Michael, 18-Benjamin, Kamdyn, 2-Rempert, Nick, 2-Cannady, Jehlen, 20-Tempest, Grayson, 23-Peters, Canon, 26-Neilsen, Zach, 28-Bullock, Seth, 29-Davies, Angus, 3-Jackson, Bill, 3-Ellis, Reggie, 32-Malone, Vontroy, 33-Alexander, William , 35-Turner III, C.J., 39-Hodge, Dayne, 40-Kulkin, Mitchell, 41-Hopkins, Dorian, 50-Strudwick, Connor , 50-Cantu, Gabe, 52-Carpenter, Kasen, 54-Young Bear, Walter, 57-Hamdan, Zaid, 6-Ford, Jordan, 65-Burnett, Reynard, 7-Williams, Cardell, 74-Jones, Jeremy, 77-Bray, Bryce, 8-Gary, Tahj, 80-Powers, Colby, 82-Vaughn, Connor, 84-Schumann, Ashton, 85-Ortega, Austin, 86-Houston, Jeshari, 87-McGary, Luke , 88-Tryon, Bayne, 9-Kittleman, Stephen, 91-Meyer, Chase, 94-Lohrenz, Justin, 95-Jackson Jr., R.J., 98-Rich, Tyler





OKLAHOMA

			Drive Sta	irted		Drive	Ended	Consu	med
Team	Qtr	Spot	Time	Obtained	Spot	Time	How lost	PI - Yds	TOP
OU	1st	OU16	13:13	Interception	TLS00	12:31	*TOUCHDOWN	2 - 84	00:42
OU		OU08	09:03	Punt	TLS00	04:49	*TOUCHDOWN	11 - 92	04:14
OU		TLS37	02:44	Interception	TLS00	01:25	*TOUCHDOWN	4 - 37	01:19
OU	2nd	OU22	12:24	Kickoff	TLS00	09:32	*TOUCHDOWN	8 - 78	02:52
OU		OU25	05:30	Kickoff	OU25	05:23	Interception	1 - 0	00:07
OU		OU25	03:30	Punt	TLS02	00:00	*FIELD GOAL	11 - 73	03:30
OU	3rd	OU27	09:46	Kickoff	TLS00	07:08	*TOUCHDOWN	6 - 73	02:38
OU		TLS42	05:29	Punt	TLS00	03:23	*TOUCHDOWN	7 - 42	02:06
OU		OU50	02:15	Interception	TLS00	02:07	*TOUCHDOWN	1 - 50	00:08
OU	4th	TLS04	14:52	Interception	TLS00	14:09	*TOUCHDOWN	2 - 4	00:43
OU		OU12	10:33	Punt	OU41	04:47	Punt	7 - 29	05:46
OU		OU36	02:24	Punt				4 - 16	00:00

Oklahoma	Q1	Q2	Q3	Q4	H1	H2	Total
Time of possession	06:26	06:35	05:00	08:53	13:01	13:53	26:54
3rd down conversions	3-3	1-2	2-2	1-2	4-5	3-4	7-9
Average field position	OU29	OU24	OU45	OU48	OU27	OU47	OU37
4th down conversions	0-0	1-1	0-0	0-0	1-1	0-0	1-1

TULSA

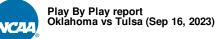
			Drive S	tarted			Dr	I	Consumed		
Team	Qtr	Spot	Time	Obtained	·	Spot	Time		How lost	PI - Yds	TOP
TLS	1st	TLS36	14:49	Kickoff		TLS46	13:13		Interception	5 - 10	01:36
TLS		TLS25	12:31	Kickoff		OU50	09:03		Punt	8 - 25	03:28
TLS		TLS25	04:49	Kickoff		TLS31	03:34		Interception	3 - 6	01:15
TLS		TLS25	03:34	Kickoff		TLS24	02:44		Interception	31	00:50
TLS		TLS25	01:25	Kickoff		OU00	12:30	÷	TOUCHDOWN	11 - 75	03:55
TLS	2nd	TLS18	09:28	Kickoff		OU00	05:30	÷	TOUCHDOWN	10 - 82	03:58
TLS		TLS32	05:23	Interception	ı	TLS30	03:30		Punt	32	01:53
TLS	3rd	TLS25	15:00	Kickoff		OU02	09:54		*FIELD GOAL	11 - 73	05:06
TLS		TLS25	07:08	Kickoff		TLS07	05:29		Punt	318	01:39
TLS		TLS25	03:23	Kickoff		TLS16	02:15		Interception	39	01:08
TLS		TLS25	02:07	Kickoff		TLS36	14:52		Interception	6 - 11	02:15
TLS	4th	TLS25	14:09	Kickoff		OU46	10:33		Punt	5 - 29	03:36
TLS		TLS23	04:47	Punt		TLS19	02:24		Punt	34	02:23
Tulsa				Q1	Q2		Q3	Q4	H1	H2	Total
Time of po	ssession			08:34	08:25	1(0:00	06:07	16:59	16:07	33:06
3rd down c	onversions			4-7	1-3	;	3-7	0-2	5-10	3-9	8-19
Average fie	eld position			TLS27	TLS25	ΤL	_S25 TLS24 TLS27			TLS25	TLS26
4th down c	onversions			0-0	1-1	(0-0 0-0 1-1			0-0	1-1





TLS 1st TLS36 14:49 Kickoff TLS46 13:13 Interception 5 - 10 01 OU OU16 13:13 Interception TLS00 12:31 "TOUCHDOWN 2 - 84 00: TLS TLS25 12:31 Kickoff OU50 09:03 Punt 8 - 25 03: OU OU08 09:03 Punt TLS00 04:49 "TOUCHDOWN 11 - 92 04: TLS TLS25 04:49 Kickoff TLS24 02:44 Interception 3 - 6 01: TLS TLS27 02:44 Interception 3 - 1 00: 01:25 "TOUCHDOWN 4 - 37 01: TLS TLS37 02:44 Interception TLS0 01:25 "TOUCHDOWN 4 - 37 01: TLS TLS18 09:28 Kickoff TLS0 09:32 "TOUCHDOWN 8 - 78 02: OU OU25 05:30 Kickoff OU25 05:33 Inte				Drive Sta	rted	1	Drive	Ended	Consumed		
OU OU16 13:13 Interception TLS00 12:31 *TOUCHDOWN 2 - 84 000 TLS TLS25 12:31 Kickoff OU50 09:03 Punt 8 - 25 033 OU OU08 09:03 Punt TLS00 04:49 *TOUCHDOWN 11 - 92 04: TLS TLS25 03:34 Kickoff TLS24 02:44 Interception 3 - 6 01: CU TLS37 02:44 Interception TLS00 01:25 *TOUCHDOWN 4 - 37 01: CU TLS37 02:44 Interception TLS00 01:25 *TOUCHDOWN 4 - 37 01: TLS TLS37 02:44 Kickoff TLS00 01:25 *TOUCHDOWN 8 - 78 02: OU 2nd OU22 12:24 Kickoff OU35 05:30 *TOUCHDOWN 8 - 78 02: TLS TLS18 09:28 Kickoff OU25 05:30 Punt 1 - 3	Team	Qtr	Spot	Time	Obtained	Spot	Time	How lost	PI - Yds	TOP	
TLS TLS25 12:31 Kickoff OU50 09:03 Punt 8 - 25 03: OU OU08 09:03 Punt TLS00 04:49 *TOUCHDOWN 11 - 92 04: TLS TLS25 04:49 Kickoff TLS31 03:34 Interception 3 - 6 01: TLS TLS25 03:34 Kickoff TLS24 02:44 Interception 3 - 1 00: OU TLS25 01:25 Kickoff TLS20 01:25 *TOUCHDOWN 4 - 37 01: OU 2nd OU22 12:24 Kickoff TLS00 09:32 *TOUCHDOWN 11 - 75 03: OU 2nd OU25 05:30 Kickoff OU00 05:30 *TOUCHDOWN 10 - 82 03: OU OU25 05:30 Kickoff OU25 05:30 *TOUCHDOWN 10 - 82 03: OU OU25 05:30 Kickoff OU20 05:30 *TOUCHDOWN 10 - 82 03: OU OU25 05:30 Kickoff OU20	TLS	1st	TLS36	14:49	Kickoff	TLS46	13:13	Interception	5 - 10	01:36	
OU OU8 09:03 Punt TLS00 04:49 *TOUCHDOWN 11 - 92 04: TLS TLS25 04:49 Kickoff TLS31 03:34 Interception 3 - 6 01: TLS TLS25 03:34 Kickoff TLS24 02:44 Interception 3 - 1 00: OU TLS37 02:44 Interception TLS0 01:25 *TOUCHDOWN 4 - 37 01: TLS TLS25 01:25 Kickoff OU00 12:30 *TOUCHDOWN 4 - 37 03: OU 2nd OU22 12:24 Kickoff OU00 12:30 *TOUCHDOWN 8 - 78 02: OU OU25 05:30 Kickoff OU25 05:23 Interception 1 - 0 00: TLS TLS32 05:23 Interception TLS0 03:30 Punt 3 - 2 01: OU OU25 03:30 Punt TLS0 00: TLS3 3 rd <	OU		OU16	13:13	Interception	TLS00	12:31	*TOUCHDOWN	2 - 84	00:42	
TLS TLS25 04:49 Kickoff TLS31 03:34 Interception 3 - 6 01: TLS TLS25 03:34 Kickoff TLS24 02:44 Interception 3 - 1 00: OU TLS37 02:44 Interception TLS00 01:25 *TOUCHDOWN 4 - 37 01: TLS TLS25 01:25 Kickoff OU00 12:30 *TOUCHDOWN 4 - 37 03: OU 2nd OU22 12:24 Kickoff OU00 09:32 *TOUCHDOWN 8 - 78 02: OU 2nd OU22 12:24 Kickoff OU00 05:30 *TOUCHDOWN 8 - 78 02: OU OU25 05:30 Kickoff OU25 05:30 Interception 1 - 0 00: OU OU25 03:30 Punt TLS30 03:30 Punt 3 - 2 01: TLS TLS2 01:0 Kickoff OU25 05:0 1 + 73 <t< td=""><td>TLS</td><td></td><td>TLS25</td><td>12:31</td><td>Kickoff</td><td>OU50</td><td>09:03</td><td>Punt</td><td>8 - 25</td><td>03:28</td></t<>	TLS		TLS25	12:31	Kickoff	OU50	09:03	Punt	8 - 25	03:28	
TLS TLS25 03:34 Kickoff TLS24 02:44 Interception 3 - 1 00 OU TLS37 02:44 Interception TLS00 01:25 *TOUCHDOWN 4 - 37 01: TLS TLS25 01:25 Kickoff OU00 12:30 *TOUCHDOWN 11 - 75 03: OU 2nd OU22 12:24 Kickoff TLS00 09:32 *TOUCHDOWN 8 - 78 02: OU OU25 05:30 Kickoff OU00 05:30 *TOUCHDOWN 10 - 82 03: OU OU25 05:30 Kickoff OU25 05:30 Interception 1 - 0 00: TLS TLS32 05:23 Interception 1 - 0 00: 51:30 Kickoff OU25 05:30 Punt 3 - 2 01: OU OU25 03:30 Punt TLS02 00:00 *FIELD GOAL 11 - 73 03: TLS TLS25 15:00 Kickoff <td>OU</td> <td></td> <td>OU08</td> <td>09:03</td> <td>Punt</td> <td>TLS00</td> <td>04:49</td> <td>*TOUCHDOWN</td> <td>11 - 92</td> <td>04:14</td>	OU		OU08	09:03	Punt	TLS00	04:49	*TOUCHDOWN	11 - 92	04:14	
OU TLS37 02:44 Interception TLS00 01:25 *TOUCHDOWN 4 - 37 01: TLS TLS25 01:25 Kickoff OU0 12:30 *TOUCHDOWN 11 - 75 03: OU 2nd OU22 12:24 Kickoff TLS00 09:32 *TOUCHDOWN 8 - 78 02: TLS TLS18 09:28 Kickoff OU00 05:30 *TOUCHDOWN 10 - 82 03: OU OU25 05:30 Kickoff OU25 05:32 Interception 1 - 0 00: TLS TLS32 05:23 Interception T - 0 00: 01: 00: 00: 00: 01: 00: <t< td=""><td>TLS</td><td></td><td>TLS25</td><td>04:49</td><td>Kickoff</td><td>TLS31</td><td>03:34</td><td>Interception</td><td>3 - 6</td><td>01:15</td></t<>	TLS		TLS25	04:49	Kickoff	TLS31	03:34	Interception	3 - 6	01:15	
TLS TLS25 01:25 Kickoff OU0 12:30 *TOUCHDOWN 11 - 75 03: OU 2nd OU2 12:24 Kickoff TLS0 09:32 *TOUCHDOWN 8 - 78 02: TLS TLS18 09:28 Kickoff OU00 05:30 *TOUCHDOWN 10 - 82 03: OU OU25 05:30 Kickoff OU25 05:23 Interception 1 - 0 00: TLS TLS32 05:23 Interception TLS30 03:30 Punt 3 - 2 01: OU OU25 03:30 Punt TLS02 00:00 *FIELD GOAL 11 - 73 03: TLS 3rd TLS25 15:00 Kickoff OU02 09:54 *FIELD GOAL 11 - 73 05: OU OU27 09:46 Kickoff TLS00 07:08 *TOUCHDOWN 6 - 73 02: TLS TLS25 07:08 Kickoff TLS00 03:23 *TOUCHDOWN	TLS		TLS25	03:34	Kickoff	TLS24	02:44	Interception	31	00:50	
OU 2nd OU22 12:24 Kickoff TLS00 09:32 *TOUCHDOWN 8 - 78 02: TLS TLS18 09:28 Kickoff OU0 05:30 *TOUCHDOWN 10 - 82 03: OU OU25 05:30 Kickoff OU25 05:23 Interception 1 - 0 00: TLS TLS32 05:23 Interception TLS30 03:30 Punt 3 - 2 01: OU OU25 03:30 Punt TLS20 00:00 *FIELD GOAL 11 - 73 03: TLS 3rd TLS25 15:00 Kickoff OU2 09:54 *FIELD GOAL 11 - 73 05: OU OU27 09:46 Kickoff TLS00 07:08 *TOUCHDOWN 6 - 73 02: TLS TLS25 07:08 Kickoff TLS00 03:23 *TOUCHDOWN 7 - 42 02: TLS TLS25 03:23 Kickoff TLS00 02:07 *TOUCHDOWN	OU		TLS37	02:44	Interception	TLS00	01:25	*TOUCHDOWN	4 - 37	01:19	
TLS TLS18 09:28 Kickoff OU00 05:30 *TOUCHDOWN 10 - 82 03: OU OU25 05:30 Kickoff OU25 05:23 Interception 1 - 0 00: TLS TLS32 05:23 Interception TLS30 03:30 Punt 3 - 2 01: OU OU25 03:30 Punt TLS02 00:00 *FIELD GOAL 11 - 73 03: OU OU27 09:46 Kickoff OU02 09:54 *FIELD GOAL 11 - 73 05: OU OU27 09:46 Kickoff TLS00 07:08 *TOUCHDOWN 6 - 73 02: OU OU27 09:46 Kickoff TLS07 05:29 Punt 3 - 18 01: OU TLS25 07:08 Kickoff TLS00 03:23 *TOUCHDOWN 7 - 42 02: TLS TLS25 03:23 Kickoff TLS0 02:07 *TOUCHDOWN 1 - 50 00:	TLS		TLS25	01:25	Kickoff	OU00	12:30	*TOUCHDOWN	11 - 75	03:55	
OU OU25 05:30 Kickoff OU25 05:23 Interception 1 - 0 OD TLS TLS32 05:23 Interception TLS30 03:30 Punt 3 - 2 01: OU OU25 03:30 Punt TLS02 00:00 *FIELD GOAL 11 - 73 03: TLS 3rd TLS25 15:00 Kickoff OU2 09:54 *FIELD GOAL 11 - 73 05: OU OU27 09:46 Kickoff TLS02 07:08 *TOUCHDOWN 6 - 73 02: TLS TLS25 07:08 Kickoff TLS07 05:29 Punt 3 - 18 01: OU TLS25 07:08 Kickoff TLS00 03:23 *TOUCHDOWN 7 - 42 02: TLS TLS25 03:23 Kickoff TLS00 02:07 *TOUCHDOWN 7 - 42 02: TLS TLS25 03:23 Kickoff TLS00 02:07 *TOUCHDOWN 1 - 50	OU	2nd	OU22	12:24	Kickoff	TLS00	09:32	*TOUCHDOWN	8 - 78	02:52	
TLS TLS32 05:23 Interception TLS30 03:30 Punt 3 - 2 01: OU OU25 03:30 Punt TLS02 00:00 *FIELD GOAL 11 - 73 03: TLS 3rd TLS25 15:00 Kickoff OU02 09:54 *FIELD GOAL 11 - 73 05: OU OU27 09:46 Kickoff TLS00 07:08 *TOUCHDOWN 6 - 73 02: TLS TLS25 07:08 Kickoff TLS07 05:29 Punt 3 - 18 01: OU TLS25 07:08 Kickoff TLS00 03:23 *TOUCHDOWN 6 - 73 02: TLS TLS25 03:23 Kickoff TLS00 03:23 *TOUCHDOWN 7 - 42 02: TLS TLS25 03:23 Kickoff TLS16 02:07 *TOUCHDOWN 7 - 42 02: OU OU50 02:15 Interception TLS00 02:07 *TOUCHDOWN 1 - 50 00: TLS TLS25 02:07 Kickoff TLS00	TLS		TLS18	09:28	Kickoff	OU00	05:30	*TOUCHDOWN	10 - 82	03:58	
OU OU25 03:30 Punt TLS02 00:00 *FIELD GOAL 11 - 73 03: TLS 3rd TLS25 15:00 Kickoff OU02 09:54 *FIELD GOAL 11 - 73 05: OU OU27 09:46 Kickoff TLS00 07:08 *TOUCHDOWN 6 - 73 02: TLS TLS25 07:08 Kickoff TLS07 05:29 Punt 3 - 18 01: OU TLS25 07:08 Kickoff TLS07 05:29 Punt 3 - 18 01: OU TLS25 03:23 Kickoff TLS00 03:23 *TOUCHDOWN 7 - 42 02: TLS TLS25 03:23 Kickoff TLS16 02:15 Interception 3 - 9 01: OU OU50 02:15 Interception TLS00 02:07 *TOUCHDOWN 1 - 50 00: TLS TLS25 02:07 Kickoff TLS00 14:09 *TOUCHDOWN 2 - 4	OU		OU25	05:30	Kickoff	OU25	05:23	Interception	1 - 0	00:07	
TLS 3rd TLS25 15:00 Kickoff OU02 09:54 *FIELD GOAL 11 - 73 05: OU OU27 09:46 Kickoff TLS00 07:08 *TOUCHDOWN 6 - 73 02: TLS TLS25 07:08 Kickoff TLS07 05:29 Punt 318 01: OU TLS42 05:29 Punt TLS00 03:23 *TOUCHDOWN 7 - 42 02: TLS TLS25 03:23 Kickoff TLS16 02:15 Interception 39 01: OU DU50 02:15 Interception TLS00 02:07 *TOUCHDOWN 1 - 50 00: TLS TLS25 02:07 Kickoff TLS06 02:07 *TOUCHDOWN 1 - 50 00: TLS TLS25 02:07 Kickoff TLS06 14:52 Interception 6 - 11 02: OU 4th TLS04 14:52 Interception TLS00 14:09 *TOUCHDOWN 2 - 4 00: TLS TLS25 14:09 Kickoff<	TLS		TLS32	05:23	Interception	TLS30	03:30	Punt	32	01:53	
OU OU27 09:46 Kickoff TLS00 07:08 *TOUCHDOWN 6 - 73 02: TLS TLS25 07:08 Kickoff TLS07 05:29 Punt 318 01: OU TLS42 05:29 Punt TLS00 03:23 *TOUCHDOWN 7 - 42 02: TLS TLS25 03:23 Kickoff TLS16 02:15 Interception 3 - 9 01: OU OU50 02:15 Interception TLS36 02:07 *TOUCHDOWN 1 - 50 00: TLS TLS25 02:07 Kickoff TLS36 14:52 Interception 6 - 11 02: OU 0U50 02:15 Interception TLS36 14:52 Interception 6 - 11 02: OU 4th TLS04 14:52 Interception TLS00 14:09 *TOUCHDOWN 2 - 4 00: TLS TLS25 14:09 Kickoff OU46 10:33 Punt	OU		OU25	03:30	Punt	TLS02	00:00	*FIELD GOAL	11 - 73	03:30	
TLS TLS25 07:08 Kickoff TLS07 05:29 Punt 318 01: OU TLS42 05:29 Punt TLS00 03:23 *TOUCHDOWN 7 - 42 02: TLS TLS25 03:23 Kickoff TLS16 02:15 Interception 39 01: OU OU50 02:15 Interception TLS00 02:07 *TOUCHDOWN 1 - 50 00: OU OU50 02:15 Interception TLS00 02:07 *TOUCHDOWN 1 - 50 00: TLS TLS25 02:07 Kickoff TLS36 14:52 Interception 6 - 11 02: OU 4th TLS04 14:52 Interception TLS00 14:09 *TOUCHDOWN 2 - 4 00: TLS TLS25 14:09 Kickoff OU46 10:33 Punt 5 - 29 03: OU OU12 10:33 Punt OU41 04:47 Punt 7 - 29	TLS	3rd	TLS25	15:00	Kickoff	OU02	09:54	*FIELD GOAL	11 - 73	05:06	
OU TLS42 05:29 Punt TLS00 03:23 *TOUCHDOWN 7 - 42 02: TLS TLS25 03:23 Kickoff TLS16 02:15 Interception 39 01: OU OU50 02:15 Interception TLS00 02:07 *TOUCHDOWN 1 - 50 00: TLS TLS25 02:07 Kickoff TLS00 02:07 *TOUCHDOWN 1 - 50 00: TLS TLS25 02:07 Kickoff TLS36 14:52 Interception 6 - 11 02: OU 4th TLS04 14:52 Interception TLS00 14:09 *TOUCHDOWN 2 - 4 00: TLS TLS25 14:09 Kickoff OU46 10:33 Punt 5 - 29 03: OU OU12 10:33 Punt OU41 04:47 Punt 7 - 29 05: TLS TLS23 04:47 Punt TLS19 02:24 Punt 3 - 4	OU		OU27	09:46	Kickoff	TLS00	07:08	*TOUCHDOWN	6 - 73	02:38	
TLS TLS25 03:23 Kickoff TLS16 02:15 Interception 39 01: OU OU50 02:15 Interception TLS00 02:07 *TOUCHDOWN 1 - 50 00: TLS TLS25 02:07 Kickoff TLS36 14:52 Interception 6 - 11 02: OU 4th TLS04 14:52 Interception TLS00 14:09 *TOUCHDOWN 2 - 4 00: OU 4th TLS25 14:09 Kickoff OU46 10:33 Punt 5 - 29 03: OU OU12 10:33 Punt OU41 04:47 Punt 7 - 29 05: TLS TLS23 04:47 Punt TLS19 02:24 Punt 3 - 4 02:	TLS		TLS25	07:08	Kickoff	TLS07	05:29	Punt	318	01:39	
OU OU50 02:15 Interception TLS00 02:07 *TOUCHDOWN 1 - 50 00: TLS TLS25 02:07 Kickoff TLS36 14:52 Interception 6 - 11 02: OU 4th TLS04 14:52 Interception TLS00 14:09 *TOUCHDOWN 2 - 4 00: TLS TLS25 14:09 Kickoff OU46 10:33 Punt 5 - 29 03: OU OU12 10:33 Punt OU41 04:47 Punt 7 - 29 05: TLS TLS23 04:47 Punt TLS19 02:24 Punt 3 - 4 02:	OU		TLS42	05:29	Punt	TLS00	03:23	*TOUCHDOWN	7 - 42	02:06	
TLS TLS25 02:07 Kickoff TLS36 14:52 Interception 6 - 11 02: OU 4th TLS04 14:52 Interception TLS00 14:09 *TOUCHDOWN 2 - 4 00: TLS TLS25 14:09 Kickoff OU46 10:33 Punt 5 - 29 03: OU OU12 10:33 Punt OU41 04:47 Punt 7 - 29 05: TLS TLS23 04:47 Punt TLS19 02:24 Punt 3 - 4 02:	TLS		TLS25	03:23	Kickoff	TLS16	02:15	Interception	39	01:08	
OU 4th TLS04 14:52 Interception TLS00 14:09 *TOUCHDOWN 2 - 4 00: TLS TLS25 14:09 Kickoff OU46 10:33 Punt 5 - 29 03: OU OU12 10:33 Punt OU41 04:47 Punt 7 - 29 05: TLS TLS23 04:47 Punt TLS19 02:24 Punt 3 - 4 02:	OU		OU50	02:15	Interception	TLS00	02:07	*TOUCHDOWN	1 - 50	00:08	
TLS TLS25 14:09 Kickoff OU46 10:33 Punt 5 - 29 03: OU OU12 10:33 Punt OU41 04:47 Punt 7 - 29 05: TLS TLS23 04:47 Punt TLS19 02:24 Punt 3 - 4 02:	TLS		TLS25	02:07	Kickoff	TLS36	14:52	Interception	6 - 11	02:15	
OU OU12 10:33 Punt OU41 04:47 Punt 7 - 29 05: TLS TLS23 04:47 Punt TLS19 02:24 Punt 3 - 4 02:	OU	4th	TLS04	14:52	Interception	TLS00	14:09	*TOUCHDOWN	2 - 4	00:43	
TLS TLS23 04:47 Punt TLS19 02:24 Punt 34 02:	TLS		TLS25	14:09	Kickoff	OU46	10:33	Punt	5 - 29	03:36	
	OU		OU12	10:33	Punt	OU41	04:47	Punt	7 - 29	05:46	
QU QU36 02:24 Punt 4 - 16 00:	TLS		TLS23	04:47	Punt	TLS19	02:24	Punt	34	02:23	
	OU		OU36	02:24	Punt				4 - 16	00:00	





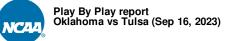
1st Quarter

Oklahoma wins toss and will receive; TLS will defend North end-zone. (15:00) #18 M.Slaba kickoff 63 yards to the OU02 #3 J.Farooq return 62 yards to the TLS42 fumbled by #3 J.Farooq at TLS42 forced by #25 J.Oliver recovered by TLS #12 D.Burton at TLS36, End Of Play. Tulsa drive starts at 14:49 1-10 TLS36 (14:48) No Huddle-Shotgun #23 A.Watkins rush middle for 1 yard gain to the TLS37 (#9 G.Williams; #54 J.Lacey). (14:28) No Huddle-Shotgun #10 R Fuller pass complete short right to #19 D Williams for 8 yards to the TLS45 (#28 2-9 TLS37 D.Stutsman) TLS45 (13:54) No Huddle-Shotgun #23 A.Watkins rush left for 2 yards gain to the TLS47 (#40 E.Downs), 1ST DOWN. R1 3-1 1-10 TLS47 (13:40) No Huddle-Shotgun #10 R.Fuller pass complete short right to #23 A.Watkins for 1 yard loss to the TLS46 (#7 J.Kanak). 2-11 TLS46 (13:23) No Huddle-Shotgun #10 R.Fuller pass intercepted by #9 G.Williams at OU20 #9 G.Williams return 11 yards to the OU31 (#19 D.Williams) PENALTY OU UNS: Unsportsmanlike Conduct 15 yards from OU31 to OU16. 5 plays, 10 yards, 01:36 Oklahoma drive starts at 13:13 P1 1-10 OU16 (13:10) No Huddle-Shotgun #8 D.Gabriel pass complete deep middle to #5 A.Anthony for 55 yards to the TLS29 (#5 K.Parker), 1ST DOWN. 1-10 TLS29 PENALTY OU False Start 5 yards from TLS29 to TLS34. NO PLAY. 1-15 TLS34 (12:36) No Huddle-Shotgun #8 D.Gabriel pass complete short right to #3 J.Farooq for 34 yards to the TLS00 TOUCHDOWN, P2 clock 12:31, 1ST DOWN. TLS03 #34 Z.Schmit kick attempt good (H: #36 J.Plaster, LS: #50 B.Anderson) Oklahoma 7, Tulsa 0. 2 plays, 84 yards, 00:42 (12:31) #34 Z.Schmit kickoff 65 yards to the TLS00, Touchback. Tulsa drive starts at 12:31 1-10 TLS25 (12:30) No Huddle-Shotgun #10 R.Fuller pass complete short right to #87 L.McGary for 3 yards to the TLS28 (#9 G.Williams). TI S28 (12:09) No Huddle-Shotgun #3 B.Jackson rush middle for 5 yards gain to the TLS33 (#7 J.Kanak; #30 T.Ford). 2-7 3-2 TLS33 (11:49) No Huddle-Shotgun #10 R.Fuller pass complete short middle to #19 D.Williams for 4 yards to the TLS37 (#9 P2 G.Williams), 1ST DOWN. 1-10 TLS37 (11:12) No Huddle-Shotgun #3 B.Jackson rush middle for 0 yards to the TLS37 (#40 E.Downs). 2-10 TLS37 (10:46) No Huddle-Shotgun #6 J.Ford rush right for 16 yards gain to the OU47 (#21 R.Pearson), 1ST DOWN. R3 1-10 OU47 (10:24) No Huddle-Shotgun #6 J.Ford rush middle for 0 yards to the OU47 (#30 T.Ford). 2-10 OU47 (09:51) No Huddle-Shotgun #6 J.Ford rush right for 3 yards loss to the OU50 (#9 G.Williams). (09:18) No Huddle-Shotgun #10 R.Fuller pass complete short right to #47 E.Hall for 0 yards to the OU50 (#30 T.Ford) 3-13 OU50 PENALTY TLS Chop Block declined. 4-13 OU50 (09:09) #29 A.Davies punt 42 yards to the OU08 #82 G.Freeman return 0 yards to the OU08 (#13 N.Campbell). 8 plays, 25 yards, 03:28 Oklahoma drive starts at 09:03 (09:02) No Huddle-Shotgun #2 J.Barnes rush middle for 3 yards gain to the OU11 (#48 O.Ostroski; #8 C.Smith). 1-10 OU08 2-7 OU11 (08:39) No Huddle-Shotgun #8 D.Gabriel pass complete short middle to #81 A.Stogner for 10 yards to the OU21 (#9 P3 K.Williams), 1ST DOWN. (08:17) No Huddle-Shotgun #8 D.Gabriel pass complete short right to #2 J.Barnes for 5 yards to the OU26 (#8 C.Smith). 1-10 OU21 2-5 OU26 (07:54) No Huddle-Shotgun #2 J.Barnes rush right for 3 yards gain to the OU29 (#24 J.Simon). 3-2 0U29 (07:45) No Huddle-Shotgun #2 J.Barnes rush right for 17 yards gain to the OU46 (#25 J.Oliver; #4 T.Carlisle), 1ST DOWN. R4 1-10 OU46 (07:19) No Huddle-Shotgun #8 D.Gabriel pass complete deep left to #5 A.Anthony for 32 yards to the TLS22, End Of Play, P5 ÌST DÓWN. (06:54) No Huddle-Shotgun #8 D.Gabriel pass complete short left to #12 D.Stoops for 6 yards to the TLS16 (#0 B.Kopenski). 1-10 TLS22 (06:36) No Huddle-Shotgun #8 D.Gabriel pass complete short left to #12 D.Stoops for 5 yards to the TLS11 (#5 K.Parker), 2-4 TLS16 P6 **1ST DOWN** 1-10 TLS11 (06:01) No Huddle-Shotgun #8 D.Gabriel pass complete short right to #12 D.Stoops for 4 yards to the TLS07 (#1 K.Ray; #25 J.Oliver). 2-6 TLS07 (05:29) Shotgun #2 J.Barnes rush right for 3 yards gain to the TLS04 (#1 K.Ray; #9 K.Williams). 3-3 (04:52) Shotgun #8 D.Gabriel pass complete short right to #12 D.Stoops for 4 yards to the TLS00 TOUCHDOWN, clock P7 TLS04 04:49, 1ST DOWN. TLS03 #34 Z.Schmit kick attempt good (H: #36 J.Plaster, LS: #50 B.Anderson) Oklahoma 14, Tulsa 0. 11 plays, 92 yards, 04:14 (04:49) #34 Z.Schmit kickoff 65 yards to the TLS00, Touchback. Tulsa drive starts at 04:49 1-10 TLS25 (04:48) No Huddle-Shotgun #10 R.Fuller pass complete short right to #19 D.Williams for 7 yards to the TLS32 (#22 P.Bowen). (04:14) Shotgun #23 A.Watkins rush middle for 1 yard loss to the TLS31 (#95 D.Terry; #20 L.Carter). TLS32 2 - 3(03:41) Shotgun #10 R.Fuller pass intercepted by #28 D.Stutsman at TLS30 #28 D.Stutsman return 30 yards to the TLS00 3-4 TLS31 TOUCHDOWN, clock 03:34. #34 Z.Schmit kick attempt good (H: #36 J.Plaster, LS: #50 B.Anderson) TLS03 Oklahoma 21, Tulsa 0. 3 plays, 6 yards, 01:15 (03:34) #34 Z.Schmit kickoff 64 yards to the TLS01 fair catch by #6 J.Ford at TLS01. Tulsa drive starts at 03:34 1-10 TLS25 (03:34) No Huddle-Shotgun #6 J.Ford rush middle for 1 yard loss to the TLS24 (#88 J.Kelley).

2-11 TLS24 (02:54) Shotgun #10 R.Fuller pass incomplete short left to #47 E.Hall broken up by #6 M.Vickers.

3-11 TLS24 (02:51) Shotgun #10 R.Fuller pass intercepted by #15 K.Dolby at TLS37, End Of Play.

3 plays, -1 yards, 00:50



Oklahoma drive starts at 02:44

1-10	TLS37	(02:42) Shotgun #24 M.Major rush left for 23 yards gain to the TLS14 (#0 B.Kopenski; #9 K.Williams) PENALTY OU Holding								
		10 yards from TLS37 to TLS47. NO PLAY.								
1-20	TLS47	(02:22) No Huddle-Shotgun #8 D.Gabriel pass complete short right to #82 G.Freeman for 4 yards to the TLS43 (#8								
		C.Smith).								
		(02:10) No Huddle-Shotgun #8 D.Gabriel pass incomplete deep left to #5 A.Anthony broken up by #25 J.Oliver.								
3-16	TLS43	(02:04) No Huddle-Shotgun #8 D.Gabriel pass complete deep left to #1 J.Gibson for 34 yards to the TLS09 (#1 K.Ray; #13	P8							
		N.Campbell), 1ST DOWN.								
1-G	TLS09	(01:43) No Huddle-Shotgun #24 M.Major rush middle for 0 yards to the TLS09 (#1 K.Ray) PENALTY TLS Offside (#99								
		E.Rogers) 5 yards from TLS09 to TLS04. NO PLAY.								
1-G	TLS04	(01:28) No Huddle-Shotgun #8 D.Gabriel pass complete short right to #12 D.Stoops for 4 yards to the TLS00 TOUCHDOWN,								
		clock 01:25.								
	TLS03	#34 Z.Schmit kick attempt good (H: #36 J.Plaster, LS: #50 B.Anderson).								
		Oklahoma 28, Tulsa 0.								
	4 plays, 37 yards, 01:19									
	(01:25) #34 Z.Schmit kickoff 61 yards to the TLS04 fair catch by #6 J.Ford at TLS04.									
Tulsa drive starts at 01:25										
1-10	1-10 TLS25 (01:24) No Huddle-Shotaun #23 A Watkins rush middle for 9 yards gain to the TLS34 (#12 K Lawrence: #7 L Kanak)									

 1-10 TLS25 (01:24) No Huddle-Shotgun #23 A.Watkins rush middle for 9 yards gain to the TLS34 (#12 K.Lawrence; #7 J.Kanak).
 2-1 TLS34 (01:01) No Huddle-Shotgun #23 A.Watkins rush middle for 2 yards gain to the TLS36 (#28 D.Stutsman; #94 I.Coe), 1ST R4 DOWN.

1-10 TLS36 (00:36) No Huddle-Shotgun #7 C.Williams pass complete short middle to #47 E.Hall for 21 yards to the OU43 (#3 R.Spears-P5 Jennings; #7 J.Kanak), 1ST DOWN. 1-10 OU43 PENALTY TLS False Start (#5 B.Presley) 5 yards from OU43 to OU48. NO PLAY.

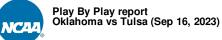
		Time		1st D	owns		Conve	ersions			
Summary	Score	Poss	R	Р	Х	т	3rd	4td	Rushing	Passing	Penalties
Oklahoma	28	06:26	1	7	0	8	3-3	0-0	4-26	12-13-0-197	3-30
Tulsa	0	08:34	3	2	0	5	2-5	0-0	11-30	7-11-3-42	2-10





FIRST QUARTER								OU				TLS		
Score								28				0		
FIRST DOWNS								8				5		
RUSHES-YARDS (NE	ET)							4-26				11-30)	
PASSING YDS (NET)							197				42		
Passes Cmp-Att-Int								12-13-0				7-11-3	3	
TOTAL OFFENSE PI	_AYS-YA	RDS						17-223				22-72	2	
Fumble Returns-Yards	3							0-0				0-0		
Punt Returns-Yards								1-0				0-0		
Kickoff Returns-Yards	;							1-62				0-0		
Interception Returns-	/ards							3-41				0-0		
Punts (Number-Avg)								0-0.0				1-42.0)	
Fumbles-Lost								1-1				0-0		
Penalties-Yards								3-30				2-10		
Possession Time								06:26				08:34		
Third-Down Conversion	-							3 of 3				2 of 5		
Fourth-Down Convers								0 of 0				0 of 0)	
Red-Zone Scores-Cha								2-2				1-1		
	C	OKLAH	IOMA						TUL	.SA				
Rushing	No.	Gain	Loss	Net	TD Lg		Rushing	No.	Gain	Loss	Net	TD	Lg	Av
Jovantae Barnes	4	26	0	26	0 17	6.5	Anthony Watkins	5	14	1	13	0	9	2.
							Jordan Ford	4	16	4	12	0	16	3.
							Bill Jackson	2	5	0	5	0	5	2.
Passing	C-4		Yds		Long	Sack	Passing	C-A	-1	Yds	TD	Long	g	Sack
Dillon Gabriel	12-1	3-0	197	3	55	0	Roman Fuller	6-10	-	21	0	8		0
							Cardell Williams	1-1-	0	21	0	21		0
Receiving	TAR	No.	Yards	YAC	TD	Long	Receiving	TAR	No.	Yards			TD	Lon
Drake Stoops	5	5	23	21	2	6	Devan Williams	6	3	19	0		0	8
Andrel Anthony	3	2	87	31	0	55	Ethan Hall	3	2	21	12		0	21
Jalil Farooq	1	1	34	20	1	34	Luke McGary	1	1	3	3		0	3
Jayden Gibson	1	1	34	5	0	34	Anthony Watkins	1	1	-1	2	2	0	0
Punting	No.	Yds	Avg	Long	In20	TB	Punting	No.	Yds	Avg	Lor	-	In20	TE
							Angus Davies	1	42	42.0	42	2	1	0
Punt Returns	No.		Yards	TD)	Long	Punt Returns	No.		Yards	-	TD	L	ong
Gavin Freeman	1		0	0		0								
Kick Returns	No.		Yards	TD)	Long	Kick Returns	No.		Yards		TD	L	ong
Jalil Farooq	1		62	0		62								
Tackles	UA-	A	Total	Sa	cks	TFL	Tackles	UA-	Α	Total	5	Sacks		TFL
Gentry Williams	3-1	1	4	0	.0	1.0	Coleton Smith	2-1		3		0.0		0.0
Jaren Kanak	1-3	3	4	0	.0	1.0	Jaise Oliver	1-2	2	3		0.0		0.0
Trace Ford	2-1	1	3	0	.0	0.0	Kendarin Ray	0-3	3	3		0.0		0.0
Danny Stutsman	1-1	1	2	0	.0	0.0	Kanion Williams	1-1		2		0.0		0.0
Qtr Time Scoring	Play													V-I
1st 12:31 OU - #3 J	I.Farooq 3	34 yd p	ass from #	8 D.Gab	riel (#34 2	Z.Schmit kic	:k), 2-84, 00:42							7-(
					•		,							14-
1st 04:49 OU - #12	D.3100ps	, եններ			JIEI (#34		5K), 11 52, 04.14							
1st 04:49 OU - #12 1st 03:34 OU - #28	•													21-

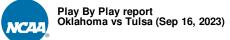




2nd Quarter

		2nd Quarter	
	OU48	(14:59) No Huddle-Shotgun #7 C. Williams pass incomplete short left to #4 M.Shoulders.	
	OU48 OU45	(14:56) No Huddle-Shotgun #3 B.Jackson rush middle for 3 yards gain to the OU45 (#6 M.Vickers; #12 K.Lawrence). (14:13) No Huddle-Shotgun #7 C.Williams pass complete short left to #4 M.Shoulders for 12 yards to the OU33 (#6	P6
		M.Vickers), 1ST DOWN.	
	OU33	(13:44) No Huddle-Shotgun #8 T.Gary rush left for 8 yards gain to the OU25, out of bounds at OU25.	D 7
2-2	OU25	(13:27) No Huddle-Shotgun #7 C.Williams rush right for 4 yards gain to the OU21 (#3 R.Spears-Jennings), out of bounds, 1ST DOWN.	R7
	OU21	(13:02) No Huddle-Shotgun #8 T.Gary rush middle for 2 yards gain to the OU19 (#28 D.Stutsman).	
2-8	OU19	(12:37) No Huddle-Shotgun #7 C. Williams pass incomplete short right to #5 B.Presley.	P8
3-8	OU19	(12:33) No Huddle-Shotgun #7 C.Williams pass complete short left to #4 M.Shoulders for 19 yards to the OU00 TOUCHDOWN, clock 12:30, 1ST DOWN.	Pð
	OU03	#91 C.Meyer kick attempt good (H: #9 S.Kittleman, LS: #85 A.Ortega).	
		Oklahoma 28, Tulsa 7.	
		<i>11 plays, 75 yards, 03:55</i> (12:30) #18 M.Slaba kickoff 63 yards to the OU02 #3 J.Faroog return 20 yards to the OU22 (#25 J.Oliver).	
		ive starts at 12:24	
1-10	OU22	(12:23) No Huddle-Shotgun #8 D.Gabriel pass complete short left to #3 J.Farooq for 37 yards to the TLS41 (#5 K.Parker),	P9
1-10	TI S41	1ST DOWN. (12:09) No Huddle-Shotgun #27 G.Sawchuk rush right for 0 yards to the TLS41 (#0 B.Kopenski; #41 D.Hopkins).	
2-10	TLS41	(11:51) No Huddle-Shotgun #27 G.Sawchuk rush right for 4 yards gain to the TLS37 (#99 E.Rogers; #1 K.Ray).	
3-6	TLS37	(11:15) No Huddle-Shotgun #8 D.Gabriel pass complete short left to #6 L.Bunkley-Shelton for 1 yard to the TLS36 (#11	
4-5	TI S36	D.Jones). (10:47) No Huddle-Shotgun #8 D.Gabriel pass complete short left to #27 G.Sawchuk for 9 yards to the TLS27 (#1 K.Ray),	P10
	. 2000	1ST DOWN.	1.10
		(10:25) No Huddle-Shotgun #8 D.Gabriel pass incomplete deep left to #6 L.Bunkley-Shelton.	
		(10:19) No Huddle-Shotgun #2 J.Barnes rush left for 1 yard loss to the TLS28 (#99 E.Rogers; #1 K.Ray). (09:36) No Huddle-Shotgun #8 D.Gabriel pass complete deep right to #4 N.Anderson for 28 yards to the TLS00	P11
0.11		TOUCHDOWN, clock 09:32, 1ST DOWN.	
	TLS03	#34 Z.Schmit kick attempt good (H: #36 J.Plaster, LS: #50 B.Anderson).	
		Oklahoma 35, Tulsa 7. 8 plays, 78 yards, 02:52	
		(09:32) #34 Z.Schmit kickoff 63 yards to the TLS02 #6 J.Ford return 16 yards to the TLS18 (#10 K.Lewis).	
		starts at 09:28	
		(09:27) No Huddle-Shotgun #23 A.Watkins rush middle for 1 yard loss to the TLS17 (#14 R.Grimes; #28 D.Stutsman). No Huddle-Shotgun #7 C.Williams pass complete short right to #19 D.Williams for 8 yards to the TLS25, End Of Play.	
		(08:44) No Huddle-Shotgun #23 A.Watkins rush middle for 3 yards gain to the TLS28 (#9 G.Williams), 1ST DOWN.	R9
		(08:13) No Huddle-Shotgun #23 A.Watkins rush right for 9 yards gain to the TLS37 (#21 R.Pearson).	DIA
2-1	TLS37	(07:55) No Huddle-Shotgun #23 A.Watkins rush middle for 4 yards gain to the TLS41 (#8 J.Laulu), 1ST DOWN. (07:31) Timeout by TLS.	R10
1-10	TLS41	(07:30) No Huddle-Shotgun #7 C. Williams pass complete short middle to #18 K. Benjamin for 35 yards to the OU24 (#26	P11
1-10	OU24	K.Walker), 1ST DOWN. (07:05) No Huddle-Shotgun #6 J.Ford rush left for 6 yards gain to the OU18 (#28 D.Stutsman).	
2-4	OU18	(06:30) No Huddle-Shotgun #6 J.Ford rush left for 2 yards loss to the OU20 (#8 J.Laulu; #21 R.Pearson).	
3-6	OU20	(06:03) No Huddle-Shotgun #7 C. Williams pass complete short left to #47 E. Hall for 2 yards to the OU18 (#9 G. Williams).	D/A
4-4	OU18	(05:33) No Huddle-Shotgun #7 C.Williams pass complete short right to #19 D.Williams for 18 yards to the OU00 TOUCHDOWN, clock 05:30, 1ST DOWN.	P12
	OU03	#91 C.Meyer kick attempt good (H: #9 S.Kittleman, LS: #85 A.Ortega).	
		Oklahoma 35, Tulsa 14.	
		<i>10 plays, 82 yards, 03:58</i> #18 M.Slaba kickoff 65 yards to the OU00, Touchback.	
Okla	homa dı	ive starts at 05:30	
1-10	OU25	(05:29) No Huddle-Shotgun #8 D.Gabriel pass intercepted by #11 D.Jones at TLS32 QB hurried by #48 O.Ostroski, End Of	
		Play. 1 plays, 0 yards, 00:07	
Tuls	a drive s	starts at 05:23	
		(05:22) No Huddle-Shotgun #6 J.Ford rush middle for 1 yard gain to the TLS33 (#30 T.Ford; #44 K.Gilliam).	
2-9		(04:51) No Huddle-Shotgun #7 C.Williams rush left for 2 yards gain to the TLS35 (#40 E.Downs). (04:09) No Huddle-Shotgun #6 J.Ford rush middle for 5 yards loss to the TLS30 (#28 D.Stutsman).	
4-12	TLS30	(03:38) #29 A.Davies punt 45 yards to the OU25, out of bounds at OU25.	
		3 plays, -2 yards, 01:53	
	OU25	ive starts at 03:30 (03:29) No Huddle-Shotgun #8 D.Gabriel pass complete short left to #3 J.Farooq for 26 yards to the TLS49 (#11 D.Jones),	P12
1-10	0025	1ST DOWN.	112
	TLS49	(03:08) No Huddle-Shotgun #2 J.Barnes rush left for 2 yards gain to the TLS47 (#4 T.Carlisle).	
2-8	TLS47	(02:46) No Huddle-Shotgun #8 D.Gabriel pass complete short right to #3 J.Farooq for 9 yards to the TLS38 (#32 V.Malone), 1ST DOWN.	P13
1-10	TLS38	(02:27) No Huddle-Shotgun #8 D.Gabriel pass complete short right to #12 D.Stoops for 8 yards to the TLS30 (#26	
2-2		Z.Neilsen). (02:00) No Huddle-Shotgun #2 J.Barnes rush middle for 7 yards gain to the TLS23 (#9 K.Williams; #4 T.Carlisle), 1ST	R14
		DOWN.	
	TLS23 TLS11	(01:25) No Huddle-Shotgun #2 J.Barnes rush middle for 12 yards gain to the TLS11 (#9 K.Williams), 1ST DOWN. (00:49) No Huddle-Shotgun #2 J.Barnes rush middle for 5 yards gain to the TLS06 (#1 K.Ray; #8 C.Smith).	R15
1-10	12011	(00:33) Timeout by TLS.	

POWERED BY **genius sports**



2-5	TLS06	(00:32) No Huddle-Shotgun #2 J.Barnes rush right for 1 yard gain to the TLS05 (#1 K.Ray; #24 J.Simon).							
		(00:26) Timeout by OKL.							
3-4	TLS05	(00:25) No Huddle-Shotgun #8 D.Gabriel rush left for 5 yards gain to the TLS00 TOUCHDOWN nullified by penalty, clock							
		00:17 PENALTY OU Holding (#76 J.Sexton) 10 yards from TLS05 to TLS15. NO PLAY.							
3-14	TLS15	PENALTY TLS UNS: Unsportsmanlike Conduct (#99 E.Rogers) 8 yards from TLS15 to TLS07, 1ST DOWN. NO PLAY.	X16						
1-G	TLS07	(00:16) No Huddle-Shotgun #8 D.Gabriel pass incomplete short left to #5 A.Anthony PENALTY TLS Pass Interference (#4	X17						
		T.Carlisle) 5 yards from TLS07 to TLS02, 1ST DOWN. NO PLAY.							
		(00:13) Timeout by TLS.							
1-G	TLS02	(00:10) No Huddle-Shotgun #10 J.Arnold pass incomplete short right to #16 B.Smith.							
2-G	TLS02	(00:08) No Huddle-Shotgun #10 J.Arnold rush middle for 0 yards to the TLS02 (#44 J.Anderson; #99 E.Rogers).							
		(00:02) Timeout by OKL.							
3-G	TLS02	(00:01) #34 Z.Schmit field goal attempt from 20 yards GOOD (H: #36 J.Plaster, LS: #50 B.Anderson), clock 00:00.							
	Oklahoma 38. Tulsa 14.								

		Time		1st D	owns		Conve	ersions			
Summary	Score	Poss	R	Р	Х	Т	3rd	4td	Rushing	Passing	Penalties
Oklahoma	10	06:35	2	5	2	9	1-2	1-1	9-30	7-10-1-118	1-10
Tulsa	14	08:25	3	4	0	7	3-5	1-1	13-34	6-8-0-94	2-13

11 plays, 73 yards, 03:30





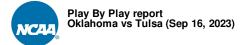
												Atter	dance	: 30855
SECOND QUARTER								OU				TLS		
Score								10				14		
FIRST DOWNS								9				7		
RUSHES-YARDS (NET)							9-30				13-34	Ļ	
PASSING YDS (NET)								118				94		
Passes Cmp-Att-Int								7-10-1				6-8-0)	
TOTAL OFFENSE PLA	YS-YAF	RDS						19-148				21-12	8	
Fumble Returns-Yards								0-0				0-0		
Punt Returns-Yards								0-0				0-0		
Kickoff Returns-Yards								1-20				1-16		
Interception Returns-Ya	rds							0-0				1-0		
Punts (Number-Avg) 0-0.0 1-45.0														
Fumbles-Lost 0-0 0-0														
Penalties-Yards								1-10				2-13		
Possession Time								06:35				08:25	5	
Third-Down Conversions	3							1 of 2				3 of 5	5	
Fourth-Down Conversion	าร							1 of 1				1 of 1	l	
Red-Zone Scores-Chan	ces							1-1				1-1		
OKLAHOMA TULSA														
Rushing	No.	Gain	Loss	Net	TD L	j Avg	Rushing	No.	Gain	Loss	Net	TD	Lg	Avg
Jovantae Barnes	6	27	1	26	0 12	2 4.3	Anthony Watkins	4	16	1	15	0	9	3.8
Gavin Sawchuk	2	4	0	4	0 4	2.0	Tahj Gary	2	10	0	10	0	8	5.0
Jackson Arnold	1	0	0	0	0 0	0.0	Cardell Williams	2	6	0	6	0	4	3.0
							Bill Jackson	1	3	0	3	0	3	3.0
Passing	C-A-I	Y	ds T	DL	ong	Sack	Passing	C-A-	I Y	′ds 1	D	Long	I	Sack
Dillon Gabriel	7-9-1	1	18 ⁻	1	37	0	Cardell Williams	6-8-0) !	94	2	35		0
Jackson Arnold	0-1-0		-)	0	0		Peoplying TAD No Verdo VAO						
Receiving	TAR	No.	Yards	YAC		Long	Receiving	TAR	No.	Yards	YA		TD	Long
Jalil Farooq	3	3	72	58	0	37	Marquis Shoulders	3	2	31	0		1	19
Nic Anderson	1	1	28	1	1	28	Devan Williams	2	2	26	0		1	18
Gavin Sawchuk	1	1	9	8	0	9	Kamdyn Benjamin	1	1	35	21		0	35
Drake Stoops	1	1	8	8	0	8	Ethan Hall	1	1	2	0		0	2
Punting	No.	Yds	Avg	Long	In20) TB	Punting	No.	Yds	Avg	Lon	•	In20	тв
							Angus Davies	1	45	45.0	45		0	0
Punt Returns	No.		Yards	TC		Long	Punt Returns	No.		Yards		D	Lo	ong
Kick Returns	No.		Yards	TC		Long	Kick Returns	No.		Yards		D		ong
Jalil Farooq	1		20	0		20	Jordan Ford	1	-	16		0		16
Tackles			Tackles	UA-		Total	5	Sacks		TFL				
Danny Stutsman	3-1		4		0.0	1.5	Kendarin Ray	1-4		5		0.0		0.5
Gentry Williams	2-0		2		0.0	0.0	Everitt Rogers	0-3 3				0.0		0.5
Jonah Laulu	1-1		2		0.0	0.5	Demarco Jones 2-0 2 0.0						0.0	
Makari Vickers	1-1		2	C	0.0	0.0	Kanion Williams	1-1		2		0.0		0.0
Qtr Time Scoring PI	•													V-H
2nd 12.30 TIS _ #4 M	01	ara 10 .	d noon fr	om #7 (Williams	(#91 C.M	eyer kick), 11-75, 03:55							0-7
						•	• // ·							
2nd 09:32 OU - #4 N.A	Anderso	n 28 yd	pass from	m #8 D.C	Gabriel (#	34 Z.Schn	it kick), 8-78, 02:52							7-7
2nd 09:32 OU - #4 N./ 2nd 05:30 TLS - #19 E 2nd 00:00 OU - #34 Z.	Anderso D.Willian	n 28 yd ns 18 y	pass from d pass from	m #8 D.0 om #7 C.	Gabriel (#	34 Z.Schn	it kick), 8-78, 02:52							7-7 7-14 10-14



3rd Quarter

		3rd Quarter	
Tula	a duiva a	(15:00) #34 Z.Schmit kickoff 65 yards to the TLS00, Touchback.	
		s tarts at 15:00 (14:59) No Huddle-Shotgun #23 A.Watkins rush middle for 5 yards gain to the TLS30 (#5 W.Washington).	
2-5	TLS30	(14:37) No Huddle-Shotgun #23 A.Watkins rush left for 2 yards loss to the TLS28 (#40 E.Downs; #5 W.Washington).	
		PENALTY TLS False Start (#56 W.Farniok) 5 yards from TLS28 to TLS23. NO PLAY.	D10
3-12	11523	(13:59) No Huddle-Shotgun #7 C.Williams pass complete deep middle to #19 D.Williams for 26 yards to the TLS49 (#5 W.Washington), 1ST DOWN.	P13
1-10	TLS49	(13:16) Shotgun #7 C.Williams pass complete deep left to #18 K.Benjamin for 26 yards to the OU25, out of bounds at OU25, 1ST DOWN.	P14
1-10	OU25	(12:44) Shotgun #8 T.Gary rush left for 1 yard loss to the OU26 (#28 D.Stutsman; #34 A.Adebawore).	
	OU26	(12:10) Shotgun #3 B.Jackson rush middle for 3 yards gain to the OU23 (#95 D.Terry).	
3-8	OU23	(11:36) Shotgun #7 C.Williams pass complete short left to #4 M.Shoulders for 21 yards to the OU02 (#21 R.Pearson), 1ST DOWN.	P15
1-G	OU02	(11:11) Shotgun #3 B.Jackson rush middle for 0 yards to the OU02 (#28 D.Stutsman; #21 R.Pearson).	
	OU02	(10:40) Shotgun #23 A.Watkins rush middle for 0 yards to the OU02 (#26 K.Walker; #94 I.Coe).	
	OU02 OU02	(10:01) Shotgun #7 C.Williams pass incomplete short right to #4 M.Shoulders broken up by #22 P.Bowen. (09:55) #91 C.Meyer field goal attempt from 21 yards GOOD (H: #9 S.Kittleman, LS: #85 A.Ortega), clock 09:54.	
	0002	Oklahoma 38, Tulsa 17.	
		11 plays, 73 yards, 05:06	
		(09:54) #18 M.Slaba kickoff 61 yards to the OU04 #3 J.Farooq return 23 yards to the OU27 (#33 W.Alexander; #26 Z.Neilsen).	
Okla	homa dr	ive starts at 09:46	
	OU27		
2-2 2-7	OU35 OU30	PENALTY OU False Start (#3 J.Farooq) 5 yards from OU35 to OU30. NO PLAY. (09:16) No Huddle-Shotgun #27 G.Sawchuk rush middle for 3 yards gain to the OU33 (#1 K.Ray; #99 E.Rogers).	
3-4	OU33	(08:49) No Huddle-Shotgun #8 D.Gabriel pass complete short left to #5 A.Anthony for 8 yards to the OU41 (#13	P18
	0.1.4.4	N.Campbell), 1ST DOWN.	D/A
	OU41	(08:30) No Huddle-Shotgun #8 D.Gabriel pass complete short right to #5 A.Anthony for 17 yards to the TLS42, End Of Play, 1ST DOWN.	P19
1-10	TLS42	(07:55) No Huddle-Shotgun #8 D.Gabriel pass complete short left to #27 G.Sawchuk for 0 yards to the TLS42 (#8 C.Smith; #32 V.Malone).	
2-10	TLS42	(07:17) No Huddle-Shotgun #8 D.Gabriel pass complete short right to #4 N.Anderson for 42 yards to the TLS00	P20
	TLS03	TOUCHDOWN, clock 07:08, 1ST DOWN. #34 Z.Schmit kick attempt good (H: #36 J.Plaster, LS: #50 B.Anderson).	
		Oklahoma 45, Tulsa 17.	
		6 plays, 73 yards, 02:38	
Tulsa	a drive s	(07:08) #34 Z.Schmit kickoff 65 yards to the TLS00, Touchback. starts at 07:08	
		(07:07) Shotgun #7 C.Williams pass incomplete short middle QB hurried by #33 M.Stripling PENALTY TLS Intentional Grounding (#7 C.Williams).	
		(06:49) Shotgun #6 J.Ford rush middle for 2 yards loss to the TLS10 (#94 I.Coe; #56 G.Halton).	
3-25	TLS10	(06:31) Shotgun #7 C.Williams sacked for loss of 2 yards to the TLS12 (#7 J.Kanak), fumble by #7 C.Williams recovered by	
4-28	TLS07	TLS #7 C.Williams at TLS12, End Of Play PENALTY TLS Delay Of Game 5 yards from TLS12 to TLS07. (05:34) #29 A.Davies punt 35 yards to the TLS42, out of bounds at TLS42.	
		3 plays, -18 yards, 01:39	
		ive starts at 05:29 (05:28) No Huddle-Shotgun #8 D.Gabriel pass complete short middle to #3 J.Farooq for 12 yards to the TLS30 (#95	P21
1-10	12042	R.Jackson Jr.), 1ST DOWN.	121
		(05:02) No Huddle-Shotgun #17 J.Pettaway rush right for 10 yards gain to the TLS20 (#41 D.Hopkins), 1ST DOWN.	R22
1-10	TLS20	(04:39) No Huddle-Shotgun #8 D.Gabriel pass complete short middle to #82 G.Freeman for 3 yards loss to the TLS23 (#3 R.Ellis; #9 K.Williams).	
2-13	TLS23	(04:10) No Huddle-Shotgun #10 J.Arnold pass incomplete deep left to #82 G.Freeman broken up by #4 T.Carlisle.	
3-13	TLS23	(04:02) Timeout by OKL. (04:01) No Huddle-Shotgun #8 D.Gabriel pass complete short left to #12 D.Stoops for 16 yards to the TLS07 (#9 K.Williams;	P23
1-G	TLS07	#4 T.Carlisle), 1ST DOWN. (03:45) No Huddle-Shotgun #8 D.Gabriel pass complete short left to #12 D.Stoops for 6 yards to the TLS01 (#41	
		D.Hopkins), out of bounds. (03:24) No Huddle-Shotgun #2 J.Barnes rush left for 1 yard gain to the TLS00 TOUCHDOWN, clock 03:23.	
2-G		#34 Z.Schmit kick attempt good (H: #36 J.Plaster, LS: #50 B.Anderson).	
		Oklahoma 52, Tulsa 17.	
		<i>7 plays, 42 yards, 02:06</i> (03:23) #46 G.Marshall kickoff 59 yards to the TLS06 fair catch by #6 J.Ford at TLS06.	
		starts at 03:23	
1-10 2-0	TLS25	(03:22) Shotgun #23 A.Watkins rush middle for 1 yard gain to the TLS26 (#28 D.Stutsman; #88 J.Kelley). (02:58) Shotgun #7 C.Williams sacked for loss of 10 yards to the TLS16 (#34 A.Adebawore).	
3-19	TLS16	(02:21) No Huddle-Shotgun #7 C.Williams pass intercepted by #12 K.Lawrence at OU50 QB hurried by #56 G.Halton #12	
		K.Lawrence return 0 yards to the OU50 (#4 M.Shoulders), out of bounds.	
Okla	homa dr	ive starts at 02:15	
		(02:14) No Huddle-Shotgun #10 J.Arnold pass complete deep right to #4 N.Anderson for 50 yards to the TLS00	P24
		TOUCHDOWN, clock 02:07, 1ST DOWN.	
	11203	#34 Z.Schmit kick attempt good (H: #36 J.Plaster, LS: #50 B.Anderson). Oklahoma 59, Tulsa 17.	
l			

POWERED BY genius sports



R16

1 plays, 50 yards, 00:08

(02:07) #46 G.Marshall kickoff 65 yards to the TLS00, Touchback.

l ulsa	drive	starts at	02:07
		(00.07)	The second by OI/I

(02:07) Timeout by OKL. 1-10 TLS25 (02:06) No Huddle-Shotgun #8 T.Gary rush middle for 0 yards to the TLS25 (#11 K.McKinzie).

2-10 TLS25 (01:40) No Huddle-Shotgun #7 C.Williams pass complete short middle to #80 C.Powers for 8 yards to the TLS33 (#11 K.McKinzie).

3-2 TLS33 (01:07) No Huddle-Shotgun #8 T.Gary rush left for 3 yards gain to the TLS36 (#10 K.Lewis), 1ST DOWN.

1-10 TLS36 (00:26) No Huddle-Shotgun #7 C.Williams pass incomplete deep right to #15 C.Chester broken up by #22 P.Bowen.
 2-10 TLS36 (00:21) No Huddle-Shotgun #8 T.Gary rush middle for 0 yards to the TLS36 (#94 I.Coe; #22 P.Bowen).

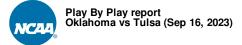
		Time 1st Downs					Conve	rsions			
Summary	Score	Poss	R	Р	Х	Т	3rd	4td	Rushing	Passing	Penalties
Oklahoma	21	05:00	1	6	0	7	2-2	0-0	3-14	10-11-0-156	1-5
Tulsa	3	10:00	1	3	0	4	3-6	0-0	1414	4-7-1-81	3-10





THIRD QUARTER									OU				TLS		
Score									21				3		
FIRST DOWNS									7				4		
RUSHES-YARDS (NET	Г)									1414					
PASSING YDS (NET)										81					
Passes Cmp-Att-Int								1	0-11-0				4-7-1		
TOTAL OFFENSE PL	AYS-YAF	RDS						1	14-170				21-67	,	
Fumble Returns-Yards									0-0				0-0		
Punt Returns-Yards									0-0				0-0		
Kickoff Returns-Yards									1-23				0-0		
Interception Returns-Yards									1-0				0-0		
Punts (Number-Avg)									0-0.0				1-35.0)	
Fumbles-Lost									0-0				1-0		
Penalties-Yards									1-5				3-10		
Possession Time									05:00				10:00)	
Third-Down Conversion	IS								2 of 2				3 of 6	6	
Fourth-Down Conversion	ons								0 of 0				0 of 0)	
Red-Zone Scores-Chan									1-1				1-1		
	OKLAHOMA								TUL	SA					
Rushing	No.	Gain	Loss	Net	TD	Lg	Avg	Rushing	No.	Gain	Loss	Net	TD	Lg	Avg
Jaquaize Pettaway	1	10	0	10	0	10	10.0	Anthony Watkins	4	6	2	4	0	5	1.0
Gavin Sawchuk	1	3	0	3	0	3	3.0	Bill Jackson	2	3	0	3	0	3	1.5
	1	1	0	1	1	1	1.0	Tahj Gary	4	3	1	2	0	3	0.5
Jovantae Barnes	I	I	0				1.0								
								Jordan Ford	1	0	2	-2	0	0	-2.0
Passing	C-A-I	Ŷ	ds T	D	Long		Sack	Jordan Ford Passing	1 C-A-	0 I Y	2 ds T	-2 D	Long	0	-2.0 Sack
Passing Dillon Gabriel	C-A-I 9-9-0	Y	ds T 06	D	Long 42		Sack 0	Jordan Ford	1	0 I Y	2 ds T	-2		0	-2.0
Passing	C-A-I 9-9-0 1-2-0	Y 1	ds T 06 50	D 1	Long 42 50		Sack	Jordan Ford Passing Cardell Williams	1 C-A- 4-7-1	0 Y	2 I ds T 31	-2 D	Long 26	0	-2.0 Sack
Passing Dillon Gabriel Jackson Arnold Receiving	C-A-I 9-9-0 1-2-0 TAR	۲ 1 5 No.	ds T 06 50 Yards	р 1 1 УА	Long 42 50 C TI	D	Sack 0 0 Long	Jordan Ford Passing Cardell Williams Receiving	1 C-A- 4-7-1 TAR	0 Y 8	2 Ids T 31 Yards	-2 D 0 YA	Long 26	0 I TD	-2.0 Sack 3 Long
Passing Dillon Gabriel Jackson Arnold Receiving Nic Anderson	C-A-I 9-9-0 1-2-0 TAR 2	۲ 1 8 No. 2	ds T 06 50 Yards 92	D 1 1 YA 47	Long 42 50 C TI 7 2	D	Sack 0 0 Long 50	Jordan Ford Passing Cardell Williams Receiving Devan Williams	1 C-A- 4-7-1 TAR 1	0 Y 	2 ds T 31 Yards 26	-2 7 D 0 Y /	26	0 J TD 0	-2.0 Sack 3 Long 26
Passing Dillon Gabriel Jackson Arnold Receiving Nic Anderson Andrel Anthony	C-A-I 9-9-0 1-2-0 TAR 2 2	Y 1 8 No. 2 2	ds T 06 50 Yards 92 25	р 1 1 УА 47 1	Long 42 50 C TI 2 0	D 2	Sack 0 0 Long 50 17	Jordan Ford Passing Cardell Williams Receiving Devan Williams Kamdyn Benjamin	1 C-A- 4-7-1 TAR 1 1	0 Y 8 	2 ds T 31 Yards 26 26 26	-2 7 D 0 Y / 2 2	Long 26	0 J TD 0 0	-2.0 Sack 3 Long 26 26
Passing Dillon Gabriel Jackson Arnold Receiving Nic Anderson Andrel Anthony Drake Stoops	C-A-I 9-9-0 1-2-0 TAR 2 2 2 2	Y 1 8 No. 2 2 2 2	ds T 06 50 Yards 92 25 22	р 1 1 1 47 47 1 5	Long 42 50 C TI 2 0 0	D 2	Sack 0 0 50 17 16	Jordan Ford Passing Cardell Williams Receiving Devan Williams Kamdyn Benjamin Marquis Shoulders	1 C-A- 4-7-1 TAR 1 1 3	0 Y { No. 1 1 1 1	2 31 Yards 26 21	-2 7 D 0 Y / 2 2	Long 26	0 J TD 0 0 0	-2.0 Sack 3 Long 26 26 21
Passing Dillon Gabriel Jackson Arnold Receiving Nic Anderson Andrel Anthony Drake Stoops Jaill Farooq	C-A-I 9-9-0 1-2-0 TAR 2 2 2 2 2 2	Y 1 5 No. 2 2 2 2 2 2	ds T 06 50 Yards 92 25	р 1 1 УА 47 1	Long 42 50 C TI 2 0 0 0 3 0	D	Sack 0 0 Long 50 17 16 12	Jordan Ford Passing Cardell Williams Receiving Devan Williams Kamdyn Benjamin Marquis Shoulders Colby Powers	1 C-A- 4-7-1 TAR 1 1 3 1	0 Y No. 1 1 1 1 1	2 ds T 31 Yards 26 26 26	-2 7 D 0 Y / 2 2	Long 26	0 J T D 0 0 0 0 0	-2.0 Sack 3 Long 26 26 21 8
Passing Dillon Gabriel Jackson Arnold Receiving Nic Anderson Andrel Anthony Drake Stoops	C-A-I 9-9-0 1-2-0 TAR 2 2 2 2	Y 1 8 No. 2 2 2 2	ds T 06 50 Yards 92 25 22	р 1 1 1 47 47 1 5	Long 42 50 C TI 7 2 0 0 0 8 0	D 2	Sack 0 0 50 17 16	Jordan Ford Passing Cardell Williams Receiving Devan Williams Kamdyn Benjamin Marquis Shoulders Colby Powers Punting	1 C-A- 4-7-1 TAR 1 1 3 1 No.	0 No. 1 1 1 1 Yds	2 31 Yards 26 26 21 8 Avg	-2 D Y 2 2 3 Lor	Long 26 AC 4 2 4 3 3 9	0 TD 0 0 0 0 0 0 1n20	-2.0 Sack 3 Long 26 26 21 21 8 8 TB
Passing Dillon Gabriel Jackson Arnold Receiving Nic Anderson Andrel Anthony Drake Stoops Jalil Farooq Punting	C-A-I 9-9-0 1-2-0 TAR 2 2 2 2 2 2	Y 1 5 No. 2 2 2 2 2 2	ds T 06 50 Yards 92 25 22 20	D 1 1 47 1 5 23 Lon	Long 42 50 C TI 2 0 0 0 3 0 0 3 0 0 9 0 1 r	D	Sack 0 0 Long 50 17 16 12	Jordan Ford Passing Cardell Williams Receiving Devan Williams Kamdyn Benjamin Marquis Shoulders Colby Powers Punting Angus Davies	1 C-A- 4-7-1 TAR 1 1 3 1 No. 1	0 Y No. 1 1 1 1 1	2 31 Yards 26 26 21 8	-2 0 Y/	Long 26 AC 4 2 4 3 3 9	0 J T D 0 0 0 0 0	-2.0 Sack 3 Long 26 26 21 8
Passing Dillon Gabriel Jackson Arnold Receiving Nic Anderson Andrel Anthony Drake Stoops Jaill Farooq	C-A-I 9-9-0 1-2-0 TAR 2 2 2 2 2 2	Y 1 5 No. 2 2 2 2 2 2	ds T 06 50 Yards 92 25 22 20	D 1 1 47 1 5 23 Lon	Long 42 50 C TI 7 2 0 0 0 8 0	D 2 9 9 120	Sack 0 0 Long 50 17 16 12	Jordan Ford Passing Cardell Williams Receiving Devan Williams Kamdyn Benjamin Marquis Shoulders Colby Powers Punting	1 C-A- 4-7-1 TAR 1 1 3 1 No.	0 No. 1 1 1 1 Yds	2 31 Yards 26 26 21 8 Avg	-2 D Y 2 2 2 2 2 2 2 3 Lor 35	Long 26 AC 4 2 4 3 3 9	0 J TD 0 0 0 0 0 J In20 0	-2.0 Sack 3 Long 26 26 21 21 8 8 TB
Passing Dillon Gabriel Jackson Arnold Receiving Nic Anderson Andrel Anthony Drake Stoops Jalil Farooq Punting	C-A-I 9-9-0 1-2-0 TAR 2 2 2 2 2 2 2 No.	Y 1 5 No. 2 2 2 2 2 2	ds T 06 50 92 25 22 20 Avg	D 1 1 47 47 1 5 23 Lon T	Long 42 50 C TI 2 0 0 0 3 0 0 3 0 0 9 0 1 r	D))) 120	Sack 0 0 50 17 16 12 TB	Jordan Ford Passing Cardell Williams Receiving Devan Williams Kamdyn Benjamin Marquis Shoulders Colby Powers Punting Angus Davies	1 C-A- 4-7-1 TAR 1 1 3 1 No. 1	0 No. 1 1 1 1 Yds	2 31 Yards 26 26 21 8 4vg 35.0	-2 0 7 2 2 2 2 2 2 2 3 5 5 5 5 5 5 5 5 5 5 5 5	Long 26 AC 4 2 4 3 3 3 5	0 J D D D D D D D D D D D D D D D D D D	-2.0 Sack 3 Long 26 21 21 8 21 8 7 B
Passing Dillon Gabriel Jackson Arnold Receiving Nic Anderson Andrel Anthony Drake Stoops Jalil Farooq Punting Kick Returns Jalil Farooq	C-A-I 9-9-0 1-2-0 TAR 2 2 2 2 2 2 2 No. No. No. 1	Y 1 2 2 2 2 2 Yds	ds T 06 50 92 25 22 20 Avg Yards	D 1 1 47 47 1 5 23 Lon T T	Long 42 50 C TI 2 0 0 0 8 0 0 0 8 0 0 0 8 0 0 0 8 0 0 7 2 7 2 0 0 0 0 0 8 0 0 7 7 7 2 7 7 7 2 7 7 7 7 7 7 7 7 7 7	D 2 3 120 Lu Lu	Sack 0 0 50 17 16 12 TB ong 23	Jordan Ford Passing Cardell Williams Receiving Devan Williams Kamdyn Benjamin Marquis Shoulders Colby Powers Punting Angus Davies Punt Returns Kick Returns	1 C-A- 4-7-1 1 1 3 1 No. 1 No. No. No.	0 No. 1 1 1 1 Yds 35	2 31 Yards 26 26 21 8 Avg 35.0 Yards	-2 0 7 2 2 2 2 2 2 2 3 5 5 5 5 5 5 5 5 5 5 5 5	Long 26 AC 4 2 4 3 3 3 5 5 TD	0 J D D D D D D D D D D D D D D D D D D	-2.0 Sack 3 Long 26 26 21 8 TB 0 0 ong ong
Passing Dillon Gabriel Jackson Arnold Receiving Nic Anderson Andrel Anthony Drake Stoops Jalil Farooq Punting Punt Returns Kick Returns	C-A-I 9-9-0 1-2-0 TAR 2 2 2 2 2 2 2 No. No.	Y 1 2 2 2 2 2 Yds	ds T 06 50 Yards 92 25 22 20 Avg Yards Yards Yards Yards	T 1 1 47 47 5 23 Long T ()	Long 42 50 C TI 2 0 0 0 0 3 0 0 0 3 0 0 0 5 0 0 5 0 1 7 7 7 7 7 7 7 7 7 7 7 7 7 7 7 7 7 7	D 2 3 120 Lu Lu	Sack 0 0 50 17 16 12 TB ong ong	Jordan Ford Passing Cardell Williams Receiving Devan Williams Kamdyn Benjamin Marquis Shoulders Colby Powers Punting Angus Davies Punt Returns	1 C-A- 4-7-1 1 1 3 1 No. 1 No.	0 No. 1 1 1 1 Yds 35	2 31 Yards 26 26 21 8 Avg 35.0 Yards	-2 0 7 2 2 2 2 2 2 3 5 3 5 	Long 26 AC 4 2 4 3 3 3 5 5 TD	0 J D D D D D D D D D D D D D D D D D D	-2.0 Sack 3 Long 26 26 21 8 TB 0 0
Passing Dillon Gabriel Jackson Arnold Receiving Nic Anderson Andrel Anthony Drake Stoops Jalil Farooq Punting Kick Returns Jalil Farooq	C-A-I 9-9-0 1-2-0 TAR 2 2 2 2 2 2 2 No. No. No. 1	Y 1 2 2 2 2 2 Yds	ds T 06 50 Yards 92 25 22 20 Avg Yards 23	D 1 1 47 1 5 23 Lon T T ((S	Long 42 50 C TI 2 0 0 0 3 0 0 3 0 0 5 0 1 TD 0	D 2 3 120 Lu Lu	Sack 0 0 50 17 16 12 TB ong 23	Jordan Ford Passing Cardell Williams Receiving Devan Williams Kamdyn Benjamin Marquis Shoulders Colby Powers Punting Angus Davies Punt Returns Kick Returns	1 C-A- 4-7-1 1 1 3 1 No. 1 No. No. No.	0 No. 1 1 1 1 Yds 35 A	2 31 Yards 26 26 21 8 Avg 35.0 Yards Yards	-2 0 7 2 2 2 2 2 2 3 5 3 5 	Long 26 AC 4 4 2 4 3 3 5 TD TD	0 J D D D D D D D D D D D D D D D D D D	-2.0 Sack 3 Long 26 26 21 8 TB 0 0 ong ong
Passing Dillon Gabriel Jackson Arnold Receiving Nic Anderson Andrel Anthony Drake Stoops Jalil Farooq Punt Returns Kick Returns Jalil Farooq Tackles Danny Stutsman Isaiah Coe	C-A-I 9-9-0 1-2-0 TAR 2 2 2 2 2 2 No. No. No. 1 UA-A	Y 1 2 2 2 2 2 Yds	ds T 06 50 Yards 92 25 22 20 Avg Yards 23 Total	D 1 1 47 1 5 23 Long T T (S	Long 42 50 C TI 2 0 0 3 0 0 5 0 0 5 0 5 0 5 6 6 6 6 6 6 6 6 6 7 7 7 7 7 7 7 7 7 7	D 2 3 120 Lu Lu	Sack 0 0 0 0 10 50 17 16 12 TB ong 23 TFL	Jordan Ford Passing Cardell Williams Receiving Devan Williams Kamdyn Benjamin Marquis Shoulders Colby Powers Punting Angus Davies Punt Returns Kick Returns Tackles Coleton Smith Dorian Hopkins	1 C-A- 4-7-1 1 1 3 1 No. 1 No. No. No. UA-	0 No. 1 1 1 1 1 Yds 35 A	2 31 Yards 26 26 21 8 4vg 35.0 Yards Yards Yards	-2 0 7 2 2 2 2 2 2 3 5 3 5 	Long 26 AC 4 2 4 3 3 3 5 TD TD TD Sacks	0 J D D D D D D D D D D D D D D D D D D	-2.0 Sack 3 Long 26 26 21 8 21 8 TB 0 0 oong 0 oong
Passing Dillon Gabriel Jackson Arnold Receiving Nic Anderson Andrel Anthony Drake Stoops Jalil Farooq Punt Returns Kick Returns Jalil Farooq Tackles Danny Stutsman Isaiah Coe	C-A-I 9-9-0 1-2-0 TAR 2 2 2 2 2 2 2 No. No. No. 1 UA-A 0-3	Y 1 2 2 2 2 2 Yds	ds T 06 50 Yards 92 25 22 20 Avg Yards 23 Total 3	D 1 1 47 1 5 23 Long T T T	Long 42 50 C TI 2 0 0 3 0 0 g Ir D 0 5 0 5 6 0 5 6 0 5 5 0 0	D 2 3 120 Lu Lu	Sack 0 0 50 17 16 12 TB ong ong 0.5 0.5 0.5 0.5	Jordan Ford Passing Cardell Williams Receiving Devan Williams Kamdyn Benjamin Marquis Shoulders Colby Powers Punting Angus Davies Punt Returns Kick Returns Tackles Coleton Smith	1 C-A- 4-7-1 1 1 3 1 No. 1 No. No. UA- 1-1	0 No. 1 1 1 1 Yds 35 A	2 33 Yards 26 26 26 21 8 4vg 35.0 Yards Yards Yards 2	-2 0 7 2 2 2 2 2 2 3 5 3 5 	Long 26 AC 4 3 9 5 TD TD 5 5 TD 5 5 5 5 7 5 7 5 7 5 7 5 7 5 7 5 7 5 7	0 J D D D D D D D D D D D D D D D D D D	-2.0 Sack 3 26 26 21 8 21 8 21 8 0 0 0 0 0 0 0 0 0 0 0 0 0 0 0 0
Passing Dillon Gabriel Jackson Arnold Receiving Nic Anderson Andrel Anthony Drake Stoops Jalil Farooq Punting Kick Returns Jalil Farooq Tackles	C-A-I 9-9-0 1-2-0 Z 2 2 2 No. No. No. 1 UA-J 0-3 0-3	Y 1 2 2 2 2 2 Yds	ds T 06 50 92 25 22 20 Avg 24 Yards 23 Total 3 3 3	D 1 1 47 1 5 23 Long T T (S	Long 42 50 C TI 2 0 0 3 0 0 3 0 0 0 5 0 0 5 0 0 5 0 0 5 0 0 5 0 0 0 5 0 0 0 5 0 0 0 5 0	D 2 3 120 Lu Lu	Sack 0 0 0 50 17 16 12 TB ong ong 0.5 0.5	Jordan Ford Passing Cardell Williams Receiving Devan Williams Kamdyn Benjamin Marquis Shoulders Colby Powers Punting Angus Davies Punt Returns Kick Returns Tackles Coleton Smith Dorian Hopkins	1 C-A- 4-7-1 1 1 3 1 No. 1 No. 1 No. UA- UA- 1-1 2-0	0 No. 1 1 1 1 Yds 35 A	2 33 Yards 26 26 26 21 8 Avg 35.0 Yards Yards Yards 2 2 2	-2 0 7 2 2 2 2 2 2 3 5 3 5 	Long 26 AC 4 3 9 5 TD TD 5 5 TD 5 5 7 5 7 5 7 7 0.0 0.0	0 J D D D D D D D D D D D D D D D D D D	-2.0 Sack 3 26 26 21 8 7 B 0 0 0 0 0 5 0 0 0 0 0 0 0 0 0 0 0 0 0
Passing Dillon Gabriel Jackson Arnold Receiving Nic Anderson Andrel Anthony Drake Stoops Jalil Farooq Punting Kick Returns Jalil Farooq Punt Returns Kick Returns Jalil Farooq Danny Stutsman Isaiah Coe Woodi Washington	C-A-I 9-9-0 1-2-0 TAR 2 2 2 2 2 No. No. No. 1 UA-A 0-3 0-3 2-1 1-1	Y 1 2 2 2 2 2 Yds	ds T 06 50 Yards 92 25 22 20 Avg Yards 23 Yards 23 Total 3 3 3 3 3 3 3	D 1 1 47 1 5 23 Long T T (S	Long 42 50 C TI 2 0 0 0 3 0 0 0 0 0 0 0 0 0 0 0 0 0 0 0	D 2 3 120 Lu Lu	Sack 0 0 50 17 16 12 TB ong ong 0.5 0.5 0.5 0.5	Jordan Ford Passing Cardell Williams Receiving Devan Williams Kamdyn Benjamin Marquis Shoulders Colby Powers Punting Angus Davies Punt Returns Kick Returns Tackles Coleton Smith Dorian Hopkins Kanion Williams	1 C-A- 4-7-1 1 1 3 1 No. 1 No. 1 No. 1 No. UA- 1-1 2-0 0-2	0 No. 1 1 1 1 Yds 35 A	2 31 Yards 26 26 21 8 Avg 35.0 Yards Yards Yards 2 2 2 2 2	-2 0 7 2 2 2 2 2 2 3 5 3 5 	Long 26 AC 5 TD 5 TD 5 TD 5 C 0.0 0.0 0.0 0.0	0 J D D D D D D D D D D D D D D D D D D	-2.0 Sack 3 Long 26 26 21 8 TB 0 0 0 0 0 0 0 0 0 0.0 0.0 0.0 0.5
Passing Dillon Gabriel Jackson Arnold Receiving Nic Anderson Andrel Anthony Drake Stoops Jalil Farooq Punting Kick Returns Jalil Farooq Punt Returns Kick Returns Jalil Farooq Punt Stutsman Isaiah Coe Woodi Washington Adepoju Adebawore	C-A-I 9-9-0 1-2-0 TAR 2 2 2 2 2 No. No. 1 UA- <i>I</i> 0-3 0-3 0-3 2-1 1-1	Y 1 2 2 2 2 Yds	ds T 06 50 92 25 22 20 Avg 4 Yards 23 Total 3 3 3 2 2	D 1 1 47 1 5 23 Long T T ((S	Long 42 50 C TI 2 0 0 3 0 0 g Ir 0 5 0 0 5 0 0 5 6 0 0 0 0 0 0 0 0 1.0	D 2 3 120 Lu Lu	Sack 0 0 50 17 16 12 TB ong ong 0.5 0.5 0.5 0.5	Jordan Ford Passing Cardell Williams Receiving Devan Williams Kamdyn Benjamin Marquis Shoulders Colby Powers Punting Angus Davies Punt Returns Kick Returns Tackles Coleton Smith Dorian Hopkins Kanion Williams	1 C-A- 4-7-1 1 1 3 1 No. 1 No. 1 No. 1 No. UA- 1-1 2-0 0-2	0 No. 1 1 1 1 Yds 35 A	2 31 Yards 26 26 21 8 Avg 35.0 Yards Yards Yards 2 2 2 2 2	-2 0 7 2 2 2 2 2 2 3 5 3 5 	Long 26 AC 5 TD 5 TD 5 TD 5 C 0.0 0.0 0.0 0.0	0 J D D D D D D D D D D D D D D D D D D	-2.0 Sack 3 26 26 21 8 TB 0 0 0 0 0 0 0 0 0 0 0 0 0 0 0 0 0 0
Passing Dillon Gabriel Jackson Arnold Receiving Nic Anderson Andrel Anthony Drake Stoops Jalil Farooq Punting Kick Returns Jalil Farooq Tackles Danny Stutsman Isaiah Coe Woodi Washington Adepoju Adebawore Qtr Time Scoring P	C-A-I 9-9-0 1-2-0 7AR 2 2 2 2 2 2 No. No. 1 UA-A 0-3 0-3 0-3 2-1 1-1 1ay C.Meyer	Y 1 2 2 2 2 Yds	ds T 06 50 92 25 22 20 Avg 92 Yards 23 Total 3 3 2 FG, 11-73	D 1 1 47 1 5 23 Long T T () 3, 05:06	Long 42 50 C TI 2 0 0 3 0 0 g Ir D 0 5 0 0 5 acks 0.0 0.0 0.0 1.0	D)) 120 L(Sack 0 0 0 10 50 17 16 12 TB ong 001 23 TFL 0.5 0.5 0.5 1.5	Jordan Ford Passing Cardell Williams Receiving Devan Williams Kamdyn Benjamin Marquis Shoulders Colby Powers Punting Angus Davies Punt Returns Kick Returns Kick Returns Coleton Smith Dorian Hopkins Kanion Williams Everitt Rogers	1 C-A- 4-7-1 1 1 3 1 No. 1 No. 1 No. 1 No. UA- 1-1 2-0 0-2	0 No. 1 1 1 1 Yds 35 A	2 31 Yards 26 26 21 8 Avg 35.0 Yards Yards Yards 2 2 2 2 2	-2 0 7 2 2 2 2 2 2 3 5 3 5 	Long 26 AC 5 TD 5 TD 5 TD 5 C 0.0 0.0 0.0 0.0	0 J D D D D D D D D D D D D D D D D D D	-2.0 Sack 3 26 26 21 8 7 B 00 00 00 00 00 0.0 0.0 0.0 0.0 0.0 0.
Passing Dillon Gabriel Jackson Arnold Receiving Nic Anderson Andrel Anthony Drake Stoops Jalil Farooq Punting Kick Returns Jalil Farooq Punt Returns Kick Returns Jalil Farooq Tackles Danny Stutsman Isaiah Coe Woodi Washington Adepoju Adebawore Qtr Time 3rd<09:54	C-A-I 9-9-0 1-2-0 Z 2 2 2 2 No. No. No. 1 UA-/ 0-3 0-3 2-1 1-1 Iay C.Meyer Anderson	Y 1 2 2 2 2 2 Yds 2 Yds 2 1 yd 1 0 42 yd	ds T 06 50 92 25 22 20 Avg 4 Yards 23 Total 3 3 2 FG, 11-73 pass fro	D 1 1 47 1 5 23 Long T T () S 8, 05:06 m #8 D.	Long 42 50 C TI 2 0 0 3 0 0 0 5 0 0 5 0 0 5 0 0 5 0 0 5 0 0 5 0 0 5 0 0 5 0 0 5 0 0 5 0 0 5 0	D 2 3 3 3 3 3 3 4 5 4 3 4 3 4 3 4 3 4 3 4 3	Sack 0 0 Long 50 17 16 12 TB 000 23 TFL 0.5 0.5 0.5 0.5 1.5 4 Z.Schmit	Jordan Ford Passing Cardell Williams Receiving Devan Williams Kamdyn Benjamin Marquis Shoulders Colby Powers Punting Angus Davies Punt Returns Kick Returns Kick Returns Coleton Smith Dorian Hopkins Kanion Williams Everitt Rogers	1 C-A- 4-7-1 1 1 3 1 No. 1 No. 1 No. 1 No. UA- 1-1 2-0 0-2	0 No. 1 1 1 1 Yds 35 A	2 31 Yards 26 26 21 8 Avg 35.0 Yards Yards Yards 2 2 2 2 2	-2 0 7 2 2 2 2 2 2 3 5 3 5 	Long 26 AC 5 TD 5 TD 5 TD 5 C 0.0 0.0 0.0 0.0	0 J D D D D D D D D D D D D D D D D D D	-2.0 Sack 3 26 26 21 8 7 B 00 00 00 00 00 0.0 0.0 0.0 0.0 0.0 0.





1+h 0

							4th Q	uarter				
0.40	TI 000	(02:07) Timeou										
3-10	TLS36	(14:59) No Huo TLS04 (#7 C.V		un #7 C	. williams	s pass in	itercepte	a by #30 T.F	ord at TLS	30 #30 T.Ford r	eturn 26 yards t	o the
		12004 (#7 0.1	marno).			6 p	lays, 11 j	ards, 02:15/				
		rive starts at 14	-			•						
										"LS01 (#94 J.Loh .S00 TOUCHDO"		l.
		PENALTY TLS					10					TI 000 I
		TLS18. NO PL	AY	0	·				,	Y OU Personal F	oul 15 yards fro	m TLS03 to
	TLS18	#34 Z.Schmit k	kick attemp	t good ((H: #36 J							
								6, Tulsa 17.	•			
		(14:00) #40.0	Maraball) vordo tr			ards, 00:43				
		(14:09) #46 G. starts at 14:09										
										pears-Jennings)		
										wis), 1ST DOWN	Ν.	R17
-	OU49	(12:45) Shotgu										
2-9 3-9	OU48 OU48	(12:08) Shotgu (11:28) Shotgu										
3-9 4-7	OU48 OU46	(10:38) #29 A.I										
- 1	0010	(10.00) #20 7.	Burles pui	it of yu				ards. 03:36		0012.		
Oklal	homa dı	rive starts at 10):33			- 1-		,				
1-10	OU12									0U15 (#26 Z.Neil		
	OU15									0U19 (#41 D.Hop		
3-3	OU19		ddle-Shotg	un #27	G.Sawch	nuk rush	middle fo	or 5 yards ga	ain to the C	0U24 (#41 D.Hop	okins; #26 Z.Neil	sen), 1ST R25
1-10	OU24	DOWN. (08:17) No Huo	ddle-Shotg	un #2 J	.Barnes ı	rush righ	nt for 1 ya	urd gain to th	ne OU25 (#	26 Z.Neilsen) PE	ENALTY OU Illeg	gal
		Formation 5 ya	ards from C	DU24 to	OU19. N	VO PLÁY	<i>.</i>	-				-
	OU19									#9 K.Williams), 1	ST DOWN.	R26
	OU35	(07:13) No Huo										
	OU34	(06:27) No Hu	ddle-Shotg	un #27	G.Sawch	nuk rush	middle fo	or 2 yards ga	ain to the C	0U36 (#1 K.Ray;	#50 C.Strudwick	().
3-9	OU36	(05:40) No Huo #41 D.Hopkins		un #10	J.Arnola	pass co	mplete s	nort midale t	0 #17 J.Pe	ttaway for 5 yard	as to the OU41 (#3 R.Ellis;
4-4	OU41	(04:53) #36 J.F		nt 36 var	rds to the	- TI S23	fair catch	1 by #18 K B	eniamin at	TI \$23		
	0011	(01:00) #00 0:1	laotor par	it oo ya				ards, 05:46		12020.		
		starts at 04:47						,				
										S25 (#42 K.Nea	r).	
		(04:05) Shotgu										
		(03:19) Shotgu										
				as to th	e OU28 i			eturn 8 yarc <i>ards, 02:23</i>	is to the O	U36, out of boun	ds at 0036.	
		rive starts at 02										
										U40 (#41 D.Hopl		
								yards gain	to the TLS	44 (#39 D.Hodge	e), 1ST DOWN.	R27
		Kneel down by Kneel down by										
6-12	1 2040	THEET DOWN DY						ards, 02:24/				
			Time		1st D	owns		Conve	rsions			
Sumr	mary	Score	Poss	R	P	X	Т	3rd	4td	Rushing	Passing	Penalties
Oklah		7	08:53	3	0	0	3	1-2	0-0	12-49	1-1-0-5	2-20
Tulsa	l	0	06:07	1	0	0	1	0-3	0-0	8-25	0-1-1-0	0-0





7-0

FOURTH QUARTER								OU				TLS			
Score								7				0			
FIRST DOWNS								3				1			
RUSHES-YARDS (NET	Г)							12-49				8-25			
PASSING YDS (NET)								5				0			
Passes Cmp-Att-Int								1-1-0				0-1-1			
TOTAL OFFENSE PLA	AYS-YA	RDS						13-54				9-25			
Fumble Returns-Yards								0-0				0-0			
Punt Returns-Yards								1-8				0-0			
Kickoff Returns-Yards								0-0				0-0			
Interception Returns-Ya	ards							1-26				0-0			
Punts (Number-Avg)								1-36.0			:	2-43.5			
Fumbles-Lost								0-0				0-0			
Penalties-Yards								2-20				0-0			
Possession Time								08:53				06:07			
Third-Down Conversion	IS							1 of 2				0 of 3			
Fourth-Down Conversion	ons							0 of 0				0 of 0			
Red-Zone Scores-Char	nces							1-1				0-0			
	C	KLAF	IOMA						TUL	SA					
Rushing	No.	Gain	Loss	Net T) Lg	Avg	Rushing	No.	Gain	Loss	Net	TD	Lg	Avg	
Daylan Smothers	2	20	0	20 0	16	10.0	Bill Jackson	5	29	0	29	0	19	5.8	
Gavin Sawchuk	6	18	0	18 1	5	3.0	Anthony Watkins	2	2	2	0	0	2	0.0	
Jovantae Barnes	2	16	1	15 0	16	7.5	Roman Fuller	Roman Fuller 1 0		4	-4	0	0	-4.0	
TEAM	2	0	4	-4 0	0	-2.0									
Passing	C-A-	I Y	′ds T	D Lo	ng	Sack	Passing	C-A-I	Y	ds T	D	Long	:	Sack	
Jackson Arnold	1-1-0)	5 () 5	5	0	Cardell Williams	0-1-1		0 0	0	0		0	
Receiving	TAR	No.	Yards	YAC	TD	Long	Receiving	TAR	No.	Yards	YAC	с то	1	Long	
Jaquaize Pettaway	1	1	5	0	0	5	Bill Jackson	1	0	0	0	0		0	
Punting	No.	Yds	Avg	Long	In20	ТВ	Punting	No.	Yds	Avg	Long	g In	20	ТВ	
Josh Plaster	1	36	36.0	36	0	0	Angus Davies	2	2 87		53		1 0		
Punt Returns	No.		Yards	TD	L	.ong	Punt Returns	Returns No. Y		Yards TD			Long		
Gavin Freeman	1		8	0		8									
Kick Returns	No.		Yards	TD	L	.ong	Kick Returns	No.		Yards	Т	D	D Long		
Tackles	UA-	Α	Total	Sack	s	TFL	Tackles	UA-A	4	Total	S	acks		TFL	
Konnor Near	2-0)	2	0.0		0.0	Dorian Hopkins	0-5		5		0.0	0.0		
Adepoju Adebawore	1-0)	1	0.0		1.0	Kendarin Ray	1-1		2		0.0		1.0	
Gracen Halton	1-0)	1	0.0		1.0	Zach Neilsen	0-2		2		0.0		0.0	
Kani Walker	1-0)	1	0.0		0.0	C.J. Turner III	0-1		1		0.0		0.0	
Qtr Time Scoring P	lay													V-H	

4th 14:09 OU - #27 G.Sawchuk 1 yd rush (#34 Z.Schmit kick), 2-4, 00:43

