

# SCORE BY QUARTERS

Team	1st	2nd	3rd	4th	Total
Oklahoma	7	3	7	3	20
Cincinnati	3	0	3	0	6

#### SCORING SUMMARY

Qtr	Time	Scoring Play	V-H
1st	07:39	CIN - #33 C.Brown 40 yd FG, 9-37, 03:45	0-3
1st	00:34	OKL - #4 N.Anderson 5 yd pass from #8 D.Gabriel (#34 Z.Schmit kick), 6-66, 01:47	7-3
2nd	08:40	OKL - #34 Z.Schmit 34 yd FG, 12-72, 04:51	10-3
3rd	08:22	CIN - #33 C.Brown 54 yd FG, 12-49, 04:32	10-6
3rd	05:23	OKL - #8 D.Gabriel 1 yd rush (#34 Z.Schmit kick), 9-75, 02:59	17-6
4th	10:59	OKL - #34 Z.Schmit 30 yd FG, 9-67, 04:33	20-6

# TIME DETAILS

Kickoff time: 12:05 PM End of Game: 03:24 PM Total elapsed: 03:18

# OFFICIALS

Referee: Kevin Mar Umpire: Marlow Fitzgerald Linesman: Bradford Edwards Line judge: Bret Bascue Back judge: Lyndon Nixon Field judge: Randy Smith Side judge: Eric Hartman Center judge: Darren Winkley Replay Official: Dee Anderson

#### WEATHER

Weather: Sunny 70 F Wind: North East 8 mph





# FULL GAME

# OKLAHOMA

RUSHING	No.	Gain	Loss	Net	TD	Lg	Avg
Marcus Major	15	68	5	63	0	19	4.2
Dillon Gabriel	11	42	19	23	1	11	2.1
Tawee Walker	5	15	0	15	0	7	3.0
Jalil Farooq	2	3	0	3	0	3	1.5
TEAM	1	0	1	-1	0	0	-1.0
Totals:	34	128	25	103	1	19	3.0

PASSING	C-A-I	Yds	TD	Long	Sack
Dillon Gabriel	26-38-0	322	1	49	2
Totals:	26-38-0	322	1	49	2

RECEIVING			TAR	No.	Yards	5 Y/	٩C	TD	L	ong
Andrel Anthony			8	7	117	1	7	0		49
Drake Stoops			7	6	45	3	6	0		25
Nic Anderson			4	3	35	1	6	1		18
Jalil Farooq			6	2	45	3	2	0		26
Tawee Walker			3	2	27	2	8	0		16
Marcus Major			2	2	18	2	1	0		9
Gavin Freeman			2	2	9	2	2	0		11
Jayden Gibson			2	1	21	Ę	5	0		21
Austin Stogner			2	1	5	-	1	0		5
Dillon Gabriel			1	0	0	(	)	0		0
Blake Smith			1	0	0	(	)	0		0
	Tot	als:	38	26	322	15	58	1		49
PUNTING			No.	Yds	Avg	Lo	ng	In2	)	тв
Josh Plaster			6	232	38.7	4	5	2		0
	Tot	als:	6	232	00.7					
			0	232	38.7	4	5	2		0
RETURNS		Pun	- 1		38.7 Kickofi	1	-	2 Inter	cel	-
RETURNS	No	Pun Yds	t			1	-	Inter		-
<b>RETURNS</b> Gavin Freeman	<b>No</b>		t	ŀ	Kickoff			Inter y Yo	ls .	ot
		Yds	t ; Lg	l No	<ickoff Yds</ickoff 	Lg	No	Inter y Yo	ls )	ot Lg
Gavin Freeman	1	Yds 7	t E Lg	<b>No</b>	Kickoff Yds 0	<b>Lg</b> 0	<b>N</b> c 0	Inter	Is ) )	ot Lg
Gavin Freeman Jalil Farooq	1 0	<b>Yds</b> 7 0	t 5 Lg 7 0	<b>No</b> 0 1	Kickoff Yds 0 9	<b>Lg</b> 0 9	<b>N</b> c 0	Inter D Yo	is ) )	ot Lg 0
Gavin Freeman Jalil Farooq Key Lawrence	1 0 0	<b>Yds</b> 7 0 0	t 5 Lg 7 0 0	<b>No</b> 0 1 0	Cickoff Yds 0 9 0	<b>Lg</b> 0 9 0	<b>N</b> c 0 1	Inter Yo () () () () () ()	) ) )	ot Lg 0 0 0
Gavin Freeman Jalil Farooq Key Lawrence Billy Bowman	1 0 0	Yds 7 0 0 0	t Lg 7 0 0 0	<b>No</b> 0 1 0 0 0 1	Cickoff Yds 0 9 0 0	<b>Lg</b> 0 9 0	Nc 0 1 1 2		) ) )	<b>b</b> t <b>Lg</b> 0 0 0 0 0 0 0 0 0
Gavin Freeman Jalil Farooq Key Lawrence Billy Bowman <b>Totals:</b>	1 0 0	Yds 7 0 0 0	t 5 Lg 7 0 0 0 0 7	No           0           1           0           1           0           1           0           1           T	Vickoff Yds 0 9 0 0 0 9	Lg 0 9 0 0 9	Nc 0 1 1 2 st	Inter Yc ( ( ( ( ( ( ( ( ( ( ( ( ( ( ( ( ( ( ( ( ( ( ( ( ( ( ( ( ( ( ( ( ( ( ( ( ( ( ( ( ( ( ( ( ( ( ( ( ( ( ( ( ( ( ( ( ( ( ( ( ( ( ( ( ( ( ( ( ( ( ( ( ( ( ( ( ( ( ( ( ( ( ( ( ( ( ( ( ( ( ( ( ( ( ( ( ( ( ( ( ( ( ( ( ( ( ( ( ( ( ( ( ( ( ( ( ( ( ( ( ( ( ( ( ( ( ( ( ( ))     ))))))))))	) ) )	<b>Lg</b> 0 0 0 0 0 0 0 1 1 1 1 1 1 1 1 1 1 1 1

KICKOFFS	No. Yards			Avg	тв	OB
Zach Schmit	5	322		64.4	3	0
ALL-PURPOSE	Rush	Rcv	KR	PR	IR	Total
Andrel Anthony	0	117	0	0	0	117
Marcus Major	63	18	0	0	0	81
Jalil Farooq	3	45	9	0	0	57
Drake Stoops	0	45	0	0	0	45
FUMBLES						

FUMBLES

Oklahoma - Dillon Gabriel 2-1 Cincinnati - None

# CINCINNATI

RUSHING		No.	Gain	Loss	Net	TD	Lg	g Avg
Emory Jones		15	58	16	42	0	20	0 2.8
Corey Kiner		10	42	3	39	0	1	1 3.9
Myles Montgomery		6	37	0	37	0	16	6 6.2
Ryan Montgomery		3	15	1	14	0	1:	3 4.7
Ethan Wright		2	9	0	9	0	9	4.5
Braden Smith		1	0	0	0	0	0	0.0
	Totals:	37	161	20	141	0	20	0 3.8
PASSING		С	-A-I	Yds	TD	Lo	ng	Sack
Emory Jones		22	-41-2	235	0	3	5	2
Braden Smith		0	-1-0	0	0	(	)	0
	Totals	22	-42-2	235	0	3	5	2
RECEIVING		TA	R No	. Yaro	ls Y	AC	TD	Long
Dee Wiggins		8	6	45		7	0	12
Chamon Metayer		5	3	50	-	9	0	35
Xzavier Henderson		11	3	41		7	0	22
Corey Kiner		3	3	37	2	29	0	16
Braden Smith		6	3	30	ī	6	0	14
Evan Prater		3	2	24		2	0	14
Aaron Turner		1	1	11	-	3	0	11
Myles Montgomery		1	1	-3		1	0	0
Payten Singletary		3	0	0		0	0	0
Donovan Ollie		1	0	0		0	0	0
	Totals	42	22	235	5 9	94	0	35
					-	-		

PUNTING	No.	Yds	Avg	Lo	ng	In20	тв		
Mason Fletcher	4	193	48.2	5	7	3	0		
	Tot	als:	4	193	48.2	5	7	3	0
RETURNS	Punt	t	I	Kickof	f	I	nterce	pt	
	No	Yds	Lg	No	Yds	Lg	No	Yds	Lg
Braden Smith	Braden Smith 2 2				0	0	0	0	0
Totals:	2	2	2	0	0	0	0	0	0

FIELD GOALS	Qtr	Time	e	Dist	Re	sult
Carter Brown	1st	07:3	9	40 GOOD		DOD
Carter Brown	2nd	00:1	1	26	MIS	SED
Carter Brown	3rd	08:2	2	54	GC	DOD
KICKOFFS	No.	Yards		Avg	ΤВ	OB
Rory Bell	3	185		61.7	2	0
ALL-PURPOSE	Rush	Rcv	KR	PR	IR	Total
Corey Kiner	39	37	0	0	0	76
Chamon Metayer	0	50	0	0	0	50
Dee Wiggins	0	45	0	0	0	45
Emory Jones	42	0	0	0	0	42





FULL GAME	OKL	CIN
FIRST DOWNS	21	21
Rushing	4	8
Passing	16	12
Penalty	1	1
NET YARDS RUSHING	103	141
Rushing Attempts	34	37
Average Per Rush	3.0	3.8
Rushing Touchdowns	1	0
Yards Gained Rushing	128	161
Yards Lost Rushing	25	20
NET YARDS PASSING	322	235
Completions-Attempts-Int	26-38-0	22-42-2
Average Per Attempt	8.5	5.6
Average Per Completion	12.4	10.7
Passing Touchdowns	1	0
TOTAL OFFENSE YARDS	425	376
Total offense plays	72	79
Average Gain Per Play	5.9	4.8
Fumbles: Number-Lost	3-1	0-0
Penalties: Number-Yards	8-53	2-20
PUNTS-YARDS	6-232	4-193
Average Yards Per Punt	38.7	48.2
Net Yards Per Punt	38.3	46.5
Inside 20	2	3
50+ Yards	0	2
Touchbacks	0	0
Fair catch	1	2
KICKOFF-YARDS	5-322	3-185
Average Yards Per Kickoff	64.4	61.7
Net Yards Per Kickoff	40	42
Touchbacks	3	2
Fair Catch Yards	47	0
Punt returns: Number-Yards-TD	1-7-0	2-2-0
Average Per Return	7.0	1.0
Kickoff returns: Number-Yds-TD	1-9-0	0-0-0
Average Per Return	9.0	0.0
nterceptions: Number-Yds-TD	2-0-0	0-0-0
Fumble Returns: Number-Yds-TD	0-0-0	0-0-0
Aiscellaneous Yards	0	0
Possession Time	27:35	32:25
1st Quarter	06:31	08:29
2nd Quarter	06:56	08:04
3rd Quarter	05:37	09:23
4th Quarter	08:37	06:29
Third-Down Conversions	6-16	3-15
Fourth-Down Conversions	1-1	1-4
Red-Zone Scores-Chances	4-5	0-2
Touchdowns	2-5	0-2
Field goals	2-5	0-2
-		
Sacks By: Number-Yards	2-14	2-14
PAT Kicks	2-2	0-0
Pts Conversions	0-0	0-0
Field Goals	2-2	2-3
Points off Turnover	0	0





# FULL GAME

# Name	Solo	Ast	Total	Sacks-Yds	TFL-Yds	FF	FR-Yds	Int-Yds	BrUp	Blks	QBH
28 Danny Stutsman	7	6	13	1.0-11	3.5-15	0	0-0	0-0	0	0	0
1 Dasan McCullough	3	4	7	0.0-0	0.5-0	0	0-0	0-0	0	0	0
7 Jaren Kanak	2	5	7	0.0-0	0.0-0	0	0-0	0-0	0	0	1
15 Kendel Dolby	3	2	5	0.0-0	0.0-0	0	0-0	0-0	0	0	0
22 Peyton Bowen	2	3	5	0.0-0	0.0-0	0	0-0	0-0	1	0	0
10 Kip Lewis	3	1	4	0.0-0	0.0-0	0	0-0	0-0	0	0	0
2 Billy Bowman	1	3	4	0.0-0	0.0-0	0	0-0	1-0	0	0	0
5 Woodi Washington	1	3	4	0.0-0	0.0-0	0	0-0	0-0	0	0	0
12 Key Lawrence	2	1	3	0.0-0	0.0-0	0	0-0	1-0	0	0	0
26 Kani Walker	2	1	3	0.0-0	0.0-0	0	0-0	0-0	0	0	1
40 Ethan Downs	1	2	3	0.0-0	0.0-0	0	0-0	0-0	0	0	0
9 Gentry Williams	2	0	2	0.0-0	1.0-3	0	0-0	0-0	0	0	0
3 Robert Spears-Jennings	; 1	1	2	0.0-0	0.0-0	0	0-0	0-0	0	0	0
8 Jonah Laulu	1	1	2	1.0-3	1.0-3	0	0-0	0-0	0	0	0
94 Isaiah Coe	0	2	2	0.0-0	0.5-1	0	0-0	0-0	0	0	0
54 Jacob Lacey	0	2	2	0.0-0	0.0-0	0	0-0	0-0	0	0	0
6 Makari Vickers	1	0	1	0.0-0	0.0-0	0	0-0	0-0	0	0	0
24 Samuel Omosigho	1	0	1	0.0-0	0.0-0	0	0-0	0-0	0	0	0
95 Da'Jon Terry	0	1	1	0.0-0	0.0-0	0	0-0	0-0	0	0	0
80 Rondell Bothroyd	0	1	1	0.0-0	0.5-1	0	0-0	0-0	0	0	0
33 Marcus Stripling	0	1	1	0.0-0	0.0-0	0	0-0	0-0	0	0	0
14 Reggie Grimes	0	1	1	0.0-0	0.0-0	0	0-0	0-0	0	0	0
19 Jacobe Johnson	0	1	1	0.0-0	0.0-0	0	0-0	0-0	0	0	0
34 Adepoju Adebawore	0	0	0	0.0-0	0.0-0	0	0-0	0-0	1	0	0
11 Kobie McKinzie	0	0	0	0.0-0	0.0-0	0	0-0	0-0	1	0	0
То	tals 33	42	75	2.0-14	7.0-23	0	0-0	2-0	3	0	2

# CINCINNATI

# Na	ame	Sol	o Ast	Total	Sacks-Yds	TFL-Yds	FF	FR-Yds	Int-Yds	BrUp	Blks	QBH
6 Do	orian Jones	3	10	13	1.0-6	1.0-6	0	0-0	0-0	0	0	0
12 Ju	istin Harris	7	3	10	0.0-0	0.0-0	0	0-0	0-0	0	0	1
15 Taj	aj Ward	6	3	9	0.0-0	2.0-3	0	0-0	0-0	0	0	0
27 Ke	en Willis	4	5	9	0.0-0	1.0-1	0	0-0	0-0	0	0	0
2 Do	ontay Corleone	4	2	6	1.0-8	2.0-12	0	0-0	0-0	0	0	0
10 Bry	yon Threats	3	1	4	0.0-0	0.0-0	1	0-0	0-0	2	0	0
9 Da	aniel Grzesiak	1	3	4	0.0-0	0.0-0	0	0-0	0-0	0	0	0
1 Joi	ordan Young	2	1	3	0.0-0	0.0-0	0	0-0	0-0	1	0	0
49 Jao	ick Dingle	1	2	3	0.0-0	0.0-0	0	1-0	0-0	0	0	0
0 Jo	won Briggs	0	3	3	0.0-0	0.0-0	0	0-0	0-0	0	0	0
4 Eth	han Wright	1	1	2	0.0-0	0.0-0	0	0-0	0-0	0	0	0
19 Ty	ler Gillison	0	2	2	0.0-0	0.0-0	0	0-0	0-0	0	0	0
4 Ma	alik Vann	0	2	2	0.0-0	0.0-0	0	0-0	0-0	1	0	0
96 Ca	ayson Pfeiffer	0	1	1	0.0-0	0.0-0	0	0-0	0-0	0	0	0
5 D.	J. Taylor	0	1	1	0.0-0	0.0-0	0	0-0	0-0	0	0	0
95 Ju	stin Wodtly	0	1	1	0.0-0	0.0-0	0	0-0	0-0	1	0	0
22 Joi	nathan Thompson	0	1	1	0.0-0	0.0-0	0	0-0	0-0	0	0	0
97 Eri	ic Phillips	0	0	0	0.0-0	0.0-0	0	0-0	0-0	0	0	1
42 Dic	on Hunter	0	0	0	0.0-0	0.0-0	0	0-0	0-0	0	0	1
	То	tals 32	42	74	2.0-14	6.0-22	1	1-0	0-0	5	0	3





### **OKLAHOMA**

Pos WR RB

WR WR

OL

OL

OL OL OT QB

ΤE

Pos LB DB DB LB DL DB DL

LΒ ΤE

DB

DL

##	OFFENSE	Pos	##	OFFENSE
12	Stoops, Drake	WR	0	Smith, Braden
24	Major, Marcus	WR	2	Wiggins, Dee
3	Farooq, Jalil	RB	21	Kiner, Corey
5	Anthony, Andrel	QB	5	Jones, Emory
52	Everett, Troy	OL	53	Gerhardt, Gavin
60	Guyton, Tyler	OL	54	Tinsley, Dartanyan
72	Mettauer, McKade	OL	56	Buford, Deondre
73	Raym, Andrew	OL	67	Kandra, Luke
75	Rouse, Walter	OL	75	Williams, John
8	Gabriel, Dillon	WR	8	Henderson, Xzavier
81	Stogner, Austin	TE	88	Singletary, Payten
##	DEFENSE	Pos	##	DEFENSE
## 1	DEFENSE McCullough, Dasan	Pos DL	<b>##</b> 0	<b>DEFENSE</b> Briggs, Jowon
1	McCullough, Dasan	DL	0	Briggs, Jowon
1 12	McCullough, Dasan Lawrence, Key	DL CB	0 1	Briggs, Jowon Young, Jordan
1 12 2	McCullough, Dasan Lawrence, Key Bowman, Billy	DL CB S	0 1 10	Briggs, Jowon Young, Jordan Threats, Bryon
1 12 2 28	McCullough, Dasan Lawrence, Key Bowman, Billy Stutsman, Danny	DL CB S DB	0 1 10 12	Briggs, Jowon Young, Jordan Threats, Bryon Harris, Justin
1 12 2 28 40	McCullough, Dasan Lawrence, Key Bowman, Billy Stutsman, Danny Downs, Ethan	DL CB S DB DB	0 1 10 12 15	Briggs, Jowon Young, Jordan Threats, Bryon Harris, Justin Ward, Taj
1 12 2 28 40 5	McCullough, Dasan Lawrence, Key Bowman, Billy Stutsman, Danny Downs, Ethan Washington, Woodi	DL CB S DB DB DL	0 1 10 12 15 2	Briggs, Jowon Young, Jordan Threats, Bryon Harris, Justin Ward, Taj Corleone, Dontay
1 12 2 28 40 5 54	McCullough, Dasan Lawrence, Key Bowman, Billy Stutsman, Danny Downs, Ethan Washington, Woodi Lacey, Jacob	DL CB S DB DB DL DB	0 1 10 12 15 2 27	Briggs, Jowon Young, Jordan Threats, Bryon Harris, Justin Ward, Taj Corleone, Dontay Willis, Ken
1 12 2 28 40 5 54 7	McCullough, Dasan Lawrence, Key Bowman, Billy Stutsman, Danny Downs, Ethan Washington, Woodi Lacey, Jacob Kanak, Jaren	DL CB S DB DB DL DB LB	0 1 10 12 15 2 27 49	Briggs, Jowon Young, Jordan Threats, Bryon Harris, Justin Ward, Taj Corleone, Dontay Willis, Ken Dingle, Jack
1 12 2 28 40 5 54 7 80	McCullough, Dasan Lawrence, Key Bowman, Billy Stutsman, Danny Downs, Ethan Washington, Woodi Lacey, Jacob Kanak, Jaren Fanuiel, Josh	DL CB S DB DB DL DB LB LB	0 1 10 12 15 2 27 49 6	Briggs, Jowon Young, Jordan Threats, Bryon Harris, Justin Ward, Taj Corleone, Dontay Willis, Ken Dingle, Jack Jones, Dorian

CINCINNATI

#### Oklahoma

1-Gibson, Jayden, 10-Lewis, Kip, 11-McKinzie, Kobie, 13-Whitter, Shane, 14-Grimes, Reggie, 15-Dolby, Kendel, 16-Smith, Blake, 19-Johnson, Jacobe, 20-Carter, Lewis, 22-Bowen, Peyton, 23-Wagoner, Jasiah, 24-Omosigho, Samuel, 26-Walker, Kani, 27-Sawchuk, Gavin, 29-Walker, Tawee, 3-Spears-Jennings, Robert, 30-Ford, Trace, 33-Stripling, Marcus, 34-Schmit, Zach, 34-Adebawore, Adepoju, 36-Plaster, Josh, 38-Heinecke, Owen, 4-Anderson, Nic, 42-Near, Konnor, 49-Hudgens, Pierce, 50-Anderson, Ben, 56-Halton, Gracen, 6-Vickers, Makari, 6-Bunkley-Shelton, LV, 69-Anderson, Nate, 70-Green, Cayden, 8-Laulu, Jonah, 80-Bothroyd, Rondell, 82-Freeman, Gavin, 87-Llewellyn, Jason, 88-Kelley, Jordan, 95-Terry, Da'Jon

#### Cincinnati

11-Ollie, Donovan, 14-Jackson Jr., Barry, 14-Adkins, Rayquan, 19-Gillison, Tyler, 20-Bridges, Oliver, 22-Thompson, Jonathan, 22-Montgomery, Ryan, 23-Jones Jr., Daved, 24-Bumphis, Todd, 26-Montgomery, Myles, 3-Prater, Evan, 31-Fletcher, Mason, 32-Camden, James, 33-Brown, Carter, 34-Schmitz, Caleb, 39-Burton, Bryce, 4-Wright, Ethan, 4-Vann, Malik, 42-Hunter, Dion, 44-Williams, Jah-Mal, 45-Faulk, Barak, 46-Peek Jr., Antwan, 47-Bell, Rory, 5-Taylor, D.J., 57-Mullaney, Ryan, 69-Jones, Cam, 7-Metayer, Chamon, 74-Wilder, Phillip, 77-Harder, Jonathan, 8-Cox, Isiah, 80-Scott, Chris, 9-Turner, Aaron, 90-Hunt, Jalen, 92-Shepard Jr., Derrick, 95-Wodtly, Justin, 96-Pfeiffer, Cayson, 96-Perry, Dominique, 99-Jackson, Rob





# OKLAHOMA

	Drive Started am Qtr Spot Time Obtained						Drive En	ded	Consi	umed
Team	Qtr	Spot	Time	Obt	tained	Spot	Time	How lost	PI - Yds	TOP
OKL	1st	OKL10	12:52	F	Punt	OKL22	11:24	Punt	4 - 12	01:28
OKL		OKL19	07:35	Ki	ckoff	CIN10	04:23	Fumble	12 - 71	03:12
OKL		OKL34	02:21	F	Punt	CIN00	00:34	<b>*TOUCHDOWN</b>	6 - 66	01:47
OKL	2nd	OKL12	13:31	F	Punt	CIN16	08:40	*FIELD GOAL	12 - 72	04:51
OKL		OKL20	05:02	Inter	ception	OKL33	03:51	Punt	4 - 13	01:11
OKL		OKL08	01:41	F	Punt	OKL17	00:58	Punt	3 - 9	00:43
OKL		OKL20	00:11	FieldGo	palMissed	OKL19	00:00	End of half	11	00:11
OKL	3rd	OKL25	15:00	Ki	ckoff	OKL44	12:54	Punt	5 - 19	02:06
OKL		OKL25	08:22	Ki	ckoff	CIN00	05:23	*TOUCHDOWN	9 - 75	02:59
OKL		OKL20	00:32	Do	owns	CIN13	10:59	*FIELD GOAL	9 - 67	04:33
OKL	4th	OKL26	07:42	Inter	ception	OKL22	06:42	Punt	34	01:00
OKL		OKL41	04:14	Do	owns	OKL49	00:44	Punt	6 - 8	03:30
Oklahom	a			Q1	Q2	Q3	Q4	H1	H2	Total
Time of p	oooooion			06.01	06.56	05.97	00.01	12.07	14:09	07.05

Oklahoma	Q. I	62	60	40		112	Total
Time of possession	06:31	06:56	05:37	08:31	13:27	14:08	27:35
3rd down conversions	2-4	2-5	1-4	1-3	4-9	2-7	6-16
Average field position	OKL21	OKL15	OKL23	OKL34	OKL18	OKL27	OKL22
4th down conversions	0-0	0-0	1-1	0-0	0-0	1-1	1-1

# CINCINNATI

			Drive Sta	irted			Driv	e Ended		Consu	Imed
Team	Qtr	Spot	Time	Obtained	•	Spot	Time		How lost	PI - Yds	TOP
CIN	1st	CIN25	15:00	Kickoff	(	CIN33	12:52		Punt	3 - 8	02:08
CIN		CIN41	11:24	Punt	C	OKL22	07:39	*	FIELD GOAL	9 - 37	03:45
CIN		CIN10	04:23	Fumble	(	CIN33	02:21		Punt	4 - 23	02:02
CIN		CIN25	00:34	Kickoff	(	CIN34	13:31		Punt	3 - 9	02:03
CIN	2nd	CIN25	08:40	Kickoff	C	OKL26	05:02		Interception	8 - 49	03:38
CIN		CIN28	03:51	Punt	(	CIN50	01:41		Punt	5 - 22	02:10
CIN		OKL46	00:58	Punt	C	OKL09	00:11		Missed FG	9 - 37	00:47
CIN	3rd	CIN14	12:54	Punt	C	OKL37	08:22	*	FIELD GOAL	12 - 49	04:32
CIN		CIN25	05:23	Kickoff	C	OKL20	00:32		Downs	10 - 55	04:51
CIN	4th	CIN25	10:59	Kickoff	C	OKL40	07:42		Interception	8 - 35	03:17
CIN		CIN33	06:42	Punt	C	OKL41	04:14		Downs	6 - 26	02:28
CIN		CIN13	00:44	Punt						5 - 41	00:00
Cincinnati				Q1	Q2	G	3	Q4	H1	H2	Total
Time of pos	ssession			08:29	08:04	09	:23	06:29	16:33	15:52	32:25
3rd down c	onversions			0-4	2-5	0	-3	1-3	2-9	1-6	3-15
Average fie	eld position			CIN25	CIN36	CIN	120	CIN24	CIN30	CIN22	CIN27
4th down c	onversions			0-0	0-0	1-	-2	0-2	0-0	1-4	1-4





			Drive	Started		Drive	Ended	Consu	med
Team	Qtr	Spot	Time	Obtained	Spot	Time	How lost	PI - Yds	TOP
CIN	1st	CIN25	15:00	Kickoff	CIN33	12:52	Punt	3 - 8	02:08
OKL		OKL10	12:52	Punt	OKL22	11:24	Punt	4 - 12	01:28
CIN		CIN41	11:24	Punt	OKL22	07:39	*FIELD GOAL	9 - 37	03:45
OKL		OKL19	07:35	Kickoff	CIN10	04:23	Fumble	12 - 71	03:12
CIN		CIN10	04:23	Fumble	CIN33	02:21	Punt	4 - 23	02:02
OKL		OKL34	02:21	Punt	CIN00	00:34	<b>*TOUCHDOWN</b>	6 - 66	01:47
CIN		CIN25	00:34	Kickoff	CIN34	13:31	Punt	3 - 9	02:03
OKL	2nd	OKL12	13:31	Punt	CIN16	08:40	*FIELD GOAL	12 - 72	04:51
CIN		CIN25	08:40	Kickoff	OKL26	05:02	Interception	8 - 49	03:38
OKL		OKL20	05:02	Interception	OKL33	03:51	Punt	4 - 13	01:11
CIN		CIN28	03:51	Punt	CIN50	01:41	Punt	5 - 22	02:10
OKL		OKL08	01:41	Punt	OKL17	00:58	Punt	3 - 9	00:43
CIN		OKL46	00:58	Punt	OKL09	00:11	Missed FG	9 - 37	00:47
OKL		OKL20	00:11	FieldGoalMissed	OKL19	00:00	End of half	11	00:11
OKL	3rd	OKL25	15:00	Kickoff	OKL44	12:54	Punt	5 - 19	02:06
CIN		CIN14	12:54	Punt	OKL37	08:22	*FIELD GOAL	12 - 49	04:32
OKL		OKL25	08:22	Kickoff	CIN00	05:23	<b>*TOUCHDOWN</b>	9 - 75	02:59
CIN		CIN25	05:23	Kickoff	OKL20	00:32	Downs	10 - 55	04:51
OKL		OKL20	00:32	Downs	CIN13	10:59	*FIELD GOAL	9 - 67	04:33
CIN	4th	CIN25	10:59	Kickoff	OKL40	07:42	Interception	8 - 35	03:17
OKL		OKL26	07:42	Interception	OKL22	06:42	Punt	34	01:00
CIN		CIN33	06:42	Punt	OKL41	04:14	Downs	6 - 26	02:28
OKL		OKL41	04:14	Downs	OKL49	00:44	Punt	6 - 8	03:30
CIN		CIN13	00:44	Punt				5 - 41	00:00



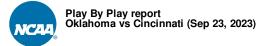


# **1st Quarter**

Oklahoma wins toss and defers; CIN will receive; OKL will defend North end-zone. #34 Z.Schmit kickoff 64 yards to the CIN01 fair catch by #22 R.Montgomery at CIN01. Cincinnati drive starts at 15:00 No Huddle-Shotgun #5 E.Jones pass complete short left to #8 X.Henderson for 4 yards to the CIN29 (#2 B.Bowman; #5 1-10 CIN25 W.Washington). Shotgun #21 C.Kiner rush left for 0 yards to the CIN29 (#40 E.Downs). 2-6 CIN29 3-6 CIN29 Shotgun #5 E.Jones pass complete short middle to #2 D.Wiggins for 4 yards to the CIN33 (#1 D.McCullough). 4-2 CIN33 #31 M.Fletcher punt 57 yards to the OKL10. 3 plays, 8 yards, 02:08 Oklahoma drive starts at 12:52 1-10 OKL10 No Huddle-Shotgun #8 D.Gabriel pass complete short left to #5 A.Anthony for 11 yards to the OKL21 (#12 J.Harris), 1ST P1 DOWN. 1-10 OKI 21 No Huddle-Shotgun #24 M.Major rush right for 4 yards loss to the OKL17 (#2 D.Corleone). OKL17 No Huddle-Shotgun #8 D.Gabriel pass complete short left to #12 D.Stoops for 5 yards to the OKL22 (#27 K.Willis). 2-14 OKL22 No Huddle-Shotgun #8 D.Gabriel pass incomplete short right to #8 D.Gabriel QB hurried by #97 E.Phillips. 3-9 4-9 OKL22 #36 J.Plaster punt 37 yards to the CIN41, out of bounds at CIN41. 4 plays, 12 yards, 01:28 Cincinnati drive starts at 11:24 No Huddle-Shotgun #5 E.Jones pass incomplete short middle to #2 D.Wiggins. 1-10 CIN41 Shotgun #21 C.Kiner rush left for 11 yards gain to the OKL48, End Of Play, 1ST DOWN. 2-10 CIN41 R1 1-10 OKL48 Shotgun #5 E.Jones rush middle for 2 yards loss to the OKL50 (#28 D.Stutsman) 2-12 OKL50 Shotgun #5 E.Jones pass incomplete short left to #2 D.Wiggins QB hurried by #7 J.Kanak. 3-12 OKL50 Shotgun #5 E.Jones pass incomplete deep right to #8 X.Henderson PENALTY OKL Pass Interference (#9 G.Williams) 15 Χ2 yards from OKL50 to OKL35, 1ST DOWN. NO PLAY. Shotgun #22 R.Montgomery rush middle for 13 yards gain to the OKL22 (#2 B.Bowman; #7 J.Kanak), 1ST DOWN. 1-10 OKL35 R3 1-10 OKL22 Shotgun #5 E.Jones pass incomplete short right to #8 X.Henderson. 2-10 OKL22 Shotgun #0 B.Smith rush left for 0 yards to the OKL22 (#2 B.Bowman) 3-10 OKL22 Shotgun #5 E.Jones rush middle for 0 yards to the OKL22 (#7 J.Kanak). 4-10 OKL22 #33 C.Brown field goal attempt from 40 yards GOOD (H: #39 B.Burton, LS: #96 C.Pfeiffer), clock 07:39. Oklahoma 0, Cincinnati 3. 9 plays, 37 yards, 03:45 #47 R.Bell kickoff 55 yards to the OKL10 #3 J.Farooq return 9 yards to the OKL19 (#4 E.Wright). Oklahoma drive starts at 07:35 1-10 OKL19 No Huddle-Shotgun #3 J.Faroog rush right for 0 yards to the OKL19 (#2 D.Corleone). 2-10 OKL19 No Huddle-Shotgun #8 D.Gabriel pass complete short middle to #82 G.Freeman for 11 yards to the OKL30 (#27 K.Willis), P2 1ST DOWN. 1-10 OKL30 No Huddle-Shotgun #8 D.Gabriel pass incomplete short right to #3 J.Farooq broken up by #1 J.Young. 2-10 OKL30 No Huddle-Shotgun #8 D.Gabriel pass incomplete short left to #5 A.Anthony broken up by #10 B.Threats. 3-10 OKL30 No Huddle-Shotgun #8 D.Gabriel pass complete short right to #3 J.Farooq for 19 yards to the OKL49, out of bounds at P3 OKL49, 1ST DOWN. 1-10 OKL49 No Huddle-Shotgun #8 D.Gabriel pass incomplete deep middle to #3 J.Farooq. 2-10 OKL49 No Huddle-Shotgun #8 D.Gabriel rush middle for 7 yards gain to the CIN44 (#6 D.Jones). No Huddle-Shotgun #8 D.Gabriel pass complete short left to #5 A.Anthony for 7 yards to the CIN37 (#12 J.Harris), 1ST 3-3 CIN44 P4 DOWN 1-10 CIN37 No Huddle-Shotgun #8 D.Gabriel pass complete short right to #4 N.Anderson for 18 yards to the CIN19 (#27 K.Willis; #1 P5 J.Young), 1ST DOWN. #2 D.Corleone injured on the play. 1-10 CIN19 No Huddle-Shotgun #8 D.Gabriel rush left for 7 yards gain to the CIN12 (#15 T.Ward), out of bounds. 2-3 CIN12 No Huddle-Shotgun #24 M.Major rush right for 0 yards to the CIN12, End Of Play CIN12 No Huddle-Shotgun #8 D.Gabriel rush middle for 2 yards gain to the CIN10 fumbled by #8 D.Gabriel at CIN10 forced by #10 3-3 B.Threats recovered by CIN #49 J.Dingle at CIN10, End Of Play. 12 plays, 71 yards, 03:12 Cincinnati drive starts at 04:23 1-10 CIN10 No Huddle-Shotgun #5 E.Jones pass complete deep left to #8 X.Henderson for 22 yards to the CIN32, out of bounds at P4 CIN32, 1ST DOWN. The previous play is under review. The ruling on the field stands. 1-10 CIN32 Shotgun #22 R.Montgomery rush middle for 2 yards gain to the CIN34 (#95 D.Terry; #28 D.Stutsman). 2-8 CIN34 Shotgun #22 R.Montgomery rush left for 1 yard loss to the CIN33 (#80 R.Bothroyd; #1 D.McCullough). 3-9 Shotgun #5 E.Jones pass incomplete short middle to #8 X.Henderson. CIN33 4-9 CIN33 #31 M.Fletcher punt 40 yards to the OKL27 #82 G.Freeman return 7 yards to the OKL34 (#96 C.Pfeiffer; #4 E.Wright). 4 plays, 23 yards, 02:02 Oklahoma drive starts at 02:21 1-10 OKL34 No Huddle-Shotgun #8 D.Gabriel pass complete short right to #3 J.Farooq for 26 yards to the CIN40 (#10 B.Threats; #49 P6 J.Dingle), 1ST DOWN. 1-10 CIN40 No Huddle-Shotgun #8 D.Gabriel pass complete short middle to #29 T.Walker for 16 yards to the CIN24 (#15 T.Ward; #27 **P**7 K.Willis), 1ST DOWN. #49 J.Dingle injured on the play. 1-10 CIN24 No Huddle-Shotgun #29 T. Walker rush middle for 7 yards gain to the CIN17 (#15 T. Ward; #6 D. Jones). No Huddle-Shotgun #8 D.Gabriel pass complete short middle to #4 N.Anderson for 12 yards to the CIN05 (#1 J.Young), 1ST 2-3 CIN17 P8 DOWN 1-G CIN05 No Huddle-Shotgun #29 T.Walker rush middle for 0 yards to the CIN05 (#9 D.Grzesiak; #6 D.Jones). CIN05 No Huddle-Shotgun #8 D.Gabriel pass complete short left to #4 N.Anderson for 5 yards to the CIN00 TOUCHDOWN, clock 2-G 00:34.

CIN03 #34 Z.Schmit kick attempt good (H: #36 J.Plaster, LS: #50 B.Anderson) Oklahoma 7, Cincinnati 3.

# POWERED BY genius sports



# 6 plays, 66 yards, 01:47

#34 Z.Schmit kickoff 65 yards to the CIN00, Touchback.
Cincinnati drive starts at 00:34
1-10 CIN25 No Huddle-Shotgun #26 M.Montgomery rush right for 7 yards gain to the CIN32 (#6 M.Vickers).

		Time		1st D	owns		Conve	rsions			
Summary	Score	Poss	R	Р	Х	Т	3rd	4td	Rushing	Passing	Penalties
Oklahoma	7	06:31	0	8	0	8	2-4	0-0	8-19	10-14-0-130	1-15
Cincinnati	3	08:29	2	1	1	4	0-3	0-0	9-30	3-7-0-30	0-0





2

0.0

0.0

V-H

0-3

7-3

1-1

													Allen	uance	3. 3019
FIRST QUARTER									OKL				CIN		
Score									7				3		
FIRST DOWNS									8				4		
RUSHES-YARDS (NE	T)								8-19				9-30		
PASSING YDS (NET)									130				30		
Passes Cmp-Att-Int									10-14-0				3-7-0	)	
TOTAL OFFENSE PL	AYS-YA	RDS							22-149				16-60	)	
Fumble Returns-Yards	;								0-0				0-0		
Punt Returns-Yards									1-7				0-0		
Kickoff Returns-Yards									1-9				0-0		
Interception Returns-Y	ards								0-0				0-0		
Punts (Number-Avg)									1-37.0				2-48.5	5	
Fumbles-Lost									2-1				0-0		
Penalties-Yards									1-15				0-0		
Possession Time									06:31				08:29	)	
Third-Down Conversio	ns								2 of 4				0 of 3	3	
Fourth-Down Conversi	ons								0 of 0				0 of 0	)	
Red-Zone Scores-Cha	nces								1-2				0-0		
	C	KLAF	ЮМА						C		INATI				
Rushing	No.	Gain	Loss	Net	TD	Lg	Avg	Rushing	No.	Gain	Loss	Net	TD	Lg	Ave
Dillon Gabriel	3	16	0	16	0	7	5.3	Ryan Montgomery	3	15	1	14	0	13	4.7
Tawee Walker	2	7	0	7	0	7	3.5	Corey Kiner	2	11	0	11	0	11	5.5
Jalil Farooq	1	0	0	0	0	0	0.0	Myles Montgomery	1	7	0	7	0	7	7.0
Marcus Major	2	0	4	-4	0	0	-2.0	Braden Smith	1	0	0	0	0	0	0.0
Passing	C-A	. <b>-</b> I	Yds	TD	Long		Sack	Passing	C-A-I	1	íds 1	D	Long	J	Sack
Dillon Gabriel	10-14	4-0	130	1	26		0	Emory Jones	3-7-0	)	30	0	22		0
Receiving	TAR	No.	Yards	YA	с ті	D	Long	Receiving	TAR	No.	Yards	Y	AC T	TD	Long
Nic Anderson	3	3	35	16	6 1		18	Xzavier Henderson	4	2	26	Ę	5	0	22
Jalil Farooq	4	2	45	32	2 0	)	26	Dee Wiggins	3	1	4	2	2	0	4
Andrel Anthony	3	2	18	3	C	)	11								
Tawee Walker	1	1	16	13	B 0	)	16								
Punting	No.	Yds	Avg	Lon	g lı	n20	ТВ	Punting	No.	Yds	Avg	Loi	ng	In20	TB
Josh Plaster	1	37	37.0	37		0	0	Mason Fletcher	2	97	48.5	57	7	1	0
Punt Returns	No.		Yards	Т	D	L	.ong	Punt Returns	No.		Yards		TD	L	ong
Gavin Freeman	1		7	(	0		7								
Kick Returns	No.		Yards	Т	D	L	.ong	Kick Returns	No.		Yards		TD	L	ong
Jalil Farooq	1		9		0		9								
Tackles	UA-	Α	Total	S	acks		TFL	Tackles	UA-	Α	Total	:	Sacks		TFL
Billy Bowman	1-2		3		0.0		0.0	Ken Willis	2-2	2	4		0.0		0.0
Danny Stutsman	1-1		2		0.0		1.0	Dorian Jones	1-2	2	3		0.0		0.0
Dasan McCullough	1-1		2		0.0		0.5	Taj Ward	1-2	2	3		0.0		0.0
			•		~ ~						•				

1st 07:39 CIN - #33 C.Brown 40 yd FG, 9-37, 03:45

1-1

Jaren Kanak

Qtr Time Scoring Play

1st 00:34 OKL - #4 N.Anderson 5 yd pass from #8 D.Gabriel (#34 Z.Schmit kick), 6-66, 01:47

0.0

0.0

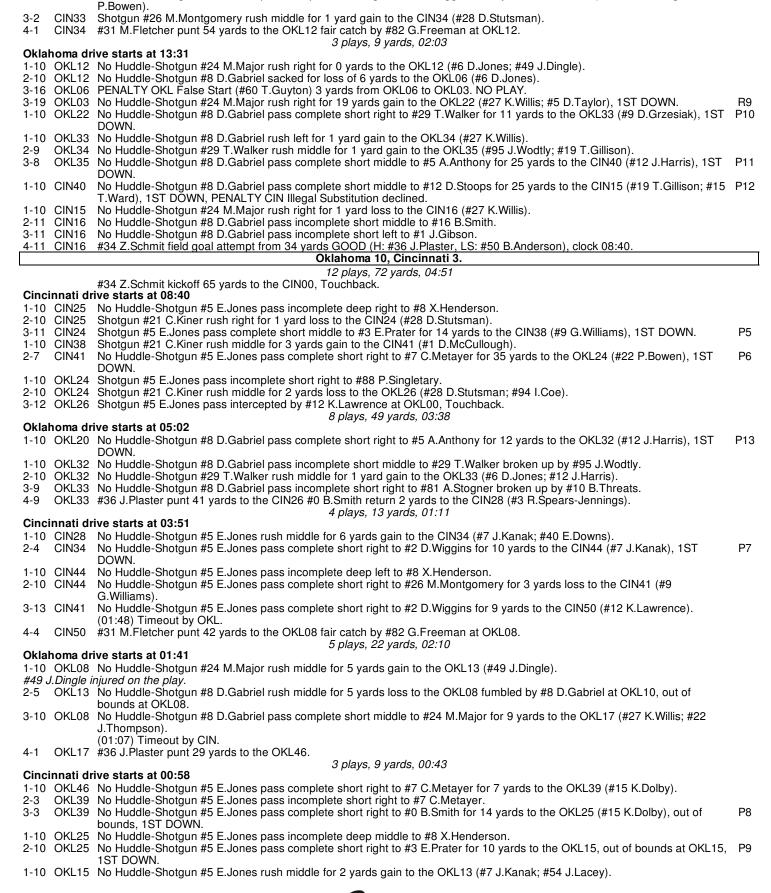
Bryon Threats

2

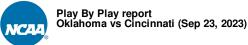


2-3

# **2nd Quarter** CIN32 No Huddle-Shotgun #5 E.Jones pass complete short right to #2 D.Wiggins for 1 yard to the CIN33 (#1 D.McCullough; #22







(00:24) Timeout by CIN.

- 2-8 OKL13 PENALTY CIN False Start (#56 D.Buford) 5 yards from OKL13 to OKL18. NO PLAY.
  2-13 OKL18 No Huddle-Shotgun #5 E.Jones pass complete short middle to #2 D.Wiggins for 9 yards to the OKL09 (#26 K.Walker). (00:18) Timeout by CIN.
- 3-4

OKL09 No Huddle-Shotgun #5 E.Jones pass incomplete short right to #0 B.Smith broken up by #22 P.Bowen. OKL09 #33 C.Brown field goal attempt from 26 yards NO GOOD (H: #39 B.Burton, LS: #96 C.Pfeiffer), clock 00:11. 4-4

9 plays, 37 yards, 00:47

# Oklahoma drive starts at 00:11

1-10 OKL20 Kneel down by #8 D.Gabriel at OKL19 for loss of 1 yard. 1 plays, -1 yards, 00:11

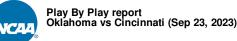
		Time		1st D	owns		Conve	ersions			
Summary	Score	Poss	R	Р	Х	т	3rd	4td	Rushing	Passing	Penalties
Oklahoma	3	06:56	1	4	0	5	2-5	0-0	10-14	5-9-0-82	1-3
Cincinnati	0	08:04	0	5	0	5	2-6	0-0	6-9	10-17-1-106	1-5





													7111011	aunoc	
SECOND QUARTER									OKL				CIN		
Score									3				0		
FIRST DOWNS									5				5		
RUSHES-YARDS (NE	T)								10-14				6-9		
PASSING YDS (NET)									82				106		
Passes Cmp-Att-Int									5-9-0				10-17-	1	
TOTAL OFFENSE PL	AYS-YAF	RDS							19-96				23-11	5	
Fumble Returns-Yards	;								0-0				0-0		
Punt Returns-Yards									0-0				1-2		
Kickoff Returns-Yards									0-0				0-0		
nterception Returns-Y	ards								1-0				0-0		
Punts (Number-Avg)								2	2-35.0				2-48.0	)	
Fumbles-Lost									1-0				0-0		
Penalties-Yards									1-3				1-5		
Possession Time									06:56				08:04	ŀ	
Third-Down Conversion	ns							:	2 of 5				2 of 6	5	
Fourth-Down Conversi	ons								0 of 0				0 of 0	)	
Red-Zone Scores-Cha	nces								1-1				0-1		
	0	KLAH	юма								INATI		-		
Rushing	No.	Gain	Loss	Net	TD	Lg	Avg	Rushing	No.	Gain	Loss	Net	TD	Lg	A١
Varcus Major	4	24	1	23	0	19	5.8	Emory Jones	2	8	0	8	0	6	4.
Tawee Walker	2	2	0	2	0	1	1.0	Myles Montgomery	1	1	0	1	0	1	1.
TEAM	1	0	1	-1	0	0	-1.0	Corey Kiner	3	3	3	0	0	3	0.
Dillon Gabriel	3	1	11	-10	0	1	-3.3	·							
Passing	C-A-I	Y	′ds <sup>·</sup>	TD	Lon	g	Sack	Passing	C-4	<b>A-I</b>	Yds	TD	Lon	g	Sac
Dillon Gabriel	5-9-0		82	0	25	-	1	Emory Jones	10-1	7-1	106	0	35	-	0
Receiving	TAR	No.	Yards	s YA	AC	TD	Long	Receiving	TAR	No.	Yards	YA	C -	TD	Lon
Andrel Anthony	2	2	37	1	1	0	25	Dee Wiggins	4	4	29	5	;	0	10
Drake Stoops	1	1	25	1	8	0	25	Chamon Metayer	3	2	42	19	9	0	35
Tawee Walker	2	1	11	1	5	0	11	Evan Prater	2	2	24	2	2	0	14
Marcus Major	1	1	9	-	7	0	9	Braden Smith	2	1	14	1(	0	0	14
Punting	No.	Yds	Avg	Lor	ng	In20	тв	Punting	No.	Yds	Avg	Lor	ıg	In20	т
Josh Plaster	2	70	35.0	41	1	0	0	Mason Fletcher	2	96	48.0	54		2	(
Punt Returns	No.		Yards		TD	L	.ong	Punt Returns	No.		Yards	-	ГD	L	ong
								Braden Smith	1		2		0		2
Kick Returns	No.		Yards		TD	L	.ong	Kick Returns	No.		Yards	-	ΓD	L	ong
Tackles	UA-A	4	Total	:	Sacks	;	TFL	Tackles	UA-	A	Total	9	Sacks		TFL
Danny Stutsman	2-1		3		0.0		1.5	Ken Willis	2-2	2	4		0.0		1.0
Jaren Kanak	1-2		3		0.0		0.0	Dorian Jones	1-2	2	3		1.0		1.0
Dasan McCullough	1-1		2		0.0		0.0	Justin Harris	2-*	1	3		0.0		0.0
Dasari Nicoullouyn											-				0.0
Gentry Williams	2-0		2		0.0		1.0	Jack Dingle	1-1	1	2		0.0		0.0





P14

# **3rd Quarter**

#47 R.Bell kickoff 65 yards to the OKL00, Touchback.

Oklahoma drive starts at 15:00

- 1-10 OKL25 No Huddle-Shotgun #8 D.Gabriel pass incomplete short right to #4 N.Anderson broken up by #4 M.Vann.
- 2-10 OKL25 No Huddle-Shotgun #8 D.Gabriel pass complete short left to #1 J.Gibson for 21 yards to the OKL46 (#12 J.Harris), 1ST DOWN. 1-10 OKL46 No Huddle-Shotgun #8 D.Gabriel pass complete short middle to #81 A.Stogner for 5 yards to the CIN49 (#6 D.Jones; #4
- M.Vann). 2-5 CIN49 No Huddle-Shotgun #8 D.Gabriel pass complete short middle to #82 G.Freeman for 2 yards loss to the OKL49 (#15 T.Ward), out of bounds.
- OKL49 No Huddle-Shotgun #8 D.Gabriel pass complete short middle to #12 D.Stoops for 8 yards to the CIN43 (#27 K.Willis) 3-7 PENALTY OKL Illegal Shift 5 yards from OKL49 to OKL44. NO PLAY.
- 3-12 OKL44 No Huddle-Shotgun #8 D.Gabriel pass incomplete short middle to #12 D.Stoops QB hurried by #42 D.Hunter.
- 4-12 OKL44 #36 J.Plaster punt 42 yards to the CIN14 fair catch by #0 B.Smith at CIN14.

4-12	UKL44	<i>s b s. Flaster punt 42 yards to the Civit 4 fair catch by #0 b. sinitin at Civit 4.</i> <i>5 plays, 19 yards, 02:06</i>	
Cinc	innati di	ive starts at 12:54	
		No Huddle-Shotgun #5 E.Jones pass complete short right to #0 B.Smith for 12 yards to the CIN26 (#26 K.Walker; #7 J.Kanak), 1ST DOWN.	P10
1-10	CIN26	Shotgun #5 E.Jones pass complete short left to #8 X.Henderson for 15 yards to the CIN41 (#5 W.Washington; #28 D.Stutsman), 1ST DOWN.	P11
1-10	CIN41	No Huddle-Shotgun #21 C.Kiner rush middle for 8 yards gain to the CIN49 (#40 E.Downs; #1 D.McCullough).	
2-2	CIN49	No Huddle-Shotgun #21 C.Kiner rush middle for 6 yards gain to the OKL45 (#1 D.McCullough), 1ST DOWN.	R12
	OKL45	No Huddle-Shotgun #21 C.Kiner rush middle for 1 yard gain to the OKL44, End Of Play.	
2-9	OKL44	No Huddle-Shotgun #5 E.Jones pass incomplete short right to #11 D.Ollie.	
3-9 4-1	OKL44	Shotgun #5 E.Jones rush middle for 8 yards gain to the OKL36 (#12 K.Lawrence; #33 M.Stripling). No Huddle #26 M.Montgomery rush right for 2 yards gain to the OKL34 (#8 J.Laulu; #54 J.Lacey), 1ST DOWN. The	R13
4-1	UKLSO	previous play is under review. The ruling on the field stands.	піз
1-10	OKI 34	No Huddle-Shotgun #0 B.Smith pass incomplete deep right to #88 P.Singletary.	
		Shotgun #5 E.Jones pass incomplete short right to #8 X.Henderson.	
3-10	OKL34	Shotgun #5 E.Jones sacked for loss of 3 yards to the OKL37 (#8 J.Laulu).	
4-13	OKL37	#33 C.Brown field goal attempt from 54 yards GOOD (H: #39 B.Burton, LS: #96 C.Pfeiffer), clock 08:22.	
		Oklahoma 10, Cincinnati 6.	
		12 plays, 49 yards, 04:32	
	h a maa alu	#47 R.Bell kickoff 65 yards to the OKL00, Touchback.	
		ive starts at 08:22	DIE
		No Huddle-Shotgun #24 M.Major rush middle for 18 yards gain to the OKL43 (#15 T.Ward), 1ST DOWN. No Huddle-Shotgun #8 D.Gabriel rush middle for 9 yards gain to the CIN48, End Of Play PENALTY CIN Personal Foul (#10	R15 X16
1-10	UNL43	B.Threats) 15 yards from CIN48 to CIN33, 1ST DOWN.	XI0
1-10	CIN33	No Huddle-Shotgun #24 M.Major rush middle for 9 yards gain to the CIN24 (#12 J.Harris).	
2-1		No Huddle-Shotgun #8 D.Gabriel pass complete short left to #12 D.Stoops for 6 yards to the CIN18 (#12 J.Harris), out of	P17
		bounds, 1ST DOWN.	
	CIN18		
2-6	CIN14	No Huddle-Shotgun #8 D.Gabriel pass complete short left to #12 D.Stoops for 1 yard loss to the CIN15 (#15 T.Ward).	
3-7	CIN15	No Huddle-Shotgun #8 D.Gabriel pass complete short left to #5 A.Anthony for 8 yards to the CIN07 (#10 B.Threats), out of bounds, 1ST DOWN.	P18
1-G	CIN07	No Huddle-Shotgun #29 T.Walker rush middle for 6 yards gain to the CIN01 (#6 D.Jones; #0 J.Briggs).	
	CIN01	No Huddle-Shotgun #8 D.Gabriel rush middle for 1 yard gain to the CIN00 TOUCHDOWN, clock 05:23.	
	CIN03	#34 Z.Schmit kick attempt good (H: #36 J.Plaster, LS: #50 B.Anderson).	
		Oklahoma 17, Cincinnati 6.	
		9 plays, 75 yards, 02:59	
0:		#34 Z.Schmit kickoff 63 yards to the CIN02 fair catch by #0 B.Smith at CIN02.	
		rive starts at 05:23	
2-1		No Huddle-Shotgun #26 M.Montgomery rush right for 9 yards gain to the CIN34 (#1 D.McCullough; #22 P.Bowen). No Huddle-Shotgun #5 E.Jones pass complete short left to #9 A.Turner for 11 yards to the CIN45 (#5 W.Washington; #28	P14
2-1	011134	D.Stutsman), out of bounds, 1ST DOWN.	Г14
1-10	CIN45	Shotgun #5 E.Jones pass complete short left to #0 B.Smith for 4 yards to the CIN49, End Of Play.	
2-6			R15
1-10	OKL44	No Huddle-Shotgun #5 E.Jones pass incomplete short right to #0 B.Smith broken up by #34 A.Adebawore.	
2-10	OKL44	Shotgun #5 E.Jones pass complete short right to #21 C.Kiner for 16 yards to the OKL28 (#22 P.Bowen), 1ST DOWN.	P16
		Shotgun #5 E.Jones rush middle for 8 yards gain to the OKL20 (#12 K.Lawrence), out of bounds.	
2-2		Shotgun #5 E.Jones rush middle for 0 yards to the OKL20 (#28 D.Stutsman).	
3-2	OKL20	No Huddle-Shotgun #5 E.Jones rush middle for 0 yards to the OKL20 (#14 R.Grimes; #94 I.Coe).	
4.0		(00:36) Timeout by CIN.	
4-2	URL20	Shotgun #5 E.Jones pass incomplete short middle to #88 P.Singletary. 10 plays, 55 yards, 04:51	
	homo di	ive storts at 00:22	

#### Oklahoma drive starts at 00:32

1-10 OKL20 No Huddle-Shotgun #8 D.Gabriel pass complete deep left to #5 A.Anthony for 49 yards to the CIN31, End Of Play, 1ST P19 DOWN.

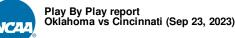
		Time		1st D	owns		Conve	ersions			
Summary	Score	Poss	R	Р	Х	т	3rd	4td	Rushing	Passing	Penalties
Oklahoma	7	05:37	1	4	1	6	1-2	0-0	6-47	7-9-0-86	1-5
Cincinnati	3	09:23	3	4	0	7	0-3	1-2	11-46	5-10-0-58	1-15





THIRD QUARTER									OKL				CIN		
Score									7				3		
FIRST DOWNS									6				7		
RUSHES-YARDS (NE	T)								6-47				11-4	6	
PASSING YDS (NET)									86				58		
Passes Cmp-Att-Int									7-9-0				5-10	-0	
TOTAL OFFENSE PL	AYS-YAR	DS							15-133				21-10	)4	
Fumble Returns-Yards									0-0				0-0		
Punt Returns-Yards									0-0				0-0		
Kickoff Returns-Yards									0-0				0-0		
Interception Returns-Y	ards								0-0				0-0		
Punts (Number-Avg)									1-42.0				0-0.	D	
Fumbles-Lost									0-0				0-0		
Penalties-Yards									1-5				1-15	5	
Possession Time									05:37				09:2	3	
Third-Down Conversion	ns								1 of 2				0 of	3	
Fourth-Down Conversi	ons								0 of 0				1 of	2	
Red-Zone Scores-Cha	nces								2-2				0-1		
	O	KLAH	ЮМА						С	INCIN	INATI				
Rushing	No.	Gain	Loss	Net	TD	Lg	Avg	Rushing	No.	Gain	Loss	Net	TD	Lg	Avg
Marcus Major	3	31	0	31	0	18	10.3	Corey Kiner	4	22	0	22	0	8	5.5
Dillon Gabriel	2	10	0	10	1	9	5.0	Emory Jones	5	16	3	13	0	8	2.6
Tawee Walker	1	6	0	6	0	6	6.0	Myles Montgomery	2	11	0	11	0	9	5.5
Passing	C-A-I	١	/ds T	D	Long	Sa	ack	Passing	C-A-I	Y	′ds	TD	Lon	g	Sack
Dillon Gabriel	7-9-0		86	0	49		0	Emory Jones	5-9-0		58	0	16		1
								Braden Smith	0-1-0		0	0	0		0
Receiving	TAR	No.	Yards	YA	С ТД	) L(	ong	Receiving	TAR	No.	Yard	s Y	AC	TD	Long
Andrel Anthony	2	2	57	3	0		49	Braden Smith	3	2	16		6	0	12
Drake Stoops	3	2	5	6	0		6	Corey Kiner	1	1	16	2	20	0	16
Jayden Gibson	1	1	21	5	0		21	Xzavier Henderson	2	1	15		2	0	15
Austin Stogner	1	1	5	1	0		5	Aaron Turner	1	1	11	1	3	0	11
Punting	No.	Yds	Avg	Lon	g In	20	тв	Punting	No.	Yds	Avg	Lo	ng	In20	тв
Josh Plaster	1	42	42.0	42		1	0						-		
Punt Returns	No.		Yards	Т	D	Lon	ıg	Punt Returns	No.		Yards		TD	L	.ong
Kick Returns	No.		Yards	т	D	Lon	ig	Kick Returns	No.		Yards		TD	L	.ong
Tackles	UA-A		Total	s	acks	т	FL	Tackles	UA-A	4	Total		Sacks	;	TFL
Danny Stutsman	1-3		4		0.0	C	0.0	Taj Ward	4-0		4		0.0		2.0
Dasan McCullough	1-2		3		0.0	C	0.0	Justin Harris	3-0		3		0.0		0.0
Peyton Bowen	1-2		3		0.0		0.0	Dorian Jones	0-2		2		0.0		0.0
Jonah Laulu	1-1		2		1.0	1	1.0	Bryon Threats	1-0		1		0.0		0.0
Qtr Time Scoring I	Play														V-H
3rd 08:22 CIN - #33	-	54 vd	FG. 12-49	. 04:32											0-3
3rd 05:23 OKL - #8							00.50								7-3





Cincinnati

0

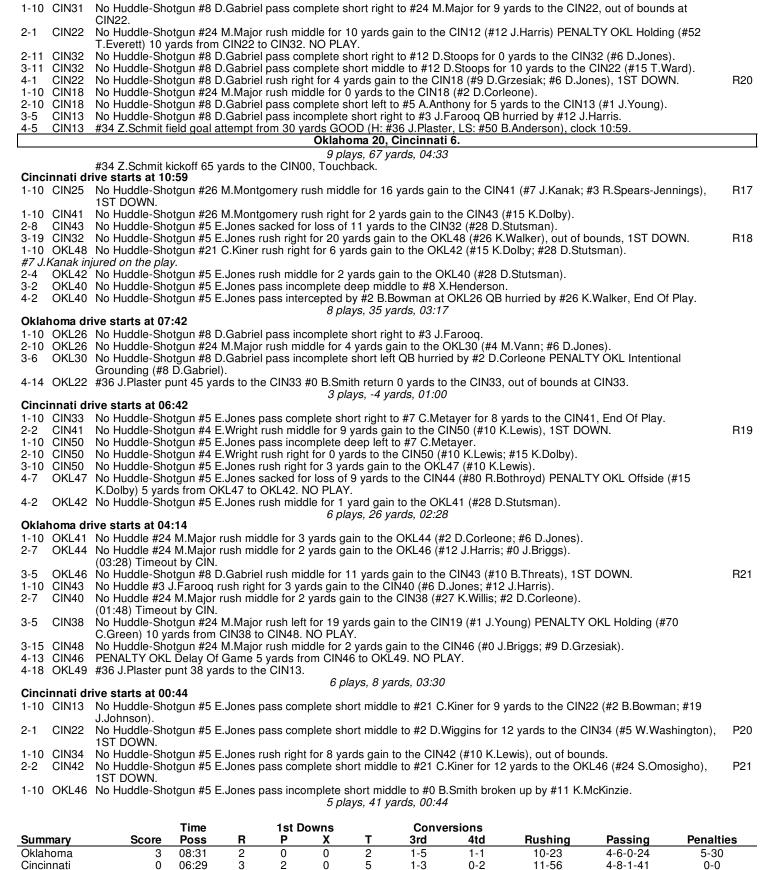
06:29

3

2

0

4th Quarter



POWERED BY	genius	sports
------------	--------	--------

1-3

0-2

11-56

4-8-1-41

0-0



3-0

FOURTH QUARTER								OKL				CIN		
Score								3				0		
FIRST DOWNS								2				5		
RUSHES-YARDS (NE	ET)							10-23				11-56	6	
PASSING YDS (NET	)							24				41		
Passes Cmp-Att-Int								4-6-0				4-8-1		
TOTAL OFFENSE PLAYS-YARDS							16-47				19-97			
Fumble Returns-Yard	s							0-0				0-0		
Punt Returns-Yards								0-0				1-0		
Kickoff Returns-Yards	5							0-0				0-0		
Interception Returns-	Yards							1-0				0-0		
Punts (Number-Avg)								2-41.5				0-0.0	)	
Fumbles-Lost								0-0				0-0		
Penalties-Yards								5-30				0-0		
Possession Time								08:31				06:29	Э	
Third-Down Conversion	ons							1 of 5				1 of 3	3	
Fourth-Down Convers	ions							1 of 1				0 of 2	2	
Red-Zone Scores-Cha	ances							0-0				0-0		
	0	KLAH	ЮМА					C		INATI				
Rushing	No.	Gain	Loss	Net	TD L	g Avg	Rushing	No.	Gain	Loss	Net	TD	Lg	Avç
Marcus Major	6	13	0	13	0 4		Emory Jones	6	34	11	23	0	20	3.8
Dillon Gabriel	3	15	8	7	0 1	1 2.3	Myles Montgomery	2	18	0	18	0	16	9.0
Jalil Farooq	1	3	0	3	0 3	3.0	Ethan Wright	2	9	0	9	0	9	4.5
-							Corey Kiner	1	6	0	6	0	6	6.0
Passing	C-A-I	Y	′ds T	D	Long	Sack	Passing	C-A-	I Y	′ds T	D	Long	3	Sack
Dillon Gabriel	4-6-0		24	0	10	1	Emory Jones	4-8-1		41	0 1		-	1
Receiving	TAR	No.	Yards	YAC	C TD	Long	Receiving	TAR	No.	Yards	YA	AC 1	TD	Long
Drake Stoops	2	2	10	6	0	10	Corey Kiner	2	2	21	ç	<u>,</u>	0	12
Marcus Major	1	1	9	14	0	9	Dee Wiggins	1	1	12	C	)	0	12
Andrel Anthony	1	1	5	0	0	5	Chamon Metayer	2	1	8	C	נ	0	8
Jalil Farooq	2	0	0	0	0	0	Xzavier Henderson	1	0	0	C	)	0	0
Punting	No.	Yds	Avg	Long	j In2	) ТВ	Punting	No.	Yds	Avg	Lor	ng	In20	тв
Josh Plaster	2	83	41.5	45	1	0						-		
Punt Returns	No.		Yards	TI	D	Long	Punt Returns	No.		Yards	-	TD	L	.ong
						U	Braden Smith	1		0		0		0
Kick Returns	No.		Yards	TI	D	Long	Kick Returns	No.		Yards	-	TD	L	.ong
Tackles	UA-A	4	Total	Sacks		TFL	Tackles	UA-A		Total				
Danny Stutsman	3-1		4	1.0		1.0	Dorian Jones		1-4		5 0.		0.0	
Kip Lewis	3-1		4	0.0		0.0	Dontay Corleone	2-2				1.0		1.0
Kendel Dolby	1-2		3	0.0		0.0	Daniel Grzesiak				0.0		0.0	
Billy Bowman	0-1		1	0.0		0.0	Jowon Briggs	0-2		2	0.0			0.0
Qtr Time Scoring														V-H

4th 10:59 OKL - #34 Z.Schmit 30 yd FG, 9-67, 04:33

