

## SCORE BY QUARTERS

Team	1st	2nd	3rd	4th	Total
Miami (OH)	10	3	10	0	23
Kent St.	3	0	0	0	3

#### SCORING SUMMARY

Qtr	Time	Scoring Play	V-H
1st	10:48	KENT - #60 A.Glass 27 yd FG, 8-59, 03:08	0-3
1st	07:35	MIAMI - #98 G.Nicholson 40 yd FG, 4-0, 00:17	3-3
1st	00:20	MIAMI - #15 C.McDonald 32 yd pass from #5 B.Gabbert (#98 G.Nicholson kick), 4-57, 02:07	10-3
2nd	08:00	MIAMI - #98 G.Nicholson 40 yd FG, 9-67, 05:17	13-3
3rd	08:41	MIAMI - #98 G.Nicholson 24 yd FG, 9-50, 04:47	16-3
3rd	00:26	MIAMI - #0 R.Amos 1 yd rush (#98 G.Nicholson kick), 6-84, 03:15	23-3

## TIME DETAILS

Kickoff time: 02:32 PM End of Game: 05:25 PM Total elapsed: 02:52

### OFFICIALS

Referee: David Siegle Umpire: Christopher Williams Linesman: Jeffrey Johnson Line judge: Gary Schildmeyer Back judge: Ivan Daniels Field judge: Jason Frank Side judge: Jannifer Berke Center judge: Dan Novak Replay Official: Scott Aronowitz

#### WEATHER

Weather: Sunny 74 F Wind: North 4 mph





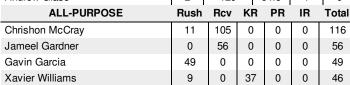
## MIAMI (OH)

RUSHING			No.	G	ain	Loss	Ne	et	Т	) L	g	Avg
Rashad Amos			13	ļ	54	0	54	4	1	2	24	4.2
Kenny Tracy			9	:	37	0	3	7	0	1	3	4.1
Keyon Mozee			4		6	1	5	5	0		5	1.2
TEAM			3		0	4	-4	4	0		0	-1.3
Brett Gabbert			5		6	22	-1	6	0		6	-3.2
	Tota	ls:	34	1	03	27	7(	6	1	2	24	2.2
PASSING			С	-A-	-I	Yds	T	D	Lo	ong	Ş	Sack
Brett Gabbert			11	-23	3-0	216	1			49		4
	Tot	als:	11	-23	3-0	216	1			49		4
RECEIVING			TA	R	No.	Yard	s	YA	C	TD	L	ong
Cade McDonald			5		4	62		5	5	1		32
Joe Wilkins Jr.			6		3	110	)	23	3	0		49
Miles Marshall			4		2	21		2	2	0		12
Kenny Tracy			1		1	12		17	7	0		12
Kevin Davis			2		1	11		1	1	0		11
Reggie Virgil			2		0	0		0	)	0		0
Javon Tracy			3		0	0		0	)	0		0
	Tot	als:	23	;	11	216	;	10	8	1		49
PUNTING			No	-	Yds	Avg	L	_or	ng	Inź	20	тв
Alec Bevelhimer			5		259	51.8		64	1	1		1
	Tot	als:	5		259	51.8	5	64	ł	1		1
RETURNS		Pu	nt			Kicko	ff			Inte	rce	ept
	No	Yd	s L	g	No	Yds	Lg	g	No	У	ds	Lg
Cade McDonald	1	15	5 1	5	0	0	0	)	0		0	0
Matt Salopek	1	5	5	5	0	0	0	)	0		0	0
Kevin Davis	0	0	0	)	1	22	22	2	0		0	0
Totals:	2	20	) 1	5	1	22	2	2	0		0	0
FIELD GOALS			Q	tr	Т	ïme		Dis	st	F	Res	ult
Graham Nicholson			15	st	0	7:35		40	)	(	GO	OD
Graham Nicholson			2r	nd	0	8:00		40	)	(	GO	OD
Graham Nicholson			Зr	d	0	8:41		24	ł	(	GO	OD
KICKOFFS			No	).	Ya	rds	A	vg		ΤВ		OB
Graham Nicholson			6		3	80	63	3.3		4		0
ALL-PURPOSE			Ru	sh	Rc	v K	R	PF	2	IR	٦	<b>fotal</b>
Joe Wilkins Jr.			C	)	11	0 0		0		0		110
Cade McDonald			C	)	62	2 0		15	5	0		77
Rashad Amos			5	4	0	0		0		0		54
Kenny Tracy			3	7	12	2 0		0		0		49
FUMBLES Miami (OH) - None												

Miami (OH) - None Kent St. - None

# KENT ST.

RUSHING			No.	G	ain	Loss	Ν	et	TD	)	Lg	Avg
Gavin Garcia			17		54	5	4	9	0		16	2.9
Chrishon McCray			1		11	0	1	1	0		11	11.0
Xavier Williams			4		10	1	9	9	0		6	2.2
Andrew Glass			1		0	2	-	2	0		0	-2.0
Michael Alaimo			12		11	42	-3	31	0		7	-2.6
	Tota	s:	35		86	50	3	6	0		16	1.0
PASSING			C	)-A	-1	Yds	Т	D	Lo	ong		Sack
Michael Alaimo			18	3-30	0-0	170	_	0		32		7
	Tot	als:	18	3-30	0-0	170	-	0	;	32		7
RECEIVING			TA	R	No.	Yard	ls	YA	AC	Т	)	Long
Chrishon McCray			14	1	10	105	5	2	7	0		32
Jameel Gardner			7	,	5	56		2	5	0		17
Luke Floriea			5		2	10		1	1	0		5
Justin Holmes			1		1	-1		2	2	0		0
Hayden Junker			1		0	0		(	)	0		0
Isaiah Batton			1		0	0		(	)	0		0
Trell Harris			1		0	0		(	)	0		0
	Tot	als:	30	)	18	170	)	6	5	0		32
PUNTING			No		Yds	Avg		Lo	ng	In	20	ТВ
Charlie Durkin			8		273	34.1		4	6		3	0
	Tot	als:	8		273	34.1		4	6		3	0
RETURNS		Pu	nt			Kicko	ff			Int	erc	ept
	No	Yd	s L	g	No	Yds	L	.g	No	<u>`</u>	٢ds	: Lg
Luke Floriea	2	13	3	7	0	0		0	0		0	0
Xavier Williams	0	0	(	0	2	37	1	19	0		0	0
Totals:	2	13	3	7	2	37	1	19	0		0	0
FIELD GOALS			Q	tr	Ī	Time		Di	st		Res	sult
Andrew Glass			1:	st	1	10:48		2	7		GC	OD
KICKOFFS			No	-	Ya	ards	1	٩vg		TE	3	OB
Andrew Glass			2		1	129		64.5		1		0
ALL-PURPOSE			Ru	Ish	R	CV K	R	P	R	IR		Total







FULL GAME	MIAMI	KENT
FIRST DOWNS	16	14
Rushing	5	5
Passing	10	8
Penalty	1	1
NET YARDS RUSHING	76	36
Rushing Attempts	34	35
Average Per Rush	2.2	1.0
Rushing Touchdowns	1	0
Yards Gained Rushing	103	86
Yards Lost Rushing	27	50
NET YARDS PASSING	216	170
Completions-Attempts-Int	11-23-0	18-30-0
Average Per Attempt	9.4	5.7
Average Per Completion	19.6	9.4
Passing Touchdowns	1	0
TOTAL OFFENSE YARDS	292	206
Total offense plays	57	65
Average Gain Per Play	5.1	3.2
Fumbles: Number-Lost	0-0	0-0
Penalties: Number-Yards	3-20	5-50
PUNTS-YARDS	5-259	8-273
Average Yards Per Punt	51.8	34.1
Net Yards Per Punt	45.2	32.9
Inside 20	1	3
50+ Yards	4	0
Touchbacks	1	0
Fair catch	1	6
KICKOFF-YARDS	6-380	2-129
Average Yards Per Kickoff	63.3	64.5
Net Yards Per Kickoff	40.5	41
Touchbacks	4	1
Fair Catch Yards	0	0
Punt returns: Number-Yards-TD	2-20-0	2-13-0
Average Per Return	10.0	6.5
Kickoff returns: Number-Yds-TD	1-22-0	2-37-0
Average Per Return	22.0	18.5
Interceptions: Number-Yds-TD	0-0-0	0-0-0
Fumble Returns: Number-Yds-TD	0-0-0	0-0-0
Miscellaneous Yards	0	0
Possession Time	30:16	29:44
1st Quarter	05:07	09:53
2nd Quarter	07:21	07:39
3rd Quarter	08:02	06:58
4th Quarter	09:46	05:14
Third-Down Conversions	3-12	3-15
Fourth-Down Conversions	0-0	1-3
Red-Zone Scores-Chances	3-4	1-1
Touchdowns	1-4	0-1
Field goals	2-4	1-1
Sacks By: Number-Yards	7-42	4-22
PAT Kicks	2-2	0-0
2Pts Conversions	0-0	0-0
Field Goals	3-3	1-1
Points off Turnover		0
FUILIS UN TUITIOVEI	0	U





# FULL GAME MIAMI (OH)

#	Name		Solo	Ast	Total	Sacks-Yds	TFL-Yds	FF	FR-Yds	Int-Yds	BrUp	Blks	QBH
15	Matt Salopek		6	3	9	0.0-0	1.0-1	0	0-0	0-0	0	0	0
10	Ty Wise		5	4	9	2.0-2	2.0-2	0	0-0	0-0	2	0	0
8	Brian Ugwu		7	1	8	0.0-0	1.0-5	0	0-0	0-0	0	0	1
13	Raion Strader		7	0	7	0.0-0	0.0-0	0	0-0	0-0	0	0	0
21	Michael Dowell		4	1	5	0.0-0	0.5-0	0	0-0	0-0	0	0	0
11	Corey Suttle		3	1	4	1.0-14	1.0-14	0	0-0	0-0	0	0	0
0	Austin Ertl		2	2	4	0.5-3	1.0-4	0	0-0	0-0	1	0	0
90	Caiden Woullard		2	1	3	1.5-11	1.5-11	0	0-0	0-0	0	0	1
6	Jacquez Warren		2	0	2	0.0-0	0.0-0	0	0-0	0-0	0	0	0
23	Oscar McWood		1	1	2	1.0-12	1.0-12	0	0-0	0-0	0	0	0
2	Yahsyn McKee		1	0	1	0.0-0	0.0-0	0	0-0	0-0	2	0	0
29	Silas Walters		1	0	1	1.0-0	1.0-0	0	0-0	0-0	0	0	0
33	Jackson Kuwatch		1	0	1	0.0-0	1.0-2	0	0-0	0-0	0	0	0
4	Camden Rogers		1	0	1	0.0-0	0.0-0	0	0-0	0-0	0	0	0
14	Reggie Virgil		1	0	1	0.0-0	0.0-0	0	0-0	0-0	0	0	0
19	Ambe' Caldwell		1	0	1	0.0-0	0.0-0	0	0-0	0-0	0	0	0
22	Jalen Peterson		1	0	1	0.0-0	0.0-0	0	0-0	0-0	0	0	0
		Totals	46	14	60	7.0-42	11.0-51	0	0-0	0-0	5	0	2

# KENT ST.

#	Name		Solo	Ast	Total	Sacks-Yds	TFL-Yds	FF	FR-Yds	Int-Yds	BrUp	Blks	QBH
33	Devin Nicholson		4	2	6	0.0-0	0.0-0	0	0-0	0-0	0	0	0
28	Alex Branch		5	0	5	0.0-0	0.0-0	0	0-0	0-0	1	0	0
37	CJ Harris		3	2	5	1.0-4	1.0-4	0	0-0	0-0	0	0	0
3	D.J. Miller		3	1	4	0.0-0	0.0-0	0	0-0	0-0	0	0	0
27	Bryce Sheppert		3	1	4	0.0-0	0.0-0	0	0-0	0-0	2	0	0
5	CJ West		2	1	3	1.0-5	1.0-5	0	0-0	0-0	0	0	1
52	John Jackson		2	1	3	0.0-0	0.0-0	0	0-0	0-0	0	0	0
20	Josh Baka		1	2	3	0.0-0	0.0-0	0	0-0	0-0	0	0	0
56	Macyo Williams		2	0	2	1.0-5	1.0-5	0	0-0	0-0	0	0	0
24	Nick Giacolone		1	1	2	0.0-0	0.0-0	0	0-0	0-0	0	0	0
14	Oliver Billotte		1	1	2	1.0-8	1.0-8	0	0-0	0-0	0	0	1
29	Jalani Williams		1	1	2	0.0-0	0.0-0	0	0-0	0-0	0	0	0
10	Tyler Baylor		0	2	2	0.0-0	0.0-0	0	0-0	0-0	0	0	0
23	Naim Muhammad		1	0	1	0.0-0	0.0-0	0	0-0	0-0	0	0	0
8	Khalib Johns		1	0	1	0.0-0	1.0-1	0	0-0	0-0	0	0	0
92	Javier Duran		1	0	1	0.0-0	0.0-0	0	0-0	0-0	0	0	0
6	Stephen Daley		1	0	1	0.0-0	0.0-0	0	0-0	0-0	0	0	1
1	Capone Blue		1	0	1	0.0-0	0.0-0	0	0-0	0-0	2	0	0
44	Rocco Nicholl		1	0	1	0.0-0	0.0-0	0	0-0	0-0	0	0	0
45	Khali Saunders		0	1	1	0.0-0	0.0-0	0	0-0	0-0	0	0	1
		Totals	34	16	50	4.0-22	5.0-23	0	0-0	0-0	5	0	4





## MIAMI (OH)

	()				
Pos	##	OFFENSE	Pos	##	OFFENSE
WR	1	Wilkins Jr., Joe	WR	0	Floriea, Luke
WR	14	Virgil, Reggie	QB	18	Alaimo, Michael
TE	47	Bolden, Luke	RB	2	Williams, Xavier
QB	5	Gabbert, Brett	WR	22	McCray, Chrishon
OL	56	Holskey, Reid	OL	66	Lamptey, Elijah
OL	64	Borders, Kolby	OL	68	Bryan, Nick
OL	70	Jados, Will	OL	70	Farrell, Chris
OL	71	Young, John	OL	73	Obidegwu, Jimto
OL	72	Jackson, Ben	OL	77	Golden, Cameron
TE	80	DeJarld, Jack	WR	82	Gardner, Jameel
RB	9	Tracy, Kenny	TE	85	Holmes, Justin
Pos	##	DEFENSE	Pos	##	DEFENSE
DL	0	Ertl, Austin	DB	1	Blue, Capone
LB	10	Wise, Ty	DL	10	Baylor, Tyler
DB	13	Strader, Raion	DL	14	Billotte, Oliver
LB	15	Salopek, Matt	DB	27	Sheppert, Bryce
DB	2	McKee, Yahsyn	СВ	28	Branch, Alex
S	21	Dowell, Michael	DB	3	Miller, D.J.
LB	23	McWood, Oscar	LB	33	Nicholson, Devin
DB	6	Warren, Jacquez	LB	37	Harris, CJ
DL	8	Ugwu, Brian	DL	5	West, CJ
DL	90	Woullard, Caiden	DL	6	Daley, Stephen
DL	96	Hilton, Kobe	LB	8	Johns, Khalib

KENT ST.

#### Miami (OH)

0-Amos, Rashad, 11-Tracy, Javon, 11-Suttle, Corey, 12-Hondru, Corban, 13-Marshall, Miles, 15-McDonald, Cade, 16-Blakey, Eli, 19-Caldwell, Ambe', 20-Trick, Adam, 22-Peterson, Jalen, 24-Yharbrough, Mychal, 28-Mercer, Daisjaun, 29-Walters, Silas, 3-Mozee, Keyon, 30-Moore, Mason, 33-Kuwatch, Jackson, 35-Bevelhimer, Alec, 36-Nardone, Dominic, 4-Rogers, Camden, 43-Lyons, Grant, 50-Vaughan, Sam, 52-Washington, Nasir, 76-Rohrs, Gavin, 77-Nank, Charlie, 78-Terrill, Drew, 79-Siech, Caleb, 8-Davis, Kevin, 94-Lukusa, Joshua, 97-Beattle, Brendan, 98-Nicholson, Graham, 99-Collier II, Anthony

#### Kent St.

10-Batton, Isaiah, 11-Harris, Trell, 12-Boamah, Joel, 13-Lewis, Jaren, 14-Ulatowski, Tommy, 17-Carroll, Mattheus, 19-Fisher, Ali, 20-Baka, Josh, 21-Garcia, Gavin, 21-Cokley, Xavier, 23-Muhammad, Naim, 24-Giacolone, Nick, 29-Williams, Jalani, 35-Williams, Damari, 35-Coulson, Jack, 43-Fortkamp, Chase, 44-Nicholl, Rocco, 45-Saunders, Khali, 52-Jackson, John, 56-Williams, Macyo, 60-Glass, Andrew, 61-Durkin, Charlie, 80-Dostin, Tyler, 87-Junker, Hayden, 91-Gus, Goodell, 92-Duran, Javier, 96-Smith, Josh





0-0

0-0

# MIAMI (OH)

			Drive Started	l		Drive End	ed	Cons	sumed
Team	Qtr	Spot	Time	Obtained	Spot	Time	How lost	PI - Yds	TOP
MIAMI	1st	MIAMI25	15:00	Kickoff	MIAMI26	13:56	Punt	3 - 1	01:04
MIAMI		MIAMI23	10:43	Kickoff	MIAMI36	09:09	Punt	5 - 13	01:34
MIAMI		KENT22	07:52	Downs	KENT22	07:35	*FIELD GOAL	4 - 0	00:17
MIAMI		MIAMI43	02:27	Punt	KENT00	00:20	<b>*TOUCHDOWN</b>	4 - 57	02:07
MIAMI	2nd	MIAMI11	13:17	Punt	KENT22	08:00	*FIELD GOAL	9 - 67	05:17
MIAMI		MIAMI18	02:37	Punt	MIAMI13	01:29	Punt	35	01:08
MIAMI		MIAMI28	00:56	Punt	MIAMI47	00:00	End of half	2 - 19	00:56
MIAMI	3rd	MIAMI43	13:28	Punt	KENT07	08:41	*FIELD GOAL	9 - 50	04:47
MIAMI		MIAMI16	03:41	Punt	KENT00	00:26	<b>*TOUCHDOWN</b>	6 - 84	03:15
MIAMI	4th	MIAMI22	13:43	Punt	MIAMI27	12:13	Punt	3 - 5	01:30
MIAMI		MIAMI33	09:17	Punt	MIAMI48	04:20	Punt	6 - 10	04:57
MIAMI		KENT22	03:19	Downs	KENT16	00:00	End of half	6 - 6	03:19
Miami (OH)	)		Q1	Q2	Q3	Q4	H1	H2	Total
Time of pos	session		05:07	07:21	08:02	09:46	12:28	17:48	30:16
3rd down co	onversions		0-3	0-2	1-2	2-5	0-5	3-7	3-12
Average fie	ld position		MIAMI42	MIAMI19	MIAMI30	MIAMI44	MIAMI32	MIAMI38	MIAMI35

0-0

0-0

0-0

0-0

0-0

# KENT ST.

4th down conversions

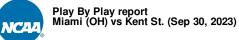
			Drive Started			Drive Ende	d	Cons	sumed
Team	Qtr	Spot	Time	Obtained	Spot	Time	How lost	PI - Yds	TOP
KENT	1st	KENT31	13:56	Punt	MIAMI10	10:48	*FIELD GOAL	8 - 59	03:08
KENT		KENT20	09:09	Punt	KENT22	07:52	Downs	4 - 2	01:17
KENT		KENT18	07:29	Kickoff	KENT38	02:27	Punt	9 - 20	05:02
KENT		KENT29	00:15	Kickoff	KENT42	13:17	Punt	5 - 13	01:58
KENT	2nd	KENT25	08:00	Kickoff	MIAMI41	02:37	Punt	9 - 34	05:23
KENT		KENT40	01:29	Punt	KENT45	00:56	Punt	3 - 5	00:33
KENT	3rd	KENT25	15:00	Kickoff	KENT23	13:28	Punt	32	01:32
KENT		KENT25	08:41	Kickoff	MIAMI48	03:41	Punt	10 - 27	05:00
KENT		KENT25	00:26	Kickoff	KENT37	13:43	Punt	5 - 12	01:43
KENT	4th	KENT22	12:13	Punt	KENT42	09:17	Punt	6 - 20	02:56
KENT		KENT16	04:20	Punt	KENT22	03:19	Downs	4 - 6	01:01
Kent St.			Q1	Q2	Q3	Q4	H1	H2	Total
Time of po	ssession		09:53	07:39	06:58	05:14	17:32	12:12	29:44
3rd down c	onversions		0-5	1-3	1-4	1-3	1-8	2-7	3-15
Average fie	eld position		KENT25	KENT33	KENT25	KENT19	KENT27	KENT23	KENT25
4th down c	onversions		1-2	0-0	0-0	0-1	1-2	0-1	1-3





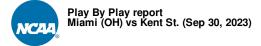
	ĺ		Drive Started	ł	1	Drive Er	ided	Consu	med
Team	Qtr	Spot	Time	Obtained	Spot	Time	How lost	PI - Yds	TOP
MIAMI	1st	MIAMI25	15:00	Kickoff	MIAMI26	13:56	Punt	3 - 1	01:04
KENT		KENT31	13:56	Punt	MIAMI10	10:48	*FIELD GOAL	8 - 59	03:08
MIAMI		MIAMI23	10:43	Kickoff	MIAMI36	09:09	Punt	5 - 13	01:34
KENT		KENT20	09:09	Punt	KENT22	07:52	Downs	4 - 2	01:17
MIAMI		KENT22	07:52	Downs	KENT22	07:35	*FIELD GOAL	4 - 0	00:17
KENT		KENT18	07:29	Kickoff	KENT38	02:27	Punt	9 - 20	05:02
MIAMI		MIAMI43	02:27	Punt	KENT00	00:20	<b>*TOUCHDOWN</b>	4 - 57	02:07
KENT		KENT29	00:15	Kickoff	KENT42	13:17	Punt	5 - 13	01:58
MIAMI	2nd	MIAMI11	13:17	Punt	KENT22	08:00	*FIELD GOAL	9 - 67	05:17
KENT		KENT25	08:00	Kickoff	MIAMI41	02:37	Punt	9 - 34	05:23
MIAMI		MIAMI18	02:37	Punt	MIAMI13	01:29	Punt	35	01:08
KENT		KENT40	01:29	Punt	KENT45	00:56	Punt	3 - 5	00:33
MIAMI		MIAMI28	00:56	Punt	MIAMI47	00:00	End of half	2 - 19	00:56
KENT	3rd	KENT25	15:00	Kickoff	KENT23	13:28	Punt	32	01:32
MIAMI		MIAMI43	13:28	Punt	KENT07	08:41	*FIELD GOAL	9 - 50	04:47
KENT		KENT25	08:41	Kickoff	MIAMI48	03:41	Punt	10 - 27	05:00
MIAMI		MIAMI16	03:41	Punt	KENT00	00:26	<b>*TOUCHDOWN</b>	6 - 84	03:15
KENT		KENT25	00:26	Kickoff	KENT37	13:43	Punt	5 - 12	01:43
MIAMI	4th	MIAMI22	13:43	Punt	MIAMI27	12:13	Punt	3 - 5	01:30
KENT		KENT22	12:13	Punt	KENT42	09:17	Punt	6 - 20	02:56
MIAMI		MIAMI33	09:17	Punt	MIAMI48	04:20	Punt	6 - 10	04:57
KENT		KENT16	04:20	Punt	KENT22	03:19	Downs	4 - 6	01:01
MIAMI		KENT22	03:19	Downs	KENT16	00:00	End of half	6 - 6	03:19





# 1st Quarter

		s toss and will receive; KSU will defend South end-zone. #60 A.Glass kickoff 65 yards to the MIAMI00, Touchback.	
		ve starts at 15:00	
2-10	MIAMI25	Shotgun #5 B.Gabbert pass incomplete deep middle to #14 R.Virgil. No Huddle-Shotgun #9 K.Tracy rush middle for 1 yard gain to the MIAMI26 (#37 C.Harris). No Huddle-Shotgun #5 B.Gabbert pass incomplete deep left to #1 J.Wilkins Jr. broken up by #1 C.Blue QB hurried by #14	
4-9	MIAMI26	O.Billotte. #35 A.Bevelhimer punt 50 yards to the KENT24 #0 L.Floriea return 7 yards to the KENT31, out of bounds at KENT31. 3 plays, 1 yards, 01:04	
Kent	St. drive	starts at 13:56	
		No Huddle-Shotgun #18 M.Alaimo pass complete short right to #82 J.Gardner for 8 yards to the KENT39 (#13 R.Strader). No Huddle-Shotgun #18 M.Alaimo pass complete short left to #22 C.McCray for 11 yards to the KENT50, End Of Play, 1ST DOWN.	P1
		No Huddle-Shotgun #2 X.Williams rush middle for 2 yards gain to the MIAMI48 (#10 T.Wise). No Huddle-Shotgun #18 M.Alaimo pass complete short left to #22 C.McCray for 32 yards to the MIAMI16 (#2 Y.McKee), 1ST DOWN.	P2
2-3	MIAMI09	No Huddle-Shotgun #18 M.Alaimo rush middle for 7 yards gain to the MIAMI09 (#8 B.Ugwu). No Huddle-Shotgun #2 X.Williams rush middle for 1 yard loss to the MIAMI10 (#0 A.Ertl; #21 M.Dowell). No Huddle-Shotgun #18 M.Alaimo sacked for loss of 0 yards to the MIAMI10 (#29 S.Walters).	
		#60 A.Glass field goal attempt from 27 yards GOOD (H: #96 J.Smith, LS: #91 G.Gus), clock 10:48.	ı
		Miami (OH) 0, Kent St. 3.	
Miam	i (OH) dri <sup>,</sup>	<i>8 plays, 59 yards, 03:08</i> #60 A.Glass kickoff 64 yards to the MIAMI01 #8 K.Davis return 22 yards to the MIAMI23 (#20 J.Baka). ve starts at 10:43	
1-10	MIAMI23	No Huddle-Shotgun #0 R.Amos rush middle for 2 yards gain to the MIAMI25 (#5 C.West; #33 D.Nicholson). No Huddle-Shotgun #5 B.Gabbert pass complete short left to #8 K.Davis for 11 yards to the MIAMI36 (#28 A.Branch), out of bounds, 1ST DOWN.	P1
		No Huddle-Shotgun #5 B.Gabbert pass incomplete deep left to #1 J.Wilkins Jr. broken up by #27 B.Sheppert QB hurried by #5 C.West.	
2-10 3-10	MIAMI36 MIAMI36	No Huddle-Shotgun #5 B.Gabbert pass incomplete deep left to #13 M.Marshall. No Huddle-Shotgun #5 B.Gabbert pass incomplete short left to #14 R.Virgil. (09:19) Timeout by KSU.	
		#35 A.Bevelhimer punt 64 yards to the KENT00, Touchback. 5 plays, 13 yards, 01:34	
		s <b>tarts at 09:09</b> No Huddle-Shotgun #21 G.Garcia rush middle for 4 yards gain to the KENT24 (#10 T.Wise; #11 C.Suttle).	
2-6	KENT20 KENT24	No Huddle-Shotgun #21 G.Garcia rush middle for 4 yards gain to the KEN124 (#10 1.Wise, #11 C.Suttle). No Huddle-Shotgun #18 M.Alaimo pass incomplete short right to #87 H.Junker broken up by #0 A.Ertl.	
3-6	KENT24	No Huddle-Shotgun #18 M.Alaimo rush middle for 0 yards to the KENT24 (#11 C.Suttle). No Huddle-Shotgun #60 A.Glass rush right for 2 yards loss to the KENT22 (#33 J.Kuwatch), out of bounds.	
Miam	i (OH) driv	4 plays, 2 yards, 01:17 ve starts at 07:52	
	• •	No Huddle-Shotgun #5 B.Gabbert pass incomplete short right to #11 J.Tracy.	
2-10	KENT22	No Huddle-Shotgun #5 B.Gabbert pass incomplete deep right to #11 J.Tracy broken up by #28 A.Branch QB hurried by #45 K.Saunders.	
		No Huddle-Shotgun #5 B.Gabbert pass incomplete short right to #8 K.Davis broken up by #27 B.Sheppert. #98 G.Nicholson field goal attempt from 40 yards GOOD (H: #35 A.Bevelhimer, LS: #97 B.Beattle), clock 07:35. Miami (OH) 3, Kent St. 3.	
		4 plays, 0 yards, 00:17	
Kont	St drive	#98 G.Nicholson kickoff 65 yards to the KENT00 #2 X.Williams return 18 yards to the KENT18 (#4 C.Rogers). starts at 07:29	
	KENT18	No Huddle-Shotgun #18 M.Alaimo pass complete short right to #82 J.Gardner for 12 yards to the KENT30, out of bounds	P3
1-10	KENT30	at KENT30, 1ST DOWN. No Huddle-Shotgun #18 M.Alaimo pass complete short right to #0 L.Floriea for 5 yards to the KENT35 (#6 J.Warren), out of bounds.	
	KENT35	No Huddle-Shotgun #18 M.Alaimo pass incomplete deep right to #0 L.Floriea.	
	KENT35		D4
	KENT39 KENT40		R4 P5
1-10 2-9	MIAMI42 MIAMI41	No Huddle-Shotgun #21 G.Garcia rush middle for 1 yard gain to the MIAMI41 (#21 M.Dowell). No Huddle-Shotgun #18 M.Alaimo pass incomplete deep left to #22 C.McCray PENALTY KENT Holding (#66 E.Lamptey) 10 yards from MIAMI41 to KENT49. NO PLAY.	
2-19	KENT49	No Huddle-Shotgun #21 G.Garcia rush middle for 3 yards gain to the MIAMI48 (#10 T.Wise; #15 M.Salopek).	
3-16		No Huddle-Shotgun #18 M.Alaimo sacked for loss of 14 yards to the KENT38 (#11 C.Suttle).	
		9 plays, 20 yards, 05:02	
	• •	ve starts at 02:27	
		No Huddle-Shotgun #9 K.Tracy rush middle for 1 yard gain to the MIAMI44 (#28 A.Branch). No Huddle-Shotgun #5 B.Gabbert pass complete short right to #9 K.Tracy for 12 yards to the KENT44 (#3 D.Miller), out of bounds, 1ST DOWN.	P2
1-10	KENT44		P3
1-10	KENT32	No Huddle-Shotgun #5 B.Gabbert pass complete short left to #15 C.McDonald for 32 yards to the KENT00 TOUCHDOWN,	P4
		POWERED BY genius sports	



clock 00:20, 1ST DOWN. KENT03

#98 G.Nicholson kick attempt good (H: #35 A.Bevelhimer, LS: #97 B.Beattle). Miami (OH) 10, Kent St. 3.

4 plays, 57 yards, 02:07 #98 G.Nicholson kickoff 55 yards to the KENT10 #2 X.Williams return 19 yards to the KENT29 (#14 R.Virgil). Kent St. drive starts at 00:15

1-10 KENT29 No Huddle-Shotgun #21 G.Garcia rush right for 2 yards gain to the KENT31 (#0 A.Ertl).

		Time		1st D	owns		Conve	ersions			
Summary	Score	Poss	R	Р	Х	Т	3rd	4td	Rushing	Passing	Penalties
Miami (OH)	10	05:07	0	4	0	4	0-3	0-0	3-4	4-12-0-67	0-0
Kent St.	3	09:53	1	4	0	5	0-4	1-2	13-7	6-8-0-86	1-10



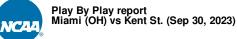


10-3

								MIAMI				KEN	I	
Score								10				3		
FIRST DOWNS								4				5		
RUSHES-YARDS (NI	ET)							3-4				13-7	7	
PASSING YDS (NET	)							67				86		
Passes Cmp-Att-Int								4-12-0				6-8-0	)	
TOTAL OFFENSE P	LAYS-YA	RDS						15-71				21-9	3	
Fumble Returns-Yard	S							0-0				0-0		
Punt Returns-Yards								1-15				1-7		
Kickoff Returns-Yard	5							1-22				2-37	7	
Interception Returns-	Yards							0-0				0-0		
Punts (Number-Avg)								2-57.0				1-34.	0	
Fumbles-Lost								0-0				0-0		
Penalties-Yards								0-0				1-10	)	
Possession Time								05:07				09:5	3	
Third-Down Conversion	ons							0 of 3				0 of	4	
Fourth-Down Convers	ions							0 of 0				1 of	2	
Red-Zone Scores-Cha	ances							0-0				1-1		
	Ν	IIAMI	(OH)						KENT	ST.				
Rushing	No.	Gain	Loss	Net	TD	Lg Avç	Rushing	No.	Gain	Loss	Net	TD	Lg	Ανς
lusing											4 -	0	4	2.5
	2	2	0	2	0	1 1.0	Gavin Garcia	6	15	0	15	0	-	2.0
Kenny Tracy	2 1	2 2	0 0	2 2	0	1 1.0 2 2.0	Gavin Garcia Xavier Williams	6 2	15 2	0 1	15 1	0	2	
Kenny Tracy Rashad Amos			-		-			-	-	-	-	-		0.5
Kenny Tracy			-		-		Xavier Williams	2	2	1	1	0	2	0.5 -2.0
Kenny Tracy		2	0		-		Xavier Williams Andrew Glass	2 1	2 0 7	1 2 14	1 -2	0	2 0 7	0.5 -2.0
Kenny Tracy Rashad Amos Passing	1	2	0	2	0	2 2.0	Xavier Williams Andrew Glass Michael Alaimo	2 1 4	2 0 7 I Y	1 2 14 7 <b>ds 1</b>	1 -2 -7	0 0 0	2 0 7	0.5 -2.0 -1.8
Kenny Tracy Rashad Amos Passing Brett Gabbert	1 <b>C-A-</b>	2	0 Yds	2 <b>TD</b> 1	0 Long 32	2 2.0 Sack	Xavier Williams Andrew Glass Michael Alaimo <b>Passing</b>	2 1 4 <b>C-A-</b>	2 0 7 I Y	1 2 14 7 <b>ds 1</b>	1 -2 -7 TD 0	0 0 0 <b>Lon</b>	2 0 7	0.5 -2.0 -1.8 <b>Sack</b>
Kenny Tracy Rashad Amos Passing Brett Gabbert Receiving	1 <b>C-A-</b> 4-12-	2 I 0	0 Yds 67	2 <b>TD</b> 1	0 Long 32 C TD	2 2.0 Sack	Xavier Williams Andrew Glass Michael Alaimo <b>Passing</b> Michael Alaimo	2 1 4 <b>C-A-</b> 6-8-0	2 0 7 I Y	1 2 14 7 <b>ds 1</b> 86	1 -2 -7 TD 0	0 0 <b>Lon</b> 32	2 0 7 9	0.5 -2.0 -1.8 <b>Sack</b> 2
Kenny Tracy Rashad Amos Passing Brett Gabbert Receiving Cade McDonald	1 <b>C-A-</b> 4-12- <b>TAR</b>	2 I No.	0 Yds 67 Yards	2 TD 1 YA	0 Long 32 C TD	2 2.0 Sack 0 Long	Xavier Williams Andrew Glass Michael Alaimo Passing Michael Alaimo Receiving	2 1 4 <b>C-A-</b> 6-8-0 <b>TAR</b>	2 0 7 I Y No.	1 2 14 7 <b>ds 1</b> 86 <b>Yards</b>	1 -2 -7 TD 0 Y/ 2	0 0 <b>Lon</b> 32	2 0 7 g	0.5 -2.0 -1.8 Sack 2 Long
Kenny Tracy Rashad Amos Passing Brett Gabbert Receiving Cade McDonald Miles Marshall	1 <b>C-A-</b> 4-12- <b>TAR</b> 1	2 I 0 <b>No.</b> 1	0 Yds 67 Yards 32	2 TD 1 YAQ 33	0 32 C TD 1 0	2 2.0 Sack 0 Long 32	Xavier Williams Andrew Glass Michael Alaimo Passing Michael Alaimo Receiving Chrishon McCray	2 1 4 <b>C-A-</b> 6-8-0 <b>TAR</b> 3	2 0 7 1 Y 0 8 No. 3	1 2 14 7 <b>ds 1</b> 86 <b>Yards</b> 61	1 -2 -7 7 0 9 7 7 0 9 7 7 7 9 9 9 9 9 9 9 9 9	0 0 <b>Lon</b> 32 <b>AC</b> 3	2 0 7 g TD	0.5 -2.0 -1.8 <b>Sack</b> 2 <b>Long</b> 32
Kenny Tracy Rashad Amos Passing Brett Gabbert Receiving Cade McDonald Miles Marshall Kenny Tracy	1 <b>C-A-</b> 4-12- <b>TAR</b> 1 2	2 0 <b>No.</b> 1 1	0 Yds 67 Yards 32 12	2 1 YA0 33 0	0 32 C TD 1 0	2 2.0 Sack 0 Long 32 12	Xavier Williams Andrew Glass Michael Alaimo <b>Passing</b> Michael Alaimo <b>Receiving</b> Chrishon McCray Jameel Gardner	2 1 4 <b>C-A-</b> 6-8-( <b>TAR</b> 3 2	2 0 7 1 Y 0 8 No. 3 2	1 2 14 7ds 7 86 Yards 61 20	1 -2 -7 7 0 9 7 7 7 7 7 7 7 7 7 7 7 7 7 7 7 7	0 0 <b>Lon</b> 32 <b>AC</b> 3	2 0 7 <b>g</b> <b>TD</b> 0	0.5 -2.0 -1.8 <b>Sack</b> 2 Long 32 12
Kenny Tracy Rashad Amos Passing Brett Gabbert Receiving Cade McDonald Miles Marshall Kenny Tracy Kevin Davis	1 <b>C-A-</b> 4-12- <b>TAR</b> 1 2 1	2 0 <b>No.</b> 1 1 1	0 Yds 67 Yards 32 12 12	2 1 <b>YA</b> ( 33 0 17	0 Long 32 C TD 1 0 0 0 0	2 2.0 Sack 0 Long 32 12 12 12 12	Xavier Williams Andrew Glass Michael Alaimo <b>Passing</b> Michael Alaimo <b>Receiving</b> Chrishon McCray Jameel Gardner Luke Floriea	2 1 4 <b>C-A-</b> 6-8-( <b>TAR</b> 3 2 2 2	2 0 7 1 Y 0 8 <b>No.</b> 3 2 1	1 2 14 7ds 7 86 <b>Yards</b> 61 20 5	1 -2 -7 7 0 9 7 7 7 7 7 7 7 7 7 7 7 7 7 7 7 7	0 0 <b>Lon</b> 32 <b>AC</b> 3 6 7	2 0 7 9 <b>TD</b> 0 0 0	0.5 -2.0 -1.8 <b>Sack</b> 2 <b>Long</b> 32 12 5
Kenny Tracy Rashad Amos Passing Brett Gabbert Receiving Cade McDonald Miles Marshall Kenny Tracy Kevin Davis Punting	1 <b>C-A-</b> 4-12- <b>TAR</b> 1 2 1 2 1 2	2 0 <b>No.</b> 1 1 1 1 1 1	0 Yds 67 Yards 32 12 12 12 11	2 1 2 33 0 17 11	0 Long 32 C TD 1 0 0 0 0	2 2.0 Sack 0 Long 32 12 12 12 11 20 TB	Xavier Williams Andrew Glass Michael Alaimo Passing Michael Alaimo Receiving Chrishon McCray Jameel Gardner Luke Floriea Hayden Junker	2 1 4 <b>C-A-</b> 6-8-0 <b>TAR</b> 3 2 2 2 1	2 0 7 1 Y 0 8 <b>No.</b> 3 2 1 0	1 2 14 7ds 1 86 <b>Yards</b> 61 20 5 0	1 -2 -7 0 <b>Y</b> 2 6 7 0 7	0 0 <b>Lon</b> 32 <b>AC</b> 3 6 7 0	2 0 7 9 7 0 0 0 0 0	0.5 -2.0 -1.8 <b>Sack</b> 2 <b>Long</b> 32 12 5 0
Kenny Tracy Rashad Amos Passing Brett Gabbert Receiving Cade McDonald Miles Marshall Kenny Tracy Kevin Davis Punting Alec Bevelhimer	1 <b>C-A-</b> 4-12- <b>TAR</b> 1 2 1 2 No.	2 0 <b>No.</b> 1 1 1 1 1 7 <b>Yds</b>	0 Yds 67 Yards 32 12 12 12 11 <b>Avg</b>	2 1 YA( 33 0 17 11 Long 64	0 32 C TD 1 0 0 0 0 g In	2 2.0 Sack 0 Long 32 12 12 12 11 20 TB	Xavier Williams Andrew Glass Michael Alaimo Passing Michael Alaimo Receiving Chrishon McCray Jameel Gardner Luke Floriea Hayden Junker Punting	2 1 4 <b>C-A</b> - 6-8-0 <b>TAR</b> 3 2 2 2 1 <b>No.</b>	2 0 7 1 Y 0 8 <b>No.</b> 3 2 1 0 Yds	1 2 14 7ds 1 86 Yards 61 20 5 0 5 0 <b>Avg</b>	1 -2 -7 0 Y/ 2 6 7 0 0 2 6 7 0 0 2 6 7 0 0 2 6 7 0 0 2 6 7 7 7 7 7 7 7 7 7 7 7 7 7 7 7 7 7 7	0 0 <b>Lon</b> 32 <b>AC</b> 3 6 7 0	2 0 7 9 7 0 0 0 0 0 0 0 1 0 2 0	0.5 -2.0 -1.8 <b>Sack</b> 2 <b>Long</b> 32 12 5 0 0 <b>TB</b>
Kenny Tracy Rashad Amos	1 <b>C-A-</b> 4-12- <b>TAR</b> 1 2 1 2 <b>No.</b> 2	2 0 <b>No.</b> 1 1 1 1 1 7 <b>Yds</b>	0 Yds 67 Yards 32 12 12 12 11 11 <b>Avg</b> 57.0	2 1 YA( 33 0 17 11 Long 64	0 32 C TD 1 0 0 0 0 0 0 0 0 0 0 0 0 0 0 0 0 0 0	2 2.0 Sack 0 Long 32 12 12 11 20 TB 0 1	Xavier Williams Andrew Glass Michael Alaimo <b>Passing</b> Michael Alaimo <b>Receiving</b> Chrishon McCray Jameel Gardner Luke Floriea Hayden Junker <b>Punting</b> Charlie Durkin	2 1 4 <b>C-A-</b> 6-8-( <b>TAR</b> 3 2 2 2 2 1 <b>No.</b> 1	2 0 7 1 Y 0 8 <b>No.</b> 3 2 1 0 Yds	1 2 14 7 36 7 36 7 34.0	1 -2 -7 0 Y/ 2 6 7 0 0 2 6 7 0 0 2 6 7 0 0 2 6 7 0 0 2 6 7 7 7 7 7 7 7 7 7 7 7 7 7 7 7 7 7 7	0 0 <b>Lon</b> 32 <b>AC</b> 3 5 7 0 <b>ng</b>	2 0 7 9 7 0 0 0 0 0 0 0 1 0 2 0	0.5 -2.0 -1.8 <b>Sack</b> 2 <b>Long</b> 32 12 5 0 0 <b>TB</b>
Kenny Tracy Rashad Amos Passing Brett Gabbert Receiving Cade McDonald Miles Marshall Kenny Tracy Kevin Davis Punting Alec Bevelhimer Punt Returns	1 <b>C-A-</b> 4-12- <b>TAR</b> 1 2 1 2 <b>No.</b> 2 <b>No.</b>	2 0 <b>No.</b> 1 1 1 1 1 7 <b>Yds</b>	0 Yds 67 32 12 12 11 4vg 57.0 Yards	2 TD 1 YA( 33 0 17 11 11 Long 64 T	0 Long 32 C TD 1 0 0 0 0 g In ( D )	2 2.0 Sack 0 Long 12 12 11 20 TB 0 1 Long	Xavier Williams Andrew Glass Michael Alaimo <b>Passing</b> Michael Alaimo <b>Receiving</b> Chrishon McCray Jameel Gardner Luke Floriea Hayden Junker <b>Punting</b> Charlie Durkin	2 1 4 <b>C-A</b> - 6-8-( <b>TAR</b> 3 2 2 2 1 <b>No.</b> 1 <b>No.</b>	2 0 7 1 Y 0 8 <b>No.</b> 3 2 1 0 Yds	1 2 14 7 36 <b>Yards</b> 61 20 5 0 5 0 <b>Avg</b> 34.0 <b>Yards</b>	1 -2 -7 7 0 Y/ 2 6 7 (0 2 6 7 (0 2 7 (0) 2 7 (0) 2 7 (0) 7 7 7 7 7 7 7 7 7 7 7 7 7 7 7 7 7 7 7	0 0 <b>Lon</b> 32 <b>AC</b> 3 6 7 7 0 <b>ng</b> 4 <b>TD</b>	2 0 7 9 0 0 0 0 0 0 0 0 0 0 0 0 0 0 0 0 0	0.5 -2.0 -1.8 <b>Sack</b> 2 <b>Long</b> 32 12 5 0 <b>TB</b> 0 .ong
Kenny Tracy Rashad Amos Passing Brett Gabbert Receiving Cade McDonald Miles Marshall Kenny Tracy Kevin Davis Punting Alec Bevelhimer Punt Returns Cade McDonald Kick Returns	1 C-A- 4-12- TAR 1 2 1 2 No. 2 No. 2 No. 2 No. 1	2 0 <b>No.</b> 1 1 1 1 1 7 <b>Yds</b>	0 Yds 67 32 12 12 11 <b>Avg</b> 57.0 <b>Yards</b> 15 <b>Yards</b>	2 1 YA0 33 0 17 11 Long 64 T (( T	0 32 C TD 1 0 0 0 0 0 0 0 0 0 0 0 0 0	2 2.0 Sack 0 Long 32 12 12 12 11 20 TB 0 1 Long 15 Long	Xavier Williams Andrew Glass Michael Alaimo Passing Michael Alaimo Receiving Chrishon McCray Jameel Gardner Luke Floriea Hayden Junker Punting Charlie Durkin Punt Returns Luke Floriea Kick Returns	2 1 4 <b>C-A</b> - 6-8-0 <b>TAR</b> 3 2 2 2 1 <b>No.</b> 1 <b>No.</b> 1 <b>No.</b>	2 0 7 1 Y 0 8 <b>No.</b> 3 2 1 0 Yds	1 2 14 7 ds 1 86 Yards 61 20 5 0 5 0 <b>Avg</b> 34.0 <b>Yards</b> 7 <b>Yards</b>	1 -2 -7 7 0 Y/ 2 6 7 (0 2 6 7 (0 2 7 (0) 2 7 (0) 2 7 (0) 7 7 7 7 7 7 7 7 7 7 7 7 7 7 7 7 7 7 7	0 0 <b>Lon</b> 32 3 3 5 7 0 <b>ng</b> 4 <b>TD</b> 0	2 0 7 9 0 0 0 0 0 0 0 0 0 0 0 0 0 0 0 0 0	0.5 -2.0 -1.8 Sack 2 Long 32 12 5 0 TB 0 TB 0 ong 7
Kenny Tracy Rashad Amos Passing Brett Gabbert Receiving Cade McDonald Miles Marshall Kenny Tracy Kevin Davis Punting Alec Bevelhimer Punt Returns Cade McDonald Kick Returns Kevin Davis	1 C-A- 4-12- TAR 1 2 1 2 No. 2 No. 2 No. 1 No. 1 No.	2 0 No. 1 1 1 1 Yds 114	0 Yds 67 32 12 12 12 11 <b>Avg</b> 57.0 <b>Yards</b> 15 <b>Yards</b> 22	2 1 YA( 33 0 17 11 Long 64 T ( ( T	0 Long 32 C TD 1 0 0 0 0 0 0 0 0 0 0 0 0 0	2 2.0 Sack 0 Long 32 12 12 11 20 TB 0 15 Long 22	Xavier Williams Andrew Glass Michael Alaimo Passing Michael Alaimo Receiving Chrishon McCray Jameel Gardner Luke Floriea Hayden Junker Punting Charlie Durkin Punt Returns Luke Floriea Kick Returns Xavier Williams	2 1 4 <b>C-A</b> - 6-8-0 <b>TAR</b> 3 2 2 2 1 <b>No.</b> 1 <b>No.</b> 1 <b>No.</b> 1 <b>No.</b> 2	2 0 7 1 Yo 3 2 1 0 Yds 34	1 2 14 7 86 <b>Yards</b> 61 20 5 0 5 0 <b>Xards</b> 7 <b>Yards</b> 7 <b>Yards</b> 37	1 -2 -7 7 0 9 9 9 9 9 9 9 9 9 9 9 9 9 9 9 9 9	0 0 0 32 AC 3 3 5 7 7 0 9 <b>ng</b> 4 <b>TD</b> 0 7 0	2 0 7 9 0 0 0 0 0 1n20 0 L	0.5 -2.0 -1.8 <b>Sack</b> 2 12 5 0 <b>TB</b> 0 <b>TB</b> 0 <b>.ong</b> 7 .ong 19
Kenny Tracy Rashad Amos Passing Brett Gabbert Receiving Cade McDonald Miles Marshall Kenny Tracy Kevin Davis Punting Alec Bevelhimer Punt Returns Cade McDonald Kick Returns Kevin Davis Tackles	1 C-A- 4-12- TAR 1 2 1 2 No. 2 No. 2 No. 1 No. 1 UA-J	2 0 No. 1 1 1 1 Yds 114	0 Yds 67 32 12 12 12 11 <b>Avg</b> 57.0 <b>Yards</b> 15 <b>Yards</b> 22 <b>Total</b>	2 TD 1 YA( 33 0 17 11 Long 64 T (( S	0 32 C TD 1 0 0 0 0 0 0 0 0 0 0 0 0 0	2 2.0 Sack 0 Long 12 12 11 20 TB 0 1 Long 15 Long 22 TFL	Xavier Williams Andrew Glass Michael Alaimo <b>Passing</b> Michael Alaimo <b>Receiving</b> Chrishon McCray Jameel Gardner Luke Floriea Hayden Junker <b>Punting</b> Charlie Durkin <b>Punt Returns</b> Luke Floriea <b>Kick Returns</b> Xavier Williams	2 1 4 <b>C-A-</b> 6-8-( <b>TAR</b> 3 2 2 2 1 <b>No.</b> 1 <b>No.</b> 1 <b>No.</b> 2 <b>UA-</b>	2 0 7 1 Yo 3 2 1 0 Yds 34	1 2 14 7 86 <b>Yards</b> 61 20 5 0 5 0 <b>Xards</b> 34.0 <b>Yards</b> 7 <b>Yards</b> 37 <b>Total</b>	1 -2 -7 7 0 9 9 9 9 9 9 9 9 9 9 9 9 9 9 9 9 9	0 0 0 32 AC 3 3 5 7 7 0 9 9 9 9 9 9 9 9 9 9 9 9 9 9 9 9 9	2 0 7 9 0 0 0 0 0 1n20 0 L	0.5 -2.0 -1.8 <b>Sack</b> 2 <b>Long</b> 32 12 5 0 <b>TB</b> 0 <b>.0ng</b> 7 .0ng 19 TFL
Kenny Tracy Rashad Amos Passing Brett Gabbert Receiving Cade McDonald Miles Marshall Kenny Tracy Kevin Davis Punting Alec Bevelhimer Punt Returns Cade McDonald Kick Returns Kevin Davis Tackles Corey Suttle	1 C-A- 4-12- TAR 1 2 No. 2 No. 1 No. 1 UA-J 3-1	2 0 No. 1 1 1 1 1 Yds 114	0 Yds 67 32 12 12 12 12 12 57.0 Yards 57.0 Yards 22 Yards 22 Total 4	2 TD 1 YA( 33 0 17 11 Long 64 T ( C S	0 32 C TD 1 0 0 0 0 0 0 0 0 0 0 0 0 0	2 2.0 Sack 0 Long 12 12 12 12 11 20 TB 15 Long 22 TFL 1.0	Xavier Williams Andrew Glass Michael Alaimo Passing Michael Alaimo Receiving Chrishon McCray Jameel Gardner Luke Floriea Hayden Junker Punting Charlie Durkin Punt Returns Luke Floriea Kick Returns Xavier Williams Tackles Alex Branch	2 1 4 <b>C-A</b> - 6-8-( <b>TAR</b> 3 2 2 2 1 <b>No.</b> 1 <b>No.</b> 1 <b>No.</b> 2 <b>UA</b> - 2-(	2 0 7 1 Yo 3 2 1 0 Yds 34	1 2 14 7 86 <b>Yards</b> 61 20 5 0 5 0 <b>Xards</b> 7 <b>Yards</b> 7 <b>Yards</b> 37	1 -2 -7 7 0 9 9 9 9 9 9 9 9 9 9 9 9 9 9 9 9 9	0 0 0 32 AC 3 3 5 7 7 0 9 9 9 9 9 9 9 9 9 9 9 9 9 9 9 9 9	2 0 7 9 0 0 0 0 0 1n20 0 L	0.5 -2.0 -1.8 <b>Sack</b> 2 12 5 0 TB 0
Kenny Tracy Rashad Amos Passing Brett Gabbert Receiving Cade McDonald Miles Marshall Kenny Tracy Kevin Davis Punting Alec Bevelhimer Punt Returns Cade McDonald Kick Returns Kevin Davis Tackles Corey Suttle Ty Wise	1 C-A- 4-12- TAR 1 2 No. 2 No. 2 No. 1 No. 1 UA-J 3-1 1-2	2 0 No. 1 1 1 1 1 Yds 114	0 Yds 67 32 12 12 12 12 12 57.0 Yards 57.0 Yards 22 Yards 22 Total 4 3	2 TD 1 YAG 333 0 17 111 Long 64 T ( C S	0 Long 32 C TD 1 0 0 0 0 0 0 0 0 0 0 0 0 0	2 2.0 Sack 0 Long 12 12 11 20 TB 0 1 Long 15 Long 22 TFL 1.0 0.0	Xavier Williams Andrew Glass Michael Alaimo <b>Passing</b> Michael Alaimo <b>Receiving</b> Chrishon McCray Jameel Gardner Luke Floriea Hayden Junker <b>Punting</b> Charlie Durkin <b>Punt Returns</b> Luke Floriea <b>Kick Returns</b> Xavier Williams <b>Tackles</b> Alex Branch CJ Harris	2 1 4 <b>C-A</b> - 6-8-( <b>TAR</b> 3 2 2 2 1 <b>No.</b> 1 <b>No.</b> 1 <b>No.</b> 2 <b>UA</b> - 2-( 1-0)	2 0 7 1 1 2 1 0 7 3 2 1 0 7 4 3 4 3 4	1 2 14 36 <b>Yards</b> 61 20 5 0 <b>Yards</b> 34.0 <b>Yards</b> 37 <b>Yards</b> 37 <b>Total</b> 2 1	1 -2 -7 7 0 9 9 9 9 9 9 9 9 9 9 9 9 9 9 9 9 9	0 0 0 <b>Lon</b> 32 <b>AC</b> 3 3 5 7 7 0 <b>ng</b> 4 <b>TD</b> 0 <b>TD</b> 0 <b>Sacks</b> 0.0 0.0	2 0 7 9 0 0 0 0 0 1n20 0 L	0.5 -2.0 -1.8 <b>Sack</b> 2 <b>Long</b> 32 12 5 0 <b>TB</b> 0 <b>0</b> 7 <b>0</b> 7 <b>0</b> 7 <b>0</b> 7 <b>0</b> 7 <b>0</b> 9 <b>TFL</b> 0.0 0
Kenny Tracy Rashad Amos Passing Brett Gabbert Receiving Cade McDonald Miles Marshall Kenny Tracy Kevin Davis Punting Alec Bevelhimer Punt Returns Cade McDonald Kick Returns Kevin Davis Tackles Corey Suttle	1 C-A- 4-12- TAR 1 2 No. 2 No. 1 No. 1 UA-J 3-1	2 0 No. 1 1 1 1 1 Yds 114	0 Yds 67 32 12 12 12 12 12 57.0 Yards 57.0 Yards 22 Yards 22 Total 4	2 1 33 0 17 11 Long 64 T ( C T ( S	0 32 C TD 1 0 0 0 0 0 0 0 0 0 0 0 0 0	2 2.0 Sack 0 Long 12 12 12 12 11 20 TB 15 Long 22 TFL 1.0	Xavier Williams Andrew Glass Michael Alaimo Passing Michael Alaimo Receiving Chrishon McCray Jameel Gardner Luke Floriea Hayden Junker Punting Charlie Durkin Punt Returns Luke Floriea Kick Returns Xavier Williams Tackles Alex Branch	2 1 4 <b>C-A</b> - 6-8-( <b>TAR</b> 3 2 2 2 1 <b>No.</b> 1 <b>No.</b> 1 <b>No.</b> 2 <b>UA</b> - 2-(	2 0 7 1 Yo 3 2 1 0 Yds 34	1 2 14 7 36 <b>Yards</b> 61 20 5 0 5 0 <b>Xards</b> 7 <b>Yards</b> 7 <b>Yards</b> 37 <b>Total</b> 2	1 -2 -7 7 0 9 9 9 9 9 9 9 9 9 9 9 9 9 9 9 9 9	0 0 0 32 AC 3 3 5 7 7 0 9 9 9 9 9 9 9 9 9 9 9 9 9 9 9 9 9	2 0 7 9 0 0 0 0 0 1n20 0 L	0.5 -2.0 -1.8 <b>Sack</b> 2 12 5 0 TB 0

1st 00:20 MIAMI - #15 C.McDonald 32 yd pass from #5 B.Gabbert (#98 G.Nicholson kick), 4-57, 02:07





											~		0000
							2nd Qu	ortor					
2-7 3-7	KENT47 KENT50 KENT50	No Huddle-Sh No Huddle-Sh No Huddle-Sh	otgun #21 otgun #18 otgun #18 punt 37 yar	G.Garcia M.Alaimo M.Alaimo rds to the	a rush r o pass o sacke e MIAM	eft for 16 niddle for incomple d for loss I21 fair c	yards gards r 3 yards te short s of 8 ya atch by a	ain to the K gain to the right to #10 rds to the k #8 K.Davis	e KENT50 (# 0 I.Batton br KENT42 (#90 at MIAMI21	oken up by #10	T.Wise.	A.Trick)	R6
Mia	mi (OH) dri	ve starts at 13	•17			5 play	/s, 13 ya	rds, 01:58					
	D MIAMI11	No Huddle-Sh	otgun #0 R							2 J.Jackson). or 9 yards to the	MIAMI22 (#3 D	0.Miller),	P5
1-1( 2-6			otgun #5 B	.Gabbert	t pass (	complete				or 4 yards to the or 49 yards to the		A.Branch).	P6
1-1( 2-1) 3-14	5 KENT18	No Huddle-Sh No Huddle-Sh No Huddle-Sh No Huddle-Sh	otgun #0 R otgun #5 B otgun #0 R otgun #5 B	Amos ru Gabbert Amos ru Gabbert	ush mio t sacke ush mio t sacke	Idle for 1 d for loss Idle for 1 d for loss 40 yards	s of 5 yar yard ga s of 5 yar GOOD	ds to the k in to the KE ds to the k (H: #35 A.E	(ENT18 (#5 ENT17 (#24 (ENT22 (#56 Bevelhimer, l	N.Giacolone).		ST DOWN.	R7
							. , ,	Kent St. 3					
						9 play	vs, 67 ya	rds, 05:17					
		#98 G.Nichols starts at 08:00 No Huddle-Sh							a KENT27 (±	t10 T Wise)			
2-8 3-1	KENT27	No Huddle-Sh No Huddle-Sh	otgun #18 otgun #21 otgun #18	M.Alaimo G.Garcia	o pass a rush r	complete niddle for	e short le r 4 yards	ft to #22 C gain to the	.McCray for e KENT38 (#	7 yards to the K 10 T.Wise), 1S 9 yards to the K	T DOWN.	-	R7
1-1( 2-7 3-7	) KENT50 MIAMI39 MIAMI36 MIAMI36	No Huddle-Sh No Huddle-Sh No Huddle-Sh	otgun #21 otgun #22 otgun #21 otgun #18 otgun #21	C.McCra G.Garcia M.Alaimo G.Garcia	a rush a rush r o pass a rush l	right for niddle for incomple eft for 5 y	11 yards r 3 yards te short /ards los	gain to the gain to the right to #1 s to the MI	e MIAMI39 ( e MIAMI36 ( 1 T.Harris br AMI41 (#8 E	oken up by #2 \ 3.Ugwu).	1ST DOWN.	T DOWN.	R8 R9
7 14		#01 O.Durkin	punt 20 yai		, 1011/ 1101			rds, 05:23					
Mia	mi (OH) dri	ve starts at 02	:37			o piaj	, o , ya						
		No Huddle-Sh		.Gabbert	t sacke	d for loss	s of 4 yaı	rds to the N	/IAMI14 (#3	7 C.Harris).			
		(01:50) Timeo No Huddle-Sh (01:42) Timeo	otgun #3 K out by KSU.	.Mozee r					,	ohns).			
3-1: 4-1:	5 MIAMI13 5 MIAMI13	No Huddle-Sh #35 A.Bevelhi bounds.	otgun #5 B mer punt 5	B.Gabbert 3 yards t	t pass i o the K	ncomplet ENT34 #	te short 0 L.Flori	right to #11 iea return 6	J.Tracy. 5 yards to th	e KENT40 (#19	A.Caldwell), out	of	
						3 play	ys, -5 ya	rds, 01:08					
		starts at 01:29 No Huddle-Sh play is under r	otgun #18 eview. The	M.Alaimo ruling or	o pass n the fi	incomple eld is con	te deep firmed.	left to #0 L	.Floriea QB	hurried by #90 (	C.Woullard. The	previous	
	) KENT40 ) KENT40	No Huddle-Sh	otgun #18 otgun #21	M.Alaimo G.Garcia	o pass	incomple	te deep			broken up by #2 #15 M.Salopek).	2 Y.McKee.		
4-5		₩61 C.Durkin	punt 27 yar		e MIAM			#15 C.McD r <i>ds, 00:33</i>	onald at MI	AMI28.			
		ve starts at 00 No Huddle-Sh (00:07) Timeo	otgun #9 K		ush mic	Idle for 6	yards ga	ain to the N	/IAMI34 (#9	2 J.Duran).			
2-4	MIAMI34				ush mic			gain to the ards, 00:56		28 A.Branch), 1	ST DOWN.		R8
			Time		1	owns		Conve	roione				
Sur	nmary	Score	Time Poss	R	P	owns X	т	3rd	ersions 4td	Rushing	Passing	Penaltie	25
Mia	mi (OH) t St.	<u>3</u>	07:21 07:39	2 4	2 0	0	4	0-2 1-4	0-0 0-0	9-19 10-34	3-4-0-62 2-6-0-16	1-10 0-0	
		· ·			-	-	•	-					





SECOND QUARTER									MIAMI				KEN	Т	
Score									3				0		
FIRST DOWNS									4				4		
RUSHES-YARDS (N	ET)								9-19				10-3	4	
PASSING YDS (NET	)								62				16		
Passes Cmp-Att-Int									3-4-0				2-6-	0	
TOTAL OFFENSE P	LAYS-YAR	DS							13-81				16-5	0	
Fumble Returns-Yard	s								0-0				0-0		
Punt Returns-Yards									0-0				1-6		
Kickoff Returns-Yard	6								0-0				0-0		
Interception Returns-	Yards								0-0				0-0		
Punts (Number-Avg)									1-53.0				3-29.	0	
Fumbles-Lost									0-0				0-0		
Penalties-Yards									1-10				0-0		
Possession Time									07:21				07:3	9	
Third-Down Conversion	ons								0 of 2				1 of	4	
Fourth-Down Convers									0 of 0				0 of	0	
Red-Zone Scores-Cha	ances								1-1				0-0		
	Μ	IAMI	(OH)							KEN	r st.				
Rushing	No.	Gain	Loss	Net	TD	Lg	Avg	Rushing	No.	Gain	Loss	Net	TD	Lg	Avg
Kenny Tracy	2	19	0	19	0	13	9.5	Gavin Garcia	7	34	5	29	0	16	4.1
Rashad Amos	3	15	0	15	0	12	5.0	Chrishon McCra	y 1	11	0	11	0	11	11.0
Keyon Mozee	1	0	1	-1	0	0	-1.0	Xavier Williams	1	2	0	2	0	2	2.0
Brett Gabbert	3	0	14	-14	0	0	-4.7	Michael Alaimo	1	0	8	-8	0	0	-8.0
Passing	C-A-I	١	′ds 1	D	Long		Sack	Passing	C-A-	4 Y	/ds 1	D	Lon	g	Sack
Brett Gabbert	3-4-0		62	0	49		3	Michael Alaimo	2-6-0	)	16	0	9		1
Receiving	TAR	No.	Yards	YA	С Т	D	Long	Receiving	TAR	No.	Yards	Y	AC	TD	Long
Joe Wilkins Jr.	1	1	49	1	5	0	49	Chrishon McCra	у 2	2	16	-	1	0	9
Miles Marshall	1	1	9	2	2	0	9	Isaiah Batton	1	0	0	(	)	0	0
Cade McDonald	1	1	4	6	6	0	4	Trell Harris	1	0	0	(	)	0	0
Javon Tracy	1	0	0	C	)	0	0	Luke Floriea	1	0	0	(	)	0	0
Punting	No.	Yds	Avg	Lor	ng l	n20	тв	Punting	No.	Yds	Avg	Loi	ng	In20	тв
Alec Bevelhimer	1	53	53.0	53	}	0	0	Charlie Durkin	3	87	29.0	37	7	1	0
Punt Returns	No.		Yards	-	TD	L	.ong	Punt Returns	No.		Yards		TD	L	ong
							_	Luke Floriea	1		6		0		6
Kick Returns	No.		Yards	-	TD	L	.ong	Kick Returns	No.		Yards		TD	L	ong
Tackles	UA-A		Total		Sacks		TFL	Tackles	UA	A	Total	:	Sacks	;	TFL
Ty Wise	2-1		3		0.0		0.0	Alex Branch	2-(	)	2		0.0		0.0
Brian Ugwu	2-0		2		0.0		1.0	Bryce Sheppert			2		0.0		0.0
Matt Salopek	1-1		2		0.0		0.0	CJ Harris	1-1		2		1.0		1.0
Michael Dowell	2-0		2		0.0		0.0	CJ West	1-(		1		1.0		1.0



## **3rd Quarter**

		#98 G.Nicholson kickoff 65 yards to the KENT00, Touchback.	
Kent	St. drive s	starts at 15:00	
1-10	KENT25	No Huddle-Shotgun #18 M.Alaimo pass complete short middle to #22 C.McCray for 75 yards to the MIAMI00	
		TOUCHDOWN nullified by penalty, clock 14:49 PENALTY KENT Ineligible Downfield on Pass (#77 C.Golden) 5 yards from KENT25 to KENT20. NO PLAY.	
1 15		No Huddle-Shotgun #21 G.Garcia rush right for 3 yards gain to the KENT23 (#23 O.McWood; #10 T.Wise).	
		No Huddle-Shotgun #18 M.Alaimo pass incomplete short left to #22 C.McCray.	
		No Huddle-Shotgun #18 M.Alamo pass incomplete short left to #22 C.McGray. No Huddle-Shotgun #21 G.Garcia rush middle for 0 yards to the KENT23 (#8 B.Ugwu).	
	KENT23		
4-12	KEINI 23	#61 C.Durkin punt 34 yards to the MIAMI43 fair catch by #15 C.McDonald at MIAMI43.	
Miene		3 plays, -2 yards, 01:32	
	· · ·	ve starts at 13:28	
		No Huddle-Shotgun #0 R.Amos rush middle for 2 yards gain to the MIAMI45 (#6 S.Daley).	
2-8	MIAMI45	No Huddle-Shotgun #5 B.Gabbert pass complete short right to #15 C.McDonald for 12 yards to the KENT43 (#37	P9
		C.Harris), 1ST DOWN.	
		No Huddle-Shotgun #5 B.Gabbert pass incomplete deep left to #15 C.McDonald.	
2-10	KENT43	No Huddle-Shotgun #5 B.Gabbert pass complete short right to #1 J.Wilkins Jr. for 13 yards to the KENT30 (#3 D.Miller),	P10
		1ST DOWN.	
1-10	KENT30	No Huddle-Shotgun #0 R.Amos rush middle for 24 yards gain to the KENT06 (#27 B.Sheppert), 1ST DOWN.	R11
1-G	KENT06	No Huddle-Shotgun #3 K.Mozee rush middle for 1 yard gain to the KENT05 (#10 T.Baylor; #14 O.Billotte).	
2-G	KENT05	No Huddle-Shotgun #5 B.Gabbert sacked for loss of 8 yards to the KENT13 (#14 O.Billotte).	
3-G	KENT13	No Huddle-Shotgun #5 B.Gabbert rush middle for 6 yards gain to the KENT07 (#3 D.Miller; #33 D.Nicholson).	
4-G	KENT07	#98 G.Nicholson field goal attempt from 24 yards GÓOD (H: #35 A.Bevelhimer, LS: #97 B.Beattle), clock 08:41.	
		Miami (OH) 16, Kent St. 3.	

9 plays, 50 yards, 04:47

#98 G.Nicholson kickoff 65 yards to the KENT00, Touchback.

#### اير ام v

Kent	t St. drive	starts at 08:41	
1-10	KENT25	No Huddle-Shotgun #18 M.Alaimo pass complete short left to #22 C.McCray for 3 yards to the KENT28 (#6 J.Warren).	
2-7	KENT28	No Huddle-Shotgun #2 X.Williams rush middle for 6 yards gain to the KENT34 (#8 B.Ugwu; #15 M.Salopek).	
3-1	KENT34	PENALTY MIAMI Delay Of Game (#0 A.Ertl) 5 yards from KENT34 to KENT39, 1ST DOWN. NO PLAY.	X10
1-10	KENT39	No Huddle-Shotgun #18 M.Alaimo pass incomplete deep left to #22 C.McCray.	
2-10	KENT39	No Huddle-Shotgun #18 M.Alaimo pass complete short left to #22 C.McCray for 10 yards to the KENT49 (#13 R.Strader), 1ST DOWN.	P11
1 10	KENT49	No Huddle-Shotgun #18 M.Alaimo pass complete short left to #85 J.Holmes for 1 yard loss to the KENT48 (#15	
1-10	NLINI 49	M.Salopek).	
2-11	KENT48		
	KENT50		P12
00	I LEI II OO	out of bounds. IST DOWN.	
1-10	MIAMI41	No Huddle-Shotgun #18 M.Alaimo sacked for loss of 12 yards to the KENT47 (#23 O.McWood).	
		No Huddle-Shotgun #18 M.Alaimo pass incomplete short right to #82 J.Gardner QB hurried by #8 B.Ugwu.	
3-22	KENT47	No Huddle-Shotgun #18 M.Alaimo pass complete short left to #0 L.Floriea for 5 yards to the MIAMI48 (#21 M.Dowell).	
4-17	MIAMI48	#61 C.Durkin punt 32 yards to the MIAMI16 fair catch by #15 C.McDonald at MIAMI16.	
		10 plays, 27 yards, 05:00	
Miar	ni (OH) dri	ve starts at 03:41	
1-10	MIAMI16	No Huddle-Shotgun #5 B.Gabbert pass complete short right to #9 K.Tracy for 4 yards loss to the MIAMI12 (#17 M.Carroll)	X12
		PENALTY KENT Face Mask (#17 M.Carroll) 15 yards from MIAMI16 to MIAMI31, 1ST DOWN. NO PLAY.	
1-10	MIAMI31	No Huddle-Shotgun #5 B.Gabbert pass complete deep left to #1 J.Wilkins Jr. for 48 yards to the KENT21 (#29 J.Williams),	P13
		1ST DOWN.	
-	KENT21		
2-8	KENT19		P14
		J.Williams; #20 J.Baka), 1ST DOWN.	
	KENT05		
2-G	KENT05	No Huddle-Shotgun #0 R.Amos rush middle for 4 yards gain to the KENT01 (#44 R.Nicholl).	
3-G	KENT01	No Huddle-Shotgun #0 R.Amos rush right for 1 yard gain to the KENT00 TOUCHDOWN, clock 00:26.	
	KENT03		
		Miami (OH) 23, Kent St. 3.	
		6 plays, 84 yards, 03:15	

6 plays, 84 yards, 03:15 #98 G.Nicholson kickoff 65 yards to the KENT00, Touchback. tarts at 00:26

#### Kent St. drive starts at 00:26

 1-10 KENT25 No Huddle-Shotgun #18 M.Alaimo pass complete short left to #22 C.McCray for 4 yards to the KENT29 (#13 R.Strader).
 2-6 KENT29 No Huddle-Shotgun #18 M.Alaimo pass complete short left to #22 C.McCray for 7 yards to the KENT36 (#13 R.Strader), out of bounds, 1ST DOWN. P13

		Time		1st D	owns		Conve	rsions			
Summary	Score	Poss	R	Р	Х	Т	3rd	4td	Rushing	Passing	Penalties
Miami (OH)	10	08:02	1	4	1	6	1-2	0-0	8-32	4-6-0-87	1-5
Kent St.	0	06:58	0	3	1	4	1-3	0-0	51	7-10-0-37	2-20





THIRD QUARTER									МІАМІ				KEN	т	
Score									10				0	-	
FIRST DOWNS									6				4		
RUSHES-YARDS (NE	ET)								8-32				51		
PASSING YDS (NET)	,								87				37		
Passes Cmp-Att-Int									4-6-0				7-10-	0	
TOTAL OFFENSE PL	AYS-YAF	RDS							14-119				15-3	-	
Fumble Returns-Yards									0-0				0-0		
Punt Returns-Yards	-								0-0				0-0		
Kickoff Returns-Yards	;								0-0				0-0		
Interception Returns-Y	/ards								0-0				0-0		
Punts (Number-Avg)									0-0.0				2-33.	0	
Fumbles-Lost									0-0				0-0		
Penalties-Yards									1-5				2-20	)	
Possession Time									08:02				06:5	8	
Third-Down Conversio	ons								1 of 2				1 of	3	
Fourth-Down Conversi	ions								0 of 0				0 of		
Red-Zone Scores-Cha	ances								2-2				0-0		
	N	IIAMI	(OH)							KEN.	T ST.				
Rushing		Gain	Loss	Net	TD	Lg	Avg	Rushing	No.	Gain	Loss	Net	TD	Lg	Av
Rashad Amos	4	31	0	31	1	24	7.8	Xavier Williams	1	6	0	6	0	6	6.
Kenny Tracy	1	2	0	2	0	2	2.0	Gavin Garcia	3	5	0	5	0	3	1.
Keyon Mozee	1	1	0	1	0	1	1.0	Michael Alaimo	1	0	12	-12	0	0	-12
Brett Gabbert	2	6	8	-2	0	6	-1.0								
Passing	C-A-I	Y	ds 1	ГD	Long	I	Sack	Passing	C-A-	·I	Yds	TD	Lon	g	Sac
Brett Gabbert	4-6-0	8	37	0	48		1	Michael Alaimo	7-10-	-0	37	0	10		1
Receiving	TAR	No.	Yards	Y A	AC -	TD	Long	Receiving	TAR	No.	Yards	s Y	AC	TD	Lon
Joe Wilkins Jr.	3	2	61	8	3	0	48	Chrishon McCray	6	4	24		3	0	10
Cade McDonald	3	2	26	1	6	0	14	Jameel Gardner	2	1	9		0	0	9
								Luke Floriea	1	1	5		4	0	5
								Justin Holmes	1	1	-1		2	0	0
Punting	No.	Yds	Avg	Lor	ng	In20	ТВ	Punting	No.	Yds	Avg	Lo	ng	In20	т
-					-			Charlie Durkin	2	66	33.0	3	4	1	(
Punt Returns	No.		Yards		TD	L	ong	Punt Returns	No.		Yards		TD	L	ong
Kick Returns	No.		Yards		TD	L	ong	Kick Returns	No.		Yards		TD	L	ong
Tackles	UA-A	4	Total	;	Sacks		TFL	Tackles	UA-	A	Total		Sacks		TFL
Raion Strader	4-0		4		0.0		0.0	D.J. Miller	1-1		2		0.0		0.0
Brian Ugwu	2-1		3		0.0		0.0	Jalani Williams	1-1		2		0.0		0.0
Matt Salopek	1-1		2		0.0		1.0	Oliver Billotte	1-1		2		1.0		1.0
Oscar McWood	1-1		2		1.0		1.0	Bryce Sheppert	1-0	)	1		0.0		0.0
Qtr Time Scoring	Play														v-
3rd 08:41 MIAMI - #	-	nolson	24 vd FG	i, 9-50.	04:47										3-
3rd 00:26 MIAMI - #			•			kick),	6-84, 03:	3:15							10
		,	, -			,,									





## 4th Quarter

1-10	KENT36	No Huddle-Shotgun #18 M.Alaimo pass incomplete deep left to #22 C.McCray.	
		No Huddle-Shotgun #21 G.Garcia rush middle for 0 yards to the KENT36 (#15 M.Salopek).	
		No Huddle-Shotgun #18 M.Alaimo rush left for 1 yard gain to the KENT37 (#90 C.Woullard), out of bounds.	
4-9	KENT37	#61 C.Durkin punt 46 yards to the MIAMI17 #15 M.Salopek return 5 yards to the MIAMI22 (#27 B.Sheppert).	
		5 plays, 12 yards, 01:43	
		ve starts at 13:43	
		No Huddle-Shotgun #3 K.Mozee rush middle for 5 yards gain to the MIAMI27 (#52 J.Jackson).	
2-5		No Huddle-Shotgun #3 K.Mozee rush middle for 0 yards to the MIAMI27 (#24 N.Giacolone; #37 C.Harris).	
		No Huddle-Shotgun #5 B.Gabbert pass incomplete short right to #13 M.Marshall QB hurried by #6 S.Daley. #35 A.Bevelhimer punt 51 yards to the KENT22 fair catch by #0 L.Floriea at KENT22.	
4-0	IVITAIVI127	<i>3 plays</i> , 5 yards, 01:30	
Kent	St. drive	starts at 12:13	
		No Huddle-Shotgun #18 M.Alaimo sacked for loss of 1 yard to the KENT21 (#10 T.Wise).	
		No Huddle-Shotgun #18 M.Alaimo pass complete short right to #82 J.Gardner for 10 yards to the KENT31 (#13	
		R.Strader), out of bounds.	
3-1	KENT31	No Huddle-Shotgun #18 M.Alaimo pass complete short right to #82 J.Gardner for 17 yards to the KENT48 (#15	P14
		M.Salopek), 1ST DOWN.	
		No Huddle-Shotgun #18 M.Alaimo rush right for 1 yard gain to the KENT49 (#8 B.Ugwu).	
		No Huddle-Shotgun #18 M.Alaimo sacked for loss of 6 yards to the KENT43 (#0 A.Ertl, #90 C.Woullard).	
		No Huddle-Shotgun #18 M.Alaimo sacked for loss of 1 yard to the KENT42 (#10 T.Wise).	
4-16	KEN142	#61 C.Durkin punt 40 yards to the MIAMI18 fair catch by #15 C.McDonald at MIAMI18 PENALTY KENT Kick Catch	
		Interference (#28 A.Branch) 15 yards from MIAMI18 to MIAMI33. 6 plays. 20 yards, 02:56	
Miam	ni (OH) driv	ve starts at 09:17	
		No Huddle-Shotgun #9 K.Tracy rush middle for 2 yards gain to the MIAMI35 (#33 D.Nicholson).	
2-8	MIAMI35	PENALTY KENT Offside (#6 S.Daley) 5 yards from MIAMI35 to MIAMI40. NO PLAY.	
2-3	MIAMI40	No Huddle-Shotgun #9 K.Tracy rush middle for 2 yards gain to the MIAMI42 (#5 C.West).	
3-1	MIAMI42	No Huddle-Shotgun #0 R.Amos rush middle for 3 yards gain to the MIAMI45 (#56 M.Williams), 1ST DOWN.	R15
1-10		No Huddle-Shotgun #0 R.Amos rush right for 1 yard gain to the MIAMI46 (#10 T.Baylor; #45 K.Saunders).	
		No Huddle-Shotgun #0 R.Amos rush middle for 2 yards gain to the MIAMI48 (#33 D.Nicholson).	
		No Huddle-Shotgun #0 R.Amos rush middle for 0 yards to the MIAMI48 (#28 A.Branch).	
4-7	MIAMI48	#35 A.Bevelhimer punt 41 yards to the KENT11 PENALTY MIAMI Illegal Formation (#16 E.Blakey) 5 yards from KENT11	
		to KENT16.	
Kant		6 plays, 10 yards, 04:57	
		starts at 04:20 No Huddla Shataun #18 M Alaima pasa complete short left to #22 C McCroy for 4 yords to the KENIT20 (#22 L Baterson)	
2-6		No Huddle-Shotgun #18 M.Alaimo pass complete short left to #22 C.McCray for 4 yards to the KENT20 (#22 J.Peterson). No Huddle-Shotgun #18 M.Alaimo rush left for 2 yards gain to the KENT22 (#15 M.Salopek).	
		No Huddle-Shotgun #18 M.Alaimo pass incomplete short left to #22 C.McCray.	
		No Huddle Chotsun #10 M.Adimo pass incomplete short right a #22 O.Nicolay.	

- 4-4 KENT22 No Huddle-Shotgun #18 M Alaimo pass incomplete short right to #0 L.Floriea broken up by #10 T.Wise.
  - 4 plays, 6 yards, 01:01

#### Miami (OH) drive starts at 03:19

- 1-10 KENT22 No Huddle-Shotgun #0 R.Amos rush middle for 0 yards to the KENT22 (#33 D.Nicholson).
- 2-10 KENT22 No Huddle-Shotgun #9 K.Tracy rush middle for 9 yards gain to the KENT13 (#33 D.Nicholson).
- No Huddle-Shotgun #9 K.Tracy rush middle for 1 yard gain to the KENT12 (#52 J.Jackson; #20 J.Baka), 1ST DOWN. Kneel down by Miami (OH) at KENT13 for loss of 1 yard. 3-1 KENT13 R16
- 1-10 KENT12
- 2-11 KENT13 Kneel down by Miami (OH) at KENT14 for loss of 1 yard.
- 3-12 KENT14 Kneel down by Miami (OH) at KENT16 for loss of 2 yards.

6 plays, 6 yards, 03:19

		Time		1st D	owns		Conve	ersions			
Summary	Score	Poss	R	Р	Х	Т	3rd	4td	Rushing	Passing	Penalties
Miami (OH)	0	09:46	2	0	0	2	2-5	0-0	14-21	0-1-0-0	1-5
Kent St.	0	05:14	0	1	0	1	1-4	0-1	74	3-6-0-31	2-20





FOURTH QUARTER									MIAMI				KEN	Т	
Score									0				0		
FIRST DOWNS									2				1		
RUSHES-YARDS (N	ET)								14-21				74		
PASSING YDS (NET	)								0				31		
Passes Cmp-Att-Int									0-1-0				3-6-0	)	
TOTAL OFFENSE P	LAYS-YAF	RDS							15-21				13-27	7	
Fumble Returns-Yard	s								0-0				0-0		
Punt Returns-Yards									1-5				0-0		
Kickoff Returns-Yards	5								0-0				0-0		
Interception Returns-	Yards								0-0				0-0		
Punts (Number-Avg)									2-46.0				2-43.	0	
Fumbles-Lost									0-0				0-0		
Penalties-Yards									1-5				2-20	)	
Possession Time									09:46				05:14	4	
Third-Down Conversion	ons								2 of 5				1 of 4	4	
Fourth-Down Convers	ions								0 of 0				0 of 1	1	
Red-Zone Scores-Cha	ances								0-1				0-0		
	Μ	ΙΙΑΜΙ	(OH)							KENT	ST.				
Rushing		Gain	Loss	Net	TD	Lg	Avg	Rushing	No.	Gain	Loss	Net	TD	Lg	Avç
Kenny Tracy	4	14	0	14	0	9	3.5	Gavin Garcia	1	0	0	0	0	0	0.0
Rashad Amos	5	6	0	6	0	3	1.2	Michael Alaimo	6	4	8	-4	0	2	-0.7
Keyon Mozee	2	5	0	5	0	5	2.5								
TEAM	3	0	4	-4	0	0	-1.3								
Passing	C-A-I	١	′ds	TD	Lon	g	Sack	Passing	C-A-I	Y	'ds T	D	Long	9	Sack
Brett Gabbert	0-1-0		0	0	0		0	Michael Alaimo	3-6-0	:	31	0	17		3
Receiving	TAR	No.	Yard	s Y	AC	TD	Long	Receiving	TAR	No.	Yards	YA	AC	TD	Long
Miles Marshall	1	0	0		0	0	0	Jameel Gardner	2	2	27	1	9	0	17
								Chrishon McCray	3	1	4	C	)	0	4
								Luke Floriea	1	0	0	C	)	0	0
Punting	No.	Yds	Avg	Lo	ng	In20	ТВ	Punting	No.	Yds	Avg	Lor	ng	In20	ТВ
Alec Bevelhimer	2	92	46.0	5	1	1	0	Charlie Durkin	2	86	43.0	46	6	1	0
Punt Returns	No.		Yards		TD	L	.ong	Punt Returns	No.		Yards		TD	L	ong
Matt Salopek	1		5		0		5								
Kick Returns	No.		Yards		TD	L	.ong	Kick Returns	No.		Yards	•	TD	L	ong
Tackles	UA-A	1	Total		Sacks	5	TFL	Tackles	UA-/	4	Total	;	Sacks		TFL
Matt Salopek	3-0		3		0.0		0.0	Devin Nicholson	4-0		4		0.0		0.0
Caiden Woullard	1-1		2		0.5		0.5	John Jackson	1-1		2		0.0		0.0
Ty Wise	2-0		2		2.0		2.0	Alex Branch	1-0		1		0.0		0.0
Austin Ertl	0-1		1		0.5		0.5	Bryce Sheppert	1-0		1		0.0		0.0
Qtr Time Scoring	Play														V-H

