SCORE BY QUARTERS

| Team | 1st | 2nd | 3rd | 4th | Total |
|----------------|-----|-----|-----|-----|-------|
| Southern Miss. | 0 | 0 | 3 | 0 | 3 |
| South Alabama | 14 | 17 | 17 | 7 | 55 |

SCORING SUMMARY

| Qtr | Time | Scoring Play | V-H |
|-----|-------|---|------|
| 1st | 11:07 | USA - #3 L.Webb 5 yd rush (#36 D.Guajardo kick), 10-75, 03:53 | 0-7 |
| 1st | 04:17 | USA - #3 L.Webb 3 yd rush (#36 D.Guajardo kick), 11-85, 04:36 | 0-14 |
| 2nd | 10:30 | USA - #3 L.Webb 5 yd rush (#36 D.Guajardo kick), 14-80, 06:48 | 0-21 |
| 2nd | 07:03 | USA - #14 K.Bullock 17 yd rush (#36 D.Guajardo kick), 6-51, 02:13 | 0-28 |
| 2nd | 00:45 | USA - #36 D.Guajardo 23 yd FG, 8-65, 03:44 | 0-31 |
| 3rd | 10:05 | USA - #36 D.Guajardo 39 yd FG, 10-47, 02:58 | 0-34 |
| 3rd | 05:40 | USM - #98 A.Stein 32 yd FG, 10-61, 04:22 | 3-34 |
| 3rd | 04:41 | USA - #3 L.Webb 16 yd rush (#36 D.Guajardo kick), 3-60, 00:53 | 3-41 |
| 3rd | 01:20 | USA - #33 D.Smith 29 yd rush (#36 D.Guajardo kick), 3-62, 01:05 | 3-48 |
| 4th | 13:47 | USA - #7 G.Lopez 20 yd rush (#36 D.Guajardo kick), 3-31, 00:58 | 3-55 |

TIME DETAILS

Kickoff time: 06:35 PM End of Game: 09:52 PM Total elapsed: 03:17

OFFICIALS

Referee: Trennis Livingson Umpire: Trenton Crawford Linesman: Elijah Ajayi Line judge: Travis Muhammad Back judge: Eric Apolenis Field judge: Terrence McClain Side judge: Fred Wiedower Center judge: Greg LeFils Jr. Replay Official: Terry Walters

WEATHER

Weather: Sunny 68 F Wind: South East 5 mph



FULL GAME

SOUTHERN MISS.

| RUSHING | No. | Gain | Loss | Net | TD | Lg | Avg |
|------------------|-----|------|------|-----|----|----|------|
| Kenyon Clay | 10 | 60 | 0 | 60 | 0 | 15 | 6.0 |
| Frank Gore | 12 | 40 | 3 | 37 | 0 | 6 | 3.1 |
| Rodrigues Clark | 5 | 14 | 1 | 13 | 0 | 7 | 2.6 |
| Chandler Pittman | 1 | 0 | 0 | 0 | 0 | 0 | 0.0 |
| Holman Edwards | 6 | 18 | 20 | -2 | 0 | 18 | -0.3 |
| Billy Wiles | 2 | 1 | 6 | -5 | 0 | 1 | -2.5 |
| Totals: | 36 | 133 | 30 | 103 | 0 | 18 | 2.9 |

| PASSING | | | C-A | ŀ | Y | ds | TD | L | ong | j S | Sack |
|------------------|-----|--------|------|--------|---|------|-----|-----|-----|-------|------|
| Holman Edwards | | | 5-15 | 5-15-1 | | 11 | 0 | | 20 | | 2 |
| Billy Wiles | | | 2-5- | 5-0 | | 5 | 0 | | 3 | | 1 |
| | Tot | als: | 7-20 | 1 | 4 | 16 | 0 | | 20 | | 3 |
| RECEIVING | | | TAR | No. | | Yard | s \ | /AC | T | DΙ | ong |
| Frank Gore | | | 3 | 2 | | 22 | | 24 | (|) | 20 |
| Tiaquelin Mims | | | 2 | 2 | | 4 | | 4 | (|) | 3 |
| Tyquan Henderson | | | 1 | 1 | | 9 | | 7 | (|) | 9 |
| Latreal Jones | | | 4 | 1 | | 7 | | 3 | (|) | 7 |
| Cole Cavallo | | | 1 | 1 | | 4 | | 1 | (|) | 4 |
| Jakarius Caston | | | 7 | 0 | | 0 | | 0 | (|) | 0 |
| Davis Dalton | | | 2 | 0 | | 0 | | 0 | (|) | 0 |
| | Tot | als: | 20 | 7 | | 46 | | 39 | (| ו | 20 |
| PUNTING | | | No. | Yds | ; | Avg | L | ong | lı | ո20 | ТВ |
| Bryce Lofton | | | 7 | 291 | | 41.6 | | 45 | | 1 | 0 |
| | Tot | als: | 7 | 291 | | 41.6 | i | 45 | | 1 | 0 |
| RETURNS | | Punt | | | K | icko | ff | | In | terce | pt |
| | No | No Yds | | No |) | Yds | Lg | N | lo | Yds | Lg |
| Rodrigues Clark | 0 | 0 | 0 | 5 | Ī | 85 | 25 | (|) | 0 | 0 |
| MJ Daniels | 0 | 0 | 0 | 0 | | 0 | 0 | | 1 | 0 | 0 |
| Totals: | 0 | 0 | 0 | 5 | | 85 | 25 | | 1 | 0 | 0 |

| FIELD GOALS | Qtr | Time | Dist | Result |
|--------------|-----|-------|------|--------|
| Andrew Stein | 3rd | 05:40 | 32 | GOOD |

| KICKOFFS | No. | Yard | s | Avg | ТВ | ОВ |
|------------------|------|------|----|------|----|-------|
| Connor Gibbs | 2 | 121 | | 60.5 | 0 | 0 |
| ALL-PURPOSE | Rush | Rcv | KR | PR | IR | Total |
| Rodrigues Clark | 13 | 0 | 85 | 0 | 0 | 98 |
| Kenyon Clay | 60 | 0 | 0 | 0 | 0 | 60 |
| Frank Gore | 37 | 22 | 0 | 0 | 0 | 59 |
| Tyquan Henderson | 0 | 9 | 0 | 0 | 0 | 9 |

FUMBLES

Southern Miss. - Holman Edwards 2-0, Kenyon Clay 1-1

South Alabama - None

SOUTH ALABAMA

| RUSHING | | No. | Gai | n | Loss | Net | TE |) Lg | J Avg |
|------------------|---------|------|-------|-----|------|------|-----|------|-------|
| La'Damian Webb | | 20 | 10 | 4 | 2 | 102 | 4 | 16 | 5.1 |
| Kentrel Bullock | | 9 | 59 |) | 1 | 58 | 1 | 17 | 6.4 |
| Dorian Smith | | 2 | 34 | ŀ | 0 | 34 | 1 | 29 | 17.0 |
| Marco Lee Jr. | | 6 | 26 | 6 | 0 | 26 | 0 | 11 | 4.3 |
| Gio Lopez | | 1 | 20 |) | 0 | 20 | 1 | 20 | 20.0 |
| Jarvis Durr | | 3 | 20 |) | 0 | 20 | 0 | 13 | 6.7 |
| Carter Bradley | | 2 | 19 |) | 0 | 19 | 0 | 17 | 9.5 |
| Jonathon Carter | | 1 | 8 | | 0 | 8 | 0 | 8 | 8.0 |
| | Totals: | 44 | 29 | 0 | 3 | 287 | 7 | 29 | 6.5 |
| PASSING | | C | C-A-I | | Yds | TD | L | ong | Sack |
| Carter Bradley | | 21 | -27- | 0 | 319 | 0 | | 50 | 0 |
| Gio Lopez | | 2 | 2-4-1 | | 41 | 0 | | 29 | 0 |
| | Totals | : 23 | 3-31- | 1 | 360 | 0 | | 50 | 0 |
| RECEIVING | | TA | R I | No. | Yard | ls Y | AC | TD | Long |
| Caullin Lacy | | 11 | 1 | 9 | 103 | 3 | 93 | 0 | 34 |
| Jamaal Pritchett | | 6 | i | 5 | 122 | 2 | 97 | 0 | 50 |
| Lincoln Sefcik | | 4 | | 4 | 64 | | 44 | 0 | 24 |
| DJ Thomas-Jones | | 3 | } | 2 | 33 | | 16 | 0 | 33 |
| La'Damian Webb | | 2 | 2 | 2 | 26 | | 16 | 0 | 16 |
| Jacob Hopper | | 2 | 2 | 1 | 12 | | 5 | 0 | 12 |
| | Totals | : 28 | 8 | 23 | 360 |) 2 | 271 | 0 | 50 |

| PUNTING | | No. | Yds | Avg | Long | In20 | ТВ |
|---------|---------|-----|-----|-----|------|------|----|
| | Totals: | 0 | 0 | 0.0 | 0 | 0 | 0 |

| RETURNS | | Punt | | ŀ | Cickot | f | lr | nterce | pt |
|--------------------|----|------|------|----------|--------|------|-----|--------|------|
| | No | Yds | Lg | No | Yds | Lg | No | Yds | Lg |
| Caullin Lacy | 2 | 14 | 8 | 0 | 0 | 0 | 0 | 0 | 0 |
| Jamaal Pritchett | 1 | 5 | 5 | 0 | 0 | 0 | 0 | 0 | 0 |
| Kentrel Bullock | 0 | 0 | 0 | 1 | 31 | 31 | 0 | 0 | 0 |
| Maurice Strong Jr. | 0 | 0 | 0 | 0 | 0 | 0 | 1 | 0 | 0 |
| Totals: | 3 | 19 | 8 | 1 | 31 | 31 | 1 | 0 | 0 |
| FIELD GOALS | | - | Qtr | Ti | me | Dist | | Resu | ılt |
| Diego Guajardo | | | 2nd | 00 | :45 | 23 | | GOC | D |
| Diego Guajardo | | | 2nd | 00 | :00 | 41 | | MISS | ED |
| Diego Guajardo | | | 3rd | 10:05 39 | | | GOC | D | |
| KICKOFFS | | | No. | Ya | rds | Avg | 1 | В | ОВ |
| Jacob Meeks | | | 10 | 59 | 98 | 59.8 | 3 | 1 | 0 |
| ALL-PURPOSE | | • | Rush | Rc | v KF | R P | R I | R 1 | otal |
| La'Damian Webb | | | 102 | 26 | 0 | C |) | 0 | 128 |
| Jamaal Pritchett | | | 0 | 12 | 2 0 | 5 | 5 | 0 | 127 |
| Caullin Lacy | | | 0 | 10 | 3 0 | 1. | 4 | 0 | 117 |
| Kentrel Bullock | | | 58 | 0 | 31 | C |) | 0 | 89 |



| FULL GAME | USM | USA |
|--------------------------------|--------|---------|
| FIRST DOWNS | 12 | 34 |
| Rushing | 6 | 14 |
| Passing | 1 | 19 |
| Penalty | 5 | 1 |
| NET YARDS RUSHING | 103 | 287 |
| Rushing Attempts | 36 | 44 |
| Average Per Rush | 2.9 | 6.5 |
| Rushing Touchdowns | 0 | 7 |
| Yards Gained Rushing | 133 | 290 |
| Yards Lost Rushing | 30 | 3 |
| NET YARDS PASSING | 46 | 360 |
| Completions-Attempts-Int | 7-20-1 | 23-31-1 |
| Average Per Attempt | 2.3 | 11.6 |
| Average Per Completion | 6.6 | 15.7 |
| Passing Touchdowns | 0 | 0 |
| TOTAL OFFENSE YARDS | 149 | 647 |
| Total offense plays | 56 | 75 |
| Average Gain Per Play | 2.7 | 8.6 |
| Fumbles: Number-Lost | 4-1 | 0-0 |
| Penalties: Number-Yards | 4-25 | 9-87 |
| PUNTS-YARDS | 7-291 | 0-0 |
| Average Yards Per Punt | 41.6 | 0.0 |
| Net Yards Per Punt | 38.9 | 0 |
| Inside 20 | 1 | 0 |
| 50+ Yards | 0 | 0 |
| Touchbacks | 0 | 0 |
| Fair catch | 4 | 0 |
| KICKOFF-YARDS | 2-121 | 10-598 |
| Average Yards Per Kickoff | 60.5 | 59.8 |
| Net Yards Per Kickoff | 32.5 | 40 |
| Touchbacks | 0 | 1 |
| Fair Catch Yards | 25 | . 88 |
| Punt returns: Number-Yards-TD | 0-0-0 | 3-19-0 |
| Average Per Return | 0.0 | 6.3 |
| Kickoff returns: Number-Yds-TD | 5-85-0 | 1-31-0 |
| Average Per Return | 17.0 | 31.0 |
| Interceptions: Number-Yds-TD | 1-0-0 | 1-0-0 |
| Fumble Returns: Number-Yds-TD | 0-0-0 | 0-0-0 |
| Miscellaneous Yards | 0 | 0 |
| Possession Time | 28:45 | 31:15 |
| 1st Quarter | 04:13 | 10:47 |
| 2nd Quarter | 04:16 | 10:44 |
| 3rd Quarter | 09:58 | 05:02 |
| 4th Quarter | 10:18 | 04:42 |
| Third-Down Conversions | 1-13 | 7-11 |
| Fourth-Down Conversions | 1-2 | 0-0 |
| Red-Zone Scores-Chances | 1-1 | 7-7 |
| Touchdowns | 0-1 | 6-7 |
| Field goals | 1-1 | 1-7 |
| Sacks By: Number-Yards | 0-0 | 3-17 |
| PAT Kicks | 0-0 | 7-7 |
| PAT KICKS 2Pts Conversions | 0-0 | 0-0 |
| | | |
| Field Goals | 1-1 | 2-3 |
| Points off Turnover | 0 | 7 |



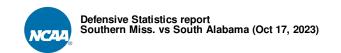
FULL GAME **SOUTHERN MISS.**

| # | Name | S | Solo | Ast | Total | Sacks-Yds | TFL-Yds | FF | FR-Yds | Int-Yds | BrUp | Blks | QBH |
|----|----------------------|------|------|-----|-------|-----------|---------|----|--------|---------|------|------|-----|
| 28 | Swayze Bozeman | | 8 | 4 | 12 | 0.0-0 | 1.0-1 | 0 | 0-0 | 0-0 | 1 | 0 | 0 |
| 6 | Dylan Lawrence | | 6 | 3 | 9 | 0.0-0 | 0.0-0 | 0 | 0-0 | 0-0 | 0 | 0 | 0 |
| 93 | Josh Ratcliff | | 1 | 6 | 7 | 0.0-0 | 0.0-0 | 0 | 0-0 | 0-0 | 0 | 0 | 0 |
| 29 | Hayes Puckett | | 3 | 3 | 6 | 0.0-0 | 1.0-1 | 0 | 0-0 | 0-0 | 0 | 0 | 0 |
| 51 | Demeco Roland | | 2 | 4 | 6 | 0.0-0 | 1.0-1 | 0 | 0-0 | 0-0 | 0 | 0 | 0 |
| 1 | Markel McLaurin | | 5 | 0 | 5 | 0.0-0 | 0.0-0 | 0 | 0-0 | 0-0 | 0 | 0 | 0 |
| 5 | Jay Jones | | 2 | 3 | 5 | 0.0-0 | 0.0-0 | 0 | 0-0 | 0-0 | 0 | 0 | 0 |
| 32 | Hayes Maples | | 2 | 3 | 5 | 0.0-0 | 0.0-0 | 0 | 0-0 | 0-0 | 0 | 0 | 1 |
| 14 | Zay Franks | | 4 | 0 | 4 | 0.0-0 | 0.0-0 | 0 | 0-0 | 0-0 | 0 | 0 | 0 |
| 18 | Josh Carr | | 1 | 2 | 3 | 0.0-0 | 0.0-0 | 0 | 0-0 | 0-0 | 0 | 0 | 0 |
| 0 | Brendan Toles | | 1 | 2 | 3 | 0.0-0 | 0.0-0 | 0 | 0-0 | 0-0 | 0 | 0 | 0 |
| 36 | Brodarius Lewis | | 1 | 1 | 2 | 0.0-0 | 0.0-0 | 0 | 0-0 | 0-0 | 0 | 0 | 0 |
| 11 | MJ Daniels | | 1 | 1 | 2 | 0.0-0 | 0.0-0 | 0 | 0-0 | 1-0 | 0 | 0 | 0 |
| 35 | T.Q. Newsome | | 0 | 2 | 2 | 0.0-0 | 0.0-0 | 0 | 0-0 | 0-0 | 0 | 0 | 0 |
| 95 | Quentin Bivens | | 0 | 2 | 2 | 0.0-0 | 0.0-0 | 0 | 0-0 | 0-0 | 1 | 0 | 0 |
| 2 | Micheal Caraway, Jr. | | 1 | 0 | 1 | 0.0-0 | 0.0-0 | 0 | 0-0 | 0-0 | 0 | 0 | 0 |
| 46 | Averie Habas | | 1 | 0 | 1 | 0.0-0 | 0.0-0 | 0 | 0-0 | 0-0 | 0 | 0 | 0 |
| 98 | Iliyas Fuavai | | 0 | 1 | 1 | 0.0-0 | 0.0-0 | 0 | 0-0 | 0-0 | 0 | 0 | 1 |
| 37 | Eric Thomas Jr. | | 0 | 1 | 1 | 0.0-0 | 0.0-0 | 0 | 0-0 | 0-0 | 0 | 0 | 0 |
| 3 | Jeremiah Robinson | | 0 | 1 | 1 | 0.0-0 | 0.0-0 | 0 | 0-0 | 0-0 | 0 | 0 | 0 |
| 20 | Cameron Knox | | 0 | 1 | 1 | 0.0-0 | 0.0-0 | 0 | 0-0 | 0-0 | 0 | 0 | 0 |
| | То | tals | 39 | 40 | 79 | 0.0-0 | 3.0-3 | 0 | 0-0 | 1-0 | 2 | 0 | 2 |

SOUTH ALABAMA

| # | Name | | Solo | Ast | Total | Sacks-Yds | TFL-Yds | FF | FR-Yds | Int-Yds | BrUp | Blks | QBH |
|----|---------------------|-------|------|-----|-------|-----------|---------|----|--------|---------|------|------|-----|
| 25 | Khalil Jacobs | | 4 | 3 | 7 | 0.0-0 | 3.0-5 | 1 | 0-0 | 0-0 | 0 | 0 | 0 |
| 4 | James Miller | | 1 | 5 | 6 | 0.0-0 | 1.0-2 | 0 | 0-0 | 0-0 | 0 | 0 | 0 |
| 10 | Quentin Wilfawn | | 3 | 2 | 5 | 0.0-0 | 1.0-1 | 0 | 0-0 | 0-0 | 0 | 0 | 0 |
| 22 | Trey Kiser | | 1 | 4 | 5 | 0.0-0 | 0.0-0 | 0 | 0-0 | 0-0 | 0 | 0 | 0 |
| 8 | Yam Banks | | 3 | 1 | 4 | 0.0-0 | 0.0-0 | 0 | 0-0 | 0-0 | 0 | 0 | 0 |
| 7 | Marquise Robinson | | 2 | 1 | 3 | 0.0-0 | 0.0-0 | 0 | 0-0 | 0-0 | 0 | 0 | 0 |
| 12 | Jamall Hickbottom | | 1 | 2 | 3 | 0.0-0 | 0.0-0 | 1 | 1-0 | 0-0 | 0 | 0 | 0 |
| 18 | RJ Moss Jr. | | 1 | 2 | 3 | 0.0-0 | 0.0-0 | 0 | 0-0 | 0-0 | 0 | 0 | 0 |
| 95 | Brock Higdon | | 0 | 3 | 3 | 0.5-3 | 0.5-3 | 0 | 0-0 | 0-0 | 0 | 0 | 1 |
| 90 | Carlos Johnson Jr. | | 0 | 3 | 3 | 0.5-3 | 0.5-3 | 0 | 0-0 | 0-0 | 0 | 0 | 0 |
| 20 | Lamondre Brooks | | 2 | 0 | 2 | 0.0-0 | 0.0-0 | 0 | 0-0 | 0-0 | 0 | 0 | 0 |
| 29 | Wesley Miller | | 1 | 1 | 2 | 0.0-0 | 0.0-0 | 0 | 0-0 | 0-0 | 0 | 0 | 0 |
| 11 | Jamie Sheriff | | 1 | 1 | 2 | 0.0-0 | 0.0-0 | 0 | 0-0 | 0-0 | 0 | 0 | 0 |
| 1 | Jalen Jordan | | 1 | 1 | 2 | 0.0-0 | 0.0-0 | 0 | 0-0 | 0-0 | 0 | 0 | 0 |
| 53 | Emauri Sibley | | 1 | 1 | 2 | 0.0-0 | 0.0-0 | 0 | 0-0 | 0-0 | 0 | 0 | 0 |
| 3 | Rickey Hyatt Jr. | | 0 | 2 | 2 | 0.0-0 | 0.0-0 | 0 | 0-0 | 0-0 | 0 | 0 | 0 |
| 15 | Chrystyile Caldwell | | 0 | 2 | 2 | 0.0-0 | 0.0-0 | 0 | 0-0 | 0-0 | 0 | 0 | 0 |
| 88 | Lincoln Sefcik | | 1 | 0 | 1 | 0.0-0 | 0.0-0 | 0 | 0-0 | 0-0 | 0 | 0 | 0 |
| 55 | Maurice Strong Jr. | | 1 | 0 | 1 | 1.0-3 | 1.0-3 | 0 | 0-0 | 1-0 | 0 | 0 | 0 |
| 39 | Dalton Hughes | | 1 | 0 | 1 | 0.0-0 | 0.0-0 | 0 | 0-0 | 0-0 | 0 | 0 | 0 |
| 21 | Jordan Norman | | 1 | 0 | 1 | 1.0-8 | 1.0-8 | 0 | 0-0 | 0-0 | 0 | 0 | 0 |
| 19 | Dallas Gamble | | 1 | 0 | 1 | 0.0-0 | 0.0-0 | 0 | 0-0 | 0-0 | 0 | 0 | 0 |
| 30 | Charles Coleman III | | 1 | 0 | 1 | 0.0-0 | 0.0-0 | 0 | 0-0 | 0-0 | 0 | 0 | 0 |
| 5 | Wy'Kevious Thomas | | 0 | 1 | 1 | 0.0-0 | 0.0-0 | 0 | 0-0 | 0-0 | 0 | 0 | 0 |
| 31 | Mike Harris | | 0 | 1 | 1 | 0.0-0 | 0.0-0 | 0 | 0-0 | 0-0 | 0 | 0 | 0 |
| 6 | Ricky Fletcher | | 0 | 0 | 0 | 0.0-0 | 0.0-0 | 0 | 0-0 | 0-0 | 4 | 0 | 0 |
| 2 | Jaden Voisin | | 0 | 0 | 0 | 0.0-0 | 0.0-0 | 0 | 0-0 | 0-0 | 1 | 0 | 0 |
| | T | otals | 28 | 36 | 64 | 3.0-17 | 8.0-25 | 2 | 1-0 | 1-0 | 5 | 0 | 1 |





POWERED BY **genius sports**

SOUTHERN MISS.

SOUTH ALABAMA

| Pos | ## | OFFENSE | Pos | ## | OFFENSE |
|----------------------------|---------------------------------------|--|--------------------------------|--------------------------------------|--|
| WR | 1 | Caston, Jakarius | WR | 12 | Pritchett, Jamaal |
| WR | 2 | Pittman, Chandler | QB | 2 | Bradley, Carter |
| WR | 21 | Mims, Tiaquelin | RB | 3 | Webb, La'Damian |
| RB | 3 | Gore, Frank | WR | 4 | Lacy, Caullin |
| OL | 51 | Mays, Briason | OL | 51 | Buys, Reed |
| WR | 6 | Jones, Latreal | OL | 55 | Lucas, Dontae |
| OL | 61 | Cavazos Jr., Gabe | OL | 67 | Smith, Reggie |
| OL | 65 | Scott, Gerquan | OL | 70 | Strickland, Adrein |
| OL | 72 | Ryals, Matt | OL | 79 | Davis, Jordan |
| OL | 77 | Bolding, John | TE | 8 | Thomas-Jones, DJ |
| QB | 8 | Wiles, Billy | TE | 88 | Sefcik, Lincoln |
| Pos | ## | DEFENSE | Pos | ## | DEFENSE |
| DB | | | | | Militaria Oriantia |
| | 1 | McLaurin, Markel | LB | 10 | Wilfawn, Quentin |
| S | 1 11 | McLaurin, Markel Daniels, MJ | LB DL | 10 11 | Sheriff, Jamie |
| S CB | | · | | | · |
| | 11 | Daniels, MJ | DL | 11 | Sheriff, Jamie |
| СВ | 11 14 | Daniels, MJ Franks, Zay | DL S | 11 2 | Sheriff, Jamie Voisin, Jaden |
| CB LB | 11 14 18 | Daniels, MJ Franks, Zay Carr, Josh | DL S LB | 11 2 22 | Sheriff, Jamie Voisin, Jaden Kiser, Trey |
| CB LB LB | 11 14 18 28 | Daniels, MJ Franks, Zay Carr, Josh Bozeman, Swayze | DL S LB LB | 11 2 22 25 | Sheriff, Jamie Voisin, Jaden Kiser, Trey Jacobs, Khalil |
| CB LB LB | 11 14 18 28 32 | Daniels, MJ Franks, Zay Carr, Josh Bozeman, Swayze Maples, Hayes | DL S LB LB DL | 11 2 22 25 30 | Sheriff, Jamie Voisin, Jaden Kiser, Trey Jacobs, Khalil Coleman III, Charles |
| CB LB LB LB | 11 14 18 28 32 36 | Daniels, MJ Franks, Zay Carr, Josh Bozeman, Swayze Maples, Hayes Lewis, Brodarius | DL S LB LB DL S | 11 2 22 25 30 31 | Sheriff, Jamie Voisin, Jaden Kiser, Trey Jacobs, Khalil Coleman III, Charles Harris, Mike |
| CB LB LB LB DL | 11 14 18 28 32 36 5 | Daniels, MJ Franks, Zay Carr, Josh Bozeman, Swayze Maples, Hayes Lewis, Brodarius Jones, Jay | DL S LB LB DL S | 11 2 22 25 30 31 5 | Sheriff, Jamie Voisin, Jaden Kiser, Trey Jacobs, Khalil Coleman III, Charles Harris, Mike Thomas, Wy'Kevious |

Southern Miss.

0-Toles, Brendan, 0-Clark, Rodrigues, 17-Henderson, Tyquan, 19-Gregory, Arian, 2-Caraway, Jr., Micheal, 20-Knox, Cameron, 24-Lange, Jake, 29-Puckett, Hayes, 3-Robinson, Jeremiah, 30-Lofton, Bryce, 33-Cavallo, Cole, 34-Reed, Exavious, 35-Newsome, T.Q., 37-Thomas Jr., Eric, 38-Reid, Justyn, 39-Milliron, Brennen, 41-Gibbs, Connor, 42-White, Avery, 46-Habas, Averie, 5-Clay, Kenyon, 50-Saxton, Wil, 55-Ramsey, Bryce, 57-Pollard, Klabron, 58-Lawson, Drew, 64-Barnes, Kyron, 70-Middleton, James, 80-Hales, Zavian, 81-Dalton, Davis, 82-Butler, J.J., 9-Edwards, Holman, 9-Cage, Kolbe, 91-Carter, Kyler, 93-Ratcliff, Josh, 95-Bivens, Quentin, 98-Stein, Andrew, 98-Fuavai, Iliyas

South Alabama

1-Trotter, Desmond, 1-Jordan, Jalen, 12-Hickbottom, Jamall, 13-Wallace, Jr., Christopher, 14-Bullock, Kentrel, 15-Sandgren, Shamar, 15-Caldwell, Chrystyile, 16-Burt, Jamarrien, 17-Neely, Reggie, 18-Woodyard, Keyshawn, 18-Moss Jr., RJ, 19-Gamble, Dallas, 20-Brooks, Lamondre, 21-Norman, Jordan, 21-Durr, Jarvis, 26-Dillard, Brian, 26-Carter, Jonathon, 27-Hopper, Jacob, 28-Drosos, Travis, 29-Miller, Wesley, 29-Lee Jr., Marco, 3-Hyatt Jr., Rickey, 32-Myrick, Blayne, 33-Smith, Dorian, 34-Buchanan, Jordan, 36-Guajardo, Diego, 37-Meeks, Jacob, 39-Hughes, Dalton, 4-Miller, James, 52-Ward, John, 53-Sibley, Emauri, 55-Strong Jr., Maurice, 6-Townsend, Jay'juan, 69-Jerido, Kenton, 7-Lopez, Gio, 71-Robinson, James, 74-Gavin, Reid, 77-Carney, Malachi, 81-Webb, Jeremiah, 86-Justice, Todd, 87-Martin, Jack, 90-Johnson Jr., Carlos, 95-Higdon, Brock, 96-Webb, Eli



SOUTHERN MISS.

| | | | Drive Star | rted | | Consumed | | | |
|------|-----|-------|------------|--------------|-------|----------|--------------|----------|-------|
| Team | Qtr | Spot | Time | Obtained | Spot | Time | How lost | PI - Yds | TOP |
| USM | 1st | USM28 | 11:01 | Kickoff | USM45 | 08:53 | Punt | 5 - 17 | 02:08 |
| USM | | USM33 | 04:10 | Kickoff | USM37 | 02:18 | Punt | 3 - 4 | 01:52 |
| USM | 2nd | USM25 | 10:30 | Kickoff | USM20 | 09:16 | Punt | 35 | 01:14 |
| USM | | USM27 | 06:56 | Kickoff | USM27 | 04:29 | Punt | 5 - 0 | 02:27 |
| USM | | USM25 | 00:45 | Kickoff | USM25 | 00:17 | Punt | 3 - 0 | 00:28 |
| USM | 3rd | USM25 | 15:00 | Kickoff | USM31 | 13:03 | Punt | 3 - 6 | 01:57 |
| USM | | USM24 | 10:02 | Kickoff | USA15 | 05:40 | *FIELD GOAL | 10 - 61 | 04:22 |
| USM | | USM25 | 04:35 | Kickoff | USA38 | 02:25 | Downs | 6 - 37 | 02:10 |
| USM | | USM25 | 01:20 | Kickoff | USM33 | 14:45 | Interception | 5 - 8 | 01:35 |
| USM | 4th | USM18 | 13:41 | Kickoff | USM13 | 11:30 | Punt | 35 | 02:11 |
| USM | | USM06 | 08:24 | Interception | USA26 | 00:38 | Fumble | 11 - 68 | 07:46 |

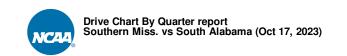
| Southern Miss. | Q1 | Q2 | Q3 | Q4 | H1 | H2 | Total |
|------------------------|-------|-------|-------|-------|-------|-------|-------|
| Time of possession | 04:13 | 04:16 | 09:58 | 10:18 | 08:29 | 20:16 | 28:45 |
| 3rd down conversions | 0-2 | 0-3 | 0-5 | 1-3 | 0-5 | 1-8 | 1-13 |
| Average field position | USM31 | USM26 | USM25 | USM12 | USM28 | USM21 | USM24 |
| 4th down conversions | 0-0 | 0-0 | 1-2 | 0-0 | 0-0 | 1-2 | 1-2 |

SOUTH ALABAMA

| | | | Drive Star | rted | | Drive E | Consumed | | |
|------|-----|-------|------------|--------------|-------|---------|--------------|----------|-------|
| Team | Qtr | Spot | Time | Obtained | Spot | Time | How lost | PI - Yds | TOP |
| USA | 1st | USA25 | 15:00 | Kickoff | USM00 | 11:07 | *TOUCHDOWN | 10 - 75 | 03:53 |
| USA | | USA15 | 08:53 | Punt | USM00 | 04:17 | *TOUCHDOWN | 11 - 85 | 04:36 |
| USA | | USA20 | 02:18 | Punt | USM00 | 10:30 | *TOUCHDOWN | 14 - 80 | 06:48 |
| USA | 2nd | USA49 | 09:16 | Punt | USM00 | 07:03 | *TOUCHDOWN | 6 - 51 | 02:13 |
| USA | | USA29 | 04:29 | Punt | USM06 | 00:45 | *FIELD GOAL | 8 - 65 | 03:44 |
| USA | | USA36 | 00:17 | Punt | USM23 | 00:00 | Missed FG | 3 - 41 | 00:17 |
| USA | 3rd | USA31 | 13:03 | Punt | USM22 | 10:05 | *FIELD GOAL | 10 - 47 | 02:58 |
| USA | | USA40 | 05:34 | Kickoff | USM00 | 04:41 | *TOUCHDOWN | 3 - 60 | 00:53 |
| USA | | USA38 | 02:25 | Downs | USM00 | 01:20 | *TOUCHDOWN | 3 - 62 | 01:05 |
| USA | 4th | USM31 | 14:45 | Interception | USM00 | 13:47 | *TOUCHDOWN | 3 - 31 | 00:58 |
| USA | | USA50 | 11:30 | Punt | USM23 | 08:24 | Interception | 6 - 27 | 03:06 |
| USA | | USA26 | 00:38 | Fumble | USA34 | 00:00 | End of half | 1 - 8 | 00:38 |

| South Alabama | Q1 | Q2 | Q3 | Q4 | H1 | H2 | Total |
|------------------------|-------|-------|-------|-------|-------|-------|-------|
| Time of possession | 10:47 | 10:44 | 05:02 | 04:42 | 21:31 | 09:44 | 31:15 |
| 3rd down conversions | 6-7 | 1-2 | 0-1 | 0-1 | 7-9 | 0-2 | 7-11 |
| Average field position | USA20 | USA38 | USA36 | USA48 | USA29 | USA42 | USA36 |
| 4th down conversions | 0-0 | 0-0 | 0-0 | 0-0 | 0-0 | 0-0 | 0-0 |





| | | | Drive Star | rted | | Drive E | Consu | med | |
|------|-----|-------|------------|--------------|-------|---------|--------------|----------|-------|
| Team | Qtr | Spot | Time | Obtained | Spot | Time | How lost | PI - Yds | TOP |
| USA | 1st | USA25 | 15:00 | Kickoff | USM00 | 11:07 | *TOUCHDOWN | 10 - 75 | 03:53 |
| USM | | USM28 | 11:01 | Kickoff | USM45 | 08:53 | Punt | 5 - 17 | 02:08 |
| USA | | USA15 | 08:53 | Punt | USM00 | 04:17 | *TOUCHDOWN | 11 - 85 | 04:36 |
| USM | | USM33 | 04:10 | Kickoff | USM37 | 02:18 | Punt | 3 - 4 | 01:52 |
| USA | | USA20 | 02:18 | Punt | USM00 | 10:30 | *TOUCHDOWN | 14 - 80 | 06:48 |
| USM | 2nd | USM25 | 10:30 | Kickoff | USM20 | 09:16 | Punt | 35 | 01:14 |
| USA | | USA49 | 09:16 | Punt | USM00 | 07:03 | *TOUCHDOWN | 6 - 51 | 02:13 |
| USM | | USM27 | 06:56 | Kickoff | USM27 | 04:29 | Punt | 5 - 0 | 02:27 |
| USA | | USA29 | 04:29 | Punt | USM06 | 00:45 | *FIELD GOAL | 8 - 65 | 03:44 |
| USM | | USM25 | 00:45 | Kickoff | USM25 | 00:17 | Punt | 3 - 0 | 00:28 |
| USA | | USA36 | 00:17 | Punt | USM23 | 00:00 | Missed FG | 3 - 41 | 00:17 |
| USM | 3rd | USM25 | 15:00 | Kickoff | USM31 | 13:03 | Punt | 3 - 6 | 01:57 |
| USA | | USA31 | 13:03 | Punt | USM22 | 10:05 | *FIELD GOAL | 10 - 47 | 02:58 |
| USM | | USM24 | 10:02 | Kickoff | USA15 | 05:40 | *FIELD GOAL | 10 - 61 | 04:22 |
| USA | | USA40 | 05:34 | Kickoff | USM00 | 04:41 | *TOUCHDOWN | 3 - 60 | 00:53 |
| USM | | USM25 | 04:35 | Kickoff | USA38 | 02:25 | Downs | 6 - 37 | 02:10 |
| USA | | USA38 | 02:25 | Downs | USM00 | 01:20 | *TOUCHDOWN | 3 - 62 | 01:05 |
| USM | | USM25 | 01:20 | Kickoff | USM33 | 14:45 | Interception | 5 - 8 | 01:35 |
| USA | 4th | USM31 | 14:45 | Interception | USM00 | 13:47 | *TOUCHDOWN | 3 - 31 | 00:58 |
| USM | | USM18 | 13:41 | Kickoff | USM13 | 11:30 | Punt | 35 | 02:11 |
| USA | | USA50 | 11:30 | Punt | USM23 | 08:24 | Interception | 6 - 27 | 03:06 |
| USM | | USM06 | 08:24 | Interception | USA26 | 00:38 | Fumble | 11 - 68 | 07:46 |
| USA | | USA26 | 00:38 | Fumble | USA34 | 00:00 | End of half | 1 - 8 | 00:38 |



P3

X1

R7

1st Quarter

Southern Miss. wins toss and defers; USA will receive; USM will defend North end-zone.

#41 C.Gibbs kickoff 65 yards to the USA00 fair catch by #14 K.Bullock at USA00.

South Alabama drive starts at 15:00

No Huddle-Shotgun #3 L.Webb rush middle for 9 yards gain to the USA34 (#5 J.Jones; #32 H.Maples). 1-10 USA25

USA34 No Huddle-Shotgun #2 C.Bradley pass complete short right to #3 L.Webb for 16 yards to the USA50 (#28 S.Bozeman), 1ST P1 DOWN.

1-10 USM50 No Huddle-Shotgun #2 C.Bradley pass complete short left to #4 C.Lacy for 12 yards to the USM38 (#1 M.McLaurin), out of P2 bounds, 1ST DOWN.

1-10 USM38 No Huddle-Shotgun #2 C.Bradley pass complete short middle to #3 L.Webb for 10 yards to the USM28 (#32 H.Maples), 1ST DOWN.

1-10 USM28 No Huddle-Shotgun #3 L.Webb rush middle for 4 yards gain to the USM24 (#51 D.Roland; #5 J.Jones).

2-6 USM24 No Huddle-Shotgun #3 L.Webb rush middle for 1 yard loss to the USM25 (#51 D.Roland)

3-7 USM25 No Huddle-Shotgun #3 L.Webb rush right for 2 yards gain to the USM23 (#36 B.Lewis) PENALTY USM Holding (#36 X4 B.Lewis) 10 yards from USM23 to USM13, 1ST DOWN.

1-10 USM13 No Huddle-Shotgun #14 K.Bullock rush middle for 6 yards gain to the USM07 (#32 H.Maples; #18 J.Carr).

No Huddle-Shotgun #14 K.Bullock rush middle for 2 yards gain to the USM05 (#51 D.Roland). 2-4 USM07

3-2 USM05 No Huddle-Shotgun #3 L.Webb rush left for 5 yards gain to the USM00 TOUCHDOWN, clock 11:07, 1ST DOWN. R5

USM03 #36 D.Guajardo kick attempt good (H: #87 J.Martin, LS: #28 T.Drosos)

Southern Miss. 0, South Alabama 7.

10 plays, 75 yards, 03:53

(11:07) Timeout.

#37 J.Meeks kickoff 58 yards to the USM07 #0 R.Clark return 21 yards to the USM28 (#29 W.Miller).

Southern Miss. drive starts at 11:01

1-10 USM28 Shotgun #3 F.Gore rush left for 3 yards gain to the USM31 (#22 T.Kiser; #10 Q.Wilfawn).

2-7 USM31 Shotgun #3 F.Gore rush middle for 5 yards gain to the USM36 (#7 M.Robinson).

USM36 PENĂLTY USA Delay Of Game (#11 J.Sheriff) 5 yards from USM36 to USM41, 1ST DOWN. NO PLAY. 3-2

1-10 USM41 Shotgun #8 B.Wiles pass incomplete deep right to #1 J.Caston broken up by #6 R.Fletcher.

USM41 Shotgun #3 F.Gore rush middle for 4 yards gain to the USM45 (#5 W.Thomas; #10 Q.Wilfawn). 2-10

Shotgun #8 B.Wiles pass incomplete deep right to #6 L.Jones broken up by #2 J.Voisin. 3-6 USM45

4-6 USM45 #30 B.Lofton punt 40 yards to the USA15 fair catch by #4 C.Lacy at USA15.

South Alabama drive starts at 08:53

(08:53) Timeout.

No Huddle-Shotgun #14 K.Bullock rush middle for 8 yards gain to the USA23 (#28 S.Bozeman). 1-10 USA15

2-2 USA23 No Huddle-Shotgun #2 C.Bradley pass complete short right to #8 D.Thomas-Jones for 0 yards to the USA23 (#1 M.McLaurin).

USA23 No Huddle-Shotgun #2 C.Bradley pass complete short middle to #4 C.Lacy for 5 yards to the USA28 (#28 S.Bozeman), 1ST 3-2 P6

5 plays, 17 yards, 02:08

No Huddle-Shotgun #14 K.Bullock rush left for 13 yards gain to the USA41 (#1 M.McLaurin), 1ST DOWN. 1-10 USA28

1-10 USA41 No Huddle-Shotgun #2 C.Bradley pass complete short right to #4 C.Lacy for 34 yards to the USM25 (#6 D.Lawrence), out of P8 bounds, 1ST DOWN.

1-10 USM25 No Huddle-Shotgun #3 L.Webb rush middle for 1 yard gain to the USM24 (#51 D.Roland; #93 J.Ratcliff)

USM24 No Huddle-Shotgun #2 C.Bradley pass complete short middle to #12 J.Pritchett for 10 yards to the USM14 (#2 M.Caraway, 2-9 P9 Jr.), 1ST DOWN.

1-10 USM14 No Huddle-Shotgun #3 L.Webb rush left for 4 yards gain to the USM10 (#11 M.Daniels).

USM10 No Huddle-Shotgun #3 L.Webb rush right for 1 yard gain to the USM09 (#5 J.Jones; #35 T.Newsome). 2-6

No Huddle-Shotgun #2 C.Bradley pass complete short right to #88 L.Sefcik for 6 yards to the USM03 (#93 J.Ratcliff), 1ST 3-5 USM09 P10 DOWN.

USM03 No Huddle-Shotgun #3 L.Webb rush middle for 3 yards gain to the USM00 TOUCHDOWN, clock 04:17. 1-G

USM03 #36 D.Guajardo kick attempt good (H: #87 J.Martin, LS: #28 T.Drosos)

Southern Miss. 0, South Alabama 14. 11 plays, 85 yards, 04:36

(04:17) Timeout.

#37 J.Meeks kickoff 57 yards to the USM08 #0 R.Clark return 25 yards to the USM33 (#25 K.Jacobs; #3 R.Hyatt Jr.).

Southern Miss. drive starts at 04:10

USM33 Shotgun #3 F.Gore rush left for 4 yards gain to the USM37 (#22 T.Kiser; #4 J.Miller).

No Huddle-Shotgun #8 B.Wiles pass complete short right to #21 T.Mims for 3 yards to the USM40 (#8 Y.Banks; #4 J.Miller). 2-6 USM37

USM40 No Huddle-Shotgun #8 B.Wiles pass complete short left to #3 F.Gore for 2 yards to the USM42, End Of Play 3-3

No Huddle-Shotgun #3 F.Gore rush middle for 3 yards gain to the USM45 (#19 D.Gamble) PENALTY USM Illegal Formation 4-1 USM42 5 yards from USM42 to USM37. NO PLAY.

USM37 #30 B.Lofton punt 43 yards to the USA20 fair catch by #4 C.Lacy at USA20.

South Alabama drive starts at 02:18

1-10 USA20 No Huddle-Shotgun #3 L.Webb rush middle for 4 yards gain to the USA24 (#28 S.Bozeman; #93 J.Ratcliff). P11 USA24 No Huddle-Shotgun #2 C.Bradley pass complete short middle to #4 C.Lacy for 8 yards to the USA32 (#0 B.Toles; #28 2-6 S.Bozeman), 1ST DOWN.

3 plays, 4 vards, 01:52

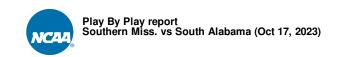
1-10 USA32 No Huddle-Shotgun #2 C.Bradley pass incomplete short right to #8 D.Thomas-Jones.

2-10 USA32 No Huddle-Shotgun #3 L.Webb rush left for 28 yards gain to the USM40 (#6 D.Lawrence), out of bounds PENALTY USA

Holding (#67 R.Smith) 10 yards from USA32 to USA22. NO PLAY. No Huddle-Shotgun #2 C.Bradley pass complete short middle to #8 D.Thomas-Jones for 33 yards to the USM45 (#6 P12 2-20 USA22 D.Lawrence), 1ST DOWN.

1-10 USM45 No Huddle-Shotgun #2 C.Bradley rush middle for 2 yards gain to the USM43, End Of Play.





| | | Time | | 1st D | st Downs | | Conve | ersions | | | |
|----------------|-------|-------|---|-------|----------|----|-------|---------|---------|-------------|-----------|
| Summary | Score | Poss | R | Р | X | Т | 3rd | 4td | Rushing | Passing | Penalties |
| Southern Miss. | 0 | 04:13 | 0 | 0 | 1 | 1 | 0-2 | 0-0 | 4-16 | 2-4-0-5 | 2-15 |
| South Alabama | 14 | 10:47 | 2 | 9 | 1 | 12 | 3-4 | 0-0 | 15-63 | 10-11-0-134 | 2-15 |





1st 11:07 USA - #3 L.Webb 5 yd rush (#36 D.Guajardo kick), 10-75, 03:53

1st 04:17 USA - #3 L.Webb 3 yd rush (#36 D.Guajardo kick), 11-85, 04:36

Date: Oct 17, 2023 Site: Mobile, Alabama Stadium: Hancock Whitney Stadium Attendance: 23478

0-7

0-14

| | | | | | | | | | | | | , | idaiioc | <u>2</u> 0+7 |
|-------------------------|----------|------|----------|-------|------|-------|------------------|--------|-------|-------|-----|--------|---------|--------------|
| FIRST QUARTER | | | | | | | | USM | | | | USA | ı | |
| Score | | | | | | | | 0 | | | | 14 | | |
| FIRST DOWNS | | | | | | | | 1 | | | | 12 | | |
| RUSHES-YARDS (NE | T) | | | | | | | 4-16 | | | | 15-63 | 3 | |
| PASSING YDS (NET) |) | | | | | | | 5 | | | | 134 | | |
| Passes Cmp-Att-Int | | | | | | | | 2-4-0 | | | | 10-11- | -0 | |
| TOTAL OFFENSE PL | AYS-YAF | RDS | | | | | | 8-21 | | | | 26-19 | 7 | |
| Fumble Returns-Yards | 6 | | | | | | | 0-0 | | | | 0-0 | | |
| Punt Returns-Yards | | | | | | | | 0-0 | | | | 0-0 | | |
| Kickoff Returns-Yards | ; | | | | | | | 2-46 | | | | 0-0 | | |
| Interception Returns-Y | ards | | | | | | | 0-0 | | | | 0-0 | | |
| Punts (Number-Avg) | | | | | | | | 2-41.5 | | | | 0-0.0 |) | |
| Fumbles-Lost | | | | | | | | 0-0 | | | | 0-0 | | |
| Penalties-Yards | | | | | | | | 2-15 | | | | 2-15 | | |
| Possession Time | | | | | | | | 04:13 | | | | 10:47 | 7 | |
| Third-Down Conversion | ns | | | | | | | 0 of 2 | | | | 3 of 4 | 1 | |
| Fourth-Down Convers | ions | | | | | | | 0 of 0 | | | | 0 of (|) | |
| Red-Zone Scores-Cha | inces | | | | | | | 0-0 | | | | 3-3 | | |
| | SOU | THEF | RN MISS. | 1 | | | | SOL | JTH A | LABAM | A | | | |
| Rushing | No. | Gain | Loss | Net T |) Lo | g Avg | Rushing | No. | Gain | Loss | Net | TD | Lg | Αvç |
| Frank Gore | 4 | 16 | 0 | 16 0 | 5 | 4.0 | La'Damian Webb | 10 | 33 | 1 | 32 | 2 | 9 | 3.2 |
| | | | | | | | Kentrel Bullock | 4 | 29 | 0 | 29 | 0 | 13 | 7.2 |
| | | | | | | | Carter Bradley | 1 | 2 | 0 | 2 | 0 | 2 | 2.0 |
| Passing | C-A-I | Y | 'ds T | D Lo | ng | Sack | Passing | C-A | \-l | Yds | TD | Lon | g | Sack |
| Billy Wiles | 2-4-0 | | 5 (|) 3 | 3 | 0 | Carter Bradley | 10-1 | 1-0 | 134 | 0 | 34 | | 0 |
| Receiving | TAR | No. | Yards | YAC | TD | Long | Receiving | TAR | No. | Yards | YA | C | TD | Long |
| Tiaquelin Mims | 1 | 1 | 3 | 2 | 0 | 3 | Caullin Lacy | 4 | 4 | 59 | 48 | 3 | 0 | 34 |
| Frank Gore | 1 | 1 | 2 | 3 | 0 | 2 | DJ Thomas-Jones | 3 | 2 | 33 | 16 | 6 | 0 | 33 |
| Jakarius Caston | 1 | 0 | 0 | 0 | 0 | 0 | La'Damian Webb | 2 | 2 | 26 | 16 | 6 | 0 | 16 |
| Latreal Jones | 1 | 0 | 0 | 0 | 0 | 0 | Jamaal Pritchett | 1 | 1 | 10 | 1 | 1 | 0 | 10 |
| Punting | No. | Yds | Avg | Long | In20 | тв | Punting | No. | Yds | Avg | Lon | g | In20 | ТВ |
| Bryce Lofton | 2 | 83 | 41.5 | 43 | 1 | 0 | • | | | | | | | |
| Punt Returns | No. | | Yards | TD | | Long | Punt Returns | No. | | Yards | 7 | ΓD | L | .ong |
| Kick Returns | No. | | Yards | TD | | Long | Kick Returns | No. | | Yards | 7 | ΓD | L | .ong |
| Rodrigues Clark | 2 | | 46 | 0 | | 25 | | | | | | | | |
| Tackles | UA-A | ١ | Total | Sack | s | TFL | Tackles | UA- | Α | Total | 5 | Sacks | | TFL |
| Swayze Bozeman | 3-2 | | 5 | 0.0 | | 0.0 | James Miller | 0-2 | 2 | 2 | | 0.0 | | 0.0 |
| Demeco Roland | 2-2 | | 4 | 0.0 | | 1.0 | Quentin Wilfawn | 0-2 | 2 | 2 | | 0.0 | | 0.0 |
| Hayes Maples | 1-2 | | 3 | 0.0 | | 0.0 | Trey Kiser | 0-2 | 2 | 2 | | 0.0 | | 0.0 |
| Jay Jones | 0-3 | | 3 | 0.0 | | 0.0 | Khalil Jacobs | 0-1 | | 1 | | 0.0 | | 0.0 |
| Qtr Time Scoring | Play | | | | | | | | | | | | | V-H |



Attendance: 23478

R14

R16

P17

R2

2nd Quarter

USM43 No Huddle-Shotgun #14 K.Bullock rush right for 1 yard gain to the USM42 (#36 B.Lewis; #98 I.Fuavai) 2-8 3-7 USM42 No Huddle-Shotgun #29 M.Lee Jr. rush middle for 8 yards gain to the USM34 (#6 D.Lawrence), 1ST DOWN. R13

1-10 USM34 No Huddle-Shotgun #2 C.Bradley pass incomplete short left to #12 J.Pritchett QB hurried by #98 I.Fuavai.

No Huddle-Shotgun #3 L.Webb rush middle for 1 yard gain to the USM33 (#28 S.Bozeman). USM34 3-9 USM33 No Huddle-Shotgun #2 C.Bradley rush middle for 17 yards gain to the USM16, End Of Play, 1ST DOWN.

No Huddle-Shotgun #3 L.Webb rush middle for 6 yards gain to the USM10 (#35 T.Newsome; #29 H.Puckett). 1-10 USM16

2-4 USM10 No Huddle-Shotgun #3 L.Webb rush left for 1 yard loss to the USM11 (#29 H.Puckett).

3-5 USM11 No Huddle-Shotgun #2 C.Bradley pass complete short middle to #12 J.Pritchett for 6 yards to the USM05, End Of Play, 1ST P15 DOWN.

USM05 No Huddle-Shotgun #3 L.Webb rush middle for 5 yards gain to the USM00 TOUCHDOWN, clock 10:30. 1-G

USM03 #36 D.Guajardo kick attempt good (H: #87 J.Martin, LS: #28 T.Drosos)

Southern Miss. 0, South Alabama 21.

14 plays, 80 yards, 06:48

(10:30) Timeout.

#37 J.Meeks kickoff 62 yards to the USM03 fair catch by #0 R.Clark at USM03.

Southern Miss. drive starts at 10:30

2-10

1-10 USM25 No Huddle-Shotgun #8 B.Wiles rush right for 1 yard gain to the USM26 (#22 T.Kiser), out of bounds.

2-9 USM26 No Huddle-Shotgun #8 B.Wiles pass incomplete deep middle to #1 J.Caston broken up by #6 R.Fletcher.

USM26 No Huddle-Shotgun #8 B.Wiles sacked for loss of 6 yards to the USM20 (#95 B.Higdon, #90 C.Johnson Jr.). 3-9

4-15 USM20 #30 B.Lofton punt 39 yards to the USA41 #4 C.Lacy return 8 yards to the USA49, out of bounds at USA49.

3 plays, -5 yards, 01:14

South Alabama drive starts at 09:16

(09:16) Timeout.

1-10 USA49 No Huddle-Shotgun #14 K.Bullock rush middle for 7 yards gain to the USM44 (#93 J.Ratcliff; #95 Q.Bivens).

No Huddle-Shotgun #14 K.Bullock rush left for 5 yards gain to the USM39 (#6 D.Lawrence), out of bounds, 1ST DOWN. 2-3 USM44

No Huddle-Shotgun #2 C.Bradley pass complete short right to #4 C.Lacy for 8 yards to the USM31 (#5 J.Jones). 1-10 USM39 USM31 No Huddle-Shotgun #14 K.Bullock rush middle for 1 yard loss to the USM32 (#28 S.Bozeman) 2-2

3-3 USM32 No Huddle-Shotgun #2 C.Bradley pass complete short right to #4 C.Lacy for 15 yards to the USM17 (#14 Z.Franks), 1ST DOWN.

1-10 USM17 No Huddle-Shotgun #14 K.Bullock rush middle for 17 yards gain to the USM00 TOUCHDOWN, clock 07:03, 1ST DOWN. **R18**

USM03 #36 D.Guajardo kick attempt good (H: #87 J.Martin, LS: #28 T.Drosos).

Southern Miss. 0, South Alabama 28.

6 plays, 51 yards, 02:13 (07:03) Timeout.

#37 J.Meeks kickoff 51 yards to the USM14 #0 R.Clark return 13 yards to the USM27 (#88 L.Sefcik).

Southern Miss. drive starts at 06:56

1-10 USM27 No Huddle-Shotgun #9 H.Edwards pass complete short left to #17 T.Henderson for 9 yards to the USM36 (#8 Y.Banks).

No Huddle-Shotgun #0 R.Clark rush middle for 1 yard gain to the USM37 (#10 Q.Wilfawn), 1ST DOWN. 2-1 USM36

1-10 USM37 No Huddle-Shotgun #9 H.Edwards pass incomplete short left to #81 D.Dalton.

2-10 USM37 No Huddle-Shotgun #9 H.Edwards sacked for loss of 3 yards to the USM34 (#55 M.Strong Jr.).

3-13 USM34 No Huddle-Shotgun #9 H.Edwards rush right for 2 yards loss to the USM32 fumbled by #9 H.Edwards at USM32 forced by #25 K.Jacobs (#25 K.Jacobs), out of bounds.

4-15 USM32 PENALTY USM False Start (#0 B.Toles) 5 yards from USM32 to USM27. NO PLAY.

4-20 USM27 #30 B.Lofton punt 44 yards to the USA29 fair catch by #4 C.Lacy at USA29.

South Alabama drive starts at 04:29

1-10 USA29 No Huddle-Shotgun #29 M.Lee Jr. rush middle for 4 yards gain to the USA33 (#28 S.Bozeman).

2-6 USA33 No Huddle-Shotgun #2 C.Bradley pass complete short middle to #12 J.Pritchett for 50 yards to the USM17 (#5 J.Jones), out P19 of bounds, 1ST DOWN.

5 plays, 0 yards, 02:27

No Huddle-Shotgun #2 C.Bradley pass incomplete short middle. 1-10 USM17

2-10 USM17 No Huddle-Shotgun #2 C.Bradley pass complete short right to #4 C.Lacy for 13 yards to the USM04 (#28 S.Bozeman), 1ST P20

1-G USM04 No Huddle-Shotgun #29 M.Lee Jr. rush middle for 1 yard gain to the USM03 (#93 J.Ratcliff; #28 S.Bozeman)

USM03 No Huddle-Shotgun #29 M.Lee Jr. rush middle for 2 yards gain to the USM01 (#37 E.Thomas Jr.; #93 J.Ratcliff). 2-G

No Huddle-Shotgun #29 M.Lee Jr. rush middle for 0 yards to the USM01 (#51 D.Roland; #95 Q.Bivens). USM01 3-G (00:48) Timeout.

(00:48) Timeout by USM.

USM01 PENALTY USA False Start (#55 D.Lucas) 5 yards from USM01 to USM06. NO PLAY. 4-G

#36 D.Guajardo field goal attempt from 23 yards GOOD (H: #87 J.Martin, LS: #28 T.Drosos), clock 00:45. 4-G USM06

Southern Miss. 0, South Alabama 31.

8 plays, 65 yards, 03:44 #37 J.Meeks kickoff 62 yards to the USM03 fair catch by #0 R.Clark at USM03.

Southern Miss. drive starts at 00:45

1-10 USM25 No Huddle-Shotgun #9 H.Edwards pass incomplete short right to #3 F.Gore.

2-10 USM25 PENALTY USM False Start (#61 G.Cavazos Jr.) 5 yards from USM25 to USM20. NO PLAY.

2-15 USM20 No Huddle-Shotgun #2 C.Pittman rush right for 0 yards to the USM20 (#10 Q.Wilfawn).

(00:31) Timeout by USA

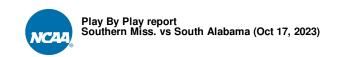
3-15 USM20 No Huddle-Shotgun #3 F.Gore rush right for 5 yards gain to the USM25 (#11 J.Sheriff). (00:25) Timeout by USA.

4-10 USM25 #30 B.Lofton punt 45 yards to the USA30 #4 C.Lacy return 6 yards to the USA36 (#0 B.Toles).

South Alabama drive starts at 00:17

3 plays, 0 yards, 00:28 1-10 USA36 No Huddle-Shotgun #2 C.Bradley pass complete deep middle to #12 J.Pritchett for 27 yards to the USM37 (#14 Z.Franks), P21





Attendance: 23478

1ST DOWN.

1-10 USM37 No Huddle-Shotgun #2 C.Bradley pass complete short left to #88 L.Sefcik for 14 yards to the USM23 (#6 D.Lawrence), out of bounds, 1ST DOWN.

1-10 USM23 #36 D.Guajardo field goal attempt from 41 yards NO GOOD (H: #87 J.Martin, LS: #28 T.Drosos), clock 00:00. 3 plays, 41 yards, 00:17

| | 1st D | owns | | Conve | nversions | | | | | | |
|----------------|-------|-------|---|-------|-----------|----|-----|-----|---------|-----------|-----------|
| Summary | Score | Poss | R | Р | X | Т | 3rd | 4td | Rushing | Passing | Penalties |
| Southern Miss. | 0 | 04:16 | 1 | 0 | 0 | 1 | 0-3 | 0-0 | 74 | 1-4-0-9 | 2-10 |
| South Alabama | 17 | 10:44 | 4 | 6 | 0 | 10 | 4-5 | 0-0 | 15-72 | 7-9-0-133 | 1-5 |





2nd 07:03 USA - #14 K.Bullock 17 yd rush (#36 D.Guajardo kick), 6-51, 02:13

2nd 00:45 USA - #36 D.Guajardo 23 yd FG, 8-65, 03:44

Date: Oct 17, 2023 Site: Mobile, Alabama Stadium: Hancock Whitney Stadium Attendance: 23478

0-14

0-17

| | | | | | | | | USM | | | | USA | 4 | |
|---------|--|---|---|---|---|---|---|---|--------|-----------|-----|-------|--------------|-----|
| | | | | | | | | 0 | | | | 17 | | |
| | | | | | | | | 1 | | | | 10 | | |
| T) | | | | | | | | 74 | | | | 15-7 | 2 | |
| | | | | | | | | 9 | | | | 133 | | |
| | | | | | | | | 1-4-0 | | | | 7-9- | 0 | |
| AYS-YAI | RDS | | | | | | | 11-5 | | | | 24-20 |)5 | |
| | | | | | | | | 0-0 | | | | 0-0 | | |
| | | | | | | | | 0-0 | | | | 2-14 | 1 | |
| | | | | | | | | 1-13 | | | | 0-0 | | |
| ards | | | | | | | | 0-0 | | | | 0-0 | | |
| | | | | | | | | 3-42.7 | | | | 0-0.0 | 0 | |
| | | | | | | | | 1-0 | | | | 0-0 | | |
| | | | | | | | | 2-10 | | | | 1-5 | | |
| | | | | | | | | 04:16 | | | | 10:4 | 4 | |
| าร | | | | | | | | 0 of 3 | | | | - | | |
| ons | | | | | | | | | | | | | | |
| | | | | | | | | | | | | | | |
| | THEE | RN MISS | | | | | | | ΙΤΗ ΔΙ | ΔΒΔΜ | Δ | | | |
| No. | Gain | Loss | Net | TD | La | Ava | Rushing | No. | Gain | Loss | Net | TD | Lq | A |
| 1 | 5 | 0 | 5 | 0 | 5 | 5.0 | Kentrel Bullock | 5 | 30 | 1 | 29 | 1 | 17 | 5 |
| 1 | 1 | 0 | 1 | 0 | 1 | 1.0 | Carter Bradley | 1 | 17 | 0 | 17 | 0 | 17 | 17 |
| 1 | 0 | 0 | 0 | 0 | 0 | 0.0 | Marco Lee Jr. | 5 | 15 | 0 | 15 | 0 | 8 | 3 |
| 2 | 1 | 6 | -5 | 0 | 1 | -2.5 | La'Damian Webb | 4 | 12 | 1 | 11 | 1 | 6 | 2 |
| C-A-I | Υ | ′ds 1 | ГD | Long | 3 | Sack | Passing | C-A- | I Y | 'ds - | ГD | Lon | g | Sac |
| 1-3-0 | | 9 | 0 | 9 | <u>- </u> | 1 | Carter Bradley | 7-9-0 |) 1 | 33 | 0 | 50 | - | 0 |
| 0-1-0 | | 0 | 0 | 0 | | 1 | | | | | | | | |
| TAR | No. | Yards | YA | C | TD | Long | Receiving | TAR | No. | Yards | YA | C | TD | Lon |
| 1 | 1 | 9 | 7 | 7 | 0 | 9 | Jamaal Pritchett | 4 | 3 | 83 | 5 | 3 | 0 | 50 |
| 1 | 0 | 0 | C |) | 0 | 0 | Caullin Lacy | 3 | 3 | 36 | 3 | 5 | 0 | 15 |
| 1 | 0 | 0 | C |) | 0 | 0 | Lincoln Sefcik | 1 | 1 | 14 | 8 | 3 | 0 | 14 |
| 1 | 0 | 0 | C |) | 0 | 0 | | | | | | | | |
| No. | Yds | Avg | Lor | ng | In20 | ТВ | Punting | No. | Yds | Avg | Lon | ng | In20 | Т |
| 3 | 128 | 42.7 | | | 0 | 0 | | | | | | | | |
| No. | | Yards | - | TD | L | .ong | Punt Returns | No. | | Yards | - | TD | L | ong |
| | | | | | | | Caullin Lacy | 2 | | 14 | | 0 | | 8 |
| No. | | Yards | - | TD | L | .ong | Kick Returns | No. | | Yards | | TD | L | ong |
| 1 | | 13 | | 0 | | 13 | | | | | | | | |
| UA- | Δ. | Total | , | Sacks | | TFL | Tackles | UA- | Α | Total | 5 | Sacks | • | TFI |
| 4-1 | | 5 | | 0.0 | | 1.0 | Khalil Jacobs | 2-0 |) | 2 | | 0.0 | | 2.0 |
| 3-0 | | 3 | | 0.0 | | 0.0 | Quentin Wilfawn | 2-0 |) | 2 | | 0.0 | | 0.0 |
| | | | | | | 0.0 | Drook Hindon | 0-1 | | 1 | | 0 E | | 0.5 |
| 0-3 | | 3 | | 0.0 | | 0.0 | Brock Higdon | U-1 | | | | 0.5 | | 0.0 |
| | | 3 2 | | 0.0 | | 1.0 | Carlos Johnson Jr. | 0-1 | | 1 | | 0.5 | | 0.5 |
| | AYS-YAF ards ards No. 1 1 2 C-A-I 1-3-0 0-1-0 TAR 1 1 No. 3 No. No. 1 UA-J | AYS-YARDS ards ards SOUTHEF No. Gain 1 5 1 1 1 0 2 1 C-A-I Y 1-3-0 0-1-0 TAR No. 1 1 0 1 0 1 0 No. Yds 3 128 No. | AYS-YARDS ards SOUTHERN MISS No. Gain Loss 1 5 0 1 1 0 0 1 0 0 2 1 6 C-A-I Yds 1 1-3-0 9 0-1-0 0 TAR No. Yards 1 1 9 1 0 0 1 0 0 1 0 0 1 0 0 No. Yds Avg 3 128 42.7 No. Yards No. Yards 1 13 UA-A Total | AYS-YARDS ards SOUTHERN MISS. No. Gain Loss Net 1 5 0 5 1 1 0 1 1 0 0 0 2 1 6 -5 C-A-I Yds TD 1-3-0 9 0 0-1-0 0 0 TAR No. Yards YA 1 1 9 7 1 0 0 0 1 0 0 0 1 0 0 0 1 0 0 0 No. Yds Avg Lor 3 128 42.7 45 No. Yards No. Yards 1 13 UA-A Total | AYS-YARDS ards SOUTHERN MISS. No. Gain Loss Net TD 1 5 0 5 0 1 1 0 0 1 0 1 0 0 0 0 2 1 6 -5 0 C-A-I Yds TD Long 1-3-0 9 0 9 0-1-0 0 0 0 TAR No. Yards YAC 1 1 9 7 1 0 0 0 0 1 0 0 0 1 0 0 0 No. Yds Avg Long 3 128 42.7 45 No. Yards TD No. Yards TD | AYS-YARDS ards SOUTHERN MISS. No. Gain Loss Net TD Lg 1 5 0 5 0 5 1 1 0 0 1 0 1 1 0 0 0 0 0 2 1 6 -5 0 1 C-A-I Yds TD Long 1-3-0 9 0 9 0-1-0 0 0 0 TAR No. Yards YAC TD 1 1 9 7 0 1 0 0 0 0 1 0 0 0 1 0 0 0 0 1 0 0 0 0 | AYS-YARDS ards SOUTHERN MISS. No. Gain Loss Net TD Lg Avg 1 5 0 5 0 5 5.0 1 1 0 0 1 0 1 1.0 1 0 0 0 0 0 0 0.0 2 1 6 -5 0 1 -2.5 C-A-I Yds TD Long Sack 1-3-0 9 0 9 1 0-1-0 0 0 0 0 1 TAR No. Yards YAC TD Long 1 1 9 7 0 9 1 0 0 0 0 0 0 0 1 1 0 0 0 0 0 0 1 0 0 0 0 | AYS-YARDS ards SOUTHERN MISS. No. Gain Loss Net TD Lg Avg 1 5 0 5 0 5 5.0 1 1 0 0 0 0 0 0.0 2 1 6 -5 0 1 -2.5 C-A- Yds TD Long Sack 1-3-0 9 0 9 1 0-1-0 0 0 0 0 1 TAR No. Yards YAC TD Long 1 1 9 7 0 9 1 1 1 9 7 0 9 1 1 0 0 0 0 0 No. Yds Avg Long In20 TB 3 128 42.7 45 0 0 No. Yards TD Long No. Yards TD Yards No. | T | AYS-YARDS | T | T | 17 | 1 |



X7

P29

3rd Quarter

#37 J.Meeks kickoff 61 yards to the USM04 fair catch by #0 R.Clark at USM04.

Southern Miss. drive starts at 15:00

- 1-10 USM25 No Huddle-Shotgun #9 H.Edwards pass complete short right to #21 T.Mims for 1 yard to the USM26 (#8 Y.Banks).
- USM26 No Huddle-Shotgun #9 H.Edwards pass complete short left to #6 L.Jones for 7 yards to the USM33 (#7 M.Robinson). 2-9
- 3-2 USM33 Shotgun #3 F.Gore rush middle for 2 yards loss to the USM31 (#4 J.Miller).

| 3-2 | | Shotgun #3 F. Gore rush middle for 2 yards loss to the USM31 (#4 J.Miller). | |
|------|----------|---|------|
| 4-4 | USIVI3 I | #30 B.Lofton punt 38 yards to the USA31 fair catch by #4 C.Lacy at USA31. 3 plays, 6 vards, 01:57 | |
| Sout | h Alabar | na drive starts at 13:03 | |
| | | No Huddle-Shotgun #2 C.Bradley pass complete short middle to #4 C.Lacy for 0 yards to the USA31 (#28 S.Bozeman). | |
| | | No Huddle-Shotgun #3 L.Webb rush middle for 10 yards gain to the USA41 (#6 D.Lawrence; #32 H.Maples), 1ST DOWN. | R23 |
| | USA41 | | |
| 2-10 | USA41 | No Huddle-Shotgun #3 L.Webb rush right for 12 yards gain to the USM47 (#29 H.Puckett), 1ST DOWN. | R24 |
| 1-10 | USM47 | No Huddle-Shotgun #2 C.Bradley pass complete short left to #4 C.Lacy for 8 yards to the USM39 (#14 Z.Franks). | |
| | | No Huddle-Shotgun #3 L.Webb rush middle for 14 yards gain to the USM25 (#29 H.Puckett), out of bounds, 1ST DOWN. | R25 |
| | | No Huddle-Shotgun #3 L.Webb rush left for 3 yards gain to the USM22 (#6 D.Lawrence). | |
| 2-7 | USM22 | No Huddle-Shotgun #2 C.Bradley pass incomplete deep right to #4 C.Lacy. | |
| 3-7 | | No Huddle-Shotgun #2 C.Bradley pass incomplete short middle to #4 C.Lacy QB hurried by #32 H.Maples. | |
| 4-7 | USIVIZZ | #36 D.Guajardo field goal attempt from 39 yards GOOD (H: #87 J.Martin, LS: #28 T.Drosos), clock 10:05. Southern Miss. 0, South Alabama 34. | 1 |
| | | 10 plays, 47 yards, 02:58 | |
| | | (10:05) Timeout. | |
| | | #37 J.Meeks kickoff 50 yards to the USM15 #0 R.Clark return 9 yards to the USM24, out of bounds at USM24. | |
| Sout | hern Mis | s. drive starts at 10:02 | |
| | | Shotgun #3 F.Gore rush middle for 6 yards gain to the USM30 (#1 J.Jordan). | |
| | | Shotgun #9 H.Edwards pass incomplete short left to #1 J.Caston, 1ST DOWN, PENALTY USA Pass Interference (#6 | Х3 |
| | | R.Fletcher) 12 yards from USM30 to USM42, 1ST DOWN. NO PLAY. | |
| | | Shotgun #9 H.Edwards rush middle for 18 yards gain to the USA40 (#25 K.Jacobs), 1ST DOWN. | R4 |
| | | Shotgun #9 H.Edwards pass incomplete short middle to #1 J.Caston. | |
| | | Shotgun #3 F.Gore rush middle for 1 yard loss to the USA41 (#25 K.Jacobs). | |
| | | Shotgun #3 F.Gore rush middle for 4 yards gain to the USA37 (#12 J.Hickbottom; #4 J.Miller). | DE |
| 4-7 | USA37 | No Huddle-Shotgun #9 H.Edwards pass complete short right to #3 F.Gore for 20 yards to the USA17 (#8 Y.Banks), 1ST DOWN. | P5 |
| 1-10 | USA17 | No Huddle-Shotgun #3 F.Gore rush middle for 3 yards gain to the USA14 (#25 K.Jacobs; #4 J.Miller). | |
| 2-7 | USA14 | No Huddle-Shotgun #9 H.Edwards pass incomplete short right to #81 D.Dalton broken up by #6 R.Fletcher. | |
| 3-7 | USA14 | | |
| 4-8 | USA15 | #98 A.Stein field goal attempt from 32 yards GOOD (H: #24 J.Lange, LS: #39 B.Milliron), clock 05:40. | |
| | | Southern Miss. 3, South Alabama 34. | |
| | | 10 plays, 61 yards, 04:22 | |
| | | (05:40) Timeout. #41 C.Gibbs kickoff 56 yards to the USA09 #14 K.Bullock return 31 yards to the USA40 (#1 M.McLaurin), out of bounds. | |
| Sout | h Δlahar | na drive starts at 05:34 | |
| | | No Huddle-Shotgun #2 C.Bradley pass complete short right to #88 L.Sefcik for 24 yards to the USM36 (#1 M.McLaurin), | P26 |
| | 00,110 | 1ST DOWN. | . 20 |
| 1-10 | USM36 | No Huddle-Shotgun #2 C.Bradley pass complete short middle to #88 L.Sefcik for 20 yards to the USM16 (#0 B.Toles; #11 | P27 |
| | | M.Daniels), 1ST DOWN. | |
| 1-10 | USM16 | No Huddle-Shotgun #3 L.Webb rush left for 16 yards gain to the USM00 TOUCHDOWN, clock 04:41, 1ST DOWN, | R28 |
| | | PENALTY USM Illegal Substitution declined. | |
| | USM03 | #36 D.Guajardo kick attempt good (H: #87 J.Martin, LS: #28 T.Drosos). | |
| | | Southern Miss. 3, South Alabama 41. | |
| | | 3 plays, 60 yards, 00:53 | |
| | | (04:41) Timeout. | |
| | | #37 J.Meeks kickoff 60 yards to the USM05 #0 R.Clark return 7 yards to the USM12 (#13 C.Wallace, Jr.; #53 E.Sibley) | |
| | | PENALTY USA Offside 5 yards from USA35 to USA30. NO PLAY. #37 J.Meeks kickoff 68 yards to the USM02 fair catch by #1 J.Caston at USM02. | |
| | | #37 J. NICERS NICKOLI DO YAIUS TO THE OSIVIOZ IAH CATCH DY #1 J. CASTOLI AT OSIVIOZ. | |

Southern Miss. drive starts at 04:35

- 1-10 USM25 No Huddle-Shotgun #3 F.Gore rush right for 5 yards gain to the USM30 (#1 J.Jordan; #95 B.Higdon).
- 2-5 USM30 No Huddle-Shotgun #9 H.Edwards pass complete short middle to #33 C.Cavallo for 4 yards to the USM34 (#22 T.Kiser; #4 J.Miller).
- USM34 No Huddle-Shotgun #9 H.Edwards pass incomplete deep right to #21 T.Mims PENALTY USA Holding (#1 J.Jordan) 10 X6 3-1 yards from USM34 to USM44, 1ST DOWN. NO PLAY.
- 1-10 USM44 No Huddle-Shotgun #9 H.Edwards pass incomplete deep left to #1 J.Caston PENALTY USA Pass Interference (#6 R.Fletcher) 15 yards from USM44 to USA41, 1ST DOWN. NO PLAY.
- 1-10 USA41 No Huddle-Shotgun #9 H.Edwards pass incomplete short right to #6 L.Jones.
- 2-10 USA41 No Huddle-Shotgun #9 H.Edwards pass incomplete short middle to #1 J.Caston.
- 3-10 USA41 No Huddle-Shotgun #0 R.Clark rush right for 3 yards gain to the USA38 (#22 T.Kiser; #11 J.Sheriff).
- USA38 No Huddle-Shotgun #9 H.Edwards pass incomplete deep right to #1 J.Caston broken up by #6 R.Fletcher.

6 plays, 37 yards, 02:10

- South Alabama drive starts at 02:25 1-10 USA38 No Huddle-Shotgun #3 L.Webb rush right for 4 yards gain to the USA42 (#29 H.Puckett; #51 D.Roland).
- USA42 No Huddle-Shotgun #7 G.Lopez pass complete short middle to #12 J.Pritchett for 29 yards to the USM29 (#46 A.Habas), 1ST DOWN.
- 1-10 USM29 No Huddle-Shotgun #33 D.Smith rush right for 29 yards gain to the USM00 TOUCHDOWN, clock 01:20, 1ST DOWN. R30 USM03 #36 D.Guajardo kick attempt good (H: #87 J.Martin, LS: #28 T.Drosos).





Attendance: 23478

X8

Southern Miss. 3, South Alabama 48.

3 plays, 62 yards, 01:05

#37 J.Meeks kickoff 65 yards to the USM00, Touchback. Southern Miss. drive starts at 01:20

1-10 USM25 No Huddle-Shotgun #9 H.Edwards pass incomplete deep left to #1 J.Caston.

2-10 USM25 No Huddle-Shotgun #9 H.Edwards rush right for 0 yards to the USM25 (#25 K.Jacobs; #7 M.Robinson) PENALTY USA

Personal Foul (#25 K.Jacobs) 15 yards from USM25 to USM40, 1ST DOWN.

1-10 USM40 No Huddle-Shotgun #9 H.Edwards rush middle for 7 yards loss to the USM33 fumbled by #9 H.Edwards at USM40 recovered by USM #9 H.Edwards at USM33, End Of Play.

| | 1st D | owns | | Conve | ersions | | | | | | |
|----------------|-------|-------|---|-------|---------|---|-----|-----|---------|-----------|-----------|
| Summary | Score | Poss | R | Р | X | Т | 3rd | 4td | Rushing | Passing | Penalties |
| Southern Miss. | 3 | 09:58 | 1 | 1 | 4 | 6 | 0-4 | 1-2 | 11-28 | 4-10-0-32 | 0-0 |
| South Alabama | 17 | 05:02 | 5 | 3 | 0 | 8 | 0-1 | 0-0 | 7-88 | 5-8-0-81 | 5-57 |





3rd 01:20 USA - #33 D.Smith 29 yd rush (#36 D.Guajardo kick), 3-62, 01:05

Date: Oct 17, 2023 Site: Mobile, Alabama Stadium: Hancock Whitney Stadium Attendance: 23478

3-17

| THIRD QUARTER | | | | | | | | USM | | | | USA | 1 | |
|------------------------|---------|---------|-----------|----------|-------|-------------|---------------------|--------|--------|-------|-----|--------|------|------|
| Score | | | | | | | | 3 | | | | 17 | | |
| FIRST DOWNS | | | | | | | | 6 | | | | 8 | | |
| RUSHES-YARDS (NE | ET) | | | | | | | 11-28 | | | | 7-88 | 3 | |
| PASSING YDS (NET |) | | | | | | | 32 | | | | 81 | | |
| Passes Cmp-Att-Int | | | | | | | | 4-10-0 | | | | 5-8-0 |) | |
| TOTAL OFFENSE P | LAYS-YA | RDS | | | | | | 21-60 | | | | 15-16 | 9 | |
| Fumble Returns-Yard | s | | | | | | | 0-0 | | | | 0-0 | | |
| Punt Returns-Yards | | | | | | | | 0-0 | | | | 0-0 | | |
| Kickoff Returns-Yards | 5 | | | | | | | 1-9 | | | | 1-31 | | |
| Interception Returns-\ | Yards | | | | | | | 0-0 | | | | 0-0 | | |
| Punts (Number-Avg) | | | | | | | | 1-38.0 | | | | 0-0.0 |) | |
| Fumbles-Lost | | | | | | | | 2-0 | | | | 0-0 | | |
| Penalties-Yards | | | | | | | | 0-0 | | | | 5-57 | 7 | |
| Possession Time | | | | | | | | 09:58 | | | | 05:02 | 2 | |
| Third-Down Conversion | ons | | | | | | | 0 of 4 | | | | 0 of | 1 | |
| Fourth-Down Convers | ions | | | | | | | 1 of 2 | | | | 0 of (| 0 | |
| Red-Zone Scores-Cha | ances | | | | | | | 1-1 | | | | 1-1 | | |
| | SOL | JTHFI | RN MISS | . | | | | | ΙΤΗ ΔΙ | ABAM | Δ | | | |
| Rushing | No. | Gain | Loss | Net | TD L | g Avg | Rushing | No. | Gain | Loss | Net | TD | Lg | Av |
| Frank Gore | 6 | 18 | 3 | 15 | 0 | 6 2.5 | La'Damian Webb | 6 | 59 | 0 | 59 | 1 | 16 | 9. |
| Holman Edwards | 3 | 18 | 7 | 11 | 0 1 | 8 3.7 | Dorian Smith | 1 | 29 | 0 | 29 | 1 | 29 | 29. |
| Rodrigues Clark | 2 | 3 | 1 | 2 | 0 | 3 1.0 | | | | | | | | |
| Passing | C-A | -1 | Yds | TD | Long | Sack | Passing | C-A-I | l Y | 'ds T | D. | Long | g | Sack |
| Holman Edwards | 4-10 | -0 | 32 | 0 | 20 | 0 | Carter Bradley | 4-7-0 |) (| 52 | 0 | 24 | | 0 |
| | | | | | | | Gio Lopez | 1-1-0 |) 2 | 29 | 0 | 29 | | 0 |
| Receiving | TAR | No. | Yards | YA | C TD | Long | Receiving | TAR | No. | Yards | YA | C | TD | Long |
| Frank Gore | 1 | 1 | 20 | 21 | 0 | 20 | Lincoln Sefcik | 2 | 2 | 44 | 29 | 9 | 0 | 24 |
| Latreal Jones | 2 | 1 | 7 | 3 | 0 | 7 | Caullin Lacy | 4 | 2 | 8 | 10 | 0 | 0 | 8 |
| Cole Cavallo | 1 | 1 | 4 | 1 | 0 | 4 | Jamaal Pritchett | 1 | 1 | 29 | 3 | 3 | 0 | 29 |
| Tiaquelin Mims | 1 | 1 | 1 | 2 | 0 | 1 | | | | | | | | |
| Punting | No. | Yds | Avg | Lon | g In2 | 0 TB | Punting | No. | Yds | Avg | Lon | ıg | In20 | TE |
| Bryce Lofton | 1 | 38 | 38.0 | 38 | 0 | 0 | | | | | | | | |
| Punt Returns | No. | | Yards | Т | D | Long | Punt Returns | No. | | Yards | - | TD | L | .ong |
| Kick Returns | No. | | Yards | Т | D | Long | Kick Returns | No. | | Yards | | TD | L | ong |
| Rodrigues Clark | 1 | | 9 | (| 0 | 9 | Kentrel Bullock | 1 | | 31 | | 0 | | 31 |
| Tackles | UA- | Α | Total | S | acks | TFL | Tackles | UA- | A | Total | 5 | Sacks | i | TFL |
| Hayes Puckett | 2-1 | | 3 | | 0.0 | 0.0 | James Miller | 1-3 | } | 4 | | 0.0 | | 1.0 |
| Dylan Lawrence | 1-1 | | 2 | | 0.0 | 0.0 | Khalil Jacobs | 2-2 | | 4 | | 0.0 | | 1.0 |
| Markel McLaurin | 2-0 |) | 2 | | 0.0 | 0.0 | Jalen Jordan | 1-1 | | 2 | | 0.0 | | 0.0 |
| Averie Habas | 1-0 |) | 1 | | 0.0 | 0.0 | Marquise Robinson | 1-1 | | 2 | | 0.0 | | 0.0 |
| Qtr Time Scoring | Play | | | | | | | | | | | | | V-I |
| 3rd 10:05 USA - #3 | | ardo 39 | yd FG, 10 | 0-47, 02 | 2:58 | | | | | | | | | 0-3 |
| 3rd 05:40 USM - #9 | | | • | | | | | | | | | | | 3-3 |
| 3rd 04:41 USA - #3 | | - | | | | 3-60, 00:53 | | | | | | | | 3-1 |
| | | - , | | | | | _ | | | | | | | ٠.٠ |



R10

R11

R12

4th Quarter

2-17 USM33 No Huddle-Shotgun #9 H.Edwards pass incomplete short left to #6 L.Jones.

3-17 USM33 No Huddle-Shotgun #9 H.Edwards pass intercepted by #55 M.Strong Jr. at USM31 QB hurried by #95 B.Higdon, End Of Play.

5 plays, 8 yards, 01:35

South Alabama drive starts at 14:45

1-10 USM31 No Huddle-Shotgun #7 G.Lopez pass incomplete short left broken up by #28 S.Bozeman.

2-10 USM31 No Huddle-Shotgun #29 M.Lee Jr. rush right for 11 yards gain to the USM20 (#93 J.Ratcliff; #29 H.Puckett), 1ST DOWN. R31 R32

1-10 USM20 No Huddle-Shotgun #7 G.Lopez rush left for 20 yards gain to the USM00 TOUCHDOWN, clock 13:47, 1ST DOWN.

USM03 #36 D.Guajardo kick attempt good (H: #87 J.Martin, LŠ: #28 T.Drosos).

Southern Miss. 3, South Alabama 55.

3 plays, 31 yards, 00:58

#37 J.Meeks kickoff 64 yards to the USM01 #0 R.Clark return 17 yards to the USM18 (#39 D.Hughes).

Southern Miss. drive starts at 13:41

- 1-10 USM18 No Huddle-Shotgun #3 F.Gore rush middle for 1 yard gain to the USM19 (#29 W.Miller; #90 C.Johnson Jr.).
- USM19 No Huddle-Shotgun #5 K.Clay rush middle for 2 yards gain to the USM21 (#20 L.Brooks).
- USM21 No Huddle-Shotgun #9 H.Edwards sacked for loss of 8 yards to the USM13 (#21 J.Norman). 3-7
- 4-15 USM13 #30 B.Lofton punt 42 yards to the USA45 #12 J.Pritchett return 5 yards to the USA50 (#3 J.Robinson; #20 C.Knox).

3 plays, -5 yards, 02:11

South Alabama drive starts at 11:30

(11:30) Timeout.

- 1-10 USA50 No Huddle-Shotgun #7 G.Lopez pass complete short right to #27 J.Hopper for 12 yards to the USM38, out of bounds at P33 USM38, 1ST DOWN.
- 1-10 USM38 No Huddle-Shotgun #33 D.Smith rush middle for 5 yards gain to the USM33 (#6 D.Lawrence; #18 J.Carr).
- USM33 No Huddle-Shotgun #21 J.Durr rush middle for 6 yards gain to the USM27 (#18 J.Carr), 1ST DOWN. R34 2-5
- 1-10 USM27 No Huddle-Shotgun #7 G.Lopez rush middle for 27 yards gain to the USM00 TOUCHDOWN nullified by penalty, clock 09:43 PENALTY USA Holding 10 yards from USM27 to USM37. NO PLAY.
- 1-20 USM37 No Huddle-Shotgun #21 J.Durr rush middle for 1 yard gain to the USM36 (#32 H.Maples).
- 2-19 USM36 No Huddle-Shotgun #21 J.Durr rush right for 13 yards gain to the USM23 (#14 Z.Franks).
- USM23 No Huddle-Shotgun #7 G.Lopez pass intercepted by #11 M.Daniels at USM06, End Of Play.

6 plays, 27 yards, 03:06

Southern Miss. drive starts at 08:24 1-10 USM06 No Huddle-Shotgun #5 K.Clay rush middle for 7 yards gain to the USM13 (#3 R.Hyatt Jr.; #15 C.Caldwell).

- USM13 Shotgun #5 K.Clay rush middle for 3 yards gain to the USM16 (#53 E.Sibley), 1ST DOWN.
- R9 Shotgun #5 K.Clay rush left for 7 yards gain to the USM23 (#19 D.Gamble), out of bounds. 1-10 USM16
- USM23 Shotgun #5 K.Clay rush right for 15 yards gain to the USM38 (#53 E.Sibley; #31 M.Harris), 1ST DOWN. 2-3
- Shotgun #5 K.Clay rush right for 11 yards gain to the USM49 (#18 R.Moss Jr.), 1ST DOWN. 1-10 USM38
- Shotgun #5 K.Clay rush middle for 3 yards gain to the USA48 (#18 R.Moss Jr.; #95 B.Higdon). 1-10 USM49
- Shotgun #0 R.Clark rush right for 3 yards gain to the USA45 (#20 L.Brooks). 2-7 USA48
- Shotgun #0 R.Clark rush left for 7 yards gain to the USA38 (#15 C.Caldwell; #18 R.Moss Jr.), 1ST DOWN. 3-4 USA45
- 1-10 USA38 Shotgun #5 K.Clay rush right for 7 yards gain to the USA31 (#30 C.Coleman III). Shotgun #5 K.Clay rush right for 2 yards gain to the USA29 (#12 J.Hickbottom; #90 C.Johnson Jr.). 2-3 USA31
- 3-1 USA29 Shotgun #5 K.Clay rush middle for 3 yards gain to the USA26 fumbled by #5 K.Clay at USA26 forced by #12 J.Hickbottom

recovered by USA #12 J.Hickbottom at USA26, End Of Play.

South Alabama drive starts at 00:38

(00:38) Timeout.

1-10 USA26 No Huddle-Shotgun #26 J.Carter rush middle for 8 yards gain to the USA34 (#6 D.Lawrence; #28 S.Bozeman).

1 plays, 8 yards, 00:38

11 plays, 68 yards, 07:46

| | | Time | | 1st D | owns | | Conve | rsions | | | |
|----------------|-------|-------|---|-------|------|---|-------|--------|---------|----------|-----------|
| Summary | Score | Poss | R | Р | X | Т | 3rd | 4td | Rushing | Passing | Penalties |
| Southern Miss. | 0 | 10:18 | 4 | 0 | 0 | 4 | 1-4 | 0-0 | 14-63 | 0-2-1-0 | 0-0 |
| South Alabama | 7 | 04:42 | 3 | 1 | 0 | 4 | 0-1 | 0-0 | 7-64 | 1-3-1-12 | 1-10 |





| FOURTH QUARTER | | | | | | | | US | SM | | | | USA | | |
|------------------------|---------|-------|--------|-----|------|----|------|-----------------|---------------|------|------|-----|--------|----|------|
| Score | | | | | | | | (|) | | | | 7 | | |
| FIRST DOWNS | | | | | | | | 4 | 4 | | | | 4 | | |
| RUSHES-YARDS (NE | ET) | | | | | | | 14- | -63 | | | | 7-64 | | |
| PASSING YDS (NET) |) | | | | | | | (|) | | | | 12 | | |
| Passes Cmp-Att-Int | | | | | | | | 0-2 | 2-1 | | | | 1-3-1 | | |
| TOTAL OFFENSE PL | _AYS-YA | RDS | | | | | | 16- | -63 | | | | 10-76 | | |
| Fumble Returns-Yards | 3 | | | | | | | 0- | -0 | | | | 0-0 | | |
| Punt Returns-Yards | | | | | | | | 0- | -0 | | | | 1-5 | | |
| Kickoff Returns-Yards | ; | | | | | | | 1-1 | 17 | | | | 0-0 | | |
| Interception Returns-Y | ards/ | | | | | | | 1- | -0 | | | | 1-0 | | |
| Punts (Number-Avg) | | | | | | | | 1-4 | 2.0 | | | | 0-0.0 | | |
| Fumbles-Lost | | | | | | | | 1- | -1 | | | | 0-0 | | |
| Penalties-Yards | | | | | | | | 0- | -0 | | | | 1-10 | | |
| Possession Time | | | | | | | | 10: | :18 | | | | 04:42 | | |
| Third-Down Conversion | ns | | | | | | | 1 o | of 4 | | | | 0 of 1 | | |
| Fourth-Down Convers | ions | | | | | | | 0 0 | of O | | | | 0 of 0 | | |
| Red-Zone Scores-Cha | ances | | | | | | | 0- | -0 | | | | 1-1 | | |
| | SOL | JTHEF | RN MIS | S. | | | | | SOUTH ALABAMA | | | | | | |
| Rushing | No. | Gain | Loss | Net | TD | Lg | Avg | Rushing | No. | Gain | Loss | Net | TD | Lg | Avg |
| Kenyon Clay | 10 | 60 | 0 | 60 | 0 | 15 | 6.0 | Jarvis Durr | 3 | 20 | 0 | 20 | 0 | 13 | 6.7 |
| Rodrigues Clark | 2 | 10 | 0 | 10 | 0 | 7 | 5.0 | Gio Lopez | 1 | 20 | 0 | 20 | 1 | 20 | 20.0 |
| Frank Gore | 1 | 1 | 0 | 1 | 0 | 1 | 1.0 | Marco Lee Jr. | 1 | 11 | 0 | 11 | 0 | 11 | 11.0 |
| Holman Edwards | 1 | 0 | 8 | -8 | 0 | 0 | -8.0 | Jonathon Carter | 1 | 8 | 0 | 8 | 0 | 8 | 8.0 |
| Passing | C-A- | l Y | 'ds | TD | Long | | Sack | Passing | C-A- | ·I Y | 'ds | TD | Long | | Sack |
| Halman Edwards | 0.0 | | ^ | ^ | | | 4 | Cia Lana | 10 | | 10 | ^ | 10 | | 0 |

Punting

| nusillig | NO. | Gaiii | LUSS | Met | טו | Ly | Avy |
|----------------------------------|----------|------------|------------|------|------|----------------|-----------|
| Kenyon Clay | 10 | 60 | 0 | 60 | 0 | 15 | 6.0 |
| Rodrigues Clark | 2 | 10 | 0 | 10 | 0 | 7 | 5.0 |
| Frank Gore | 1 | 1 | 0 | 1 | 0 | 1 | 1.0 |
| Holman Edwards | 1 | 0 | 8 | -8 | 0 | 0 | -8.0 |
| Passing | C-A-I | Y | ds | TD | Long | l | Sack |
| Holman Edwards | 0-2-1 | | 0 | 0 | 0 | | 1 |
| | | | | | | | |
| Receiving | TAR | No. | Yards | s YA | C. | TD | Long |
| Receiving Latreal Jones | TAR 1 | No. | Yards 0 | S YA | | TD 0 | Long 0 |
| | 1 1 | | | |) | | |
| Latreal Jones | 1 | 0 | 0 | C | | 0 | 0 |
| Latreal Jones Jakarius Caston | 1 | 0 | 0 | C | ıg | 0 | 0 |

| Kick Returns | No. | Yards | TD | Long |
|----------------------|------|-------|-------|------|
| Rodrigues Clark | 1 | 17 | 0 | 17 |
| Tackles | UA-A | Total | Sacks | TFL |
| Dylan Lawrence | 0-2 | 2 | 0.0 | 0.0 |
| Josh Carr | 1-1 | 2 | 0.0 | 0.0 |
| Cameron Knox | 0-1 | 1 | 0.0 | 0.0 |
| Hayes Maples | 1-0 | 1 | 0.0 | 0.0 |
| Qtr Time Scoring Pla | ay | | | |

| Rushing | No. | Gain | Loss | Net | TD | Lg | Avg |
|-----------------|-------|------|------|-----|------|----|------|
| Jarvis Durr | 3 | 20 | 0 | 20 | 0 | 13 | 6.7 |
| Gio Lopez | 1 | 20 | 0 | 20 | 1 | 20 | 20.0 |
| Marco Lee Jr. | 1 | 11 | 0 | 11 | 0 | 11 | 11.0 |
| Jonathon Carter | 1 | 8 | 0 | 8 | 0 | 8 | 8.0 |
| Passing | C-A-I | ١ | /ds | TD | Long | I | Sack |
| Gio Lopez | 1-3-1 | | 12 | 0 | 12 | | 0 |
| Receiving | TAR | No. | Yard | s Y | AC ' | TD | Long |
| Jacob Hopper | 2 | 1 | 12 | | 5 | 0 | 12 |

| Punt Returns | No. | Yards | TD | Long |
|------------------|-----|-------|----|------|
| Jamaal Pritchett | 1 | 5 | 0 | 5 |
| Kick Returns | No. | Yards | TD | Long |

Avg

Long

Yds

No.

| Tackles | UA-A | Total | Sacks | TFL |
|---------------------|------|-------|-------|-----|
| RJ Moss Jr. | 1-2 | 3 | 0.0 | 0.0 |
| Carlos Johnson Jr. | 0-2 | 2 | 0.0 | 0.0 |
| Chrystyile Caldwell | 0-2 | 2 | 0.0 | 0.0 |
| Emauri Sibley | 1-1 | 2 | 0.0 | 0.0 |
| | | | | V-H |

4th 13:47 USA - #7 G.Lopez 20 yd rush (#36 D.Guajardo kick), 3-31, 00:58

0-7

In20

TB

