

### SCORE BY QUARTERS

Team	1st	2nd	3rd	4th	Total
Oregon St.	7	3	0	14	24
Arizona	3	7	3	14	27

#### SCORING SUMMARY

Qtr	Time	Scoring Play	V-H
1st	08:28	OSU - #88 J.Velling 22 yd pass from #5 D.Uiagalelei (#36 A.Sappington kick), 12-75, 06:32	7-0
1st	01:34	ARIZ - #33 T.Loop 51 yd FG, 14-41, 06:54	7-3
2nd	10:32	ARIZ - #4 T.McMillan 7 yd pass from #11 N.Fifita (#33 T.Loop kick), 7-94, 03:22	7-10
2nd	05:13	OSU - #36 A.Sappington 35 yd FG, 9-61, 05:12	10-10
3rd	11:27	ARIZ - #33 T.Loop 25 yd FG, 9-67, 03:33	10-13
4th	14:47	OSU - #7 S.Bolden 8 yd rush (#36 A.Sappington kick), 9-80, 04:02	17-13
4th	08:46	ARIZ - #6 M.Wiley 40 yd pass from #11 N.Fifita (#33 T.Loop kick), 2-40, 00:45	17-20
4th	02:22	ARIZ - #6 M.Wiley 3 yd pass from #11 N.Fifita (#33 T.Loop kick), 10-55, 05:20	17-27
4th	01:38	OSU - #16 J.Valsin III 20 yd pass from #5 D.Uiagalelei (#36 A.Sappington kick), 4-75, 00:44	24-27

### TIME DETAILS

Kickoff time: 07:40 PM End of Game: 10:49 PM Total elapsed: 03:09

### OFFICIALS

Referee: Chris Wiggins Umpire: Bryan Hay Linesman: Henrietta Powell Line judge: Bob Day Back judge: John Morton Field judge: Michael Hall Side judge: JB Garza Center judge: Toby Johnson

#### WEATHER

Weather: Clear 74 F Wind: South East





# FULL GAME

# OREGON ST.

RUSHING	No.	Gain	Loss	Net	TD	Lg	Avg
Damien Martinez	14	89	2	87	0	17	6.2
Deshaun Fenwick	4	15	0	15	0	5	3.8
DJ Uiagalelei	6	18	8	10	0	13	1.7
Atticus Sappington	1	9	0	9	0	9	9.0
Aidan Chiles	2	8	0	8	0	8	4.0
Silas Bolden	2	8	6	2	1	8	1.0
Totals:	29	147	16	131	1	17	4.5

PASSING		C-A	\-I	Yds	TD	Lo	ong	Sack
DJ Uiagalelei		16-3	0-0	218	2	;	32	1
Aidan Chiles		2-3	-0	58	0	4	52	0
	Totals:	18-3	3-0	276	2	;	52	1
RECEIVING		TAR	No.	Yard	s Y/	AC	TD	Long
Jack Velling		7	5	71	8	3	1	22
Silas Bolden		6	5	66	2	1	0	32
Jimmy Valsin III		3	3	54	1	3	1	20
Anthony Gould		6	2	58	(	)	0	52
Deshaun Fenwick		1	1	11	1	5	0	11
Jesiah Irish		3	1	8	:	3	0	8
Damien Martinez		4	1	8	-	1	0	8
Rweha Munyagi Jr.		1	0	0	(	)	0	0
Jermaine Terry II		1	0	0	(	)	0	0
	Totals:	32	18	276	6	1	2	52
PUNTING		No.	Yds	Avg	Lo	ng	In20	ТВ
Josh Green		4	170	42.5	4	8	1	1
	Totals:	4	170	42.5	4	8	1	1

RETURNS	Punt			I	Kickof	f	Intercept		
	No	Yds	Lg	No	Yds	Lg	No	Yds	Lg
Silas Bolden	1	8	16	1	19	19	0	0	0
John McCartan	0	0	0	0	0	0	1	0	0
Totals:	1	8	16	1	19	19	1	0	0
FIELD GOALS	-	Qtr	т	ime	Dist		Result		
Atticus Sappington			2nd	0	5:13	3	5	GOC	D

KICKOFFS	No.	Yard	s .	Avg	тв	OB
Atticus Sappington	4	260		65.0		0
ALL-PURPOSE	Rush	Rcv	KR	PR	IR	Total
Damien Martinez	87	8	0	0	0	95
Silas Bolden	2	66	19	8	0	95
Jack Velling	0	71	0	0	0	71
Anthony Gould	0	58	0	0	0	58
FUMBLES						

Oregon St. - Silas Bolden 2-0, Aidan Chiles 1-0

Arizona - None

# ARIZONA

RUSHING		No.	Gain	Loss	Net	TD	Lg	Avg
Jonah Coleman		11	55	0	55	0	19	5.0
DJ Williams		8	51	0	51	0	15	6.4
Rayshon Luke		2	6	0	6	0	5	3.0
Jacob Cowing		1	4	0	4	0	4	4.0
Michael Wiley		2	0	0	0	0	0	0.0
TEAM		1	0	1	-1	0	0	-1.0
Noah Fifita		5	3	30	-27	0	3	-5.4
	Totals:	30	119	31	88	0	19	2.9
PASSING		С	-A-I	Yds	TD	Lon	g	Sack
Noah Fifita		25	-32-1	275	3	40		4
	Totals:	25	-32-1	275	3	40		4

RECEIVING	TAR	No.	Yards	YAC	TD	Long
Tetairoa McMillan	11	8	80	45	1	25
Jacob Cowing	7	6	36	30	0	14
Michael Wiley	5	5	58	56	2	40
Tanner McLachlan	4	3	33	30	0	16
Malachi Riley	1	1	40	4	0	40
Kevin Green Jr.	1	1	26	17	0	26
Jonah Coleman	1	1	2	5	0	2
Montana Lemonious-Craig	1	0	0	0	0	0
Totals:	31	25	275	187	3	40

PUNTING			No.	Yds	Avg	Loi	ng	In20	тв
Kyle Ostendorp				54	54.0	54	4	0	0
Noah Fifita			1	49	49.0	49	9	1	0
	Tot	als:	2	103	51.5	54	4	1	0
RETURNS		Punt			Kickof	f	Intercept		
	No	Yds	Lg	No	Yds	Lg	No	Yds	Lg
Jacob Cowing	2	36	20	0	0	0	0	0	0
Totals:	2	36	20	0	0	0	0	0	0

FIELD GOALS	Qtr	Tim	e	Dist	R	esult	
Tyler Loop	1st	01:3	34	51	G	OOD	
Tyler Loop	3rd	11:2	27	25	G	OOD	
KICKOFFS	No.	Yard	s	Avg	тв	OB	
Tyler Loop	6	387		64.5	5	0	
ALL-PURPOSE	Rush	Rcv	KR	PR	IR	Total	
Tetairoa McMillan	0	80	0	0	0	80	
	v	00	0	0	0	00	
Jacob Cowing	4	36	0	36	0	76	
Jacob Cowing Michael Wiley	-		-	-	-		





FULL GAME	OSU	ARIZ
FIRST DOWNS	23	21
Rushing	9	10
Passing	14	10
Penalty	0	1
NET YARDS RUSHING	131	88
Rushing Attempts	29	30
Average Per Rush	4.5	2.9
Rushing Touchdowns	1	0
Yards Gained Rushing	147	119
Yards Lost Rushing	16	31
NET YARDS PASSING	276	275
Completions-Attempts-Int	18-33-0	25-32-1
Average Per Attempt	8.4	8.6
Average Per Completion	15.3	11.0
Passing Touchdowns	2	3
TOTAL OFFENSE YARDS	407	363
Total offense plays	62	62
Average Gain Per Play	6.6	5.9
Fumbles: Number-Lost	3-0	0-0
Penalties: Number-Yards	2-20	4-20
PUNTS-YARDS	4-170	2-103
Average Yards Per Punt	42.5	51.5
Net Yards Per Punt	28.5	47.5
Inside 20	1	1
50+ Yards	0	1
Touchbacks	1	0
Fair catch	0	0
KICKOFF-YARDS	4-260	6-387
Average Yards Per Kickoff	65.0	64.5
Net Yards Per Kickoff	40	40.5
Touchbacks	40	40.3 5
	0	0
Fair Catch Yards Punt returns: Number-Yards-TD	1-8-0	-
	8.0	2-36-0 18.0
Average Per Return Kickoff returns: Number-Yds-TD	1-19-0	0-0-0
Average Per Return	19.0	0.0
Interceptions: Number-Yds-TD	1-0-0	0-0-0
Fumble Returns: Number-Yds-TD	0-0-0	0-0-0
Miscellaneous Yards	0	0
Possession Time	29:14	30:46
1st Quarter	08:06	06:54
2nd Quarter	08:12	06:48
3rd Quarter	08:27	06:33
4th Quarter	04:29	10:31
Third-Down Conversions	6-12	5-11
Fourth-Down Conversions	0-0	1-1
Red-Zone Scores-Chances	3-4	3-3
Touchdowns	2-4	2-3
Field goals	1-4	1-3
Sacks By: Number-Yards	4-30	1-8
PAT Kicks	3-3	3-3
2Pts Conversions	0-0	0-0
Field Goals	1-1	2-2
Points off Turnover	0	0





# FULL GAME OREGON ST.

#	Name	Solo	Ast	Total	Sacks-Yds	TFL-Yds	FF	FR-Yds	Int-Yds	BrUp	Blks	QBH
5	Easton Mascarenas-Arnold	5	5	10	1.0-10	1.0-10	0	0-0	0-0	0	0	0
0	Akili Arnold	4	4	8	0.0-0	0.0-0	0	0-0	0-0	0	0	0
2	Calvin Hart Jr.	3	3	6	1.0-4	1.0-4	0	0-0	0-0	0	0	0
28	Kitan Oladapo	2	4	6	0.0-0	0.0-0	0	0-0	0-0	1	0	0
23	Jermod McCoy	1	5	6	0.0-0	0.0-0	0	0-0	0-0	0	0	0
24	Jack Kane	1	5	6	0.0-0	0.0-0	0	0-0	0-0	0	0	0
4	Jaden Robinson	4	1	5	0.0-0	0.0-0	0	0-0	0-0	1	0	0
8	Sione Lolohea	2	2	4	0.0-0	0.0-0	0	0-0	0-0	0	0	0
95	Joe Golden	2	2	4	1.0-4	1.0-4	0	0-0	0-0	0	0	0
6	John McCartan	1	3	4	0.0-0	0.0-0	0	0-0	1-0	0	0	0
27	Andre Jordan	3	0	3	0.0-0	0.0-0	0	0-0	0-0	0	0	0
10	Andrew Chatfield	2	1	3	1.0-12	1.0-12	0	0-0	0-0	0	0	0
82	Cory Stover	1	1	2	0.0-0	0.0-0	0	0-0	0-0	0	0	0
52	James Rawls	1	0	1	0.0-0	0.0-0	0	0-0	0-0	0	0	0
45	Semisi Saluni	1	0	1	0.0-0	0.0-0	0	0-0	0-0	0	0	0
63	Luka Vincic	1	0	1	0.0-0	0.0-0	0	0-0	0-0	0	0	0
	Totals	34	36	70	4.0-30	4.0-30	0	0-0	1-0	2	0	0
AR	ZONA											
#	Name	Solo	Ast	Total	Sacks-Yds	TFL-Yds	FF	FR-Yds	Int-Yds	BrUp	Blks	QBH
9	Gunner Maldonado	7	3	10	0.0-0	0.0-0	0	0-0	0-0	0	0	0

# Name		5010	ASI	Total	Sacks-rus	IFL-TOS	ГГ	rn-ras	int-ras	вгор	DIKS	QDR
9 Gunner Maldonade	C	7	3	10	0.0-0	0.0-0	0	0-0	0-0	0	0	0
5 Jacob Manu		4	4	8	0.0-0	0.5-1	0	0-0	0-0	1	0	2
43 Dalton Johnson		6	1	7	0.0-0	0.0-0	0	0-0	0-0	0	0	0
10 Justin Flowe		2	3	5	0.0-0	0.5-1	0	0-0	0-0	0	0	0
23 Tacario Davis		4	0	4	0.0-0	0.0-0	0	0-0	0-0	3	0	0
46 Ta'ita'i Uiagalelei		2	2	4	0.0-0	1.0-6	0	0-0	0-0	0	0	2
45 Bill Norton		1	3	4	0.0-0	0.0-0	0	0-0	0-0	1	0	0
7 Ephesians Prysoc	k	3	0	3	0.0-0	0.0-0	0	0-0	0-0	1	0	0
2 Treydan Stukes		2	1	3	0.0-0	0.0-0	0	0-0	0-0	1	0	0
11 Taylor Upshaw		1	2	3	1.0-8	1.0-8	0	0-0	0-0	0	0	0
92 Tyler Manoa		1	0	1	0.0-0	0.0-0	0	0-0	0-0	0	0	0
14 DJ Warnell Jr.		1	0	1	0.0-0	0.0-0	0	0-0	0-0	0	0	0
50 Sio Nofoagatoto'a		1	0	1	0.0-0	0.0-0	0	0-0	0-0	0	0	0
98 Tiaoalii Savea		0	1	1	0.0-0	0.0-0	0	0-0	0-0	0	0	1
44 Jeremy Mercier		0	1	1	0.0-0	0.0-0	0	0-0	0-0	0	0	0
13 Martell Irby		0	1	1	0.0-0	0.0-0	0	0-0	0-0	0	0	0
	Totals	35	22	57	1.0-8	3.0-16	0	0-0	0-0	7	0	5





### OREGON ST.

ARIZONA
---------

Pos	##	OFFENSE	Pos	##	OFFENSE
WR	2	Gould, Anthony	QB	11	Fifita, Noah
QB	5	Uiagalelei, DJ	WR	2	Cowing, Jacob
OL	58	Bloomfield, Heneli	RB	3	Coleman, Jonah
RB	6	Martinez, Damien	WR	4	McMillan, Tetairoa
OL	61	Miller, Tanner	WR	5	Lemonious-Craig, Montana
OL	67	Gray, Joshua	OL	65	Magnuson, Leif
OL	70	Levengood, Jake	OL	71	Savaiinaea, Jonah
OL	75	Fuaga, Taliese	OL	72	Moe, Wendell
WR	8	Munyagi Jr., Rweha	OL	75	Baker, Josh
TE	84	Terry II, Jermaine	OL	77	Morgan, Jordan
TE	88	Velling, Jack	TE	85	Miranda, Roberto
Pos	##	DEFENSE	Pos	##	DEFENSE
Pos DB	<b>##</b> 0	DEFENSE Arnold, Akili	Pos LB	<b>##</b> 10	DEFENSE Flowe, Justin
					-
DB	0	Arnold, Akili	LB	10	Flowe, Justin
DB LB	0 2	Arnold, Akili Hart Jr., Calvin	LB DE	10 11	Flowe, Justin Upshaw, Taylor
DB LB DB	0 2 23	Arnold, Akili Hart Jr., Calvin McCoy, Jermod	LB DE DB	10 11 2	Flowe, Justin Upshaw, Taylor Stukes, Treydan
DB LB DB DB	0 2 23 24	Arnold, Akili Hart Jr., Calvin McCoy, Jermod Kane, Jack	LB DE DB CB	10 11 2 23	Flowe, Justin Upshaw, Taylor Stukes, Treydan Davis, Tacario
DB LB DB DB DB	0 2 23 24 28	Arnold, Akili Hart Jr., Calvin McCoy, Jermod Kane, Jack Oladapo, Kitan	LB DE DB CB DB	10 11 2 23 43	Flowe, Justin Upshaw, Taylor Stukes, Treydan Davis, Tacario Johnson, Dalton
DB LB DB DB DB DB	0 2 23 24 28 4	Arnold, Akili Hart Jr., Calvin McCoy, Jermod Kane, Jack Oladapo, Kitan Robinson, Jaden	LB DE DB CB DB DL	10 11 2 23 43 45	Flowe, Justin Upshaw, Taylor Stukes, Treydan Davis, Tacario Johnson, Dalton Norton, Bill
DB LB DB DB DB DB LB	0 2 23 24 28 4 5	Arnold, Akili Hart Jr., Calvin McCoy, Jermod Kane, Jack Oladapo, Kitan Robinson, Jaden Mascarenas-Arnold, Easton	LB DE DB CB DB DL LB	10 11 2 23 43 45 5	Flowe, Justin Upshaw, Taylor Stukes, Treydan Davis, Tacario Johnson, Dalton Norton, Bill Manu, Jacob
DB LB DB DB DB DB LB DL	0 2 23 24 28 4 5 52	<ul> <li>Arnold, Akili</li> <li>Hart Jr., Calvin</li> <li>McCoy, Jermod</li> <li>Kane, Jack</li> <li>Oladapo, Kitan</li> <li>Robinson, Jaden</li> <li>Mascarenas-Arnold, Easton</li> <li>Rawls, James</li> </ul>	LB DE DB CB DB DL LB CB	10 11 2 23 43 45 5 7	Flowe, Justin Upshaw, Taylor Stukes, Treydan Davis, Tacario Johnson, Dalton Norton, Bill Manu, Jacob Prysock, Ephesians

#### Oregon St.

0-Chiles, Aidan, 1-Fenwick, Deshaun, 10-Chatfield, Andrew, 13-Irish, Jesiah, 16-Valsin III, Jimmy, 27-Jordan, Andre, 31-Walker, Max, 36-Sappington, Atticus, 37-Green, Josh, 45-Saluni, Semisi, 48-Black, Dylan, 63-Vincic, Luka, 7-Bolden, Silas, 82-Stover, Cory

#### Arizona

0-Green Jr., Kevin, 10-Riley, Malachi, 12-Smith, Genesis, 13-Irby, Martell, 14-Warnell Jr., DJ, 15-Heimuli, Daniel, 16-Jones, AJ, 19-Ostendorp, Kyle, 21-Luke, Rayshon, 24-Celestine, Jai-Ayviauynn, 25-Parish, Arian, 26-Clark, Jaden, 27-Uhrich, Will, 28-Bombata, Nazar, 3-Wyatt, Dylan, 33-Loop, Tyler, 40-Allen, Ammon, 44-Mercier, Jeremy, 46-Uiagalelei, Ta'ita'i, 50-Nofoagatoto'a, Sio, 57-Ward, Anthony, 58-Langi, Sam, 6-Wiley, Michael, 6-Brown, Taye, 64-MacKellar, Seth, 8-Williams, DJ, 84-McLachlan, Tanner, 87-Powell, Tyler, 88-Burnett, Keyan, 93-Kongaika, Jacob, 98-Savea, Tiaoalii, 99-Davis II, Russell





# OREGON ST.

			Drive Star	ted		Drive E	Consu	imed	
Team	Qtr	Spot	Time	Obtained	Spot	Time	How lost	PI - Yds	TOP
OSU	1st	OSU25	15:00	Kickoff	ARIZ00	08:28	*TOUCHDOWN	12 - 75	06:32
OSU		OSU25	01:34	Kickoff	ARIZ40	13:54	Punt	6 - 35	02:40
OSU	2nd	OSU22	10:25	Kickoff	ARIZ17	05:13	*FIELD GOAL	9 - 61	05:12
OSU		ARIZ48	01:47	Interception	ARIZ07	00:00	End of half	8 - 41	01:47
OSU	3rd	OSU25	11:27	Kickoff	ARIZ48	06:49	Punt	7 - 27	04:38
OSU		OSU20	03:49	Punt	ARIZ00	14:47	<b>*TOUCHDOWN</b>	9 - 80	04:02
OSU	4th	OSU05	11:59	Punt	OSU18	09:31	Punt	5 - 13	02:28
OSU		OSU25	08:46	Kickoff	OSU25	07:42	Punt	3 - 0	01:04
OSU		OSU25	02:22	Kickoff	ARIZ00	01:38	<b>*TOUCHDOWN</b>	4 - 75	00:44
Orogon St			~	1 02	02	04	LH	Цņ	Total

Oregon St.	Q1	Q2	Q3	Q4	H1	H2	Total
Time of possession	08:06	08:12	08:27	04:29	16:18	12:56	29:14
3rd down conversions	3-4	2-4	1-2	0-2	5-8	1-4	6-12
Average field position	OSU25	OSU37	OSU23	OSU18	OSU31	OSU20	OSU25
4th down conversions	0-0	0-0	0-0	0-0	0-0	0-0	0-0

### ARIZONA

			Drive Starte	ed		Drive E	Ended	Consumed		
Team	Qtr	Spot	Time	Obtained	Spot	Time	How lost	PI - Yds	TOP	
ARIZ	1st	ARIZ25	08:28	Kickoff	OSU34	01:34	*FIELD GOAL	14 - 41	06:54	
ARIZ	2nd	ARIZ06	13:54	Punt	OSU00	10:32	<b>*TOUCHDOWN</b>	7 - 94	03:22	
ARIZ		ARIZ25	05:13	Kickoff	ARIZ47	01:47	Interception	6 - 22	03:26	
ARIZ	3rd	ARIZ25	15:00	Kickoff	OSU08	11:27	*FIELD GOAL	9 - 67	03:33	
ARIZ		ARIZ20	06:49	Punt	ARIZ34	03:49	Punt	6 - 14	03:00	
ARIZ	4th	ARIZ25	14:47	Kickoff	ARIZ46	11:59	Punt	6 - 21	02:48	
ARIZ		OSU40	09:31	Punt	OSU00	08:46	<b>*TOUCHDOWN</b>	2 - 40	00:45	
ARIZ		ARIZ45	07:42	Punt	OSU00	02:22	<b>*TOUCHDOWN</b>	10 - 55	05:20	
ARIZ		OSU48	01:34	Kickoff	OSU39	00:00	End of half	4 - 9	01:34	
			-			-				

Arizona	Q1	Q2	Q3	Q4	H1	H2	Total
Time of possession	06:54	06:48	06:33	10:31	13:42	17:04	30:46
3rd down conversions	2-4	1-2	0-2	2-3	3-6	2-5	5-11
Average field position	ARIZ25	ARIZ16	ARIZ23	ARIZ46	ARIZ19	ARIZ38	ARIZ31
4th down conversions	1-1	0-0	0-0	0-0	1-1	0-0	1-1





			Drive Star	ted		Drive E	inded	Consumed		
Team	Qtr	Spot	Time	Obtained	Spot	Time	How lost	PI - Yds	TOP	
OSU	1st	OSU25	15:00	Kickoff	ARIZ00	08:28	*TOUCHDOWN	12 - 75	06:32	
ARIZ		ARIZ25	08:28	Kickoff	OSU34	01:34	*FIELD GOAL	14 - 41	06:54	
OSU		OSU25	01:34	Kickoff	ARIZ40	13:54	Punt	6 - 35	02:40	
ARIZ	2nd	ARIZ06	13:54	Punt	OSU00	10:32	<b>*TOUCHDOWN</b>	7 - 94	03:22	
OSU		OSU22	10:25	Kickoff	ARIZ17	05:13	*FIELD GOAL	9 - 61	05:12	
ARIZ		ARIZ25	05:13	Kickoff	ARIZ47	01:47	Interception	6 - 22	03:26	
OSU		ARIZ48	01:47	Interception	ARIZ07	00:00	End of half	8 - 41	01:47	
ARIZ	3rd	ARIZ25	15:00	Kickoff	OSU08	11:27	*FIELD GOAL	9 - 67	03:33	
OSU		OSU25	11:27	Kickoff	ARIZ48	06:49	Punt	7 - 27	04:38	
ARIZ		ARIZ20	06:49	Punt	ARIZ34	03:49	Punt	6 - 14	03:00	
OSU		OSU20	03:49	Punt	ARIZ00	14:47	<b>*TOUCHDOWN</b>	9 - 80	04:02	
ARIZ	4th	ARIZ25	14:47	Kickoff	ARIZ46	11:59	Punt	6 - 21	02:48	
OSU		OSU05	11:59	Punt	OSU18	09:31	Punt	5 - 13	02:28	
ARIZ		OSU40	09:31	Punt	OSU00	08:46	<b>*TOUCHDOWN</b>	2 - 40	00:45	
OSU		OSU25	08:46	Kickoff	OSU25	07:42	Punt	3 - 0	01:04	
ARIZ		ARIZ45	07:42	Punt	OSU00	02:22	<b>*TOUCHDOWN</b>	10 - 55	05:20	
OSU		OSU25	02:22	Kickoff	ARIZ00	01:38	<b>*TOUCHDOWN</b>	4 - 75	00:44	
ARIZ		OSU48	01:34	Kickoff	OSU39	00:00	End of half	4 - 9	01:34	



# **1st Quarter**

		1st Quarter	
Arizo	na wins t	oss and defers; OSU will receive; ARI will defend South end-zone.	
		(15:00) #33 T.Loop kickoff 65 yards to the OSU00, Touchback.	
		ive starts at 15:00	
		(14:59) #6 D.Martinez rush right for 5 yards gain to the OSU30 (#45 B.Norton; #11 T.Upshaw). (14:14) Shotgun #5 D.Uiagalelei pass complete short right to #2 A.Gould for 6 yards to the OSU36 (#23 T.Davis), 1ST DOWN.	P1
		(13:44) #5 D.Uiagalelei rush right for 0 yards to the OSU36 (#5 J.Manu), out of bounds.	
	OSU36 OSU40	(13:16) #6 D.Martinez rush left for 4 yards gain to the OSU40 (#46 T.Uiagalelei; #98 T.Savea). (12:37) Shotgun #5 D.Uiagalelei pass complete short right to #13 J.Irish for 8 yards to the OSU48 (#23 T.Davis), 1ST	P2
1-10		DOWN. (11:59) #6 D.Martinez rush middle for 3 yards gain to the ARIZ49 (#46 T.Uiagalelei).	
2-7		(11:16) Shotgun #5 D.Uiagalelei pass incomplete short left to #6 D.Martinez.	
3-7		(11:12) Shotgun #5 D.Uiagalelei pass complete short middle to #7 S.Bolden for 16 yards to the ARIZ33 (#9 G.Maldonado),	P3
1-10	481733	out of bounds, 1ST DOWN. (10:28) #1 D.Fenwick rush left for 3 yards gain to the ARIZ30 (#92 T.Manoa).	
2-7	ARIZ30	(09:43) #1 D.Fenwick rush right for 5 yards gain to the ARIZ25 (#5 J.Manu; #9 G.Maldonado).	
		(09:05) #1 D.Fenwick rush right for 3 yards gain to the ARIZ22 (#5 J.Manu), 1ST DOWN.	R4
#70 .	J.Levengo	bod injured on the play.	
1-10		(08:33) Shotgun #5 D.Uiagalelei pass complete deep middle to #88 J.Velling for 22 yards to the ARIZ00 TOUCHDOWN, clock 08:28, 1ST DOWN.	P5
	ARIZ03	#36 A.Sappington kick attempt good (H: #37 J.Green, LS: #48 D.Black).	
		Oregon St. 7, Arizona 0.	
		12 plays, 75 yards, 06:32	
Arizo	na driva	(08:28) #36 A.Sappington kickoff 65 yards to the ARIZ00, Touchback. starts at 08:28	
		(08:27) Shotgun #11 N.Fifita pass complete short right to #2 J.Cowing for 7 yards to the ARIZ32 (#5 E.Mascarenas-Arnold).	
		(08:03) No Huddle #3 J.Coleman rush left for 2 yards gain to the ARIZ34 (#52 J.Rawls).	
3-1	ARIZ34	(07:26) Shotgun #3 J.Coleman rush middle for 2 yards gain to the ARIZ36 (#8 S.Lolohea), 1ST DOWN.	R1
1-10	ARIZ36	(06:46) Shotgun #11 N.Fifita pass complete short left to #6 M.Wiley for 9 yards to the ARIZ45 (#6 J.McCartan).	
2-1		(06:07) #6 M.Wiley rush middle for 0 yards to the ARIZ45 (#28 K.Oladapo).	_
3-1		(05:35) Shotgun #11 N.Fifita pass complete short right to #4 T.McMillan for 4 yards to the ARIZ49 (#23 J.McCoy; #6 J.McCartan), 1ST DOWN.	P2
		(04:53) Shotgun #8 D.Williams rush right for 1 yard gain to the ARIZ50 (#5 E.Mascarenas-Arnold; #23 J.McCoy).	
2-9 3-9		(04:16) Shotgun #11 N.Fifita pass incomplete deep right to #84 T.McLachlan. (04:12) Shotgun #11 N.Fifita pass complete short right to #84 T.McLachlan for 8 yards to the OSU42 (#5 E.Mascarenas-	
3-9	ANIZOU	Arnold; #23 J.McCoy). (03:47) Timeout by ARI.	
4-1	OSU42	(03:46) #11 N.Fifita pass complete short right to #4 T.McMillan for 3 yards to the OSU39 (#5 E.Mascarenas-Arnold; #23	P3
1 10	001100	J.McCoy), 1ST DOWN.	
1-10 2-9	OSU39 OSU38	(03:04) Shotgun #21 R.Luke rush left for 1 yard gain to the OSU38 (#5 E.Mascarenas-Arnold).	
2-9 3-5	OSU38 OSU34	(02:27) Shotgun #2 J.Cowing rush right for 4 yards gain to the OSU34 (#28 K.Oladapo), out of bounds. (01:47) Shotgun #11 N.Fifita pass incomplete short left.	
0-0	00004	(01:40) Timeout by ARI.	
4-5	OSU34	(01:34) #33 T.Loop field goal attempt from 51 yards GOOD (H: #19 K.Ostendorp, LS: #64 S.MacKellar), clock 01:34.	<u>.</u>
		Oregon St. 7, Arizona 3.	
		14 plays, 41 yards, 06:54	
0		(01:34) #33 T.Loop kickoff 65 yards to the OSU00, Touchback.	
		ive starts at 01:34 (01:32) #5 D Llipsolalai page complete chart right to #99 L Valling for 12 yords to the OSL127 (#42 D, Johnson), 1ST DOWN	DC
		(01:33) #5 D.Uiagalelei pass complete short right to #88 J.Velling for 12 yards to the OSU37 (#43 D.Johnson), 1ST DOWN. (01:00) #6 D.Martinez rush middle for 15 yards gain to the ARIZ48 (#9 G.Maldonado), 1ST DOWN.	P6 R7
1-10	ARIZ48	(00:15) #6 D.Martinez rush right for 16 yards gain to the ARIZ32 (#9 G.Maldonado), 1ST DOWN.	R8
		(14.11) Time aut hu Chul	

1-10 ARIZ48 (00:15) #6 D.Martinez rush right for 16 yards gain to the ARIZ32 (#9 G.Maldonado), 1ST DOWN. (14:11) Timeout by OSU.

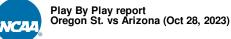
		Time		1st D	owns		Conve	ersions			
Summary	Score	Poss	R	Р	Х	т	3rd	4td	Rushing	Passing	Penalties
Oregon St.	7	08:06	3	5	0	8	3-3	0-0	9-54	5-6-0-64	0-0
Arizona	3	06:54	1	2	0	3	2-4	1-1	6-10	5-7-0-31	0-0





FIRST QUARTER					<u> </u>	<u> </u>			OSU			<u>.</u>	ARIZ	<u>'</u>	
Score									7				3		
FIRST DOWNS									8				3		
RUSHES-YARDS (NET	<b>[</b> )								9-54				6-10	i i	
PASSING YDS (NET)									64				31		
Passes Cmp-Att-Int									5-6-0				5-7-0	)	
TOTAL OFFENSE PLA	AYS-YA	RDS							15-118				13-41	1	
Fumble Returns-Yards									0-0				0-0		
Punt Returns-Yards									0-0				0-0		
Kickoff Returns-Yards									0-0				0-0		
Interception Returns-Ya	ards								0-0				0-0		
Punts (Number-Avg)									0-0.0				0-0.0	)	
Fumbles-Lost									0-0				0-0		
Penalties-Yards									0-0				0-0		
Possession Time									08:06				06:54	1	
Third-Down Conversion	s								3 of 3				2 of 4	4	
Fourth-Down Conversio	ns								0 of 0				1 of <sup>-</sup>	1	
Red-Zone Scores-Chan	ces								0-0				0-0		
	0	REGO	N ST.							ARIZO	ONA				
Rushing	No.	Gain	Loss	Net	TD	Lg	Avg	Rushing	No.	Gain	Loss	Net	TD	Lg	
Damien Martinez	5	43	0	43	0	16	8.6	Jonah Coleman	2	4	0	4	0	2	
Deshaun Fenwick	3	11	0	11	0	5	3.7	Jacob Cowing	1	4	0	4	0	4	
DJ Uiagalelei	1	0	0	0	0	0	0.0	DJ Williams	1	1	0	1	0	1	
								Rayshon Luke	1	1	0	1	0	1	
Passing	C-A-	I Ye	ds T	D	Long		Sack	Passing	C-A-	Y	′ds 1	D	Long	J	S
DJ Uiagalelei	5-6-0	) 6	64 <sup>-</sup>	1	22		0	Noah Fifita	5-7-0	) ;	31	0	9		
Receiving	TAR	No.	Yards	YA	AC 1	TD	Long	Receiving	TAR	No.	Yards	Y/	AC	TD	L
Jack Velling	2	2	34	5	5	1	22	Tetairoa McMillan	2	2	7	7	7	0	
Silas Bolden	1	1	16	3	3	0	16	Michael Wiley	1	1	9	8	3	0	
Jesiah Irish	1	1	8	3	3	0	8	Tanner McLachlan	2	1	8	1	1	0	
Anthony Gould	1	1	6	(	)	0	6	Jacob Cowing	1	1	7	7	7	0	
Punting	No.	Yds	Avg	Lor	ng	In20	тв	Punting	No.	Yds	Avg	Lor	ng	In20	
Punt Returns	No.		Yards		TD	L	ong	Punt Returns	No.		Yards		TD	L	Loi
Kick Returns	No.		Yards		TD	L	ong	Kick Returns	No.		Yards		TD	L	Lo
Tackles		UA-A	Tota	I	Sacks	S	TFL	Tackles	UA-	Α	Total	:	Sacks		
Easton Mascarenas-Arr	nold	2-3	5		0.0		0.0	Gunner Maldonado	3-1		4		0.0		
Jermod McCoy		0-4	4		0.0		0.0	Jacob Manu	2-1		3		0.0		
John McCartan		1-1	2		0.0		0.0	Ta'ita'i Uiagalelei	1-1		2		0.0		
		2-0	2		0.0		0.0	Tacario Davis	2-0	1	2		0.0		
Kitan Oladapo		20													






Arizona

### 2nd Quarter

	Score	Poss		1310	01113		COllive	1310113				
		Time		1st D				rsions				
3-10 ARIZ16	(00:03) #36 A	Sappingto	n rush m	hiddle fo	r 9 yaro <i>8 r</i>	ds gain to plays 41	the ARIZ0 ards, 01:4	7 (#9 G.Ma 7	ldonado).			
	(00:03) Timec	out by ARI.	0		·				oken up by #5 J.N	nailu.		
	(00:14) No Hu									1000		
3-7 ARIZ32	DOWN.	un #5 D.Ul	ayalelel	pass CO	mpiete	SHULLIEI	10 #00 J.VE		yarus to trie ARI	Z16 (#43 D.John	5011), 151	P12
	(01:02) Shotg									716 (#12 D lobo	000) 19T	D10
1-10 ARIZ35	(01:07) #5 D.l	Uiagalelei p	ass inco	omplete	short ri	ght to #88	3 J.Velling.					
2-10 ARIZ48	(01:34) Shotg	un #5 D.Ui	agalelei	rush rigl	ht for 1	3 yards g	ain to the A		G.Maldonado), 1	ST DOWN.		R11
			ass inco	omplete	deep m	niddle to #	2 A.Gould	oroken un	by #23 T.Davis.			
Oregon St. d	rive starts at 0	1:47			6 p	nays, 22	vards, 03:2	0				
3-5 ARIZ47	(01:53) Shotg								d Of Play.			
	C.Hart Jr.).			-		-			-		-,	
2-14 ARIZ42	(02:33) Shota	un #11 N F	ifita nas	s compl	ete sho	ort right to	-30 (#95 J.) #84 T.McI	achlan for	9 vards to the AF	IZ47 (#24 J.Kan	e: #2	
	K.Oladapo), 1 (03:12) #11 N	ST DOWN.	od for la	cc of 4	varde +-		728 (#05 14	Coldon)				
3-7 ARIZ28	(03:58) Shotg	un #11 N.F	ifita pas	s compl	ete sho	ort right to	#2 J.Cowir	ig for 14 ya	ards to the ARIZ4	2 (#4 J.Robinson	; #28	P8
2-8 ARIZ27	(04:41) Shotg	un #11 N.F	ifita pas	s compl	ete sho	rt left to #	2 J.Cowing	for 1 yard	to the ARIZ28 (#	0 A.Arnold).		
	e starts at 05:1 (05:12) #11 N		comple	te short	right to	#6 M Wi	ev for 2 va	ds to the 4	RIZ27 (#5 E Ma	scarenas-Arnold)		
Arizona drive	(05:13) #36 A		n kickoff	65 yard	is to the	e ARIZ00	Touchbac	κ.				
							ards, 05:1					
	, , ,				Oreg	jon St. 10	), Arizona <sup>-</sup>	10.				
									een, LS: #48 D.B	lack), clock 05:13	8.	
4-2 ARIZ12	ARIZ15 (#43 I PENALTY OS					RI712 to /						
3-2 ARIZ12						RIZ12 fur	mbled by #(	) A.Chiles a	at ARIZ13 recove	red by OSU #0 A	.Chiles at	
2-4 ARIZ14	(06:46) #6 D.M	Martinez ru	sh left fo	or 2 yard	ls gain <sup>-</sup>	to the AR	IZ12 (#10 J	.Flowe).	,			
									ARIZ14 (#2 T.Sti			ΓIU
									p by #23 T.Davis	#7 E.Prysock), 1		D10
	S.Bolden at O	SU22 (#46	T.Uiaga	alelei).				•				
	(09:01) #7 S.E	Bolden rush	n left for	6 yards						ecovered by OSL	l #7	
									ock), 1ST DOWN			R9
	rive starts at 1 (10:21) #6 D.1		sh left fo	or 4 vard	le aain '	to the OS	1126 (#10.1	Flowe: #4	(ialalana li T 3			
Orogon Ct -			off 62 yaı	rds to th	e OSÚ	03 #7 S.É	olden retur	n 19 yards	to the OSU22 (#	14 D.Warnell Jr.	).	
					7 p	olays, 94 j	, ards, 03:2	2				
00000	#00 1.L000 KI	on anompl	9000 (11	<del>πισι</del> λ.			, Arizona 1					
	TOUCHDOW1 #33 T.Loop ki	N, clock 10: ck attempt	:32. aood (브	ŀ #10 ⊮	Octand	lorn I S. H	t64 S Mack	(ollar)				
1-G OSU07	(10:37) No Hu	uddle-Shotg		N.Fifita	pass co	omplete s	hort middle	to #4 T.Mo	Millan for 7 yard	s to the OSU00		
1-10 05019	(11:01) Shotg J.McCoy), 1S		ma pas	s compl	ete SNO	1 1 1 1 1 1 1 1 1 1 1 1 1 1 1 1 1 1 1 1	·4 I.IVICIVIIII	an ior i2 ya	arus to the USU0	7 (#0 A.Arnold; #	23	P7
2-10 OSU38										rnold), 1ST DOW		R6
1-10 OSU38	(11:40) Shotg	un #11 N.F	ifita pas	s incom	plete de	eep right	to #5 M.Ler	nonious-Cı	aig broken up by	#4 J.Robinson.		
	K.Oladapo) 15	5 vards fror	n ARIZ4	7 to OS	U38. 19		I. NO PLAY			igning the tasse	#20	70
	(12:35) #11 N (11:51) Shota								NALTY OSLI BO	ighing The Passe	or (#28	X5
	(13:09) #21 R											
			ifita pas	s compl	ete dee	ep left to #	10 M.Riley	for 40 yard	ds to the ARIZ46,	End Of Play, 1S	T DOWN.	P4
Arizona driv	e starts at 13:5	4			6 p	plays, 35	vards, 02:4	)				
4-18 ARIZ40	(14:01) #37 J.	.Green pun	it 34 yard	ds to the				-				
3-18 ARIZ40	#5 J.Manu.	un #5 D.Ui	agalelel	pass inc	complet	e snort rig	gnt to #8 R.	munyagi Ji	r. broken up by #	23 T.Davis QB hu	irried by	
	(14:11) Timec											
2-18 ARIZ40									B hurried by #98	T.Savea.		
1 10 7411202			analelei	sacked	tor ioss	of X varo	s to the AR	$1/4()(\pm 11)$	I I Inshaw)			
1-10 ARIZ32	(14.59) Shota				f		uarter		<b>-</b>			



POWERED BY genius sports



Date: Oct 28, 2023 Site: Tucson, Arizona Stadium: Arizona Stadium Attendance: 45023

SECOND QUARTER								OSU				ARIZ		
Score								3				7		
FIRST DOWNS								4				5		
RUSHES-YARDS (NET	Г)							9-25						
PASSING YDS (NET)								74						
Passes Cmp-Att-Int							:	3-10-0				7-9-1		
TOTAL OFFENSE PL	AYS-YA	RDS						19-99				13-10	1	
Fumble Returns-Yards								0-0				0-0		
Punt Returns-Yards								0-0				0-0		
Kickoff Returns-Yards								1-19				0-0		
Interception Returns-Ya	ards							1-0				0-0		
Punts (Number-Avg)								1-34.0				0-0.0		
Fumbles-Lost								2-0				0-0		
Penalties-Yards								2-20				0-0		
Possession Time									06:48					
Third-Down Conversion	IS							08:12 2 of 5						
Fourth-Down Conversion	ons							0 of 0				0 of (	)	
Red-Zone Scores-Char	ices							1-2				1-1		
	0	REGO	ON ST.					ARIZO	ONA					
Rushing	No.	Gain	Loss	Net	TD Lç	Avg	Rushing	No.	Gain	Loss	Net	TD	Lg	Avg
Atticus Sappington	1	9	0	9	0 9	9.0	Jonah Coleman	1	19	0	19	0	19	19.0
DJ Uiagalelei	3	16	8	8	0 13	2.7	Rayshon Luke	1	5	0	5	0	5	5.0
Aidan Chiles	2	8	0	8	0 8	4.0	Noah Fifita	2	0	8	-8	0	0	-4.0
Damien Martinez	2	6	0	6	0 4	3.0								
Passing	C-A-I	۱ ۱	/ds T	D	Long	Sack	Passing	C-A-I	Y	ds T	D	Long	J	Sack
Aidan Chiles	2-3-0	)	58 (	C	52	0	Noah Fifita	7-9-1 85		35	1 40			2
DJ Uiagalelei	1-7-0	)	16 (	)	16	1								
Receiving	TAR	No.	Yards	YAC	С ТД	Long	Receiving	TAR	No.	Yards	YA	C	TD	Long
Anthony Gould	3	1	52	0	0	52	Tetairoa McMillan	2	2	19	7		1	12
Jack Velling	2	1	16	0	0	16	Jacob Cowing	3	2	15	7		0	14
Silas Bolden	1	1	6	6	0	6	Malachi Riley	1	1	40	4		0	40
Rweha Munyagi Jr.	1	0	0	0	0	0	Tanner McLachlan	1	1	9	10	)	0	9
Punting	No.	Yds	Avg	Long	g In20	тв	Punting	No.	Yds	Avg	Lon	g	In20	тв
Josh Green	1	34	34.0	34	1	0								
Punt Returns	No.		Yards	T	D	Long	Punt Returns	No.		Yards	Т	D	L	ong
Kick Returns	No.		Yards	Т	D	Long	Kick Returns	No.		Yards	Т	D	L	ong
Silas Bolden	1		19	C	)	19								
Tackles		UA-A	Tota	I :	Sacks	TFL	Tackles	UA-	Α	Total	S	Backs		TFL
Akili Arnold		2-1	3		0.0	0.0	Dalton Johnson	2-0		2		0.0		0.0
Calvin Hart Jr.		1-1	2		1.0	1.0	Ephesians Prysock	2-0 2		2	0.0		0.0	
Easton Mascarenas-Ar	nold	2-0	2		0.0	0.0	Gunner Maldonado	2-0		2	0.0		0.0	
Jack Kane		0-1	1		0.0	0.0	Justin Flowe	1-1		2		0.0		0.0
Qtr Time Scoring P	lay													V-H
2nd 10:32 ARIZ - #4	T.McMill	an 7 ye	d pass from	n #11 N	I.Fifita (#3	3 T.Loop	ick), 7-94, 03:22							0-7
			•	9-61, 0	•									



# 3rd Quarter

		(15:00) #36 A.Sappington kickoff 65 yards to the ARIZ00, Touchback.	
		starts at 15:00	
1-10	ARIZ25	(14:57) Shotgun #11 N.Fifita pass complete short right to #2 J.Cowing for 0 yards to the ARIZ25 (#28 K.Oladapo; #0 A.Arnold).	
2-10	ARIZ25	(14:16) Shotgun #11 N.Fifita pass complete short left to #0 K.Green Jr. for 26 yards to the OSU49 (#24 J.Kane), 1ST DOWN.	P9
1-10	OSU49	(13:49) Shotgun #11 N.Fifita pass complete short left to #4 T.McMillan for 8 yards to the OSU41 (#23 J.McCoy).	
2-2	OSU41	(13:25) Shotgun #3 J.Coleman rush middle for 3 yards gain to the OSU38 (#8 S.Lolohea; #6 J.McCartan), 1ST DOWN.	R10
		(13:07) Shotgun #11 N.Fifita pass complete short middle to #4 T.McMillan for 25 yards to the OSU13 (#24 J.Kane; #6 J.McCartan), 1ST DOWN.	P11
1-10	OSU13	(12:45) No Huddle-Shotgun #11 N.Fifita pass complete short right to #3 J.Coleman for 2 yards to the OSU11 (#4 J.Robinson).	
2-8	OSU11	(12:19) No Huddle-Shotgun #3 J.Coleman rush middle for 3 yards gain to the OSU08 (#2 C.Hart Jr.).	
2-0 3-5 4-5	OSU08	<ul> <li>(11:36) Shotgun #11 N.Fifita pass incomplete short middle to #4 T.McMillan broken up by #28 K.Oladapo.</li> <li>(11:29) #33 T.Loop field goal attempt from 25 yards GOOD (H: #19 K.Ostendorp, LS: #64 S.MacKellar), clock 11:27.</li> </ul>	
4-0	03000		
		Oregon St. 10, Arizona 13.	
		9 plays, 67 yards, 03:33	
-		(11:27) #33 T.Loop kickoff 65 yards to the OSU00, Touchback.	
		ive starts at 11:27	
1-10	OSU25	(11:23) Shotgun #6 D.Martinez rush right for 3 yards gain to the OSU28 (#2 T.Stukes).	
2-7		(10:55) Shotgun #5 D.Uiagalelei pass complete short right to #7 S.Bolden for 6 yards to the OSU34 (#23 T.Davis), out of	
		bounds.	
3-1	OSU34	(10:11) Shotgun #5 D.Uiagalelei rush right for 2 yards gain to the OSU36 (#5 J.Manu; #45 B.Norton), 1ST DOWN.	R13
		PENALTY ARIZ Offside (#98 T.Savea) 5 yards from OSU36 to OSU41. NO PLAY.	1110
1-5	OSU41	(09:12) #6 D.Martinez rush right for 7 yards gain to the OSU48 (#44 J.Mercier; #5 J.Manu), 1ST DOWN.	R14
	OSU41 OSU48		n14
		(08:22) #6 D.Martinez rush left for 2 yards loss to the OSU46 (#5 J.Manu; #10 J.Flowe).	
	OSU46	(07:37) Shotgun #5 D.Uiagalelei pass complete short middle to #88 J.Velling for 6 yards to the ARIZ48 (#10 J.Flowe).	
		(07:03) Shotgun #5 D.Uiagalelei pass incomplete short middle to #7 S.Bolden QB hurried by #5 J.Manu.	
4-6	ARIZ48	(06:56) #37 J.Green punt 48 yards to the ARIZ00, Touchback.	
		7 plays, 27 yards, 04:38	
Arizo	na drive	starts at 06:49	
1-10	ARIZ20	(06:48) Shotgun #11 N.Fifita pass complete short left to #2 J.Cowing for 5 yards to the ARIZ25 (#0 A.Arnold), out of	
		bounds.	
2-5	ABIZ25	(06:17) #11 N.Fifita pass complete short left to #4 T.McMillan for 10 yards to the ARIZ35 (#10 A.Chatfield), 1ST DOWN.	P12
		(05:48) Shotgun #8 D.Williams rush left for 15 yards gain to the ARIZ50 (#4 J.Robinson), out of bounds, 1ST DOWN.	R13
		(05:33) Shotgun #11 N.Fifita pass incomplete deep left to #4 T.McMillan.	1110
		(05:30) #8 D.Williams rush right for 10 yards gain to the OSU40 (#24 J.Kane) PENALTY ARIZ Holding (#71 J.Savaiinaea)	
2-10	ARIZ30		
~ ~~		10 yards from ARIZ50 to ARIZ40. NO PLAY.	
		(03:53) Shotgun #11 N.Fifita sacked for loss of 10 yards to the ARIZ30 (#5 E.Mascarenas-Arnold) PENALTY ARIZ Intentional Grounding (#11 N.Fifita).	
		(03:53) Shotgun #11 N.Fifita pass complete short left to #6 M.Wiley for 4 yards to the ARIZ34 (#45 S.Saluni).	
4-26	ARIZ34	(03:53) #19 K.Ostendorp punt 54 yards to the OSU12 muffed by #7 S.Bolden at OSU12 recovered by OSU #7 S.Bolden at	
		OSU04 #7 S.Bolden return 16 yards to the OSU20 (#9 G.Maldonado).	
		6 plavs. 14 vards. 03:00	
Orea	on St. dri	ive starts at 03:49	
		(03:53) Shotgun #5 D.Uiagalelei pass incomplete deep left to #13 J.Irish.	
		(03:40) Shotgun #5 D.Uiagalelei pass complete short left to #16 J.Valsin III for 18 yards to the OSU38 (#7 E.Prysock), 1ST	P15
2 10	00020	DOWN.	115
1-10	OSU38	(02:59) #5 D.Uiagalelei pass complete short middle to #16 J.Valsin III for 16 yards to the ARIZ46 (#43 D.Johnson), 1ST	P16
		DOWN. (02:21) #6 D.Martinez rush middle for 17 yards gain to the ARIZ29 (#9 G.Maldonado; #10 J.Flowe), 1ST DOWN.	R17
		(01:47) #6 D.Martinez rush middle for 6 yards gain to the ARIZ23 (#2 T.Stukes; #9 G.Maldonado).	
2-4	ARIZ23	(01:11) #1 D.Fenwick rush middle for 4 yards gain to the ARIZ19 (#5 J.Manu), 1ST DOWN.	R18
1-10	ARIZ19	(00:31) #5 D.Uiagalelei pass complete short left to #1 D.Fenwick for 11 yards to the ARIZ08 (#43 D.Johnson), 1ST DOWN.	P19

		Time		1st D	owns		Conve	ersions			
Summary	Score	Poss	R	Р	Х	т	3rd	4td	Rushing	Passing	Penalties
Oregon St.	0	08:27	4	3	0	7	1-2	0-0	7-37	5-7-0-57	0-0
Arizona	3	06:33	2	3	0	5	0-2	0-0	4-11	8-10-0-80	3-15





Date: Oct 28, 2023 Site: Tucson, Arizona Stadium: Arizona Stadium Attendance: 45023

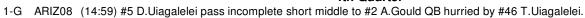
0-3

THIRD QUARTER									OSU				ARIZ	7		
Score									0				3	_		
FIRST DOWNS									7				5			
RUSHES-YARDS (NE	Г)								7-37				4-11			
PASSING YDS (NET)	,								57				80			
Passes Cmp-Att-Int									5-7-0				8-10-	0		
TOTAL OFFENSE PL	AYS-YAF	RDS							14-94				14-9	1		
Fumble Returns-Yards									0-0				0-0			
Punt Returns-Yards									1-8				0-0			
Kickoff Returns-Yards									0-0				0-0			
Interception Returns-Y	ards								0-0				0-0			
Punts (Number-Avg)									1-48.0				1-54.	0		
Fumbles-Lost									1-0				0-0			
Penalties-Yards									0-0				3-15	5		
Possession Time									08:27				06:3	3		
Third-Down Conversion	IS								1 of 2				0 of	2		
Fourth-Down Conversion	ons								0 of 0				0 of	0		
Red-Zone Scores-Char	nces								1-1				1-1			
OREGON ST.										ARIZ	ONA					
Rushing	No.	Gain	Loss	Net	TD	Lg	Avg	Rushing	No.	Gain	Loss	Net	TD	Lg	Avç	
Damien Martinez	5	33	2	31	0	17	6.2	DJ Williams	1	15	0	15	0	15	15.0	
Deshaun Fenwick	1	4	0	4	0	4	4.0	Jonah Coleman	2	6	0	6	0	3	3.0	
DJ Uiagalelei	1	2	0	2	0	2	2.0	Noah Fifita	1	0	10	-10	0	0	-10.	
Passing	C-A-I	Y	ds 1	D	Long	I	Sack	Passing	C-A	\-I	Yds	TD	Lon	g	Sack	
DJ Uiagalelei	5-7-0	5	57	0	18		0	Noah Fifita	8-10	)-0	80	0 20			1	
Receiving	TAR	No.	Yards	YA	C .	TD	Long	Receiving	TAR	No.	Yards	s Y	AC	TD	Long	
Jimmy Valsin III	2	2	34	13	3	0	18	Tetairoa McMillan	5	3	43	2	26	0	25	
Deshaun Fenwick	1	1	11	15	5	0	11	Jacob Cowing	2	2	5		4	0	5	
Silas Bolden	2	1	6	0		0	6	Kevin Green Jr.	1	1	26		17	0	26	
Jack Velling	1	1	6	0		0	6	Michael Wiley	1	1	4		9	0	4	
Punting	No.	Yds	Avg	Lon	g	In20	тв	Punting	No.	Yds	Avg	Lo	ng	In20	тв	
Josh Green	1	48	48.0	48		0	1	Kyle Ostendorp	1	54	54.0	5	4	0	0	
Punt Returns	No.		Yards	٦	D	L	ong	Punt Returns	No		Yards		TD	L	ong	
Silas Bolden	1		8		0		16									
Kick Returns	No.		Yards	٦	D	L	ong	Kick Returns	No		Yards		TD	L	ong	
Tackles	UA-A	4	Total	5	Sacks		TFL	Tackles	UA	-A	Total		Sacks	;	TFL	
Akili Arnold	1-1		2		0.0		0.0	Jacob Manu	1-	3	4		0.0	0.5		
Jack Kane	1-1		2		0.0		0.0	Gunner Maldonado	1-	2	3		0.0	0.0		
Jaden Robinson	2-0		2		0.0		0.0	Justin Flowe	1-	2	3	0.0				
John McCartan	0-2		2		0.0		0.0	Dalton Johnson	2-	0	2		0.0		0.0	

3rd 11:27 ARIZ - #33 T.Loop 25 yd FG, 9-67, 03:33



## 4th Quarter



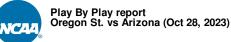
20	(14:50) #7 S.Bolden rush left for 8 yards gain to the ARIZ00 TOUCHDOWN, clock 14:47.
2-U	(14.50) #7 5.00000110511011010 yalus galli to the Anizov 1000100 win, clock 14.47.

		(14:50) #7 S.Bolden rush left for 8 yards gain to the ARIZ00 TOUCHDOWN, clock 14:47.	
	ARIZU3	#36 A.Sappington kick attempt good (H: #37 J.Green, LS: #48 D.Black). Oregon St. 17, Arizona 13.	
		9 plays, 80 yards, 04:02	
Arizo	na drive	(14:47) #36 A.Sappington kickoff 65 yards to the ARIZ00, Touchback. starts at 14:47	
-		(14:46) Shotgun #3 J.Coleman rush middle for 4 yards gain to the ARIZ29 (#8 S.Lolohea).	
		(14:25) No Huddle-Shotgun #3 J.Coleman rush right for 7 yards gain to the ARIZ36 (#4 J.Robinson), 1ST DOWN.	R14
		(14:00) No Huddle-Shotgun #11 N.Fifita pass complete short left to #4 T.McMillan for 11 yards to the ARIZ47 (#27 A.Jordan), 1ST DOWN.	P15
1-10	ARIZ47	(13:34) No Huddle-Shotgun #11 N.Fifita pass incomplete short left to #4 T.McMillan.	
2-10	ARIZ47	PENALTY ARIZ False Start (#2 J.Cowing) 5 yards from ARIZ47 to ARIZ42. NO PLAY. (13:34) Timeout by ARI.	
2-15	ARIZ42	(13:34) Shotgun #11 N.Fifita sacked for loss of 12 yards to the ARIZ30 (#10 A.Chatfield).	
3-27	ARIZ30	(12:51) Shotgun #11 N.Fifita pass complete short left to #84 T.McLachlan for 16 yards to the ARIZ46 (#5 E.Mascarenas- Arnold; #24 J.Kane).	
4-11	ARIZ46	(12:11) #11 N.Fifita punt 49 yards to the OSU05. 6 plays, 21 yards, 02:48	
Orea	on St. dr	ive starts at 11:59	
1-10	OSU05	(11:58) #6 D.Martinez rush middle for 6 yards gain to the OSU11 (#5 J.Manu).	
2-4	OSU11	(11:19) Shotgun #5 D.Uiagalelei pass complete short right to #7 S.Bolden for 6 yards to the OSU17 (#23 T.Davis), out of bounds, 1ST DOWN.	P20
1-10	OSU17	(10:38) #6 D.Martinez rush right for 1 yard gain to the OSU18 (#50 S.Nofoagatoto'a).	
		(10:00) Shotgun #5 D.Uiagalelei pass incomplete deep middle to #84 J.Terry II broken up by #2 T.Stukes QB hurried by #46 T.Uiagalelei PENALTY OSU Holding declined.	
3-9	OSU18	(09:49) Shotgun #5 D.Uiagalelei pass incomplete deep left to #2 A.Gould broken up by #7 E.Prysock.	
1-9	OSU18	(09:43) #37 J.Green punt 42 yards to the ARIZ40 #2 J.Cowing return 20 yards to the OSU40 (#27 A.Jordan). 5 plays, 13 yards, 02:28	
		starts at 09:31	
		(09:30) #6 M.Wiley rush left for 0 yards to the OSU40 (#2 C.Hart Jr.).	_
2-10		(08:56) Shotgun #11 N.Fifita pass complete short left to #6 M.Wiley for 40 yards to the OSU00 TOUCHDOWN, clock 08:46, 1ST DOWN.	P16
	OSU03	#33 T.Loop kick attempt good (H: #19 K.Ostendorp, LS: #64 S.MacKellar).	
		Oregon St. 17, Arizona 20.	
Ŭ		(08:46) #33 T.Loop kickoff 65 yards to the OSU00, Touchback. <b>ive starts at 08:46</b> (08:46) Timeout by OSU.	
		(08:46) Shotgun #5 D.Uiagalelei rush middle for 0 yards to the OSU25 (#11 T.Upshaw; #45 B.Norton).	
2-10	OSU25	(08:07) Shotgun #5 D.Uiagalelei pass incomplete short middle to #88 J.Velling broken up by #45 B.Norton.	
3-10	05025	(08:03) Shotgun #5 D.Uiagalelei pass incomplete short right to #6 D.Martinez.	
-10	08025	(07:53) #37 J.Green punt 46 yards to the ARIZ29 #2 J.Cowing return 16 yards to the ARIZ45 (#63 L.Vincic).	
\rizo	na driva	<i>3 plays, 0 yards, 01:04</i> starts at 07:42	
		(07:41) Shotgun #8 D.Williams rush middle for 6 yards gain to the OSU49 (#27 A.Jordan).	
2-4	051140	(07:41) Shotgun #8 D.Williams rush middle for 5 yards gain to the OSU44 (#82 C.Stover), 1ST DOWN.	R17
		(06:30) Shotgun #8 D.Williams rush right for 14 yards gain to the OSU30 (#82 C.Stover; #24 J.Kane), 1ST DOWN.	R18
-10	OSU30	(05:47) Shotgun #3 J.Coleman rush right for 9 yards gain to the OSU21 (#4 J.Robinson).	
	OSU21		R19
		(04:45) Shotgun #3 J.Coleman rush middle for 0 yards to the OSU19 (#0 A.Arnold; #2 C.Hart Jr.).	
	OSU19	(03:56) Shotgun #11 N.Fifita pass complete short right to #2 J.Cowing for 9 yards to the OSU10 (#0 A.Arnold; #24 J.Kane).	
-		(03:17) Timeout by ARI.	
8-1	OSU10	(03:17) Shotgun #11 N.Fifita rush right for 3 yards gain to the OSU07 (#95 J.Golden; #5 E.Mascarenas-Arnold), 1ST DOWN.	R20
I-G	OSU07	(02:34) Shotgun #3 J.Coleman rush right for 4 yards gain to the OSU03 (#10 A.Chatfield; #28 K.Oladapo).	
2-G	OSU03		
	OSU03	#33 T.Loop kick attempt good (H: #19 K.Ostendorp, LS: #64 S.MacKellar).	
		Oregon St. 17, Arizona 27.	
		10 plays, 55 yards, 05:20	
_	<u> </u>	(02:22) #33 T.Loop kickoff 65 yards to the OSU00, Touchback.	
		ive starts at 02:22 (02:22) Shotgun #5 D.Uiagalelei pass complete deep right to #7 S.Bolden for 32 yards to the ARIZ43 (#43 D.Johnson), 1ST	P21
I-10	ARIZ43	DOWN. (02:02) No Huddle-Shotgun #5 D.Uiagalelei pass complete short right to #6 D.Martinez for 8 yards to the ARIZ35 (#9	
2-2	ARIZ35	G.Maldonado). (01:55) Shotgun #5 D.Uiagalelei pass complete short middle to #88 J.Velling for 15 yards to the ARIZ20 (#43 D.Johnson;	P22
1-10	ARIZ20	#13 M.Irby), 1ST DOWN. (01:37) No Huddle-Shotgun #5 D.Uiagalelei pass complete deep right to #16 J.Valsin III for 20 yards to the ARIZ00	P23
		TOUCHDOWN, clock 01.38, 1ST DOWN.	
	ABIZ03	#36 A.Sappington kick attempt good (H: #37 J.Green, LS: #48 D.Black).	

<u>ARIZ03 #36 A.Sappington kick attempt good (H: #37 J.Green, LS: #48 D.Black)</u>

Oregon St. 24, Arizona 27. 4 plays, 75 yards, 00:44

POWERED BY Senius sports



R21

### (01:34) #31 M.Walker onside kickoff 13 yards to the OSU48, End Of Play.

Arizona drive starts at 01:34

- 1-10 OSU48 (01:33) #8 D.Williams rush middle for 1 yard gain to the OSU47 (#2 C.Hart Jr.; #8 S.Lolohea).

2-9 OSU47 (01:24) #8 D.Williams rush right for 7 yards gain to the OSU40 (#0 A.Arnold).
3-2 OSU40 (00:41) #8 D.Williams rush right for 2 yards gain to the OSU38 (#28 K.Oladapo; #95 J.Golden), 1ST DOWN.
1-10 OSU38 Kneel down by #11 N.Fifita at OSU39 for loss of 1 yard.

1 0 0 0 0	
4 plays, 9 yards, 01:34	

		Time		1st D	owns		Conve	ersions			
Summary	Score	Poss	R	Р	Х	т	3rd	4td	Rushing	Passing	Penalties
Oregon St.	14	04:29	0	4	0	4	0-2	0-0	4-15	5-10-0-81	0-0
Arizona	14	10:31	6	2	0	8	2-3	0-0	16-51	5-6-0-79	1-5





FOURTH QUARTER									DSU				ARIZ			
Score									14				14			
FIRST DOWNS									4				8			
RUSHES-YARDS (NE	ET)								4-15				16-51			
PASSING YDS (NET)	)								81				79			
Passes Cmp-Att-Int								5	-10-0				5-6-0			
TOTAL OFFENSE PL	AYS-YA	RDS						1	4-96				22-130	C		
Fumble Returns-Yards	6								0-0				0-0			
Punt Returns-Yards									0-0				2-36			
Kickoff Returns-Yards	;								0-0				0-0			
Interception Returns-Y	ards								0-0				0-0			
Punts (Number-Avg)								2	-44.0				1-49.0	)		
Fumbles-Lost									0-0				0-0			
Penalties-Yards									0-0				1-5			
Possession Time								C	4:29				10:31			
Third-Down Conversion	ns							C	of 2				2 of 3	;		
Fourth-Down Convers	ions							0	of 0				0 of 0	)		
Red-Zone Scores-Cha	inces								1-1				1-1			
	0	REGO	ON ST.							ARIZO	ONA					
Rushing	No.	Gain	Loss	Net	TD	Lg	Avg	Rushing	No.	Gain	Loss	Net	TD	Lg	Avg	
Silas Bolden	1	8	0	8	1	8	8.0	DJ Williams	6	35	0	35	0	14	5.8	
Damien Martinez	2	7	0	7	0	6	3.5	Jonah Coleman	6	26	0	26	0	9	4.3	
DJ Uiagalelei	1	0	0	0	0	0	0.0	Michael Wiley	1	0	0	0	0	0	0.0	
								TEAM	1	0	1	-1	0	0	-1.0	
Passing	C-A	-1	Yds	TD	Long	3	Sack	Passing	C-A-I		Yds TD		D Long		Sack	
DJ Uiagalelei	5-10	-0	81	1	32		0	Noah Fifita	5-6-0		79	2	40		1	
Receiving	TAR	No.	Yards	YA	C .	TD	Long	Receiving	TAR	No.	Yards	YA	C .	TD	Long	
Silas Bolden	2	2	38	12	2	0	32	Michael Wiley	2	2	43	3	8	2	40	
Jimmy Valsin III	1	1	20	0		1	20	Tanner McLachlan	1	1	16	ç	)	0	16	
Jack Velling	2	1	15	3		0	15	Tetairoa McMillan	2	1	11	5	i	0	11	
Damien Martinez	2	1	8	1		0	8	Jacob Cowing	1	1	9	13	2	0	9	
Punting	No.	Yds	Avg	Lon	g	In20	тв	Punting	No.	Yds	Avg	Lor	g	In20	тв	
Josh Green	2	88	44.0	46		0	0	Noah Fifita	1	49	49.0	49	)	1	0	
Punt Returns	No.		Yards	٦	٦D	L	ong	Punt Returns	No.		Yards	-	ГD	L	ong	
								Jacob Cowing	2		36		0		20	
Kick Returns	No.		Yards	٦	D	L	ong	Kick Returns	No.		Yards	-	ГD	L	ong	
Tackles	UA-	A	Total	5	Sacks		TFL	Tackles	UA	A	Total		Sacks		TFL	
Akili Arnold	1-2	2	3		0.0		0.0	Dalton Johnson	1-1		2		0.0		0.0	
Andre Jordan	3-0		3				0.0	Bill Norton	0-1		1		0.0		0.0	
Calvin Hart Jr.	1-2		3		0.0			Gunner Maldonado	1-0		1		0.0		0.0	
Jack Kane	0-3		3		0.0		0.0	Jacob Manu	1-(		1		0.0		0.0	
Qtr Time Scoring			-												V-H	
4th 14:47 OSU - #7	-	1 8 vd r	ush (#36	A Sann	ington	kick)	9-80 04.0	)2							7-0	
4th 08:46 ARIZ - #6			`		U	,.									7-7	
		TUYU			i inta		LUUD NUUN									
4th 02:22 ARIZ - #6		-													7-14	

