

### SCORE BY QUARTERS

| Team    | 1st | 2nd | 3rd | 4th | Total |
|---------|-----|-----|-----|-----|-------|
| Florida | 7   | 7   | 14  | 7   | 35    |
| LSU     | 7   | 10  | 21  | 14  | 52    |

## SCORING SUMMARY

| Qtr | Time  | Scoring Play  | V-H   |
|-----|-------|---|-------|
| 1st | 11:59 | LSU - #27 J.Williams 1 yd rush (#34 D.Ramos kick), 7-75, 03:01                      | 0-7   |
| 1st | 08:58 | FLA - #3 E.Wilson III 9 yd pass from #15 G.Mertz (#29 T.Smack kick), 8-75, 03:01    | 7-7   |
| 2nd | 11:52 | LSU - #34 D.Ramos 28 yd FG, 7-79, 02:46   | 7-10  |
| 2nd | 08:21 | LSU - #5 J.Daniels 85 yd rush (#34 D.Ramos kick), 1-85, 00:13                       | 7-17  |
| 2nd | 04:30 | FLA - #7 T.Etienne 7 yd rush (#29 T.Smack kick), 8-75, 03:51                        | 14-17 |
| 3rd | 11:05 | LSU - #28 K.Jackson 5 yd rush (#34 D.Ramos kick), 6-81, 02:32                       | 14-24 |
| 3rd | 09:37 | FLA - #7 T.Etienne 21 yd rush (#29 T.Smack kick), 4-75, 01:28                       | 21-24 |
| 3rd | 07:16 | FLA - #15 G.Mertz 1 yd rush (#29 T.Smack kick), 5-23, 02:16                         | 28-24 |
| 3rd | 06:09 | LSU - #5 J.Daniels 51 yd rush (#34 D.Ramos kick), 4-75, 01:07                       | 28-31 |
| 3rd | 02:18 | LSU - #21 N.Cain 6 yd pass from #5 J.Daniels (#34 D.Ramos kick), 5-70, 02:01        | 28-38 |
| 4th | 10:27 | FLA - #7 T.Etienne 5 yd rush (#29 T.Smack kick), 13-75, 06:51                       | 35-38 |
| 4th | 09:14 | LSU - #11 B.Thomas Jr. 37 yd pass from #5 J.Daniels (#34 D.Ramos kick), 3-75, 01:13 | 35-45 |
| 4th | 02:25 | LSU - #11 B.Thomas Jr. 7 yd pass from #5 J.Daniels (#34 D.Ramos kick), 7-49, 04:09  | 35-52 |

# TIME DETAILS

Kickoff time: 06:39 PM End of Game: 10:18 PM Total elapsed: 03:38

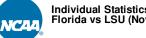
### OFFICIALS

Referee: Steve Marlowe Umpire: Rodney Lawary Linesman: Ralph Green Line judge: Chris Conway Back judge: Wayne Gautney Field judge: Andy Britton Side judge: Justin Larrew Center judge: Marc Curles Replay Official: John Allmond

### WEATHER

Weather: Cloudy 64 F Wind: North East 5 mph





# Individual Statistics report Florida vs LSU (Nov 11, 2023)

# FULL GAME

# **FLORIDA**

| RUSHING              |      |     | No.  | G              | ain | Lo      | SS    | Net | Т        | D  | Lg            | A    | vg |
|----------------------|------|-----|------|----------------|-----|---------|-------|-----|----------|----|---------------|------|----|
| Trevor Etienne       |      |     | 18   |                | 99  | (       | )     | 99  | 3        | 3  | 21            | 5    | .5 |
| Montrell Johnson Jr. |      |     | 16   |                | 70  | (       | )     | 70  | (        | )  | 9             | 4    | .4 |
| Graham Mertz         |      |     | 7    |                | 18  | 1       | 1     | 7   | 1        | 1  | 11            | 1    | .0 |
| Eugene Wilson III    |      |     | 1    |                | 6   | (       | )     | 6   | (        | )  | 6             | 6    | .0 |
| Arlis Boardingham    |      |     | 0    |                | 0   | 2       | 2     | -2  | (        | )  | 0             | 0    | .0 |
| Austin Barber        |      |     | 0    |                | 0   | 3       | 3     | -3  | (        | )  | 0             | 0    | .0 |
|                      | Tota | ls: | 42   | 1              | 93  | 1       | 6     | 177 | <u>ک</u> | 1  | 21            | 4    | .2 |
| PASSING              |      |     | . (  | C-A            | -1  | Yc      | ls    | TD  | L        | on | g             | Sac  | :k |
| Graham Mertz         |      |     | 2    | 6-38           | 3-0 | 31      | 1     | 1   |          | 33 |               | 4    |    |
|                      | Tot  | als | : 2  | 6-38           | 3-0 | 31      | 1     | 1   |          | 33 |               | 4    |    |
| RECEIVING            |      |     | T/   | ١R             | No. | Y       | ard   | s Y | AC       | Т  | D             | Lor  | ıg |
| Ricky Pearsall       |      |     | 8    | 3              | 7   |         | 103   |     | 18       |    | 0             | 33   | 3  |
| Montrell Johnson Jr. |      |     | 1    | 0              | 6   |         | 65    |     | 55       |    | 0             | 18   | 3  |
| Eugene Wilson III    |      |     | 8    | 3              | 6   |         | 63    |     | 47       |    | 1             | 24   | 1  |
| Arlis Boardingham    |      |     | Ę    | 5              | 3   |         | 21    |     | 2        |    | 0             | 10   | )  |
| Hayden Hansen        |      |     | 3    | 3              | 2   |         | 34    |     | 14       |    | 0             | 24   | 1  |
| Marcus Burke         |      |     | -    | 1              | 1   |         | 20    |     | 5        |    | 0             | 20   | )  |
| Trevor Etienne       |      |     | -    | 1              | 1   |         | 5     |     | 3        |    | 0             | 5    |    |
| Kahleil Jackson      |      |     | 2    | 2              | 0   |         | 0     |     | 0        |    | 0             | 0    |    |
|                      | Tot  | als | 3    | 8              | 26  |         | 311   | 1   | 44       |    | 1             | 33   | 3  |
| PUNTING              |      |     | No   | <b>)</b> .     | Yds | . 4     | ٩vg   | Lo  | ong      | I  | n20           | Т    | В  |
| Jeremy Crawshaw      |      |     | 4    | Ļ              | 182 | 4       | 15.5  | ę   | 53       |    | 3             | (    | 0  |
|                      | Tot  | als | 4    | L I            | 182 | 4       | 5.5   | :   | 53       |    | 3             | (    | 0  |
| RETURNS              |      | Pu  | -    |                |     | Kic     | kof   | f   |          | In | terc          | ept  |    |
|                      | No   | Yd  | ls I | _g             | No  | Y       | ds    | Lg  | N        | 0  | Yd            | s L  | .g |
| Trevor Etienne       | 0    | 0   | )    | 0              | 1   | 2       | 20    | 20  | (        | )  | 0             |      | 0  |
| Totals:              | 0    | 0   |      | 0              | 1   |         | 20    | 20  | 0        | )  | 0             | 1    | 0  |
| FIELD GOALS          |      |     | C    | Qtr            |     | Гim     | е     | D   | ist      |    | Re            | sult | ;  |
| KICKOFFS             |      |     | N    | о.             | V   | ard     | •     | Av  | ~        | т  | в             | 0    | D  |
| Trey Smack           |      |     |      | <b>0.</b><br>6 |     | 380     | s<br> | 63. | <u> </u> |    | <b>D</b><br>5 | 0    |    |
| ALL-PURPOSE          |      |     |      | ush            |     | cv      | KF    |     | °R<br>PR | Ì  |               | Tot  |    |
| Montrell Johnson Jr. |      | _   | 1    | 70             | - T | 5       | 0     |     | 0        | (  |               | 13   |    |
| Trevor Etienne       |      |     |      | 99             |     | 5       | 20    |     | 0        | (  |               | 12   | -  |
| Ricky Pearsall       |      |     |      | 0              |     | )<br>)3 | 0     |     | 0        | 0  |               | 10   |    |
| Eugene Wilson III    |      |     |      | 6              |     | 3       | 0     |     | 0        | (  |               | 69   |    |
|                      |      |     |      |                | 1   |         | 5     |     | 2        |    |               | 00   |    |

Date: Nov 11, 2023 Site: Baton Rouge, Stadium: Tiger Stadium Attendance: 102321

### LSU

| RUSHING          |         | No.  | Gai   | n   | Loss | Net  | T   | ) Lą | g Avg  |
|------------------|---------|------|-------|-----|------|------|-----|------|--------|
| Jayden Daniels   |         | 12   | 24    | 1   | 7    | 234  | 2   | 8    | 5 19.5 |
| Josh Williams    |         | 11   | 30    | )   | 0    | 30   | 1   | 1    | 1 2.7  |
| Noah Cain        |         | 5    | 25    | 5   | 0    | 25   | 0   | 8    | 5.0    |
| John Emery Jr.   |         | 2    | 22    | 2   | 0    | 22   | 0   | 14   | 4 11.0 |
| Kaleb Jackson    |         | 4    | 19    | )   | 0    | 19   | 1   | 8    | 4.8    |
| TEAM             |         | 1    | 0     |     | 1    | -1   | 0   | 0    | -1.0   |
|                  | Totals: | 35   | 33    | 7   | 8    | 329  | 4   | 8    | 5 9.4  |
| PASSING          |         | C    | C-A-I | ·   | Yds  | TD   | L   | ong  | Sack   |
| Jayden Daniels   |         | 17   | 7-26- | 0   | 372  | 3    |     | 52   | 2      |
|                  | Totals  | : 17 | 7-26- | 0   | 372  | 3    |     | 52   | 2      |
| RECEIVING        |         | TA   | RN    | lo. | Yard | ls \ | AC  | TD   | Long   |
| Brian Thomas Jr. |         | 8    | ;     | 6   | 150  | )    | 40  | 2    | 52     |
| Malik Nabers     |         | 9    | )     | 6   | 132  | 2    | 91  | 0    | 44     |
| Chris Hilton Jr. |         | 3    | ;     | 2   | 21   |      | 9   | 0    | 12     |
| Josh Williams    |         | 1    |       | 1   | 45   |      | 40  | 0    | 45     |
| Mason Taylor     |         | 3    |       | 1   | 18   |      | 12  | 0    | 18     |
| Noah Cain        |         | 1    |       | 1   | 6    |      | 2   | 1    | 6      |
| Kyren Lacy       |         | 1    |       | 0   | 0    |      | 0   | 0    | 0      |
|                  | Totals  | : 26 | 6     | 17  | 372  | 2    | 194 | 3    | 52     |

| PUNTING          |     |      | No.  | Yds | Avç   | I I | Long | J  | In20  | тв    |
|------------------|-----|------|------|-----|-------|-----|------|----|-------|-------|
| Jay Bramblett    |     |      | 1    | 37  | 37.0  | )   | 37   |    | 1     | 0     |
|                  | Tot | als: | 1    | 37  | 37.0  | )   | 37   |    | 1     | 0     |
| RETURNS          |     | Pun  | t    | 1   | Kicko | ff  |      | I  | nterc | ept   |
|                  | No  | Yds  | s Lg | No  | Yds   | L   | .g I | ٥V | Yd    | s Lg  |
| Kaleb Jackson    | 0   | 0    | 0    | 1   | 13    | 1   | 3    | 0  | 0     | 0     |
| Totals:          | 0   | 0    | 0    | 1   | 13    | 1   | 3    | 0  | 0     | 0     |
| FIELD GOALS      |     |      | Qtr  | Т   | ime   | -   | Dist |    | Re    | sult  |
| Damian Ramos     |     |      | 2nd  | 1   | 1:52  |     | 28   |    | GC    | DOD   |
| KICKOFFS         |     |      | No.  | Ya  | rds   | A   | ٨vg  | ٦  | ГВ    | OB    |
| Nathan Dibert    |     |      | 9    | 5   | 86    | 6   | 5.1  |    | 7     | 1     |
| ALL-PURPOSE      |     |      | Rush | Rc  | v K   | R   | PR   | I  | R     | Total |
| Jayden Daniels   |     |      | 234  | 0   | (     | )   | 0    |    | 0     | 234   |
| Brian Thomas Jr. |     |      | 0    | 15  | 0 0   | )   | 0    |    | 0     | 150   |
| Malik Nabers     |     |      | 0    | 13  | 2 (   | )   | 0    |    | 0     | 132   |
| Josh Williams    |     |      | 30   | 45  | 5 (   | )   | 0    |    | 0     | 75    |

Eugene Wilson III FUMBLES

Florida - Graham Mertz 2-1

LSU - Kaleb Jackson 1-1





| FULL GAME                                    | FLA     | LSU     |
|--|---------|---------|
| FIRST DOWNS                                  | 27      | 25      |
| Rushing                                      | 9       | 11      |
| Passing                                      | 16      | 14      |
| Penalty                                      | 2       | 0       |
| NET YARDS RUSHING                            | 177     | 329     |
| Rushing Attempts                             | 42      | 35      |
| Average Per Rush                             | 4.2     | 9.4     |
| Rushing Touchdowns                           | 4       | 4       |
| Yards Gained Rushing                         | 193     | 337     |
| Yards Lost Rushing                           | 16      | 8       |
| NET YARDS PASSING                            | 311     | 372     |
| Completions-Attempts-Int                     | 26-38-0 | 17-26-0 |
| Average Per Attempt                          | 8.2     | 14.3    |
| Average Per Completion                       | 12.0    | 21.9    |
| Passing Touchdowns                           | 1       | 3       |
| TOTAL OFFENSE YARDS                          | 488     | 701     |
| Total offense plays                          | 80      | 61      |
| Average Gain Per Play                        | 6.1     | 11.5    |
| Fumbles: Number-Lost                         | 2-1     | 1-1     |
| Penalties: Number-Lost                       | 6-50    | 8-63    |
| PUNTS-YARDS                                  | 4-182   | 1-37    |
|  | 45.5    | 37.0    |
| Average Yards Per Punt<br>Net Yards Per Punt | 45.5    | 37.0    |
|  |         |         |
| Inside 20<br>50+ Yards                       | 3       | 1       |
|  | 1       | 0       |
| Touchbacks                                   | 0       | 0       |
| Fair catch                                   | 3       | 1       |
| KICKOFF-YARDS                                | 6-380   | 9-586   |
| Average Yards Per Kickoff                    | 63.3    | 65.1    |
| Net Yards Per Kickoff                        | 40.3    | 39.7    |
| Touchbacks                                   | 5       | 7       |
| Fair Catch Yards                             | 0       | 0       |
| Punt returns: Number-Yards-TD                | 0-0-0   | 0-0-0   |
| Average Per Return                           | 0.0     | 0.0     |
| Kickoff returns: Number-Yds-TD               | 1-20-0  | 1-13-0  |
| Average Per Return                           | 20.0    | 13.0    |
| Interceptions: Number-Yds-TD                 | 0-0-0   | 0-0-0   |
| Fumble Returns: Number-Yds-TD                | 0-0-0   | 0-0-0   |
| Miscellaneous Yards                          | 0       | 0       |
| Possession Time                              | 34:24   | 25:36   |
| 1st Quarter                                  | 06:17   | 08:43   |
| 2nd Quarter                                  | 09:42   | 05:18   |
| 3rd Quarter                                  | 09:15   | 05:45   |
| 4th Quarter                                  | 09:10   | 05:50   |
| Third-Down Conversions                       | 4-13    | 2-6     |
| Fourth-Down Conversions                      | 1-3     | 0-2     |
| Red-Zone Scores-Chances                      | 4-5     | 5-6     |
| Touchdowns                                   | 4-5     | 4-6     |
| Field goals                                  | 0-5     | 1-6     |
| Sacks By: Number-Yards                       | 2-4     | 4-11    |
| PAT Kicks                                    | 5-5     | 7-7     |
| 2Pts Conversions                             | 0-0     | 0-0     |
| Field Goals                                  | 0-0     | 1-1     |
| Points off Turnover                          | 7       | 0       |
|  |         |         |





# FULL GAME FLORIDA

| #   | Name                | Solo | Ast | Total | Sacks-Yds | TFL-Yds | FF | FR-Yds | Int-Yds | BrUp  | Blks | QBH |
|-----|---------------------|------|-----|-------|-----------|---------|----|--------|---------|-------|------|-----|
| 23  | Jaydon Hill         | 5    | 2   | 7     | 1.0-2     | 1.0-2   | 0  | 0-0    | 0-0     | 0     | 0    | 0   |
| 7   | Chris McClellan     | 1    | 5   | 6     | 0.5-1     | 0.5-1   | 0  | 0-0    | 0-0     | 0     | 0    | 0   |
| 8   | Jalen Kimber        | 4    | 1   | 5     | 0.0-0     | 0.0-0   | 0  | 0-0    | 0-0     | 1     | 0    | 0   |
| 88  | Caleb Banks         | 3    | 2   | 5     | 0.0-0     | 0.0-0   | 0  | 0-0    | 0-0     | 0     | 0    | 0   |
| 17  | Scooby Williams     | 1    | 4   | 5     | 0.0-0     | 0.0-0   | 0  | 0-0    | 0-0     | 0     | 0    | 0   |
| 11  | Kelby Collins       | 0    | 5   | 5     | 0.0-0     | 0.0-0   | 0  | 0-0    | 0-0     | 0     | 0    | 0   |
| 34  | Mannie Nunnery      | 2    | 2   | 4     | 0.0-0     | 1.0-3   | 0  | 0-0    | 0-0     | 0     | 0    | 0   |
| 14  | Jordan Castell      | 1    | 3   | 4     | 0.0-0     | 0.0-0   | 0  | 0-0    | 0-0     | 0     | 0    | 0   |
| 3   | Jason Marshall Jr.  | 3    | 0   | 3     | 0.0-0     | 0.0-0   | 0  | 0-0    | 0-0     | 2     | 0    | 0   |
| 95  | Jamari Lyons        | 1    | 2   | 3     | 0.0-0     | 0.0-0   | 0  | 0-0    | 0-0     | 0     | 0    | 0   |
| 18  | Bryce Thornton      | 2    | 0   | 2     | 0.0-0     | 0.0-0   | 0  | 0-0    | 0-0     | 0     | 0    | 0   |
| 1   | Princely Umanmielen | 1    | 1   | 2     | 0.0-0     | 0.0-0   | 0  | 0-0    | 0-0     | 0     | 0    | 1   |
| 10  | Miguel Mitchell     | 1    | 1   | 2     | 0.0-0     | 0.0-0   | 0  | 0-0    | 0-0     | 0     | 0    | 0   |
| 15  | Derek Wingo         | 0    | 2   | 2     | 0.5-1     | 0.5-1   | 0  | 0-0    | 0-0     | 0     | 0    | 0   |
| 94  | Tyreak Sapp         | 1    | 0   | 1     | 0.0-0     | 0.0-0   | 0  | 0-0    | 0-0     | 0     | 0    | 0   |
| 2   | Ja'Keem Jackson     | 1    | 0   | 1     | 0.0-0     | 0.0-0   | 0  | 0-0    | 0-0     | 0     | 0    | 0   |
| 19  | T.J. Searcy         | 0    | 1   | 1     | 0.0-0     | 0.0-0   | 0  | 0-0    | 0-0     | 0     | 0    | 0   |
| 99  | Cam Jackson         | 0    | 1   | 1     | 0.0-0     | 0.0-0   | 0  | 0-0    | 0-0     | 0     | 0    | 0   |
| 27  | Dijon Johnson       | 0    | 0   | 0     | 0.0-0     | 0.0-0   | 0  | 1-0    | 0-0     | 0     | 0    | 0   |
|     | Totals              | s 27 | 32  | 59    | 2.0-4     | 3.0-7   | 0  | 1-0    | 0-0     | 3     | 0    | 1   |
| LSU | I                   |      |     |       |           |         |    |        |         |       |      |     |
| #   | Nomo                | Colo | A+  | Total | Saaka Vda | TEL Vda | CC | ED Vda | Int Vda | Dello | Dika |     |

| #  | Name               |        | Solo | Ast | Total | Sacks-Yds | TFL-Yds | FF | FR-Yds | Int-Yds | BrUp | Blks | QBH |
|----|--------------------|--------|------|-----|-------|-----------|---------|----|--------|---------|------|------|-----|
| 1  | Omar Speights      |        | 3    | 9   | 12    | 0.0-0     | 0.0-0   | 0  | 0-0    | 0-0     | 0    | 0    | 1   |
| 25 | Javien Toviano     |        | 5    | 5   | 10    | 0.0-0     | 0.0-0   | 0  | 1-0    | 0-0     | 1    | 0    | 0   |
| 4  | Harold Perkins Jr. |        | 6    | 2   | 8     | 1.0-5     | 1.0-5   | 1  | 0-0    | 0-0     | 0    | 0    | 1   |
| 8  | Major Burns        |        | 5    | 3   | 8     | 0.0-0     | 1.0-10  | 0  | 0-0    | 0-0     | 1    | 0    | 0   |
| 99 | Jordan Jefferson   |        | 3    | 3   | 6     | 0.5-1     | 0.5-1   | 0  | 0-0    | 0-0     | 0    | 0    | 0   |
| 30 | Greg Penn III      |        | 2    | 4   | 6     | 0.0-0     | 0.0-0   | 0  | 0-0    | 0-0     | 0    | 0    | 0   |
| 2  | Ovie Oghoufo       |        | 3    | 2   | 5     | 0.0-0     | 0.0-0   | 0  | 0-0    | 0-0     | 0    | 0    | 0   |
| 14 | Andre Sam          |        | 2    | 3   | 5     | 0.0-0     | 0.0-0   | 0  | 0-0    | 0-0     | 0    | 0    | 0   |
| 35 | Sai'vion Jones     |        | 1    | 4   | 5     | 0.5-1     | 0.5-1   | 0  | 0-0    | 0-0     | 1    | 0    | 0   |
| 90 | Jacobian Guillory  |        | 1    | 3   | 4     | 0.0-0     | 0.0-0   | 0  | 0-0    | 0-0     | 0    | 0    | 0   |
| 15 | Sage Ryan          |        | 2    | 1   | 3     | 0.0-0     | 0.0-0   | 0  | 0-0    | 0-0     | 1    | 0    | 0   |
| 13 | Bradyn Swinson     |        | 2    | 1   | 3     | 1.0-3     | 1.0-3   | 1  | 0-0    | 0-0     | 1    | 0    | 1   |
| 21 | Ryan Yaites        |        | 1    | 2   | 3     | 0.0-0     | 0.0-0   | 0  | 0-0    | 0-0     | 0    | 0    | 0   |
| 94 | Paris Shand        |        | 1    | 1   | 2     | 1.0-1     | 1.0-1   | 0  | 0-0    | 0-0     | 1    | 0    | 0   |
| 5  | Laterrance Welch   |        | 1    | 1   | 2     | 0.0-0     | 0.0-0   | 0  | 0-0    | 0-0     | 0    | 0    | 0   |
| 26 | Ashton Stamps      |        | 1    | 0   | 1     | 0.0-0     | 0.0-0   | 0  | 0-0    | 0-0     | 0    | 0    | 0   |
| 29 | Jeremiah Hughes    |        | 0    | 1   | 1     | 0.0-0     | 0.0-0   | 0  | 0-0    | 0-0     | 0    | 0    | 0   |
| 16 | Da'Shawn Womack    |        | 0    | 1   | 1     | 0.0-0     | 0.0-0   | 0  | 0-0    | 0-0     | 0    | 0    | 0   |
| 0  | Maason Smith       |        | 0    | 1   | 1     | 0.0-0     | 0.0-0   | 0  | 0-0    | 0-0     | 0    | 0    | 0   |
| 33 | West Weeks         |        | 0    | 1   | 1     | 0.0-0     | 0.0-0   | 0  | 0-0    | 0-0     | 0    | 0    | 0   |
|    |                    | Totals | 39   | 48  | 87    | 4.0-11    | 5.0-21  | 2  | 1-0    | 0-0     | 6    | 0    | 3   |





### Participation report Florida vs LSU (Nov 11, 2023)

### FLORIDA

| -  | JA   |   | LSU  |   |  |
|--|--|---|--|---|--|
| Pos  | ##   | OFFENSE   | Pos  | ##  | OFFENSE  |
| WR   | 1  | Pearsall, Ricky   | WR   | 11  | Thomas Jr., Brian  |
| QB   | 15   | Mertz, Graham   | WR   | 2   | Lacy, Kyren  |
| RB   | 2  | Johnson Jr., Montrell   | RB   | 27  | Williams, Josh   |
| WR   | 3  | Wilson III, Eugene  | QB   | 5   | Daniels, Jayden  |
| OL   | 54   | Mazzccua, Micah   | OL   | 50  | Jones Jr., Emery   |
| OL   | 58   | Barber, Austin  | OL   | 66  | Campbell, Will   |
| OL   | 66   | Slaughter, Jake   | OC   | 69  | Turner III, Charles  |
| OL   | 67   | Leonard IV, Richie  | OL   | 70  | Frazier, Miles   |
| OL   | 76   | George Jr., Damieon   | OL   | 72  | Dellinger, Garrett   |
| WR   | 88   | Burke, Marcus   | WR   | 8   | Nabers, Malik  |
| TE   | 89   | Hansen, Hayden  | TE   | 86  | Taylor, Mason  |
| -  |  |   |  |   |  |
| Pos  | ##   | DEFENSE   | Pos  | ##  | DEFENSE  |
| Pos<br>DL                                  | ##<br>1  | DEFENSE<br>Umanmielen, Princely   | Pos<br>DE  | <b>##</b><br>0                            | DEFENSE<br>Smith, Maason   |
|  |  |   |  |   |  |
| DL   | 1  | Umanmielen, Princely  | DE   | 0   | Smith, Maason  |
| DL<br>S                                    | 1<br>14  | Umanmielen, Princely<br>Castell, Jordan   | DE<br>LB   | 0<br>1                                    | Smith, Maason<br>Speights, Omar  |
| DL<br>S<br>LB                              | 1<br>14<br>17                                  | Umanmielen, Princely<br>Castell, Jordan<br>Williams, Scooby   | DE<br>LB<br>S                                    | 0<br>1<br>14                              | Smith, Maason<br>Speights, Omar<br>Sam, Andre  |
| DL<br>S<br>LB<br>S                         | 1<br>14<br>17<br>18                            | Umanmielen, Princely<br>Castell, Jordan<br>Williams, Scooby<br>Thornton, Bryce  | DE<br>LB<br>S<br>DB                              | 0<br>1<br>14<br>15                        | Smith, Maason<br>Speights, Omar<br>Sam, Andre<br>Ryan, Sage  |
| DL<br>S<br>LB<br>S<br>DB                   | 1<br>14<br>17<br>18<br>23                      | Umanmielen, Princely<br>Castell, Jordan<br>Williams, Scooby<br>Thornton, Bryce<br>Hill, Jaydon  | DE<br>LB<br>S<br>DB<br>LB                        | 0<br>1<br>14<br>15<br>2                   | Smith, Maason<br>Speights, Omar<br>Sam, Andre<br>Ryan, Sage<br>Oghoufo, Ovie   |
| DL<br>S<br>LB<br>S<br>DB<br>DB             | 1<br>14<br>17<br>18<br>23<br>3                 | Umanmielen, Princely<br>Castell, Jordan<br>Williams, Scooby<br>Thornton, Bryce<br>Hill, Jaydon<br>Marshall Jr., Jason                                     | DE<br>LB<br>S<br>DB<br>LB<br>S                   | 0<br>1<br>14<br>15<br>2<br>25             | Smith, Maason<br>Speights, Omar<br>Sam, Andre<br>Ryan, Sage<br>Oghoufo, Ovie<br>Toviano, Javien                                      |
| DL<br>S<br>LB<br>S<br>DB<br>DB<br>LB       | 1<br>14<br>17<br>18<br>23<br>3<br>3<br>34      | Umanmielen, Princely<br>Castell, Jordan<br>Williams, Scooby<br>Thornton, Bryce<br>Hill, Jaydon<br>Marshall Jr., Jason<br>Nunnery, Mannie                  | DE<br>LB<br>S<br>DB<br>LB<br>S<br>LB             | 0<br>1<br>14<br>15<br>2<br>25<br>30       | Smith, Maason<br>Speights, Omar<br>Sam, Andre<br>Ryan, Sage<br>Oghoufo, Ovie<br>Toviano, Javien<br>Penn III, Greg                    |
| DL<br>S<br>LB<br>S<br>DB<br>DB<br>LB<br>DB | 1<br>14<br>17<br>18<br>23<br>3<br>3<br>34<br>8 | Umanmielen, Princely<br>Castell, Jordan<br>Williams, Scooby<br>Thornton, Bryce<br>Hill, Jaydon<br>Marshall Jr., Jason<br>Nunnery, Mannie<br>Kimber, Jalen | DE<br>LB<br>S<br>DB<br>LB<br>S<br>LB<br>LB<br>DE | 0<br>1<br>14<br>15<br>2<br>25<br>30<br>35 | Smith, Maason<br>Speights, Omar<br>Sam, Andre<br>Ryan, Sage<br>Oghoufo, Ovie<br>Toviano, Javien<br>Penn III, Greg<br>Jones, Sai'vion |

1 511

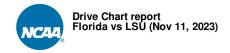
### Florida

0-Fraziars, Ja'Quavion, 10-Mitchell, Miguel, 11-Collins, Kelby, 15-Wingo, Derek, 18-Zanders, Dante, 19-Searcy, T.J., 2-Jackson, Ja'Keem, 20-Webb, Treyaun, 20-Mitchell, Teradja, 21-Watson, Desmond, 22-Jackson, Kahleil, 24-James, Kamran, 26-Crawshaw, Jeremy, 27-Johnson, Dijon, 29-Smack, Trey, 29-Robinson, Jaden, 30-Spierto, Taylor, 37-Toombs, Javion, 42-Underwood, Rocco, 48-Ivory, Quincy, 7-McClellan, Chris, 7-Etienne, Trevor, 75-Waites, Kamryn, 77-Harris, Knijeah, 8-Boardingham, Arlis, 82-Weston, Ja'Markis, 85-Isacks, Scott, 86-Livingston, Tony, 95-Lyons, Jamari

### LSU

1-Anderson, Aaron, 13-Swinson, Bradyn, 16-Womack, Da'Shawn, 17-Hilton Jr., Chris, 19-Nicholas, Javen, 19-Bramblett, Jay, 21-Yaites, Ryan, 21-Cain, Noah, 23-Jackson, Kylin, 26-Stamps, Ashton, 28-Jackson, Kaleb, 29-Hughes, Jeremiah, 30-Lane, Malachi, 31-Dibert, Nathan, 33-Weeks, West, 34-Ramos, Damian, 4-Emery Jr., John, 40-Weeks, Whit, 44-Roy, Slade, 44-Brathwaite, Christian, 45-Peterson, GiVanni, 5-Welch, Laterrance, 52-Malbrue, Princeton, 53-Heard, Lance, 6-Allen, Jordan, 67-Bordelon, Bo, 77-Martinez, Marlon, 80-Clayton Jr., Gregory, 84-Markway, Mac, 89-Gilbreath, Connor, 90-Guillory, Jacobian, 94-Shand, Paris, 97-Carpenter, Dylan





# FLORIDA

|             |              |       | Drive Sta | arted    |       | Dri   | ve Ended |            | Consu    | umed  |
|-------------|--------------|-------|-----------|----------|-------|-------|----------|------------|----------|-------|
| Team        | Qtr          | Spot  | Time      | Obtained | Spot  | Time  | Н        | ow lost    | PI - Yds | TOP   |
| FLA         | 1st          | FLA25 | 11:59     | Kickoff  | LSU00 | 08:58 | *TOl     | JCHDOWN    | 8 - 75   | 03:01 |
| FLA         |              | FLA01 | 04:28     | Downs    | FLA42 | 02:05 | F        | umble      | 6 - 41   | 02:23 |
| FLA         |              | FLA41 | 00:53     | Downs    | FLA44 | 14:38 |          | Punt       | 3 - 3    | 01:15 |
| FLA         | 2nd          | FLA35 | 11:52     | Kickoff  | FLA42 | 08:34 |          | Punt       | 6 - 7    | 03:18 |
| FLA         |              | FLA25 | 08:21     | Kickoff  | LSU00 | 04:30 | *TOL     | JCHDOWN    | 8 - 75   | 03:51 |
| FLA         |              | FLA10 | 02:11     | Punt     | FLA18 | 00:00 | Er       | id of half | 3 - 8    | 02:11 |
| FLA         | 3rd          | FLA23 | 14:48     | Kickoff  | FLA28 | 13:37 |          | Punt       | 3 - 5    | 01:11 |
| FLA         |              | FLA25 | 11:05     | Kickoff  | LSU00 | 09:37 | *TOL     | JCHDOWN    | 4 - 75   | 01:28 |
| FLA         |              | LSU23 | 09:32     | Kickoff  | LSU00 | 07:16 | *TOL     | JCHDOWN    | 5 - 23   | 02:16 |
| FLA         |              | FLA25 | 06:09     | Kickoff  | FLA30 | 04:19 |          | Punt       | 3 - 5    | 01:50 |
| FLA         |              | FLA25 | 02:18     | Kickoff  | LSU00 | 10:27 | *TOL     | JCHDOWN    | 13 - 75  | 06:51 |
| FLA         | 4th          | FLA30 | 09:14     | Kickoff  | FLA49 | 06:34 | I        | Downs      | 5 - 19   | 02:40 |
| FLA         |              | FLA25 | 02:25     | Kickoff  | LSU05 | 00:28 | I        | Downs      | 13 - 70  | 01:57 |
| Florida     |              |       |           | Q1       | Q2    | Q3    | Q4       | H1         | H2       | Total |
| Time of po  | ssession     |       |           | 06:17    | 09:42 | 09:15 | 09:10    | 15:59      | 18:25    | 34:24 |
| 3rd down c  | onversions   |       |           | 0-2      | 2-4   | 2-4   | 0-3      | 2-6        | 2-7      | 4-13  |
| Average fie | eld position |       |           | FLA22    | FLA23 | FLA35 | FLA28    | FLA23      | FLA33    | FLA28 |
| 4th down c  | onversions   |       |           | 0-0      | 0-0   | 0-0   | 1-3      | 0-0        | 1-3      | 1-3   |

### LSU

|             |              |       | Drive St | arted    |       | Dr      | ve Ended |            | Consu    | Imed  |
|-------------|--------------|-------|----------|----------|-------|---------|----------|------------|----------|-------|
| Team        | Qtr          | Spot  | Time     | Obtained | Spot  | Time    | Н        | ow lost    | PI - Yds | TOP   |
| LSU         | 1st          | LSU25 | 15:00    | Kickoff  | FLA0  | 0 11:59 | *TO      | JCHDOWN    | 7 - 75   | 03:01 |
| LSU         |              | LSU25 | 08:58    | Kickoff  | FLA0  | 1 04:28 |          | Downs      | 11 - 74  | 04:30 |
| LSU         |              | FLA42 | 02:05    | Fumble   | FLA4  | 1 00:53 |          | Downs      | 4 - 1    | 01:12 |
| LSU         | 2nd          | LSU10 | 14:38    | Punt     | FLA1  | 1 11:52 | *FIE     | ELD GOAL   | 7 - 79   | 02:46 |
| LSU         |              | LSU15 | 08:34    | Punt     | FLA0  | 08:21   | *TO      | JCHDOWN    | 1 - 85   | 00:13 |
| LSU         |              | LSU25 | 04:30    | Kickoff  | FLA4  | 7 02:11 |          | Punt       | 6 - 28   | 02:19 |
| LSU         | 3rd          | LSU19 | 13:37    | Punt     | FLA0  | 0 11:05 | *TO      | JCHDOWN    | 6 - 81   | 02:32 |
| LSU         |              | LSU25 | 07:16    | Kickoff  | FLA0  | 06:09   | *TO      | JCHDOWN    | 4 - 75   | 01:07 |
| LSU         |              | LSU30 | 04:19    | Punt     | FLA0  | 02:18   | *TO      | JCHDOWN    | 5 - 70   | 02:01 |
| LSU         | 4th          | LSU25 | 10:27    | Kickoff  | FLA0  | 0 09:14 | *TO      | JCHDOWN    | 3 - 75   | 01:13 |
| LSU         |              | FLA49 | 06:34    | Downs    | FLA0  | 02:25   | *TO      | JCHDOWN    | 7 - 49   | 04:09 |
| LSU         |              | LSU05 | 00:28    | Downs    | LSU0  | 4 00:00 | Er       | nd of half | 11       | 00:28 |
| LSU         |              |       |          | Q1       | Q2    | Q3      | Q4       | H1         | H2       | Total |
| Time of po  | ssession     |       |          | 08:43    | 05:18 | 05:45   | 05:50    | 14:01      | 11:35    | 25:36 |
| 3rd down c  | conversions  |       |          | 1-3      | 0-2   | 1-1     | 0-0      | 1-5        | 1-1      | 2-6   |
| Average fie | eld position |       |          | LSU36    | LSU17 | LSU25   | LSU27    | LSU26      | LSU26    | LSU26 |
| 4th down c  | conversions  |       |          | 0-2      | 0-0   | 0-0     | 0-0      | 0-2        | 0-0      | 0-2   |





|      |     |       | Drive Starte | ed       |       | Drive | Ended             | Consur   | med   |
|------|-----|-------|--------------|----------|-------|-------|-------------------|----------|-------|
| Team | Qtr | Spot  | Time         | Obtained | Spot  | Time  | How lost          | PI - Yds | TOP   |
| LSU  | 1st | LSU25 | 15:00        | Kickoff  | FLA00 | 11:59 | *TOUCHDOWN        | 7 - 75   | 03:01 |
| FLA  |     | FLA25 | 11:59        | Kickoff  | LSU00 | 08:58 | *TOUCHDOWN        | 8 - 75   | 03:01 |
| LSU  |     | LSU25 | 08:58        | Kickoff  | FLA01 | 04:28 | Downs             | 11 - 74  | 04:30 |
| FLA  |     | FLA01 | 04:28        | Downs    | FLA42 | 02:05 | Fumble            | 6 - 41   | 02:23 |
| LSU  |     | FLA42 | 02:05        | Fumble   | FLA41 | 00:53 | Downs             | 4 - 1    | 01:12 |
| FLA  |     | FLA41 | 00:53        | Downs    | FLA44 | 14:38 | Punt              | 3 - 3    | 01:15 |
| LSU  | 2nd | LSU10 | 14:38        | Punt     | FLA11 | 11:52 | *FIELD GOAL       | 7 - 79   | 02:46 |
| FLA  |     | FLA35 | 11:52        | Kickoff  | FLA42 | 08:34 | Punt              | 6 - 7    | 03:18 |
| LSU  |     | LSU15 | 08:34        | Punt     | FLA00 | 08:21 | <b>*TOUCHDOWN</b> | 1 - 85   | 00:13 |
| FLA  |     | FLA25 | 08:21        | Kickoff  | LSU00 | 04:30 | <b>*TOUCHDOWN</b> | 8 - 75   | 03:51 |
| LSU  |     | LSU25 | 04:30        | Kickoff  | FLA47 | 02:11 | Punt              | 6 - 28   | 02:19 |
| FLA  |     | FLA10 | 02:11        | Punt     | FLA18 | 00:00 | End of half       | 3 - 8    | 02:11 |
| FLA  | 3rd | FLA23 | 14:48        | Kickoff  | FLA28 | 13:37 | Punt              | 3 - 5    | 01:11 |
| LSU  |     | LSU19 | 13:37        | Punt     | FLA00 | 11:05 | <b>*TOUCHDOWN</b> | 6 - 81   | 02:32 |
| FLA  |     | FLA25 | 11:05        | Kickoff  | LSU00 | 09:37 | <b>*TOUCHDOWN</b> | 4 - 75   | 01:28 |
| FLA  |     | LSU23 | 09:32        | Kickoff  | LSU00 | 07:16 | <b>*TOUCHDOWN</b> | 5 - 23   | 02:16 |
| LSU  |     | LSU25 | 07:16        | Kickoff  | FLA00 | 06:09 | <b>*TOUCHDOWN</b> | 4 - 75   | 01:07 |
| FLA  |     | FLA25 | 06:09        | Kickoff  | FLA30 | 04:19 | Punt              | 3 - 5    | 01:50 |
| LSU  |     | LSU30 | 04:19        | Punt     | FLA00 | 02:18 | <b>*TOUCHDOWN</b> | 5 - 70   | 02:01 |
| FLA  |     | FLA25 | 02:18        | Kickoff  | LSU00 | 10:27 | <b>*TOUCHDOWN</b> | 13 - 75  | 06:51 |
| LSU  | 4th | LSU25 | 10:27        | Kickoff  | FLA00 | 09:14 | <b>*TOUCHDOWN</b> | 3 - 75   | 01:13 |
| FLA  |     | FLA30 | 09:14        | Kickoff  | FLA49 | 06:34 | Downs             | 5 - 19   | 02:40 |
| LSU  |     | FLA49 | 06:34        | Downs    | FLA00 | 02:25 | <b>*TOUCHDOWN</b> | 7 - 49   | 04:09 |
| FLA  |     | FLA25 | 02:25        | Kickoff  | LSU05 | 00:28 | Downs             | 13 - 70  | 01:57 |
| LSU  |     | LSU05 | 00:28        | Downs    | LSU04 | 00:00 | End of half       | 11       | 00:28 |





P1

R2

P3

DG

# **1st Quarter**

Florida wins toss and defers; LSU will receive; FLA will defend South end-zone. #29 T.Smack kickoff 65 yards to the LSU00, Touchback. LSU drive starts at 15:00 1-10 LSU25 No Huddle-Shotgun #5 J.Daniels pass incomplete short right to #8 M.Nabers broken up by #8 J.Kimber. 2-10 LSU25 No Huddle-Shotgun #27 J.Williams rush middle for 1 yard gain to the LSU26 (#94 T.Sapp). (14:06) Timeout by LSU. 3-9 LSU26 No Huddle-Shotgun #5 J.Daniels pass complete short right to #8 M.Nabers for 38 yards to the FLA36 (#1 P.Umanmielen; #19 T.Searcy), 1ST DOWN. 1-10 FLA36 No Huddle-Shotgun #5 J.Daniels rush right for 14 yards gain to the FLA22 (#18 B.Thornton), out of bounds, 1ST DOWN. 1-10 FLA22 No Huddle-Shotgun #5 J.Daniels pass complete short middle to #8 M.Nabers for 18 yards to the FLA04 (#14 J.Castell; #23

J.Hill). 1ST DOWN. 1-G FLA04 No Huddle-Shotgun #27 J.Williams rush middle for 3 yards gain to the FLA01 (#17 S.Williams; #7 C.McClellan). FLA01 No Huddle-Shotgun #27 J.Williams rush left for 1 yard gain to the FLA00 TOUCHDOWN, clock 11:59. 2-G FLA03 #34 D.Ramos kick attempt good (H: #19 J.Bramblett, LS: #44 S.Roy) Florida 0, LSU 7. 7 plays, 75 yards, 03:01 #31 N.Dibert kickoff 65 yards to the FLA00, Touchback. Florida drive starts at 11:59 1-10 FLA25 No Huddle-Shotgun #2 M.Johnson Jr. rush left for 6 yards gain to the FLA31 (#8 M.Burns; #35 S.Jones). No Huddle-Shotgun #15 G.Mertz pass complete short right to #1 R.Pearsall for 8 yards to the FLA39 (#14 A.Sam), 1ST P1 2-4 FLA31 DOWN. 1-10 FLA39 No Huddle-Shotgun #2 M.Johnson Jr. rush middle for 8 yards gain to the FLA47 (#1 O.Speights; #14 A.Sam). FLA47 No Huddle-Shotgun #15 G.Mertz pass complete short right to #3 E.Wilson III for 5 yards to the LSU48 (#25 J.Toviano), 1ST P2 2-2 DOWN. 1-10 LSU48 No Huddle-Shotgun #15 G.Mertz pass complete short left to #3 E.Wilson III for 6 yards to the LSU42 (#4 H.Perkins Jr.). LSU42 No Huddle-Shotgun #15 G.Mertz pass complete short middle to #1 R.Pearsall for 14 yards to the LSU28 (#8 M.Burns), 1ST 2-4 P3 DOWN. 1-10 LSU28 No Huddle-Shotgun #15 G.Mertz pass complete short middle to #1 R.Pearsall for 19 yards to the LSU09 (#25 J.Toviano; P4 #14 A.Sam), 1ST DOWN.

#### LSU09 No Huddle-Shotgun #15 G.Mertz pass complete short left to #3 E.Wilson III for 9 yards to the LSU00 TOUCHDOWN, clock 1-G 08:58. LSU03 #29 T.Smack kick attempt good (H: #26 J.Crawshaw, LS: #42 R.Underwood)

Florida 7, LSU 7. 8 plays, 75 yards, 03:01

#29 T.Smack kickoff 65 yards to the LSU00, Touchback.

### LSU drive starts at 08:58

1-10 LSU25 No Huddle-Shotgun #5 J.Daniels pass complete short middle to #17 C.Hilton Jr. for 9 yards to the LSU34 (#17 S.Williams).

- LSU34 No Huddle-Shotgun #5 J.Daniels pass complete short right to #86 M.Taylor for 18 yards to the FLA48 (#18 B.Thornton), 1ST P4 2-1 DOWN.
- 1-10 FLA48 No Huddle-Shotgun #5 J.Daniels pass complete short middle to #8 M.Nabers for 6 yards to the FLA42 (#3 J.Marshall Jr.). 2-4 FLA42 No Huddle-Shotgun #5 J.Daniels pass complete short left to #11 B.Thomas Jr. for 10 yards to the FLA32 (#8 J.Kimber), 1ST P5 DOWN
- 1-10 FLA32 No Huddle-Shotgun #4 J.Emery Jr. rush right for 8 yards gain to the FLA24 (#14 J.Castell; #11 K.Collins).
- 2-2 FLA24 No Huddle-Shotgun #5 J.Daniels rush left for 4 yards gain to the FLA20 (#34 M.Nunnery), 1ST DOWN.

| 2-2  | I LA24 | No fludule-Sholgun #3 3. Danleis rush leit for 4 yards gain to the r LA20 (#34 M. Numlery), 131 DOWN. | 110 |
|------|--------|---|-----|
| 1-10 | FLA20  | No Huddle-Shotgun #4 J.Emery Jr. rush middle for 14 yards gain to the FLA06 (#8 J.Kimber), 1ST DOWN.  | R7  |
|      |        | r. injured on the play.   |     |

1-G FLA06 No Huddle-Shotgun #27 J.Williams rush left for 5 yards gain to the FLA01 (#88 C.Banks; #95 J.Lyons).

- No Huddle-Shotgun #27 J.Williams rush middle for 0 yards to the FLA01 (#17 S.Williams; #88 C.Banks). 2-G FLA01
- 3-G FLA01 No Huddle-Shotgun #27 J.Williams rush left for 0 yards to the FLA01 (#95 J.Lyons).
- FLA01 No Huddle-Shotgun #27 J.Williams rush middle for 0 yards to the FLA01 (#11 K.Collins; #15 D.Wingo). 4-G
  - 11 plays, 74 yards, 04:30

# Florida drive starts at 04:28

| 1-10 FLA01 | No Huddle-Shotgun #15 G.Mertz pass complete short right to #89 H.Hansen for 24 yards to the FLA25 (#14 A.Sam), 1ST | P5 |
|------------|--|----|
|            | DOWN.  |    |
| 1-10 FLA25 | No Huddle-Shotgun #7 T.Etienne rush left for 8 yards gain to the FLA33 (#14 A.Sam; #15 S.Ryan).                    |    |

- 2-2 FLA33 No Huddle-Shotgun #15 G.Mertz pass complete short left to #89 H.Hansen for 10 yards to the FLA43 (#8 M.Burns; #1 P6 O.Speights), 1ST DOWN. No Huddle-Shotgun #7 T.Etienne rush left for 2 yards gain to the FLA45 (#35 S.Jones; #99 J.Jefferson).
- 1-10 FLA43
- No Huddle-Shotgun #15 G.Mertz pass incomplete short left to #1 R.Pearsall. 2-8 FLA45
- FLA45 No Huddle-Shotgun #15 G.Mertz sacked for loss of 3 yards to the FLA42 (#13 B.Swinson), fumble by #15 G.Mertz 3-8 recovered by LSU #25 J.Toviano at FLA42, End Of Play.
  - 6 plays, 41 yards, 02:23

### LSU drive starts at 02:05

- 1-10 FLA42 No Huddle-Shotgun #28 K.Jackson rush right for 5 yards gain to the FLA37 (#99 C.Jackson; #10 M.Mitchell).
- No Huddle-Shotgun #5 J.Daniels pass incomplete short right to #8 M.Nabers broken up by #3 J.Marshall Jr.. FLA37 2-5
- 3-5 FLA37 No Huddle-Shotgun #5 J.Daniels sacked for loss of 2 yards to the FLA39 (#23 J.Hill)
- FLA39 No Huddle-Shotgun #5 J.Daniels sacked for loss of 2 yards to the FLA41 (#7 C.McClellan, #15 D.Wingo). 4-7

### 4 plays, 1 yards, 01:12

# Florida drive starts at 00:53

- 1-10 FLA41 No Huddle-Shotgun #2 M.Johnson Jr. rush right for 0 yards to the FLA41 (#1 O.Speights; #2 O.Oghoufo).
- 2-10 FLA41 PENALTY FLA Personal Foul (#76 D.George Jr.) 15 yards from FLA41 to FLA26. NO PLAY.
- 2-25 FLA26 No Huddle-Shotgun #15 G.Mertz pass complete short left to #2 M.Johnson Jr. for 7 yards to the FLA33 (#1 O.Speights; #30 G.Penn III).





|         |       | Time  |   | 1st Downs |   |   | Conve | rsions |         |            |           |
|---------|-------|-------|---|-----------|---|---|-------|--------|---------|------------|-----------|
| Summary | Score | Poss  | R | Р         | Х | Т | 3rd   | 4td    | Rushing | Passing    | Penalties |
| Florida | 7     | 06:17 | 0 | 6         | 0 | 6 | 0-1   | 0-0    | 6-21    | 9-10-0-102 | 1-15      |
| LSU     | 7     | 08:43 | 3 | 4         | 0 | 7 | 1-3   | 0-2    | 14-51   | 6-8-0-99   | 0-0       |





| FIRST QUARTER           |                        |        |            |         |        |             |            |                      | FLA    |      |       |     | LSU    |      |     |  |  |  |
|-------------------------|------------------------|--------|------------|---------|--------|-------------|------------|----------------------|--------|------|-------|-----|--------|------|-----|--|--|--|
| Score                   |                        |        |            |         |        |             |            |                      | 7      |      |       |     | 7      |      |     |  |  |  |
| FIRST DOWNS             |                        |        |            |         |        |             |            |                      | 6      |      |       |     | 7      |      |     |  |  |  |
| RUSHES-YARDS (NET       | Γ)                     |        |            |         |        |             |            |                      | 6-21   |      |       |     | 14-51  | 1    |     |  |  |  |
| PASSING YDS (NET)       |                        |        |            |         |        |             |            |                      | 102    |      |       |     |        | 99   |     |  |  |  |
| Passes Cmp-Att-Int      |                        |        |            |         |        |             |            |                      | 9-10-0 |      |       |     | 6-8-0  | )    |     |  |  |  |
| TOTAL OFFENSE PL        | AYS-YA                 | RDS    |            |         |        |             |            |                      | 16-123 |      |       |     | 22-15  | 0    |     |  |  |  |
| Fumble Returns-Yards    |                        |        |            |         |        |             |            |                      | 0-0    |      |       |     | 0-0    |      |     |  |  |  |
| Punt Returns-Yards      |                        |        |            |         |        |             |            |                      | 0-0    |      |       |     | 0-0    |      |     |  |  |  |
| Kickoff Returns-Yards   |                        |        |            |         |        |             |            |                      | 0-0    |      |       |     | 0-0    |      |     |  |  |  |
| Interception Returns-Ya | ards                   |        |            |         |        |             |            |                      | 0-0    |      |       |     | 0-0    |      |     |  |  |  |
| Punts (Number-Avg)      |                        |        |            |         |        |             |            |                      | 0-0.0  |      |       |     | 0-0.0  | )    |     |  |  |  |
| Fumbles-Lost            |                        |        |            |         |        |             |            |                      | 1-1    |      |       |     | 0-0    |      |     |  |  |  |
| Penalties-Yards         |                        |        |            |         |        |             |            |                      | 1-15   |      |       |     | 0-0    |      |     |  |  |  |
| Possession Time         |                        |        |            |         |        |             |            |                      | 06:17  |      |       |     | 08:43  | 3    |     |  |  |  |
| Third-Down Conversion   | IS                     |        |            |         |        |             |            |                      | 0 of 1 |      |       |     | 1 of 3 | 3    |     |  |  |  |
| Fourth-Down Conversion  | ons                    |        |            |         |        |             |            |                      | 0 of 0 |      |       |     | 0 of 2 | 2    |     |  |  |  |
| Red-Zone Scores-Char    | nces                   |        |            |         |        |             |            |                      | 1-1    |      |       |     | 1-2    |      |     |  |  |  |
|                         |                        | FLO    | RIDA       |         |        |             |            |                      |        | LS   | U     |     |        |      |     |  |  |  |
| Rushing                 | No.                    | Gain   | Loss       | Net     | TD     | Lg          | Avg        | Rushing              | No.    | Gain | Loss  | Net | TD     | Lg   | A١  |  |  |  |
| Montrell Johnson Jr.    | 3                      | 14     | 0          | 14      | 0      | 8           | 4.7        | John Emery Jr.       | 2      | 22   | 0     | 22  | 0      | 14   | 11  |  |  |  |
| Trevor Etienne          | 2                      | 10     | 0          | 10      | 0      | 8           | 5.0        | Jayden Daniels       | 4      | 18   | 4     | 14  | 0      | 14   | 3   |  |  |  |
| Graham Mertz            | 1                      | 0      | 3          | -3      | 0      | 0           | -3.0       | Josh Williams        | 7      | 10   | 0     | 10  | 1      | 5    | 1   |  |  |  |
|                         |                        |        |            |         |        |             |            | Kaleb Jackson        | 1      | 5    | 0     | 5   | 0      | 5    | 5   |  |  |  |
| Passing                 | C-A                    | -1     | Yds        | TD      | Long   | 3           | Sack       | Passing              | C-A-I  | I Y  | ′ds 1 | ГD  | Long   | 3    | Sac |  |  |  |
| Graham Mertz            | 9-10                   | -0     | 102        | 1       | 24     |             | 1          | Jayden Daniels       | 6-8-0  | ) !  | 99    | 0   | 38     |      | 2   |  |  |  |
| Receiving               | TAR                    | No.    | Yards      | s YA    | AC .   | TD          | Long       | Receiving            | TAR    | No.  | Yards | Y.  | AC     | TD   | Lon |  |  |  |
| Ricky Pearsall          | 4                      | 3      | 41         | 1       | 0      | 0           | 19         | Malik Nabers         | 5      | 3    | 62    | 6   | 51     | 0    | 38  |  |  |  |
| Eugene Wilson III       | 3                      | 3      | 20         | 2       | 5      | 1           | 9          | Mason Taylor         | 1      | 1    | 18    | 1   | 2      | 0    | 18  |  |  |  |
| Hayden Hansen           | 2                      | 2      | 34         | 1       | 4      | 0           | 24         | Brian Thomas Jr.     | 1      | 1    | 10    | 3   | 3      | 0    | 10  |  |  |  |
| Montrell Johnson Jr.    | 1                      | 1      | 7          | Ę       | 5      | 0           | 7          | Chris Hilton Jr.     | 1      | 1    | 9     | 2   | 2      | 0    | 9   |  |  |  |
| Punting                 | No.                    | Yds    | Avg        | Lor     | ng     | In20        | тв         | Punting              | No.    | Yds  | Avg   | Loi | ng     | In20 | т   |  |  |  |
| Punt Returns            | No.                    |        | Yards      |         | TD     | L           | ong        | Punt Returns         | No.    |      | Yards |     | TD     | L    | ong |  |  |  |
| Kick Returns            | No.                    |        | Yards      |         | TD     | L           | ong        | Kick Returns         | No.    |      | Yards |     | TD     | L    | ong |  |  |  |
| Tackles                 | UA-                    | A      | Total      | :       | Sacks  |             | TFL        | Tackles              | UA-    | A    | Total | 1   | Sacks  |      | TFI |  |  |  |
| Scooby Williams         | 1-2                    | 2      | 3          |         | 0.0    |             | 0.0        | Andre Sam            | 2-3    | ;    | 5     |     | 0.0    |      | 0.0 |  |  |  |
| Bryce Thornton          | 2-0                    | )      | 2          |         | 0.0    |             | 0.0        | Omar Speights        | 0-4    |      | 4 0.0 |     | 0.0    |      | 0.0 |  |  |  |
| Caleb Banks             | Banks 0-2 2 0.0 0.0 Ma |        |            |         |        | Major Burns | 1-2        | 2                    | 3      |      | 0.0   |     | 0.0    |      |     |  |  |  |
| Chris McClellan         | 0-2                    | 2      | 2          |         | 0.5    |             | 0.5        | Javien Toviano       | 1-1    |      | 2     |     | 0.0    |      | 0.0 |  |  |  |
| Qtr Time Scoring P      | lay                    |        |            |         |        |             |            |                      |        |      |       |     |        |      | ٧·  |  |  |  |
| 1st 11:59 LSU - #27     | •                      | ns 1 y | d rush (#3 | 34 D.Ra | mos ki | ck), 7      | -75, 03:01 |                      |        |      |       |     |        |      | 0-  |  |  |  |
|                         |                        |        |            |         |        |             |            | k kick), 8-75, 03:01 |        |      |       |     |        |      | 7-  |  |  |  |





# 2nd Quarter

|                    |                | 2nd Quarter  |            |
|--------------------|----------------|--|------------|
| 3-18               | FLA33          | No Huddle-Shotgun #15 G.Mertz rush left for 11 yards gain to the FLA44 (#8 M.Burns), out of bounds PENALTY FLA Holding declined.   |            |
| 4-7                | FLA44          | #26 J.Crawshaw punt 46 yards to the LSU10 fair catch by #80 G.Clayton Jr. at LSU10.<br>3 plays, 3 yards, 01:15   |            |
|                    |                | arts at 14:38  |            |
|                    |                | No Huddle-Shotgun #5 J.Daniels pass incomplete deep right to #86 M.Taylor.<br>No Huddle-Shotgun #5 J.Daniels pass complete deep left to #11 B.Thomas Jr. for 41 yards to the FLA49 (#23 J.Hill), out of<br>bounds, 1ST DOWN.   | P8         |
| 1-10               | FLA11          | No Huddle-Shotgun #5 J.Daniels rush right for 38 yards gain to the FLA11 (#14 J.Castell), out of bounds, 1ST DOWN.<br>No Huddle-Shotgun #5 J.Daniels pass incomplete short left to #11 B.Thomas Jr<br>No Huddle-Shotgun #5 J.Daniels rush middle for 3 yards loss to the FLA14 (#34 M.Nunnery).  | R9         |
| 3-13               | FLA14          | (12:38) Timeout by LSU.<br>(12:38) No Huddle-Shotgun #5 J.Daniels pass complete short left to #11 B.Thomas Jr. for 3 yards to the FLA11 (#2  |            |
| 4-10               | FLA11          | J.Jackson).<br>#34 D.Ramos field goal attempt from 28 yards GOOD (H: #19 J.Bramblett, LS: #44 S.Roy), clock 11:52.   |            |
|                    |                | Florida 7, LSU 10.   |            |
| Flori              | da drive       | <i>7 plays, 79 yards, 02:46</i><br>#31 N.Dibert kickoff 64 yards to the FLA01, out of bounds at FLA01.<br><b>starts at 11:52</b>   |            |
|                    |                | No Huddle-Shotgun #15 G.Mertz sacked for loss of 1 yard to the FLA34 (#94 P.Shand).<br>No Huddle-Shotgun #7 T.Etienne rush left for 4 yards gain to the FLA38 (#99 J.Jefferson; #90 J.Guillory).<br>(10:35) Timeout by LSU.  |            |
| 3-7                | FLA38          | (10:35) No Huddle-Shotgun #15 G.Mertz pass complete short right to #1 R.Pearsall for 9 yards to the FLA47 (#26 A.Stamps), 1ST DOWN.  | P7         |
|                    |                | No Huddle-Shotgun #15 G.Mertz pass complete short left to #3 E.Wilson III for 4 yards to the LSU49 (#15 S.Ryan).   |            |
| 2-6<br>3-5         | LSU49<br>LSU48 | No Huddle-Shotgun #7 T.Etienne rush left for 1 yard gain to the LSU48 (#99 J.Jefferson).<br>No Huddle-Shotgun #15 G.Mertz sacked for loss of 5 yards to the FLA47 (#4 H.Perkins Jr.), fumble by #15 G.Mertz<br>recovered by FLA #58 A.Barber at FLA47 #58 A.Barber return 0 yards to the FLA44 lateral to #8 A.Boardingham for 2 yards<br>loss to the FLA42 (#8 M.Burns).                                      |            |
| 4-15               | FLA42          | #26 J.Crawshaw punt 43 yards to the LSU15, out of bounds at LSU15.   |            |
| LSU                | drive st       | 6 plays, 7 yards, 03:18<br>arts at 08:34   |            |
|                    | LSU15          | No Huddle-Shotgun #5 J.Daniels rush left for 85 yards gain to the FLA00 TOUCHDOWN, clock 08:21, 1ST DOWN. #34 D.Ramos kick attempt good (H: #19 J.Bramblett, LS: #44 S.Roy).   | R10        |
|                    |                | Florida 7, LSU 17.   |            |
|                    |                | <i>1 plays, 85 yards, 00:13</i><br>#31 N.Dibert kickoff 65 yards to the FLA00, Touchback.  |            |
| Florie             | da drive       | starts at 08:21  |            |
| 2-10               | FLA25          | No Huddle-Shotgun #15 G.Mertz pass incomplete short right to #89 H.Hansen.<br>No Huddle-Shotgun #2 M.Johnson Jr. rush right for 2 yards gain to the FLA27 (#30 G.Penn III; #94 P.Shand).   |            |
| 3-8<br>3-13<br>3-8 | FLA22          | PENALTY FLA False Start (#75 K.Waites) 5 yards from FLA27 to FLA22. NO PLAY.<br>PENALTY LSU Delay Of Game (#1 O.Speights) 5 yards from FLA22 to FLA27. NO PLAY.<br>No Huddle-Shotgun #15 G.Mertz pass complete short left to #2 M.Johnson Jr. for 18 yards to the FLA45 (#1 O.Speights;  | PX9        |
| 0-0                |                | #25 J.Toviano), 1ST DOWN, PENALTY LSU Targeting (#14 A.Sam) 15 yards from FLA45 to LSU40, 1ST DOWN. The previous play is under review. The ruling on the field has been overturned. Targeting was confirmed and player disqualified (OVERTURNED PLAY: No Huddle-Shotgun #15 G.Mertz pass complete short left to #2 M.Johnson Jr. for 18 yards to the FLA45 (#1 O.Speights; #25 J.Toviano), 1ST DOWN, PENALTY). | 173        |
|                    |                | No Huddle-Shotgun #15 G.Mertz rush right for 6 yards gain to the LSU34 (#2 O.Oghoufo).   | D10        |
|                    |                | No Huddle-Shotgun #2 M.Johnson Jr. rush middle for 5 yards gain to the LSU29 (#2 O.Oghoufo), 1ST DOWN.<br>No Huddle-Shotgun #15 G.Mertz pass complete short right to #2 M.Johnson Jr. for 3 yards to the LSU26 (#25 J.Toviano; #8<br>M.Burns) PENALTY LSU UNR: Unnecessary Roughness (#90 J.Guillory) 13 yards from LSU26 to LSU13, 1ST DOWN.  | R10<br>X11 |
|                    |                | (05:13) No Huddle-Shotgun #3 E.Wilson III rush left for 6 yards gain to the LSU07 (#4 H.Perkins Jr.; #30 G.Penn III).  |            |
|                    | LSU07          | (04:43) No Huddle-Shotgun #7 T.Etienne rush left for 7 yards gain to the LSU00 TOUCHDOWN, clock 04:30, 1ST DOWN.<br>#29 T.Smack kick attempt good (H: #26 J.Crawshaw, LS: #42 R.Underwood).  | R12        |
|                    |                | Florida 14, LSU 17.  |            |
| LSU                | drive sta      | <i>8 plays, 75 yards, 03:51</i><br>#29 T.Smack kickoff 65 yards to the LSU00, Touchback.<br>arts at 04:30  |            |
| 1-10               | LSU25          | No Huddle-Shotgun #5 J.Daniels rush middle for 5 yards gain to the LSU30 (#95 J.Lyons; #11 K.Collins).   |            |
|                    |                | No Huddle-Shotgun #28 K.Jackson rush middle for 8 yards gain to the LSU38 (#11 K.Collins; #14 J.Castell), 1ST DOWN.<br>No Huddle-Shotgun #5 J.Daniels pass complete short middle to #8 M.Nabers for 14 yards to the FLA48 (#8 J.Kimber; #17<br>S.Williams), 1ST DOWN.  | R11<br>P12 |
|                    |                | No Huddle-Shotgun #28 K.Jackson rush right for 1 yard gain to the FLA47 (#11 K.Collins; #17 S.Williams).<br>No Huddle-Shotgun #5 J.Daniels pass incomplete short middle to #2 K.Lacy QB hurried by #1 P.Umanmielen.  |            |
| 2-9<br>3-9<br>4-9  | FLA47          | No Huddle-Shotgun #5 J.Daniels pass incomplete short right to #8 M.Nabers PENALTY LSU Holding declined.<br>#19 J.Bramblett punt 37 yards to the FLA10 fair catch by #1 R.Pearsall at FLA10.<br>6 plays, 28 yards, 02:19  |            |
|                    |                | starts at 02:11<br>PENALTY FLA Delay Of Game (#15 G.Mertz) 5 yards from FLA10 to FLA05. NO PLAY.   |            |
|                    |                | No Huddle-Shotgun #7 T.Etienne rush middle for 1 yard gain to the FLA06 (#30 G.Penn III).<br>(01:25) Timeout by FLA.   |            |
| 2-14               | FLA06          | (01:25) No Huddle-Shotgun #7 T.Etienne rush middle for 3 yards gain to the FLA09 (#13 B.Swinson; #1 O.Speights).   |            |
|                    |                |  |            |

POWERED BY **Senius sports** 



3-11 FLA09 No Huddle-Shotgun #15 G.Mertz pass incomplete short right PENALTY LSU Offside (#0 M.Smith) 5 yards from FLA09 to FLA14. NO PLAY.

3-6 FLA14 No Huddle-Shotgun #7 T.Etienne rush left for 4 yards gain to the FLA18 (#99 J.Jefferson). 3 plays, 8 yards, 02:11

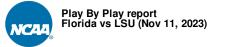
|         |       | Time  |   | 1st D | owns |   | Conve | ersions |         |          |           |
|---------|-------|-------|---|-------|------|---|-------|---------|---------|----------|-----------|
| Summary | Score | Poss  | R | Р     | Х    | Т | 3rd   | 4td     | Rushing | Passing  | Penalties |
| Florida | 7     | 09:42 | 2 | 2     | 2    | 6 | 2-5   | 0-0     | 13-39   | 4-5-0-34 | 2-10      |
| LSU     | 10    | 05:18 | 3 | 2     | 0    | 5 | 0-2   | 0-0     | 6-134   | 3-7-0-58 | 4-38      |





|         |   |  |   |  |   |  | FLA   |   |   |  | LSU  | I   |  |
|---------|---|--|---|--|---|--|---|---|---|--|--|---|--|
|         |   |  |   |  |   |  | 7   |   |   |  | 10   |   |  |
|         |   |  |   |  |   |  | 6   |   |   |  | 5  |   |  |
| Г)      |   |  |   |  |   |  | 13-39   |   |   |  | 6-134  | 4   |  |
|         |   |  |   |  |   |  | 34  |   |   |  |  |   |  |
|         |   |  |   |  |   |  | 4-5-0   |   |   |  | 3-7-0  | )   |  |
| AYS-YAF | RDS   |  |   |  |   |  | 18-73   |   |   |  | 13-19  | 2   |  |
|         |   |  |   |  |   |  | 0-0   |   |   |  | 0-0  |   |  |
|         |   |  |   |  |   |  | 0-0   |   |   |  | 0-0  |   |  |
|         |   |  |   |  |   |  | 0-0   |   |   |  | 0-0  |   |  |
| ards    |   |  |   |  |   |  | 0-0   |   |   |  | 0-0  |   |  |
|         |   |  |   |  |   |  | 2-44.5  |   |   |  | 1-37.  | 0   |  |
|         |   |  |   |  |   |  | 1-0   |   |   |  | 0-0  |   |  |
|         |   |  |   |  |   |  | 2-10  |   |   |  | 4-38   | 6   |  |
|         |   |  |   |  |   |  | 09:42   |   |   |  | 05:18  | 3   |  |
| IS      |   |  |   |  |   |  | 2 of 5  |   |   |  | 0 of 2   | 2   |  |
| ons     |   |  |   |  |   |  | 0 of 0  |   |   |  | 0 of (   | 0   |  |
| ices    |   |  |   |  |   |  | 1-1   |   |   |  | 1-1  |   |  |
|         | FLOF  | IDA  |   |  |   |  |   | LSI   | U   |  |  |   |  |
| No.     | Gain  | Loss   | Net   | TD Lg  | l Avg   | Rushing  | No.   | Gain  | Loss  | Net  | TD   | Lg  | Avg  |
| 6       | 20  | 0  | 20  | 1 7  | 3.3   | Jayden Daniels   | 4   | 128   | 3   | 125  | 1  | 85  | 31.2   |
| 4       | 17  | 6  | 11  | 0 11   | 2.8   | Kaleb Jackson  | 2   | 9   | 0   | 9  | 0  | 8   | 4.5  |
| 2       | 7   | 0  | 7   | 0 5  | 3.5   |  |   |   |   |  |  |   |  |
| 1       | 6   | 0  | 6   | 0 6  | 6.0   |  |   |   |   |  |  |   |  |
| C-A-I   |   |  |   | •  | Sack  | Passing  | C-A-I   |   |   |  |  | 9   | Sack   |
|         |   | 34   | 0   | 18   | 2   | Jayden Daniels   | 3-7-0   | Ę   |   | -  | 41   |   | 0  |
|         | No.   | Yards  | YAC   |  | Long  | Receiving  | TAR   | No.   |   | ; YA   | NC   |   | Long   |
|         |   |  | -   | -  | -   |  |   |   |   | -  |  | -   | 41   |
|         |   | -  | -   | -  |   |  |   | -   |   |  |  | -   | 14   |
|         |   |  |   |  |   |  |   | -   | -   | -  |  |   | 0  |
| 1       | 0   | 0  | 0   | 0  | 0   | Kyren Lacy   | 1   | 0   | 0   | 0  | )  | 0   | 0  |
| No.     | Yds   | Avg  | Long  | ,  | ТВ  | Punting  | No.   | Yds   | Avg   |  | -  | In20  | тв   |
| 2       | 89  | 44.5   | 46  | 2  | 0   | Jay Bramblett  | 1   | 37  | 37.0  | 37   | 7  | 1   | 0  |
| No.     |   | Yards  | T   | כ  | Long  | Punt Returns   | No.   |   | Yards   |  | TD   | L   | .ong   |
| No.     |   | Yards  | T   | כ  | Long  | Kick Returns   | No.   |   | Yards   |  | TD   | L   | .ong   |
| UA-A    | 4   | Total  | Sa  | acks   | TFL   | Tackles  | UA-A  | 4   | Total   | ę  | Sacks  |   | TFL  |
| 0-3     |   | 3  | (   | 0.0  | 0.0   | Greg Penn III  | 1-2   |   | 3   |  | 0.0  |   | 0.0  |
| 1-1     |   | 2  | (   | 0.0  | 0.0   | Jordan Jefferson   | 2-1   |   | 3   |  | 0.0  |   | 0.0  |
| 0-2     |   | 2  | (   | 0.0  | 0.0   | Major Burns  | 2-1   |   | 3   |  | 0.0  |   | 1.0  |
| 1-0     |   | 1  | (   | 0.0  | 0.0   | Harold Perkins Jr.   | 1-1   |   | 2   |  | 1.0  |   | 1.0  |
| 1-0     |   |  |   |  |   |  |   |   |   |  |  |   |  |
| lay     |   |  |   |  |   |  |   |   |   |  |  |   | V-H  |
| lay     | s 28 yc   | I FG, 7-79   | , 02:46   |  |   |  |   |   |   |  |  |   | <b>V-Н</b><br>0-З  |
|         | ards<br>is<br>ons<br>inces<br>No.<br>6<br>4<br>2<br>1<br><b>C-A-I</b><br>4-5-0<br><b>TAR</b><br>2<br>1<br>1<br>1<br>1<br><b>No.</b><br>2<br><b>No.</b><br><b>No.</b><br><b>UA-/</b><br>0-3<br>1-1 | AYS-YARDS<br>ards<br>TAR<br>10<br>C-A-I<br>1<br>1<br>1<br>1<br>1<br>1<br>1<br>1<br>1<br>1<br>1<br>1<br>1 | AYS-YARDS         ards         ards         Issee         FLORIDA         No.       Gain       Loss         6       20       0         4       17       6         2       7       0         1       6       0         C-A-I       Yds       T         4-5-0       34       0         2       2       21         1       1       9         1       1       9         1       1       9         1       1       4         10       0       0         No.       Yards       Avg         2       89       44.5         10       0       0         2       89       44.5         10       0       0         2       89       44.5         10       0       0         2       89       44.5         No.       Yards         No.       Yards         0-3       3         1-1       2 | AYS-YARDS         ards         ards         ards         bis         bis | AYS-YARDS         ards         ards         ards         sons <b>FLORIDA FLORIDA No.</b> Gain       Loss       Net       TD       Logs         6       20       0       20       1       7         4       17       66       11       0       11         2       7       0       7       0       5         1       6       0       6       0       6 <b>C-A-I</b> Yds       TD       Long       1         4-5-0       34       0       18       0         1       9       0       0       0         1       1       9       0       0         1       1       8       0       0         1       1       4       0       0         1       9       0       0       0         1       1       8       0       0         1       9       0       0       0       0         1       1       8       0       1         1       1 | AYS-YARDS<br>ards<br>ards<br>bas<br>bas<br>bas<br>bas<br>bas<br>bas<br>bas<br>ba | AYS-YARDS<br>ards<br>ards<br>bors<br>bress<br>FLORIDA<br>No. Gain Loss Net TD Long<br>A 17 6 11 0 11 2.8<br>2 7 0 7 0 5 3.5<br>1 6 0 6 0 6 6.0<br>C-A- Yds TD Long<br>4 17 6 11 0 11 2.8<br>2 7 0 7 0 5 3.5<br>1 6 0 6 0 6 6.0<br>C-A- Yds TD Long<br>A 4 17 6 11 8 0 18<br>4 17 6 11 0 18 2<br>TAR No. Yards YAC TD Long<br>1 1 9 0 0 9<br>1 1 9 0 0 9<br>1 1 4 8 0 44<br>1 9 0 0 9<br>1 1 4 88 0 4<br>1 1 0 10 0 0<br>1 4 8 0 4<br>1 0 0 0 0<br>1 1 2.8<br>2 70 0 7 0 5 3.5<br>1 8 0 18<br>1 8 0<br>1 8 0<br>1 1 2.8<br>1 8 0<br>1 8 0<br>1 8 0<br>1 1 2.8<br>1 8 0<br>1 8 0<br>1 8 0<br>1 1 2.8<br>1 8 0<br>1 8 0<br>1 1 2.8<br>1 8 0<br>1 8 0<br>1 8<br>1 1 0<br>1 9 0<br>1 0 9<br>1 1 2.8<br>1 8 0<br>1 8<br>1 8<br>1 1 0<br>1 9 0<br>1 1 2.0<br>1 8<br>1 1 1 4<br>1 9 0<br>1 0<br>1 1 2.8<br>1 8<br>1 8<br>1 1 1 9<br>1 8<br>1 1 1 4<br>1 9<br>1 0<br>1 1 2<br>1 8<br>1 8<br>1 1 1 4<br>1 9<br>1 0<br>1 1 2<br>1 8<br>1 8<br>1 1 1 4<br>1 9<br>1 9<br>1 8<br>1 8<br>1 1 1 4<br>1 9<br>1 9<br>1 1 1<br>1 1 4<br>1 8<br>1 1<br>1 1 4<br>1 8<br>1 1<br>1 1<br>1 1<br>1 1<br>1 1<br>1 1<br>1 1 | T)       13-39         AYS-YARDS       34         AYS-YARDS       18-73         AYS-YARDS       18-73         AYS-YARDS       0-0         ards       0-0         ards       244.5         1-0       2-44.5         1-0       2-10         09:42       0         ord       0-0         ards       1-1         No.       Gain       Loss       Net         TD       Lg       Avg         A4       17       6       11       0         1       0       11       7       3.3         4       17       6       11       0       11         7       0       7       0.5       3.5         1       6       0       6       6.0         C-A-I       Yds       TD       Long       Maison Taylor         1       1       9       0       9         1       1       9       0       0         1       9       0       0       0         1       1       8       0       1         1       4 | $ \begin{array}{c c c c c c c c c c c c c c c c c c c $ | T         6           13-39         34           34         45-0           AYS-YARDS         18-73           0-0         0-0           ards         0-0           ards         0-0           ards         0-0           s         2           FLORIDA         2           FLORIDA         20           FLORIDA         11           Po.         Gain         Loss           No.         Gain         Loss           1         7         0         7           10         11         2.8           2         7         0         7           1         6         0         6           2         7         0         7           4         17         6         11         0.8           2         7         0         7         0.5           1         6         0         6         6.0           2         2         2         18         0           3/adden Daniels         4         128         3           3/adden Daniels         4         128         4 | 7       6         13.39       34         4-50       34         4-50       4-50         AYS-YARDS       18.73         ards       0-0         ards       0-0         ards       244.5         10       244.5         10       2-10         09.42       00         09.42       00         0.5       2 of 5         5       0 of 0         1-1       0       0.6         0.6       0.6       0.6         0.7       0       5       3.5         1       6       0       6       6         2       7       0       7       3.3         4       17       6       11       2         6       20       0       2       9       9         2       7       0       7       0.5       3.5         1       6       0       6       6       0         4-5:0       34       0       18       2         4-5:0       34       0       18       2         1       1       9       0< | $ \begin{array}{c c c c c c c c c c c c c c c c c c c $ | 7         10           6         5           13.39         6-134           34         58           44.50         3.70           AVS-YARDS         0.0         0.0           ards         2.44.5         13.39           0.0         0.0         0.0           0.0         0.0         0.0           ards         2.44.5         1.37.0           1.0         0.0         0.0         0.0           2.44.5         1.37.0         0.0           2.44.5         0.0         2.44.5           1.0         0.0         0.0         0.0           2.44.5         0.0         2.44.5           1.0         1.1         1.1         1.1           1.1         0.1         0.1         2.2           1.1         0.1         0.1         2.2           1.1         0.1         1.1         2.1           1.1         0.1         1.1         2.1           1.1         0.1         1.1         2.1           1.1         1.1         2.1         1.1           1.1         0.1         1.1         2.1 |





### **3rd Quarter**

- #31 N.Dibert kickoff 65 yards to the FLA00 #7 T.Etienne return 7 yards to the FLA07 (#29 J.Hughes) PENALTY LSU Offside (#97 D.Carpenter) 5 yards from LSU35 to LSU30. NO PLAY.
- (14:55) #31 N.Dibert kickoff 67 yards to the FLA03 #7 T.Etienne return 20 yards to the FLA23 (#29 J.Hughes; #16 D.Womack).

### Florida drive starts at 14:48

- 1-10 FLA23 No Huddle-Shotgun #2 M.Johnson Jr. rush right for 4 yards gain to the FLA27 (#0 M.Smith; #1 O.Speights).
- 2-6 FLA27 No Huddle-Shotgun #2 M.Johnson Jr. rush left for 1 yard gain to the FLA28 (#1 O.Speights).
- 3-5 FLA28 No Huddle-Shotgun #15 G.Mertz pass incomplete short left to #2 M.Johnson Jr. broken up by #94 P.Shand.
- 4-5 FLA28 #26 J.Crawshaw punt 53 yards to the LSU19 fair catch by #80 G.Clayton Jr. at LSU19.
  - 3 plays, 5 yards, 01:11

### LSU drive starts at 13:37

- 1-10 LSU19 No Huddle-Shotgun #27 J.Williams rush left for 1 yard gain to the LSU20 (#23 J.Hill).
- 2-9 LSU20 No Huddle-Shotgun #5 J.Daniels rush left for 27 yards gain to the LSU47 (#3 J.Marshall Jr.), out of bounds, 1ST DOWN.
   R13
   1-10 LSU47 No Huddle-Shotgun #5 J.Daniels rush right for 3 yards gain to the LSU50 (#23 J.Hill), out of bounds.
- 2-7 LSU50 No Huddle-Shotgun #5 J.Daniels pass complete short middle to #27 J.Williams for 45 yards to the FLA05 (#8 J.Kimber), 1ST P14 DOWN.
- 1-G FLA05 No Huddle-Shotgun #5 J.Daniels pass incomplete short left to #86 M.Taylor.

|              |           | No Huddle-Shotgun #5 5.Danleis pass incomplete short left to #66 Mi. Laylor.  |             |
|--------------|-----------|---|-------------|
| 2-G          |           | No Huddle-Shotgun #28 K.Jackson rush middle for 5 yards gain to the FLA00 TOUCHDOWN, clock 11:05.                       |             |
|              | FLA03     | #34 D.Ramos kick attempt good (H: #19 J.Bramblett, LS: #44 S.Roy).  |             |
|              |           | Florida 14, LSU 24.   |             |
|              |           | 6 plays, 81 vards, 02:32  |             |
|              |           | #31 N.Dibert kickoff 65 yards to the FLA00, Touchback.  |             |
| Flori        | ida drive | starts at 11:05   |             |
|              |           | No Huddle-Shotgun #15 G.Mertz pass complete deep middle to #1 R.Pearsall for 33 vards to the LSU42 (#25 J.Toviano).     | P13         |
| 1-10         | I LAZJ    | 1ST DOWN.   | 110         |
| 1 10         |           | No Huddle-Shotgun #7 T.Etienne rush middle for 3 yards gain to the LSU39 (#4 H.Perkins Jr.).                            |             |
|              |           | Jr. injured on the play.  |             |
|              |           |   | R14         |
|              |           | (10:21) No Huddle-Shotgun #7 T.Etienne rush middle for 18 yards gain to the LSU21 (#21 R.Yaites), 1ST DOWN.             |             |
| 1-10         |           | No Huddle-Shotgun #7 T.Etienne rush middle for 21 yards gain to the LSU00 TOUCHDOWN, clock 09:37, 1ST DOWN.             | R15         |
|              | LS003     | #29 T.Smack kick attempt good (H: #26 J.Crawshaw, LS: #42 R.Underwood).   |             |
|              |           | Florida 21, LSU 24.   |             |
|              |           | 4 plays, 75 yards, 01:28  |             |
|              |           | #29 T.Smack kickoff 55 yards to the LSU10 muffed by #28 K.Jackson at LSU10 recovered by FLA #27 D.Johnson at LSU23,     |             |
|              |           | End Of Play.  |             |
| Flori        | ida drive | e starts at 09:32   |             |
| -10          | LSU23     | No Huddle-Shotgun #2 M.Johnson Jr. rush right for 8 yards gain to the LSU15 (#25 J.Toviano).                            |             |
| 2-2          | LSU15     | No Huddle-Shotgun #2 M.Johnson Jr. rush right for 3 yards gain to the LSU12 (#1 O.Speights), 1ST DOWN.                  | R10         |
|              |           | No Huddle-Shotgun #2 M.Johnson Jr. rush middle for 7 yards gain to the LSU05 (#21 R.Yaites; #1 O.Speights).             |             |
| 2-3          | LSU05     | No Huddle-Shotgun #2 M.Johnson Jr. rush left for 4 yards gain to the LSU01 (#21 R.Yaites; #35 S.Jones), 1ST DOWN.       | R17         |
| 1-G          | LSU01     | No Huddle #15 G.Mertz rush middle for 1 yard gain to the LSU00 TOUCHDOWN, clock 07:16.                                  |             |
|              |           | #29 T.Smack kick attempt good (H: #26 J.Crawshaw, LS: #42 R.Underwood).   |             |
|              |           | Florida 28, LSU 24.   |             |
|              |           | 5 plays, 23 yards, 02:16  |             |
|              |           | #29 T.Smack kickoff 65 yards to the LSU00, Touchback.   |             |
|              | drivo et  | arts at 07:16   |             |
|              |           | No Huddle-Shotgun #5 J.Daniels pass complete short left to #17 C.Hilton Jr. for 12 yards to the LSU37 (#7 C.McClellan), | P15         |
| 1-10         | L3025     | 1ST DOWN.   | F I.        |
| 1 10         |           | No Huddle-Shotgun #5 J.Daniels pass incomplete deep left to #17 C.Hilton Jr   |             |
|              |           |   |             |
| 2-10         | LSU37     | No Huddle-Shotgun #5 J.Daniels pass complete short left to #8 M.Nabers for 12 yards to the LSU49 (#8 J.Kimber), 1ST     | P16         |
|              | 1 01 140  |   | <b>D</b> 4- |
| 1-10         |           | No Huddle-Shotgun #5 J.Daniels rush middle for 51 yards gain to the FLA00 TOUCHDOWN, clock 06:09, 1ST DOWN.             | R17         |
|              | FLA03     | #34 D.Ramos kick attempt good (H: #19 J.Bramblett, LS: #44 S.Roy).  |             |
|              |           | Florida 28, LSU 31.   |             |
|              |           | 4 plays, 75 yards, 01:07  |             |
|              |           | #31 N.Dibert kickoff 65 yards to the FLA00, Touchback.  |             |
| -            |           | e starts at 06:09   |             |
| 1-10         | FLA25     | No Huddle-Shotgun #15 G.Mertz pass complete short middle to #7 T.Etienne for 5 yards to the FLA30 (#1 O.Speights).      |             |
| 2-5          | FLA30     | No Huddle-Shotgun #7 T.Etienne rush middle for 0 yards to the FLA30 (#2 O.Oghoufo; #90 J.Guillory).                     |             |
| <i>#90</i> . | J.Guillor | y injured on the play.  |             |
|              |           | No Huddle-Shotgun #15 G.Mertz pass incomplete deep left to #22 K.Jackson QB hurried by #1 O.Speights. The previous      |             |

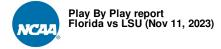
- 3-5 FLA30 No Huddle-Shotgun #15 G.Mertz pass incomplete deep left to #22 K.Jackson QB hurried by #1 O.Speights. The previous play is under review. The ruling on the field has been overturned. The pass was incomplete (OVERTURNED PLAY: (05:04) No Huddle-Shotgun #15 G.Mertz pass complete deep left to #22 K.Jackson for 29 yards to the LSU41, End Of Play, 1ST DOWN).
- 4-5 FLA30 #26 J.Crawshaw punt 40 yards to the LSU30 fair catch by #80 G.Clayton Jr. at LSU30.

### 3 plays, 5 yards, 01:50

### LSU drive starts at 04:19

- 1-10 LSU30 No Huddle-Shotgun #21 N.Cain rush middle for 8 yards gain to the LSU38 (#88 C.Banks).
- 2-2 LSU38 No Huddle-Shotgun #5 J.Daniels pass complete deep right to #11 B.Thomas Jr. for 52 yards to the FLA10 (#3 J.Marshall P18 Jr.), out of bounds, 1ST DOWN.
- 1-G FLA10 No Huddle-Shotgun #5 J.Daniels pass incomplete short right to #11 B.Thomas Jr. broken up by #3 J.Marshall Jr..
- 2-G FLA10 No Huddle-Shotgun #21 N.Cain rush middle for 4 yards gain to the FLA06 (#88 C.Banks).
- 3-G FLA06 No Huddle-Shotgun #5 J.Daniels pass complete short middle to #21 N.Cain for 6 yards to the FLA00 TOUCHDOWN, clock P19 02:18, 1ST DOWN.





FLA03 #34 D.Ramos kick attempt good (H: #19 J.Bramblett, LS: #44 S.Roy)

### Florida 28, LSU 38. 5 plays, 70 yards, 02:01

#31 N.Dibert kickoff 65 yards to the FLA00, Touchback.

### Florida drive starts at 02:18

1-10 FLA25 No Huddle-Shotgun #15 G.Mertz pass incomplete short right to #2 M.Johnson Jr. QB hurried by #4 H.Perkins Jr..

2-10 FLA25 No Huddle-Shotgun #15 G.Mertz pass complete short right to #88 M.Burke for 20 yards to the FLA45 (#4 H.Perkins Jr.), P18 1ST DOWN.

1-10 FLA45 No Huddle-Shotgun #2 M.Johnson Jr. rush middle for 2 yards gain to the FLA47 (#35 S.Jones).

2-8 FLA47 No Huddle-Shotgun #2 M.Johnson Jr. rush middle for 2 yards gain to the FLA49 (#99 J.Jefferson).

#30 G.Penn III, #58 A.Barber injured on the play.

3-6 FLA49 PENALTY FLA False Start (#75 K.Waites) 5 yards from FLA49 to FLA44. NO PLAY.

3-11 FLA44 No Huddle-Shotgun #15 G.Mertz pass complete short middle to #2 M.Johnson Jr. for 12 yards to the LSU44 (#25 J.Toviano; P19 #33 W.Weeks), 1ST DOWN.

|         |       | Time  |   | 1st D | owns |   | Conve | ersions |         |           |           |
|---------|-------|-------|---|-------|------|---|-------|---------|---------|-----------|-----------|
| Summary | Score | Poss  | R | Р     | Х    | Т | 3rd   | 4td     | Rushing | Passing   | Penalties |
| Florida | 14    | 09:15 | 4 | 3     | 0    | 7 | 1-3   | 0-0     | 13-74   | 4-7-0-70  | 1-5       |
| LSU     | 21    | 05:45 | 2 | 5     | 0    | 7 | 1-1   | 0-0     | 7-99    | 5-8-0-127 | 1-5       |





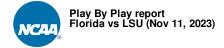
| THIRD QUARTER   |  |   |   |  |   |  |   | FLA  |   |  |  | LSU   |  |  |
|---|--|---|---|--|---|--|---|--|---|--|--|---|--|--|
| Score   |  |   |   |  |   |  |   | 14   |   |  |  | 21  |  |  |
| IRST DOWNS  |  |   |   |  |   |  |   | 7  |   |  |  | 7   |  |  |
| RUSHES-YARDS (NE  | T)   |   |   |  |   |  |   | 13-74  |   |  |  | 7-99  | )  |  |
| PASSING YDS (NET)   |  |   |   |  |   |  |   | 70   |   |  |  | 127   |  |  |
| Passes Cmp-Att-Int  |  |   |   |  |   |  |   | 4-7-0  |   |  |  | 5-8-0   | )  |  |
| OTAL OFFENSE PL   | AYS-YA   | RDS   |   |  |   |  | :   | 20-144   |   |  |  | 15-22   | 6  |  |
| Fumble Returns-Yards  |  |   |   |  |   |  |   | 0-0  |   |  |  | 0-0   |  |  |
| Punt Returns-Yards  |  |   |   |  |   |  |   | 0-0  |   |  |  | 0-0   |  |  |
| Kickoff Returns-Yards   |  |   |   |  |   |  |   | 1-20   |   |  |  | 1-13  | ;  |  |
| nterception Returns-Y   | ards   |   |   |  |   |  |   | 0-0  |   |  |  | 0-0   |  |  |
| Punts (Number-Avg)  |  |   |   |  |   |  |   | 2-46.5   |   |  |  | 0-0.0   | )  |  |
| Fumbles-Lost  |  |   |   |  |   |  |   | 0-0  |   |  |  | 1-1   |  |  |
| Penalties-Yards   |  |   |   |  |   |  |   | 1-5  |   |  |  | 1-5   |  |  |
| Possession Time   |  |   |   |  |   |  |   | 09:15  |   |  |  | 05:45   | 5  |  |
| Third-Down Conversior   | าร   |   |   |  |   |  |   | 1 of 3   |   |  |  | 1 of  | 1  |  |
| Fourth-Down Conversion  | ons  |   |   |  |   |  |   | 0 of 0   |   |  |  | 0 of (  | 0  |  |
| Red-Zone Scores-Char  | nces   |   |   |  |   |  |   | 2-2  |   |  |  | 2-2   |  |  |
|   |  | FLOR  | RIDA  |  |   |  |   |  | LS  | U  |  |   |  |  |
| Rushing   | No.  | Gain  | Loss  | Net  | TD  | Lg Avg   | Rushing   | No.  | Gain  | Loss   | Net  | TD  | Lg   | A۱   |
| revor Etienne   | 4  | 42  | 0   | 42   |   | 21 10.5  | Jayden Daniels  | 3  | 81  | 0  | 81   | 1   | 51   | 27   |
| /lontrell Johnson Jr.   | 8  | 31  | 0   | 31   | 0   | 8 3.9  | Noah Cain   | 2  | 12  | 0  | 12   | 0   | 8  | 6  |
|   |  |   |   |  |   |  |   |  |   |  |  |   |  |  |
| Graham Mertz  | 1  | 1   | 0   | 1  | 1   | 1 1.0  | Kaleb Jackson   | 1  | 5   | 0  | 5  | 1   | 5  | 5.   |
|   | -  | 1   | 0   | 1  | 1   | 1 1.0  | Kaleb Jackson<br>Josh Williams  | 1<br>1   | 5<br>1  | 0  | 5<br>1   | 1<br>0  | 5<br>1   | 5.<br>1.   |
|   | -  |   |   |  | 1<br>Long   | 1 1.0<br>Sack  |   |  | 1   | 0  |  |   | 1  |  |
| Graham Mertz<br>Passing   | 1  | I Y   | (ds T   |  |   |  | Josh Williams   | 1  | 1<br>I Y  | 0<br>/ds T   | 1  | 0   | 1  | 1.   |
| Graham Mertz<br>Passing<br>Graham Mertz   | 1<br><b>C-A</b> -  | I Y   | (ds T   | D  | Long<br>33  | Sack<br>0  | Josh Williams<br>Passing  | 1<br><b>C-A-</b>   | 1<br>I Y  | 0<br>/ds T   | 1<br>• <b>D</b>                                  | 0<br><b>Long</b><br>52  | 1  | 1.<br><b>Saci</b><br>0   |
| Graham Mertz<br>Passing<br>Graham Mertz<br>Receiving  | 1<br><b>C-A-</b><br>4-7-0  | <b>I Ү</b>  | <b>/ds T</b><br>70 (  | <b>D</b>   | Long<br>33  | Sack<br>0  | Josh Williams<br><b>Passing</b><br>Jayden Daniels   | 1<br><b>C-A-</b><br>5-8-0  | 1<br>I Y  | 0<br>/ds T<br>127  | 1<br>D<br>1<br>Y/                                | 0<br><b>Long</b><br>52  | 1  | 1.<br>Sack<br>0<br>Lon   |
| Graham Mertz<br>Passing<br>Graham Mertz<br>Receiving<br>Ricky Pearsall  | 1<br><b>C-A-</b><br>4-7-(<br><b>TAR</b>  | I Y<br>)<br>No.   | /ds T<br>70 (<br>Yards  | <b>D</b><br>0<br><b>YAC</b>  | Long<br>33<br>C TD  | Sack<br>0<br>Long  | Josh Williams<br>Passing<br>Jayden Daniels<br>Receiving   | 1<br><b>C-A-</b><br>5-8-0<br><b>TAR</b>  | 1<br>I Y<br>) 1<br>No.  | 0<br>/ds T<br>127<br>Yards   | 1<br>D<br>1<br>Y/<br>1                           | 0<br>Long<br>52<br>AC   | 1<br>g<br>TD   | 1.<br><b>Saci</b><br>0<br><b>Lon</b><br>52   |
| Graham Mertz Passing Graham Mertz Graham Mertz Receiving Ricky Pearsall Marcus Burke  | 1<br><b>C-A-</b><br>4-7-(<br><b>TAR</b><br>1   | I Ү<br>)<br>No.<br>1  | /ds T<br>70 (<br>Yards<br>33  | <b>D</b><br>0<br><b>YAC</b><br>0   | Long<br>33<br>C TE<br>0   | Sack           0           Long           33   | Josh Williams<br><b>Passing</b><br>Jayden Daniels<br><b>Receiving</b><br>Brian Thomas Jr.   | 1<br><b>C-A-</b><br>5-8-0<br><b>TAR</b><br>2   | 1<br>I Y<br>) 1<br>No.<br>1   | 0<br>/ds T<br>127<br>Yards<br>52   | 1<br>7 <b>D</b><br>1<br>1<br>1<br>1<br>1<br>4    | 0<br>Long<br>52<br>AC<br>9  | 1<br>3<br>TD<br>0  | 1.<br>Sack<br>0<br>Lon<br>52<br>45   |
| Graham Mertz  | 1<br><b>C-A-</b><br>4-7-0<br><b>TAR</b><br>1<br>1  | I Y<br>)<br>No.<br>1<br>1   | /ds T<br>70 (<br>Yards<br>33<br>20  | <b>D</b><br><b>YAC</b><br>5  | Long<br>33<br>C TC<br>0<br>0  | Sack           0           Long           33           20  | Josh Williams<br><b>Passing</b><br>Jayden Daniels<br><b>Receiving</b><br>Brian Thomas Jr.<br>Josh Williams  | 1<br><b>C-A-</b><br>5-8-0<br><b>TAR</b><br>2<br>1  | 1<br>I Y<br>) 1<br>No.<br>1<br>1  | 0<br><b>/ds T</b><br>127<br><b>Yards</b><br>52<br>45   | 1<br>• <b>D</b><br>1<br>• <b>Y</b> /<br>1<br>• 4 | 0<br>Long<br>52<br>AC<br>9  | 1<br>3<br>TD<br>0<br>0   | 1.<br>Sacl<br>0<br>Lon<br>52<br>45<br>12   |
| Graham Mertz<br>Passing<br>Graham Mertz<br>Receiving<br>Ricky Pearsall<br>Marcus Burke<br>Montrell Johnson Jr.<br>Trevor Etienne  | 1<br><b>C-A-</b><br>4-7-()<br><b>TAR</b><br>1<br>1<br>3<br>1   | I Y<br>)<br>1<br>1<br>1<br>1<br>1   | <b>/ds T</b><br>70 0<br><b>Yards</b><br>33<br>20<br>12<br>5   | <b>D</b><br><b>YAC</b><br>0<br>5<br>11<br>3  | Long<br>33<br>C TE<br>0<br>0<br>0<br>0<br>0   | Sack           0           Long           33           20           12           5   | Josh Williams<br>Passing<br>Jayden Daniels<br>Receiving<br>Brian Thomas Jr.<br>Josh Williams<br>Chris Hilton Jr.<br>Malik Nabers  | 1<br><b>C-A-</b><br>5-8-C<br><b>TAR</b><br>2<br>1<br>2<br>1<br>2<br>1                                      | 1<br>1 Y<br>1 No.<br>1<br>1<br>1<br>1<br>1                                | 0<br><b>/ds T</b><br>127<br><b>Yards</b><br>52<br>45<br>12<br>12<br>12                                     | 1<br>TD<br>1<br>1<br>1<br>4<br>-                 | 0<br>Long<br>52<br>AC<br>9<br>.0<br>7<br>1  | 1<br><b>7</b><br>0<br>0<br>0<br>0<br>0   | 1.<br>Sacl   |
| Graham Mertz<br>Passing<br>Graham Mertz<br>Receiving<br>Ricky Pearsall<br>Marcus Burke<br>Montrell Johnson Jr.<br>Frevor Etienne<br>Punting   | 1<br><b>C-A-</b><br>4-7-(<br><b>TAR</b><br>1<br>1<br>3   | I Y<br>)<br>1<br>1<br>1<br>1  | <b>/ds T</b><br>70 0<br><b>Yards</b><br>33<br>20<br>12<br>5<br><b>Avg</b>   | D<br>VAC<br>0<br>5<br>11<br>3<br><b>Long</b>   | Long<br>33<br>C TE<br>0<br>0<br>0<br>0<br>0<br>0<br>0<br>1<br>n   | Sack           0           Long           33           20           12   | Josh Williams<br>Passing<br>Jayden Daniels<br>Receiving<br>Brian Thomas Jr.<br>Josh Williams<br>Chris Hilton Jr.  | 1<br><b>C-A-</b><br>5-8-0<br><b>TAR</b><br>2<br>1<br>2   | 1<br><b>I</b> Y<br><b>No.</b><br>1<br>1<br>1<br>1                         | 0<br><b>/ds T</b><br>127<br><b>Yards</b><br>52<br>45<br>12   | 1<br>• <b>D</b><br>1<br>• <b>Y</b> /<br>1<br>• 4 | 0<br>Long<br>52<br>AC<br>9<br>.0<br>7<br>1  | 1<br>3<br>TD<br>0<br>0<br>0  | 1.<br>Saci<br>0<br>Lon<br>52<br>45<br>12<br>12   |
| Graham Mertz<br>Passing<br>Graham Mertz<br>Receiving<br>Ricky Pearsall<br>Marcus Burke<br>Montrell Johnson Jr.<br>Frevor Etienne<br>Punting<br>Veremy Crawshaw  | 1<br><b>C-A-</b><br>4-7-(<br><b>TAR</b><br>1<br>1<br>3<br>1<br><b>No.</b>  | I Y<br>No.<br>1<br>1<br>1<br>1<br>1<br>Yds  | <b>/ds T</b><br>70 0<br><b>Yards</b><br>33<br>20<br>12<br>5   | <b>D</b><br><b>YAC</b><br>0<br>5<br>11<br>3  | Long<br>33<br>C TE<br>0<br>0<br>0<br>0<br>0<br>0<br>0<br><b>1</b><br>0  | Sack           0           Long           33           20           12           5           20           TB           1   | Josh Williams<br>Passing<br>Jayden Daniels<br>Receiving<br>Brian Thomas Jr.<br>Josh Williams<br>Chris Hilton Jr.<br>Malik Nabers  | 1<br><b>C-A-</b><br>5-8-C<br><b>TAR</b><br>2<br>1<br>2<br>1<br>2<br>1                                      | 1<br>1 Y<br>1 No.<br>1<br>1<br>1<br>1<br>1                                | 0<br><b>/ds T</b><br>127<br><b>Yards</b><br>52<br>45<br>12<br>12<br>12                                     | 1<br>D<br>1<br>1<br>4<br>-<br>Loi                | 0<br>Long<br>52<br>AC<br>9<br>.0<br>7<br>1  | 1<br>3<br>TD<br>0<br>0<br>0<br>0<br>0<br>0<br>0<br><b>In20</b>   | 1.<br>Sacl<br>0<br>Lon<br>52<br>45<br>12<br>12<br>12<br>T  |
| Graham Mertz<br>Passing<br>Graham Mertz<br>Receiving<br>Ricky Pearsall<br>Marcus Burke<br>Montrell Johnson Jr.<br>Frevor Etienne<br>Punting<br>Jeremy Crawshaw<br>Punt Returns  | 1<br><b>C-A-</b><br>4-7-(<br><b>TAR</b><br>1<br>1<br>3<br>1<br><b>No.</b><br>2<br><b>No.</b>   | I Y<br>No.<br>1<br>1<br>1<br>1<br>1<br>Yds  | //ds         T           70         0           Yards         33           20         12           5         Avg           46.5         Yards   | D<br>0<br>YAC<br>0<br>5<br>111<br>3<br>Long<br>53<br>TI  | Long<br>33<br>C TE<br>0<br>0<br>0<br>0<br>0<br>g In<br>D  | Sack           0           Long           33           20           12           5           20           TB           1         0           Long  | Josh Williams<br>Passing<br>Jayden Daniels<br>Receiving<br>Brian Thomas Jr.<br>Josh Williams<br>Chris Hilton Jr.<br>Malik Nabers<br>Punting   | 1<br>C-A-<br>5-8-0<br>TAR<br>2<br>1<br>2<br>1<br>No.<br>No.  | 1<br>1 Y<br>1 No.<br>1<br>1<br>1<br>1<br>1                                | 0<br>7ds T<br>127<br>Yards<br>52<br>45<br>12<br>12<br>12<br>Avg  | 1<br>D<br>1<br>1<br>4<br>-<br>Loi                | 0<br>Long<br>52<br>AC<br>9<br>0<br>7<br>1<br>1<br>ng<br>TD                                      | 1<br><b>7D</b><br>0<br>0<br>0<br><b>In20</b><br>L  | 1.<br><b>Saci</b><br>0<br><b>Lon</b><br>52<br>45<br>12<br>12<br><b>T</b><br><b>ong</b>   |
| Graham Mertz<br>Passing<br>Graham Mertz<br>Receiving<br>Ricky Pearsall<br>Marcus Burke<br>Montrell Johnson Jr.<br>Trevor Etienne<br>Punting<br>Jeremy Crawshaw<br>Punt Returns<br>Kick Returns  | 1<br>C-A-<br>4-7-C<br>TAR<br>1<br>1<br>3<br>1<br>No.<br>2<br>No.<br>No.  | I Y<br>No.<br>1<br>1<br>1<br>1<br>1<br>Yds  | //ds         T           70         0           Yards         33           20         12           5         Avg           46.5         Yards           Yards         Yards   | D<br>740<br>740<br>75<br>111<br>3<br><b>Long</b><br>53<br><b>T</b> I                             | Long<br>33<br>C TE<br>0<br>0<br>0<br>0<br>0<br>0<br>g In<br>D<br>D  | Sack           0           Long           33           20           12           5           20           TB           1           Long           Long           Long  | Josh Williams Passing Jayden Daniels Receiving Brian Thomas Jr. Josh Williams Chris Hilton Jr. Malik Nabers Punting Punt Returns Kick Returns   | 1<br><b>C-A-</b><br>5-8-0<br><b>TAR</b><br>2<br>1<br>2<br>1<br>No.<br>No.<br>No.                           | 1<br>1 Y<br>1 No.<br>1<br>1<br>1<br>1<br>1                                | 0<br>7ds T<br>127<br>Yards<br>52<br>45<br>12<br>12<br>12<br>Avg<br>Yards<br>Yards<br>Yards                 | 1<br>D<br>1<br>1<br>4<br>-<br>Loi                | 0<br>Long<br>52<br>AC<br>9<br>0<br>7<br>1<br>1<br>ng<br>TD<br>TD                                | 1<br>3<br>7<br>0<br>0<br>0<br>0<br>0<br>0<br>1<br>n20  | 1<br>Sac<br>0<br>Lon<br>52<br>45<br>12<br>12<br>12<br>T<br>ong<br>ong  |
| Graham Mertz Passing Graham Mertz Receiving Ricky Pearsall Marcus Burke Montrell Johnson Jr. Trevor Etienne Punting Jeremy Crawshaw Punt Returns Kick Returns Trevor Etienne  | 1<br><b>C-A-</b><br>4-7-(<br><b>TAR</b><br>1<br>1<br>3<br>1<br><b>No.</b><br>2<br><b>No.</b><br>2<br><b>No.</b><br>1<br>1<br>1<br>1<br>1<br>1<br>1<br>1<br>1<br>1<br>1<br>1<br>1   | No.<br>1<br>1<br>1<br>1<br>1<br>1<br><b>Yds</b><br>93   | //ds         T           70         0           Yards         33           20         12           5         Avg           46.5         Yards           Yards         20  | D<br>7<br>7<br>7<br>7<br>7<br>7<br>7<br>7<br>7<br>7<br>7<br>7<br>7<br>7<br>7<br>7<br>7<br>7<br>7 | Long<br>33<br>C TE<br>0<br>0<br>0<br>0<br>0<br>0<br>1<br>0<br>0<br>1<br>0<br>0<br>0<br>0<br>0<br>0<br>0<br>0<br>0<br>0<br>0<br>0<br>0 | Sack           0           Long           33           20           12           5           20           TB           1           0           Long           Long           20  | Josh Williams Passing Jayden Daniels Receiving Brian Thomas Jr. Josh Williams Chris Hilton Jr. Malik Nabers Punting Punt Returns Kick Returns Kaleb Jackson   | 1<br><b>C-A-</b><br>5-8-0<br><b>TAR</b><br>2<br>1<br>2<br>1<br><b>No.</b><br><b>No.</b><br><b>No.</b><br>1 | 1<br>1<br>1<br>1<br>1<br>1<br>1<br>1<br>1<br>Yds                          | 0<br>7ds T<br>127<br>Yards<br>52<br>45<br>12<br>12<br>Avg<br>Yards<br>Yards<br>13                          | 1<br>7<br>1<br>1<br>4<br>-<br>-<br>Loi           | 0<br>Long<br>52<br>AC<br>9<br>0<br>7<br>1<br>ng<br>TD<br>TD<br>0                                | 1<br>7<br>0<br>0<br>0<br>0<br>1<br>1<br>2<br>1<br>1<br>2<br>1<br>2<br>1<br>2<br>1<br>2<br>1<br>2<br>1<br>2<br>1<br>2<br>1<br>2<br>1<br>2<br>1<br>2<br>1<br>2<br>1<br>2<br>1<br>2<br>1<br>2<br>1<br>2<br>1<br>2<br>1<br>2<br>1<br>2<br>1<br>2<br>1<br>2<br>1<br>2<br>1<br>2<br>1<br>2<br>1<br>2<br>1<br>2<br>1<br>2<br>1<br>2<br>1<br>2<br>1<br>2<br>1<br>2<br>1<br>2<br>1<br>2<br>1<br>2<br>1<br>2<br>1<br>2<br>1<br>2<br>1<br>2<br>1<br>2<br>1<br>2<br>1<br>2<br>1<br>2<br>1<br>2<br>1<br>2<br>1<br>2<br>1<br>2<br>1<br>2<br>1<br>2<br>1<br>2<br>1<br>2<br>1<br>2<br>1<br>2<br>1<br>2<br>1<br>2<br>1<br>2<br>1<br>2<br>1<br>2<br>1<br>2<br>1<br>2<br>1<br>2<br>1<br>2<br>1<br>2<br>1<br>2<br>1<br>2<br>1<br>2<br>1<br>2<br>1<br>2<br>1<br>2<br>1<br>2<br>1<br>2<br>1<br>2<br>1<br>2<br>1<br>2<br>1<br>2<br>1<br>2<br>1<br>2<br>1<br>2<br>1<br>2<br>1<br>2<br>1<br>2<br>1<br>2<br>1<br>2<br>1<br>2<br>1<br>2<br>1<br>2<br>1<br>2<br>1<br>2<br>1<br>2<br>1<br>2<br>1<br>2<br>1<br>2<br>1<br>2<br>1<br>2<br>1<br>2<br>1<br>2<br>1<br>2<br>1<br>2<br>1<br>2<br>1<br>2<br>1<br>2<br>1<br>2<br>1<br>2<br>1<br>2<br>1<br>2<br>1<br>2<br>1<br>2<br>1<br>2<br>1<br>2<br>1<br>2<br>1<br>2<br>1<br>2<br>1<br>2<br>1<br>2<br>1<br>2<br>1<br>2<br>1<br>2<br>1<br>2<br>1<br>2<br>1<br>2<br>1<br>2<br>1<br>2<br>1<br>2<br>1<br>2<br>1<br>2<br>1<br>2<br>1<br>2<br>1<br>1<br>1<br>2<br>1<br>2<br>1<br>2<br>1<br>2<br>1<br>2<br>1<br>2<br>1<br>2<br>1<br>2<br>1<br>2<br>1<br>2<br>1<br>2<br>1<br>2<br>1<br>2<br>1<br>2<br>1<br>2<br>1<br>2<br>1<br>2<br>1<br>2<br>1<br>2<br>1<br>2<br>1<br>2<br>1<br>2<br>1<br>2<br>1<br>2<br>1<br>2<br>1<br>2<br>1<br>2<br>1<br>2<br>1<br>2<br>1<br>2<br>1<br>2<br>1<br>2<br>1<br>2<br>1<br>2<br>1<br>2<br>1<br>2<br>1<br>2<br>1<br>2<br>1<br>2<br>1<br>2<br>1<br>2<br>1<br>2<br>1<br>2<br>1<br>2<br>1<br>2<br>1<br>2<br>1<br>2<br>1<br>2<br>1<br>2<br>1<br>2<br>1<br>2<br>1<br>2<br>1<br>2<br>1<br>2<br>1<br>2<br>1<br>2<br>1<br>2<br>1<br>2<br>1<br>2<br>1<br>1<br>2<br>1<br>2<br>1<br>2<br>1<br>2<br>1<br>2<br>1<br>2<br>1<br>2<br>1<br>2<br>1<br>2<br>1<br>2<br>1<br>2<br>1<br>2<br>1<br>2<br>1<br>2<br>1<br>2<br>1<br>2<br>1<br>2<br>1<br>2<br>1<br>2<br>1<br>2<br>1<br>2<br>1<br>2<br>1<br>2<br>1<br>2<br>1<br>2<br>1<br>2<br>1<br>2<br>1<br>2<br>1<br>2<br>1<br>2<br>1<br>2<br>1<br>2<br>1<br>2<br>1<br>2<br>1<br>2<br>1<br>2<br>1<br>2<br>1<br>2<br>1<br>2<br>1<br>2<br>1<br>2<br>1<br>2<br>1<br>2<br>1<br>1<br>1<br>1<br>1<br>1<br>1<br>1<br>1<br>1<br>1<br>1<br>1 | 1.<br>Sacional<br>52<br>45<br>12<br>12<br>12<br>7<br>7<br>0000<br>0000<br>13   |
| Graham Mertz<br>Passing<br>Graham Mertz<br>Receiving<br>Ricky Pearsall<br>Marcus Burke<br>Montrell Johnson Jr.<br>Frevor Etienne<br>Punting<br>Deremy Crawshaw<br>Punt Returns<br>Kick Returns<br>Frevor Etienne<br>Fackles   | 1<br>C-A-<br>4-7-(<br>TAR<br>1<br>1<br>3<br>1<br>No.<br>2<br>No.<br>2<br>No.<br>1<br>UA-   | No.<br>No.<br>1<br>1<br>1<br>1<br>1<br>Yds<br>93<br>A   | Yards           70         0           Yards         33           20         12           5         46.5           Yards         20           Yards         20           Total         5  | D<br>0<br>7<br>7<br>7<br>7<br>7<br>7<br>7<br>7<br>7<br>7<br>7<br>7<br>7<br>7<br>7<br>7<br>7<br>7 | Long<br>33<br>C TE<br>0<br>0<br>0<br>0<br>0<br>0<br>0<br>0<br>0<br>0<br>0<br>0<br>0   | Sack           0           Long           33           20           12           5           20           TB           1           Long           Long           20           TFL  | Josh Williams Passing Jayden Daniels Receiving Brian Thomas Jr. Josh Williams Chris Hilton Jr. Malik Nabers Punting Punt Returns Kick Returns Kaleb Jackson Tackles   | 1<br>C-A-<br>5-8-0<br>TAR<br>2<br>1<br>2<br>1<br>No.<br>No.<br>No.<br>1<br>UA-                             | 1<br>1<br>1<br>1<br>1<br>1<br>1<br>1<br>Yds                               | 0<br>(ds T<br>127<br>Yards<br>52<br>45<br>12<br>12<br>Avg<br>Yards<br>Yards<br>13<br>Total                 | 1<br>7<br>1<br>1<br>4<br>-<br>-<br>Loi           | 0<br>Long<br>52<br>AC<br>9<br>0<br>7<br>1<br>ng<br>TD<br>0<br>Sacks                             | 1<br>7<br>0<br>0<br>0<br>0<br>1<br>1<br>2<br>1<br>1<br>2<br>1<br>2<br>1<br>2<br>1<br>2<br>1<br>2<br>1<br>2<br>1<br>2<br>1<br>2<br>1<br>2<br>1<br>2<br>1<br>2<br>1<br>2<br>1<br>2<br>1<br>2<br>1<br>2<br>1<br>2<br>1<br>2<br>1<br>2<br>1<br>2<br>1<br>2<br>1<br>2<br>1<br>2<br>1<br>2<br>1<br>2<br>1<br>2<br>1<br>2<br>1<br>2<br>1<br>2<br>1<br>2<br>1<br>2<br>1<br>2<br>1<br>2<br>1<br>2<br>1<br>2<br>1<br>2<br>1<br>2<br>1<br>2<br>1<br>2<br>1<br>2<br>1<br>2<br>1<br>2<br>1<br>2<br>1<br>2<br>1<br>2<br>1<br>2<br>1<br>2<br>1<br>2<br>1<br>2<br>1<br>2<br>1<br>2<br>1<br>2<br>1<br>2<br>1<br>2<br>1<br>2<br>1<br>2<br>1<br>2<br>1<br>2<br>1<br>2<br>1<br>2<br>1<br>2<br>1<br>2<br>1<br>2<br>1<br>2<br>1<br>2<br>1<br>2<br>1<br>2<br>1<br>2<br>1<br>2<br>1<br>2<br>1<br>2<br>1<br>2<br>1<br>2<br>1<br>2<br>1<br>2<br>1<br>2<br>1<br>2<br>1<br>2<br>1<br>2<br>1<br>2<br>1<br>2<br>1<br>2<br>1<br>2<br>1<br>2<br>1<br>2<br>1<br>2<br>1<br>2<br>1<br>2<br>1<br>2<br>1<br>2<br>1<br>2<br>1<br>2<br>1<br>2<br>1<br>2<br>1<br>2<br>1<br>2<br>1<br>2<br>1<br>2<br>1<br>2<br>1<br>2<br>1<br>2<br>1<br>2<br>1<br>2<br>1<br>2<br>1<br>2<br>1<br>2<br>1<br>2<br>1<br>2<br>1<br>2<br>1<br>2<br>1<br>2<br>1<br>2<br>1<br>2<br>1<br>2<br>1<br>2<br>1<br>2<br>1<br>2<br>1<br>2<br>1<br>2<br>1<br>2<br>1<br>2<br>1<br>2<br>1<br>2<br>1<br>2<br>1<br>2<br>1<br>2<br>1<br>1<br>1<br>2<br>1<br>2<br>1<br>2<br>1<br>2<br>1<br>2<br>1<br>2<br>1<br>2<br>1<br>2<br>1<br>2<br>1<br>2<br>1<br>2<br>1<br>2<br>1<br>2<br>1<br>2<br>1<br>2<br>1<br>2<br>1<br>2<br>1<br>2<br>1<br>2<br>1<br>2<br>1<br>2<br>1<br>2<br>1<br>2<br>1<br>2<br>1<br>2<br>1<br>2<br>1<br>2<br>1<br>2<br>1<br>2<br>1<br>2<br>1<br>2<br>1<br>2<br>1<br>2<br>1<br>2<br>1<br>2<br>1<br>2<br>1<br>2<br>1<br>2<br>1<br>2<br>1<br>2<br>1<br>2<br>1<br>2<br>1<br>2<br>1<br>2<br>1<br>2<br>1<br>2<br>1<br>2<br>1<br>2<br>1<br>2<br>1<br>2<br>1<br>2<br>1<br>2<br>1<br>2<br>1<br>2<br>1<br>2<br>1<br>2<br>1<br>2<br>1<br>2<br>1<br>2<br>1<br>2<br>1<br>2<br>1<br>2<br>1<br>2<br>1<br>2<br>1<br>2<br>1<br>2<br>1<br>2<br>1<br>2<br>1<br>2<br>1<br>2<br>1<br>2<br>1<br>2<br>1<br>2<br>1<br>2<br>1<br>2<br>1<br>2<br>1<br>2<br>1<br>2<br>1<br>2<br>1<br>2<br>1<br>2<br>1<br>2<br>1<br>2<br>1<br>2<br>1<br>1<br>1<br>1<br>1<br>1<br>1<br>1<br>1<br>1<br>1<br>1<br>1  | 1.<br>Saci<br>0<br>Lon<br>52<br>45<br>12<br>12<br>12<br>T<br>0<br>0<br>0<br>13<br>TFL  |
| Graham Mertz<br>Passing<br>Graham Mertz<br>Receiving<br>Ricky Pearsall<br>Marcus Burke<br>Montrell Johnson Jr.<br>Frevor Etienne<br>Punting<br>Deremy Crawshaw<br>Punt Returns<br>Kick Returns<br>Frevor Etienne<br>Fackles<br>Caleb Banks  | 1<br>C-A-<br>4-7-(<br>TAR<br>1<br>1<br>3<br>1<br>No.<br>2<br>No.<br>1<br>UA-<br>2-(  | I Y<br>)<br>No.<br>1<br>1<br>1<br>1<br>1<br>1<br>Yds<br>93<br>93  | //ds         T           70         0           Yards         33           20         12           5         Avg           46.5         Yards           Yards         20           12         5           Avg         46.5           Yards         20           Total         2   | D<br>0<br>7 AC<br>0<br>5<br>11<br>3<br>Long<br>53<br>TI<br>71<br>0<br>0<br>53                    | Long<br>33<br>C TE<br>0<br>0<br>0<br>0<br>0<br>0<br>0<br>0<br>0<br>0<br>0<br>0<br>0   | Sack           0           Long           33           20           12           5           20           TB           1           Long           Long           20           TB           1           0           Long           20           TFL           0.0         | Josh Williams Passing Jayden Daniels Receiving Brian Thomas Jr. Josh Williams Chris Hilton Jr. Malik Nabers Punting Punt Returns Kick Returns Kaleb Jackson Tackles Omar Speights   | 1<br>C-A-<br>5-8-0<br>TAR<br>2<br>1<br>2<br>1<br>No.<br>No.<br>No.<br>1<br>UA-<br>3-2                      | 1<br>1<br>1<br>1<br>1<br>1<br>1<br>1<br>1<br>Yds<br>A<br>2                | 0<br>(ds T<br>127<br>Yards<br>52<br>45<br>12<br>12<br>Avg<br>Yards<br>Yards<br>13<br>Total<br>5            | 1<br>7<br>1<br>1<br>4<br>-<br>-<br>Loi           | 0<br>Long<br>52<br>AC<br>9<br>0<br>7<br>1<br>ng<br>TD<br>TD<br>0<br>Sacks<br>0.0                | 1<br>7<br>0<br>0<br>0<br>0<br>1<br>1<br>2<br>1<br>1<br>2<br>1<br>2<br>1<br>2<br>1<br>2<br>1<br>2<br>1<br>2<br>1<br>2<br>1<br>2<br>1<br>2<br>1<br>2<br>1<br>2<br>1<br>2<br>1<br>2<br>1<br>2<br>1<br>2<br>1<br>2<br>1<br>2<br>1<br>2<br>1<br>2<br>1<br>2<br>1<br>2<br>1<br>2<br>1<br>2<br>1<br>2<br>1<br>2<br>1<br>2<br>1<br>2<br>1<br>2<br>1<br>2<br>1<br>2<br>1<br>2<br>1<br>2<br>1<br>2<br>1<br>2<br>1<br>2<br>1<br>2<br>1<br>2<br>1<br>2<br>1<br>2<br>1<br>2<br>1<br>2<br>1<br>2<br>1<br>2<br>1<br>2<br>1<br>2<br>1<br>2<br>1<br>2<br>1<br>2<br>1<br>2<br>1<br>2<br>1<br>2<br>1<br>2<br>1<br>2<br>1<br>2<br>1<br>2<br>1<br>2<br>1<br>2<br>1<br>2<br>1<br>2<br>1<br>2<br>1<br>2<br>1<br>2<br>1<br>2<br>1<br>2<br>1<br>2<br>1<br>2<br>1<br>2<br>1<br>2<br>1<br>2<br>1<br>2<br>1<br>2<br>1<br>2<br>1<br>2<br>1<br>2<br>1<br>2<br>1<br>2<br>1<br>2<br>1<br>2<br>1<br>2<br>1<br>2<br>1<br>2<br>1<br>2<br>1<br>2<br>1<br>2<br>1<br>2<br>1<br>2<br>1<br>2<br>1<br>2<br>1<br>2<br>1<br>2<br>1<br>2<br>1<br>2<br>1<br>2<br>1<br>2<br>1<br>2<br>1<br>2<br>1<br>2<br>1<br>2<br>1<br>2<br>1<br>2<br>1<br>2<br>1<br>2<br>1<br>2<br>1<br>2<br>1<br>2<br>1<br>2<br>1<br>2<br>1<br>2<br>1<br>2<br>1<br>2<br>1<br>2<br>1<br>2<br>1<br>2<br>1<br>2<br>1<br>2<br>1<br>2<br>1<br>2<br>1<br>2<br>1<br>2<br>1<br>2<br>1<br>2<br>1<br>2<br>1<br>2<br>1<br>2<br>1<br>2<br>1<br>1<br>1<br>2<br>1<br>2<br>1<br>2<br>1<br>2<br>1<br>2<br>1<br>2<br>1<br>2<br>1<br>2<br>1<br>2<br>1<br>2<br>1<br>2<br>1<br>2<br>1<br>2<br>1<br>2<br>1<br>2<br>1<br>2<br>1<br>2<br>1<br>2<br>1<br>2<br>1<br>2<br>1<br>2<br>1<br>2<br>1<br>2<br>1<br>2<br>1<br>2<br>1<br>2<br>1<br>2<br>1<br>2<br>1<br>2<br>1<br>2<br>1<br>2<br>1<br>2<br>1<br>2<br>1<br>2<br>1<br>2<br>1<br>2<br>1<br>2<br>1<br>2<br>1<br>2<br>1<br>2<br>1<br>2<br>1<br>2<br>1<br>2<br>1<br>2<br>1<br>2<br>1<br>2<br>1<br>2<br>1<br>2<br>1<br>2<br>1<br>2<br>1<br>2<br>1<br>2<br>1<br>2<br>1<br>2<br>1<br>2<br>1<br>2<br>1<br>2<br>1<br>2<br>1<br>2<br>1<br>2<br>1<br>2<br>1<br>2<br>1<br>2<br>1<br>2<br>1<br>2<br>1<br>2<br>1<br>2<br>1<br>2<br>1<br>2<br>1<br>2<br>1<br>2<br>1<br>2<br>1<br>2<br>1<br>2<br>1<br>2<br>1<br>2<br>1<br>2<br>1<br>2<br>1<br>2<br>1<br>2<br>1<br>2<br>1<br>2<br>1<br>2<br>1<br>2<br>1<br>1<br>1<br>1<br>1<br>1<br>1<br>1<br>1<br>1<br>1<br>1<br>1  | 1.<br>Sacl<br>0<br>Lon<br>52<br>45<br>12<br>12<br>12<br>T<br>0<br>0<br>0<br>13<br>TFL<br>0.0   |
| Araham Mertz<br>Passing<br>Araham Mertz<br>Araham Mertz<br>Aracus Mertz<br>Aracus Burke<br>Marcus Burke<br>Marcus Burke<br>Montrell Johnson Jr.<br>Trevor Etienne<br>Punting<br>eremy Crawshaw<br>Punt Returns<br>Cick Returns<br>Trevor Etienne<br>Tackles<br>Caleb Banks<br>alen Kimber   | 1<br>C-A-<br>4-7-(<br>TAR<br>1<br>1<br>3<br>1<br>No.<br>2<br>No.<br>2<br>No.<br>1<br>UA-<br>2-(<br>2-()<br>2-()  | No.           1           1           1           1           93  | //ds         T           70         0           Yards         33           20         12           5         Avg           46.5         Yards           Yards         20           Total         2           2         2  | D<br>0<br>7 AC<br>0<br>5<br>111<br>3<br>Long<br>53<br>TI<br>71<br>0<br>0<br>Sa                   | Long<br>33<br>C TE<br>0<br>0<br>0<br>0<br>0<br>0<br>0<br>0<br>0<br>0<br>0<br>0<br>0   | Sack           0           Long           33           20           12           5           20           TB           1           Long           20           TFL           0.0   | Josh Williams Passing Jayden Daniels Receiving Brian Thomas Jr. Josh Williams Chris Hilton Jr. Malik Nabers Punting Punt Returns Kaleb Jackson Tackles Omar Speights Javien Toviano   | 1<br>C-A-<br>5-8-0<br>TAR<br>2<br>1<br>2<br>1<br>No.<br>No.<br>No.<br>1<br>UA-<br>3-2<br>2-1               | 1<br>1<br>1<br>1<br>1<br>1<br>1<br>1<br>1<br>Yds<br>A<br>2<br>1           | 0<br>(ds T<br>127<br>Yards<br>52<br>45<br>12<br>12<br>12<br>Avg<br>Yards<br>Yards<br>13<br>Total<br>5<br>3 | 1<br>7<br>1<br>1<br>4<br>-<br>-<br>Loi           | 0<br>Long<br>52<br>AC<br>9<br>0<br>7<br>1<br>ng<br>TD<br>TD<br>0<br>Sacks<br>0.0<br>0.0         | 1<br>7<br>0<br>0<br>0<br>0<br>1<br>1<br>2<br>1<br>1<br>2<br>1<br>2<br>1<br>2<br>1<br>2<br>1<br>2<br>1<br>2<br>1<br>2<br>1<br>2<br>1<br>2<br>1<br>2<br>1<br>2<br>1<br>2<br>1<br>2<br>1<br>2<br>1<br>2<br>1<br>2<br>1<br>2<br>1<br>2<br>1<br>2<br>1<br>2<br>1<br>2<br>1<br>2<br>1<br>2<br>1<br>2<br>1<br>2<br>1<br>2<br>1<br>2<br>1<br>2<br>1<br>2<br>1<br>2<br>1<br>2<br>1<br>2<br>1<br>2<br>1<br>2<br>1<br>2<br>1<br>2<br>1<br>2<br>1<br>2<br>1<br>2<br>1<br>2<br>1<br>2<br>1<br>2<br>1<br>2<br>1<br>2<br>1<br>2<br>1<br>2<br>1<br>2<br>1<br>2<br>1<br>2<br>1<br>2<br>1<br>2<br>1<br>2<br>1<br>2<br>1<br>2<br>1<br>2<br>1<br>2<br>1<br>2<br>1<br>2<br>1<br>2<br>1<br>2<br>1<br>2<br>1<br>2<br>1<br>2<br>1<br>2<br>1<br>2<br>1<br>2<br>1<br>2<br>1<br>2<br>1<br>2<br>1<br>2<br>1<br>2<br>1<br>2<br>1<br>2<br>1<br>2<br>1<br>2<br>1<br>2<br>1<br>2<br>1<br>2<br>1<br>2<br>1<br>2<br>1<br>2<br>1<br>2<br>1<br>2<br>1<br>2<br>1<br>2<br>1<br>2<br>1<br>2<br>1<br>2<br>1<br>2<br>1<br>2<br>1<br>2<br>1<br>2<br>1<br>2<br>1<br>2<br>1<br>2<br>1<br>2<br>1<br>2<br>1<br>2<br>1<br>2<br>1<br>2<br>1<br>2<br>1<br>2<br>1<br>2<br>1<br>2<br>1<br>2<br>1<br>2<br>1<br>2<br>1<br>2<br>1<br>2<br>1<br>2<br>1<br>2<br>1<br>2<br>1<br>2<br>1<br>2<br>1<br>2<br>1<br>2<br>1<br>2<br>1<br>2<br>1<br>2<br>1<br>2<br>1<br>2<br>1<br>2<br>1<br>2<br>1<br>2<br>1<br>2<br>1<br>1<br>1<br>2<br>1<br>2<br>1<br>2<br>1<br>2<br>1<br>2<br>1<br>2<br>1<br>2<br>1<br>2<br>1<br>2<br>1<br>2<br>1<br>2<br>1<br>2<br>1<br>2<br>1<br>2<br>1<br>2<br>1<br>2<br>1<br>2<br>1<br>2<br>1<br>2<br>1<br>2<br>1<br>2<br>1<br>2<br>1<br>2<br>1<br>2<br>1<br>2<br>1<br>2<br>1<br>2<br>1<br>2<br>1<br>2<br>1<br>2<br>1<br>2<br>1<br>2<br>1<br>2<br>1<br>2<br>1<br>2<br>1<br>2<br>1<br>2<br>1<br>2<br>1<br>2<br>1<br>2<br>1<br>2<br>1<br>2<br>1<br>2<br>1<br>2<br>1<br>2<br>1<br>2<br>1<br>2<br>1<br>2<br>1<br>2<br>1<br>2<br>1<br>2<br>1<br>2<br>1<br>2<br>1<br>2<br>1<br>2<br>1<br>2<br>1<br>2<br>1<br>2<br>1<br>2<br>1<br>2<br>1<br>2<br>1<br>2<br>1<br>2<br>1<br>2<br>1<br>2<br>1<br>2<br>1<br>2<br>1<br>2<br>1<br>2<br>1<br>2<br>1<br>2<br>1<br>2<br>1<br>2<br>1<br>2<br>1<br>2<br>1<br>2<br>1<br>2<br>1<br>2<br>1<br>2<br>1<br>2<br>1<br>2<br>1<br>2<br>1<br>2<br>1<br>2<br>1<br>1<br>1<br>1<br>1<br>1<br>1<br>1<br>1<br>1<br>1<br>1<br>1  | 1:<br>Saci<br>0<br>Lon<br>52<br>45<br>12<br>12<br>12<br>12<br>12<br>12<br>12<br>12<br>12<br>12   |
| Graham Mertz<br>Passing<br>Graham Mertz<br>Receiving<br>Ricky Pearsall<br>Marcus Burke<br>Montrell Johnson Jr.<br>Trevor Etienne<br>Punting<br>Jeremy Crawshaw<br>Punt Returns<br>Cick Returns<br>Frevor Etienne<br>Fackles<br>Caleb Banks<br>Jalen Kimber<br>Jason Marshall Jr.  | 1<br>C-A-<br>4-7-C<br>TAR<br>1<br>1<br>3<br>1<br>No.<br>2<br>No.<br>2<br>No.<br>1<br>UA-<br>2-C<br>2-C<br>2-C<br>2-C   | No.           1           1           1           1           93           A           )           )  | //ds         T           70         0           Yards         33           20         12           5         Avg           46.5         Yards           Yards         20           Total         2           2         2           2         2           2         2           2         2  | D<br>740<br>0<br>5<br>111<br>3<br>Long<br>53<br>TI<br>711<br>0<br>0<br>53                        | Long<br>33<br>C TE<br>0<br>0<br>0<br>0<br>0<br>0<br>0<br>0<br>0<br>0<br>0<br>0<br>0   | Sack           0           10           33           20           12           5           20           TB           1           0           20           TB           1           0           Long           20           TFL           0.0           0.0           0.0 | Josh Williams Passing Jayden Daniels Receiving Brian Thomas Jr. Josh Williams Chris Hilton Jr. Malik Nabers Punting Punt Returns Kick Returns Kaleb Jackson Tackles Omar Speights Javien Toviano Ryan Yaites                    | 1<br>C-A-<br>5-8-0<br>TAR<br>2<br>1<br>2<br>1<br>No.<br>No.<br>No.<br>1<br>UA-<br>3-2<br>2-1<br>1-2        | 1<br>1<br>1<br>1<br>1<br>1<br>1<br>1<br>1<br>1<br>Yds<br>A<br>2<br>1<br>2 | 0<br>(ds T<br>27<br>Yards<br>52<br>45<br>12<br>12<br>12<br>Avg<br>Yards<br>13<br>Total<br>5<br>3<br>3      | 1<br>7<br>1<br>1<br>4<br>-<br>-<br>Loi           | 0<br>Long<br>52<br>AC<br>9<br>0<br>7<br>1<br>ng<br>TD<br>0<br>Sacks<br>0.0<br>0.0<br>0.0<br>0.0 | 1<br>7<br>0<br>0<br>0<br>0<br>1<br>1<br>2<br>1<br>1<br>2<br>1<br>2<br>1<br>2<br>1<br>2<br>1<br>2<br>1<br>2<br>1<br>2<br>1<br>2<br>1<br>2<br>1<br>2<br>1<br>2<br>1<br>2<br>1<br>2<br>1<br>2<br>1<br>2<br>1<br>2<br>1<br>2<br>1<br>2<br>1<br>2<br>1<br>2<br>1<br>2<br>1<br>2<br>1<br>2<br>1<br>2<br>1<br>2<br>1<br>2<br>1<br>2<br>1<br>2<br>1<br>2<br>1<br>2<br>1<br>2<br>1<br>2<br>1<br>2<br>1<br>2<br>1<br>2<br>1<br>2<br>1<br>2<br>1<br>2<br>1<br>2<br>1<br>2<br>1<br>2<br>1<br>2<br>1<br>2<br>1<br>2<br>1<br>2<br>1<br>2<br>1<br>2<br>1<br>2<br>1<br>2<br>1<br>2<br>1<br>2<br>1<br>2<br>1<br>2<br>1<br>2<br>1<br>2<br>1<br>2<br>1<br>2<br>1<br>2<br>1<br>2<br>1<br>2<br>1<br>2<br>1<br>2<br>1<br>2<br>1<br>2<br>1<br>2<br>1<br>2<br>1<br>2<br>1<br>2<br>1<br>2<br>1<br>2<br>1<br>2<br>1<br>2<br>1<br>2<br>1<br>2<br>1<br>2<br>1<br>2<br>1<br>2<br>1<br>2<br>1<br>2<br>1<br>2<br>1<br>2<br>1<br>2<br>1<br>2<br>1<br>2<br>1<br>2<br>1<br>2<br>1<br>2<br>1<br>2<br>1<br>2<br>1<br>2<br>1<br>2<br>1<br>2<br>1<br>2<br>1<br>2<br>1<br>2<br>1<br>2<br>1<br>2<br>1<br>2<br>1<br>2<br>1<br>2<br>1<br>2<br>1<br>2<br>1<br>2<br>1<br>2<br>1<br>2<br>1<br>2<br>1<br>2<br>1<br>2<br>1<br>2<br>1<br>2<br>1<br>2<br>1<br>2<br>1<br>2<br>1<br>2<br>1<br>2<br>1<br>2<br>1<br>2<br>1<br>2<br>1<br>2<br>1<br>2<br>1<br>2<br>1<br>2<br>1<br>2<br>1<br>2<br>1<br>2<br>1<br>1<br>1<br>2<br>1<br>2<br>1<br>2<br>1<br>2<br>1<br>2<br>1<br>2<br>1<br>2<br>1<br>2<br>1<br>2<br>1<br>2<br>1<br>2<br>1<br>2<br>1<br>2<br>1<br>2<br>1<br>2<br>1<br>2<br>1<br>2<br>1<br>2<br>1<br>2<br>1<br>2<br>1<br>2<br>1<br>2<br>1<br>2<br>1<br>2<br>1<br>2<br>1<br>2<br>1<br>2<br>1<br>2<br>1<br>2<br>1<br>2<br>1<br>2<br>1<br>2<br>1<br>2<br>1<br>2<br>1<br>2<br>1<br>2<br>1<br>2<br>1<br>2<br>1<br>2<br>1<br>2<br>1<br>2<br>1<br>2<br>1<br>2<br>1<br>2<br>1<br>2<br>1<br>2<br>1<br>2<br>1<br>2<br>1<br>2<br>1<br>2<br>1<br>2<br>1<br>2<br>1<br>2<br>1<br>2<br>1<br>2<br>1<br>2<br>1<br>2<br>1<br>2<br>1<br>2<br>1<br>2<br>1<br>2<br>1<br>2<br>1<br>2<br>1<br>2<br>1<br>2<br>1<br>2<br>1<br>2<br>1<br>2<br>1<br>2<br>1<br>2<br>1<br>2<br>1<br>2<br>1<br>2<br>1<br>2<br>1<br>2<br>1<br>2<br>1<br>2<br>1<br>2<br>1<br>2<br>1<br>2<br>1<br>2<br>1<br>2<br>1<br>2<br>1<br>2<br>1<br>1<br>1<br>1<br>1<br>1<br>1<br>1<br>1<br>1<br>1<br>1<br>1  | 1.<br>Saci<br>0<br>Lon<br>52<br>45<br>12<br>12<br>12<br>12<br>12<br>12<br>12<br>12<br>12<br>00<br>0<br>0<br>0<br>0<br>0<br>0<br>0<br>0<br>0<br>0<br>0<br>0 |
| Graham Mertz         Passing         Graham Mertz         Receiving         Ricky Pearsall         Marcus Burke         Montrell Johnson Jr.         Trevor Etienne         Punting         Beremy Crawshaw         Punt Returns         Kick Returns         Frevor Etienne         Fackles         Caleb Banks         Jalen Kimber         Jason Marshall Jr.         Jaydon Hill  | 1<br><b>C-A-</b><br>4-7-0<br><b>TAR</b><br>1<br>1<br><b>No.</b><br>2<br><b>No.</b><br>1<br><b>UA-</b><br>2-0<br>2-0<br>2-0<br>2-0<br>2-0<br>2-0<br>2-0   | No.           1           1           1           1           93           A           )           )  | //ds         T           70         0           Yards         33           20         12           5         Avg           46.5         Yards           Yards         20           Total         2           2         2  | D<br>740<br>0<br>5<br>111<br>3<br>Long<br>53<br>TI<br>711<br>0<br>0<br>53                        | Long<br>33<br>C TE<br>0<br>0<br>0<br>0<br>0<br>0<br>0<br>0<br>0<br>0<br>0<br>0<br>0   | Sack           0           Long           33           20           12           5           20           TB           1           Long           20           TFL           0.0   | Josh Williams Passing Jayden Daniels Receiving Brian Thomas Jr. Josh Williams Chris Hilton Jr. Malik Nabers Punting Punt Returns Kaleb Jackson Tackles Omar Speights Javien Toviano   | 1<br>C-A-<br>5-8-0<br>TAR<br>2<br>1<br>2<br>1<br>No.<br>No.<br>No.<br>1<br>UA-<br>3-2<br>2-1               | 1<br>1<br>1<br>1<br>1<br>1<br>1<br>1<br>1<br>1<br>Yds<br>A<br>2<br>1<br>2 | 0<br>(ds T<br>127<br>Yards<br>52<br>45<br>12<br>12<br>12<br>Avg<br>Yards<br>Yards<br>13<br>Total<br>5<br>3 | 1<br>7<br>1<br>1<br>4<br>-<br>-<br>Loi           | 0<br>Long<br>52<br>AC<br>9<br>0<br>7<br>1<br>ng<br>TD<br>TD<br>0<br>Sacks<br>0.0<br>0.0         | 1<br>7<br>0<br>0<br>0<br>0<br>1<br>1<br>2<br>1<br>1<br>2<br>1<br>2<br>1<br>2<br>1<br>2<br>1<br>2<br>1<br>2<br>1<br>2<br>1<br>2<br>1<br>2<br>1<br>2<br>1<br>2<br>1<br>2<br>1<br>2<br>1<br>2<br>1<br>2<br>1<br>2<br>1<br>2<br>1<br>2<br>1<br>2<br>1<br>2<br>1<br>2<br>1<br>2<br>1<br>2<br>1<br>2<br>1<br>2<br>1<br>2<br>1<br>2<br>1<br>2<br>1<br>2<br>1<br>2<br>1<br>2<br>1<br>2<br>1<br>2<br>1<br>2<br>1<br>2<br>1<br>2<br>1<br>2<br>1<br>2<br>1<br>2<br>1<br>2<br>1<br>2<br>1<br>2<br>1<br>2<br>1<br>2<br>1<br>2<br>1<br>2<br>1<br>2<br>1<br>2<br>1<br>2<br>1<br>2<br>1<br>2<br>1<br>2<br>1<br>2<br>1<br>2<br>1<br>2<br>1<br>2<br>1<br>2<br>1<br>2<br>1<br>2<br>1<br>2<br>1<br>2<br>1<br>2<br>1<br>2<br>1<br>2<br>1<br>2<br>1<br>2<br>1<br>2<br>1<br>2<br>1<br>2<br>1<br>2<br>1<br>2<br>1<br>2<br>1<br>2<br>1<br>2<br>1<br>2<br>1<br>2<br>1<br>2<br>1<br>2<br>1<br>2<br>1<br>2<br>1<br>2<br>1<br>2<br>1<br>2<br>1<br>2<br>1<br>2<br>1<br>2<br>1<br>2<br>1<br>2<br>1<br>2<br>1<br>2<br>1<br>2<br>1<br>2<br>1<br>2<br>1<br>2<br>1<br>2<br>1<br>2<br>1<br>2<br>1<br>2<br>1<br>2<br>1<br>2<br>1<br>2<br>1<br>2<br>1<br>2<br>1<br>2<br>1<br>2<br>1<br>2<br>1<br>2<br>1<br>2<br>1<br>2<br>1<br>2<br>1<br>2<br>1<br>2<br>1<br>2<br>1<br>2<br>1<br>2<br>1<br>2<br>1<br>2<br>1<br>2<br>1<br>2<br>1<br>2<br>1<br>2<br>1<br>2<br>1<br>2<br>1<br>2<br>1<br>2<br>1<br>1<br>1<br>2<br>1<br>2<br>1<br>2<br>1<br>2<br>1<br>2<br>1<br>2<br>1<br>2<br>1<br>2<br>1<br>2<br>1<br>2<br>1<br>2<br>1<br>2<br>1<br>2<br>1<br>2<br>1<br>2<br>1<br>2<br>1<br>2<br>1<br>2<br>1<br>2<br>1<br>2<br>1<br>2<br>1<br>2<br>1<br>2<br>1<br>2<br>1<br>2<br>1<br>2<br>1<br>2<br>1<br>2<br>1<br>2<br>1<br>2<br>1<br>2<br>1<br>2<br>1<br>2<br>1<br>2<br>1<br>2<br>1<br>2<br>1<br>2<br>1<br>2<br>1<br>2<br>1<br>2<br>1<br>2<br>1<br>2<br>1<br>2<br>1<br>2<br>1<br>2<br>1<br>2<br>1<br>2<br>1<br>2<br>1<br>2<br>1<br>2<br>1<br>2<br>1<br>2<br>1<br>2<br>1<br>2<br>1<br>2<br>1<br>2<br>1<br>2<br>1<br>2<br>1<br>2<br>1<br>2<br>1<br>2<br>1<br>2<br>1<br>2<br>1<br>2<br>1<br>2<br>1<br>2<br>1<br>2<br>1<br>2<br>1<br>2<br>1<br>2<br>1<br>2<br>1<br>2<br>1<br>2<br>1<br>2<br>1<br>2<br>1<br>2<br>1<br>2<br>1<br>2<br>1<br>2<br>1<br>2<br>1<br>2<br>1<br>2<br>1<br>2<br>1<br>2<br>1<br>1<br>1<br>1<br>1<br>1<br>1<br>1<br>1<br>1<br>1<br>1<br>1  | 1<br>Sac<br>0<br>Lor<br>52<br>45<br>12<br>12<br>12<br>T<br>0<br>0<br>0<br>0<br>0<br>0<br>0<br>0<br>0<br>0<br>0<br>0<br>0                                   |
| Graham Mertz Passing Graham Mertz Receiving Ricky Pearsall Marcus Burke Montrell Johnson Jr. Trevor Etienne Punting Reremy Crawshaw Punt Returns Cick Returns Cick Returns Cick Returns Caleb Banks Ialen Kimber Dason Marshall Jr. Daydon Hill Cut Time Scoring F  | 1<br>C-A-<br>4-7-(C<br>TAR<br>1<br>1<br>3<br>1<br>No.<br>2<br>No.<br>1<br>UA-<br>2-(C<br>2-(C<br>2-(C)<br>2-(C)<br>2-(C)<br>2-(C)<br>2-(C)<br>2-(C)<br>2-(C)<br>2-(C)<br>2-(C)<br>2-(C)<br>2-(C)<br>2-(C)<br>2-(C)<br>2-(C)<br>2-(C)<br>2-(C)<br>2-(C)<br>2-(C)<br>2-(C)<br>2-(C)<br>2-(C)<br>2-(C)<br>2-(C)<br>2-(C)<br>2-(C)<br>2-(C)<br>2-(C)<br>2-(C)<br>2-(C)<br>2-(C)<br>2-(C)<br>2-(C)<br>2-(C)<br>2-(C)<br>2-(C)<br>2-(C)<br>2-(C)<br>2-(C)<br>2-(C)<br>2-(C)<br>2-(C)<br>2-(C)<br>2-(C)<br>2-(C)<br>2-(C)<br>2-(C)<br>2-(C)<br>2-(C)<br>2-(C)<br>2-(C)<br>2-(C)<br>2-(C)<br>2-(C)<br>2-(C)<br>2-(C)<br>2-(C)<br>2-(C)<br>2-(C)<br>2-(C)<br>2-(C)<br>2-(C)<br>2-(C)<br>2-(C)<br>2-(C)<br>2-(C)<br>2-(C)<br>2-(C)<br>2-(C)<br>2-(C)<br>2-(C)<br>2-(C)<br>2-(C)<br>2-(C)<br>2-(C)<br>2-(C)<br>2-(C)<br>2-(C)<br>2-(C)<br>2-(C)<br>2-(C)<br>2-(C)<br>2-(C)<br>2-(C)<br>2-(C)<br>2-(C)<br>2-(C)<br>2-(C)<br>2-(C)<br>2-(C)<br>2-(C)<br>2-(C)<br>2-(C)<br>2-(C)<br>2-(C)<br>2-(C)<br>2-(C)<br>2-(C)<br>2-(C)<br>2-(C)<br>2-(C)<br>2-(C)<br>2-(C)<br>2-(C)<br>2-(C)<br>2-(C)<br>2-(C)<br>2-(C)<br>2-(C)<br>2-(C)<br>2-(C)<br>2-(C)<br>2-(C)<br>2-(C)<br>2-(C)<br>2-(C)<br>2-(C)<br>2-(C)<br>2-(C)<br>2-(C)<br>2-(C)<br>2-(C)<br>2-(C)<br>2-(C)<br>2-(C)<br>2-(C)<br>2-(C)<br>2-(C)<br>2-(C)<br>2-(C)<br>2-(C)<br>2-(C)<br>2-(C)<br>2-(C)<br>2-(C)<br>2-(C)<br>2-(C)<br>2-(C)<br>2-(C)<br>2-(C)<br>2-(C)<br>2-(C)<br>2-(C)<br>2-(C)<br>2-(C)<br>2-(C)<br>2-(C)<br>2-(C)<br>2-(C)<br>2-(C)<br>2-(C)<br>2-(C)<br>2-(C)<br>2-(C)<br>2-(C)<br>2-(C)<br>2-(C)<br>2-(C)<br>2-(C)<br>2-(C)<br>2-(C)<br>2-(C)<br>2-(C)<br>2-(C)<br>2-(C)<br>2-(C)<br>2-(C)<br>2-(C)<br>2-(C)<br>2-(C)<br>2-(C)<br>2-(C)<br>2-(C)<br>2-(C)<br>2-(C)<br>2-(C)<br>2-(C)<br>2-(C)<br>2-(C)<br>2-(C)<br>2-(C)<br>2-(C)<br>2-(C)<br>2-(C)<br>2-(C)<br>2-(C)<br>2-(C)<br>2-(C)<br>2-(C)<br>2-(C)<br>2-(C)<br>2-(C)<br>2-(C)<br>2-(C)<br>2-(C)<br>2-(C)<br>2-(C)<br>2-(C)<br>2-(C)<br>2-(C)<br>2-(C)<br>2-(C)<br>2-(C)<br>2-(C)<br>2-(C)<br>2-(C)<br>2-(C)<br>2-(C)<br>2-(C)<br>2-(C)<br>2-(C)<br>2-(C)<br>2-(C)<br>2-(C)<br>2-(C)<br>2-(C)<br>2-(C)<br>2-(C)<br>2-(C)<br>2-(C)<br>2-(C)<br>2-(C)<br>2-(C)<br>2-(C)<br>2-(C)<br>2-(C)<br>2-(C)<br>2-(C)<br>2-(C)<br>2-(C)<br>2-(C)<br>2-(C)<br>2-(C)<br>2-(C)<br>2-(C)<br>2-(C)<br>2-(C)<br>2-(C)<br>2-(C)<br>2-(C)<br>2-(C)<br>2-(C)<br>2-(C)<br>2-(C)<br>2-(C)<br>2-(C)<br>2-(C)<br>2-(C)<br>2-(C)<br>2-(C)<br>2-(C)<br>2-(C)<br>2-(C)<br>2-(C)<br>2-(C)<br>2-(C)<br>2-(C)<br>2-(C)<br>2-(C)<br>2-(C)<br>2-(C)<br>2-(C)<br>2-(C)<br>2-(C)<br>2-(C)<br>2-(C)<br>2-(C)<br>2-(C)<br>2-(C)<br>2-(C)<br>2-(C)<br>2-(C)<br>2-(C)<br>2-(C)<br>2-(C)<br>2-(C)<br>2-(C)<br>2-(C)<br>2-(C)<br>2-(C)<br>2-(C)<br>2-(C)<br>2-(C)<br>2-(C)   | No.           1           1           1           1           93  | //ds         T           70         0           Yards         33           20         12           5         Avg           46.5         Yards           Yards         20           Total         2           2         2           2         2           2         2           2         2           2         2           2         2           2         2           2         2  | D<br>7<br>7<br>7<br>7<br>7<br>7<br>7<br>7<br>7<br>7<br>7<br>7<br>7<br>7<br>7<br>7<br>7<br>7<br>7 | Long<br>33<br>C TE<br>0<br>0<br>0<br>0<br>0<br>0<br>0<br>0<br>0<br>0<br>0<br>0<br>0   | Sack           0           Long           33           20           12           5           20           TB           1           Cong           Long           20           TFL           0.0           0.0           0.0  | Josh Williams Passing Jayden Daniels Receiving Brian Thomas Jr. Josh Williams Chris Hilton Jr. Malik Nabers Punting Punt Returns Kick Returns Kaleb Jackson Tackles Omar Speights Javien Toviano Ryan Yaites Harold Perkins Jr. | 1<br>C-A-<br>5-8-0<br>TAR<br>2<br>1<br>2<br>1<br>No.<br>No.<br>No.<br>1<br>UA-<br>3-2<br>2-1<br>1-2        | 1<br>1<br>1<br>1<br>1<br>1<br>1<br>1<br>1<br>1<br>Yds<br>A<br>2<br>1<br>2 | 0<br>(ds T<br>27<br>Yards<br>52<br>45<br>12<br>12<br>12<br>Avg<br>Yards<br>13<br>Total<br>5<br>3<br>3      | 1<br>7<br>1<br>1<br>4<br>-<br>-<br>Loi           | 0<br>Long<br>52<br>AC<br>9<br>0<br>7<br>1<br>ng<br>TD<br>0<br>Sacks<br>0.0<br>0.0<br>0.0<br>0.0 | 1<br>7<br>0<br>0<br>0<br>0<br>1<br>1<br>2<br>1<br>1<br>2<br>1<br>2<br>1<br>2<br>1<br>2<br>1<br>2<br>1<br>2<br>1<br>2<br>1<br>2<br>1<br>2<br>1<br>2<br>1<br>2<br>1<br>2<br>1<br>2<br>1<br>2<br>1<br>2<br>1<br>2<br>1<br>2<br>1<br>2<br>1<br>2<br>1<br>2<br>1<br>2<br>1<br>2<br>1<br>2<br>1<br>2<br>1<br>2<br>1<br>2<br>1<br>2<br>1<br>2<br>1<br>2<br>1<br>2<br>1<br>2<br>1<br>2<br>1<br>2<br>1<br>2<br>1<br>2<br>1<br>2<br>1<br>2<br>1<br>2<br>1<br>2<br>1<br>2<br>1<br>2<br>1<br>2<br>1<br>2<br>1<br>2<br>1<br>2<br>1<br>2<br>1<br>2<br>1<br>2<br>1<br>2<br>1<br>2<br>1<br>2<br>1<br>2<br>1<br>2<br>1<br>2<br>1<br>2<br>1<br>2<br>1<br>2<br>1<br>2<br>1<br>2<br>1<br>2<br>1<br>2<br>1<br>2<br>1<br>2<br>1<br>2<br>1<br>2<br>1<br>2<br>1<br>2<br>1<br>2<br>1<br>2<br>1<br>2<br>1<br>2<br>1<br>2<br>1<br>2<br>1<br>2<br>1<br>2<br>1<br>2<br>1<br>2<br>1<br>2<br>1<br>2<br>1<br>2<br>1<br>2<br>1<br>2<br>1<br>2<br>1<br>2<br>1<br>2<br>1<br>2<br>1<br>2<br>1<br>2<br>1<br>2<br>1<br>2<br>1<br>2<br>1<br>2<br>1<br>2<br>1<br>2<br>1<br>2<br>1<br>2<br>1<br>2<br>1<br>2<br>1<br>2<br>1<br>2<br>1<br>2<br>1<br>2<br>1<br>2<br>1<br>2<br>1<br>2<br>1<br>2<br>1<br>2<br>1<br>2<br>1<br>2<br>1<br>2<br>1<br>2<br>1<br>2<br>1<br>2<br>1<br>2<br>1<br>2<br>1<br>2<br>1<br>2<br>1<br>2<br>1<br>2<br>1<br>2<br>1<br>2<br>1<br>2<br>1<br>2<br>1<br>2<br>1<br>2<br>1<br>1<br>1<br>2<br>1<br>2<br>1<br>2<br>1<br>2<br>1<br>2<br>1<br>2<br>1<br>2<br>1<br>2<br>1<br>2<br>1<br>2<br>1<br>2<br>1<br>2<br>1<br>2<br>1<br>2<br>1<br>2<br>1<br>2<br>1<br>2<br>1<br>2<br>1<br>2<br>1<br>2<br>1<br>2<br>1<br>2<br>1<br>2<br>1<br>2<br>1<br>2<br>1<br>2<br>1<br>2<br>1<br>2<br>1<br>2<br>1<br>2<br>1<br>2<br>1<br>2<br>1<br>2<br>1<br>2<br>1<br>2<br>1<br>2<br>1<br>2<br>1<br>2<br>1<br>2<br>1<br>2<br>1<br>2<br>1<br>2<br>1<br>2<br>1<br>2<br>1<br>2<br>1<br>2<br>1<br>2<br>1<br>2<br>1<br>2<br>1<br>2<br>1<br>2<br>1<br>2<br>1<br>2<br>1<br>2<br>1<br>2<br>1<br>2<br>1<br>2<br>1<br>2<br>1<br>2<br>1<br>1<br>2<br>1<br>2<br>1<br>2<br>1<br>2<br>1<br>2<br>1<br>2<br>1<br>2<br>1<br>2<br>1<br>2<br>1<br>2<br>1<br>2<br>1<br>2<br>1<br>2<br>1<br>2<br>1<br>2<br>1<br>2<br>1<br>2<br>1<br>2<br>1<br>2<br>1<br>2<br>1<br>2<br>1<br>2<br>1<br>2<br>1<br>2<br>1<br>2<br>1<br>2<br>1<br>2<br>1<br>2<br>1<br>2<br>1<br>2<br>1<br>2<br>1<br>2<br>1<br>2<br>1<br>2<br>1<br>2<br>1<br>2<br>1<br>2<br>1<br>2<br>1<br>2<br>1<br>2<br>1<br>2<br>1<br>2<br>1<br>2<br>1<br>1<br>1<br>1<br>1<br>1<br>1<br>1<br>1<br>1<br>1<br>1<br>1 | 1<br>Sac<br>0<br>Lor<br>52<br>45<br>12<br>12<br>12<br>12<br>7<br>T<br>0<br>00<br>00<br>0.0<br>0.0<br>0.0<br>0.0<br>0.0<br>0.0<br>0.0<br>0                  |
| Graham Mertz         Passing         Graham Mertz         Receiving         Ricky Pearsall         Marcus Burke         Montrell Johnson Jr.         Trevor Etienne         Punting         Punt Returns         Kick Returns         Caleb Banks         Ialen Kimber         Jason Marshall Jr.         Jaydon Hill         Otr Time Scoring F         Brd 11:05 LSU - #28  | 1<br>C-A-<br>4-7-(<br>TAR<br>1<br>1<br>3<br>1<br>No.<br>2<br>No.<br>1<br>UA-<br>2-(<br>2-(<br>2-(<br>2-(<br>2-(<br>2-(<br>2-(<br>2-  | No.           1           1           1           1           1           93           Monomia           93           A           0   | //ds         T           70         0           Yards         33           20         12           5         Avg           46.5         Yards           Yards         20           Total         2           2         2           2         2           2         2           2         2           33         20  | D<br>0<br>7 AC<br>0<br>5<br>11<br>3<br>Long<br>53<br>TI<br>71<br>71<br>0<br>0<br>8<br>4 D.Ram    | Long<br>33<br>C TE<br>0<br>0<br>0<br>0<br>0<br>0<br>0<br>0<br>0<br>0<br>0<br>0<br>0   | Sack<br>0<br>Long<br>33<br>20<br>12<br>5<br>20<br>TB<br>1<br>0<br>Long<br>20<br>TFL<br>0.0<br>0.0<br>0.0<br>0.0<br>0.0<br>0.0  | Josh Williams Passing Jayden Daniels Receiving Brian Thomas Jr. Josh Williams Chris Hilton Jr. Malik Nabers Punting Punt Returns Kick Returns Kaleb Jackson Tackles Omar Speights Javien Toviano Ryan Yaites Harold Perkins Jr. | 1<br>C-A-<br>5-8-0<br>TAR<br>2<br>1<br>2<br>1<br>No.<br>No.<br>No.<br>1<br>UA-<br>3-2<br>2-1<br>1-2        | 1<br>1<br>1<br>1<br>1<br>1<br>1<br>1<br>1<br>1<br>Yds<br>A<br>2<br>1<br>2 | 0<br>(ds T<br>27<br>Yards<br>52<br>45<br>12<br>12<br>12<br>Avg<br>Yards<br>13<br>Total<br>5<br>3<br>3      | 1<br>7<br>1<br>1<br>4<br>-<br>-<br>Loi           | 0<br>Long<br>52<br>AC<br>9<br>0<br>7<br>1<br>ng<br>TD<br>0<br>Sacks<br>0.0<br>0.0<br>0.0<br>0.0 | 1<br>7<br>0<br>0<br>0<br>0<br>1<br>1<br>2<br>1<br>1<br>2<br>1<br>2<br>1<br>2<br>1<br>2<br>1<br>2<br>1<br>2<br>1<br>2<br>1<br>2<br>1<br>2<br>1<br>2<br>1<br>2<br>1<br>2<br>1<br>2<br>1<br>2<br>1<br>2<br>1<br>2<br>1<br>2<br>1<br>2<br>1<br>2<br>1<br>2<br>1<br>2<br>1<br>2<br>1<br>2<br>1<br>2<br>1<br>2<br>1<br>2<br>1<br>2<br>1<br>2<br>1<br>2<br>1<br>2<br>1<br>2<br>1<br>2<br>1<br>2<br>1<br>2<br>1<br>2<br>1<br>2<br>1<br>2<br>1<br>2<br>1<br>2<br>1<br>2<br>1<br>2<br>1<br>2<br>1<br>2<br>1<br>2<br>1<br>2<br>1<br>2<br>1<br>2<br>1<br>2<br>1<br>2<br>1<br>2<br>1<br>2<br>1<br>2<br>1<br>2<br>1<br>2<br>1<br>2<br>1<br>2<br>1<br>2<br>1<br>2<br>1<br>2<br>1<br>2<br>1<br>2<br>1<br>2<br>1<br>2<br>1<br>2<br>1<br>2<br>1<br>2<br>1<br>2<br>1<br>2<br>1<br>2<br>1<br>2<br>1<br>2<br>1<br>2<br>1<br>2<br>1<br>2<br>1<br>2<br>1<br>2<br>1<br>2<br>1<br>2<br>1<br>2<br>1<br>2<br>1<br>2<br>1<br>2<br>1<br>2<br>1<br>2<br>1<br>2<br>1<br>2<br>1<br>2<br>1<br>2<br>1<br>2<br>1<br>2<br>1<br>2<br>1<br>2<br>1<br>2<br>1<br>2<br>1<br>2<br>1<br>2<br>1<br>2<br>1<br>2<br>1<br>2<br>1<br>2<br>1<br>2<br>1<br>2<br>1<br>2<br>1<br>2<br>1<br>2<br>1<br>2<br>1<br>2<br>1<br>2<br>1<br>2<br>1<br>2<br>1<br>2<br>1<br>2<br>1<br>2<br>1<br>2<br>1<br>2<br>1<br>2<br>1<br>2<br>1<br>2<br>1<br>2<br>1<br>2<br>1<br>2<br>1<br>2<br>1<br>2<br>1<br>2<br>1<br>2<br>1<br>1<br>1<br>2<br>1<br>2<br>1<br>2<br>1<br>2<br>1<br>2<br>1<br>2<br>1<br>2<br>1<br>2<br>1<br>2<br>1<br>2<br>1<br>2<br>1<br>2<br>1<br>2<br>1<br>2<br>1<br>2<br>1<br>2<br>1<br>2<br>1<br>2<br>1<br>2<br>1<br>2<br>1<br>2<br>1<br>2<br>1<br>2<br>1<br>2<br>1<br>2<br>1<br>2<br>1<br>2<br>1<br>2<br>1<br>2<br>1<br>2<br>1<br>2<br>1<br>2<br>1<br>2<br>1<br>2<br>1<br>2<br>1<br>2<br>1<br>2<br>1<br>2<br>1<br>2<br>1<br>2<br>1<br>2<br>1<br>2<br>1<br>2<br>1<br>2<br>1<br>2<br>1<br>2<br>1<br>2<br>1<br>2<br>1<br>2<br>1<br>2<br>1<br>2<br>1<br>2<br>1<br>2<br>1<br>2<br>1<br>2<br>1<br>2<br>1<br>2<br>1<br>2<br>1<br>2<br>1<br>1<br>2<br>1<br>2<br>1<br>2<br>1<br>2<br>1<br>2<br>1<br>2<br>1<br>2<br>1<br>2<br>1<br>2<br>1<br>2<br>1<br>2<br>1<br>2<br>1<br>2<br>1<br>2<br>1<br>2<br>1<br>2<br>1<br>2<br>1<br>2<br>1<br>2<br>1<br>2<br>1<br>2<br>1<br>2<br>1<br>2<br>1<br>2<br>1<br>2<br>1<br>2<br>1<br>2<br>1<br>2<br>1<br>2<br>1<br>2<br>1<br>2<br>1<br>2<br>1<br>2<br>1<br>2<br>1<br>2<br>1<br>2<br>1<br>2<br>1<br>2<br>1<br>2<br>1<br>2<br>1<br>2<br>1<br>2<br>1<br>2<br>1<br>1<br>1<br>1<br>1<br>1<br>1<br>1<br>1<br>1<br>1<br>1<br>1 | 1.<br>Saci<br>0<br>Lon<br>52<br>45<br>12<br>12<br>12<br>T<br>0<br>0<br>0<br>0<br>0<br>0<br>0<br>0<br>0<br>0<br>0<br>0<br>0                                 |
| Graham Mertz         Passing         Graham Mertz         Receiving         Ricky Pearsall         Marcus Burke         Montrell Johnson Jr.         Frevor Etienne         Punting         Jeremy Crawshaw         Punt Returns         Kick Returns         Trevor Etienne         Packles         Caleb Banks         Jalen Kimber         Jason Marshall Jr.         Jaydon Hill         Out       Time         Scoring F         Srd<11:05 | 1<br>C-A-<br>4-7-(C<br>TAR<br>1<br>1<br>3<br>1<br>No.<br>2<br>No.<br>2<br>No.<br>1<br>UA-<br>2-(C<br>2-(C<br>2-(C)<br>2-(C)<br>2-(C)<br>2-(C)<br>2-(C)<br>2-(C)<br>2-(C)<br>2-(C)<br>2-(C)<br>2-(C)<br>2-(C)<br>2-(C)<br>2-(C)<br>2-(C)<br>2-(C)<br>2-(C)<br>2-(C)<br>2-(C)<br>2-(C)<br>2-(C)<br>2-(C)<br>2-(C)<br>2-(C)<br>2-(C)<br>2-(C)<br>2-(C)<br>2-(C)<br>2-(C)<br>2-(C)<br>2-(C)<br>2-(C)<br>2-(C)<br>2-(C)<br>2-(C)<br>2-(C)<br>2-(C)<br>2-(C)<br>2-(C)<br>2-(C)<br>2-(C)<br>2-(C)<br>2-(C)<br>2-(C)<br>2-(C)<br>2-(C)<br>2-(C)<br>2-(C)<br>2-(C)<br>2-(C)<br>2-(C)<br>2-(C)<br>2-(C)<br>2-(C)<br>2-(C)<br>2-(C)<br>2-(C)<br>2-(C)<br>2-(C)<br>2-(C)<br>2-(C)<br>2-(C)<br>2-(C)<br>2-(C)<br>2-(C)<br>2-(C)<br>2-(C)<br>2-(C)<br>2-(C)<br>2-(C)<br>2-(C)<br>2-(C)<br>2-(C)<br>2-(C)<br>2-(C)<br>2-(C)<br>2-(C)<br>2-(C)<br>2-(C)<br>2-(C)<br>2-(C)<br>2-(C)<br>2-(C)<br>2-(C)<br>2-(C)<br>2-(C)<br>2-(C)<br>2-(C)<br>2-(C)<br>2-(C)<br>2-(C)<br>2-(C)<br>2-(C)<br>2-(C)<br>2-(C)<br>2-(C)<br>2-(C)<br>2-(C)<br>2-(C)<br>2-(C)<br>2-(C)<br>2-(C)<br>2-(C)<br>2-(C)<br>2-(C)<br>2-(C)<br>2-(C)<br>2-(C)<br>2-(C)<br>2-(C)<br>2-(C)<br>2-(C)<br>2-(C)<br>2-(C)<br>2-(C)<br>2-(C)<br>2-(C)<br>2-(C)<br>2-(C)<br>2-(C)<br>2-(C)<br>2-(C)<br>2-(C)<br>2-(C)<br>2-(C)<br>2-(C)<br>2-(C)<br>2-(C)<br>2-(C)<br>2-(C)<br>2-(C)<br>2-(C)<br>2-(C)<br>2-(C)<br>2-(C)<br>2-(C)<br>2-(C)<br>2-(C)<br>2-(C)<br>2-(C)<br>2-(C)<br>2-(C)<br>2-(C)<br>2-(C)<br>2-(C)<br>2-(C)<br>2-(C)<br>2-(C)<br>2-(C)<br>2-(C)<br>2-(C)<br>2-(C)<br>2-(C)<br>2-(C)<br>2-(C)<br>2-(C)<br>2-(C)<br>2-(C)<br>2-(C)<br>2-(C)<br>2-(C)<br>2-(C)<br>2-(C)<br>2-(C)<br>2-(C)<br>2-(C)<br>2-(C)<br>2-(C)<br>2-(C)<br>2-(C)<br>2-(C)<br>2-(C)<br>2-(C)<br>2-(C)<br>2-(C)<br>2-(C)<br>2-(C)<br>2-(C)<br>2-(C)<br>2-(C)<br>2-(C)<br>2-(C)<br>2-(C)<br>2-(C)<br>2-(C)<br>2-(C)<br>2-(C)<br>2-(C)<br>2-(C)<br>2-(C)<br>2-(C)<br>2-(C)<br>2-(C)<br>2-(C)<br>2-(C)<br>2-(C)<br>2-(C)<br>2-(C)<br>2-(C)<br>2-(C)<br>2-(C)<br>2-(C)<br>2-(C)<br>2-(C)<br>2-(C)<br>2-(C)<br>2-(C)<br>2-(C)<br>2-(C)<br>2-(C)<br>2-(C)<br>2-(C)<br>2-(C)<br>2-(C)<br>2-(C)<br>2-(C)<br>2-(C)<br>2-(C)<br>2-(C)<br>2-(C)<br>2-(C)<br>2-(C)<br>2-(C)<br>2-(C)<br>2-(C)<br>2-(C)<br>2-(C)<br>2-(C)<br>2-(C)<br>2-(C)<br>2-(C)<br>2-(C)<br>2-(C)<br>2-(C)<br>2-(C)<br>2-(C)<br>2-(C)<br>2-(C)<br>2-(C)<br>2-(C)<br>2-(C)<br>2-(C)<br>2-(C)<br>2-(C)<br>2-(C)<br>2-(C)<br>2-(C)<br>2-(C)<br>2-(C)<br>2-(C)<br>2-(C)<br>2-(C)<br>2-(C)<br>2-(C)<br>2-(C)<br>2-(C)<br>2-(C)<br>2-(C)<br>2-(C)<br>2-(C)<br>2-(C)<br>2-(C)<br>2-(C)<br>2-(C)<br>2-(C)<br>2-(C)<br>2-(C)<br>2-(C)<br>2-(C)<br>2-(C)<br>2-(C)<br>2-(C)<br>2-(C)<br>2-(C)<br>2-(C)<br>2-(C)<br>2-(C)<br>2-(C)<br>2-(C)<br>2-(C)<br>2-(C)<br>2-(C)<br>2-(C | No.           1           1           1           1           1           Yds           93  | //ds         T           70         0           Yards         33           20         12           5         Avg           46.5         Yards           20         12           5         Avg           46.5         Yards           20         Total           2         2           2         2           2         2           2         2           2         2           2         2           2         2           2         2           2         2           2         2           2         2           2         2           2         2           2         2           4         rush (#34   | D<br>7 AC<br>0<br>5<br>111<br>3<br>Long<br>53<br>TI<br>0<br>53<br>TI<br>0<br>4 D.Ram<br>T.Smac   | Long<br>33<br>C TE<br>0<br>0<br>0<br>0<br>0<br>0<br>0<br>0<br>0<br>0<br>0<br>0<br>0   | Sack<br>0<br>Long<br>33<br>20<br>12<br>5<br>20 TB<br>1 0<br>Long<br>20<br>TFL<br>0.0<br>0.0<br>0.0<br>0.0<br>0.0<br>0.0<br>0.0<br>0.   | Josh Williams Passing Jayden Daniels Receiving Brian Thomas Jr. Josh Williams Chris Hilton Jr. Malik Nabers Punting Punt Returns Kick Returns Kaleb Jackson Tackles Omar Speights Javien Toviano Ryan Yaites Harold Perkins Jr. | 1<br>C-A-<br>5-8-0<br>TAR<br>2<br>1<br>2<br>1<br>No.<br>No.<br>No.<br>1<br>UA-<br>3-2<br>2-1<br>1-2        | 1<br>1<br>1<br>1<br>1<br>1<br>1<br>1<br>1<br>1<br>Yds<br>A<br>2<br>1<br>2 | 0<br>(ds T<br>27<br>Yards<br>52<br>45<br>12<br>12<br>12<br>Avg<br>Yards<br>13<br>Total<br>5<br>3<br>3      | 1<br>7<br>1<br>1<br>4<br>-<br>-<br>Loi           | 0<br>Long<br>52<br>AC<br>9<br>0<br>7<br>1<br>ng<br>TD<br>0<br>Sacks<br>0.0<br>0.0<br>0.0<br>0.0 | 1<br>7<br>0<br>0<br>0<br>0<br>1<br>1<br>2<br>1<br>1<br>2<br>1<br>2<br>1<br>2<br>1<br>2<br>1<br>2<br>1<br>2<br>1<br>2<br>1<br>2<br>1<br>2<br>1<br>2<br>1<br>2<br>1<br>2<br>1<br>2<br>1<br>2<br>1<br>2<br>1<br>2<br>1<br>2<br>1<br>2<br>1<br>2<br>1<br>2<br>1<br>2<br>1<br>2<br>1<br>2<br>1<br>2<br>1<br>2<br>1<br>2<br>1<br>2<br>1<br>2<br>1<br>2<br>1<br>2<br>1<br>2<br>1<br>2<br>1<br>2<br>1<br>2<br>1<br>2<br>1<br>2<br>1<br>2<br>1<br>2<br>1<br>2<br>1<br>2<br>1<br>2<br>1<br>2<br>1<br>2<br>1<br>2<br>1<br>2<br>1<br>2<br>1<br>2<br>1<br>2<br>1<br>2<br>1<br>2<br>1<br>2<br>1<br>2<br>1<br>2<br>1<br>2<br>1<br>2<br>1<br>2<br>1<br>2<br>1<br>2<br>1<br>2<br>1<br>2<br>1<br>2<br>1<br>2<br>1<br>2<br>1<br>2<br>1<br>2<br>1<br>2<br>1<br>2<br>1<br>2<br>1<br>2<br>1<br>2<br>1<br>2<br>1<br>2<br>1<br>2<br>1<br>2<br>1<br>2<br>1<br>2<br>1<br>2<br>1<br>2<br>1<br>2<br>1<br>2<br>1<br>2<br>1<br>2<br>1<br>2<br>1<br>2<br>1<br>2<br>1<br>2<br>1<br>2<br>1<br>2<br>1<br>2<br>1<br>2<br>1<br>2<br>1<br>2<br>1<br>2<br>1<br>2<br>1<br>2<br>1<br>2<br>1<br>2<br>1<br>2<br>1<br>2<br>1<br>2<br>1<br>2<br>1<br>2<br>1<br>2<br>1<br>2<br>1<br>2<br>1<br>2<br>1<br>2<br>1<br>2<br>1<br>2<br>1<br>2<br>1<br>2<br>1<br>2<br>1<br>2<br>1<br>2<br>1<br>2<br>1<br>2<br>1<br>2<br>1<br>2<br>1<br>2<br>1<br>2<br>1<br>2<br>1<br>2<br>1<br>2<br>1<br>2<br>1<br>2<br>1<br>1<br>1<br>2<br>1<br>2<br>1<br>2<br>1<br>2<br>1<br>2<br>1<br>2<br>1<br>2<br>1<br>2<br>1<br>2<br>1<br>2<br>1<br>2<br>1<br>2<br>1<br>2<br>1<br>2<br>1<br>2<br>1<br>2<br>1<br>2<br>1<br>2<br>1<br>2<br>1<br>2<br>1<br>2<br>1<br>2<br>1<br>2<br>1<br>2<br>1<br>2<br>1<br>2<br>1<br>2<br>1<br>2<br>1<br>2<br>1<br>2<br>1<br>2<br>1<br>2<br>1<br>2<br>1<br>2<br>1<br>2<br>1<br>2<br>1<br>2<br>1<br>2<br>1<br>2<br>1<br>2<br>1<br>2<br>1<br>2<br>1<br>2<br>1<br>2<br>1<br>2<br>1<br>2<br>1<br>2<br>1<br>2<br>1<br>2<br>1<br>2<br>1<br>2<br>1<br>2<br>1<br>2<br>1<br>2<br>1<br>2<br>1<br>2<br>1<br>2<br>1<br>2<br>1<br>2<br>1<br>1<br>2<br>1<br>2<br>1<br>2<br>1<br>2<br>1<br>2<br>1<br>2<br>1<br>2<br>1<br>2<br>1<br>2<br>1<br>2<br>1<br>2<br>1<br>2<br>1<br>2<br>1<br>2<br>1<br>2<br>1<br>2<br>1<br>2<br>1<br>2<br>1<br>2<br>1<br>2<br>1<br>2<br>1<br>2<br>1<br>2<br>1<br>2<br>1<br>2<br>1<br>2<br>1<br>2<br>1<br>2<br>1<br>2<br>1<br>2<br>1<br>2<br>1<br>2<br>1<br>2<br>1<br>2<br>1<br>2<br>1<br>2<br>1<br>2<br>1<br>2<br>1<br>2<br>1<br>2<br>1<br>2<br>1<br>2<br>1<br>2<br>1<br>1<br>1<br>1<br>1<br>1<br>1<br>1<br>1<br>1<br>1<br>1<br>1 | 1.<br>Saci<br>0<br>Lon<br>52<br>45<br>12<br>12<br>12<br>T<br>0<br>0<br>0<br>0<br>0.0<br>0.0<br>0.0<br>0.0<br>0.0   |
| Graham Mertz Passing Graham Mertz Receiving Ricky Pearsall Marcus Burke Montrell Johnson Jr. Frevor Etienne Punting Jeremy Crawshaw Punt Returns Kick Returns Kick Returns Caleb Banks Jalen Kimber Jason Marshall Jr. Jaydon Hill Qtr Time Scoring F Bard 11:05 LSU - #28  | 1<br>C-A-<br>4-7-(<br>TAR<br>1<br>1<br>3<br>1<br>No.<br>2<br>No.<br>2<br>No.<br>1<br>UA-<br>2-(<br>2-(<br>2-(<br>2-(<br>2-(<br>2-(<br>2-(<br>2-  | No.           1           1           1           1           1           93           93           A           ) <td>//ds         T           70         0           Yards         33           20         12           5         Avg           46.5         Yards           20         12           5         Avg           46.5         Yards           20         1           20         1           20         1           20         1           20         1           20         2           2         2           2         2           2         2           2         2           2         2           2         2           3         3           3         3           20         1           4         1           4         1           4         1           4         1           4         1           4         1           4         1           4         1           4         1           4         1           4         1      <tr td=""></tr></td> <td>D<br/>VAC<br/>0<br/>5<br/>111<br/>3<br/>Long<br/>53<br/>TI<br/>71<br/>0<br/>0<br/>4<br/>D.Ran<br/>T.Smack</td> <td>Long<br/>33<br/>C TE<br/>0<br/>0<br/>0<br/>0<br/>0<br/>0<br/>0<br/>0<br/>0<br/>0<br/>0<br/>0<br/>0</td> <td>Sack<br/>0<br/>Long<br/>33<br/>20<br/>12<br/>5<br/>20<br/>TB<br/>1<br/>0<br/>Long<br/>20<br/>TFL<br/>0.0<br/>0.0<br/>0.0<br/>0.0<br/>0.0<br/>0.0<br/>0.0<br/>0.</td> <td>Josh Williams Passing Jayden Daniels Receiving Brian Thomas Jr. Josh Williams Chris Hilton Jr. Malik Nabers Punting Punt Returns Kick Returns Kaleb Jackson Tackles Omar Speights Javien Toviano Ryan Yaites Harold Perkins Jr.</td> <td>1<br/>C-A-<br/>5-8-0<br/>TAR<br/>2<br/>1<br/>2<br/>1<br/>No.<br/>No.<br/>No.<br/>1<br/>UA-<br/>3-2<br/>2-1<br/>1-2</td> <td>1<br/>1<br/>1<br/>1<br/>1<br/>1<br/>1<br/>1<br/>1<br/>1<br/>Yds<br/>A<br/>2<br/>1<br/>2</td> <td>0<br/>(ds T<br/>27<br/>Yards<br/>52<br/>45<br/>12<br/>12<br/>12<br/>Avg<br/>Yards<br/>13<br/>Total<br/>5<br/>3<br/>3</td> <td>1<br/>7<br/>1<br/>1<br/>4<br/>-<br/>-<br/>Loi</td> <td>0<br/>Long<br/>52<br/>AC<br/>9<br/>0<br/>7<br/>1<br/>ng<br/>TD<br/>0<br/>Sacks<br/>0.0<br/>0.0<br/>0.0<br/>0.0</td> <td>1<br/>7<br/>0<br/>0<br/>0<br/>0<br/>1<br/>1<br/>2<br/>1<br/>1<br/>2<br/>1<br/>2<br/>1<br/>2<br/>1<br/>2<br/>1<br/>2<br/>1<br/>2<br/>1<br/>2<br/>1<br/>2<br/>1<br/>2<br/>1<br/>2<br/>1<br/>2<br/>1<br/>2<br/>1<br/>2<br/>1<br/>2<br/>1<br/>2<br/>1<br/>2<br/>1<br/>2<br/>1<br/>2<br/>1<br/>2<br/>1<br/>2<br/>1<br/>2<br/>1<br/>2<br/>1<br/>2<br/>1<br/>2<br/>1<br/>2<br/>1<br/>2<br/>1<br/>2<br/>1<br/>2<br/>1<br/>2<br/>1<br/>2<br/>1<br/>2<br/>1<br/>2<br/>1<br/>2<br/>1<br/>2<br/>1<br/>2<br/>1<br/>2<br/>1<br/>2<br/>1<br/>2<br/>1<br/>2<br/>1<br/>2<br/>1<br/>2<br/>1<br/>2<br/>1<br/>2<br/>1<br/>2<br/>1<br/>2<br/>1<br/>2<br/>1<br/>2<br/>1<br/>2<br/>1<br/>2<br/>1<br/>2<br/>1<br/>2<br/>1<br/>2<br/>1<br/>2<br/>1<br/>2<br/>1<br/>2<br/>1<br/>2<br/>1<br/>2<br/>1<br/>2<br/>1<br/>2<br/>1<br/>2<br/>1<br/>2<br/>1<br/>2<br/>1<br/>2<br/>1<br/>2<br/>1<br/>2<br/>1<br/>2<br/>1<br/>2<br/>1<br/>2<br/>1<br/>2<br/>1<br/>2<br/>1<br/>2<br/>1<br/>2<br/>1<br/>2<br/>1<br/>2<br/>1<br/>2<br/>1<br/>2<br/>1<br/>2<br/>1<br/>2<br/>1<br/>2<br/>1<br/>2<br/>1<br/>2<br/>1<br/>2<br/>1<br/>2<br/>1<br/>2<br/>1<br/>2<br/>1<br/>2<br/>1<br/>2<br/>1<br/>2<br/>1<br/>2<br/>1<br/>2<br/>1<br/>2<br/>1<br/>2<br/>1<br/>2<br/>1<br/>2<br/>1<br/>2<br/>1<br/>2<br/>1<br/>2<br/>1<br/>2<br/>1<br/>2<br/>1<br/>2<br/>1<br/>2<br/>1<br/>2<br/>1<br/>2<br/>1<br/>2<br/>1<br/>2<br/>1<br/>2<br/>1<br/>2<br/>1<br/>2<br/>1<br/>2<br/>1<br/>2<br/>1<br/>2<br/>1<br/>2<br/>1<br/>2<br/>1<br/>2<br/>1<br/>2<br/>1<br/>2<br/>1<br/>2<br/>1<br/>2<br/>1<br/>2<br/>1<br/>2<br/>1<br/>2<br/>1<br/>2<br/>1<br/>2<br/>1<br/>2<br/>1<br/>2<br/>1<br/>1<br/>1<br/>2<br/>1<br/>2<br/>1<br/>2<br/>1<br/>2<br/>1<br/>2<br/>1<br/>2<br/>1<br/>2<br/>1<br/>2<br/>1<br/>2<br/>1<br/>2<br/>1<br/>2<br/>1<br/>2<br/>1<br/>2<br/>1<br/>2<br/>1<br/>2<br/>1<br/>2<br/>1<br/>2<br/>1<br/>2<br/>1<br/>2<br/>1<br/>2<br/>1<br/>2<br/>1<br/>2<br/>1<br/>2<br/>1<br/>2<br/>1<br/>2<br/>1<br/>2<br/>1<br/>2<br/>1<br/>2<br/>1<br/>2<br/>1<br/>2<br/>1<br/>2<br/>1<br/>2<br/>1<br/>2<br/>1<br/>2<br/>1<br/>2<br/>1<br/>2<br/>1<br/>2<br/>1<br/>2<br/>1<br/>2<br/>1<br/>2<br/>1<br/>2<br/>1<br/>2<br/>1<br/>2<br/>1<br/>2<br/>1<br/>2<br/>1<br/>2<br/>1<br/>2<br/>1<br/>2<br/>1<br/>2<br/>1<br/>2<br/>1<br/>2<br/>1<br/>2<br/>1<br/>2<br/>1<br/>2<br/>1<br/>2<br/>1<br/>2<br/>1<br/>2<br/>1<br/>2<br/>1<br/>2<br/>1<br/>1<br/>2<br/>1<br/>2<br/>1<br/>2<br/>1<br/>2<br/>1<br/>2<br/>1<br/>2<br/>1<br/>2<br/>1<br/>2<br/>1<br/>2<br/>1<br/>2<br/>1<br/>2<br/>1<br/>2<br/>1<br/>2<br/>1<br/>2<br/>1<br/>2<br/>1<br/>2<br/>1<br/>2<br/>1<br/>2<br/>1<br/>2<br/>1<br/>2<br/>1<br/>2<br/>1<br/>2<br/>1<br/>2<br/>1<br/>2<br/>1<br/>2<br/>1<br/>2<br/>1<br/>2<br/>1<br/>2<br/>1<br/>2<br/>1<br/>2<br/>1<br/>2<br/>1<br/>2<br/>1<br/>2<br/>1<br/>2<br/>1<br/>2<br/>1<br/>2<br/>1<br/>2<br/>1<br/>2<br/>1<br/>2<br/>1<br/>2<br/>1<br/>2<br/>1<br/>2<br/>1<br/>2<br/>1<br/>1<br/>1<br/>1<br/>1<br/>1<br/>1<br/>1<br/>1<br/>1<br/>1<br/>1<br/>1</td> <td>1.<br/>Sack<br/>0<br/>Lon<br/>52<br/>45<br/>12<br/>12<br/>12<br/>T<br/>ong<br/>ong</td> | //ds         T           70         0           Yards         33           20         12           5         Avg           46.5         Yards           20         12           5         Avg           46.5         Yards           20         1           20         1           20         1           20         1           20         1           20         2           2         2           2         2           2         2           2         2           2         2           2         2           3         3           3         3           20         1           4         1           4         1           4         1           4         1           4         1           4         1           4         1           4         1           4         1           4         1           4         1 <tr td=""></tr> | D<br>VAC<br>0<br>5<br>111<br>3<br>Long<br>53<br>TI<br>71<br>0<br>0<br>4<br>D.Ran<br>T.Smack      | Long<br>33<br>C TE<br>0<br>0<br>0<br>0<br>0<br>0<br>0<br>0<br>0<br>0<br>0<br>0<br>0   | Sack<br>0<br>Long<br>33<br>20<br>12<br>5<br>20<br>TB<br>1<br>0<br>Long<br>20<br>TFL<br>0.0<br>0.0<br>0.0<br>0.0<br>0.0<br>0.0<br>0.0<br>0.   | Josh Williams Passing Jayden Daniels Receiving Brian Thomas Jr. Josh Williams Chris Hilton Jr. Malik Nabers Punting Punt Returns Kick Returns Kaleb Jackson Tackles Omar Speights Javien Toviano Ryan Yaites Harold Perkins Jr. | 1<br>C-A-<br>5-8-0<br>TAR<br>2<br>1<br>2<br>1<br>No.<br>No.<br>No.<br>1<br>UA-<br>3-2<br>2-1<br>1-2        | 1<br>1<br>1<br>1<br>1<br>1<br>1<br>1<br>1<br>1<br>Yds<br>A<br>2<br>1<br>2 | 0<br>(ds T<br>27<br>Yards<br>52<br>45<br>12<br>12<br>12<br>Avg<br>Yards<br>13<br>Total<br>5<br>3<br>3      | 1<br>7<br>1<br>1<br>4<br>-<br>-<br>Loi           | 0<br>Long<br>52<br>AC<br>9<br>0<br>7<br>1<br>ng<br>TD<br>0<br>Sacks<br>0.0<br>0.0<br>0.0<br>0.0 | 1<br>7<br>0<br>0<br>0<br>0<br>1<br>1<br>2<br>1<br>1<br>2<br>1<br>2<br>1<br>2<br>1<br>2<br>1<br>2<br>1<br>2<br>1<br>2<br>1<br>2<br>1<br>2<br>1<br>2<br>1<br>2<br>1<br>2<br>1<br>2<br>1<br>2<br>1<br>2<br>1<br>2<br>1<br>2<br>1<br>2<br>1<br>2<br>1<br>2<br>1<br>2<br>1<br>2<br>1<br>2<br>1<br>2<br>1<br>2<br>1<br>2<br>1<br>2<br>1<br>2<br>1<br>2<br>1<br>2<br>1<br>2<br>1<br>2<br>1<br>2<br>1<br>2<br>1<br>2<br>1<br>2<br>1<br>2<br>1<br>2<br>1<br>2<br>1<br>2<br>1<br>2<br>1<br>2<br>1<br>2<br>1<br>2<br>1<br>2<br>1<br>2<br>1<br>2<br>1<br>2<br>1<br>2<br>1<br>2<br>1<br>2<br>1<br>2<br>1<br>2<br>1<br>2<br>1<br>2<br>1<br>2<br>1<br>2<br>1<br>2<br>1<br>2<br>1<br>2<br>1<br>2<br>1<br>2<br>1<br>2<br>1<br>2<br>1<br>2<br>1<br>2<br>1<br>2<br>1<br>2<br>1<br>2<br>1<br>2<br>1<br>2<br>1<br>2<br>1<br>2<br>1<br>2<br>1<br>2<br>1<br>2<br>1<br>2<br>1<br>2<br>1<br>2<br>1<br>2<br>1<br>2<br>1<br>2<br>1<br>2<br>1<br>2<br>1<br>2<br>1<br>2<br>1<br>2<br>1<br>2<br>1<br>2<br>1<br>2<br>1<br>2<br>1<br>2<br>1<br>2<br>1<br>2<br>1<br>2<br>1<br>2<br>1<br>2<br>1<br>2<br>1<br>2<br>1<br>2<br>1<br>2<br>1<br>2<br>1<br>2<br>1<br>2<br>1<br>2<br>1<br>2<br>1<br>2<br>1<br>2<br>1<br>2<br>1<br>2<br>1<br>2<br>1<br>2<br>1<br>2<br>1<br>2<br>1<br>2<br>1<br>2<br>1<br>2<br>1<br>2<br>1<br>2<br>1<br>2<br>1<br>2<br>1<br>2<br>1<br>2<br>1<br>2<br>1<br>2<br>1<br>1<br>1<br>2<br>1<br>2<br>1<br>2<br>1<br>2<br>1<br>2<br>1<br>2<br>1<br>2<br>1<br>2<br>1<br>2<br>1<br>2<br>1<br>2<br>1<br>2<br>1<br>2<br>1<br>2<br>1<br>2<br>1<br>2<br>1<br>2<br>1<br>2<br>1<br>2<br>1<br>2<br>1<br>2<br>1<br>2<br>1<br>2<br>1<br>2<br>1<br>2<br>1<br>2<br>1<br>2<br>1<br>2<br>1<br>2<br>1<br>2<br>1<br>2<br>1<br>2<br>1<br>2<br>1<br>2<br>1<br>2<br>1<br>2<br>1<br>2<br>1<br>2<br>1<br>2<br>1<br>2<br>1<br>2<br>1<br>2<br>1<br>2<br>1<br>2<br>1<br>2<br>1<br>2<br>1<br>2<br>1<br>2<br>1<br>2<br>1<br>2<br>1<br>2<br>1<br>2<br>1<br>2<br>1<br>2<br>1<br>2<br>1<br>2<br>1<br>2<br>1<br>2<br>1<br>2<br>1<br>1<br>2<br>1<br>2<br>1<br>2<br>1<br>2<br>1<br>2<br>1<br>2<br>1<br>2<br>1<br>2<br>1<br>2<br>1<br>2<br>1<br>2<br>1<br>2<br>1<br>2<br>1<br>2<br>1<br>2<br>1<br>2<br>1<br>2<br>1<br>2<br>1<br>2<br>1<br>2<br>1<br>2<br>1<br>2<br>1<br>2<br>1<br>2<br>1<br>2<br>1<br>2<br>1<br>2<br>1<br>2<br>1<br>2<br>1<br>2<br>1<br>2<br>1<br>2<br>1<br>2<br>1<br>2<br>1<br>2<br>1<br>2<br>1<br>2<br>1<br>2<br>1<br>2<br>1<br>2<br>1<br>2<br>1<br>2<br>1<br>2<br>1<br>1<br>1<br>1<br>1<br>1<br>1<br>1<br>1<br>1<br>1<br>1<br>1 | 1.<br>Sack<br>0<br>Lon<br>52<br>45<br>12<br>12<br>12<br>T<br>ong<br>ong  |
|   |  |   |   |  |   |  |   |  |   |  |  |   |  |  |





|      |           | 4th Quarter  |     |
|------|-----------|--|-----|
|      |           | No Huddle-Shotgun #2 M.Johnson Jr. rush left for 9 yards gain to the LSU35 (#25 J.Toviano).<br>No Huddle-Shotgun #15 G.Mertz sacked for loss of 2 yards to the LSU37 (#35 S.Jones, #99 J.Jefferson).                 |     |
| 3-3  | LSU37     | No Huddle-Shotgun #2 M.Johnson Jr. rush left for 5 yards gain to the LSU32 (#2 O.Oghoufo), 1ST DOWN.   | R20 |
| 2-6  | LSU28     | No Huddle-Shotgun #2 M.Johnson Jr. rush left for 4 yards gain to the LSU28 (#8 M.Burns).<br>No Huddle-Shotgun #7 T.Etienne rush middle for 9 yards gain to the LSU19 (#13 B.Swinson), 1ST DOWN.                      | R21 |
| 1-10 | LSU19     | No Huddle-Shotgun #15 G.Mertz pass complete short right to #1 R.Pearsall for 8 yards to the LSU11 (#25 J.Toviano; #4 H.Perkins Jr.).   |     |
|      |           | Shotgun #7 T.Etienne rush left for 6 yards gain to the LSU05 (#5 L.Welch; #30 G.Penn III), 1ST DOWN.<br>No Huddle-Shotgun #7 T.Etienne rush left for 5 yards gain to the LSU00 TOUCHDOWN, clock 10:27.               | R22 |
|      |           | #29 T.Smack kick attempt good (H: #26 J.Crawshaw, LS: #42 R.Underwood) PENALTY LSU Illegal Formation declined.   |     |
|      |           | Florida 35, LSU 38.<br>13 plays, 75 yards, 06:51   |     |
|      | lriva eta | #29 T.Smack kickoff 65 yards to the LSU00, Touchback.<br>arts at 10:27   |     |
| 1-10 | LSU25     | No Huddle-Shotgun #21 N.Cain rush middle for 4 yards gain to the LSU29 (#88 C.Banks).  |     |
| 2-6  | LSU29     | No Huddle-Shotgun #5 J.Daniels pass complete short left to #8 M.Nabers for 44 yards to the FLA27 (#1 P.Umanmielen; #14 J.Castell), 1ST DOWN, PENALTY LSU Holding (#11 B.Thomas Jr.) 10 yards from FLA27 to FLA37.    | P20 |
| 1-10 | FLA37     | No Huddle-Shotgun #5 J.Daniels pass complete deep left to #11 B.Thomas Jr. for 37 yards to the FLA00 TOUCHDOWN, clock 09:14, 1ST DOWN.   | P21 |
| ·    | FLA03     | #34 D.Ramos kick attempt good (H: #19 J.Bramblett, LS: #44 S.Roy).   | ł   |
|      |           | Florida 35, LSU 45.<br>3 plays, 75 yards, 01:13  |     |
|      |           | #31 N.Dibert kickoff 65 yards to the FLA00, Touchback PENALTY LSU Offside (#44 C.Brathwaite) 5 yards from FLA25 to FLA30.  |     |
|      |           | starts at 09:14  | Daa |
| 1-10 | FLA30     | No Huddle-Shotgun #15 G.Mertz pass complete short right to #1 R.Pearsall for 12 yards to the FLA42 (#4 H.Perkins Jr.), 1ST DOWN.   | P23 |
|      |           | No Huddle-Shotgun #7 T.Etienne rush middle for 3 yards gain to the FLA45 (#90 J.Guillory).<br>No Huddle-Shotgun #7 T.Etienne rush right for 3 yards gain to the FLA48 (#30 G.Penn III).                              |     |
| 3-4  | FLA48     | No Huddle-Shotgun #7 T.Etienne rush middle for 1 yard gain to the FLA49 (#1 O.Speights; #90 J.Guillory).   |     |
| 4-3  | FLA49     | No Huddle-Shotgun #15 G.Mertz pass incomplete short middle to #3 E.Wilson III broken up by #15 S.Ryan.<br>5 plays, 19 yards, 02:40   |     |
|      |           | arts at 06:34<br>No Huddle Shetaun #27, I.Williame ruch middle for 4 yorde gein to the ELA45 (#24 M.Nunnery, #7 C.McClellen)   |     |
|      |           | No Huddle-Shotgun #27 J.Williams rush middle for 4 yards gain to the FLA45 (#34 M.Nunnery; #7 C.McClellan).<br>No Huddle-Shotgun #5 J.Daniels rush middle for 14 yards gain to the FLA31 (#10 M.Mitchell), 1ST DOWN. | R22 |
|      |           | No Huddle-Shotgun #27 J.Williams rush left for 11 yards gain to the FLA20 (#23 J.Hill), 1ST DOWN.<br>No Huddle-Shotgun #27 J.Williams rush middle for 4 yards gain to the FLA16 (#7 C.McClellan; #23 J.Hill).        | R23 |
|      |           | No Huddle-Shotgun #21 N.Cain rush left for 6 yards gain to the FLA10 (#7 C.McClellan; #34 M.Nunnery), 1ST DOWN.  | R24 |
| 1-G  | FLA10     | (02:36) Timeout by LSU.<br>(02:36) No Huddle-Shotgun #21 N.Cain rush middle for 3 yards gain to the FLA07 (#1 P.Umanmielen).   |     |
| 2-G  | FLA07     | (02:31) Timeout by FLA.<br>(02:31) No Huddle-Shotgun #5 J.Daniels pass complete short middle to #11 B.Thomas Jr. for 7 yards to the FLA00  | P25 |
|      | FLA03     | TOUCHDOWN, clock 02:25, 1ST DOWN.<br>#34 D.Ramos kick attempt good (H: #19 J.Bramblett, LS: #44 S.Roy).  |     |
|      |           | Florida 35, LSU 52.  |     |
|      |           | <i>7 plays, 49 yards, 04:09</i><br>#31 N.Dibert kickoff 65 yards to the FLA00, Touchback.  |     |
|      |           | starts at 02:25<br>No Huddle-Shotgun #15 G.Mertz pass complete short right to #3 E.Wilson III for 24 yards to the FLA49 (#15 S.Ryan), out of   | P24 |
|      |           | bounds, 1ST DOWN.  | 124 |
| 1-10 | FLA49     | No Huddle-Shotgun #15 G.Mertz pass complete short middle to #2 M.Johnson Jr. for 7 yards to the LSU44 (#4 H.Perkins Jr.).  |     |
| 2-3  | LSU44     | (01:44) Timeout by FLA.<br>(01:44) No Huddle-Shotgun #15 G.Mertz pass complete short right to #8 A.Boardingham for 8 yards to the LSU36 (#25   | P25 |
| 1-10 | 1 51 136  | J.Toviano), out of bounds, 1ST DOWN.<br>(01:40) No Huddle-Shotgun #15 G.Mertz pass incomplete short left to #2 M.Johnson Jr. QB hurried by #13 B.Swinson.  |     |
| 2-10 | LSU36     | (01:36) No Huddle-Shotgun #15 G.Mertz rush left for 6 yards gain to the LSU30 (#5 L.Welch) PENALTY FLA Holding (#58<br>A.Barber) 10 yards from LSU36 to LSU46. NO PLAY.  |     |
| 2-20 | LSU46     | No Huddle-Shotgun #15 G.Mertz pass complete short right to #8 A.Boardingham for 6 yards to the LSU40, out of bounds at LSU40 PENALTY FLA Holding (#76 D.George Jr.) 10 yards from LSU46 to FLA44. NO PLAY.           |     |
| 2-30 | FLA44     | No Huddle-Shotgun #15 G.Mertz pass incomplete short middle to #22 K.Jackson broken up by #8 M.Burns.   |     |
| 3-30 | FLA44     | No Huddle-Shotgun #15 G.Mertz pass complete short left to #2 M.Johnson Jr. for 18 yards to the LSU38 (#5 L.Welch). (01:08) Timeout by FLA.   |     |
| 4-12 | LSU38     | No Huddle-Shotgun #15 G.Mertz pass complete short right to #3 E.Wilson III for 15 yards to the LSU23, End Of Play, 1ST DOWN.   | P26 |
| 1-10 | LSU23     | No Huddle-Shotgun #15 G.Mertz pass complete short right to #8 A.Boardingham for 3 yards to the LSU20, out of bounds at LSU20.  |     |
| 2-7  | LSU20     | No Huddle-Shotgun #15 G.Mertz pass complete short middle to #8 A.Boardingham for 10 yards to the LSU10 (#8 M.Burns), 1ST DOWN.   | P27 |
| 1-G  | LSU10     | No Huddle-Shotgun #15 G.Mertz pass incomplete, Spike PENALTY LSU Illegal Substitution 5 yards from LSU10 to LSU05.<br>NO PLAY.   |     |
|      |           | No FLAT.<br>No Huddle-Shotgun #15 G.Mertz pass incomplete short right to #2 M.Johnson Jr. broken up by #13 B.Swinson.<br>No Huddle-Shotgun #15 G.Mertz pass incomplete short middle to #8 A.Boardingham.             |     |
| - 4  | _0000     |  |     |





3-G LSU05 No Huddle-Shotgun #15 G.Mertz pass incomplete short right to #8 A.Boardingham broken up by #25 J.Toviano.

4-G LSU05 (00:32) No Huddle-Shotgun #15 G.Mertz pass incomplete short left to #3 E.Wilson III broken up by #35 S.Jones.

13 plays, 70 yards, 01:57

# LSU drive starts at 00:28

1-10 LSU05 Kneel down by LSU at LSU04 for loss of 1 yard. 1 plays, -1 yards, 00:28

|         |       | Time  |   | 1st D | owns |   | Conve | rsions |         |            |           |
|---------|-------|-------|---|-------|------|---|-------|--------|---------|------------|-----------|
| Summary | Score | Poss  | R | Р     | Х    | Т | 3rd   | 4td    | Rushing | Passing    | Penalties |
| Florida | 7     | 09:10 | 3 | 5     | 0    | 8 | 1-4   | 1-3    | 10-43   | 9-16-0-105 | 2-20      |
| LSU     | 14    | 05:50 | 3 | 3     | 0    | 6 | 0-0   | 0-0    | 8-45    | 3-3-0-88   | 3-20      |





7-7

7-14

|                         |                   |        |           |         |         |         |           |          |                   |        |      |         |       | ,     |       |      |  |
|-------------------------|-------------------|--------|-----------|---------|---------|---------|-----------|----------|-------------------|--------|------|---------|-------|-------|-------|------|--|
| FOURTH QUARTER          |                   |        |           |         |         |         |           |          |                   | FLA    |      |         |       | LSU   |       |      |  |
| Score                   |                   |        |           |         |         |         |           |          |                   | 7      |      |         |       | 14    |       |      |  |
| FIRST DOWNS             |                   |        |           |         |         |         |           |          |                   | 8      |      |         |       | 6     |       |      |  |
| RUSHES-YARDS (NET       | T)                |        |           |         |         |         |           |          |                   | 10-43  |      |         |       | 8-45  |       |      |  |
| PASSING YDS (NET)       |                   |        |           |         |         |         |           |          |                   | 105    |      |         |       | 88    |       |      |  |
| Passes Cmp-Att-Int      |                   |        |           |         |         |         |           |          | 9                 | 9-16-0 |      |         |       | 3-3-0 |       |      |  |
| TOTAL OFFENSE PL        |                   | 26-148 |           |         |         | 11-133  |           |          |                   |        |      |         |       |       |       |      |  |
| Fumble Returns-Yards    |                   |        |           |         |         |         |           |          | 0-0               |        |      |         | 0-0   |       |       |      |  |
| Punt Returns-Yards      |                   |        |           |         |         |         |           |          |                   | 0-0    |      |         |       | 0-0   |       |      |  |
| Kickoff Returns-Yards   |                   | 0-0    |           |         |         | 0-0     |           |          |                   |        |      |         |       |       |       |      |  |
| Interception Returns-Ya |                   | 0-0    |           |         |         | 0-0     |           |          |                   |        |      |         |       |       |       |      |  |
| Punts (Number-Avg)      |                   | 0-0.0  |           |         |         | 0-0.0   |           |          |                   |        |      |         |       |       |       |      |  |
| Fumbles-Lost            |                   |        |           |         |         |         |           |          |                   | 0-0    |      |         |       | 0-0   |       |      |  |
| Penalties-Yards         |                   |        |           |         |         |         |           |          |                   | 2-20   |      |         |       | 3-20  |       |      |  |
| Possession Time         |                   |        |           |         |         |         |           |          |                   | 09:10  |      |         |       | 05:50 | )     |      |  |
| Third-Down Conversion   |                   | 1 of 4 |           |         |         | 0 of 0  |           |          |                   |        |      |         |       |       |       |      |  |
| Fourth-Down Conversion  |                   | 1 of 3 |           |         |         | 0 of 0  |           |          |                   |        |      |         |       |       |       |      |  |
| Red-Zone Scores-Char    | nces              |        |           |         |         |         |           |          |                   | 0-1    |      |         |       | 1-1   |       |      |  |
| FLORIDA                 |                   |        |           |         |         |         | LSU       |          |                   |        |      |         |       |       |       |      |  |
| Rushing                 | No.               | Gain   | Loss      | Net     | TD      | Lg      | Avg       | Rushing  | g                 | No.    | Gain | Loss    | Net   | TD    | Lg    | Avg  |  |
| Trevor Etienne          | 6                 | 27     | 0         | 27      | 1       | 9       | 4.5       | Josh Wi  | lliams            | 3      | 19   | 0       | 19    | 0     | 11    | 6.3  |  |
| Montrell Johnson Jr.    | 3                 | 18     | 0         | 18      | 0       | 9       | 6.0       | Jayden   | Daniels           | 1      | 14   | 0       | 14    | 0     | 14    | 14.0 |  |
| Graham Mertz            | 1                 | 0      | 2         | -2      | 0       | 0       | -2.0      | Noah Ca  | ain               | 3      | 13   | 0       | 13    | 0     | 6     | 4.3  |  |
|                         |                   |        |           |         |         |         |           | TEAM     |                   | 1      | 0    | 1       | -1    | 0     | 0     | -1.0 |  |
| Passing                 | C-A-I             |        | Yds       | TD      | Lon     | g       | Sack      | Passing  |                   | C-A-I  | Y    | ′ds     | TD    | Long  | l     | Sack |  |
| Graham Mertz            | 9-16-0            |        | 105       | 0       | 24      |         | 1         | Jayden   | Daniels           | 3-3-0  |      | 88      | 2 4   |       |       | 0    |  |
| Receiving               | TAR               | No.    | Yard      | s Y/    | AC      | TD      | Long      | Receivin | ng                | TAR    | No.  | Yards   | 5 Y.  | AC .  | TD    | Long |  |
| Arlis Boardingham       | 5                 |        |           |         | 2       | 0       | 10        | Brian Th | Brian Thomas Jr.  |        | 2    | 44      | 1     | 10    | 2     | 37   |  |
| Eugene Wilson III       | 4                 | ••     |           | 14      |         | 0       | 24        | Malik Na | abers             | 1      | 1    | 44      | 44 27 |       | 0     | 44   |  |
| Montrell Johnson Jr.    | 4                 | 2      | 25        | 2       | 1       | 0       | 18        |          |                   |        |      |         |       |       |       |      |  |
| Ricky Pearsall          | 2                 | 2      | 20        | 8       | 3       | 0       | 12        |          |                   |        |      |         |       |       |       |      |  |
| Punting                 | No.               | Yds    | Avg       | Loi     | ng      | In20    | ТВ        | Punting  | I                 | No.    | Yds  | Avg     | Lo    | ng    | In20  | тв   |  |
| Punt Returns            | No.               |        | Yards     |         | TD      | L       | .ong      | Punt Re  | eturns            | No.    |      | Yards   |       | TD    | L     | .ong |  |
| Kick Returns            | No. Yai           |        | Yards     | TD      |         | Long    |           | Kick Re  | turns             | No.    |      | Yards   | ds TD |       | Long  |      |  |
| Tackles                 | UA-A              |        | Total     | Total S |         |         | TFL       | Tackles  |                   | UA-A   |      | A Total |       | Sacks | s TFL |      |  |
| Chris McClellan         | 0-                | 0-3    |           | 0.0     |         | 0.0     |           | Harold F | Perkins Jr.       | 2-1    |      | 3       |       | 0.0   |       | 0.0  |  |
| Jaydon Hill             | ill 1-1           |        | 2         |         | 0.0     |         | 0.0       | Javien T | Toviano           | 2-1    | 3    |         | 0.0   |       | 0.0   |      |  |
| Mannie Nunnery          | annie Nunnery 0-2 |        | 2         | 0.0     |         |         | 0.0       | Greg Pe  | Greg Penn III 1-1 |        | 2    |         | 0.0   |       |       | 0.0  |  |
| Caleb Banks             | 1-                | 0      | 1         |         | 0.0     |         | 0.0       | Jacobia  | n Guillory        | 1-1    |      | 2       |       | 0.0   |       | 0.0  |  |
| Qtr Time Scoring P      | Play              |        |           |         |         |         |           |          |                   |        |      |         |       |       |       | V-H  |  |
| 4th 10:27 FLA - #7 T    |                   | e 5 yd | rush (#29 | T.Sma   | ck kicl | <), 13- | 75, 06:51 |          |                   |        |      |         |       |       |       | 7-0  |  |
|                         |                   | ,      | · -       |         |         | 11      |           |          |                   |        |      |         |       |       |       |      |  |

4th 09:14 LSU - #11 B.Thomas Jr. 37 yd pass from #5 J.Daniels (#34 D.Ramos kick), 3-75, 01:13

4th 02:25 LSU - #11 B.Thomas Jr. 7 yd pass from #5 J.Daniels (#34 D.Ramos kick), 7-49, 04:09

