

### SCORE BY QUARTERS

Team	1st	2nd	3rd	4th	Total
Louisiana	7	3	7	7	24
Troy	0	17	0	14	31

#### SCORING SUMMARY

Qtr	Time	Scoring Play	V-H
1st	02:41	LA - #15 R.Williams 14 yd pass from #18 C.Fields (#45 K.Almendares kick), 10-66, 04:37	7-0
2nd	14:55	TROY - #40 S.Renfroe 44 yd FG, 7-49, 02:46	7-3
2nd	06:56	LA - #45 K.Almendares 35 yd FG, 7-47, 02:53	10-3
2nd	05:39	TROY - #28 K.Vidal 13 yd rush (#40 S.Renfroe kick), 3-63, 01:17	10-10
2nd	00:21	TROY - #89 C.Ollendieck 1 yd pass from #18 G.Watson (#40 S.Renfroe kick), 9-35, 03:04	10-17
3rd	04:33	LA - #9 N.Johnson 4 yd pass from #18 C.Fields (#45 K.Almendares kick), 9-73, 05:08	17-17
4th	13:24	TROY - #6 C.Lewis 9 yd pass from #18 G.Watson (#40 S.Renfroe kick), 14-83, 06:09	17-24
4th	07:19	LA - #86 T.Carter 4 yd pass from #18 C.Fields (#45 K.Almendares kick), 5-58, 01:43	24-24
4th	03:46	TROY - #1 J.Barber 8 yd pass from #18 G.Watson (#40 S.Renfroe kick), 10-75, 03:33	24-31

#### TIME DETAILS

Kickoff time: 02:34 PM End of Game: 05:57 PM Total elapsed: 03:22

#### OFFICIALS

Referee: Wayne Winkler Umpire: Trenton Crawford Linesman: Jordan Stepp Line judge: Bryan Baker Back judge: Jimmy Colwell Field judge: Lewis Lawhorn Side judge: Brandon Kirkland Center judge: Eric Steen Replay Official: Marty Abezetian

#### WEATHER

Weather: Sunny 72 F Wind: South East 9 mph





## FULL GAME

#### LOUISIANA

RUSHING	No.	Gain	Loss	Net	TD	Lg	Avg
Zylan Perry	8	45	1	44	0	19	5.5
Jacob Kibodi	7	25	2	23	0	14	3.3
Dre'lyn Washington	1	1	0	1	0	1	1.0
Chandler Fields	9	31	33	-2	0	12	-0.2
Totals:	25	102	36	66	0	19	2.6

PASSING			C-A	-1	Yds	TD	Lo	ong	Sack
Chandler Fields			29-3	-39-1 282		3		40	5
	Tot	als:	29-3	9-1	282	3		40	5
RECEIVING			TAR	No.	Yard	s Y/	AC	TD	Long
Robert Williams			7	5	38	1	4	1	14
Jacob Bernard			5	4	43	1	4	0	16
Harvey Broussard			6	3	54	2	25	0	30
Neal Johnson			3	3	44	2	22	1	40
Charles Robertson			4	3	15		8	0	12
Peter LeBlanc			3	2	28	1	5	0	14
Zylan Perry			2	2	23	3	35	0	16
Dre'lyn Washington			2	2	14	2	21	0	14
Jacob Kibodi			3	2	4	1	5	0	3
Jaydon Johnson			1	1	12		5	0	12
Terrance Carter			2	1	4		4	1	4
Pearse Migl			1	1	3		0	0	3
	Tot	als:	39	29	282	1	78	3	40
PUNTING			No.	Yds	Avg	Lo	ng	In20	) TB
Thomas Leo			5	202	40.4	5	0	2	1
	Tot	als:	5	202	40.4	5	0	2	1
RETURNS		Pun	t		Kickof	f		Inter	cept
	No	Yds	s Lg	No	Yds	Lg	No	o Yo	ls Lg
Jacob Bernard	2	9	6	0	0	0	0	C	0
Zylan Perry	Perry 0 0				45	23	0	C	0
Totals:	2	9	6	2	45	23	0	0	0

FIELD GOALS	Qtr	Tim	ne	Dist	R	esult		
Kenneth Almendares	2nd	06:	56	35	GOOD			
KICKOFFS	No.	Yard	s	Avg	тв	OB		
Thomas Leo	5	287		57.4	2	0		
ALL-PURPOSE	Rush	Rcv	KR	PR	IR	Total		
Zylan Perry	44	23	45	0	0	112		
Harvey Broussard	0	54	0	0	0	54		
Jacob Bernard	0	43	0	9	0	52		
Neal Johnson	0	44	0	0	0	44		
FUMBLES								

Louisiana - None

Troy - Jabre Barber 1-0

#### TROY

RUSHING		No.	Gain	Loss	Net	TD	Lg	Avg
Kimani Vidal		27	113	1	112	1	16	4.1
Damien Taylor		4	26	0	26	0	11	6.5
Gunnar Watson		2	7	0	7	0	4	3.5
Asa Martin		1	7	0	7	0	7	7.0
TEAM		2	0	4	-4	0	0	-2.0
-	Totals:	36	153	5	148	1	16	4.1
PASSING		С	-A-I	Yds	TD	Lor	ng	Sack
Gunnar Watson		17	-31-0	199	3	43	3	0
Jabre Barber		1	-1-0	20	0	20	)	0
	Totals:	18	-32-0	219	3	43	3	0
RECEIVING		TA	R No.	Yard	s YA		D	Long
Jabre Barber		7	4	74	5	2	1	43
Devonte Ross		4	4	47	4	1	0	20
Deshon Stoudemire		5	3	45	3	3	0	27
Chris Lewis		6	3	37	1	0	1	16
Kimani Vidal		2	1	8	1	1	0	8
Landon Parker		2	1	6	4	1	0	6
Clayton Ollendieck		2	1	1	(	)	1	1
Ethan Conner		3	1	1	4	1	0	1
Peyton Higgins		1	0	0	(	)	0	0
	Totals	32	! 18	219	8	8	3	43

PUNTING			No.	Yds	Avg	Lo	ng	In20	тв
Robert Cole			5	235	47.0	5	5	0	1
	als:	5	235	47.0	5	5	0	1	
RETURNS		Pun	t	H	Kickof	f	I	nterc	ept
	No	Yds	Lg	No	Yds	Lg	No	Yds	s Lg
Jabre Barber	1	1	1	0	0	0	0	0	0
Damien Taylor	0	0	0	1	12	12	0	0	0
Devonte Ross	0	0	0	1	12	12	0	0	0
Irshaad Davis	0	0	0	0	0	0	1	0	0
Totals:	1	1	1	2	24	12	1	0	0
FIELD GOALS			Qtr	Т	ime	Di	st	Re	sult
Scott Taylor Renfroe			2nd	1.	4:55	4	4	GC	DOD
KICKOFFS			No.	Ya	rds	Avg	l	тв	OB
Zach Long			6	38	39	64.8	3	4	0
ALL-PURPOSE			Rush	Rc	v KF	P	R	IR	Total
Kimani Vidal			112	8	0	0	)	0	120
Jabre Barber			0	74	0	1		0	75
Devonte Ross			0	47	12	0	)	0	59
Deshon Stoudemire			0	45	i 0	0	)	0	45





FULL GAME	LA	TROY
FIRST DOWNS	22	23
Rushing	6	8
Passing	15	13
Penalty	1	2
NET YARDS RUSHING	66	148
Rushing Attempts	25	36
Average Per Rush	2.6	4.1
Rushing Touchdowns	0	1
Yards Gained Rushing	102	153
Yards Lost Rushing	36	5
NET YARDS PASSING	282	219
Completions-Attempts-Int	29-39-1	18-32-0
Average Per Attempt	7.2	6.8
Average Per Completion	9.7	12.2
Passing Touchdowns	3	3
TOTAL OFFENSE YARDS	348	367
Total offense plays	64	68
Average Gain Per Play	5.4	5.4
Fumbles: Number-Lost	0-0	1-0
Penalties: Number-Yards	8-75	6-50
PUNTS-YARDS	5-202	5-235
Average Yards Per Punt	40.4	47.0
Net Yards Per Punt	36.2	43.2
Inside 20	2	0
50+ Yards	1	2
Touchbacks	1	- 1
Fair catch	1	1
KICKOFF-YARDS	5-287	6-389
Average Yards Per Kickoff	57.4	64.8
Net Yards Per Kickoff	39.2	42.3
Touchbacks	2	4
Fair Catch Yards	- 17	0
Punt returns: Number-Yards-TD	2-9-0	1-1-0
Average Per Return	4.5	1.0
Kickoff returns: Number-Yds-TD	2-45-0	2-24-0
Average Per Return	22.5	12.0
Interceptions: Number-Yds-TD	0-0-0	1-0-0
Fumble Returns: Number-Yds-TD	0-0-0	0-0-0
Miscellaneous Yards	0	0
Possession Time	31:46	28:14
1st Quarter	08:53	06:07
2nd Quarter	08:40	06:20
3rd Quarter	07:47	07:13
4th Quarter	07.47 06:26	08:34
Third-Down Conversions	4-12	8-14
Fourth-Down Conversions Red-Zone Scores-Chances	1-1 4-4	0-0 4-5
Touchdowns	4-4 3-4	4-5 4-5
Field goals	1-4	0-5
Sacks By: Number-Yards	0-0	5-33
PAT Kicks	3-3	4-4
2Pts Conversions	0-0	0-0
Field Goals	1-1	1-1
Points off Turnover	0	0





# FULL GAME

# Name	Solo	Ast	Total	Sacks-Yds	TFL-Yds	FF	FR-Yds	Int-Yds	BrUp	Blks	QBH
3 Tyrone Lewis	8	3	11	0.0-0	0.0-0	0	0-0	0-0	0	0	0
8 K.C. Ossai	5	3	8	0.0-0	0.0-0	0	0-0	0-0	0	0	0
9 Mason Narcisse	4	2	6	0.0-0	0.0-0	0	0-0	0-0	0	0	0
6 Kendre' Gant	3	1	4	0.0-0	0.0-0	0	0-0	0-0	1	0	0
38 Shadwel Nkuba II	2	2	4	0.0-0	0.0-0	0	0-0	0-0	3	0	0
4 Tyree Skipper	2	2	4	0.0-0	0.0-0	0	0-0	0-0	0	0	0
7 Courtline Flowers	0	4	4	0.0-0	0.0-0	0	0-0	0-0	0	0	0
93 Antoine Baylis	2	1	3	0.0-0	0.0-0	0	0-0	0-0	0	0	1
19 Cameron Whitfield	2	0	2	0.0-0	0.0-0	0	0-0	0-0	0	0	0
21 Keyon Martin	2	0	2	0.0-0	0.0-0	0	0-0	0-0	4	0	0
0 Jordan Lawson	1	1	2	0.0-0	0.0-0	0	0-0	0-0	0	0	0
2 Jasper Williams	0	2	2	0.0-0	0.0-0	0	0-0	0-0	0	0	0
45 Caleb Kibodi	1	0	1	0.0-0	0.0-0	0	0-0	0-0	0	0	0
11 Caleb Anderson	1	0	1	0.0-0	0.0-0	0	0-0	0-0	0	0	0
81 Jaydon Johnson	1	0	1	0.0-0	0.0-0	0	0-0	0-0	0	0	0
22 Patrick Mensah	1	0	1	0.0-0	0.0-0	0	0-0	0-0	0	0	0
90 Kadarius Miller	1	0	1	0.0-0	1.0-1	0	0-0	0-0	0	0	0
31 Trey Fite	1	0	1	0.0-0	0.0-0	0	0-0	0-0	0	0	0
33 Tyler Guidry	1	0	1	0.0-0	0.0-0	0	0-0	0-0	0	0	0
97 Lance Williams	0	1	1	0.0-0	0.0-0	0	0-0	0-0	0	0	0
20 Jalen Clark	0	0	0	0.0-0	0.0-0	0	0-0	0-0	1	0	0
16 Kailep Edwards	0	0	0	0.0-0	0.0-0	0	0-0	0-0	0	0	1
Tot	als 38	22	60	0.0-0	1.0-1	0	0-0	0-0	9	0	2

TROY

#	Name		Solo	Ast	Total	Sacks-Yds	TFL-Yds	FF	FR-Yds	Int-Yds	BrUp	Blks	QBH
9	Richard Jibunor		6	1	7	1.0-7	3.0-11	0	0-0	0-0	0	0	0
2	Reddy Steward		6	0	6	0.0-0	0.0-0	0	0-0	0-0	2	0	0
1	Dell Pettus		4	2	6	0.0-0	0.5-1	0	0-0	0-0	0	0	0
6	Javon Solomon		4	2	6	3.0-21	3.0-21	0	0-0	0-0	0	0	0
11	O'shai Fletcher		4	1	5	0.0-0	0.0-0	0	0-0	0-0	0	0	0
3	Keyshawn Swanson		3	1	4	0.0-0	0.0-0	0	0-0	0-0	0	0	0
10	Jayden McDonald		2	1	3	0.0-0	0.0-0	0	0-0	0-0	0	0	1
14	Caleb Ransaw		2	1	3	0.0-0	0.0-0	0	0-0	0-0	0	0	1
8	Irshaad Davis		2	0	2	0.0-0	0.0-0	0	0-0	1-0	0	0	0
98	T.J. Jackson		2	0	2	0.0-0	0.0-0	0	0-0	0-0	0	0	0
5	Don Callis		2	0	2	0.0-0	0.0-0	0	0-0	0-0	0	0	0
31	Raymond Cutts		1	1	2	0.0-0	0.5-0	0	0-0	0-0	0	0	0
44	Jordan Stringer		1	0	1	0.0-0	0.0-0	0	0-0	0-0	0	0	0
4	Buddha Jones		1	0	1	0.0-0	0.0-0	0	0-0	0-0	0	0	0
42	Blake Matthews		1	0	1	0.0-0	0.0-0	0	0-0	0-0	0	0	0
12	Terry Thomas		0	1	1	0.0-0	0.0-0	0	0-0	0-0	0	0	0
13	TJ Thompson		0	1	1	0.0-0	0.0-0	0	0-0	0-0	0	0	0
23	Chris Rodgers		0	1	1	0.0-0	0.0-0	0	0-0	0-0	0	0	0
95	Luis Medina		0	1	1	0.0-0	0.0-0	0	0-0	0-0	0	0	0
15	Zach Edwards		0	1	1	0.5-3	0.5-3	0	0-0	0-0	0	0	0
35	Malaki Pegues		0	1	1	0.5-2	0.5-2	0	0-0	0-0	0	0	0
		Totals	41	16	57	5.0-33	8.0-38	0	0-0	1-0	2	0	2





## LOUISIANA

	ANA		TROY		
Pos	##	OFFENSE	Pos	##	OFFENSE
RB	0	Kibodi, Jacob	WR	1	Barber, Jabre
QB	18	Fields, Chandler	WR	11	Stoudemire, Deshon
WR	29	LeBlanc, Peter	QB	18	Watson, Gunnar
WR	3	Broussard, Harvey	RB	28	Vidal, Kimani
WR	4	Bernard, Jacob	WR	6	Lewis, Chris
OL	50	Thomas, Nathan	OL	66	Russ, Eli
OL	52	Fordham, Cooper	OL	67	Betts, Grant
OL	53	Gillie, AJ	OL	74	King, Daniel
OL	70	Harrington, Jax	OL	77	Graham, Derrick
OL	71	Jackson, George	OL	79	Austin, Blake
TE	9	Johnson, Neal	TE	89	Ollendieck, Clayton
Pos	##	DEFENSE	Pos	##	DEFENSE
CB	11	Anderson, Caleb	S	1	Pettus, Dell
LB	19	Whitfield, Cameron	CB	11	Fletcher, O'shai
LB	2	Williams, Jasper	LB	12	Thomas, Terry
		•			momas, reny
CB	21	Martin, Keyon	CB	14	Ransaw, Caleb
CB S	21 3	Martin, Keyon Lewis, Tyrone			
			CB	14	Ransaw, Caleb
S	3	Lewis, Tyrone	CB CB	14 2	Ransaw, Caleb Steward, Reddy
S LB	3 6	Lewis, Tyrone Gant, Kendre'	CB CB DL	14 2 4	Ransaw, Caleb Steward, Reddy Jones, Buddha
S LB S	3 6 7	Lewis, Tyrone Gant, Kendre' Flowers, Courtline	CB CB DL LB	14 2 4 44	Ransaw, Caleb Steward, Reddy Jones, Buddha Stringer, Jordan
S LB S LB	3 6 7 8	Lewis, Tyrone Gant, Kendre' Flowers, Courtline Ossai, K.C.	CB CB DL LB DE	14 2 4 44 6	Ransaw, Caleb Steward, Reddy Jones, Buddha Stringer, Jordan Solomon, Javon

TROV

#### Louisiana

0-Lawson, Jordan, 11-Cambre, Dalen, 13-Robertson, Charles, 13-McDaniel, Amir, 15-Williams, Robert, 16-Edwards, Kailep, 17-George, Cameron, 20-Washington, Dre'lyn, 20-Clark, Jalen, 21-Perry, Zylan, 22-Mensah, Patrick, 23-Moses, Jeremiah, 24-Migl, Pearse, 25-Brown III, Glenn, 30-Culbert, Trayv'on, 31-Fite, Trey, 33-Guidry, Tyler, 36-Eleam, Maurion, 38-Nkuba II, Shadwel, 39-Milliron, Carter, 4-Skipper, Tyree, 41-Edwards, Chase, 45-Kibodi, Caleb, 45-Almendares, Kenneth, 47-Wilson, Kerry, 6-Carter, Kaleb, 64-Williams, Bryant, 77-McGowen, King, 79-Maillho, Mackey, 80-Smith, Tavion, 81-Johnson, Jaydon, 84-Leo, Thomas, 86-Carter, Terrance, 90-Miller, Kadarius, 97-Williams, Lance, 99-Wiser, Marcus

#### Troy

10-McDonald, Jayden, 13-Thompson, TJ, 14-Conner, Ethan, 15-Edwards, Zach, 16-Higgins, Peyton, 20-Martin, Asa, 23-Rodgers, Chris, 23-Parker, Landon, 24-Taylor, Damien, 26-Jackson, Dorion, 27-Butler, John, 3-Swanson, Keyshawn, 30-Campbell, Keyshawn, 31-Cutts, Raymond, 35-Pegues, Malaki, 37-Bradford, KC, 4-Rogers, Marcus, 40-Renfroe, Scott Taylor, 42-Matthews, Blake, 45-Hodge, Luke, 46-Long, Zach, 48-Cole, Robert, 5-Callis, Don, 53-Skinner, Quentin, 69-Smith, Colby, 7-Ross, Devonte, 75-Williams, Kobe, 80-Burt, Carson, 84-Chappelle, Caleb, 85-Shaw, Eric, 88-Dalton, Brody, 9-Crowder, Goose, 91-Batiste, Deshaun, 92-Peterson, Julian, 95-Medina, Luis, 97-Pierce, AJ, 99-Rogosch, Fabian





### LOUISIANA

			Drive Star	ted		Drive Er	nded	Consu	med
Team	Qtr	Spot	Time	Obtained	Spot	Time	How lost	PI - Yds	TOP
LA	1st	LA 20	11:53	Punt	TROY41	07:37	Punt	9 - 39	04:16
LA		LA 34	07:18	Punt	TROY00	02:41	<b>*TOUCHDOWN</b>	10 - 66	04:37
LA	2nd	LA 25	14:55	Kickoff	TROY41	11:43	Punt	7 - 34	03:12
LA		LA 35	09:49	Punt	TROY18	06:56	*FIELD GOAL	7 - 47	02:53
LA		LA 25	05:39	Kickoff	LA 12	03:25	Punt	313	02:14
LA		LA 25	00:21	Kickoff	LA 28	00:00	End of half	1 - 3	00:21
LA	3rd	LA 37	15:00	Kickoff	TROY31	12:21	Interception	5 - 32	02:39
LA		LA 27	09:41	Punt	TROY00	04:33	<b>*TOUCHDOWN</b>	9 - 73	05:08
LA	4th	LA 14	13:24	Kickoff	LA 40	10:22	Punt	6 - 26	03:02
LA		LA 42	09:02	Punt	TROY00	07:19	<b>*TOUCHDOWN</b>	5 - 58	01:43
LA		LA 25	03:46	Kickoff	LA 13	02:05	Punt	312	01:41

Louisiana	Q1	Q2	Q3	Q4	H1	H2	Total
Time of possession	08:53	08:40	07:47	06:26	17:33	14:13	31:46
3rd down conversions	2-4	1-4	1-2	0-2	3-8	1-4	4-12
Average field position	LA 27	LA 28	LA 32	LA 27	LA 27	LA 29	LA 28
4th down conversions	1-1	0-0	0-0	0-0	1-1	0-0	1-1

# TROY

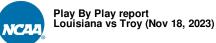
			Drive Started	Ы		Drive End	led	Cons	sumed
Team	Qtr	Spot	Time	Obtained	Spot	Time	How lost	PI - Yds	TOP
TROY	1st	TROY25	15:00	Kickoff	TROY49	11:53	Punt	6 - 24	03:07
TROY		TROY20	07:37	Punt	TROY20	07:18	Punt	3 - 0	00:19
TROY		TROY25	02:41	Kickoff	LA 26	14:55	*FIELD GOAL	7 - 49	02:46
TROY	2nd	TROY01	11:43	Punt	TROY10	09:49	Punt	3 - 9	01:54
TROY		TROY37	06:56	Kickoff	LA 00	05:39	<b>*TOUCHDOWN</b>	3 - 63	01:17
TROY		LA 35	03:25	Punt	LA 00	00:21	<b>*TOUCHDOWN</b>	9 - 35	03:04
TROY	3rd	TROY20	12:21	Interception	TROY34	09:41	Punt	6 - 14	02:40
TROY		TROY17	04:33	Kickoff	LA 00	13:24	<b>*TOUCHDOWN</b>	14 - 83	06:09
TROY	4th	TROY10	10:22	Punt	TROY13	09:02	Punt	3 - 3	01:20
TROY		TROY25	07:19	Kickoff	LA 00	03:46	<b>*TOUCHDOWN</b>	10 - 75	03:33
TROY		LA 45	02:05	Punt	LA 23	00:00	End of half	5 - 22	02:05
Troy			Q1	Q2	Q3	Q4	H1	H2	Total
Time of po	ssession		06:07	06:20	07:13	08:34	12:27	15:47	28:14
3rd down c	onversions		0-3	2-3	4-5	2-3	2-6	6-8	8-14
Average fie	eld position		TROY23	TROY34	TROY19	TROY30	TROY29	TROY25	TROY27
4th down c	onversions		0-0	0-0	0-0	0-0	0-0	0-0	0-0





			Drive Start	ted		Drive E	nded	Consu	ned
Team	Qtr	Spot	Time	Obtained	Spot	Time	How lost	PI - Yds	TOP
TROY	1st	TROY25	15:00	Kickoff	TROY49	11:53	Punt	6 - 24	03:07
LA		LA 20	11:53	Punt	TROY41	07:37	Punt	9 - 39	04:16
TROY		TROY20	07:37	Punt	TROY20	07:18	Punt	3 - 0	00:19
LA		LA 34	07:18	Punt	TROY00	02:41	<b>*TOUCHDOWN</b>	10 - 66	04:37
TROY		TROY25	02:41	Kickoff	LA 26	14:55	*FIELD GOAL	7 - 49	02:46
LA	2nd	LA 25	14:55	Kickoff	TROY41	11:43	Punt	7 - 34	03:12
TROY		TROY01	11:43	Punt	TROY10	09:49	Punt	3 - 9	01:54
LA		LA 35	09:49	Punt	TROY18	06:56	*FIELD GOAL	7 - 47	02:53
TROY		TROY37	06:56	Kickoff	LA 00	05:39	<b>*TOUCHDOWN</b>	3 - 63	01:17
LA		LA 25	05:39	Kickoff	LA 12	03:25	Punt	313	02:14
TROY		LA 35	03:25	Punt	LA 00	00:21	<b>*TOUCHDOWN</b>	9 - 35	03:04
LA		LA 25	00:21	Kickoff	LA 28	00:00	End of half	1 - 3	00:21
LA	3rd	LA 37	15:00	Kickoff	TROY31	12:21	Interception	5 - 32	02:39
TROY		TROY20	12:21	Interception	TROY34	09:41	Punt	6 - 14	02:40
LA		LA 27	09:41	Punt	TROY00	04:33	<b>*TOUCHDOWN</b>	9 - 73	05:08
TROY		TROY17	04:33	Kickoff	LA 00	13:24	<b>*TOUCHDOWN</b>	14 - 83	06:09
LA	4th	LA 14	13:24	Kickoff	LA 40	10:22	Punt	6 - 26	03:02
TROY		TROY10	10:22	Punt	TROY13	09:02	Punt	3 - 3	01:20
LA		LA 42	09:02	Punt	TROY00	07:19	<b>*TOUCHDOWN</b>	5 - 58	01:43
TROY		TROY25	07:19	Kickoff	LA 00	03:46	<b>*TOUCHDOWN</b>	10 - 75	03:33
LA		LA 25	03:46	Kickoff	LA 13	02:05	Punt	312	01:41
TROY		LA 45	02:05	Punt	LA 23	00:00	End of half	5 - 22	02:05





# 1st Quarter

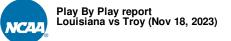
							1st Q	Jarter					
Louis	iana wins	toss and defe						nd-zone.					
Trov	drivo etar	#84 T.Leo k r <b>ts at 15:00</b>	ickoff 65 y	ards to th	ne TRO	Y00, To	uchback.						
			Shotgun # <sup>-</sup>	18 G.Wat	son pas	ss comp	lete short	left to #6 C	Lewis for 1	12 yards to the T	ROY37 (#3 T.Lev	wis), 1ST	P1
2-7 1-10 2-8	TROY40 TROY47	No Huddle-S No Huddle-S No Huddle-S No Huddle-S	Shotgun #2 Shotgun #2 Shotgun #2 Shotgun #2	28 K.Vida 28 K.Vida 24 D.Tayl	ıl rush le ıl rush n lor rush	eft for 7 niddle fo middle	yards gai r 2 yards for 5 yard	n to the TR gain to the s gain to th	OY47 (#3 Ť TROY49 (# e LA 46 (#2	#3 T.Lewis; #7 ( .Lewis), 1ST DC #9 M.Narcisse; # 2 J.Williams; #9 I mire broken up b	0WN. 93 A.Baylis).	B hurried	R2
-	LA 46 TROY49	PENALTY T #48 R.Cole	ROY False			, Touchi	oack.	n LA 46 to <sup>-</sup> vards, 03:0		O PLAY.			
		e starts at 1											_
	LA 20								e LA 34 (#8	I.Davis), 1ST D	OWN.		R1
1-15	LA 34 LA 29 LA 29		Shotgun # <sup>:</sup> Shotgun # <sup>:</sup>	18 C.Éielo	ds pass	incomp	lete short	right to #0		3 hurried by #14 16 yards to the L	C.Ransaw. A 45, out of bour	ids at LA	P2
	LA 45	No Huddle-S	Shotgun # <sup>-</sup>										
	LA 49 LA 49	No Huddle-S									the TROY39 (#1	0	P3
		T.Thomas; No Huddle-S	#11 Ŏ.Flet	cher), 1S	et dow	/N					s to the TROY41		FJ
3-13	TROY42		Shotgun #	18 C.Field	ds pass	comple	te short ri			1 D.Pettus; #31 yard to the TRC	R.Cutts). DY41 (#11 O.Flet	cher).	
-			-			9 p	olays, 39	/ards, 04:1	6				
		rts at 07:37	Shotaun #	18 G Wat	son na	ee incom	inlata sha	rt laft to #1	6 P Higgins	broken up by #2	01 K Martin		
2-10 3-10	TROY20 TROY20	No Huddle-8	Shotgun # Shotgun #	18 G.Wat 18 G.Wat	son pas son pas	ss incom ss incom fair cato	plete sho plete sho ch by #4 c	rt right to # rt left to #2	23 L.Parkeı 8 K.Vidal br t LA 34.	r broken up by # oken up by #6 K	38 S.Nkuba II.		
Louis	siana driv	e starts at 0	7:18			U	playe, e y						
	LA 34										e LA 39 (#1 D.Pet	tus).	
	LA 39 LA 42		Shotgun #							3 T.Jackson). r 13 yards to the	TROY45 (#2 R.S	Steward),	P4
2-10	TROY45	No Huddle-S	Shotgun #	18 C.Field	ds rush	middle f	or 12 yar	ds gain to t	he TROY33	s QB hurried by a 3, End Of Play, 1 6 J.Solomon).	#10 J.McDonald. ST DOWN.		R5
2-15	TROY38	No Huddle-S	Shotgun # Shotgun #	18 C.Field 18 C.Field	ds pass ds pass	comple	te short le	ft to #20 D	Washingto	n for 0 yards to t	he TROY38 (#9 I e TROY24 (#11 (	R.Jibunor). D.Fletcher)	
4-1	TROY24	PENALTY T				right for	10 vards	gain to the	TROY14	out of bounds at	TROY14, 1ST DO	NWC	R6
1-10	TROY14	No Huddle-S clock 02:41,	Shotgun # 1ST DOV	18 C.Field VN.	ds pass	comple	te short ri	ght to #15	R.Williams f	or 14 yards to th	ne TROY00 TOUC	CHDOWN,	P7
r	TROY03	#45 K.Almei	ndares kic	k attempt	good (			<u>, LS: #39 C</u> 7, Troy 0.	.Williron).				
L								yards, 04:3	37				
_		#84 T.Leo k	ickoff 65 y	ards to th	ne TRO			. ,					
		rts at 02:41	Chotaup #			niddla fa	r 10 vord	a a a in ta th		(#2 T Louis) 19			50
										(#3 T.Lewis), 1S K.Ossai; #2 J.W			R3
2-7	TROY41	No Huddle-S	Shotgun #	18 G.Wat	son pas	ss comp	lete deep	right to #1	D.Stouder	mire for 27 yards	s to the LA 32 (#3	T.Lewis),	P4
	LA 32 LA 28	No Huddle-S											
	LA 28 LA 26	No Huddle-S											
			Time		1st D	owns		Conve	rsions				
Sum		Score	Poss	<u>R</u>	<u>P</u>	<u>X</u>	<u>T</u>	3rd	4td	Rushing	Passing	Penaltie	es
Louis Troy	iana	7 0	08:53 06:07	3 2	4 2	0 0	7 4	2-4 0-3	1-1 0-0	8-37 9-39	9-11-0-73 2-6-0-39	1-5 1-5	
поу		0	00.07	2	2	0	+	0-3	0-0	9-39	2-0-0-39	1-0	





FIRST QUARTER									LA				TRO	Y	
Score									7				0		
FIRST DOWNS									7				4		
RUSHES-YARDS (NE	T)							8	-37				9-39		
PASSING YDS (NET)	)								73				39		
Passes Cmp-Att-Int								9-	11-0				2-6-0	)	
TOTAL OFFENSE PL	AYS-YA	RDS						19	-110				15-78	3	
Fumble Returns-Yards	6								0-0				0-0		
Punt Returns-Yards									0-0				0-0		
Kickoff Returns-Yards	i								0-0				0-0		
Interception Returns-Y	'ards								0-0				0-0		
Punts (Number-Avg)								1-	41.0				2-48.	5	
Fumbles-Lost									0-0				0-0		
Penalties-Yards									1-5				1-5		
Possession Time								0	8:53				06:07	7	
Third-Down Conversio	ns							2	of 4				0 of 3	3	
Fourth-Down Conversion	ions							1	of 1				0 of (	C	
Red-Zone Scores-Cha	inces								1-1				0-0		
	L	OUIS.	IANA							TRC	Y				
Rushing	No.	Gain	Loss	Net	TD	Lg	Avg	Rushing	No.	Gain	Loss	Net	TD	Lg	Avg
Chandler Fields	4	26	5	21	0	12	5.2	Kimani Vidal	6	27	0	27	0	13	4.5
Jacob Kibodi	2	14	0	14	0	14	7.0	Gunnar Watson	2	7	0	7	0	4	3.5
Zylan Perry	2	3	1	2	0	3	1.0	Damien Taylor	1	5	0	5	0	5	5.0
Passing	C-A-	I	Yds	TD	Lon	g	Sack	Passing	C-A-I	Y	ds 1	D	Long	3	Sack
Chandler Fields	9-11-	0	73	1	16		1	Gunnar Watson	2-6-0	3	39	0	27		0
Receiving	TAR	No.	Yards	s YA	AC	TD	Long	Receiving	TAR	No.	Yards	Y	AC	TD	Long
Robert Williams	4	3	32	ç	)	1	14	Deshon Stoudemire	2	1	27	(	)	0	27
Charles Robertson	2	2	10	6	6	0	12	Chris Lewis	1	1	12	8	3	0	12
Jacob Bernard	1	1	16	1		0	16	Peyton Higgins	1	0	0	(	)	0	0
Peter LeBlanc	1	1	14	6	6	0	14	Landon Parker	1	0	0	(	)	0	0
Punting	No.	Yds	Avg	Lor	ng	In20	тв	Punting	No.	Yds	Avg	Loi	ng	In20	тв
Thomas Leo	1	41	41.0	41		0	1	Robert Cole	2	97	48.5	5		0	1
Punt Returns	No.		Yards	•	TD	L	.ong	Punt Returns	No.		Yards		TD	L	ong
Kick Returns	No.		Yards		TD	L	.ong	Kick Returns	No.		Yards		TD	L	ong
Tackles	UA-/	4	Total		Sacks		TFL	Tackles	UA-/	4	Total		Sacks		TFL
Tyrone Lewis	4-1		5		0.0		0.0	O'shai Fletcher	2-1		3		0.0		0.0
Mason Narcisse	1-2		3		0.0		0.0	Richard Jibunor	3-0		3		0.0		1.0
Jasper Williams	0-2		2		0.0		0.0	Dell Pettus	1-1		2		0.0		0.5
•	1-1		2		0.0		0.0	Irshaad Davis	1-0		1		0.0		0.0
K.C. Ossai					0.0		0.0	Homada Barlo					0.0		





# 2nd Quarter

		2nd Quarter	
4-4	LA 26	(15:00) #40 S.Renfroe field goal attempt from 44 yards GOOD (H: #9 G.Crowder, LS: #53 Q.Skinner), clock 14:55. Louisiana 7, Troy 3.	
		7 plays, 49 yards, 02:46	
1	alama dulu	#46 Z.Long kickoff 65 yards to the LA 00, Touchback.	
	LA 25	e starts at 14:55 No Huddle-Shotgun #18 C.Fields pass incomplete short right to #13 C.Robertson.	
2-10	LA 25	No Huddle-Shotgun #18 C.Fields pass complete short right to #13 C.Robertson for 5 yards to the LA 30 (#2 R.Steward).	
3-5	LA 30	No Huddle-Shotgun #18 C.Fields pass complete short middle to #4 J.Bernard for 14 yards to the LA 44 (#13 T.Thompson;	P8
1-10	LA 44	#3 K.Swanson), 1ST DOWN. No Huddle-Shotgun #18 C.Fields pass complete short middle to #3 H.Broussard for 17 yards to the TROY39 (#10 J.McDonald), 1ST DOWN.	P9
		No Huddle-Shotgun #0 J.Kibodi rush left for 2 yards loss to the TROY41 (#9 R.Jibunor).	
		No Huddle-Shotgun #18 C.Fields pass incomplete deep right to #4 J.Bernard. No Huddle-Shotgun #18 C.Fields pass complete short right to #9 N.Johnson for 0 yards to the TROY41 (#3 K.Swanson).	
		#84 T.Leo punt 40 yards to the TROY01.	
		7 plays, 34 yards, 03:12	
		<b>ts at 11:43</b> No Huddle #28 K.Vidal rush middle for 7 yards gain to the TROY08 (#7 C.Flowers; #8 K.Ossai).	
2-3	TROY08	No Huddle-Shotgun #28 K.Vidal rush right for 0 yards to the TROY08 (#6 K.Gant).	
3-3		No Huddle-Shotgun #18 G.Watson pass complete short middle to #7 D.Ross for 2 yards to the TROY10 (#0 J.Lawson).	
4-1	TROTIO	#48 R.Cole punt 55 yards to the LA 35, out of bounds at LA 35. 3 plays, 9 yards, 01:54	
		e starts at 09:49	
	LA 35 LA 36	No Huddle-Shotgun #20 D.Washington rush right for 1 yard gain to the LA 36 (#44 J.Stringer). No Huddle-Shotgun #20 D.Washington rush left for 1 yard loss to the LA 35 (#97 A.Pierce; #15 Z.Edwards) PENALTY	
2-9	LA 30	TROY Offside (#35 M.Pegues) 5 yards from LA 36 to LA 41. NO PLAY.	
2-4	LA 41	No Huddle-Shotgun #18 C. Fields pass complete short left to #20 D. Washington for 14 yards to the TROY45 (#3	P10
1-10		K.Swanson), 1ST DOWN. No Huddle-Shotgun #18 C.Fields pass incomplete deep left to #15 R.Williams PENALTY TROY Pass Interference (#2	X11
1-10	110145	R.Steward) 15 yards from TROY45 to TROY30, 1ST DOWN. NO PLAY.	
1-10	TROY30	No Huddle-Shotgun #18 C.Fields pass complete short left to #81 J.Johnson for 12 yards to the TROY18 (#2 R.Steward), 1ST DOWN.	P12
		No Huddle-Shotgun #21 Z.Perry rush middle for 0 yards to the TROY18 (#4 B.Jones).	
		No Huddle-Shotgun #18 C.Fields pass incomplete short left to #86 T.Carter broken up by #2 R.Steward. No Huddle-Shotgun #18 C.Fields pass incomplete short right to #29 P.LeBlanc.	
4-10	TROY18	#45 K.Almendares field goal attempt from 35 yards GOOD (H: #11 D.Cambre, LS: #39 C.Milliron), clock 06:56.	
		Louisiana 10, Troy 3.	
		<i>7 plays, 47 yards, 02:53</i> #84 T.Leo kickoff 40 yards to the TROY25 #24 D.Taylor return 12 yards to the TROY37 (#45 C.Kibodi).	
Troy	drive star	ts at 06:56	
		No Huddle-Shotgun #18 G.Watson pass complete short middle to #1 J.Barber for 43 yards to the LA 20 (#3 T.Lewis), 1ST DOWN.	P5
	LA 20 LA 13	No Huddle-Shotgun #20 A.Martin rush left for 7 yards gain to the LA 13 (#11 C.Anderson). No Huddle-Shotgun #28 K.Vidal rush right for 13 yards gain to the LA 00 TOUCHDOWN, clock 05:39, 1ST DOWN.	R6
2-5	LA 13 LA 03	#40 S.Renfroe kick attempt good (H: #9 G.Crowder, LS: #53 Q.Skinner).	110
		Louisiana 10, Troy 10.	
		<i>3 plays, 63 yards, 01:17</i> #46 Z.Long kickoff 65 yards to the LA 00, Touchback.	
Loui	siana driv	e starts at 05:39	
	LA 25	No Huddle-Shotgun #18 C.Fields sacked for loss of 7 yards to the LA 18 (#6 J.Solomon).	
	LA 18 LA 09	No Huddle-Shotgun #18 C.Fields sacked for loss of 9 yards to the LA 09 (#6 J.Solomon). No Huddle-Shotgun #0 J.Kibodi rush middle for 3 yards gain to the LA 12 (#6 J.Solomon; #23 C.Rodgers).	
	LA 12	#84 T.Leo punt 39 yards to the TROY49 muffed by #1 J.Barber at TROY49 recovered by TROY #1 J.Barber at TROY50,	
		End Of Play PENALTY LA Kick Catch Interference (#13 C.Robertson) 15 yards from TROY50 to LA 35.	
Trov	drive star	3 plays, -13 yards, 02:14 ts at 03:25	
1-10	LA 35	No Huddle-Shotgun #28 K.Vidal rush left for 3 yards gain to the LA 32 (#19 C.Whitfield).	
2-7	LA 32	No Huddle-Shotgun #18 G.Watson pass complete short left to #28 K.Vidal for 8 yards to the LA 24 (#38 S.Nkuba II), 1ST DOWN.	P7
	LA 24	No Huddle-Shotgun #28 K.Vidal rush middle for 2 yards gain to the LA 22 (#6 K.Gant).	
2-8 3-8	LA 22 LA 22	No Huddle-Shotgun #18 G.Watson pass incomplete deep right to #6 C.Lewis. No Huddle-Shotgun #18 G.Watson pass complete short middle to #11 D.Stoudemire for 10 yards to the LA 12 (#3	P8
		T.Lewis), 1ST DOWN.	2
	LA 12	No Huddle-Shotgun #18 G.Watson pass complete short right to #11 D.Stoudemire for 8 yards to the LA 04 (#3 T.Lewis).	
2-2	LA 04	No Huddle-Shotgun #28 K.Vidal rush right for 0 yards to the LA 04 (#93 A.Baylis). (00:29) Timeout by TRO.	
3-2	LA 04	No Huddle #28 K.Vidal rush right for 3 yards gain to the LA 01 (#38 S.Nkuba II), 1ST DOWN.	R9
10		(00:24) Timeout by TRO.	
1-G	LA 01	No Huddle #18 G.Watson pass complete short right to #89 C.Ollendieck for 1 yard to the LA 00 TOUCHDOWN, clock 00:21.	
r	LA 03	#40 S.Renfroe kick attempt good (H: #9 G.Crowder, LS: #53 Q.Skinner).	,
		Louisiana 10, Troy 17. 9 plays 35 yards 03:04	

9 plays, 35 yards, 03:04



#46 Z.Long kickoff 65 yards to the LA 00, Touchback.
Louisiana drive starts at 00:21
1-10 LA 25 No Huddle-Shotgun #0 J.Kibodi rush middle for 3 yards gain to the LA 28 (#1 D.Pettus; #6 J.Solomon). 1 plays, 3 yards, 00:21

		Time		1st D	owns		Conve	ersions			
Summary	Score	Poss	R	Р	Х	Т	3rd	4td	Rushing	Passing	Penalties
Louisiana	3	08:40	0	4	1	5	1-4	0-0	711	6-10-0-62	1-15
Troy	17	06:20	2	3	0	5	2-3	0-0	8-35	6-7-0-72	2-20



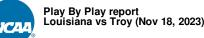


3-17

First Downes55555555555555555555555555777<	SECOND QUARTER									LA				TRO	1					
Rush E-yands (NET)6.27116.2711	Score																			
PASSING YDS (NET)         62         72           Passes Comp-Att-Int         6-10-0         6-10-0         6-70           Passes Comp-Att-Int         6-10-0         6-10-0         6-70           Passes Comp-Att-Int         6-10-0         6-70         6-70           Punt Returms-Yards         0-0         0-0         0-0           Punt Returms-Yards         0-0         0-0         0-0           Passes Colspan="4">0-0         0-0         0-0         0-0           Paratilies-Yards         0-0         0-0         0-0           Passes Colspan= Vards         0-0         0-0         0-0           Paratilies-Yards         0-0         0-0         0-0           CAUVSIAL         Yards         No.         Yards         No.           CAUVSIAL         Yards         No. <th colspan<="" td=""><td>FIRST DOWNS</td><td></td><td></td><td></td><td></td><td></td><td></td><td></td><td></td><td>5</td><td></td><td></td><td></td><td>5</td><td></td><td></td></th>	<td>FIRST DOWNS</td> <td></td> <td></td> <td></td> <td></td> <td></td> <td></td> <td></td> <td></td> <td>5</td> <td></td> <td></td> <td></td> <td>5</td> <td></td> <td></td>	FIRST DOWNS									5				5					
Bases Omp All int         6-10-0         6-10-0         6-10-0         6-10-0           TOTAL OFFENSE PLAYS-YARDS         17.51         5-10-0         1-15           TOTAL OFFENSE PLAYS-YARDS         00         00         1-15           COLSPENSE PLAYS-YARDS         00         1-15         0-0         1-15           Punt Returns-Yards         0-0         1-15         0-0         0-0           Panalles Yards         0-0         0-0         0-0         0-0           Panalles Yards         0-0         0-0         0-0         0-0         0-0           Panalles Yards         0-0         0-0         0-0         0-0         0-0         0-0         0-0           CA-I         VISE VISE         VISE VISE VISE VISE VISE VISE VISE VISE	RUSHES-YARDS (NE	T)								711				8-35						
17.51         15.107           0.0         0.0           0.0         0.0           0.0         0.0           0.0         0.0           0.0         0.0           0.0         0.0           0.0         0.0           0.0         0.0           0.0         0.0         0.0           0.0         0.0         0.0         0.0         0.0           0.0	PASSING YDS (NET)									62				72						
and Returns-Yards0-00-00-0Punt Returns-Yards0-00-00-0Cikolf Returns-Yards0-00-00-0Punts (Number-Ardy)239.51.55.00.00Panalite-Yards0-1152.200-0Panalite-Yards0-1152.200-0Panalite-Yards0-1152.200-0Panalite-Yards0-1152.200-0Panalite-Yards0-1152.200-0Panalite-Yards0-1560-160-16Panalite-Yards0-1751.071.07Panalite-Yards0-1751.071.07Panalite-Yards01.01.0Panalite-Yards1.01.01.0Panalite-Yards000.0Panalite-Yards01.01.0Panalite-Yards01.01.0Panalite-Yards000.0Panalite-Yards01.01.0Panalite-Yards000.0Panalite-Yards01.01.0Panalite-Yards01.01.0Panalite-Yards000.0Panalite-Yards000.0Panalite-Yards000.0Panalite-Yards000.0Panalite-Yards000.0Panalite-Yards000.0Panalite-Yards000Panalite-Yar	Passes Cmp-Att-Int								e	6-10-0				6-7-0	)					
Paunt Returns-Yards         0-0         1-1           Gidodf Returns-Yards         0-0         1-12         1-12           Paunts (Number-Arug)         2-33 b         1-15         1-50           Paunts (Number-Arug)         2-33 b         1-15         0-0           Paunts (Number-Arug)         1-15         0-20         0-20         0-20           Paunts (Number-Arug)         1-15         0-20 </td <td>TOTAL OFFENSE PL</td> <td>AYS-YA</td> <td>RDS</td> <td></td> <td></td> <td></td> <td></td> <td></td> <td></td> <td>17-51</td> <td></td> <td></td> <td></td> <td>15-10</td> <td>7</td> <td></td>	TOTAL OFFENSE PL	AYS-YA	RDS							17-51				15-10	7					
Side of Haums-Yards       0.0       1-12         Unit (Number-Yards       0.0       1-12         Varits (Number-Yards       0.0       1-12         Paralles-Yards       0.0       1-12         Paralles-Yards       0.0       1-12         Paralles-Yards       0.0 <th cols<="" td=""><td>Fumble Returns-Yards</td><td></td><td></td><td></td><td></td><td></td><td></td><td></td><td></td><td>0-0</td><td></td><td></td><td></td><td>0-0</td><td></td><td></td></th>	<td>Fumble Returns-Yards</td> <td></td> <td></td> <td></td> <td></td> <td></td> <td></td> <td></td> <td></td> <td>0-0</td> <td></td> <td></td> <td></td> <td>0-0</td> <td></td> <td></td>	Fumble Returns-Yards									0-0				0-0					
and second sec	Punt Returns-Yards									0-0				1-1						
Puntls (Number-Avg)         2-39.5         1.55.0           Puntles Just         0-0         1-0         1-0           Possession Time         0.0         0.0         0.0         0.00         0.00           Possession Time         0.10         0.00	Kickoff Returns-Yards									0-0				1-12						
0-0         1-0           Paralities Vards         0-0         1-0           Object 10           Participas in the interve interv	nterception Returns-Y	ards								0-0				0-0						
Paralities - Yards       1-15       2-20         Possession Time       06:20       06:20         Possession Time/Lown Conversions       0 of 0       0 of 0       0	Punts (Number-Avg)								2	2-39.5				1-55.0	0					
Passession Time         06:40         06:20           Third-Down Conversions         0 </td <td>Fumbles-Lost</td> <td></td> <td></td> <td></td> <td></td> <td></td> <td></td> <td></td> <td></td> <td>0-0</td> <td></td> <td></td> <td></td> <td>1-0</td> <td></td> <td></td>	Fumbles-Lost									0-0				1-0						
1 of 4       2 of 3         Order Sonersions       0 of 0       0 of 0         1-1       2 - 2       0 of 0         Records Conversions       10 of 0       0 <th colspan<="" td=""><td>Penalties-Yards</td><td></td><td></td><td></td><td></td><td></td><td></td><td></td><td></td><td>1-15</td><td></td><td></td><td></td><td>2-20</td><td></td><td></td></th>	<td>Penalties-Yards</td> <td></td> <td></td> <td></td> <td></td> <td></td> <td></td> <td></td> <td></td> <td>1-15</td> <td></td> <td></td> <td></td> <td>2-20</td> <td></td> <td></td>	Penalties-Yards									1-15				2-20					
O of 0         0 of 0         0 of 0         0 of 0           1-1         2-2           Inder Zone Scores-Chances         1-1         2-2           Inder Zone Scores-Chances         Inder Zone Scores-Chances         Inder Zone Scores-Chances           INDEVISION         INDEVISION           INDEVISION         INDEVISION           INDEVISION         INDEVISION         INDEVISION           INDEVISION         INDEVISION         INDEVISION         INDEVISION         INDEVISION           CA-I         Vision         INDEVISION         INDEVISION <th colspan<="" td=""><td>Possession Time</td><td></td><td></td><td></td><td></td><td></td><td></td><td></td><td></td><td>08:40</td><td></td><td></td><td></td><td>06:20</td><td>)</td><td></td></th>	<td>Possession Time</td> <td></td> <td></td> <td></td> <td></td> <td></td> <td></td> <td></td> <td></td> <td>08:40</td> <td></td> <td></td> <td></td> <td>06:20</td> <td>)</td> <td></td>	Possession Time									08:40				06:20	)				
1.1       2.2         TRUSING       1.1       2.2         Rushing       No.       Qain       No.       Value       To       Lg       Avg       Sublic Minitor       Sublic Minitor <th <="" colspan="4" td=""><td>Third-Down Conversion</td><td>ns</td><td></td><td></td><td></td><td></td><td></td><td></td><td></td><td>1 of 4</td><td></td><td></td><td></td><td>2 of 3</td><td>3</td><td></td></th>	<td>Third-Down Conversion</td> <td>ns</td> <td></td> <td></td> <td></td> <td></td> <td></td> <td></td> <td></td> <td>1 of 4</td> <td></td> <td></td> <td></td> <td>2 of 3</td> <td>3</td> <td></td>				Third-Down Conversion	ns								1 of 4				2 of 3	3	
LOUISIAN         LOUISIAN         TO         Lg         Avg         Avg <th< td=""><td>Fourth-Down Conversi</td><td>ons</td><td></td><td></td><td></td><td></td><td></td><td></td><td></td><td>0 of 0</td><td></td><td></td><td></td><td>0 of (</td><td>)</td><td></td></th<>	Fourth-Down Conversi	ons								0 of 0				0 of (	)					
Rushing         No.         Gain         Loss         Net         TD         Lg         Avg           Jacob Kibodi         3         6         2         4         0         3         1.3           Jacob Kibodi         3         6         2         4         0         3         1.3           Jacob Kibodi         3         6         2         4         0         3         1.3           Zylan Penry         1         0         <	Red-Zone Scores-Cha	nces								1-1				2-2						
Jacob Kibodi       3       6       2       4       0       3       1.3         Jacob Kibodi       1       1       0       1       0       1       1       0       1       1.0         Zylan Perry       1       0 </td <td></td> <td></td> <td>LOUIS</td> <td>SIANA</td> <td></td> <td></td> <td></td> <td></td> <td></td> <td></td> <td>TRC</td> <td>ŊΥ</td> <td></td> <td></td> <td></td> <td></td>			LOUIS	SIANA							TRC	ŊΥ								
Jacob Kibodi       3       6       2       4       0       3       1.3         Jacob Kibodi       1       1       0       1       0       1       1       0       1       1.0         Zylan Perry       1       0 </td <td>Rushing</td> <td>No.</td> <td>Gain</td> <td>Loss</td> <td>Net</td> <td>TD</td> <td>Lg</td> <td>Avg</td> <td>Rushing</td> <td>No.</td> <td>Gain</td> <td>Loss</td> <td>Net</td> <td>TD</td> <td>Lg</td> <td>Avg</td>	Rushing	No.	Gain	Loss	Net	TD	Lg	Avg	Rushing	No.	Gain	Loss	Net	TD	Lg	Avg				
Zylan Perry       1       0       0       0       0       0.0	Jacob Kibodi	3	6	2	4	0			Kimani Vidal	7	28	0	28	1	-	4.(				
Zylan Perry       1       0       0       0       0       0.0	Dre'lyn Washington	1	1	0	1	0	1	1.0	Asa Martin	1	7	0	7	0	7	7.0				
Passing         C-A-I         Yds         TD         Long         Sack           Chandler Fields         6-10-0         62         0         17         2           Receiving         TAR         No.         Yards         YAC         TD         Long           Harvey Broussard         1         1         17         3         0         17         2         1         43         0           Harvey Broussard         1         1         14         3         0         14         1         1         43         0         10           Jacob Bernard         2         1         14         3         0         14         1         1         43         30         0         43           Drelyn Washington         1         1         12         5         0         12         Desohn Stoudemire         2         2         18         3         0         10           Jadydon Johnson         1         1         12         5         0         12         Punting         No.         Yds         Avg         Long         To         10         0         1         10         10         0         10         10	Zylan Perry	1	0	0	0	0	0	0.0												
Chandler Fields         6-10-0         62         0         17         2           Receiving         TAR         No.         Yards         YAC         TD         Long           Harvey Broussard         1         1         17         3         0         17           Jacob Bernard         2         1         14         3         0         17           Jacob Bernard         2         1         14         3         0         14           Jacob Bernard         2         1         14         3         0         10           Dreining         No.         Yds         Avg         Long         Main         Vial         1         1         2         0         0         2           Punting         No.         Yards         TD         Long         Long         Jabre Barber         1         1         0         1         Lon	Chandler Fields	2	0	16	-16	0	0	-8.0												
Chandler Fields         6-10-0         62         0         17         2           Receiving         TAR         No.         Yards         YAC         TD         Long           Harvey Broussard         1         1         17         3         0         17           Jacob Bernard         2         1         14         3         0         17           Jacob Bernard         2         1         14         3         0         14           Jacob Bernard         2         1         14         3         0         10           Dreining         No.         Yds         Avg         Long         Main         Vial         1         1         2         0         0         2           Punting         No.         Yards         TD         Long         Long         Jabre Barber         1         1         0         1         Lon	Passing	C-A	-1	Yds	TD	Long		Sack	Passing	C-A-I	I Y	'ds 1	D	Long	1	Sack				
Jarvey Broussard       1       1       17       3       0       17         Jarvey Broussard       1       1       14       3       0       14         Jaydon Johnson       1       1       14       3       0       14         Jaydon Johnson       1       1       12       5       0       12         Punting       No.       Yds       Avg       Long       Int       1       2       0       0       2         Punting       No.       Yards       TD       Long       No.       Yards       TD       Long         Kick Returns       No.       Yards       TD       Long       Datien Barber       1       1       10       1         Fyrone Lewis       3-0       3       0.0       0.0       Quert Sacks       TFL         Grider Gant       2-0       2       0.0       0.0       Quert Sacks       TFL         Time Scoring Play       1-0       1       0.0       0.0       Quert Stacks       TFL         Cand 14:55       TROY - #40 S.Renfroe 44 yd FG, 7-49, 02:46       Quert Stacks       TFL       Quert Stacks       Quert Stacks       TFL         Cand 06:56 <t< td=""><td>Chandler Fields</td><td>6-10</td><td>-0</td><td>62</td><td>0</td><td>17</td><td></td><td>2</td><td>Gunnar Watson</td><td>6-7-0</td><td>) 7</td><td>72</td><td>1</td><td>43</td><td></td><td>0</td></t<>	Chandler Fields	6-10	-0	62	0	17		2	Gunnar Watson	6-7-0	) 7	72	1	43		0				
Jacob Bernard       2       1       14       3       0       14         Jacob Bernard       1       1       14       3       0       14         Jacob Bernard       1       1       14       18       0       14         Jacob Bernard       1       1       14       14       0       14         Jacob Bernard       1       1       14       14       30       0       43         Jacob Bernard       1       1       14       14       14       14       14       14       14       16	Receiving	TAR	No.	Yards	YA	ст	D	Long	Receiving	TAR	No.	Yards	YA	AC 1	TD	Long				
Drefyn Washington       1       1       14       18       0       14         Daydon Johnson       1       1       12       5       0       12         Punting       No.       Yds       Avg       Long       In20       TB         Phomas Leo       2       79       39.5       40       1       0       Robert Cole       1       55       55.0       55       0       10         Punt Returns       No.       Yards       TD       Long       Jabre Barber       1       1       10       1       0       10         Rick Returns       No.       Yards       TD       Long       Jabre Barber       1       1       10       1       10       1         Tyrone Lewis       3-0       3       0.0       0.0       0.0       0.0       12       Tackles       UA-A       Total       Sacks       TFL         Tyrone Lewis       3-0       2       0.0       0.0       0.0       0.0       0.0       0.0       0.0       0.0       0.0         Antoine Baylis       1-0       1       0.0       0.0       0.0       0.0       0.0       0.0       0.0       0.0	Harvey Broussard	1	1	17	3		0	17	Deshon Stoudemire	2	2	18	3	3	0	10				
Day on Johnson         1         1         12         5         0         12           Punting         No.         Yds         Avg         Long         In20         TB           Thomas Leo         2         79         39.5         40         1         0           Punt Returns         No.         Yards         TD         Long           Kick Returns         No.         Yards         TD         Long           Tackles         UA-A         Total         Sacks         TFL           Tyrone Lewis         3-0         3         0.0         0.0         22         0.0         0.0         22         0.0         0.0         22           Shadwel Nkuba II         2-0         2         0.0         0.0         0.0         10.0         0.0         10.0         0.0         0.0         12         10.0         0.0         10.0         0.0         10.0         0.0         10.0 <td>Jacob Bernard</td> <td>2</td> <td>1</td> <td>14</td> <td>3</td> <td></td> <td>0</td> <td>14</td> <td>Jabre Barber</td> <td>1</td> <td>1</td> <td>43</td> <td>3</td> <td>0</td> <td>0</td> <td>43</td>	Jacob Bernard	2	1	14	3		0	14	Jabre Barber	1	1	43	3	0	0	43				
Daydon Johnson       1       1       12       5       0       12         Punting       No.       Yds       Avg       Long       In20       TB         Punting       No.       Yds       Avg       Long       TB         Punting       No.       Yards       TD       Long         Punt Returns       No.       Yards       TD       Long         Kick Returns       No.       Yards       TD       Long         Jabre Barber       1       1       2       0       0       2         Rick Returns       No.       Yards       TD       Long       Jabre Barber       1       1       0       1       0       1         Tackles       UA-A       Total       Sacks       TFL       Javon Solomon       2-2       4       2.0       2.0         Shadwel Nkuba II       2-0       2       0.0       0.0       0.0       Reddy Steward       2-0       2       0.0       0.0         Mot Mathine Baylis       1-0       1       0.0       0.0       0.0       0.0       0.0       0.0       0.0       0.0       0.0         Mathinine Baylis       1-0       1	Dre'lyn Washington	1	1	14	18	3	0	14	Kimani Vidal	1	1	8	1	1	0	8				
No.         Yds         Avg         Long         In20         TB           Thomas Leo         2         79         39.5         40         1         0           Punt Returns         No.         Yards         TD         Long         Robert Cole         1         55         55.0         55         0         1           Kick Returns         No.         Yards         TD         Long         Punt Returns         No.         Yards         TD         Long           Kick Returns         No.         Yards         TD         Long         Jabre Barber         1         1         0         1         1         0         1         1         0         1         1         0         1         1         0         1         1         0         1         1         0         1         1         0         1         1         0         1         1         0         1         1         0         1         1         0         1         1         0         1         1         0         1         1         0         1         1         0         1         1         0         1         1         1         1 <td></td> <td>1</td> <td>1</td> <td>12</td> <td>5</td> <td></td> <td>0</td> <td>12</td> <td>Devonte Ross</td> <td>1</td> <td>1</td> <td>2</td> <td>(</td> <td>)</td> <td>0</td> <td>2</td>		1	1	12	5		0	12	Devonte Ross	1	1	2	(	)	0	2				
Thomas Leo       2       79       39.5       40       1       0         Punt Returns       No.       Yards       TD       Long         Kick Returns       No.       Yards       TD       Long         Kick Returns       No.       Yards       TD       Long         Tackles       UA-A       Total       Sacks       TFL         Tyrone Lewis       3-0       3       0.0       0.0         Shadwel Nkuba II       2-0       2       0.0       0.0         Antoine Baylis       1-0       1       0.0       0.0         Curr Time       Scoring Play       V-       V-       V-         2nd       14:55       TROY - #40 S.Renfroe 44 yd FG, 7-49, 02:46       0-       0-       0-         2nd       06:56       LA - #45 K.Almendares 35 yd FG, 7-47, 02:53       1-0       1       0.0       0.0         2nd       06:56       LA - #45 K.Almendares 35 yd FG, 7-47, 02:53       1-0       1       0.0       0.0         3       0.05       0.05       0.05       0.07, 7-47, 02:53       0-       0-       0-         3       0.05       0.05       0.05       0.05       0.05       0.05	•	No.	Yds	Avq	Lon	a I	n20	тв	Punting	No.	Yds	Avq	Lor	na	In20	ТВ				
Kick Returns         No.         Yards         TD         Long           Kick Returns         No.         Yards         TD         Long         Kick Returns         No.         Yards         TD         Long           Tackles         UA-A         Total         Sacks         TFL         Tackles         UA-A         Total         Sacks         TFL           Tyrone Lewis         3-0         3         0.0         0.0         Antoine Baylis         1-0         1         12         0         12           Shadwel Nkuba II         2-0         2         0.0         0.0         Keyshawn Swanson         2-1         3         0.0         0.0           Antoine Baylis         1-0         1         0.0         0.0         Buddha Jones         1-0         1         0.0         0.0           Qur         Time         Scoring Play         V         V         V         V         V         V           2nd         06:56         LA - #45 K.Almendares 35 yd FG, 7-47, 02:53         V         3         0         0         0	Thomas Leo	2	79	39.5		-	1	0	Robert Cole	1	55	55.0	55	5	0	0				
Kick Returns         No.         Yards         TD         Long           Tackles         UA-A         Total         Sacks         TFL         Damien Taylor         1         12         0         12           Tackles         UA-A         Total         Sacks         TFL         Tackles         UA-A         Total         Sacks         TFL           Tyrone Lewis         3-0         3         0.0         0.0         Javon Solomon         2-2         4         2.0         2.0           Shadwel Nkuba II         2-0         2         0.0         0.0         Reddy Steward         2-0         2         0.0         0.0           Antoine Baylis         1-0         1         0.0         0.0         Buddha Jones         1-0         1         0.0         0.0           Qtr         Time         Scoring Play         V         V         V         V         V         V           2nd         06:56         LA - #45 K.Almendares 35 yd FG, 7-47, 02:53         V         V         V         V	Punt Returns	No.		Yards	٦	٢D	L	ong	Punt Returns	No.		Yards		TD	L	ong				
Tackles         UA-A         Total         Sacks         TFL           Tyrone Lewis         3-0         3         0.0         0.0         Tackles         UA-A         Total         Sacks         TFL           Tyrone Lewis         3-0         3         0.0         0.0         Tackles         UA-A         Total         Sacks         TFL           Tyrone Lewis         3-0         2         0.0         0.0         Javon Solomon         2-2         4         2.0         2.0           Kendre' Gant         2-0         2         0.0         0.0         Keyshawn Swanson         2-1         3         0.0         0.0           Shadwel Nkuba II         2-0         2         0.0         0.0         Reddy Steward         2-0         2         0.0         0.0           Antoine Baylis         1-0         1         0.0         0.0         Buddha Jones         1-0         1         0.0         0.0           Qr         Time         Scoring Play         V         V         V         V         V           2nd         06:56         LA - #45         K.Almendares 35 yd FG, 7-47, 02:53         V         V         V									Jabre Barber	1		1		0		1				
Tackles         UA-A         Total         Sacks         TFL           Tyrone Lewis         3-0         3         0.0         0.0         Tackles         UA-A         Total         Sacks         TFL           Tyrone Lewis         3-0         3         0.0         0.0         Javon Solomon         2-2         4         2.0	Kick Returns	No.		Yards	٦	٢D	L	ong	Kick Returns	No.		Yards		TD	L	ong				
Tackles         UA-A         Total         Sacks         TFL           Tyrone Lewis         3-0         3         0.0         0.0         Tackles         UA-A         Total         Sacks         TFL           Tyrone Lewis         3-0         3         0.0         0.0         Javon Solomon         2-2         4         2.0									Damien Taylor	1		12		0		12				
Tyrone Lewis       3-0       3       0.0       0.0         Kendre' Gant       2-0       2       0.0       0.0         Shadwel Nkuba II       2-0       2       0.0       0.0         Antoine Baylis       1-0       1       0.0       0.0         Qtr       Time       Scoring Play       V       V         2nd       06:56       LA - #45 K.Almendares 35 yd FG, 7-47, 02:53       0.0	Tackles	UA-	A	Total	5	Sacks		TFL		UA-	Α		:	Sacks		TFL				
Shadwel Nkuba II       2-0       2       0.0       0.0       Reddy Steward       2-0       2       0.0       0.0         Antoine Baylis       1-0       1       0.0       0.0       Buddha Jones       1-0       1       0.0       0.0         Qtr       Time       Scoring Play       V         2nd       14:55       TROY - #40 S.Renfroe 44 yd FG, 7-49, 02:46       O         2nd       06:56       LA - #45 K.Almendares 35 yd FG, 7-47, 02:53       Soring Play	Tyrone Lewis	3-0	)	3		0.0		0.0	Javon Solomon					2.0		2.0				
Shadwel Nkuba II       2-0       2       0.0       0.0       Reddy Steward       2-0       2       0.0       0.0         Antoine Baylis       1-0       1       0.0       0.0       Buddha Jones       1-0       1       0.0       0.0         Qtr       Time       Scoring Play       V         2nd       14:55       TROY - #40 S.Renfroe 44 yd FG, 7-49, 02:46       O         2nd       06:56       LA - #45 K.Almendares 35 yd FG, 7-47, 02:53       Soring Play	Kendre' Gant							0.0		2-1		3				0.0				
Antoine Baylis         1-0         1         0.0         0.0         Buddha Jones         1-0         1         0.0         0.0           Ot         Time         Scoring Play         V         V         V         V         V         O																0.0				
Otr         Time         Scoring Play         V-           2nd         14:55         TROY - #40 S.Renfroe 44 yd FG, 7-49, 02:46         0-           2nd         06:56         LA - #45 K.Almendares 35 yd FG, 7-47, 02:53         3-									,							0.0				
2nd       14:55       TROY - #40 S.Renfroe 44 yd FG, 7-49, 02:46       0-         2nd       06:56       LA - #45 K.Almendares 35 yd FG, 7-47, 02:53       3-	-															V-H				
2nd 06:56 LA - #45 K.Almendares 35 yd FG, 7-47, 02:53 3-			froe 44	4 vd FG 7	-49.02	:46										0-3				
																3-3				
				•				2.62 01.17								3-10				

2nd 00:21 TROY - #89 C.Ollendieck 1 yd pass from #18 G.Watson (#40 S.Renfroe kick), 9-35, 03:04





#### **3rd Quarter** #46 Z.Long kickoff 65 yards to the LA 00 #21 Z.Perry return 22 yards to the LA 22 (#31 R.Cutts) PENALTY TROY Face Mask (#30 K.Campbell) 15 yards from LA 22 to LA 37. Louisiana drive starts at 15:00 No Huddle-Shotgun #0 J.Kibodi rush left for 2 yards gain to the LA 39 (#11 O.Fletcher). 1-10 LA 37 LA 39 2-8 No Huddle-Shotgun #18 C.Fields pass complete short left to #3 H.Broussard for 30 yards to the TROY31 (#1 D.Pettus). P13 1ST DOWN. 1-10 TROY31 No Huddle-Shotgun #18 C.Fields sacked for loss of 7 yards to the TROY38 (#9 R.Jibunor). 2-17 TROY38 No Huddle-Shotgun #18 C Fields pass complete short right to #3 H.Broussard for 7 yards to the TROY31 (#10 J.McDonald) 3-10 TROY31 No Huddle-Shotgun #18 C.Fields pass intercepted by #8 I.Davis at TROY00, End Of Play. 5 plays, 32 yards, 02:39 Troy drive starts at 12:21 1-10 TROY20 No Huddle #28 K.Vidal rush right for 3 yards gain to the TROY23 (#9 M.Narcisse). TROY23 No Huddle #28 K.Vidal rush right for 5 yards gain to the TROY28 (#8 K.Ossai). 2-7 TROY28 No Huddle #28 K.Vidal rush middle for 5 yards gain to the TROY33 (#3 T.Lewis), 1ST DOWN. R10 3-2 1-10 TROY33 No Huddle #28 K.Vidal rush middle for 6 yards gain to the TROY39 (#8 K.Ossai; #7 C.Flowers). 2-4 TROY39 No Huddle #18 G.Watson pass incomplete deep right to #6 C.Lewis. 3-4 TROY39 No Huddle #18 G.Watson pass incomplete short left to #1 J.Barber broken up by #21 K.Martin. 4-4 TROY39 PENALTY TROY Delay Of Game 5 yards from TROY39 to TROY34. NO PLAY. 4-9 TROY34 #48 R.Cole punt 35 yards to the LA 31 #4 J.Bernard return 11 yards to the LA 42 (#24 D.Taylor) PENALTY LA Holding (#21 K.Martin) 10 yards from LA 37 to LA 27. 6 plays, 14 yards, 02:40 Louisiana drive starts at 09:41 1-10 LA 27 No Huddle-Shotgun #18 C.Fields pass complete short left to #18 C.Fields for 4 yards loss to the LA 23, End Of Play PENALTY TROY Offside (#31 R.Cutts) 5 yards from LA 27 to LA 32. NO PLAY. No Huddle-Shotgun #21 Z.Perry rush middle for 19 yards gain to the TROY49 (#1 D.Pettus), 1ST DOWN. R14 1-5 LA 32 1-10 TROY49 No Huddle-Shotgun #21 Z.Perry rush middle for 7 yards gain to the TROY42 (#2 R.Steward). TROY42 No Huddle-Shotgun #18 C.Fields pass complete short right to #15 R.Williams for 5 yards to the TROY37 (#5 D.Callis), 1ST P15 2-3 DOWN. 1-10 TROY37 No Huddle-Shotgun #18 C.Fields pass complete short left to #21 Z.Perry for 16 yards to the TROY21 (#2 R.Steward), 1ST P16 DOWN. 1-10 TROY21 No Huddle-Shotgun #18 C.Fields pass complete short left to #4 J.Bernard for 8 yards to the TROY13 (#2 R.Steward). TROY13 No Huddle-Shotgun #0 J.Kibodi rush middle for 3 yards gain to the TROY10 (#14 C.Ransaw; #10 J.McDonald), 1ST R17 2-2 DOWN. 1-G TROY10 No Huddle-Shotgun #18 C.Fields rush left for 5 yards gain to the TROY05 (#1 D.Pettus). 2-G TROY05 No Huddle-Shotgun #18 C.Fields pass complete short middle to #15 R.Williams for 1 yard to the TROY04 (#9 R.Jibunor; #95 L.Medina). P18 3-G TROY04 No Huddle-Shotgun #18 C.Fields pass complete short right to #9 N.Johnson for 4 yards to the TROY00 TOUCHDOWN, clock 04:33, 1ST DOWN. TROY03 #45 K.Almendares kick attempt good (H: #11 D.Cambre, LS: #39 C.Milliron). Louisiana 17, Troy 17. 9 plays, 73 yards, 05:08 #84 T.Leo kickoff 60 yards to the TROY05 #7 D.Ross return 12 yards to the TROY17 (#81 J.Johnson). Troy drive starts at 04:33 TROY17 No Huddle-Shotgun #28 K.Vidal rush middle for 2 yards gain to the TROY19 (#0 J.Lawson; #97 L.Williams). 1-10 TROY19 No Huddle-Shotgun #18 G.Watson pass incomplete deep left to #1 J.Barber. 2-8 3-8 TROY19 No Huddle-Shotgun #18 G.Watson pass complete short middle to #7 D.Ross for 14 yards to the TROY33 (#4 T.Skipper), P11 1ST DOWN. 1-10 TROY33 No Huddle-Shotgun #28 K.Vidal rush middle for 5 yards gain to the TROY38 (#22 P.Mensah). TROY38 No Huddle-Shotgun #28 K.Vidal rush middle for 7 yards gain to the TROY45 (#6 K.Gant; #4 T.Skipper), 1ST DOWN. R12 2-5 1-10 TROY45 No Huddle-Shotgun #18 G.Watson pass complete short left to #1 J.Barber for 12 yards to the LA 43 (#4 T.Skipper; #38 P13 S.Nkuba II), 1ST DOWN. 1-10 LA 43 No Huddle-Shotgun #18 G.Watson pass incomplete deep middle to #1 J.Barber broken up by #38 S.Nkuba II. 2-10 LA 43 No Huddle-Shotgun #28 K.Vidal rush right for 1 yard gain to the LA 42 (#9 M.Narcisse). 3-9 LA 42 No Huddle-Shotgun #24 D.Taylor rush middle for 11 yards gain to the LA 31 (#4 T.Skipper), 1ST DOWN. R14 1-10 LA 31 No Huddle-Shotgun #18 G.Watson pass complete short left to #7 D.Ross for 11 yards to the LA 20 (#19 C.Whitfield), 1ST P15 DOWN. 1-10 LA 20 No Huddle-Shotgun #24 D.Taylor rush middle for 6 yards gain to the LA 14 (#8 K.Ossai).

		Time		1st D	owns		Conve	ersions			
Summary	Score	Poss	R	Р	Х	Т	3rd	4td	Rushing	Passing	Penalties
Louisiana	7	07:47	2	4	0	6	1-2	0-0	6-29	7-8-1-71	1-10
Troy	0	07:13	3	3	0	6	3-4	0-0	10-51	3-7-0-37	3-25





7-0

THIRD QUARTER									LA				TRO	Y	
Score									7				0		
FIRST DOWNS									6				6		
RUSHES-YARDS (NE	T)								6-29				10-5	1	
PASSING YDS (NET)	)								71				37		
Passes Cmp-Att-Int									7-8-1				3-7-0	)	
TOTAL OFFENSE PL	AYS-YAF	RDS							14-100				17-88	3	
Fumble Returns-Yards	3								0-0				0-0		
Punt Returns-Yards									1-6				0-0		
Kickoff Returns-Yards									1-22				1-12	2	
Interception Returns-Y	'ards								0-0				1-0		
Punts (Number-Avg)									0-0.0				1-35.	0	
Fumbles-Lost									0-0				0-0		
Penalties-Yards									1-10				3-25		
Possession Time									07:47				07:13	3	
Third-Down Conversio	ns								1 of 2				3 of 4	4	
Fourth-Down Conversi	ions								0 of 0				0 of (	0	
Red-Zone Scores-Cha	inces								1-1				1-1		
	L	ouisi	ANA							TRC	ŊΥ				
Rushing	No.	Gain	Loss	Net	TD	Lg	Avg	Rushing	No.	Gain	Loss	Net	TD	Lg	Avç
Zylan Perry	2	26	0	26	0	19	13.0	Kimani Vidal	8	34	0	34	0	7	4.2
Jacob Kibodi	2	5	0	5	0	3	2.5	Damien Taylor	2	17	0	17	0	11	8.5
Chandler Fields	2	5	7	-2	0	5	-1.0	,							
Passing	C-A-I	Y	ds T	D	Lon	g	Sack	Passing	C-A-I	Y	ds T	D	Long	3	Sack
Chandler Fields	7-8-1	7	71	1	30		1	Gunnar Watson	3-7-0	3	37	0	14		0
Receiving	TAR	No.	Yards	Y	AC	TD	Long	Receiving	TAR	No.	Yards	YA	С	TD	Long
Harvey Broussard	3	2	37	2	2	0	30	Devonte Ross	2	2	25	4		0	14
Robert Williams	2	2	6	ł	5	0	5	Jabre Barber	4	1	12	8		0	12
Zylan Perry	1	1	16	2	23	0	16	Chris Lewis	1	0	0	0		0	0
Jacob Bernard	1	1	8	;	3	0	8								
Punting	No.	Yds	Avg	Lo	ng	In20	тв	Punting	No.	Yds	Avg	Lon	g	In20	тв
								Robert Cole	1	35	35.0	35		0	0
Punt Returns	No.		Yards		TD	I	ong	Punt Returns	No.		Yards	Т	D	L	ong
Jacob Bernard	1		6		0		6								
Kick Returns	No.		Yards		TD	I	ong	Kick Returns	No.		Yards	Т	D	L	ong
Zylan Perry	1		22		0		22	Devonte Ross	1		12		0		12
Tackles	UA-A	1	Total		Sacks	;	TFL	Tackles	UA-	A	Total	S	acks		TFL
Tyree Skipper	2-2		4		0.0		0.0	Dell Pettus	3-0		3		0.0		0.0
K.C. Ossai	2-1		3		0.0		0.0	Reddy Steward	3-0		3		0.0		0.0
1.0. 0334									1-1		2		0.0		0.0
	2-0		2		0.0		0.0	Javuen MicDunaiu	1-1		2		0.0		
Mason Narcisse Cameron Whitfield	2-0 1-0		2 1		0.0 0.0		0.0 0.0	Jayden McDonald Richard Jibunor	1-1		2		1.0		1.0

3rd 04:33 LA - #9 N.Johnson 4 yd pass from #18 C.Fields (#45 K.Almendares kick), 9-73, 05:08





		4th Quarter	
	LA 14 LA 15	No Huddle-Shotgun #28 K.Vidal rush right for 1 yard loss to the LA 15 (#90 K.Miller). No Huddle-Shotgun #18 G.Watson pass complete short left to #23 L.Parker for 6 yards to the LA 09 (#21 K.Martin), 1ST	P16
1-G	LA 09	DOWN. No Huddle-Shotgun #18 G.Watson pass complete short left to #6 C.Lewis for 9 yards to the LA 00 TOUCHDOWN, clock 13:24.	
<b></b>	LA 03	#40 S.Renfroe kick attempt good (H: #9 G.Crowder, LS: #53 Q.Skinner). Louisiana 17, Troy 24.	
Loui	siana driv	14 plays, 83 yards, 06:09 #46 Z.Long kickoff 64 yards to the LA 01 #21 Z.Perry return 22 yards to the LA 23 (#26 D.Jackson) PENALTY LA Holding (#23 J.Moses) 10 yards from LA 24 to LA 14. e starts at 13:24	
	LA 14	No Huddle-Shotgun #21 Z.Perry rush left for 16 yards gain to the LA 30 (#3 K.Swanson), 1ST DOWN.	R19
1-10	LA 30 LA 37	No Huddle-Shotgun #18 C.Fields pass complete short left to #21 Z.Perry for 7 yards to the LA 37 (#11 O.Fletcher). No Huddle-Shotgun #18 C.Fields pass complete short left to #4 J.Bernard for 5 yards to the LA 42 (#6 J.Solomon), 1ST DOWN.	P20
2-10 3-7	LA 42 LA 42 LA 45 LA 40	No Huddle-Shotgun #18 C.Fields pass incomplete deep right to #3 H.Broussard. No Huddle-Shotgun #18 C.Fields pass complete short right to #24 P.Migl for 3 yards to the LA 45 (#14 C.Ransaw). No Huddle-Shotgun #18 C.Fields sacked for loss of 5 yards to the LA 40 (#15 Z.Edwards, #35 M.Pegues). #84 T.Leo punt 50 yards to the TROY10, out of bounds at TROY10. 6 plays, 26 yards, 03:02	
Troy	drive star	ts at 10:22	
2-8 3-7 4-7	TROY12 TROY13 TROY13	No Huddle-Shotgun #28 K.Vidal rush middle for 2 yards gain to the TROY12 (#31 T.Fite). No Huddle-Shotgun #28 K.Vidal rush middle for 1 yard gain to the TROY13 (#9 M.Narcisse). No Huddle-Shotgun #18 G.Watson pass incomplete short middle to #11 D.Stoudemire broken up by #20 J.Clark. #48 R.Cole punt 48 yards to the LA 39 #4 J.Bernard return 3 yards to the LA 42 (#42 B.Matthews). <i>3 plays, 3 yards, 01:20</i>	
Loui	siana driv	e starts at 09:02	
	LA 42 LA 42	No Huddle-Shotgun #18 C.Fields pass incomplete short right to #15 R.Williams. No Huddle-Shotgun #18 C.Fields pass complete short left to #29 P.LeBlanc for 14 yards to the TROY44 (#5 D.Callis), 1ST DOWN.	P21
1-10	TROY44	No Huddle-Shotgun #18 C.Fields pass complete short left to #9 N.Johnson for 40 yards to the TROY04 (#9 R.Jibunor), 1ST DOWN.	P22
		No Huddle-Shotgun #21 Z.Perry rush middle for 0 yards to the TROY04 (#8 I.Davis). No Huddle-Shotgun #18 C.Fields pass complete short right to #86 T.Carter for 4 yards to the TROY00 TOUCHDOWN, clock 07:19.	
	TROY03	#45 K.Almendares kick attempt good (H: #11 D.Cambre, LS: #39 C.Milliron). Louisiana 24, Troy 24.	
i		5 plays, 58 yards, 01:43	
Trov	drive star	#84 T.Leo kickoff 57 yards to the TROY08 fair catch by #7 D.Ross at TROY08. ts at 07:19	
1-10	TROY25	No Huddle-Shotgun #18 G.Watson pass incomplete deep right to #14 E.Conner broken up by #21 K.Martin.	
		No Huddle-Shotgun #18 G.Watson pass incomplete short middle to #89 C.Ollendieck. No Huddle-Shotgun #18 G.Watson pass incomplete deep right to #7 D.Ross PENALTY LA Pass Interference (#22 P.Mensah) 15 yards from TROY25 to TROY40, 1ST DOWN. NO PLAY.	X17
1-10	TROY40	No Huddle-Shotgun #18 G.Watson pass complete short right to #14 E.Conner for 1 yard to the TROY41 (#33 T.Guidry).	
2-9 3-9	TROY41	No Huddle-Shotgun #18 G.Watson pass incomplete deep right to #14 E.Conner QB hurried by #93 A.Baylis. No Huddle-Shotgun #18 G.Watson pass complete short middle to #6 C.Lewis for 16 yards to the LA 43 (#6 K.Gant), 1ST	P18
1-10	LA 43	DOWN. No Huddle-Shotgun #18 G.Watson pass complete short right to #1 J.Barber for 11 yards to the LA 32 (#7 C.Flowers; #3	P19
1-10	LA 32	T.Lewis), 1ST DOWN. No Huddle-Shotgun #1 J.Barber pass complete deep left to #7 D.Ross for 20 yards to the LA 12 (#21 K.Martin), 1ST DOWN.	P20
1-10	LA 12	No Huddle-Shotgun #24 D.Taylor rush middle for 4 yards gain to the LA 08 (#93 A.Baylis).	
	LA 08	No Huddle-Shotgun #18 G.Wátson pass incomplete short left to #6 C.Lewis broken up by #38 S.Nkuba II.	
	LA 08	No Huddle-Shotgun #18 G.Watson pass complete short right to #1 J.Barber for 8 yards to the LA 00 TOUCHDOWN, clock 03:46, 1ST DOWN.	P21
	LA 03	#40 S.Renfroe kick attempt good (H: #9 G.Crowder, LS: #53 Q.Skinner) PENALTY LA Illegal Formation declined.	<u> </u>
		Louisiana 24, Troy 31.	
		<i>10 plays, 75 yards, 03:33</i> #46 Z.Long kickoff 65 yards to the LA 00, Touchback.	
Loui	siana driv	e starts at 03:46	
	LA 25	No Huddle-Shotgun #21 Z.Perry rush right for 0 yards to the LA 25 (#14 C.Ransaw).	
	LA 25	No Huddle-Shotgun #18 C.Fields pass incomplete short right to #3 H.Broussard QB hurried by #44 J.Stringer PENALTY LA Holding (#71 G.Jackson) 10 yards from LA 25 to LA 15. NO PLAY.	
2-20	LA 15	No Huddle-Shotgun #18 C.Fields pass complete short right to #0 J.Kibodi for 3 yards to the LA 18 (#98 T.Jackson).	
3-17	LA 18	No Huddle-Shotgun #18 C.Fields pass incomplete deep right to #3 H.Broussard broken up by #2 R.Steward.	
	LA 18	PENALTY LA Delay Of Game 5 yards from LA 18 to LA 13. NO PLAY.	
4-22	LA 13	#84 T.Leo punt 32 yards to the LA 45 fair catch by #1 J.Barber at LA 45.	

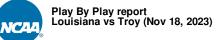
- 4-22 LA 13 #84 T.Leo punt 32 yards to the LA 45 fair catch by #1 J.Barber at LA 45.
  - *3 plays, -12 yards, 01:41*

#### Troy drive starts at 02:05

1-10LA 45No Huddle-Shotgun #28 K.Vidal rush middle for 16 yards gain to the LA 29 (#3 T.Lewis; #38 S.Nkuba II), 1ST DOWN.R221-10LA 29No Huddle-Shotgun #28 K.Vidal rush middle for 3 yards gain to the LA 26 (#8 K.Ossai).R22

(01:26) Timeout by LA.

# POWERED BY Benius sports



X23

#### 2-7 LA 26 No Huddle-Shotgun #28 K.Vidal rush middle for 2 yards gain to the LA 24 (#8 K.Ossai). (01:22) Timeout by LA .

PENALTY LA Offside (#33 T.Guidry) 5 yards from LA 24 to LA 19, 1ST DOWN. NO PLAY. Kneel down by #18 G.Watson at LA 21 for loss of 2 yards. Kneel down by #18 G.Watson at LA 23 for loss of 2 yards. 3-5 LA 24

- 1-10 LA 19
- 2-12 LA 21

#### 5 plays, 22 yards, 02:05

		Time		1st D	owns		Conve	ersions			
Summary	Score	Poss	R	Р	Х	т	3rd	4td	Rushing	Passing	Penalties
Louisiana	7	06:26	1	3	0	4	0-2	0-0	4-11	7-10-0-76	5-45
Troy	14	08:34	1	5	2	8	3-4	0-0	9-23	7-12-0-71	0-0





7-14

FOURTH QUARTER								LA				TRO		
Score								7				14		
FIRST DOWNS								4				8		
RUSHES-YARDS (NE	ET)							4-11				9-23		
PASSING YDS (NET)	)							76				71		
Passes Cmp-Att-Int								7-10-0				7-12-(	)	
TOTAL OFFENSE PL	AYS-YA	RDS						14-87				21-94	ļ	
Fumble Returns-Yards	3							0-0				0-0		
Punt Returns-Yards								1-3				0-0		
Kickoff Returns-Yards								1-23				0-0		
Interception Returns-Y	'ards							0-0				0-0		
Punts (Number-Avg)								2-41.0				1-48.0	)	
Fumbles-Lost								0-0				0-0		
Penalties-Yards								5-45				0-0		
Possession Time								06:26				08:34		
Third-Down Conversio	ns							0 of 2				3 of 4		
Fourth-Down Conversi	ions							0 of 0				0 of 0		
Red-Zone Scores-Cha								1-1				1-2		
		OUIS	ΙΔΝΔ						TR	ov		• =		
Rushing	No.	Gain	Loss	Net	TD I	Lg A	Rushing	No.	Gain	Loss	Net	TD	Lg	Av
Zylan Perry	3	16	0	16		16 5	Kimani Vidal	6	24	1	23	0	 16	3.
Chandler Fields	1	0	5	-5		0 -5	Damien Taylor	1	4	0	4	0	4	4.
	•	Ŭ	Ū	Ū	Ū	0 0	TEAM	2	0	4	-4	0	0	-2.
Passing	C-A-		Yds	TD	Long	Sac	Passing	C-A	-		TD	Long	-	Sack
Chandler Fields	7-10-0		76	1	40	1	Gunnar Watson	6-11		51	2	16	9	0
Unanulei Fielus	7-10-	0	70	1	40		Jabre Barber	1-1-	-	20	0	20		0
Pagaiving	TAR	No.	Yards	YAC	TD	ا م	Receiving	TAR	No.	Yards	-	-	TD	
Receiving Neal Johnson	1 1 1	1	40	21	0	<b>Lon</b> 40	Chris Lewis	3	2	25		2	1	<b>Lon</b> 16
Peter LeBlanc	1	1	40 14	21	0	40	Jabre Barber	2	2	25 19		<u>-</u> 4	1	
	-		7	9 12	-			2	2					11
Zylan Perry	1	1		7	0	7	Devonte Ross			20		) 4	0	20
Jacob Bernard	1	1	5	-	0	5	Landon Parker	1	1	6		4	0	6
Punting	No.	Yds	Avg	Long	In		Punting	No.	Yds	Avg	Loi	•	In20	TE
Thomas Leo	2	82	41.0	50	1	(	Robert Cole	1	48	48.0	48	3	0	0
Punt Returns	No.		Yards	TC	)	Long	Punt Returns	No.		Yards		TD	L	.ong
Jacob Bernard	1		3	3 0		3								
Kick Returns	No.		Yards	TC	)	Long	Kick Returns	No.		Yards		TD	L	.ong
Zylan Perry	1 23		23	0		23								
Tackles	UA-A		Total Sacks		icks	TFL	Tackles	UA-A		Total	Sacks		5 TFL	
K.C. Ossai	2-0		2	2 0.0		0.0	Caleb Ransaw	2-0		2	. 0.0		0.0	
	on Martin 2-0		2	0.0		0.0	Blake Matthews	1-0		1	0.0		0.0	
Keyon Martin			2	0.0		0.0	Don Callis	1-0		1	0.0		0.0	
Keyon Martin Tyrone Lewis	0-2		4				Bon Gamo	1-0						
	0-2 1-0		1		).0	0.0	Irshaad Davis	1-0	)	1		0.0		0.0
Tyrone Lewis Antoine Baylis	1-0				).0	0.0		1-0	)	1		0.0		
Tyrone Lewis Antoine Baylis <b>Qtr Time Scoring</b>	1-0 <b>Play</b>	)	1	C				1-0	)	1		0.0		0.0 <b>V-</b> I

4th 03:46 TROY - #1 J.Barber 8 yd pass from #18 G.Watson (#40 S.Renfroe kick), 10-75, 03:33

