

SCORE BY QUARTERS

| Team | 1st | 2nd | 3rd | 4th | Total |
|-----------------|-----|-----|-----|-----|-------|
| Army West Point | 0 | 10 | 0 | 7 | 17 |
| Navy | 0 | 0 | 0 | 11 | 11 |

SCORING SUMMARY

| Qtr | Time | Scoring Play | V-H |
|-----|-------|---|-------|
| 2nd | 14:19 | Army - #32 T.Riley 4 yd pass from #13 B.Daily (#15 Q.Maretzki kick), 12-65, 07:13 | 7-0 |
| 2nd | 00:00 | Army - #15 Q.Maretzki 47 yd FG, 7-34, 01:05 | 10-0 |
| 4th | 12:45 | Navy - #17 N.Kirkwood 37 yd FG, 12-70, 05:08 | 10-3 |
| 4th | 04:49 | Army - #53 K.Fortner 44 yd fumble return (#15 Q.Maretzki kick), 02:20 | 17-3 |
| 4th | 02:47 | Navy - #87 J.Umbarger 14 yd pass from #1 T.Lavatai (#22 E.Heidenreich pass from #1 T.Lavatai failed), 7-59, 02:02 | 17-9 |
| 4th | 00:00 | Navy - #35 L.Pirris SAFETY, 00:03 | 17-11 |

TIME DETAILS

Kickoff time: 03:12 PM End of Game: 06:42 PM Total elapsed: 03:30

OFFICIALS

Referee: Edwin Lee Umpire: Joseph Pennucci Linesman: Adam Loudin Line judge: Dan Bush Back judge: Glenn Crowther Side judge: Glenn Crowther Side judge: George Liotus Center judge: James Jones Replay Official: Jim Downey

WEATHER

Weather: Cloudy 51 F Wind: North West 6 mph





ARMY WEST POINT

| RUSHING | | No. | Gain | Loss | Net | TD | Lg | Avg |
|------------------|---------|-----|------|------|-----|-----|-----|------|
| Kanye Udoh | | 13 | 88 | 0 | 88 | 0 | 15 | 6.8 |
| Bryson Daily | | 27 | 89 | 5 | 84 | 0 | 11 | 3.1 |
| Ay'Jaun Marshall | | 2 | 19 | 0 | 19 | 0 | 12 | 9.5 |
| Jakobi Buchanan | | 4 | 9 | 0 | 9 | 0 | 4 | 2.2 |
| Tyrell Robinson | | 1 | 5 | 0 | 5 | 0 | 5 | 5.0 |
| | Totals: | 47 | 210 | 5 | 205 | 0 | 15 | 4.4 |
| PASSING | | С | -A-I | Yds | TD | Lon | g s | Sack |
| Bryson Daily | | 7- | 14-0 | 54 | 1 | 14 | | 1 |
| | Totals: | 7- | 14-0 | 54 | 1 | 14 | | 1 |

| RECEIVING | TAR | No. | Yards | YAC | TD | Long |
|------------------|-----|-----|-------|-----|----|------|
| Casey Reynolds | 7 | 3 | 32 | 6 | 0 | 14 |
| Ay'Jaun Marshall | 2 | 2 | 9 | 12 | 0 | 5 |
| Tobi Olawole | 1 | 1 | 9 | 1 | 0 | 9 |
| Tyson Riley | 1 | 1 | 4 | 0 | 1 | 4 |
| Noah Short | 2 | 0 | 0 | 0 | 0 | 0 |
| Tyrell Robinson | 1 | 0 | 0 | 0 | 0 | 0 |
| Totals: | 14 | 7 | 54 | 19 | 1 | 14 |

| PUNTING | | | No. | Yds | | Avg | Lo | ng | In20 |) | тв |
|-----------------|-----|------|------|------|------------|-------|------|----|-------|-----|------|
| Cooper Allan | | | 7 | 193 | 2 | 27.6 | 4 | 0 | 3 | | 0 |
| | Tot | als: | 7 | 193 | 2 | 27.6 | 4 | 0 | 3 | | 0 |
| RETURNS | | Pun | t | | Kio | ckoff | - | | Inter | ce | ot |
| | No | Yds | s Lg | No | Y | ′ds | Lg | No | Yo | ls | Lg |
| Tyrell Robinson | 2 | 3 | 3 | 1 | : | 26 | 26 | 0 | C |) | 0 |
| Markel Johnson | 0 | 0 | 0 | 1 | | 1 | 1 | 0 | C |) | 0 |
| Max DiDomenico | 0 | 0 | 0 | 0 | | 0 | 0 | 1 | 3 | 0 | 30 |
| Totals: | 2 | 3 | 3 | 2 | 1 | 27 | 26 | 1 | 3 | 0 | 30 |
| FIELD GOALS | - | | Qtr | | Fim | ne | Di | st | R | esi | ılt |
| Quinn Maretzki | | | 2nd | (|)0:0 | 00 | 4 | 7 | G | OC | D |
| KICKOFFS | | - | No. | Ya | ard | s | Avg | I | тв | | ОВ |
| Cole Talley | | | 3 | 1 | 93 | | 64.3 | 3 | 2 | | 0 |
| ALL-PURPOSE | | | Rusł | n Ro | v | KR | P | R | IR | Т | otal |
| Kanye Udoh | | | 88 | (|) | 0 | C |) | 0 | | 88 |
| Bryson Daily | | | 84 | (|) | 0 | C |) | 0 | | 84 |
| Tyrell Robinson | | | 5 | (|) | 26 | З | 3 | 0 | | 34 |
| Casey Reynolds | | | 0 | 3 | 2 | 0 | C |) | 0 | | 32 |
| FUMBLES | | | | | | | | | | | |

FUMBLES Army West Point - Markel Johnson 1-0

Navy - Tai Lavatai 1-1

NAVY

| RUSHING | | | No. | G | ain | Loss | Ν | et | TD | L | g | Avg |
|-----------------|-------|------|-----|-----|-----|--------|----|----|----|------|-----|------|
| Tai Lavatai | | | 19 | ç | 90 | 16 | 7 | '4 | 0 | 2 | 5 | 3.9 |
| Alex Tecza | | | 9 | 3 | 34 | 0 | З | 84 | 0 | 6 | ; | 3.8 |
| Brandon Chatman | | | 1 | - | 12 | 0 | 1 | 2 | 0 | 1 | 2 | 12.0 |
| Xavier Arline | | | 5 | - | 11 | 5 | | 6 | 0 | 5 | ; | 1.2 |
| Daba Fofana | | | 1 | | 4 | 0 | | 4 | 0 | 4 | Ļ | 4.0 |
| | Total | s: | 35 | 1 | 51 | 21 | 1: | 30 | 0 | 2 | 5 | 3.7 |
| PASSING | | | С | -A | -1 | Yds | Т | D | Lo | ong | S | ack |
| Tai Lavatai | | | 16 | -26 | 6-0 | 179 | | 1 | 2 | 28 | | 3 |
| Xavier Arline | | | 0 | -2- | ·1 | 0 | | 0 | | 0 | | 0 |
| Eli Heidenreich | | | 0 | -1- | -0 | 0 | | 0 | | 0 | | 0 |
| | Tot | als: | 16 | -29 | 9-1 | 179 | | 1 | : | 28 | | 3 |
| RECEIVING | | | TA | R | No. | Yard | ls | YA | AC | TD | L | ong |
| Jayden Umbarger | | | 8 | | 6 | 75 | | 3 | 2 | 1 | | 15 |
| Eli Heidenreich | | | 7 | | 4 | 56 | | 1 | 4 | 0 | | 28 |
| Brandon Chatman | | | 7 | | 2 | 24 | | ę | 9 | 0 | | 13 |
| Alex Tecza | | | 2 | | 2 | 9 | | ę | 9 | 0 | | 5 |
| Nathan Kent | | | 2 | | 1 | 9 | | 3 | 3 | 0 | | 9 |
| Cody Howard | | | 2 | | 1 | 6 | | - | 1 | 0 | | 6 |
| Amin Hassan | | | 1 | | 0 | 0 | | (|) | 0 | | 0 |
| | Tot | als: | 29 |) | 16 | 179 | Э | 6 | 8 | 1 | | 28 |
| PUNTING | | | No | • | Yds | s Avç | 1 | Lo | ng | In2 | 0 | ТВ |
| Riley Riethman | | | 5 | | 216 | 6 43.2 | 2 | 5 | 1 | 1 | | 0 |
| | Tot | als: | 5 | | 216 | 43.2 | 2 | 5 | 1 | 1 | | 0 |
| RETURNS | | Pur | nt | | | Kicko | ff | | | Inte | rce | pt |
| | No | Yd | s L | g | No | Yds | L | _g | No |) Y | ds | Lg |
| Tyler Bradley | 0 | 0 | C |) | 1 | 39 | : | 39 | 0 | | 0 | 0 |
| Totals: | 0 | 0 | C |) | 1 | 39 | : | 39 | 0 | | 0 | 0 |
| | | | | | | | | | | | | |

| FIELD GOALS | Qtr | Tim | e | Dist | R | esult |
|-----------------|------|------|----|------|----|-------|
| Nathan Kirkwood | 4th | 12:4 | 45 | 37 | G | OOD |
| KICKOFFS | No. | Yard | s | Avg | тв | OB |
| Evan Warren | 2 | 117 | | 58.5 | 0 | 0 |
| ALL-PURPOSE | Rush | Rcv | KR | PR | IR | Total |
| Jayden Umbarger | 0 | 75 | 0 | 0 | 0 | 75 |
| Tai Lavatai | 74 | 0 | 0 | 0 | 0 | 74 |
| Eli Heidenreich | 0 | 56 | 0 | 0 | 0 | 56 |
| Alex Tecza | 34 | 9 | 0 | 0 | 0 | 43 |





| FULL GAME | Army | Navy |
|--------------------------------|--------|---------|
| FIRST DOWNS | 15 | 17 |
| Rushing | 13 | 6 |
| Passing | 2 | 11 |
| Penalty | 0 | 0 |
| NET YARDS RUSHING | 205 | 130 |
| Rushing Attempts | 47 | 35 |
| Average Per Rush | 4.4 | 3.7 |
| Rushing Touchdowns | 0 | 0 |
| Yards Gained Rushing | 210 | 151 |
| Yards Lost Rushing | 5 | 21 |
| NET YARDS PASSING | 54 | 179 |
| Completions-Attempts-Int | 7-14-0 | 16-29-1 |
| Average Per Attempt | 3.9 | 6.2 |
| Average Per Completion | 7.7 | 11.2 |
| Passing Touchdowns | 1 | 1 |
| TOTAL OFFENSE YARDS | 259 | 309 |
| Total offense plays | 61 | 64 |
| Average Gain Per Play | 4.2 | 4.8 |
| Fumbles: Number-Lost | 1-0 | 1-1 |
| Penalties: Number-Yards | 5-25 | 5-25 |
| PUNTS-YARDS | 7-193 | 5-216 |
| Average Yards Per Punt | 27.6 | 43.2 |
| Net Yards Per Punt | 27.6 | 42.6 |
| Inside 20 | 3 | 1 |
| 50+ Yards | 0 | 1 |
| Touchbacks | 0 | 0 |
| Fair catch | 1 | 2 |
| KICKOFF-YARDS | 3-193 | 2-117 |
| Average Yards Per Kickoff | 64.3 | 58.5 |
| Net Yards Per Kickoff | 34.7 | 45 |
| Touchbacks | 2 | 0 |
| Fair Catch Yards | 0 | 0 |
| Punt returns: Number-Yards-TD | 2-3-0 | 0-0-0 |
| Average Per Return | 1.5 | 0.0 |
| Kickoff returns: Number-Yds-TD | 2-27-0 | 1-39-0 |
| Average Per Return | 13.5 | 39.0 |
| Interceptions: Number-Yds-TD | 1-30-0 | 0-0-0 |
| Fumble Returns: Number-Yds-TD | 1-30-0 | 0-0-0 |
| Miscellaneous Yards | 0 | 0-0-0 |
| | | |
| Possession Time | 33:31 | 26:29 |
| 1st Quarter | 10:45 | 04:15 |
| 2nd Quarter | 06:50 | 08:10 |
| 3rd Quarter | 10:29 | 04:31 |
| 4th Quarter | 05:27 | 09:33 |
| Third-Down Conversions | 5-14 | 4-14 |
| Fourth-Down Conversions | 1-2 | 1-3 |
| Red-Zone Scores-Chances | 1-1 | 2-3 |
| Touchdowns | 1-1 | 1-3 |
| Field goals | 0-1 | 1-3 |
| Sacks By: Number-Yards | 3-16 | 1-1 |
| PAT Kicks | 2-2 | 0-0 |
| 2Pts Conversions | 0-0 | 0-1 |
| Field Goals | 1-1 | 1-1 |
| Points off Turnover | 7 | 0 |





FULL GAME ARMY WEST POINT

| # | Name | | Solo | Ast | Total | Sacks-Yds | TFL-Yds | FF | FR-Yds | Int-Yds | BrUp | Blks | QBH |
|----|---------------------|-------|------|-----|-------|-----------|---------|----|--------|---------|------|------|-----|
| 53 | Kalib Fortner | | 5 | 5 | 10 | 1.0-8 | 1.0-8 | 1 | 1-44 | 0-0 | 0 | 0 | 0 |
| 31 | Leo Lowin | | 3 | 6 | 9 | 0.0-0 | 0.0-0 | 0 | 0-0 | 0-0 | 0 | 0 | 0 |
| 7 | Jimmy Ciarlo | | 3 | 4 | 7 | 0.0-0 | 0.5-1 | 0 | 0-0 | 0-0 | 0 | 0 | 0 |
| 49 | Jackson Powell | | 3 | 3 | 6 | 1.0-4 | 1.0-4 | 0 | 0-0 | 0-0 | 0 | 0 | 0 |
| 52 | Austin Hill | | 3 | 3 | 6 | 0.5-2 | 0.5-2 | 0 | 0-0 | 0-0 | 0 | 0 | 0 |
| 26 | Quindrelin Hammonds | | 2 | 4 | 6 | 0.0-0 | 0.5-0 | 0 | 0-0 | 0-0 | 2 | 0 | 0 |
| 6 | Max DiDomenico | | 4 | 1 | 5 | 0.0-0 | 0.0-0 | 0 | 0-0 | 1-30 | 1 | 0 | 0 |
| 2 | Bo Nicolas-Paul | | 3 | 0 | 3 | 0.0-0 | 0.0-0 | 0 | 0-0 | 0-0 | 0 | 0 | 0 |
| 97 | Dre Miller | | 2 | 1 | 3 | 0.0-0 | 0.0-0 | 0 | 0-0 | 0-0 | 0 | 0 | 0 |
| 44 | Nathaniel Smith | | 2 | 1 | 3 | 0.5-2 | 1.5-5 | 0 | 0-0 | 0-0 | 0 | 0 | 1 |
| 95 | Kyle Lewis | | 1 | 1 | 2 | 0.0-0 | 1.0-2 | 0 | 0-0 | 0-0 | 0 | 0 | 0 |
| 10 | Cameron Jones | | 1 | 1 | 2 | 0.0-0 | 0.0-0 | 0 | 0-0 | 0-0 | 0 | 0 | 0 |
| 4 | Jabari Moore | | 1 | 1 | 2 | 0.0-0 | 0.0-0 | 0 | 0-0 | 0-0 | 0 | 0 | 0 |
| 17 | Justin Weaver | | 1 | 0 | 1 | 0.0-0 | 0.0-0 | 0 | 0-0 | 0-0 | 0 | 0 | 0 |
| 99 | Chris Frey | | 0 | 1 | 1 | 0.0-0 | 0.0-0 | 0 | 0-0 | 0-0 | 0 | 0 | 0 |
| | Тс | otals | 34 | 32 | 66 | 3.0-16 | 6.0-22 | 1 | 1-44 | 1-30 | 3 | 0 | 1 |

NAVY

| # Name | Solo | Ast | Total | Sacks-Yds | TFL-Yds | FF | FR-Yds | Int-Yds | BrUp | Blks | QBH |
|----------------------|------|-----|-------|-----------|---------|----|--------|---------|------|------|-----|
| 44 Colin Ramos | 5 | 11 | 16 | 0.0-0 | 1.0-4 | 0 | 0-0 | 0-0 | 0 | 0 | 0 |
| 35 Luke Pirris | 3 | 6 | 9 | 1.0-1 | 1.0-1 | 0 | 0-0 | 0-0 | 0 | 0 | 0 |
| 11 Eavan Gibbons | 2 | 7 | 9 | 0.0-0 | 0.0-0 | 0 | 0-0 | 0-0 | 0 | 0 | 0 |
| 7 Mbiti Williams Jr. | 3 | 5 | 8 | 0.0-0 | 0.0-0 | 0 | 0-0 | 0-0 | 2 | 0 | 0 |
| 54 Will HARBOUR | 2 | 6 | 8 | 0.0-0 | 0.0-0 | 0 | 0-0 | 0-0 | 0 | 0 | 0 |
| 97 Clay Cromwell | 2 | 6 | 8 | 0.0-0 | 0.0-0 | 0 | 0-0 | 0-0 | 0 | 0 | 0 |
| 31 Xavier MCDONALD | 3 | 4 | 7 | 0.0-0 | 0.0-0 | 0 | 0-0 | 0-0 | 0 | 0 | 0 |
| 94 Justin Reed | 3 | 3 | 6 | 0.0-0 | 0.0-0 | 0 | 0-0 | 0-0 | 0 | 0 | 0 |
| 18 Rayuan Lane | 1 | 3 | 4 | 0.0-0 | 0.0-0 | 0 | 0-0 | 0-0 | 1 | 0 | 0 |
| 0 Donald BERNIARDJr | 1 | 2 | 3 | 0.0-0 | 0.0-0 | 0 | 0-0 | 0-0 | 0 | 0 | 0 |
| 92 Rayne Fry | 1 | 1 | 2 | 0.0-0 | 0.0-0 | 0 | 0-0 | 0-0 | 0 | 0 | 0 |
| 1 Dashaun Peele | 1 | 1 | 2 | 0.0-0 | 0.0-0 | 0 | 0-0 | 0-0 | 0 | 0 | 1 |
| 83 Cody Howard | 1 | 0 | 1 | 0.0-0 | 0.0-0 | 0 | 0-0 | 0-0 | 0 | 0 | 0 |
| 87 Jayden Umbarger | 0 | 1 | 1 | 0.0-0 | 0.0-0 | 0 | 0-0 | 0-0 | 0 | 0 | 0 |
| Tota | s 28 | 56 | 84 | 1.0-1 | 2.0-5 | 0 | 0-0 | 0-0 | 3 | 0 | 1 |





ARMY WEST POINT

| Pos | ## | OFFENSE | Pos | ## | OFFENSE |
|--|---|---|---------------------------------------|--|---|
| QB | 13 | Daily, Bryson | FB | 40 | CRAWFORD, Khalil |
| WR | 15 | Short, Noah | FB | 45 | Fofana, Daba |
| TE | 32 | Riley, Tyson | FB | 46 | Tecza, Alex |
| RB | 33 | Buchanan, Jakobi | OT | 59 | McMahon, Connor |
| OL | 51 | Small, Brady | OG | 64 | Purvis, Ben |
| OL | 60 | Finucane, Connor | OC | 65 | Self, Brent |
| OL | 65 | Scott, Lucas | QB | 7 | Arline, Xavier |
| OL | 68 | Filipowicz, Jackson | OG | 71 | Pena, Joshua |
| OL | 78 | Buckingham, Shayne | OT | 75 | Glover, Sam |
| WR | 82 | Daniyan, Veshe | WR | 83 | Howard, Cody |
| TE | 88 | Lingenfelter, Joshua | TE | 88 | Scully, Thomas |
| | | | | | |
| Pos | ## | DEFENSE | Pos | ## | DEFENSE |
| Pos CB | ## 2 | DEFENSE Nicolas-Paul, Bo | Pos DL | ## 0 | DEFENSE BERNIARDJr, Donald |
| | | | | | - |
| СВ | 2 | Nicolas-Paul, Bo | DL | 0 | BERNIARDJr, Donald |
| CB DB | 2 26 | Nicolas-Paul, Bo Hammonds, Quindrelin | DL CB | 0 1 | BERNIARDJr, Donald Peele, Dashaun |
| CB DB LB | 2 26 31 | Nicolas-Paul, Bo Hammonds, Quindrelin Lowin, Leo | DL CB S | 0 1 11 | BERNIARDJr, Donald Peele, Dashaun Gibbons, Eavan |
| CB DB LB CB | 2 26 31 4 | Nicolas-Paul, Bo Hammonds, Quindrelin Lowin, Leo Moore, Jabari | DL CB S S | 0 1 11 18 | BERNIARDJr, Donald Peele, Dashaun Gibbons, Eavan Lane, Rayuan |
| CB DB LB CB LB | 2 26 31 4 49 | Nicolas-Paul, Bo Hammonds, Quindrelin Lowin, Leo Moore, Jabari Powell, Jackson | DL CB S S LB | 0 1 11 18 31 | BERNIARDJr, Donald Peele, Dashaun Gibbons, Eavan Lane, Rayuan MCDONALD, Xavier |
| CB DB LB CB LB DL | 2 26 31 4 49 52 | Nicolas-Paul, Bo Hammonds, Quindrelin Lowin, Leo Moore, Jabari Powell, Jackson Hill, Austin | DL CB S S LB LB | 0 1 11 18 31 35 | BERNIARDJr, Donald Peele, Dashaun Gibbons, Eavan Lane, Rayuan MCDONALD, Xavier Pirris, Luke |
| CB DB LB CB LB DL LB | 2 26 31 4 49 52 53 | Nicolas-Paul, Bo Hammonds, Quindrelin Lowin, Leo Moore, Jabari Powell, Jackson Hill, Austin Fortner, Kalib | DL CB S LB LB LB | 0 1 11 18 31 35 44 | BERNIARDJr, Donald Peele, Dashaun Gibbons, Eavan Lane, Rayuan MCDONALD, Xavier Pirris, Luke Ramos, Colin |
| CB DB LB CB LB DL LB DB | 2 26 31 4 49 52 53 6 | Nicolas-Paul, Bo Hammonds, Quindrelin Lowin, Leo Moore, Jabari Powell, Jackson Hill, Austin Fortner, Kalib DiDomenico, Max | DL CB S LB LB LB LB | 0 1 11 18 31 35 44 54 | BERNIARDJr, Donald Peele, Dashaun Gibbons, Eavan Lane, Rayuan MCDONALD, Xavier Pirris, Luke Ramos, Colin HARBOUR, Will |

NAVY

Army West Point

10-Jones, Cameron, 11-Zitiello, Tommy, 13-Williams, Jabril, 14-Shields, Gavin, 15-Maretzki, Quinn, 16-Washington, Damon, 17-Weaver, Justin, 18-Modozie, Elo, 19-Boehlke, Billy, 20-Larkin, Casey, 21-Robinson, Tyrell, 22-Stewart, Miles, 26-Udoh, Kanye, 27-Johnson, Markel, 29-Cash, Adam, 3-Marshall, Ay'Jaun, 34-Letuli, Tano, 36-Gerena, Brett, 38-Allan, Cooper, 44-Smith, Nathaniel, 46-Hayward, David, 64-Lombardi, Beau, 67-McCutcheon, Cole, 74-Dellinger, Simon, 80-Fortner, Liam, 81-Olawole, Tobi, 82-Britton, Anderson, 87-Reynolds, Casey, 92-Latore, Jack, 94-Talley, Cole, 97-Miller, Dre

Navy

1-Lavatai, Tai, 14-Campbell, Jaxson, 16-Hutson, Joe, 17-Kirkwood, Nathan, 21-McLean, JaSean, 22-Heidenreich, Eli, 23-Bradley, Tyler, 24-Chatman, Brandon, 28-Hassan, Amin, 32-Stepp, Turner, 33-Sanders, Jordan, 38-Point, Logan, 4-Walker, Adam, 49-Donovan, D.J., 52-Woodson-Brooks, Jianni, 57-Spelios, Dylan, 58-Cauley, Coleman, 6-Warren, Evan, 66-Cummings, Trey, 79-Smith II, Hoke, 80-Kapono, Akalea, 82-Kent, Nathan, 87-Umbarger, Jayden, 90-Riethman, Riley, 92-Fry, Rayne, 96-Robinson, Landon





ARMY WEST POINT

| | | | Drive Started | | | Drive End | ed | Cons | umed |
|------------|---------------|--------|---------------|--------------|--------|-----------|-------------------|----------|--------|
| Team | Qtr | Spot | Time | Obtained | Spot | Time | How lost | PI - Yds | TOP |
| Army | 1st | Army26 | 13:37 | Punt | Army47 | 09:24 | Downs | 7 - 21 | 04:13 |
| Army | | Army35 | 06:32 | Interception | Navy00 | 14:19 | *TOUCHDOWN | 12 - 65 | 07:13 |
| Army | 2nd | Army30 | 12:10 | Punt | Army47 | 08:41 | Punt | 6 - 17 | 03:29 |
| Army | | Army50 | 06:56 | Punt | Navy44 | 05:21 | Punt | 3 - 6 | 01:35 |
| Army | | Army36 | 01:05 | Downs | Navy30 | 00:00 | *FIELD GOAL | 7 - 34 | 01:05 |
| Army | 3rd | Army05 | 15:00 | Kickoff | Army39 | 10:31 | Punt | 7 - 34 | 04:29 |
| Army | | Army15 | 08:53 | Punt | Navy38 | 02:53 | Punt | 10 - 47 | 06:00 |
| Army | 4th | Army35 | 12:45 | Kickoff | Army40 | 10:54 | Punt | 3 - 5 | 01:51 |
| Army | | Army47 | 09:34 | Punt | Army46 | 07:09 | Punt | 31 | 02:25 |
| Army | | Navy45 | 02:47 | Kickoff | Navy38 | 01:39 | Punt | 3 - 7 | 01:08 |
| Army | | Army01 | 00:03 | Downs | Army00 | 00:00 | *SAFETY | 11 | 00:03 |
| Army We | st Point | | Q1 | Q2 | Q3 | Q4 | H1 | H2 | Total |
| Time of po | ossession | | 10:45 | 06:50 | 10:29 | 05:27 | 17:35 | 15:56 | 33:31 |
| 3rd down | conversions | ; | 1-3 | 2-4 | 2-4 | 0-3 | 3-7 | 2-7 | 5-14 |
| Average fi | ield position | | Army31 | Army39 | Army10 | Army35 | Army35 | Army26 | Army30 |
| 4th down | conversions | ; | 1-2 | 0-0 | 0-0 | 0-0 | 1-2 | 0-0 | 1-2 |

NAVY

| | | | Drive Started | | | Drive Ende | d | Cons | Consumed | | |
|------------|--------------|--------|---------------|----------|--------|-------------------|-------------------|----------|----------|--|--|
| Team | Qtr | Spot | Time | Obtained | Spot | Time | How lost | PI - Yds | TOP | | |
| Navy | 1st | Navy25 | 15:00 | Kickoff | Navy27 | 13:37 | Punt | 3 - 2 | 01:23 | | |
| Navy | | Army47 | 09:24 | Downs | Army24 | 06:32 | Interception | 5 - 23 | 02:52 | | |
| Navy | 2nd | Navy25 | 14:19 | Kickoff | Navy30 | 12:10 Punt | | 3 - 5 | 02:09 | | |
| Navy | | Navy16 | 08:41 | Punt | Navy11 | Navy11 06:56 Punt | | 35 | 01:45 | | |
| Navy | | Navy18 | 05:21 | Punt | Army36 | 01:05 | Downs | 10 - 46 | 04:16 | | |
| Navy | 3rd | Navy33 | 10:31 | Punt | Navy34 | 08:53 | Punt | 3 - 1 | 01:38 | | |
| Navy | | Navy11 | 02:53 | Punt | Army19 | 12:45 | *FIELD GOAL | 12 - 70 | 05:08 | | |
| Navy | 4th | Navy20 | 10:54 | Punt | Navy17 | 09:34 | Punt | 33 | 01:20 | | |
| Navy | | Navy30 | 07:09 | Punt | Navy44 | 04:49 | Fumble | 6 - 14 | 02:20 | | |
| Navy | | Navy41 | 04:49 | Kickoff | Army00 | 02:47 | *TOUCHDOWN | 7 - 59 | 02:02 | | |
| Navy | | Navy27 | 01:39 | Punt | Army01 | 00:03 | Downs | 10 - 72 | 01:36 | | |
| Navy | | | Q1 | Q2 | Q3 | Q4 | H1 | H2 | Total | | |
| Time of po | ossession | | 04:15 | 08:10 | 04:31 | 09:33 | 12:25 | 14:04 | 26:29 | | |
| 3rd down o | conversions | | 1-2 | 0-3 | 1-3 | 2-6 | 1-5 | 3-9 | 4-14 | | |
| Average fi | eld position | | Navy39 | Navy20 | Navy22 | Navy30 | Navy27 | Navy27 | Navy27 | | |
| 4th down o | conversions | | 0-0 | 0-1 | 0-0 | 1-2 | 0-1 | 1-2 | 1-3 | | |





| | | | Drive Star | ted | 1 | Drive E | inded | Consumed | | | |
|------|-----|--------|------------|--------------|--------|---------|-------------------|----------|-------|--|--|
| Team | Qtr | Spot | Time | Obtained | Spot | Time | How lost | PI - Yds | TOP | | |
| Navy | 1st | Navy25 | 15:00 | Kickoff | Navy27 | 13:37 | Punt | 3 - 2 | 01:23 | | |
| Army | | Army26 | 13:37 | Punt | Army47 | 09:24 | Downs | 7 - 21 | 04:13 | | |
| Navy | | Army47 | 09:24 | Downs | Army24 | 06:32 | Interception | 5 - 23 | 02:52 | | |
| Army | | Army35 | 06:32 | Interception | Navy00 | 14:19 | *TOUCHDOWN | 12 - 65 | 07:13 | | |
| Navy | 2nd | Navy25 | 14:19 | Kickoff | Navy30 | 12:10 | Punt | 3 - 5 | 02:09 | | |
| Army | | Army30 | 12:10 | Punt | Army47 | 08:41 | Punt | 6 - 17 | 03:29 | | |
| Navy | | Navy16 | 08:41 | Punt | Navy11 | 06:56 | Punt | 35 | 01:45 | | |
| Army | | Army50 | 06:56 | Punt | Navy44 | 05:21 | Punt | 3 - 6 | 01:35 | | |
| Navy | | Navy18 | 05:21 | Punt | Army36 | 01:05 | Downs | 10 - 46 | 04:16 | | |
| Army | | Army36 | 01:05 | Downs | Navy30 | 00:00 | *FIELD GOAL | 7 - 34 | 01:05 | | |
| Army | 3rd | Army05 | 15:00 | Kickoff | Army39 | 10:31 | Punt | 7 - 34 | 04:29 | | |
| Navy | | Navy33 | 10:31 | Punt | Navy34 | 08:53 | Punt | 3 - 1 | 01:38 | | |
| Army | | Army15 | 08:53 | Punt | Navy38 | 02:53 | Punt | 10 - 47 | 06:00 | | |
| Navy | | Navy11 | 02:53 | Punt | Army19 | 12:45 | *FIELD GOAL | 12 - 70 | 05:08 | | |
| Army | 4th | Army35 | 12:45 | Kickoff | Army40 | 10:54 | Punt | 3 - 5 | 01:51 | | |
| Navy | | Navy20 | 10:54 | Punt | Navy17 | 09:34 | Punt | 33 | 01:20 | | |
| Army | | Army47 | 09:34 | Punt | Army46 | 07:09 | Punt | 31 | 02:25 | | |
| Navy | | Navy30 | 07:09 | Punt | Navy44 | 04:49 | Fumble | 6 - 14 | 02:20 | | |
| Navy | | Navy41 | 04:49 | Kickoff | Army00 | 02:47 | *TOUCHDOWN | 7 - 59 | 02:02 | | |
| Army | | Navy45 | 02:47 | Kickoff | Navy38 | 01:39 | Punt | 3 - 7 | 01:08 | | |
| Navy | | Navy27 | 01:39 | Punt | Army01 | 00:03 | Downs | 10 - 72 | 01:36 | | |
| Army | | Army01 | 00:03 | Downs | Army00 | 00:00 | *SAFETY | 11 | 00:03 | | |





R1

1st Quarter

Army West Point wins toss and defers; Nav will receive; Arm will defend South end-zone. #94 C.Talley kickoff 65 yards to the Navy00, Touchback.

Navy drive starts at 15:00

- 1-10 Navy25 #45 D.Fofana rush middle for 4 yards gain to the Navy29 (#49 J.Powell; #99 C.Frey).
- 2-6 Navy29 Shotgun #22 E.Heidenreich pass incomplete deep right to #24 B.Chatman.
- Navy29 No Huddle-Shotgun #7 X.Arline rush middle for 2 yards loss to the Navy27 (#95 K.Lewis). 3-6
- 4-8 Navy27 #90 R.Riethman punt 47 yards to the Army26 fair catch by #21 T.Robinson at Army26.

3 plays, 2 yards, 01:23

Army West Point drive starts at 13:37

- 1-10 Army26 Shotgun #13 B.Daily rush middle for 2 yards gain to the Army28 (#54 W.HARBOUR; #97 C.Cromwell).
 2-8 Army28 Shotgun #26 K.Udoh rush middle for 7 yards gain to the Army35 (#35 L.Pirris).
- 2-8
- Army35 Shotgun #13 B.Daily rush middle for 4 yards gain to the Army39 (#94 J.Reed), 1ST DOWN. 3-1
- 1-10 Army39 Shotgun #26 K.Udoh rush middle for 3 yards gain to the Army42 (#54 W.HARBOUR; #44 C.Ramos).
- Army42 PENALTY Army False Start (#65 L.Scott) 5 yards from Army42 to Army37. NO PLAY. 2-7
- 2-12 Armý37 Shotgun #13 B.Daily pass complete short left to #87 C.Reynolds for 10 yards to the Army47 (#7 M.Williams Jr.; #35 L.Pirris).
- 3-2 Army47 Shotgun #13 B.Daily rush middle for 0 yards to the Army47 (#94 J.Reed).
- 4-2 Army47 Shotgun #13 B.Daily pass incomplete short left to #15 N.Short QB hurried by #1 D.Peele.
 - 7 plays, 21 yards, 04:13

Navy drive starts at 09:24

- 1-10 Army47 Shotgun #7 X.Arline rush middle for 5 yards gain to the Army42 (#31 L.Lowin; #49 J.Powell).
- Army42 Shotgun #7 X.Arline rush middle for 1 yard gain to the Army41, End Of Play. 2-5
- Army41 Shotgun #7 X.Arline rush right for 5 yards gain to the Army36 (#6 M.DiDomenico), out of bounds, 1ST DOWN. 3-4
- R1 1-10 Army36 #24 B.Chatman rush right for 12 yards gain to the Army24 (#6 M.DiDomenico), out of bounds, 1ST DOWN. R₂ 1-10 Army24 Shotgun #7 X.Arline pass intercepted by #6 M.DiDomenico at Army05 #6 M.DiDomenico return 30 yards to the Army35
- (#83 C.Howard). 5 plays, 23 yards, 02:52

Army West Point drive starts at 06:32

| | | Time 1st Downs | Conversions | |
|------|--------|--|---|----|
| 2-2 | Navy07 | Shotgun #13 B.Daily rush middle for 3 yards gain to the Navy04 | (#44 C.Ramos; #11 E.Gibbons), 1ST DOWN. | R6 |
| | , | Shotgun #26 K.Udoh rush middle for 8 yards gain to the Navy07 | | _ |
| 4-2 | Navy18 | Shotgun #13 B.Daily rush middle for 3 yards gain to the Navy15 | (#94 J.Reed; #11 E.Gibbons), 1ST DOWN. | R5 |
| 3-5 | Navy21 | Shotgun #13 B.Daily rush middle for 3 yards gain to the Navy18 (01:54) Timeout by Arm. | (#7 M.Williams Jr.; #35 L.Pirris). | |
| | | Shotgun #13 B.Daily pass complete short middle to #3 A.Marsha | | |
| | , | Shotgun #13 B.Daily rush middle for 0 yards to the Navy26 (#31 | , | |
| 1-10 | Navy41 | Shotgun #26 K.Udoh rush right for 15 yards gain to the Navy26 | (#7 M.Williams Jr.), out of bounds, 1ST DOWN. | R4 |
| 2-1 | Navy44 | #33 J.Buchanan rush middle for 3 yards gain to the Navy41 (#9 | Ż C.Cromwell), 1ST DOWN. | R3 |
| | | Shotgun #13 B.Daily rush middle for 9 yards gain to the Navy44 | | |
| | | Shotgun #3 A.Marshall rush right for 12 yards gain to the Army4 | 7 (#35 L.Pirris), 1ST DOWN. | R2 |
| | | | | |

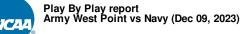
| | | rine | | 1510 | owns | | COllive | 1510115 | | | |
|-----------------|-------|-------|---|------|------|---|---------|---------|---------|----------|-----------|
| Summary | Score | Poss | R | Р | Х | Т | 3rd | 4td | Rushing | Passing | Penalties |
| Army West Point | 0 | 10:45 | 6 | 0 | 0 | 6 | 1-3 | 1-2 | 14-72 | 2-3-0-15 | 1-5 |
| Navy | 0 | 04:15 | 2 | 0 | 0 | 2 | 1-2 | 0-0 | 6-25 | 0-2-1-0 | 0-0 |



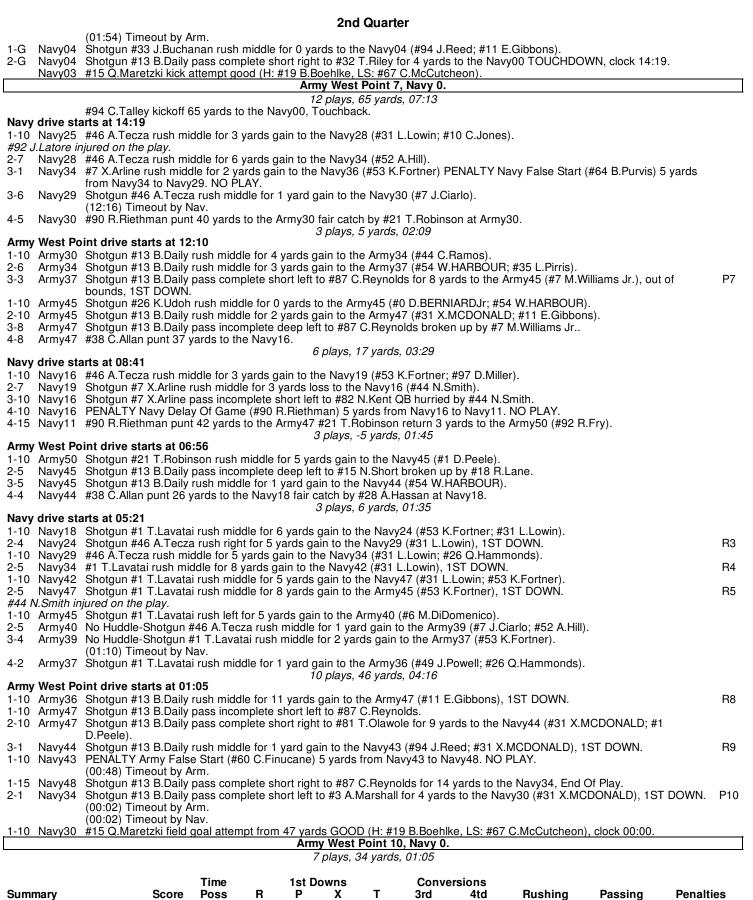


| FIRST QUARTER | | | | | | | | | Army | | | | Navy | / | |
|------------------------|---------|------|-------|-----|-------|------|------|--------------------|--------|------|-------|-----|--------|------|------|
| Score | | | | | | | | | 0 | | | | 0 | | |
| FIRST DOWNS | | | | | | | | | 6 | | | | 2 | | |
| RUSHES-YARDS (NE | T) | | | | | | | | 14-72 | | | | 6-25 | ; | |
| PASSING YDS (NET) |) | | | | | | | | 15 | | | | 0 | | |
| Passes Cmp-Att-Int | | | | | | | | | 2-3-0 | | | | 0-2-1 | | |
| TOTAL OFFENSE PL | AYS-YAF | RDS | | | | | | | 17-87 | | | | 8-25 | ; | |
| Fumble Returns-Yards | 6 | | | | | | | | 0-0 | | | | 0-0 | | |
| Punt Returns-Yards | | | | | | | | | 0-0 | | | | 0-0 | | |
| Kickoff Returns-Yards | | | | | | | | | 0-0 | | | | 0-0 | | |
| Interception Returns-Y | 'ards | | | | | | | | 1-30 | | | | 0-0 | | |
| Punts (Number-Avg) | | | | | | | | | 0-0.0 | | | | 1-47. | 0 | |
| Fumbles-Lost | | | | | | | | | 0-0 | | | | 0-0 | | |
| Penalties-Yards | | | | | | | | | 1-5 | | | | 0-0 | | |
| Possession Time | | | | | | | | | 10:45 | | | | 04:1 | 5 | |
| Third-Down Conversio | ns | | | | | | | | 1 of 3 | | | | 1 of 2 | 2 | |
| Fourth-Down Conversi | ions | | | | | | | | 1 of 2 | | | | 0 of (| 0 | |
| Red-Zone Scores-Cha | inces | | | | | | | | 1-1 | | | | 0-0 | | |
| | ARM | YWES | | ΝТ | | | | | | NA\ | ٧Y | | | | |
| Rushing | No. | Gain | Loss | Net | TD | Lg | Avg | Rushing | No. | Gain | Loss | Net | TD | Lg | Avg |
| Kanye Udoh | 4 | 33 | 0 | 33 | 0 | 15 | 8.2 | Brandon Chatman | 1 | 12 | 0 | 12 | 0 | 12 | 12.0 |
| Bryson Daily | 8 | 24 | 0 | 24 | 0 | 9 | 3.0 | Xavier Arline | 4 | 11 | 2 | 9 | 0 | 5 | 2.2 |
| Ay'Jaun Marshall | 1 | 12 | 0 | 12 | 0 | 12 | 12.0 | Daba Fofana | 1 | 4 | 0 | 4 | 0 | 4 | 4.0 |
| Jakobi Buchanan | 1 | 3 | 0 | 3 | 0 | 3 | 3.0 | | | | | | | | |
| Passing | C-A-I | Y | ds | TD | Long | g | Sack | Passing | C-A-I | Y | ′ds T | ٦D | Long | 3 | Sack |
| Bryson Daily | 2-3-0 | 1 | 5 | 0 | 10 | | 0 | Eli Heidenreich | 0-1-0 | | 0 | 0 | 0 | | 0 |
| | | | | | | | | Xavier Arline | 0-1-1 | | 0 | 0 | 0 | | 0 |
| Receiving | TAR | No. | Yard | s Y | AC | TD | Long | Receiving | TAR | No. | Yards | Y | AC | TD | Long |
| Casey Reynolds | 1 | 1 | 10 | | 4 | 0 | 10 | Brandon Chatman | 1 | 0 | 0 | | 0 | 0 | 0 |
| Ay'Jaun Marshall | 1 | 1 | 5 | (| 6 | 0 | 5 | Cody Howard | 1 | 0 | 0 | (| 0 | 0 | 0 |
| Noah Short | 1 | 0 | 0 | | 0 | 0 | 0 | | | | | | | | |
| Punting | No. | Yds | Avg | Lo | ng | In20 | ТВ | Punting | No. | Yds | Avg | Lo | ng | In20 | тв |
| | | | | | | | | Riley Riethman | 1 | 47 | 47.0 | 4 | 7 | 0 | 0 |
| Punt Returns | No. | | Yards | | TD | L | .ong | Punt Returns | No. | | Yards | | TD | L | .ong |
| Kick Returns | No. | | Yards | | TD | L | .ong | Kick Returns | No. | | Yards | | TD | L | .ong |
| Tackles | UA-A | 1 | Total | | Sacks | | TFL | Tackles | UA-A | 4 | Total | | Sacks | | TFL |
| Jackson Powell | 0-2 | | 2 | | 0.0 | | 0.0 | Luke Pirris | 2-2 | | 4 | | 0.0 | | 0.0 |
| Max DiDomenico | 2-0 | | 2 | | 0.0 | | 0.0 | Mbiti Williams Jr. | 1-3 | | 4 | | 0.0 | | 0.0 |
| Chris Frey | 0-1 | | 1 | | 0.0 | | 0.0 | Colin Ramos | 0-3 | | 3 | | 0.0 | | 0.0 |
| Kyle Lewis | 1-0 | | 1 | | 0.0 | | 1.0 | Eavan Gibbons | 0-3 | | 3 | | 0.0 | | 0.0 |
| Qtr Time Scoring I | Plav | | | | | | | | | | | | | | V-H |





Army West Point



POWERED BY genius sports

Δ

2-4

0-0

9-27

5-8-0-39

1-5

Ω

2

10

06:50



POWERED BY **genius sports**



7-0

10-0

| SECOND QUARTER | | | | | | | | | Army | | | | Navy | , | |
|-----------------------|--------|--------|---------|------|-----|----|------|---------------|--------|------|------------------|------|--------|----|------|
| Score | | | | | | | | | 10 | | | | 0 | | |
| FIRST DOWNS | | | | | | | | | 4 | | | | 3 | | |
| RUSHES-YARDS (NE | ET) | | | | | | | | 9-27 | | | | 15-56 | 6 | |
| PASSING YDS (NET |) | | | | | | | | 39 | | | | 0 | | |
| Passes Cmp-Att-Int | | | | | | | | | 5-8-0 | | | | 0-1-0 |) | |
| TOTAL OFFENSE PI | AYS-YA | RDS | | | | | | | 17-66 | | | | 16-56 | 6 | |
| Fumble Returns-Yards | S | | | | | | | | 0-0 | | | | 0-0 | | |
| Punt Returns-Yards | | | | | | | | | 1-3 | | | | 0-0 | | |
| Kickoff Returns-Yards | 5 | | | | | | | | 0-0 | | | | 0-0 | | |
| Interception Returns- | /ards | | | | | | | | 0-0 | | | | 0-0 | | |
| Punts (Number-Avg) | | | | | | | | | 2-31.5 | | | | 2-41.0 | C | |
| Fumbles-Lost | | | | | | | | | 0-0 | | | | 0-0 | | |
| Penalties-Yards | | | | | | | | | 1-5 | | | | 2-10 | | |
| Possession Time | | | | | | | | | 06:50 | | | | 08:10 |) | |
| Third-Down Conversion | ons | | | | | | | | 2 of 4 | | | | 0 of 3 | 3 | |
| Fourth-Down Convers | ions | | | | | | | | 0 of 0 | | | | 0 of 1 | l | |
| Red-Zone Scores-Cha | ances | | | | | | | | 0-0 | | | | 0-0 | | |
| | ARM | IY WES | ST POIN | IT | | | | | | NA\ | /Υ | | | | |
| Rushing | No. | Gain | Loss | Net | TD | Lg | Avg | Rushing | No. | Gain | Loss | Net | TD | Lg | Avg |
| Bryson Daily | 6 | 22 | 0 | 22 | 0 | 11 | 3.7 | Tai Lavatai | 7 | 35 | 0 | 35 | 0 | 8 | 5.0 |
| Tyrell Robinson | 1 | 5 | 0 | 5 | 0 | 5 | 5.0 | Alex Tecza | 7 | 24 | 0 | 24 | 0 | 6 | 3.4 |
| Jakobi Buchanan | 1 | 0 | 0 | 0 | 0 | 0 | 0.0 | Xavier Arline | 1 | 0 | 3 | -3 | 0 | 0 | -3.0 |
| Kanye Udoh | 1 | 0 | 0 | 0 | 0 | 0 | 0.0 | | | | | | | | |
| Passing | C-A- | I Y | ds 1 | ΓD | Lon | g | Sack | Passing | C-A- | I Y | ′ds [·] | ГD | Long | I | Sack |
| Bryson Daily | 5-8-0 | 0 3 | 39 | 1 | 14 | | 0 | Xavier Arline | 0-1-0 |) | 0 | 0 | 0 | | 0 |
| Receiving | TAR | No. | Yards | S YA | C | TD | Long | Receiving | TAR | No. | Yards | S YA | AC 1 | TD | Long |
| Casey Reynolds | 4 | 2 | 22 | 2 | 2 | 0 | 14 | Nathan Kent | 1 | 0 | 0 | (|) | 0 | 0 |
| Tobi Olawole | 1 | 1 | 9 | 1 | | 0 | 9 | | | | | | | | |
| Tyson Riley | 1 | 1 | 4 | C |) | 1 | 4 | | | | | | | | |

| 1 | 1 | 4 | 6 | 0 | 4 |
|--------|-------|-------|-------|------|-----|
| No | . Yds | Avg | Long | In20 | ΤВ |
| 2 | 63 | 31.5 | 37 | 2 | 0 |
| N | о. | Yards | TD | Lo | ong |
| | 1 | 3 | 0 | | 3 |
| N | о. | Yards | TD | Lo | ong |
| U | IA-A | Total | Sacks | | TFL |
| : | 2-4 | 6 | 0.0 | | 0.0 |
| : | 2-3 | 5 | 0.0 | | 0.0 |
| | 1-1 | 2 | 0.0 | | 0.0 |
| | 1-1 | 2 | 0.0 | | 0.0 |
| g Play | | | | | |

Qtr Time Scoring Play

Ay'Jaun Marshall

Tyrell Robinson Kick Returns

Punting Cooper Allan Punt Returns

Tackles Leo Lowin Kalib Fortner Austin Hill Jimmy Ciarlo

2nd 14:19 Army - #32 T.Riley 4 yd pass from #13 B.Daily (#15 Q.Maretzki kick), 12-65, 07:13

2nd 00:00 Army - #15 Q.Maretzki 47 yd FG, 7-34, 01:05





3rd Quarter

#6 E.Warren kickoff 61 yards to the Army04 #27 M.Johnson return 1 yard to the Army05 fumbled by #27 M.Johnson at Army05 recovered by Army #27 M.Johnson at Army05, End Of Play.

| 1 | Army | West Po | int drive starts at 15:00 | |
|---|------|---------|---|-----|
| | 1-10 | Army05 | Shotgun #13 B.Daily rush middle for 4 yards gain to the Army09 (#44 C.Ramos). | |
| 2 | 2-6 | Army09 | Shotgun #26 K.Udoh rush middle for 14 yards gain to the Army23 (#18 R.Lane; #11 E.Gibbons), 1ST DOWN. | R11 |
| | 1-10 | Army23 | Shotgun #26 K.Udoh rush middle for 2 yards gain to the Army25 (#94 J.Reed). | |
| 2 | 2-8 | Army25 | Shotgun #13 B.Daily rush right for 10 yards gain to the Army35 (#54 W.HARBOUR; #44 C.Ramos), 1ST DOWN. | R12 |
| | 1-10 | Army35 | Shotgun #13 B.Daily rush right for 3 yards gain to the Army38 (#97 C.Cromwell; #7 M.Williams Jr.). | |
| 2 | 2-7 | Army38 | PENALTY Army False Start (#60 C.Finucane) 5 yards from Army38 to Army33. NO PLAY. | |
| 2 | 2-12 | Army33 | Shotgun #13 B.Daily rush middle for 6 yards gain to the Army39 (#7 M.Williams Jr.). | |
| : | 3-6 | Army39 | Shotgun #13 B.Daily pass incomplete short left to #21 T.Robinson. | |
| 4 | 4-6 | Army39 | #38 C.Allan punt 28 yards to the Navy33. | |
| | | | 7 plays, 34 yards, 04:29 | |
| | | | arts at 10:31 | |
| | 1-10 | Navy33 | Shotgun #1 T.Lavatai pass complete short right to #22 E.Heidenreich for 1 yard loss to the Navy32 (#7 J.Ciarlo; #26 | |
| | | | Q.Hammonds). | |
| | | | Shotgun #1 T.Lavatai rush middle for 2 yards gain to the Navy34 (#53 K.Fortner). | |
| | | | #1 T.Lavatai pass incomplete short left to #87 J.Umbarger. | |
| 4 | 4-9 | Navy34 | #90 R.Riethman punt 51 yards to the Army15 #21 T.Robinson return 0 yards to the Army15 (#92 R.Fry; #87 J.Umbarger). | |
| | | | 3 plays, 1 yards, 01:38 | |
| | | | int drive starts at 08:53 | |
| | | | Shotgun #3 A.Marshall rush right for 7 yards gain to the Army22 (#35 L.Pirris; #44 C.Ramos). | |
| | | | Shotgun #33 J.Buchanan rush middle for 2 yards gain to the Army24 (#97 C.Cromwell). | - |
| | 3-1 | | Shotgun #13 B.Daily rush left for 2 yards gain to the Army26 (#11 E.Gibbons), 1ST DOWN. | R13 |
| | | | Shotgun #26 K.Udoh rush middle for 14 yards gain to the Army40 (#31 X.MCDONALD; #44 C.Ramos), 1ST DOWN. | R14 |
| | | | Shotgun #33 J.Buchanan rush middle for 4 yards gain to the Army44 (#97 C.Cromwell; #44 C.Ramos). | |
| 2 | 2-6 | Army44 | Shotgun #13 B.Daily rush middle for 4 yards gain to the Army48 (#31 X.MCDONALD). | |

#31 X.MCDONALD injured on the play.

- Army48 Shotgun #26 K.Udoh rush middle for 10 yards gain to the Navy42 (#18 R.Lane; #7 M.Williams Jr.), 1ST DOWN. 3-2 R15
- 1-10 Navy42 Shotgun #13 B.Daily rush middle for 3 yards gain to the Navy39 (#44 C.Ramos; #97 C.Cromwell).
- Navy39 Shotgun #13 B.Daily rush middle for 1 yard gain to the Navy38 (#44 C.Ramos). 2-7
- Navy38 Shotgun #13 B.Daily pass incomplete deep left to #87 C.Reynolds broken up by #7 M.Williams Jr.. 3-6
- Navy38 #38 C.Allan punt 27 yards to the Navy11. 4-6

10 plays, 47 yards, 06:00

- Navy drive starts at 02:53
- 1-10 Navy11 Shotgun #1 T.Lavatai rush middle for 1 yard gain to the Navy12 (#7 J.Ciarlo; #53 K.Fortner).
- Shotgun #1 T.Lavatai pass complete short left to #82 N.Kent for 9 yards to the Navy21 (#4 J.Moore), 1ST DOWN. P6 2-9 Navy12 R7
- 1-10 Navy21 Shotgun #1 T.Lavatai rush middle for 25 yards gain to the Navy46 (#26 Q.Hammonds), 1ST DOWN.

#75 S.Glover injured on the play.

- 1-10 Navy46 Shotgun #1 T.Lavatai pass complete short right to #46 A.Tecza for 5 yards to the Army49 (#52 A.Hill).
- Shotgun #1 T.Lavatai pass complete short right to #87 J.Umbarger for 9 yards to the Army40 (#2 B.Nicolas-Paul), out of P8 2-5 Army49 bounds, 1ST DOWN.

(00:07) Timeout by Nav.

1-10 Army40 #1 T.Lavatai rush middle for 3 yards gain to the Army37 (#4 J.Moore; #95 K.Lewis).

| | | Time | | 1st D | owns | | Conve | ersions | | | |
|-----------------|-------|-------|---|-------|------|---|-------|---------|---------|----------|-----------|
| Summary | Score | Poss | R | Р | Х | Т | 3rd | 4td | Rushing | Passing | Penalties |
| Army West Point | 0 | 10:29 | 5 | 0 | 0 | 5 | 2-4 | 0-0 | 15-86 | 0-2-0-0 | 1-5 |
| Navy | 0 | 04:31 | 1 | 2 | 0 | 3 | 0-1 | 0-0 | 4-31 | 4-5-0-22 | 0-0 |





| THIRD QUARTER | | | | | | | | | Army | | | | Navy | | |
|------------------------|--------|--------|--------|------|------|----|------|-----------------|--------|------|-------|-----|--------|----|------|
| Score | | | | | | | | | 0 | | | | 0 | | |
| FIRST DOWNS | | | | | | | | | 5 | | | | 3 | | |
| RUSHES-YARDS (NE | T) | | | | | | | | 15-86 | | | | 4-31 | | |
| PASSING YDS (NET) | | | | | | | | | 0 | | | | 22 | | |
| Passes Cmp-Att-Int | | | | | | | | | 0-2-0 | | | | 4-5-0 | | |
| TOTAL OFFENSE PL | AYS-YA | RDS | | | | | | | 17-86 | | | | 9-53 | | |
| Fumble Returns-Yards | | | | | | | | | 0-0 | | | | 0-0 | | |
| Punt Returns-Yards | | | | | | | | | 1-0 | | | | 0-0 | | |
| Kickoff Returns-Yards | | | | | | | | | 1-1 | | | | 0-0 | | |
| Interception Returns-Y | ards | | | | | | | | 0-0 | | | | 0-0 | | |
| Punts (Number-Avg) | | | | | | | | | 2-27.5 | | | | 1-51.0 |) | |
| Fumbles-Lost | | | | | | | | | 1-0 | | | | 0-0 | | |
| Penalties-Yards | | | | | | | | | 1-5 | | | | 0-0 | | |
| Possession Time | | | | | | | | | 10:29 | | | | 04:31 | | |
| Third-Down Conversion | าร | | | | | | | | 2 of 4 | | | | 0 of 1 | | |
| Fourth-Down Conversion | ons | | | | | | | | 0 of 0 | | | | 0 of 0 |) | |
| Red-Zone Scores-Char | nces | | | | | | | | 0-0 | | | | 1-1 | | |
| | ARN | IY WES | ST POI | T | | | | | | NAV | Υ | | | | |
| Rushing | No. | Gain | Loss | Net | TD | Lg | Avg | Rushing | No. | Gain | Loss | Net | TD | Lg | Avg |
| Kanye Udoh | 4 | 40 | 0 | 40 | 0 | 14 | 10.0 | Tai Lavatai | 4 | 31 | 0 | 31 | 0 | 25 | 7.8 |
| Bryson Daily | 8 | 33 | 0 | 33 | 0 | 10 | 4.1 | | | | | | | | |
| Ay'Jaun Marshall | 1 | 7 | 0 | 7 | 0 | 7 | 7.0 | | | | | | | | |
| Jakobi Buchanan | 2 | 6 | 0 | 6 | 0 | 4 | 3.0 | | | | | | | | |
| Passing | C-A- | I Y | ds | TD | Long | g | Sack | Passing | C-A- | I Y | ds 1 | D | Long | | Sack |
| Bryson Daily | 0-2-0 | 0 | 0 | 0 | 0 | | 0 | Tai Lavatai | 4-5-0 |) 2 | 22 | 0 | 9 | | 0 |
| Receiving | TAR | No. | Yards | 5 Y. | AC | TD | Long | Receiving | TAR | No. | Yards | YA | | TD | Long |
| Tyrell Robinson | 1 | 0 | 0 | | 0 | 0 | 0 | Jayden Umbarger | 2 | 1 | 9 | 3 | } | 0 | 9 |
| Casey Reynolds | 1 | 0 | 0 | | 0 | 0 | 0 | Nathan Kent | 1 | 1 | 9 | З | } | 0 | 9 |
| | | | | | | | | | | | | | | | |

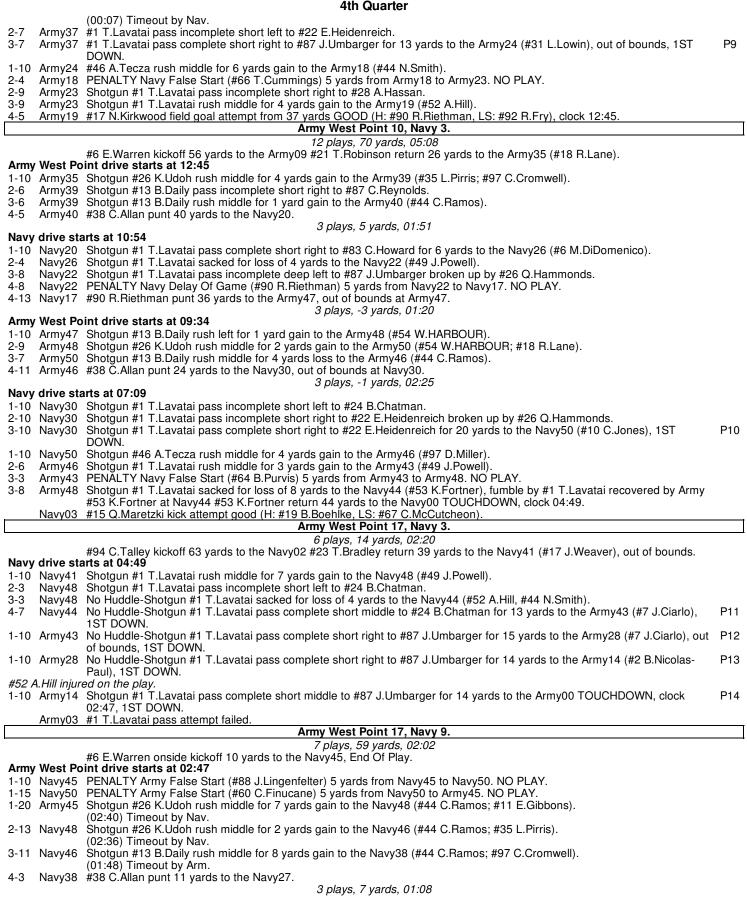
| Punting | No. | Yds | Avg | Long | In20 | тв |
|---------------------|------|-----|-------|-------|------|-----|
| Cooper Allan | 2 | 55 | 27.5 | 28 | 1 | 0 |
| Punt Returns | No. | | Yards | TD | Lo | ong |
| Tyrell Robinson | 1 | | 0 | 0 | | 0 |
| Kick Returns | No. | | Yards | TD | Lo | ong |
| Markel Johnson | 1 | | 1 | 0 | | 1 |
| Tackles | UA-A | 1 | Total | Sacks | 5 | TFL |
| Jabari Moore | 1-1 | | 2 | 0.0 | | 0.0 |
| Jimmy Ciarlo | 0-2 | | 2 | 0.0 | | 0.5 |
| Kalib Fortner | 1-1 | | 2 | 0.0 | | 0.0 |
| Quindrelin Hammonds | 1-1 | | 2 | 0.0 | | 0.5 |
| Qtr Time Scoring Pl | ay | | | | | |

| Passing | C-A-I | Ŷ | ′ds | TD | Long | Sack |
|--------------------|-------|-----|-------|------|-------|------|
| Tai Lavatai | 4-5-0 | : | 22 | 0 | 9 | 0 |
| Receiving | TAR | No. | Yard | s YA | с тр | Long |
| Jayden Umbarger | 2 | 1 | 9 | 3 | 0 | 9 |
| Nathan Kent | 1 | 1 | 9 | 3 | 0 | 9 |
| Alex Tecza | 1 | 1 | 5 | 9 | 0 | 5 |
| Eli Heidenreich | 1 | 1 | -1 | 3 | 0 | 0 |
| Punting | No. | Yds | Avg | Lon | g In2 | 0 ТВ |
| Riley Riethman | 1 | 51 | 51.0 | 51 | 1 | 0 |
| Punt Returns | No. | | Yards | Т | D | Long |
| | | | | | | |
| Kick Returns | No. | | Yards | т | D | Long |
| | | | | | | |
| Tackles | UA-A | 1 | Total | S | acks | TFL |
| Colin Ramos | 2-5 | | 7 | | 0.0 | 0.0 |
| Clay Cromwell | 1-3 | | 4 | | 0.0 | 0.0 |
| Mbiti Williams Jr. | 1-2 | | 3 | | 0.0 | 0.0 |
| Eavan Gibbons | 1-1 | | 2 | | 0.0 | 0.0 |
| | | | | | | V-H |





4th Quarter



POWERED BY genius sports



Navy

11

09:33

Navy drive starts at 01:39

- 1-10 Navy27 No Huddle-Shotgun #1 T.Lavatai rush middle for 9 yards gain to the Navy36 (#31 L.Lowin; #52 A.Hill).
- 2-1 Navy36 No Huddle-Shotgun #1 T.Lavatai pass complete deep middle to #22 E.Heidenreich for 28 yards to the Army36 (#7 J.Ciarlo; P15 #26 Q.Hammonds), 1ST DOWN.
- 1-10 Army36 No Huddle-Shotgun #1 T.Lavatai pass incomplete deep left to #24 B.Chatman broken up by #6 M.DiDomenico.
- 2-10 Army36 No Huddle-Shotgun #1 T.Lavatai pass complete short right to #22 E.Heidenreich for 9 yards to the Army27 (#6 M.DiDomenico; #53 K.Fortner).
- 3-1 Army27 No Huddle-Shotgun #1 T.Lavatai pass complete short right to #87 J.Umbarger for 10 yards to the Army17 (#2 B.Nicolas-Paul), out of bounds, 1ST DOWN.
- 1-10 Army17 No Huddle-Shotgun #1 T.Lavatai pass complete short left to #24 B.Chatman for 11 yards to the Army06 (#26 P17 Q.Hammonds), 1ST DOWN.
- 1-G Army06 No Huddle-Shotgun #1 T.Lavatai pass incomplete short left to #24 B.Chatman.

0

9

- 2-G Army06 Shotgun #1 T.Lavatai pass incomplete short middle to #22 E.Heidenreich.
- 3-G Army06 Shotgun #1 T.Lavatai pass complete short right to #46 A.Tecza for 4 yards to the Army02 (#53 K.Fortner).
- 4-G Armý02 Shotgun #1 T.Lavatai rush middle for 1 yard gain to the Army01 (#97 D.Miller). The previous play is under review. The ruling on the field stands. 10 plays, 72 yards, 01:36

Army West Point drive starts at 00:03

1-10 Army01 Shotgun #13 B.Daily sacked for loss of 1 yard to the Army00 (#35 L.Pirris). #35 L.Pirris SAFETY, clock 00:00. Army West Point 17. Navy 11.

0

| | | Ainiy west Foint 17, Navy 11. | | | | | | | | | | | | |
|-----------------|-------|-------------------------------|---|-------|------|---|-------|---------|---------|---------|-----------|--|--|--|
| | | 1 plays, -1 yards, 00:03 | | | | | | | | | | | | |
| | | Time | | 1st D | owns | | Conve | ersions | | | | | | |
| Summary | Score | Poss | R | Р | Х | т | 3rd | 4td | Rushing | Passing | Penalties | | | |
| Army West Point | 7 | 05:27 | 0 | 0 | 0 | 0 | 0-3 | 0-0 | 9-20 | 0-1-0-0 | 2-10 | | | |

9

3-8

1-2

10-18

12-21-0-157

3-15





| FOURTH QUARTER | | | | | | | | | | Army | | | | Nav | у | |
|-------------------------|--------|------|--------|------|-------|------|------|---|-----------------|--------|-------|---------|-------|-------|-------|------|
| Score | | | | | | | | | | 7 | | | | 11 | | |
| FIRST DOWNS | | | | | | | | | | 0 | | | | 9 | | |
| RUSHES-YARDS (NET) |) | | | | | | | | | 9-20 | | | | 10-1 | 8 | |
| PASSING YDS (NET) | | | | | | | | | | 0 | | | | 157 | , | |
| Passes Cmp-Att-Int | | | | | | | | | | 0-1-0 | | | | 12-21 | -0 | |
| TOTAL OFFENSE PLA | YS-YAF | DS | | | | | | | | 10-20 | | | | 31-1 | 75 | |
| Fumble Returns-Yards | | | | | | | | | | 1-44 | | | | 0-0 | | |
| Punt Returns-Yards | | | | | | | | | | 0-0 | | | | 0-0 | | |
| Kickoff Returns-Yards | | | | | | | | | | 1-26 | | | | 1-3 | 9 | |
| Interception Returns-Ya | rds | | | | | | | | | 0-0 | | | | 0-0 | | |
| Punts (Number-Avg) | | | | | | | | | | 3-25.0 | | | | 1-36 | .0 | |
| Fumbles-Lost | | | | | | | | | | 0-0 | | | | 1-1 | | |
| Penalties-Yards | | | | | | | | | | 2-10 | | | | 3-1 | 5 | |
| Possession Time | | | | | | | | | | 05:27 | | | | 09:3 | 3 | |
| Third-Down Conversions | ; | | | | | | | | | 0 of 3 | | | | 3 of | 8 | |
| Fourth-Down Conversion | าร | | | | | | | | | 0 of 0 | | | | 1 of | 2 | |
| Red-Zone Scores-Chance | ces | | | | | | | | | 0-0 | | | | 1-2 | | |
| | ARM | (WE | ST POI | T | | | | | | | NA | VY | | | | |
| Rushing | No. | Gain | Loss | Net | TD | Lg | Avg | | Rushing | No. | Gain | Loss | Net | TD | Lg | Avg |
| Kanye Udoh | 4 | 15 | 0 | 15 | 0 | 7 | 3.8 | _ | Alex Tecza | 2 | 10 | 0 | 10 | 0 | 6 | 5.0 |
| Bryson Daily | 5 | 10 | 5 | 5 | 0 | 8 | 1.0 | | Tai Lavatai | 8 | 24 | 16 | 8 | 0 | 9 | 1.0 |
| Passing | C-A-I | Y | ′ds í | TD | Lon | g | Sack | | Passing | C | -A-I | A-I Yds | | Lo | ng | Sack |
| Bryson Daily | 0-1-0 | | 0 | 0 | 0 | | 1 | | Tai Lavatai | 12 | -21-0 | 157 | 1 | 2 | 3 | 3 |
| Receiving | TAR | No. | Yards | s YA | C | TD | Long | | Receiving | TA | R No. | Yards | YA | AC | TD | Long |
| Casey Reynolds | 1 | 0 | 0 | C |) | 0 | 0 | _ | Jayden Umbarger | 6 | 5 | 66 | 2 | 9 | 1 | 15 |
| | | | | | | | | | Eli Heidenreich | 6 | 3 | 57 | 1 | 1 | 0 | 28 |
| | | | | | | | | | Brandon Chatman | 6 | 2 | 24 | ę |) | 0 | 13 |
| | | | | | | | | | Cody Howard | 1 | 1 | 6 | 1 | | 0 | 6 |
| Punting | No. | Yds | Avg | Lor | ng | In20 | тв | | Punting | No | Yds | Avg | Lor | ng | In20 | тв |
| Cooper Allan | 3 | 75 | 25.0 | 40 |) | 0 | 0 | - | Riley Riethman | 1 | 36 | 36.0 | 36 | 6 | 0 | 0 |
| Punt Returns | No. | | Yards | • | TD | L | .ong | | Punt Returns | Ν | o. | Yards | | TD | L | .ong |
| Kick Returns | No. | | Yards | • | TD | L | .ong | | Kick Returns | N | o. | Yards | • | TD | L | .ong |
| Tyrell Robinson | 1 | | 26 | | 0 | | 26 | - | Tyler Bradley | | | 39 | | 0 | | 39 |
| Tackles | UA-A | 1 | Total | : | Sacks | 6 | TFL | | Tackles | UA-A | | Total | Sacks | | s TFL | |
| Austin Hill | 1-2 | | 3 | | 0.5 | | 0.5 | _ | Colin Ramos | | 2-3 | 5 | | 0.0 | | 1.0 |
| | | | | | | | | | | | | | | | | |

| Jackson Powell | 3-0 | 3 | 1.0 | 1.0 | Luke Pirris | 1-2 | 3 | 1.0 | 1.0 | | |
|---|-----|---|-----|-----|---------------|-----|---|-----|-----|--|--|
| Jimmy Ciarlo | 2-1 | 3 | 0.0 | 0.0 | Clay Cromwell | 0-2 | 2 | 0.0 | 0.0 | | |
| Kalib Fortner | 2-1 | 3 | 1.0 | 1.0 | Rayuan Lane | 1-1 | 2 | 0.0 | 0.0 | | |
| Qtr Time Scoring Play | | | | | | | | | | | |
| 4th 12:45 Navy - #17 N.Kirkwood 37 yd FG, 12-70, 05:08 | | | | | | | | | | | |
| 4th 04:49 Army - #53 K.Fortner 44 yd fumble return (#15 Q.Maretzki kick), 02:20 | | | | | | | | | | | |
| 4th 02:47 Navy - #87 J.Umbarger 14 yd pass from #1 T.Lavatai (#22 E.Heidenreich pass from #1 T.Lavatai failed), 7-59, 02:02 | | | | | | | | | | | |
| 4th 00:00 Navy - #35 L.Pirris SAFETY, 00:03 | | | | | | | | | | | |

