

SCORE BY QUARTERS

Team	1st	2nd	3rd	4th	Total
UTEP	7	0	0	0	7
Nebraska	7	23	7	3	40

SCORING SUMMARY

Qtr	Time	Scoring Play	V-H
1st	09:00	NEB - #23 D.Dowdell 5 yd rush (#30 T.Alvano kick), 12-72, 05:54	0-7
1st	02:24	UTEP - #5 K.Thomas 38 yd pass from #9 S.Locklear (#36 B.Flabiano kick), 3-63, 00:42	7-7
2nd	10:29	NEB - #9 T.Robinson SAFETY, 00:19	7-9
2nd	10:04	NEB - #18 I.Neyor 59 yd pass from #15 D.Raiola (#30 T.Alvano kick), 2-59, 00:18	7-16
2nd	05:34	NEB - #22 G.Ervin Jr. 3 yd rush (#30 T.Alvano kick), 8-63, 03:45	7-23
2nd	00:02	NEB - #4 J.Banks 21 yd pass from #15 D.Raiola (#30 T.Alvano kick), 9-59, 02:03	7-30
3rd	05:34	NEB - #22 G.Ervin Jr. 1 yd rush (#30 T.Alvano kick), 11-73, 05:04	7-37
4th	09:22	NEB - #30 T.Alvano 20 yd FG, 17-87, 09:26	7-40

TIME DETAILS

Kickoff time: 02:36 PM End of Game: 05:53 PM Total elapsed: 03:17

OFFICIALS

Referee: Chris Coyte Umpire: James Shaw II Linesman: Kristopher Loving Sr. Line judge: Rudy Studd Back judge: Josh Dascher Field judge: Raymond Daniel Side judge: Matt Kukar Center judge: Mike Stumberg Replay Official: Rick Nelson

WEATHER

Weather: Sunny 86 F Wind: South West 8 mph





FULL GAME

UTEP

RUSHING	No.	Gain	Loss	Net	TD	Lg	Avg
Jevon Jackson	10	39	7	32	0	13	3.2
Skyler Locklear	4	20	5	15	0	11	3.8
Cade McConnell	2	12	0	12	0	10	6.0
Corey Wren	4	11	9	2	0	9	0.5
Kam Thomas	1	2	0	2	0	2	2.0
Jaden Smith	1	0	1	-1	0	0	-1.0
Shay Smith	2	0	6	-6	0	0	-3.0
Totals:	24	84	28	56	0	13	2.3

PASSING		C-A	- I	Yds	TD	L	ong	Sack
Skyler Locklear		11-1	7-1	115	1		38	0
Cade McConnell		3-7	-1	20	0		11	0
Shay Smith		2-2	-0	14	0		11	1
	Totals:	16-2	6-2	149	1		38	1
RECEIVING		TAR	No.	Yard	s Y	AC	TD	Long
Kam Thomas		11	7	71	4	10	1	38
Jaden Smith		5	4	33		9	0	21
Trey Goodman		4	2	26		8	0	14
Joshua Dye		1	1	11		6	0	11
Marcus Vinson		1	1	5		3	0	5
Ashton Nickelberry		2	1	3		3	0	3
Kenny Odom		1	0	0		0	0	0
Ezell Jolly		1	0	0		0	0	0
	Totals:	26	16	149	. 6	69	1	38

PUNTING			No.	Yds	Avg	Lo	ng	In20	тв
Adam Jacklin			6	235	39.2	4	1	1	0
	Tot	als:	6	235	39.2	4	1	1	0
RETURNS	Punt			ł	Kickof	f	Ir	nterce	pt
	No	Yds	Lg	No	Yds	Lg	No	Yds	Lg
Kam Thomas	1	29	29	2	30	18	0	0	0
Kenny Odom	0	0	0	1	18	18	0	0	0
Totals:	1	29	29	3	48	18	0	0	0

FIELD GOALS	Qtr	Time		Dist	R	esult
KICKOFFS	No.	Yard	s .	Avg	тв	OB
Joe Bowman	3	181		60.3	0	0
ALL-PURPOSE	Rush	Rcv	KR	PR	IR	Total
Kam Thomas	2	71	30	29	0	132
Jevon Jackson	32	0	0	0	0	32

NEBRASKA

RUSHING			No.	G	ain	Loss	N	let	Т) L	g	Avg
Emmett Johnson			8	7	71	0	7	71	0	4	2	8.9
Dante Dowdell			8	Ę	55	0	5	55	1	1	2	6.9
Rahmir Johnson			11	5	50	0	5	50	0	1	3	4.5
Gabe Ervin Jr.			6	2	24	0	2	24	2	1	1	4.0
Heinrich Haarberg			2		8	0		8	0		3	4.0
Maurice Mazzccua Jr.			5		9	1		8	0		5	1.6
Kenneth Williams			1		5	0		5	0		5	5.0
Kwinten Ives			3		5	1		4	0		5	1.3
Jalyn Gramstad			1		2	0		2	0		2	2.0
Mekhi Nelson			1		2	0		2	0		2	2.0
Dylan Raiola			1		0	6		2 -6	0		-	-6.0
Dylan haiola	Tota	le:	47		31	8		23	3		, 2	-0.0 4.7
PASSING	TULA	15.		-A-		Yds		23 D		ong		ack
Dylan Raiola			-	-27		238		2	1	59	Г	1
Heinrich Haarberg			-	-5-	-	35		0		12		0
Jalyn Gramstad				-3-		11		0		11		0
TEAM				-1-0		0		0		0		0
	Tot	als:		-36		284	_	2 2		59		1
RECEIVING	101	a15.	TA			Yard		2 Y 4		TD	1	.ong
Isaiah Neyor			8		6	121			7	1	T	. 5 9
Jahmal Banks			4		4	61		-	2	1		21
Janiran Bonner			3		4	26		2		0		14
Carter Nelson			3	_	3	20			2			14
Thomas Fidone II					3	1				0		
			5		3				9			2
Luke Lindenmeyer			1		-		12		9	0		12
Alex Bullock					1	12			2	0		12
Roman Mangini			1		1	11)	0		11
Jacory Barney Jr.			1		1	10			2	0		10
Emmett Johnson			1		1	5			3	0		5
Keelan Smith			2		1	4)	0		4
Jaylen Lloyd			2		0	0		(0		0
Rahmir Johnson			1		0	0		(0		0
Nate Boerkircher			1		0	0		(0		0
Quinn Clark			1	_	0	0		(0		0
PUNTING	101	als:	35 No		25 Yds	284 Avg		12		2 In2	0	59 TB
Brian Buschini			2	- 	97	48.5	- -	Lo	-	1		0
Bhan Buschini	Tat	als:	_	_	97	48.5	_	5		1		0
RETURNS	101	ais. Pui	1	1		Kicko		5	3 	Inte		
ne i Univo	No	Yd	-	a	No	Yds		.g	N		ds	Lg
Isaiah Garcia-Castaneda	3	25	-	у 3	0	0	1	-9 0	0	1	0	0
Jacory Barney Jr.	0	0	_)	3	75		0 35	0		0	0
Malcolm Hartzog Jr.	0	0)	0	0		0	1		0	0
Rahmir Stewart	0	0)	0	0		0	1		8	18
	-	-			-	-	_	-				
Totals:	3	25			3	75	13	35	2	I _	8	18
FIELD GOALS			Q		-	ime	-	Dis		1		ult
Tristan Alvano			41			9:22	1	20			iO	DD
KICKOFFS			No			ards	-	٩vg	1	тв	_	OB
John Hohl			7			24		50.6		2		1
ALL-PURPOSE			Ru	sh	Ro	v K	R	PI	R	IR	T	otal
Isaiah Neyor			()	12	21 C)	0)	0		121
Jacory Barney Jr.			()	1	0 7	5	0)	0		85



Jaden Smith	-1	33	0	0	0	32
Trey Goodman	0	26	0	0	0	26
FUMBLES						

2	Emmett Johnson	71	5	0	0	0	76
6	Jahmal Banks	0	61	0	0	0	61

FUMBLES UTEP - None Nebraska - Dante Dowdell 1-1





FULL GAME	UTEP	NEB
FIRST DOWNS	12	30
Rushing	5	11
Passing	7	14
Penalty	0	5
NET YARDS RUSHING	56	223
Rushing Attempts	24	47
Average Per Rush	2.3	4.7
Rushing Touchdowns	0	3
Yards Gained Rushing	84	231
Yards Lost Rushing	28	8
NET YARDS PASSING	149	284
Completions-Attempts-Int	16-26-2	25-36-0
Average Per Attempt	5.7	7.9
Average Per Completion	9.3	11.4
Passing Touchdowns	1	2
TOTAL OFFENSE YARDS	205	507
Total offense plays	50	83
Average Gain Per Play	4.1	6.1
Fumbles: Number-Lost	0-0	1-1
Penalties: Number-Lost	9-76	3-35
PUNTS-YARDS	6-235	2-97
Average Yards Per Punt	39.2	48.5
Net Yards Per Punt	35.2	34
Inside 20	1	1
50+ Yards	0	1
Touchbacks	0 2	0
Fair catch KICKOFF-YARDS	3-181	7-424
Average Yards Per Kickoff	60.3	60.6
Net Yards Per Kickoff	35.3	41.4
Touchbacks		
Fair Catch Yards	0	2
	0	5
Punt returns: Number-Yards-TD	1-29-0	3-25-0
Average Per Return	29.0	8.3
Kickoff returns: Number-Yds-TD	3-48-0	3-75-0
Average Per Return	16.0	25.0
Interceptions: Number-Yds-TD	0-0-0	2-18-0
Fumble Returns: Number-Yds-TD	0-0-0	0-0-0
Miscellaneous Yards	0	0
Possession Time	21:28	38:32
1st Quarter	04:24	10:36
2nd Quarter	04:45	10:15
3rd Quarter	06:08	08:52
4th Quarter	06:11	08:49
Third-Down Conversions	3-10	11-17
Fourth-Down Conversions	0-0	0-2
Red-Zone Scores-Chances	0-0	4-5
Touchdowns	0	3
Field goals	0	1
Sacks By: Number-Yards	1-6	1-4
PAT Kicks	1-1	5-5
2Pts Conversions	0-0	0-0
Field Goals	0-0	1-1
		7





FULL GAME

#	Name	Solo	Ast	Total	Sacks-Yds	TFL-Yds	FF	FR-Yds	Int-Yds	BrUp	Blks	QBH
41	Dorian Hopkins	6	10	16	0.0-0	1.0-1	0	1-0	0-0	0	0	0
6	Kory Chapman	4	6	10	0.0-0	0.0-0	0	0-0	0-0	0	0	0
9	Jaylon Shelton	6	2	8	0.0-0	0.0-0	0	0-0	0-0	0	0	0
1.	AJ Odums	6	1	7	0.0-0	0.0-0	0	0-0	0-0	1	0	0
11	Oscar Moore	2	5	7	0.0-0	0.0-0	0	0-0	0-0	0	0	0
2	Xavier Smith	3	3	6	0.0-0	0.0-0	0	0-0	0-0	1	0	0
30	Nate Dyman	5	0	5	0.0-0	0.0-0	0	0-0	0-0	0	0	0
22	Josiah Allen	3	1	4	0.0-0	1.0-1	0	0-0	0-0	0	0	0
32	Devin Goree	3	0	3	0.0-0	0.0-0	0	0-0	0-0	0	0	0
19	Landon Hullaby	3	0	3	0.0-0	0.0-0	1	0-0	0-0	0	0	0
3	Sione Tonga'uiha	2	1	3	1.0-6	1.0-6	0	0-0	0-0	0	0	0
5	Tray Dunson	1	2	3	0.0-0	0.0-0	0	0-0	0-0	0	0	0
7	KD Johnson	1	2	3	0.0-0	0.0-0	0	0-0	0-0	0	0	0
0	Maurice Westmoreland	1	1	2	0.0-0	0.0-0	0	0-0	0-0	0	0	2
15	Bryton Thompson	1	1	2	0.0-0	0.0-0	0	0-0	0-0	0	0	0
4	Dillion Williams	1	1	2	0.0-0	0.0-0	0	0-0	0-0	0	0	0
26	Lantz Russell	1	1	2	0.0-0	0.0-0	0	0-0	0-0	0	0	0
44	Jalen Rayam	1	0	1	0.0-0	0.0-0	0	0-0	0-0	0	0	0
50	Tevita Tafuna	1	0	1	0.0-0	0.0-0	0	0-0	0-0	0	0	0
53	Ivan Escobar	1	0	1	0.0-0	0.0-0	0	0-0	0-0	0	0	0
24	Jaime Guerrero	0	1	1	0.0-0	0.0-0	0	0-0	0-0	0	0	0
36	Ekow Taylor	0	1	1	0.0-0	0.0-0	0	0-0	0-0	0	0	0
10	Hunter Rapolla	0	1	1	0.0-0	0.0-0	0	0-0	0-0	0	0	0
69	Joey Lightfoot	0	1	1	0.0-0	0.0-0	0	0-0	0-0	0	0	0
33	Kyran Duhon	0	1	1	0.0-0	0.0-0	0	0-0	0-0	0	0	0
	Totals	52	42	94	1.0-6	3.0-8	1	1-0	0-0	2	0	2

NEBRASKA

#	Name	Solo	Ast	Total	Sacks-Yds	TFL-Yds	FF	FR-Yds	Int-Yds	BrUp	Blks	QBH
7	Malcolm Hartzog Jr.	5	0	5	0.0-0	0.0-0	0	0-0	1-0	0	0	0
42	Mikai Gbayor	2	3	5	0.0-0	1.5-2	0	0-0	0-0	0	0	0
10	Vincent Shavers Jr.	2	1	3	0.0-0	0.0-0	0	0-0	0-0	0	0	0
3	Marques Buford Jr.	1	2	3	0.0-0	0.0-0	0	0-0	0-0	1	0	0
0	Nash Hutmacher	1	2	3	0.0-0	1.0-1	0	0-0	0-0	0	0	0
9	Ty Robinson	2	0	2	0.0-0	2.0-8	0	0-0	0-0	0	0	0
48	MJ Sherman	2	0	2	0.0-0	0.0-0	0	0-0	0-0	0	0	0
17	Willis McGahee IV	2	0	2	0.0-0	0.0-0	0	0-0	0-0	0	0	0
32	Rahmir Stewart	2	0	2	0.0-0	0.0-0	0	0-0	1-18	0	0	0
58	Mason Goldman	2	0	2	1.0-4	1.0-4	0	0-0	0-0	0	0	0
18	Princewill Umanmielen	1	1	2	0.0-0	0.5-1	0	0-0	0-0	0	0	0
8	DeShon Singleton	1	1	2	0.0-0	0.0-0	0	0-0	0-0	0	0	0
56	Stefon Thompson	1	1	2	0.0-0	0.0-0	0	0-0	0-0	1	0	0
5	John Bullock	0	2	2	0.0-0	0.0-0	0	0-0	0-0	0	0	0
50	Noah Bustard	0	2	2	0.0-0	0.0-0	0	0-0	0-0	0	0	0
47	Gage Stenger	1	0	1	0.0-0	0.0-0	0	0-0	0-0	0	0	0
1	Jimari Butler	1	0	1	0.0-0	0.0-0	0	0-0	0-0	0	0	0
39	Taveon Thompson	1	0	1	0.0-0	0.0-0	0	0-0	0-0	0	0	0
81	Ismael Smith Flores	1	0	1	0.0-0	1.0-4	0	0-0	0-0	0	0	0
24	Derek Branch	1	0	1	0.0-0	0.0-0	0	0-0	0-0	0	0	0
22	Maverick Noonan	1	0	1	0.0-0	1.0-5	0	0-0	0-0	0	0	0
94	Aidan Flege	1	0	1	0.0-0	0.0-0	0	0-0	0-0	0	0	0
6	Tommi Hill	0	1	1	0.0-0	0.0-0	0	0-0	0-0	0	0	0
2	Isaac Gifford	0	1	1	0.0-0	0.0-0	0	0-0	0-0	0	0	0





16 Elijah Jeudy		0	1	1	0.0-0	0.5-2	0	0-0	0-0	0	0	0
11 Cameron Lenhardt		0	1	1	0.0-0	0.5-1	0	0-0	0-0	0	0	0
25 Jeremiah Charles		0	1	1	0.0-0	0.0-0	0	0-0	0-0	0	0	0
59 Grant Buda		0	1	1	0.0-0	0.0-0	0	0-0	0-0	0	0	0
37 Donovan Jones		0	1	1	0.0-0	0.0-0	0	0-0	0-0	0	0	0
	Totals	31	22	53	1.0-4	9.0-28	0	0-0	2-18	2	0	0





UTEP			NEBRA	SKA	
Pos	##	OFFENSE	Pos	##	OFFENSE
WR	1	Goodman, Trey	RB	14	Johnson, Rahmir
WR	2	Gardere, Javoni	QB	15	Raiola, Dylan
RB	4	Jackson, Jevon	WR	16	Bonner, Janiran
WR	5	Thomas, Kam	WR	18	Neyor, Isaiah
OL	50	Smith, Brennan	TE	24	Fidone II, Thomas
OC	53	Escobar, Ivan	WR	4	Banks, Jahmal
OL	58	Toney, Jaquan	OL	51	Evans, Justin
OL	59	Pitts III, Otis	OL	54	Benhart, Bryce
OL	65	Wright, Isaiah	OL	56	Mazzccua, Micah
TE	82	Vinson, Marcus	OL	66	Scott, Ben
QB	9	Locklear, Skyler	OL	69	Corcoran, Turner
Pos	##	DEFENSE	Pos	##	DEFENSE
DE	0	Westmoreland, Maurice	DL	0	Hutmacher, Nash
CB	1	Odums, AJ	LB	1	Butler, Jimari
S	11	Moore, Oscar	DB	2	Gifford, Isaac
S	2	Smith, Xavier	DB	3	Buford Jr., Marques
DT	3	Tonga'uiha, Sione	LB	42	Gbayor, Mikai
DE	32	Goree, Devin	LB	48	Sherman, MJ
LB	44	Rayam, Jalen	LB	5	Bullock, John
LB	5	Dunson, Tray	DB	6	Hill, Tommi
DB	6	Chapman, Kory	DB	7	Hartzog Jr., Malcolm
DL	7	Johnson, KD	DB	8	Singleton, DeShon
CB	9	Shelton, Jaylon	DL	9	Robinson, Ty

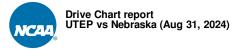
UTEP

0-Nickelberry, Ashton, 10-Rapolla, Hunter, 11-McConnell, Cade, 15-Wren, Corey, 15-Thompson, Bryton, 17-Jones, Jaylin, 19-Hullaby, Landon, 22-Jolly, Ezell, 22-Allen, Josiah, 24-Guerrero, Jaime, 26-Russell, Lantz, 28-Jones, Brandon, 28-Dye, Joshua, 29-Jacklin, Adam, 3-Smith, Jaden, 30-Dyman, Nate, 33-Duhon, Kyran, 35-Taylor-Barrocks, Kofi, 36-Taylor, Ekow, 36-Flabiano, Buzz, 37-Tejada, Angelo, 4-Williams, Dillion, 40-Bibler, Chase, 41-Hopkins, Dorian, 42-Hall, Jake, 43-Lopez, Julian, 50-Tafuna, Tevita, 6-Odom, Kenny, 60-Immediato, Joseph, 69-Lightfoot, Joey, 7-Smith, Shay, 75-Camacho Jr., Juan, 90-Coker, Ashton, 92-Warren, Quinzavious, 97-Bowman, Joe

Nebraska

10-Shavers Jr., Vincent, 10-Haarberg, Heinrich, 11-Lenhardt, Cameron, 12-Doss, Jaidyn, 13-Garcia-Castaneda, Isaiah, 13-Buschini, Brian, 14-Sanders, Amare, 15-Wright, Ceyair, 16-Jeudy, Elijah, 17-McGahee IV, Willis, 17-Barney Jr., Jacory, 18-Umanmielen, Princewill, 19-Lloyd, Jaylen, 19-Gramstad, Jalyn, 21-Johnson, Emmett, 21-Bootle II, Dwight, 22-Noonan, Maverick, 22-Ervin Jr., Gabe, 23-Dowdell, Dante, 24-Branch, Derek, 25-Williams, Kenneth, 25-Charles, Jeremiah, 26-Mangini, Roman, 26-Bretz, Koby, 28-Ives, Kwinten, 29-Nelson, Carter, 29-Buford, Mario, 30-Genatone, Vincent, 30-Alvano, Tristan, 32-Stewart, Rahmir, 33-Mazzccua Jr., Maurice, 34-Tarver Jr., Larry, 34-Liebentritt, Barret, 35-Nelson, Mekhi, 35-Barnes, D'Andre, 36-Closman, Blake, 37-Jones, Donovan, 39-Thompson, Taveon, 40-Turner, Brice, 40-Bauer, Rowdy, 41-Brown, Elliott, 44-Van Poppel, Riley, 44-Lindenmeyer, Luke, 46-Schutt, Connor, 47-Stenger, Gage, 47-Flynt, Ian, 48-Echternach, Cayden, 49-King, Danny, 50-Davidson, Landen, 50-Bustard, Noah, 52-Rogers, Dylan, 53-Hoffken, David, 54-Bower, Jacob, 55-Jackson, Vincent, 56-Thompson, Stefon, 58-Goldman, Mason, 59-Buda, Grant, 62-Sledge, Sam, 63-Brix, Grant, 67-Mancino, Joey, 70-Fennessy, Nolan, 71-Hood, Jacob, 72-Pyle, Gibson, 73-Ruggeroli, Xander, 74-Knutson, Brock, 75-Knaak, Tyler, 76-Maciejczak, Jason, 79-Seagren, Grant, 81-Smith Flores, Ismael, 81-Miller, Hayes, 82-Ingwerson, Eric, 84-Bullock, Alex, 85-Smith, Keelan, 86-Rollins, AJ, 87-Boerkircher, Nate, 88-McMorris, Isaiah, 89-Clark, Quinn, 90-Williams, James, 90-Hohl, John, 93-Wallin, Kai, 94-Flege, Aidan, 96-Witucki, Camden, 96-Black, Leslie, 97-Davis, Keona, 99-Parrott, Dylan





UTEP

	ĺ		Drive Started			Drive Ende	ed	Cons	umed
Team	Qtr	Spot	Time	Obtained	Spot	Time	How lost	PI - Yds	TOP
UTEP	1st	UTEP35	09:00	Kickoff	UTEP34	06:35	Punt	31	02:25
UTEP		UTEP37	03:06	Downs	NEB00	02:24	*TOUCHDOWN	3 - 63	00:42
UTEP		UTEP16	01:17	Punt	UTEP22	14:50	Punt	3 - 6	01:27
UTEP	2nd	UTEP03	10:48	Fumble	UTEP00	10:29	*SAFETY	23	00:19
UTEP		UTEP25	10:04	Kickoff	UTEP27	09:19	Punt	3 - 2	00:45
UTEP		UTEP16	05:27	Kickoff	UTEP43	02:05	Interception	7 - 27	03:22
UTEP	3rd	UTEP25	15:00	Kickoff	UTEP41	10:38	Punt	8 - 16	04:22
UTEP		UTEP25	05:34	Kickoff	NEB49	03:48	Punt	7 - 26	01:46
UTEP	4th	UTEP21	09:14	Kickoff	UTEP46	05:38	Interception	8 - 25	03:36
UTEP		UTEP27	04:31	Downs	UTEP31	03:03	Punt	3 - 4	01:28
UTEP		UTEP40	00:59	Punt	UTEP50	00:00	End of half	3 - 10	00:59
UTEP			Q1	Q2	Q3	Q4	H1	H2	Total
Time of pos	ssession		04:24	04:45	06:08	06:11	09:09	12:19	21:28
3rd down c	onversions		0-2	0-2	1-3	2-3	0-4	3-6	3-10
Average fie	eld position		UTEP29	UTEP15	UTEP25	UTEP29	UTEP22	UTEP28	UTEP25
4th down c	onversions		0-0	0-0	0-0	0-0	0-0	0-0	0-0

NEBRASKA

			Drive Sta	rted		Drive End	ed	Cons	umed
Team	Qtr	Spot	Time	Obtained	Spot	Time	How lost	PI - Yds	TOP
NEB	1st	NEB28	14:54	Kickoff	UTEP00	09:00	*TOUCHDOWN	12 - 72	05:54
NEB		NEB29	06:35	Punt	UTEP37	03:06	Downs	7 - 34	03:29
NEB		NEB35	02:17	Kickoff	NEB40	01:17	Punt	3 - 5	01:00
NEB	2nd	NEB50	14:50	Punt	UTEP03	10:48	Fumble	7 - 47	04:02
NEB		NEB41	10:22	Kickoff	UTEP00	10:04	*TOUCHDOWN	2 - 59	00:18
NEB		NEB37	09:19	Punt	UTEP00	05:34	*TOUCHDOWN	8 - 63	03:45
NEB		NEB41	02:05	Interception	UTEP00	00:02	*TOUCHDOWN	9 - 59	02:03
NEB	3rd	NEB27	10:38	Punt	UTEP00	05:34	*TOUCHDOWN	11 - 73	05:04
NEB		NEB11	03:48	Punt	UTEP02	09:22	*FIELD GOAL	17 - 87	09:26
NEB	4th	UTEP40	05:38	Interception	UTEP27	04:31	Downs	5 - 13	01:07
NEB		NEB30	03:03	Punt	NEB36	00:59	Punt	3 - 6	02:04
Nebraska				Q1 Q2	Q3	Q4	H1	H2	Total
Time of po	ssession		1	0:36 10:1	5 08:52	08:49	20:51	17:41	38:32
3rd down o	conversions	s 3-5		3-5 4-5	4-5	0-2	7-10	4-7	11-17
Average fi	eld position	I	N	EB31 NEB4	42 NEB19	NEB45	NEB37	NEB32	NEB35
4th down o	onversions	;		0-1 0-0	0-0	0-1	0-1	0-1	0-2





			Drive Start	ed		Drive E	nded	Consur	ned
Team	Qtr	Spot	Time	Obtained	Spot	Time	How lost	PI - Yds	TOP
NEB	1st	NEB28	14:54	Kickoff	UTEP00	09:00	*TOUCHDOWN	12 - 72	05:54
UTEP		UTEP35	09:00	Kickoff	UTEP34	06:35	Punt	31	02:25
NEB		NEB29	06:35	Punt	UTEP37	03:06	Downs	7 - 34	03:29
UTEP		UTEP37	03:06	Downs	NEB00	02:24	*TOUCHDOWN	3 - 63	00:42
NEB		NEB35	02:17	Kickoff	NEB40	01:17	Punt	3 - 5	01:00
UTEP		UTEP16	01:17	Punt	UTEP22	14:50	Punt	3 - 6	01:27
NEB	2nd	NEB50	14:50	Punt	UTEP03	10:48	Fumble	7 - 47	04:02
UTEP		UTEP03	10:48	Fumble	UTEP00	10:29	*SAFETY	23	00:19
NEB		NEB41	10:22	Kickoff	UTEP00	10:04	*TOUCHDOWN	2 - 59	00:18
UTEP		UTEP25	10:04	Kickoff	UTEP27	09:19	Punt	3 - 2	00:45
NEB		NEB37	09:19	Punt	UTEP00	05:34	*TOUCHDOWN	8 - 63	03:45
UTEP		UTEP16	05:27	Kickoff	UTEP43	02:05	Interception	7 - 27	03:22
NEB		NEB41	02:05	Interception	UTEP00	00:02	*TOUCHDOWN	9 - 59	02:03
UTEP	3rd	UTEP25	15:00	Kickoff	UTEP41	10:38	Punt	8 - 16	04:22
NEB		NEB27	10:38	Punt	UTEP00	05:34	*TOUCHDOWN	11 - 73	05:04
UTEP		UTEP25	05:34	Kickoff	NEB49	03:48	Punt	7 - 26	01:46
NEB		NEB11	03:48	Punt	UTEP02	09:22	*FIELD GOAL	17 - 87	09:26
UTEP	4th	UTEP21	09:14	Kickoff	UTEP46	05:38	Interception	8 - 25	03:36
NEB		UTEP40	05:38	Interception	UTEP27	04:31	Downs	5 - 13	01:07
UTEP		UTEP27	04:31	Downs	UTEP31	03:03	Punt	3 - 4	01:28
NEB		NEB30	03:03	Punt	NEB36	00:59	Punt	3 - 6	02:04
UTEP		UTEP40	00:59	Punt	UTEP50	00:00	End of half	3 - 10	00:59




1st Quarter

UTEF	P wins toss	and defers; NEB will receive; UTE will defend North end-zone. (15:00) #97 J.Bowman kickoff 65 yards to the NEB00, Touchback PENALTY UTEP Offside offsetting NEB Personal Foul offsetting. NO PLAY.	
		(15:00) #97 J.Bowman kickoff 56 yards to the NEB09 #17 J.Barney Jr. return 19 yards to the NEB28 (#6 K.Chapman; #24 J.Guerrero).	
Nebra	aska driv	e starts at 14:54	
	NEB28 NEB34	(14:44) No Huddle #14 R.Johnson rush right for 6 yards gain to the NEB34 (#11 O.Moore). (14:27) No Huddle #15 D.Raiola pass complete short right to #24 T.Fidone II caught at NEB32, for 2 yards to the NEB36	
	NEB36 I Ravam ir	(#9 J.Shelton; #3 S.Tonga'uiha). (13:50) No Huddle-Shotgun #23 D.Dowdell rush middle for 2 yards gain to the NEB38 (#44 J.Rayam), 1ST DOWN. njured on the play.	R1
1-10	NEB38 NEB43	(13:12) No Huddle #23 D.Dowdell rush middle for 5 yards gain to the NEB43 (#6 K.Chapman; #41 D.Hopkins). (12:37) No Huddle-Shotgun #15 D.Raiola pass complete short left to #17 J.Barney Jr. caught at NEB41, for 10 yards to the UTEP47 (#32 D.Goree), 1ST DOWN.	P2
1-10	UTEP47	(11:51) No Huddle-Shotgun #15 D.Raiola pass complete short middle to #16 J.Bonner caught at NEB47, for 7 yards to the UTEP40 (#41 D.Hopkins).	
2-3 3-3		(11:31) No Huddle-Shotgun #15 D.Raiola pass incomplete deep left to #18 I.Neyor thrown to UTEP00. (11:31) No Huddle-Shotgun #23 D.Dowdell rush right for 5 yards gain to the UTEP35 (#2 X.Smith; #41 D.Hopkins), 1ST DOWN.	R3
1-10	UTEP35	(10:56) No Huddle-Shotgun #15 D.Raiola pass incomplete short middle to #24 T.Fidone II thrown to UTEP35 QB hurried by #0 M.Westmoreland.	
2-15		PÉNALTY NEB False Start (#54 B.Benhart) 5 yards from UTEP35 to UTEP40. NO PLAY. (10:52) No Huddle-Shotgun #15 D.Raiola pass complete short left to #17 J.Barney Jr. caught at UTEP40, for 16 yards to the UTEP24, End Of Play PENALTY NEB Pass Interference (#24 T.Fidone II) 15 yards from UTEP40 to NEB45. NO PLAY. (10:31) No Huddle-Shotgun #15 D.Raiola pass complete short left to #4 J.Banks caught at UTEP38, for 19 yards to the	
		UTEP36 (#9 J.Shelton). (09:54) No Huddle-Shotgun #15 D.Raiola pass complete short middle to #18 I.Neyor caught at UTEP24, for 16 yards to the	P4
		UTEP20 (#9 J.Shelton), 1ST DOWN. (09:08) No Huddle-Shotgun #15 D.Raiola pass incomplete deep left to #18 I.Neyor thrown to UTEP20, 1ST DOWN,	X5
		PENALTY UTEP Offside declined UTEP Pass Interference (#9 J.Shelton) 15 yards from UTEP20 to UTEP05, 1ST DOWN. NO PLAY.	7.0
1-G		(09:00) No Huddle-Shotgun #23 D.Dowdell rush middle for 5 yards gain to the UTEP00 TOUCHDOWN, clock 09:00. #30 T.Alvano kick attempt good (H: #13 B.Buschini, LS: #96 C.Witucki).	
		UTEP 0, Nebraska 7.	
		12 plays, 72 yards, 05:54	
		(09:00) #90 J.Hohl kickoff 61 yards to the UTEP04, out of bounds at UTEP04.	
		(08:59) PENALTY UTEP False Start (#59 O.Pitts III) 5 yards from UTEP35 to UTEP30. NO PLAY.	
2-13	UTEP30 UTEP32	(09:00) No Huddle-Shotgun #9 S.Locklear rush left for 2 yards gain to the UTEP32 (#3 M.Buford Jr.; #5 J.Bullock). (08:34) No Huddle-Shotgun #9 S.Locklear pass complete short left to #82 M.Vinson caught at UTEP34, for 5 yards to the UTEP37 (#42 M.Gbayor; #6 T.Hill).	
3-8	UTEP37	PENALTY UTEP False Start (#50 B.Smith) 5 yards from UTEP37 to UTEP32. NO PLAY. (07:32) Timeout by UTE.	
		(07:32) No Huddle-Shotgun #9 S.Locklear pass complete short left to #5 K.Thomas caught at UTEP27, for 2 yards to the UTEP34 (#0 N.Hutmacher; #42 M.Gbayor).	
4-11	UTEP34	(06:46) #29 A.Jacklin punt 41 yards to the NEB25 #13 I.Garcia-Castaneda return 4 yards to the NEB29 (#6 K.Chapman; #22 J.Allen).	
Nahu	aalka alubu	3 plays, -1 yards, 02:25	
	NEB29	e starts at 06:35 (06:35) No Huddle-Shotgun #23 D.Dowdell rush middle for 12 yards gain to the NEB41 (#41 D.Hopkins), 1ST DOWN.	R6
	NEB41	(06:02) No Huddle-Shotgun #23 D.Dowdell rush right for 4 yards gain to the NEB45 (#9 J.Shelton).	110
	NEB45	(05:34) No Huddle-Shotgun #23 D.Dowdell rush right for 10 yards gain to the UTEP45 (#5 T.Dunson; #11 O.Moore), 1ST DOWN.	R7
1-10 2-4		(04:55) No Huddle-Shotgun #14 R.Johnson rush middle for 6 yards gain to the UTEP39 (#11 O.Moore; #5 T.Dunson). (04:26) No Huddle-Shotgun #14 R.Johnson rush right for 2 yards gain to the UTEP37 (#0 M.Westmoreland; #7 K.Johnson).	
3-2	UTEP37	(03:46) No Huddle-Shotgun #15 D.Raiola pass complete short left to #24 T.Fidone II caught at UTEP40, for 3 yards loss to the UTEP40, out of bounds at UTEP40.	
4-5	UTEP40	(03:14) Timeout by UTE. (03:14) No Huddle-Shotgun #15 D.Raiola pass complete short middle to #18 I.Neyor caught at UTEP38, for 3 yards to the UTEP37 (#6 K.Chapman), TURNOVER ON DOWNS.	
	د	7 plays, 34 yards, 03:29	
		Ints at 03:06 (03:06) No Huddle-Shotgun #9 S.Locklear pass complete short right to #1 T.Goodman caught at UTEP44, for 12 yards to the UTEP49 (#7 M.Hartzog Jr.), 1ST DOWN.	P1
	UTEP49 NEB38	(02:33) No Huddle-Shotgun #4 J.Jackson rush left for 13 yards gain to the NEB38 (#7 M.Hartzog Jr.), 1ST DOWN. (02:24) No Huddle-Shotgun #9 S.Locklear pass complete deep right to #5 K.Thomas caught at NEB05, for 38 yards to the	R2 P3
	NEB03	NEB00 TOUCHDOWN, člock 02:24, 1ST DOWN. #36 B.Flabiano kick attempt good (H: #11 C.McConnell, LS: #37 A.Tejada).	
		UTEP 7, Nebraska 7.	

(02:24) #97 J.Bowman kickoff 65 yards to the NEB00 #17 J.Barney Jr. return 35 yards to the NEB35 (#9 J.Shelton). Nebraska drive starts at 02:17

1-10 NEB35 (02:16) No Huddle-Shotgun #15 D.Raiola pass incomplete short right to #24 T.Fidone II thrown to NEB43.

POWERED BY **Senius sports**



- 2-10 NEB35 (02:07) No Huddle-Shotgun #21 E.Johnson rush middle for 5 yards gain to the NEB40 (#5 T.Dunson).
- 3-5 NEB40 (01:32) No Huddle-Shotgun #15 D.Raiola pass incomplete deep left to #19 J.Lloyd thrown to UTEP33.
- 4-5 NEB40 (01:25) #13 B.Buschini punt 44 yards to the UTEP16 fair catch by #5 K.Thomas at UTEP16. 3 plays, 5 yards, 01:00

UTEP drive starts at 01:17

1-10 UTEP16 (01:17) No Huddle-Shotgun #9 S.Locklear pass complete short left to #3 J.Smith caught at UTEP14, for 2 yards to the UTEP18 (#2 I.Gifford; #5 J.Bullock).

- 2-8 UTEP18 (00:41) No Huddle-Shotgun #4 J.Jackson rush left for 3 yards loss to the UTEP15 (#16 E.Jeudy; #42 M.Gbayor).
- 3-11 UTEP15 (00:00) No Huddle-Shotgun #9 S.Locklear rush middle for 7 yards gain to the UTEP22 (#42 M.Gbayor) PENÁLTY UTEP Holding declined.

		Time		1st D	owns		Conve	ersions			
Summary	Score	Poss	R	Р	Х	Т	3rd	4td	Rushing	Passing	Penalties
UTEP	7	04:24	1	2	0	3	0-2	0-0	4-19	5-5-0-59	3-25
Nebraska	7	10:36	4	2	1	7	3-5	0-1	11-62	7-11-0-54	2-20



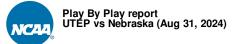


FIRST QUARTER								U [.]	ΓΕΡ				NEB		
Score									7				7		
FIRST DOWNS									3				7		
RUSHES-YARDS (NE	ET)							4	-19				11-62	2	
PASSING YDS (NET)							:	59				54		
Passes Cmp-Att-Int								5	-5-0				7-11-()	
TOTAL OFFENSE PI	LAYS-YAF	RDS						9	-78				22-11	6	
Fumble Returns-Yard	s							()-0				0-0		
Punt Returns-Yards								()-0				1-4		
Kickoff Returns-Yards	3							()-0				2-54		
Interception Returns-	Yards							()-0				0-0		
Punts (Number-Avg)								1-	41.0				1-44.0)	
Fumbles-Lost								()-0				0-0		
Penalties-Yards								3	-25				2-20		
Possession Time								04	1:24				10:36	6	
Third-Down Conversion	ons							0	of 2				3 of 5	5	
Fourth-Down Convers	ions							0	of 0				0 of 1		
Red-Zone Scores-Cha	ances							()-0				1-1		
		UTI	EP						I	NEBR	ASKA				
Rushing	No.	Gain	Loss	Net	TD I	Lg	Avg	Rushing	No.	Gain	Loss	Net	TD	Lg	Ave
Jevon Jackson	2	13	3	10	0	13	5.0	Dante Dowdell	7	43	0	43	1	12	6.1
Skyler Locklear	2	9	0	9	0	7	4.5	Rahmir Johnson	3	14	0	14	0	6	4.7
								Emmett Johnson	1	5	0	5	0	5	5.0
Passing	C-A-I	۲	/ds T	D	Long	S	ack	Passing	C-A	- I	Yds	TD	Long	g	Sack
Skyler Locklear	5-5-0		59 ⁻	1	38		0	Dylan Raiola	7-11	-0	54	0	19		0
Receiving	TAR	No.	Yards	YAC	C TD	L	ong	Receiving	TAR	No.	Yards	YA	AC 1	TD	Long
Kam Thomas	2	2	40	12	1		38	Isaiah Neyor	3	2	19	Ę	5	0	16
Trey Goodman	1	1	12	5	0		12	Thomas Fidone II	4	2	-1	4	1	0	2
Marcus Vinson	1	1	5	3	0		5	Jahmal Banks	1	1	19	2	2	0	19
Jaden Smith	1	1	2	4	0		2	Jacory Barney Jr.	1	1	10	1	2	0	10
Punting	No.	Yds	Avg	Long	j Inž	20	тв	Punting	No.	Yds	Avg	Lor	ng	In20	тв
Adam Jacklin	1	41	41.0	41	C)	0	Brian Buschini	1	44	44.0	44	1	1	0
Punt Returns	No.		Yards	T	D	Lon	ng	Punt Returns	Ν	о.	Yards		TD	L	.ong
							-	Isaiah Garcia-Castaneo	da	1	4		0		4
Kick Returns	No.		Yards	T	D	Lon	ng	Kick Returns	No.		Yards		TD	L	ong
							-	Jacory Barney Jr.	2		54		0		35
Tackles	UA-A	4	Total	S	acks	Т	FL	Tackles	UA	-A	Total	;	Sacks		TFL
Jaylon Shelton	4-1		5		0.0		0.0	Mikai Gbayor	1-:		4		0.0		0.5
Dorian Hopkins	2-2		4		0.0		0.0	John Bullock	0-		2		0.0		0.0
Kory Chapman	1-3		4		0.0		0.0	Malcolm Hartzog Jr.	2-		2		0.0		0.0
Oscar Moore	1-2		3		0.0		0.0	Elijah Jeudy	0-		1		0.0		0.5
Qtr Time Scoring								,,							V-H
1st 09:00 NEB - #2	-	all 5 vo	trush (#20		no kick)	12-7	2 05.54								0-7
101 00.00 NLD #42		u o yu	10311 (#30	, iiva	110 KIGK)	, ı ∠ -/	L, UU.U4								0-7



2nd Quarter

4-4	UTEP22	(14:57) #29 A.Jacklin punt 41 yards to the NEB37 #13 I.Garcia-Castaneda return 13 yards to the NEB50 (#6 K.Chapman).	
Nebr	aska driv	3 plays, 6 yards, 01:27 e starts at 14:50	
	NEB50	(14:47) No Huddle-Shotgun #14 R.Johnson rush left for 3 yards gain to the UTEP47 (#3 S.Tonga'uiha). (14:15) No Huddle-Shotgun #14 R.Johnson rush middle for 3 yards gain to the UTEP44 (#30 N.Dyman).	
3-4	UTEP44	(13:47) No Huddle-Shotgun #14 R.Johnson rush left for 2 yards gain to the UTEP42 (#30 N.Dyman).	
4-2	UTEP42	(13:07) No Huddle-Shotgun #15 D.Raiola pass complete short middle to #18 I.Neyor caught at UTEP38, for 4 yards to the UTEP38 (#30 N.Dyman) PENALTY UTEP Offside (#6 K.Chapman) 5 yards from UTEP42 to UTEP37, 1ST DOWN. NO PLAY.	X8
		(12:38) No Huddle-Shotgun #14 R.Johnson rush middle for 5 yards gain to the UTEP32 (#41 D.Hopkins). (12:13) No Huddle-Shotgun #15 D.Raiola pass complete short left to #18 I.Neyor caught at UTEP21, for 14 yards to the	P9
1-10	UTEP18	UTEP18 (#22 J.Allen), 1ST DOWN. (11:37) No Huddle-Shotgun #14 R.Johnson rush middle for 3 yards gain to the UTEP15 (#6 K.Chapman; #41 D.Hopkins).	
		(10:55) No Huddle-Shotgun #23 D.Dowdell rush middle for 12 yards gain to the UTEP03 fumbled by #23 D.Dowdell at UTEP03 forced by #19 L.Hullaby recovered by UTEP #41 D.Hopkins at UTEP03, End Of Play. 7 plays, 47 yards, 04:02	
		arts at 10:48 (10:47) No Huddle-Shotgun #9 S.Locklear pass incomplete short right to #5 K.Thomas thrown to UTEP20.	
		(10:43) No Huddle-Shotgun #4 J.Jackson rush middle for 3 yards loss to the UTEP00 (#9 T.Robinson). #9 T.Robinson SAFETY, clock 10:29.	
		UTEP 7, Nebraska 9.	
		<i>2 plays, -3 yards, 00:19</i> (10:29) #97 J.Bowman kickoff 60 yards to the NEB20 #17 J.Barney Jr. return 21 yards to the NEB41 (#1 A.Odums; #41	
Nebr	aska driv	D.Hopkins). e starts at 10:22	
	NEB41	(10:22) No Huddle-Shotgun #15 D.Raiola pass incomplete short middle to #18 I.Neyor thrown to UTEP45 broken up by #1 A.Odums.	
2-10	NEB41	(10:13) No Huddle-Shotgun #15 D.Raiola pass complete deep right to #18 I.Neyor caught at UTEP21, for 59 yards to the UTEP00 TOUCHDOWN, clock 10:04, 1ST DOWN.	P10
·	UTEP03	#30 T.Alvano kick attempt good (H: #13 B.Buschini, LS: #96 C.Witucki).	1
		UTEP 7, Nebraska 16. 2 plays, 59 yards, 00:18	
) drivo etc	(10:04) #90 J.Hohl kickoff 45 yards to the UTEP20 fair catch by #43 J.Lopez at UTEP20.	
		(10:03) No Huddle-Shotgun #11 C.McConnell pass incomplete short right to #5 K.Thomas thrown to UTEP25 broken up by #56 S.Thompson.	
		(09:57) No Huddle-Shotgun #11 C.McConnell rush right for 2 yards gain to the UTEP27 (#18 P.Umanmielen). (09:31) No Huddle-Shotgun #11 C.McConnell pass incomplete deep left to #6 K.Odom thrown to NEB40 broken up by #3	
4-8	UTEP27	M.Buford Jr (09:26) #29 A.Jacklin punt 36 yards to the NEB37 fair catch by #13 I.Garcia-Castaneda at NEB37. <i>3 plays, 2 yards, 00:45</i>	
		e starts at 09:19	
	NEB37	(09:18) No Huddle-Shotgun #15 D.Raiola pass incomplete deep right to #19 J.Lloyd thrown to UTEP23 broken up by #2 X.Smith.	
	NEB37 NEB44	(09:11) No Huddle #21 E.Johnson rush right for 7 yards gain to the NEB44 (#6 K.Chapman; #2 X.Smith). (08:37) No Huddle-Shotgun #22 G.Ervin Jr. rush middle for 4 yards gain to the NEB48 (#32 D.Goree), 1ST DOWN.	R11
1-10	NEB48	(08:09) No Huddle-Shotgun #22 G.Ervin Jr. rush left for 0 yards to the NEB48 (#6 K.Chapman).	
	NEB48	(07:38) No Huddle-Shotgun #15 D.Raiola pass complete short middle to #16 J.Bonner caught at NEB48, for 5 yards to the UTEP47 (#30 N.Dyman).	
3-5	UTEP47	(06:54) No Huddle-Shotgun #21 E.Johnson rush left for 42 yards gain to the UTEP05 (#6 K.Chapman), 1ST DOWN. (06:10) Timeout by UTE. (06:10) Timeout by NEB.	R12
1-G	UTEP05	(06:09) No Huddle-Shotgun #15 D.Raiola pass complete short right to #24 T.Fidone II caught at UTEP08, for 2 yards to	
2-G		the UTEP03 (#2 X.Smith). (05:38) No Huddle-Shotgun #22 G.Ervin Jr. rush middle for 3 yards gain to the UTEP00 TOUCHDOWN, clock 05:34. #30 T.Alvano kick attempt good (H: #13 B.Buschini, LS: #96 C.Witucki).	
		UTEP 7, Nebraska 23.	
		<i>8 plays, 63 yards, 03:45</i> (05:34) #90 J.Hohl kickoff 61 yards to the UTEP04 #5 K.Thomas return 12 yards to the UTEP16 (#47 G.Stenger).	
		arts at 05:27 (05:27) No Huddle-Shotgun #4 J.Jackson rush middle for 2 yards gain to the UTEP18 (#48 M.Sherman).	
		(04:53) No Huddle-Shotgun #11 C.McConnell pass complete short left to #5 K.Thomas caught at UTEP22, for 11 yards to the UTEP29 (#7 M.Hartzog Jr.), 1ST DOWN.	P4
		(04:33) No Huddle-Shotgun #11 C.McConnell pass complete short left to #5 K.Thomas caught at UTEP35, for 5 yards to the UTEP34 (#7 M.Hartzog Jr.).	_
2-5 1-10	UTEP34 UTEP44	(04:15) No Huddle-Shotgun #11 C.McConnell rush left for 10 yards gain to the UTEP44 (#48 M.Sherman), 1ST DOWN. (03:48) No Huddle-Shotgun #11 C.McConnell rush left for 1 yard gain to the UTEP45, out of bounds at UTEP45 PENALTY UTEP Holding (#65 I.Wright) 10 yards from UTEP44 to UTEP34. NO PLAY.	R5
1-20	UTEP34	(03:15) No Huddle-Shotgun #11 C.McConnell pass complete short right to #5 K.Thomas caught at UTEP32, for 4 yards to the UTEP38 (#3 M.Buford Jr.).	
2-16 3-11	UTEP38 UTEP43	(02:51) No Huddle-Shotgun #4 J.Jackson rush middle for 5 yards gain to the UTEP43 (#3 M.Buford Jr.; #0 N.Hutmacher). (02:10) No Huddle-Shotgun #11 C.McConnell pass intercepted by #7 M.Hartzog Jr. at NEB41, End Of Play. 7 plays, 27 yards, 03:22	
		POWERED BY genius sports	



Nebra	aska drive	e starts at 02:05	
1-10	NEB41	(02:04) No Huddle-Shotgun #15 D.Raiola sacked for loss of 6 yards to the NEB35 (#3 S.Tonga'uiha).	
2-16	NEB35	(01:58) No Huddle-Shotgun #14 R.Johnson rush middle for 4 yards gain to the NEB39 (#41 D.Hopkins; #11 O.Moore). (01:13) Timeout by NEB.	
3-12	NEB39	(01:12) No Huddle-Shotgun #15 D.Raiola pass complete short middle to #18 I.Neyor caught at UTEP47, for 15 yards to the UTEP46 (#2 X.Smith), 1ST DOWN.	P13
#2 X.	Smith injui	red on the play.	
1-10	UTEP46	(00:56) No Huddle-Shotgun #15 D.Raiola pass incomplete short right to #14 R.Johnson thrown to UTEP31 QB hurried by #0 M.Westmoreland.	
2-10	UTEP46	(00:51) No Huddle-Shotgun #15 D.Raiola pass complete short left to #4 J.Banks caught at UTEP38, for 8 yards to the UTEP38 (#1 A.Odums).	
3-2	UTEP38	(00:30) No Huddle-Shotgun #14 R.Johnson rush left for 3 yards gain to the UTEP35 (#32 D.Goree), 1ST DOWN.	R14
1-10	UTEP35	(00:18) No Huddle-Shotgun #15 D.Raiola pass complete short middle to #16 J.Bonner caught at UTEP24, for 14 yards to the UTEP21 (#41 D.Hopkins), 1ST DOWN.	P15
1-10	UTEP21	(00:07) No Huddle-Shotgun #15 D.Raiola pass incomplete, Spike.	
2-10	UTEP21	(00:08) No Huddle-Shotgun #15 D.Raiola pass complete deep right to #4 J.Banks caught at UTEP00, for 21 yards to the UTEP00 TOUCHDOWN, clock 00:02, 1ST DOWN.	P16
	ITTERAS		

UTEP03 #30 T.Alvano kick attempt good (H: #13 B.Buschini, LS: #96 C.Witucki). UTEP 7, Nebraska 30.

9 plays, 59 yards, 02:03

(00:02) #90 J.Hohl kickoff 65 yards to the UTEP00 #5 K.Thomas return 18 yards to the UTEP18 (#10 V.Shavers Jr.).

		Time		1st D	owns		Conve	ersions			
Summary	Score	Poss	R	Р	Х	т	3rd	4td	Rushing	Passing	Penalties
UTEP	0	04:45	1	1	0	2	0-2	0-0	5-16	3-7-1-20	2-15
Nebraska	23	10:15	3	5	1	9	4-5	0-0	14-85	8-12-0-138	0-0





0-23

SECOND QUARTER							U	TEP				NEB		
Score								0				23		
FIRST DOWNS								2				9		
RUSHES-YARDS (NE	ET)						5	-16				14-85	,	
PASSING YDS (NET))							20				138		
Passes Cmp-Att-Int							3	-7-1				8-12-0)	
TOTAL OFFENSE PL	LAYS-YAF	RDS					1:	2-36				26-22	3	
Fumble Returns-Yards	s							0-0				0-0		
Punt Returns-Yards								0-0				1-13		
Kickoff Returns-Yards	5						2	-30				1-21		
Interception Returns-	Yards							0-0				1-0		
Punts (Number-Avg)							2-	38.5				0-0.0		
Fumbles-Lost								0-0				1-1		
Penalties-Yards							2	2-15				0-0		
Possession Time								4:45				10:15	,	
Third-Down Conversio	ons						-	of 2				4 of 5		
Fourth-Down Convers	-						-	of 0				0 of 0		
Red-Zone Scores-Cha							-	0-0				1-2		
		UT	FP						NERR	ASKA		. –		
Rushing	No.	Gain	Loss	Net	TD L	.g Avg	Rushing	No.	Gain	Loss	Net	TD	Lg	Av
Cade McConnell	2	12	0	12		0 6.0	Emmett Johnson	2	49	0	49	0	42	24
Jevon Jackson	3	7	3	4	-	5 1.3	Rahmir Johnson	7	23	0	23	0	5	3.
	U		Ū	•	0		Dante Dowdell	1	12	0	12	0	12	12
							Gabe Ervin Jr.	3	7	0	7	1	4	2.3
Passing	C-A-I	,	Yds T	D I	Long	Sack	Passing	C-A		Yds	TD	Long	-	Sack
Cade McConnell	3-6-1		20 (11	0	Dylan Raiola	8-11		138	2	59	9	1
Skyler Locklear	0-1-0		0 0		0	0	TEAM	0-1-	-	0	0	0		0
Receiving	TAR	No.	Yards	, YAC	-	Long	Receiving	TAR	No.	Yards	-	-	TD	Long
Kam Thomas	5	3	20	12	0	11	Isaiah Neyor	4	3	88	2		1	59
	1	-			-			4	2				1	
Kenny Odom		0	0	0	0	0	Jahmal Banks			29	(21
Ashton Nickelberry	1	0	0	0	0	0	Janiran Bonner	2	2	19	8		0	14
			•			~	Thomas Fidone II	1	1	2	. 5		0	2
Punting	No.	Yds	<u> </u>	Long			Punting	No.	Yds	Avg	Lor	ng	In20	TE
Adam Jacklin	2	77	38.5	41	0									
Punt Returns	No.		Yards	TC)	Long	Punt Returns	N	-	Yards		TD	L	.ong
					_		Isaiah Garcia-Castane		1	13		0		13
Kick Returns	No.		Yards	TC		Long	Kick Returns	No.		Yards		TD		ong
Kam Thomas	2		30	0		18	Jacory Barney Jr.	1		21		0		21
Tackles	UA-A		Total		acks	TFL	Tackles	UA		Total		Sacks		TFL
Dorian Hopkins	2-3		5	C	0.0	0.0	Malcolm Hartzog Jr.	2-		2		0.0		0.0
Kory Chapman	3-2		5	C	0.0	0.0	Marques Buford Jr.	1-1		2		0.0		0.0
Nate Dyman	3-0		3	C	0.0	0.0	MJ Sherman	2-	0	2		0.0		0.0
Xavier Smith	2-1		3	C	0.0	0.0	Gage Stenger	1-0	0	1		0.0		0.0
Qtr Time Scoring	Play													V-I
2nd 10:29 NEB - #9	T.Robinso	on SA	FETY, 00:	19										0-2
2nd 10:04 NEB - #1	8 I.Neyor !	59 yd	pass from	#15 D.R	aiola (#3	30 T.Alvano ki	ick), 2-59, 00:18							0-9
2nd 05:34 NEB - #2	•	-	-		•									0-1
0		-												0.0

2nd 00:02 NEB - #4 J.Banks 21 yd pass from #15 D.Raiola (#30 T.Alvano kick), 9-59, 02:03





3rd Quarter

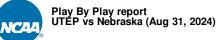
	(15:00) #90	I Hohl kick	off 65 var	ds to the l) Touch						
UTEP drive st	arts at 15:00		,									
									24 (#0 N.Hutma	cher). t at UTEP35, for	14 varde	P6
	to the UTEP	38 (#8 D.S	ingleton),	1ST DOV	ν̈́Ν.	•			5		r4 yarus	10
									8 (#1 J.Butler).			
									#42 M.Gbayor). FP48 (#7 M Ha	rtzog Jr.), out of	bounds	R7
	ÌST DÓWN.		0				, ,		,	0 //	boundo,	
									TEP43 (#9 T.Ro	binson). Inmielen; #11 C.	Landaardt)	
									Goodman thro		Lennarot).	
					NEB19	#13 ['] l.Ga	arcia-Casta	aneda retur		NEB27 (#22 J.A	Allen).	
Nebraska driv	e starts at 10	·38			8 play	/s, 16 ya	rds, 04:22					
1-10 NEB27			tgun #15	D.Raiola	bass inc	omplete	short right	t to #87 N.E	Boerkircher throw	wn to NEB35.		
2-10 NEB27									7 K.Johnson).	AD for 14 yords	to the	P17
3-4 NEB33	NEB47 (#9 J				bass col	mpiete s	non len to	#181.ivey0	or caught at NEE	340, for 14 yards	to the	PI/
1-10 NEB47	(09:25) No H	luddle-Sho	tgun #14	R.Johnso						ith), 1ST DOWN		R18
1-10 UTEP40	(08:43) No F UTEP27 (#9				bass co	mplete s	hort left to	#4 J.Banks	s caught at UTE	P27, for 13 yard	s to the	P19
1-10 UTEP27					bass col	mplete s	hort right t	o #29 C.Ne	lson caught at l	JTEP30, for 14 y	ards to the	P20
	ÙTEP13 (#0											
										Iton; #41 D.Hopl mith; #41 D.Hop		
										JTEP05, for 5 ya		P21
	UTEP02 (#1								D00 /#00 E Tay	law #15 D Tham		
										lor; #15 B.Thom TEP00 PENALT		X22
	Pass Interfer	ence (#1 A	A.Odums)	1 yard fro	m UTE	P02 to L	TEP01, 15	ST DOWN. I	NO PLAY.			
	(05:35) No F #30 T.Alvano								OUCHDOWN, cl	ock 05:34.		
012103	#50 T.Alvano	I NICK atten	iipt good (11. #15 D.			raska 37.	м <i>ј</i> .				
			<i>"</i>				ards, 05:04	l				
UTEP drive st	(05:34) #90 arts at 05:34	J.Hohl kick	off 65 yar	ds to the	JIEP00), Touch	back.					
	(05:30) No H					omplete	short left to	#5 K.Thor	nas caught at U	TEP23, for 7 ya	rds to the	
	UTEP32 (#8					ddla far	1 vordo goi	in to the LIT	ED26 (#17 \N/ N	IcGahee IV), 1S		R8
									Thomas thrown		T DOWN.	по
2-10 UTEP36	(04:47) No H	luddle-Sho	tgun #4 J	.Jackson	rush mio	ddle for	12 yards g	ain to the U	JTEP48 (#17 W.	McGahee IV), 13	ST DOWN.	R9
1-10 UTEP48 2-7 NEB49	(04:22) No F	luddle-Sho luddle-Sho	tgun #4 J.	Jackson	rush mio nass in	ddle for a	3 yards gai	to #5 K The	B49 (#32 R.Ste omas thrown to	wart). NEB00		
#55 V.Jacksor			ngun #5 O		passin	complet		10 #0 10.110		NEBOO.		
3-7 NEB49									loodman thrown	to NEB43.		
4-7 NEB49	(03:57) #29	А.Јаскііп р	unt 38 yai	ras to the			700 NER ON L 11:46 rds, 01:46					
Nebraska driv					, ,							
1-10 NEB11	(03:47) No H NEB16 (#4 E				rg pass	comple	e short lef	t to #29 C.N	Nelson caught a	t NEB07, for 5 ya	ards to the	
2-5 NEB16					rg pass	complet	e short ria	ht to #29 C	Nelson caught	at NEB12, for 2	yards to	
	the NEB18 (#30 N.Dym	nan).		01		0		0		•	
3-3 NEB18	(02:39) No F 1ST DOWN.	iuddle-Sho	tgun #21	E.Johnso	n rush n	niddle fo	r 3 yards g	jain to the N	NEB21 (#41 D.H	lopkins; #6 K.Ch	apman),	R23
1-10 NEB21		luddle-Sho	tgun #21	E.Johnso	n rush r	ight for 2	2 yards gai	n to the NE	B23 (#50 T.Tafi	una).		
2-8 NEB23						comple	e short lef	t to #44 L.L	indenmeyer cau	ughť at NEB26, f	or 12 yards	P24
	to the NEB3	5 (#30 N.D	yman), is							lankina)		
1-10 NEB35					r, rush n	nidale to	r 5 vards o	ain to the N		IODKINS).		
1-10 NEB35 2-5 NEB40	(01:00) No H (00:22) No H	luddle-Sho luddle-Sho	tgun #22 tgun #22	G.Ervin J						ums), 1ST DOW	N.	R25
	(01:00) No H (00:22) No H (12:11) Time	luddle-Sho luddle-Sho eout by UTI	tgun #22 tgun #22 E.	G.Ervin J							N.	R25
	(01:00) No H (00:22) No H	luddle-Sho luddle-Sho eout by UTI	tgun #22 tgun #22 E.	G.Ervin J							N.	R25
2-5 NEB40	(01:00) No H (00:22) No H (12:11) Time (10:13) Time	luddle-Sho luddle-Sho eout by UTI eout by UTI	otgun #22 otgun #22 E. E.	G.Ervin Ji G.Ervin Ji 1st Dow	r. rush le /ns	eft for 11	yards gai	n to the UT r sions	EP49 (#1 A.Odu	ums), 1ST DOW		
2-5 NEB40	(01:00) No H (00:22) No H (12:11) Time (10:13) Time Score	luddle-Sho luddle-Sho out by UTI out by UTI Time Poss	itgun #22 otgun #22 E. E. R	G.Ervin Ji G.Ervin Ji 1st Dow P	r. rush le /ns X	eft for 11	yards gai Convei 3rd	n to the UT rsions 4td	EP49 (#1 A.Odu Rushing	ums), 1ST DOWN Passing	Penaltie	
2-5 NEB40	(01:00) No H (00:22) No H (12:11) Time (10:13) Time	luddle-Sho luddle-Sho eout by UTI eout by UTI	otgun #22 otgun #22 E. E.	G.Ervin Ji G.Ervin Ji 1st Dow	r. rush le /ns	eft for 11	yards gai	n to the UT r sions	EP49 (#1 A.Odu	ums), 1ST DOW		





THIRD QUARTER								L	JTEP				NEE	3	
Score									0				7		
FIRST DOWNS									4				9		
RUSHES-YARDS (NE	ET)								9-21				10-4	7	
PASSING YDS (NET)								21				65		
Passes Cmp-Att-Int									2-6-0				7-8-	0	
TOTAL OFFENSE PI	AYS-YAF	RDS						1	15-42				18-11	12	
Fumble Returns-Yards	5								0-0				0-0		
Punt Returns-Yards									0-0				1-8		
Kickoff Returns-Yards	;								0-0				0-0		
Interception Returns-	/ards								0-0				0-0		
Punts (Number-Avg)								2	-39.0				0-0.	0	
Fumbles-Lost									0-0				0-0		
Penalties-Yards									1-1				0-0		
Possession Time								(06:08				08:5	2	
Third-Down Conversion	ons							1	of 3				3 of	3	
Fourth-Down Convers	ions							C) of 0				0 of	0	
Red-Zone Scores-Cha	ances								0-0				2-2		
		UTE	ΞP						SKA						
Rushing	No.	Gain	Loss	Net	TD	Lg	Avg	Rushing	No.	Gain	Loss	Net	TD	Lg	Avg
Jevon Jackson	5	19	1	18	0	12	3.6	Emmett Johnson	5	17	0	17	0	6	3.4
Skyler Locklear	2	11	5	6	0	11	3.0	Gabe Ervin Jr.	3	17	0	17	1	11	5.7
Jaden Smith	1	0	1	-1	0	0	-1.0	Rahmir Johnson	1	13	0	13	0	13	13.0
Shay Smith	1	0	2	-2	0	0	-2.0	Heinrich Haarberg	1	0	0	0	0	0	0.0
Passing	C-A-I		(ds T	D Loi		ng	Sack	Passing	C-A-I	Y	ds ⁻	TD	Lon	g	Sack
Skyler Locklear	2-6-0		21	0	14	4	0	Dylan Raiola	4-5-0	4	16	0	14		0
								Heinrich Haarberg	3-3-0		19	0	12		0
Receiving	TAR	No.	Yards	YA	AC	TD	Long	Receiving	TAR	No.	Yards	s Y	AC	TD	Long
Trey Goodman	3	1	14	3	3	0	14	Carter Nelson	3	3	21	(32	0	14
Kam Thomas	3	1	7	ę	9	0	7	Isaiah Neyor	1	1	14		7	0	14
								Jahmal Banks	1	1	13		0	0	13
								Luke Lindenmeyer	1	1	12		9	0	12
Punting	No.	Yds	Avg	Lor	ng	In20	ТВ	Punting	No.	Yds	Avg	Lo	ng	In20	тв
Adam Jacklin	2	78	39.0	4(0	1	0						-		
Punt Returns	No.		Yards		TD	I	ong	Punt Returns	No.		Yards		TD	Long	
							<u> </u>	Isaiah Garcia-Castane	eda 1		8		0		8
Kick Returns	No.		Yards		TD	I	ong	Kick Returns	No.		Yards		TD	L	ong
Tackles	UA-A	1	Total		Sacks		TFL	Tackles	UA-A		Total		Sacks		TFL
Dorian Hopkins	1-3		4		0.0		0.0	DeShon Singleton	1-1		2		0.0		0.0
Jaylon Shelton	2-1		3		0.0		0.0	Willis McGahee IV	2-0		2		0.0		0.0
			2		0.0		0.0	Cameron Lenhardt	0-1		1		0.0		0.5
		-													
AJ Odums Nate Dyman	2-0		2		0.0		0.0	Jimari Butler	1-0		1		0.0		0.0





4th Quarter

UTEF		0	06:11	0	3	0	3	2-3	0-0	6-0	6-8-1-49	3-35	
Sumr	marv	Score	Time Poss	R	1st Do P	owns X	т	Convers 3rd	ions 4td	Rushing	Passing	Penaltie	es
		01 EF 30 (#30	u IN.DUStaf0	, #37 D.c	JUNES),			ards, 00:59					
			luddle-Shot	gun #7 S	S.Smith	pass coi	mplete sh				, for 11 yards to	the	P12
2-7	UTEP43	UTEP43 (#50 (00:27) No H				sacked f	for loss o	f 4 yards to th	e UTEP39) (#58 M.Goldm	an).		
		(00:59) No H				pass coi	mplete sh	ort left to #0	A.Nickelbe	erry caught at U	TEP40, for 3 yard	ds to the	
		orts at 00:59		,				ards, 02:04			. 0-7		
4-4	NEB36	(01:13) Time (01:12) #13 E			ards to	the UTE	EP11 #5 H	K.Thomas ret	urn 29 yar	ds to the UTEP4	10 (#94 A.Flege)		
3-3	NEB37	(02:00) No H	luddle-Shot	gun #28				d loss to the I			/		
1-10 2-5	NEB30 NEB35									EB35 (#26 L.Ru 7 (#26 L.Russell	ssell; #33 K.Duh	ion).	
		e starts at 03			12 14 1911			·				>	
4-6	UTEP31	(03.10) #297	n.Jackiin pl	ini se yai	rus to tr			cn by #131.G ards, 01:28	arcia-CaSI	aneda at NEB3	0.		
3-1	UTEP36	(03:58) No H	luddle-Shot	gun #15	C.Wren	ı rush m	iddle for	5 yards loss t	o the UTE	P31 (#22 M.Noc	onań).		
	UTEP27	(04:26) No H	luddle-Shot	gun #15	C.Wren	ı rush m	iddle for	9 yards gain t	o the UTE	P36 (#24 D.Bra	nch).		
		rts at 04:31 (04·29) No H	luddla-Shot	aun #11	C McC	nnell er	ass incom	nlete short la	oft to #22 =	Jolly thrown to	LITEP28		
			011 20111			5 pl	ays, 13 y	ards, 01:07					
4-10	UTEP29	(04:40) No H TURNOVER			J.Gram	stad rus	sh right fo	r 2 yards gaiı	n to the UT	EP27 (#10 H.R	apolla; #69 J.Lig	htfoot),	
3-10	UTEP29	(04:41) No H	luddle-Shot	gun #19	J.Gram	stad pas	ss incom	plete short lef	t to #89 Q.	Clark thrown to	UTEP15.		
	UTEP29 UTEP29	(05:06) No H								L.Hullaby). K.Smith thrown t	0 LITEP25		
		to the UTEP2	29 (#19 L.H	ullaby), 1	IST DO	WN.					ni al UTEr29, 10	n i i yalus	130
		e starts at 05 (05:37) No H		011n #10	.l Gram	stad no	ss compl	ate short mid	to #26	R Mangini caug	ht at UTEP29, fo	r 11 varde	Ραυ
								ards, 03:36					
2-22	UTEP46	(05:38) No H the UTEP40							Stewart at	NEB42 #32 R.S	tewart return 18	yards to	
	NEB50	(05:51) No H	luddle-Shot	gun #15	C.Wren	ı rush m	iddle for 4			P46 (#81 I.Smith			
1-10	NEB42	(06:48) No H Holding (#59						vards gain (2)	to the NE	B40 (#32 R.Stev	wart) PENALTY I	UTEP	
2-6		NEB42, End	Of Play, 1S	T DOWN	۱.	•	•			•	342, for 21 yards		FII
		ÙTEP37 (#56	6 S.Thomps	son).				0		U			P11
1-10	UTEP33	UTEP33 (#10 (07:39) No H					complete	short riaht to) #5 K.Tho	mas caucht at l	JTEP30, for 4 ya	rds to the	
3-5	UTEP26	(08:06) No H	luddle-Shot	gun #9 S	S.Lockle	ar pass	complete	short right to	#3 J.Smit	h caught at UTE	EP32, for 7 yards	s to the	P10
2-8	UTEP23	(08:41) No H UTEP26 (#10					complete	short left to	#3 J.Smith	caught at UTE	P22, for 3 yards t	to the	
1-10	UTEP21	(09:14) No H								P23 (#58 M.Gol			
UTFF	odrive sta	(09:22) #90 . Ints at 09:14	J.Hohl kicko	off 62 yar	ds to th	e UTEP	03 #6 K.Č	Odom return	8 yards to	the UTEP21 (#	39 T.Thompson).	
<u> </u>						17 p	lays, 87 j	/ards, 09:26					
4-G	UTEP02	(09:25) #30	i .Aivano fie	id goal a	ittempt I			DOD (H: #13 braska 40.	3.Buschini	, LS: #96 C.Witu	icki), clock 09:22	<u>.</u>	
	UTEP01	(10:13) No H	luddle-Shot	gun #33						ne UTEP02 (#41			
2-G	UTEP01	(10:52) No H (10:13) Time			cua Jr.	rush mic	ddle for 0	yards to the	UTEP01 (#	#4 D.Williams).			
		(11:29) No H	luddle-Shot	gun #33	M.Mazz	zccua Jr	. rush mi	ddle for 1 yar	d gain to th	ne UTEP01 (#1			
2-G	UTEP16									A.Bullock thrown DOWN. NO PLA	to UTEP00 PEN	NALTY	X29
1-G	UTEP21	(12:06) No H	luddle-Shot	gun #28	K.lves r	ush mid	Idle for 5	yards gain to	the UTEP	16 (#41 D.Hopk	ins; #11 O.Moor	e).	Voc
1-G	UTEP06	(12:09) No H PENALTY NE	Iuddle-Shot EB Pass Int	gun #10 erference	H.Haar e (#85 k	berg pas (.Smith)	ss incom 15 yards	Diete short lef from UTEP0	t to #13 I.C 6 to UTEP	Garcia-Castaneo 21. NO PLAY.	a thrown to UTE	=P00	
1.0		(12:11) Time	out by UTE										
2-2	UTEP17									A.Bullock thrown 206, 1ST DOWN	to UTEP06, 1S	T DOWN,	X28
		(12:48) No H	luddle-Shot	gun #10	H.Haar	berg rus				EP17 (#11 O.M			·
1-10	UTEP37	(13:16) No H to the UTEP2					ss comple	ete short mide	dle to #84	A.Bullock caugh	t at UTEP27, for	12 yards	P27
3-3											npson), 1ST DO		R26
2-6	UTEP45	(14:30) No H			M.Mazz	zccua Jr	. rush mi	ddle for 3 yar	ds gain to	the UTEP42 (#7	' K.Johnson; #41		
1-10	UTEP49	the UTEP45			п.наап	berg pas	ss comple	ete snort rign	. 10 #85 N.S	Smith caught at	UTEP45, 10f 4 y	ards to	
1 10		(11.58) No H	luddla Shat	aun #10	L Laar	hora na	se compl	to chort right	to #85 K	Smith cought at	UTEP45, for 4 y	arde to	

POWERED BY genius sports



Nebraska	3	08:49	1	2	2	5	1-4	0-1	12-29	3-5-0-27	1-15





													/ 111011	aunoc	
FOURTH QUARTER									UTEP				NEB		
Score									0				3		
FIRST DOWNS									3				5		
RUSHES-YARDS (NE	ET)								6-0				12-29)	
PASSING YDS (NET)								49				27		
Passes Cmp-Att-Int									6-8-1				3-5-0		
TOTAL OFFENSE PI	LAYS-YAF	RDS							14-49				17-56	5	
Fumble Returns-Yards	S								0-0				0-0		
Punt Returns-Yards									1-29				0-0		
Kickoff Returns-Yards	3								1-18				0-0		
Interception Returns-	rards								0-0				1-18		
Punts (Number-Avg)									1-39.0				1-53.0)	
Fumbles-Lost									0-0				0-0		
Penalties-Yards									3-35				1-15		
Possession Time									06:11				08:49)	
Third-Down Conversion	ons								2 of 3				1 of 4	ŀ	
Fourth-Down Convers	ions								0 of 0				0 of 1		
Red-Zone Scores-Cha	ances								0-0				0-0		
		UTE	P							NEBR	ASKA				
Rushing	No.	Gain	Loss	Net	TD	Lg	Avg	Rushing	No.	Gain	Loss	Net	TD	Lg	Avg
Corey Wren	4	11	9	2	0	9	0.5	Maurice Mazzccua	Jr. 5	9	1	8	0	5	1.6
Kam Thomas	1	2	0	2	0	2	2.0	Heinrich Haarberg	1	8	0	8	0	8	8.0
Shay Smith	1	0	4	-4	0	0	-4.0	Kenneth Williams	1	5	0	5	0	5	5.0
								Kwinten Ives	3	5	1	4	0	5	1.3
Passing	C-A-I	Y	′ds í	TD	Long	9	Sack	Passing	C-A	-I \	/ds ⁻	ГD	Long	I	Sack
Skyler Locklear	4-5-1	;	35	0	21		0	Heinrich Haarberg	2-2-	0	16	0	12		0
Shay Smith	2-2-0		14	0	11		1	Jalyn Gramstad	1-3-	0	11	0	11		0
Receiving	TAR	No.	Yards	s YA	AC	TD	Long	Receiving	TAR	No.	Yards	5 Y.	AC 1	TD	Long
Jaden Smith	4	3	31	5	5	0	21	Alex Bullock	1	1	12	2	2	0	12
Joshua Dye	1	1	11	6	6	0	11	Roman Mangini	1	1	11	(0	0	11
Kam Thomas	1	1	4	7	7	0	4	Keelan Smith	2	1	4	(0	0	4
Ashton Nickelberry	1	1	3	3	3	0	3	Quinn Clark	1	0	0	(0	0	0
Punting	No.	Yds	Avg	Lor	ng	In20	тв	Punting	No.	Yds	Avg	Loi	ng	In20	тв
Adam Jacklin	1	39	39.0	39)	0	0	Brian Buschini	1	53	53.0	53	3	0	0
Punt Returns	No.		Yards	-	TD	L	.ong	Punt Returns	No		Yards		TD	L	.ong
Kam Thomas	1		29		0		29								
Kick Returns	No.		Yards	-	TD	L	.ong	Kick Returns	No	•	Yards		TD L		.ong
Kenny Odom	1		18		0		18								
Tackles	UA-A	4	Total	5	Sacks		TFL	Tackles	UA	-A	Total	;	Sacks		TFL
AJ Odums	3-0		3		0.0		0.0	Mason Goldman	2.	0	2		1.0		1.0
Dorian Hopkins	1-2		3		0.0		1.0	Noah Bustard	0-	2	2		0.0		0.0
Landara II. Ilalari			0		~ ~		0.0	Vincent Observers In		4	0		0.0		0.0

Qtr Time Scoring Play

Landon Hullaby

Lantz Russell

4th 09:22 NEB - #30 T.Alvano 20 yd FG, 17-87, 09:26

2-0

1-1

2

2

0.0

0.0

0.0

0.0

Vincent Shavers Jr.

Aidan Flege

1-1

1-0

2

1

0.0

0.0

0.0

0.0

V-H

0-3

