

### SCORE BY QUARTERS

| Team | 1st | 2nd | 3rd | 4th | Total |
|------|-----|-----|-----|-----|-------|
| UAB  | 3   | 3   | 0   | 0   | 6     |
| ULM  | 3   | 10  | 9   | 10  | 32    |

### SCORING SUMMARY

| Qtr | Time  | Scoring Play   | V-H  |
|-----|-------|--|------|
| 1st | 09:19 | ULM - #99 M.Larson 26 yd FG, 8-24, 04:21                               | 0-3  |
| 1st | 06:34 | UAB - #39 J.Delange 46 yd FG, 10-48, 02:45                             | 3-3  |
| 2nd | 14:10 | ULM - #22 A.Hardy 16 yd rush (#99 M.Larson kick), 3-28, 01:06          | 3-10 |
| 2nd | 07:34 | UAB - #39 J.Delange 26 yd FG, 15-70, 06:30                             | 6-10 |
| 2nd | 00:03 | ULM - #99 M.Larson 37 yd FG, 7-19, 01:54                               | 6-13 |
| 3rd | 10:19 | ULM - #5 B.Pullen SAFETY, 00:34  | 6-15 |
| 3rd | 04:52 | ULM - #17 H.Herring 4 yd rush (#99 M.Larson kick), 9-61, 05:23         | 6-22 |
| 4th | 10:34 | ULM - #1 C.Vigers 30 yd interception return (#99 M.Larson kick), 02:03 | 6-29 |
| 4th | 03:36 | ULM - #99 M.Larson 40 yd FG, 5-15, 02:09                               | 6-32 |

### TIME DETAILS

Kickoff time: 06:02 PM End of Game: 09:13 PM Total elapsed: 03:11

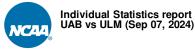
### OFFICIALS

Referee: Tim Barker Umpire: Brandon Bell Linesman: Darrick Latimer Line judge: Jason Vinson Back judge: Rob Vonckx Field judge: Rob Vonckx Field judge: Allen Farr Side judge: Matthew Smyth Center judge: Matt Overton Replay Official: Karl Logan

#### WEATHER

Weather: Cloudy 80 F Wind: North 13 mph





PASSING

RECEIVING

PUNTING

### FULL GAME

Jacob Zeno

Lee Beebe Jr. Amare Thomas Kam Shanks Terrell McDonald Bryce Damous Isaiah Jacobs Malachi Holt-Bennett Corri Milliner

Patrick Foley

| RUSHING         | No. | Gain | Loss | Net | TD | Lg | Avg  |
|-----------------|-----|------|------|-----|----|----|------|
| Lee Beebe Jr.   | 14  | 62   | 0    | 62  | 0  | 9  | 4.4  |
| Isaiah Jacobs   | 7   | 31   | 1    | 30  | 0  | 8  | 4.3  |
| Lee Witherspoon | 2   | 13   | 5    | 8   | 0  | 13 | 4.0  |
| Jacob Zeno      | 11  | 38   | 41   | -3  | 0  | 15 | -0.3 |
| Amare Thomas    | 1   | 0    | 5    | -5  | 0  | 0  | -5.0 |
| Totals:         | 35  | 144  | 52   | 92  | 0  | 15 | 2.6  |

| lotais: | 35   | 144       | 52    | 92 | 2 0  |       | 2.6  |   | Hunter Herring     |      |
|---------|------|-----------|-------|----|------|-------|------|---|--------------------|------|
| •       |      | •         |       |    | •    | •     | -    |   | Charles Norman     |      |
|         |      |           |       |    |      |       |      |   | Aidan Armenta      |      |
|         |      |           |       |    |      |       |      |   | General Booty      |      |
|         |      |           |       |    |      |       |      |   |                    | Tota |
|         | C-A  | <b>-I</b> | Yds   | TC | L    | ong   | Sack |   | PASSING            |      |
|         | 22-3 | 2-1       | 167   | 0  |      | 20    | 5    | - | General Booty      |      |
| Totals: | 22-3 | 2-1       | 167   | 0  |      | 20    | 5    | - |                    | Tot  |
|         | TAR  | No.       | Yard  | s  | YAC  | TD    | Long |   | RECEIVING          |      |
|         | 5    | 5         | 36    |    | 31   | 0     | 13   | _ | Davon Wells        |      |
|         | 8    | 5         | 30    |    | 19   | 0     | 13   |   | Nate Sullivan Jr.  |      |
|         | 5    | 4         | 43    |    | 26   | 0     | 20   |   | Jake Godfrey       |      |
|         | 3    | 3         | 37    |    | 36   | 0     | 19   |   | Rylan Green        |      |
|         | 3    | 2         | 9     |    | 4    | 0     | 6    |   | Taven Curry        |      |
|         | 3    | 2         | 7     |    | 8    | 0     | 6    |   | Javon Campbell     |      |
|         | 5    | 1         | 5     |    | 0    | 0     | 5    |   | Ahmad Hardy        |      |
|         | 1    | 0         | 0     |    | 0    | 0     | 0    |   | James Jones        |      |
| Totals: | 33   | 22        | 167   |    | 124  | 0     | 20   | _ | Wesley Campbell VI |      |
|         |      |           |       |    |      |       |      |   |                    | Tot  |
|         | No.  | Yds       | Avg   | L  | .ong | In20  | ) TB |   | PUNTING            |      |
|         | 2    | 81        | 40.5  |    | 46   | 1     | 0    | _ | Makenzie Ryan      |      |
|         | 1    | 11        | 11.0  |    | 11   | 0     | 0    |   |                    | Tot  |
| Totals: | 3    | 92        | 30.7  |    | 46   | 1     | 0    |   |                    |      |
| Dun     | +    |           | Kieke | 4  |      | Intor | oont |   | DETLIDNO           |      |

| TEAM                |     |      | 1         | 11             | 11.0 | 1  | 1  | 0         | 0   |
|---------------------|-----|------|-----------|----------------|------|----|----|-----------|-----|
|                     | Tot | als: | 3         | 92             | 30.7 | 4  | 6  | 1         | 0   |
| RETURNS             | Pun |      | nt Kickol |                |      | f  |    | Intercept |     |
|                     | No  | Yds  | Lg        | No             | Yds  | Lg | No | Yds       | Lg  |
| Brandon Buckhaulter | 0   | 0    | 0         | 1              | 16   | 16 | 0  | 0         | 0   |
| Emmanuel Waller     | 0   | 0    | 0         | 1              | 16   | 16 | 0  | 0         | 0   |
| Ryan Peppins        | 0   | 0    | 0         | 3              | 49   | 20 | 0  | 0         | 0   |
| Totals:             | 0   | 0    | 0         | 5              | 81   | 20 | 0  | 0         | 0   |
| FIELD GOALS         | •   |      | Qtr       | т              | ime  | Di | st | Res       | ult |
| Jonah Delange       |     |      | 1st       | 0              | 6:34 | 4  | 6  | GO        | DD  |
| Jonah Delange       |     |      | 2nd       | nd 07:34 26 G0 |      | GO | OD |           |     |

| KICKOFFS      | No.  | Yard | s  | Avg  | тв | OB    |
|---------------|------|------|----|------|----|-------|
| Noah Grant    | 4    | 248  |    | 62.0 | 2  | 0     |
| ALL-PURPOSE   | Rush | Rcv  | KR | PR   | IR | Total |
| Lee Beebe Jr. | 62   | 36   | 0  | 0    | 0  | 98    |
| Ryan Peppins  | 0    | 0    | 49 | 0    | 0  | 49    |
| Kam Shanks    | 0    | 43   | 0  | 0    | 0  | 43    |
| Isaiah Jacobs | 30   | 7    | 0  | 0    | 0  | 37    |

FUMBLES

UAB - Jacob Zeno 1-1, Isaiah Jacobs 1-1

ULM - None

| Date: Sep 07, 2024<br>Site: Monroe, Louisiana<br>Stadium: Malone Stadium<br>Attendance: 12327 |
|---|
|   |

|          | 1 84  |  |
|----------|-------|--|
|          | 1 1/1 |  |
| <u> </u> |       |  |

| RUSHING            |     | No. | Gain |   | Loss  | N  | let | TC | ) L  | g   | Avg  |
|--------------------|-----|-----|------|---|-------|----|-----|----|------|-----|------|
| Taven Curry        |     | 13  | 64   |   | 0     | 6  | 64  | 0  | 1    | 1   | 4.9  |
| Ahmad Hardy        |     | 14  | 60   |   | 2     | Ę  | 58  | 1  | 1    | 9   | 4.1  |
| James Jones        |     | 11  | 56   |   | 0     | Ę  | 56  | 0  | 9    | 9   | 5.1  |
| Ozarrio Smith      |     | 2   | 12   |   | 0     | -  | 12  | 0  | 1    | 1   | 6.0  |
| Bennett Galloway   |     | 2   | 5    |   | 0     |    | 5   | 0  | :    | 3   | 2.5  |
| Hunter Herring     |     | 1   | 4    |   | 0     |    | 4   | 1  | 4    | 1   | 4.0  |
| Charles Norman     |     | 3   | 4    |   | 0     |    | 4   | 0  | 4    | 1   | 1.3  |
| Aidan Armenta      |     | 1   | 4    |   | 0     |    | 4   | 0  | 4    | 1   | 4.0  |
| General Booty      |     | 1   | 2    |   | 0     |    | 2   | 0  | 2    | 2   | 2.0  |
| Total              | s:  | 48  | 211  |   | 2     | 2  | 09  | 2  | 1    | 9   | 4.4  |
| PASSING            |     | C-/ | A-I  | Y | ′ds   | T  | D   | Lo | ng   | S   | Back |
| General Booty      |     | 9-1 | 6-0  |   | 87    | C  | )   | 2  | 20   |     | 0    |
| Tota               | ls: | 9-1 | 6-0  |   | 87 0  |    | 0 2 |    | 0 0  |     | 0    |
| RECEIVING          |     | TAF | R No |   | Yarc  | ls | Y   | ٩C | TD   | L   | ong  |
| Davon Wells        |     | 5   | 3    |   | 20    |    | 8   | 3  | 0    |     | 15   |
| Nate Sullivan Jr.  |     | 2   | 2    |   | 22    |    | 3   | 1  | 0    |     | 20   |
| Jake Godfrey       |     | 1   | 1    |   | 18    |    | 1   | 1  | 0    |     | 18   |
| Rylan Green        |     | 1   | 1    |   | 12    |    | 1   | 5  | 0    |     | 12   |
| Taven Curry        |     | 1   | 1    |   | 9     |    | 1   | 2  | 0    |     | 9    |
| Javon Campbell     |     | 2   | 1    |   | 6     |    |     | 1  | 0    |     | 6    |
| Ahmad Hardy        |     | 1   | 0    |   | 0     |    | (   | C  | 0    |     | 0    |
| James Jones        |     | 1   | 0    |   | 0     |    | (   | C  | 0    |     | 0    |
| Wesley Campbell VI |     | 1   | 0    |   | 0     |    | (   | C  | 0    |     | 0    |
| Tota               | ls: | 15  | 9    |   | 87    |    | 6   | 8  | 0    |     | 20   |
| PUNTING            |     | No. | Yd   | s | Avg   | I  | Lo  | ng | In2  | 0   | ΤВ   |
| Makenzie Ryan      |     | 4   | 16   | 8 | 42.0  | )  | 4   | 6  | 2    |     | 1    |
| Tota               | ls: | 4   | 16   | 8 | 42.0  | )  | 4   | 6  | 2    |     | 1    |
| RETURNS            | Pun | nt  |      | ł | Kicko | ff |     |    | Inte | rce | pt   |

| RETURNS        | Punt Ki |     | Kickof | f  | Intercept |    |    |     |    |
|----------------|---------|-----|--------|----|-----------|----|----|-----|----|
|                | No      | Yds | Lg     | No | Yds       | Lg | No | Yds | Lg |
| Davon Wells    | 1       | 13  | 13     | 1  | 15        | 15 | 0  | 0   | 0  |
| Car'lin Vigers | 0       | 0   | 0      | 0  | 0         | 0  | 1  | 30  | 30 |
| Totals:        | 1       | 13  | 13     | 1  | 15        | 15 | 1  | 30  | 30 |

| FIELD GOALS | Qtr  | Tim  | ne    | Dist | R  | esult |
|-------------|------|------|-------|------|----|-------|
| Max Larson  | 1st  | 09:  | 19    | 26   | G  | IOOD  |
| Max Larson  | 2nd  | 00:0 | 03    | 37   | G  | iood  |
| Max Larson  | 4th  | 03:3 | 36    | 40   | G  | iood  |
| KICKOFFS    | No.  | Yard | Yards |      | тв | OB    |
| Max Larson  | 7    | 425  |       | 60.7 | 2  | 0     |
| ALL-PURPOSE | Rush | Rcv  | KR    | PR   | IR | Total |
| Taven Curry | 64   | 9    | 0     | 0    | 0  | 73    |
| Ahmad Hardy | 58   | 0    | 0     | 0    | 0  | 58    |
| James Jones | 56   | 0    | 0     | 0    | 0  | 56    |
| Davon Wells | 0    | 20   | 15    | 13   | 0  | 48    |





| FULL GAME                      | UAB     | ULM    |
|--------------------------------|---------|--------|
| FIRST DOWNS                    | 18      | 18     |
| Rushing                        | 9       | 12     |
| Passing                        | 9       | 4      |
| Penalty                        | 0       | 2      |
| NET YARDS RUSHING              | 92      | 209    |
| Rushing Attempts               | 35      | 48     |
| Average Per Rush               | 2.6     | 4.4    |
| Rushing Touchdowns             | 0       | 2      |
| Yards Gained Rushing           | 144     | 211    |
| Yards Lost Rushing             | 52      | 2      |
| NET YARDS PASSING              | 167     | 87     |
| Completions-Attempts-Int       | 22-32-1 | 9-16-0 |
| Average Per Attempt            | 5.2     | 5.4    |
| Average Per Completion         | 7.6     | 9.7    |
| Passing Touchdowns             | 0       | 0      |
| TOTAL OFFENSE YARDS            | 259     | 296    |
| Total offense plays            | 67      | 64     |
| Average Gain Per Play          | 3.9     | 4.6    |
| Fumbles: Number-Lost           | 2-2     | 0-0    |
| Penalties: Number-Yards        | 9-66    | 6-45   |
| PUNTS-YARDS                    | 3-92    | 4-168  |
| Average Yards Per Punt         | 30.7    | 42.0   |
| Net Yards Per Punt             | 22.7    | 37     |
| Inside 20                      | 1       | 2      |
| 50+ Yards                      | 0       | 0      |
| Touchbacks                     | 0       | 1      |
| Fair catch                     | 1       | 0      |
| KICKOFF-YARDS                  | 4-248   | 7-425  |
| Average Yards Per Kickoff      | 62.0    | 60.7   |
| Net Yards Per Kickoff          | 40.2    | 42     |
| Touchbacks                     | 2       | 2      |
| Fair Catch Yards               | 22      | 0      |
| Punt returns: Number-Yards-TD  | 0-0-0   | 1-13-0 |
| Average Per Return             | 0.0     | 13.0   |
| Kickoff returns: Number-Yds-TD | 5-81-0  | 1-15-0 |
| Average Per Return             | 16.2    | 15.0   |
| Interceptions: Number-Yds-TD   | 0-0-0   | 1-30-1 |
| Fumble Returns: Number-Yds-TD  | 0-0-0   | 0-0-0  |
| Miscellaneous Yards            | 0       | 0      |
| Possession Time                | 26:45   | 33:15  |
| 1st Quarter                    | 06:04   | 08:56  |
| 2nd Quarter                    | 08:06   | 06:54  |
| 3rd Quarter                    | 04:19   | 10:41  |
| 4th Quarter                    | 08:16   | 06:44  |
| Third-Down Conversions         | 6-13    | 5-14   |
| Fourth-Down Conversions        | 0-2     | 0-2    |
| Red-Zone Scores-Chances        | 1-1     | 5-5    |
| Touchdowns                     | 0       | 2      |
| Field goals                    | 1       | 3      |
| Sacks By: Number-Yards         | 0-0     | 5-41   |
| PAT Kicks                      | 0-0     | 3-3    |
| 2Pts Conversions               | 0-0     | 0-0    |
| Field Goals                    | 2-2     | 3-3    |
| Points off Turnover            | 0       | 7      |





# FULL GAME

| # N  | lame                |       | Solo | Ast | Total | Sacks-Yds | TFL-Yds | FF | FR-Yds | Int-Yds | BrUp | Blks | QBH |
|------|---------------------|-------|------|-----|-------|-----------|---------|----|--------|---------|------|------|-----|
| 12 S | Sirad Bryant        |       | 2    | 11  | 13    | 0.0-0     | 0.0-0   | 0  | 0-0    | 0-0     | 0    | 0    | 0   |
| 6 E  | Everett Roussaw Jr. |       | 3    | 7   | 10    | 0.0-0     | 0.0-0   | 0  | 0-0    | 0-0     | 0    | 0    | 0   |
| 15 N | Aichael Moore       |       | 2    | 6   | 8     | 0.0-0     | 0.0-0   | 0  | 0-0    | 0-0     | 0    | 0    | 0   |
| 4 T  | Tyjon Jones         |       | 0    | 6   | 6     | 0.0-0     | 0.0-0   | 0  | 0-0    | 0-0     | 1    | 0    | 0   |
| 95 D | Derrick Shepard Jr. |       | 0    | 6   | 6     | 0.0-0     | 0.0-0   | 0  | 0-0    | 0-0     | 0    | 0    | 0   |
| 36 K | Kelvin Hill         |       | 4    | 1   | 5     | 0.0-0     | 0.0-0   | 0  | 0-0    | 0-0     | 0    | 0    | 0   |
| 0 C  | D.C. Brothers       |       | 1    | 4   | 5     | 0.0-0     | 0.0-0   | 0  | 0-0    | 0-0     | 0    | 0    | 0   |
| 2 E  | Ezra Odinjor        |       | 1    | 4   | 5     | 0.0-0     | 0.0-0   | 0  | 0-0    | 0-0     | 0    | 0    | 0   |
| 8 D  | Desmond Little      |       | 0    | 5   | 5     | 0.0-0     | 0.0-0   | 0  | 0-0    | 0-0     | 0    | 0    | 1   |
| 5 C  | Chris Bracy         |       | 3    | 1   | 4     | 0.0-0     | 0.0-0   | 0  | 0-0    | 0-0     | 0    | 0    | 0   |
| 11 L | D Cox               |       | 0    | 4   | 4     | 0.0-0     | 0.0-0   | 0  | 0-0    | 0-0     | 0    | 0    | 0   |
| 7 A  | Adrian Maddox       |       | 2    | 1   | 3     | 0.0-0     | 0.0-0   | 0  | 0-0    | 0-0     | 0    | 0    | 1   |
| 1 C  | Colby Dempsey       |       | 0    | 3   | 3     | 0.0-0     | 0.5-1   | 0  | 0-0    | 0-0     | 0    | 0    | 0   |
| 19 D | Demarcus Smith      |       | 0    | 3   | 3     | 0.0-0     | 0.0-0   | 0  | 0-0    | 0-0     | 0    | 0    | 0   |
| 18 K | Kendall Johnson     |       | 1    | 1   | 2     | 0.0-0     | 0.5-1   | 0  | 0-0    | 0-0     | 0    | 0    | 0   |
| 92 K | Kevin Penn          |       | 0    | 2   | 2     | 0.0-0     | 0.0-0   | 0  | 0-0    | 0-0     | 0    | 0    | 0   |
| 9 E  | Emmanuel Waller     |       | 0    | 2   | 2     | 0.0-0     | 0.0-0   | 0  | 0-0    | 0-0     | 0    | 0    | 0   |
| 29 T | l'sai McDaniel      |       | 1    | 0   | 1     | 0.0-0     | 0.0-0   | 0  | 0-0    | 0-0     | 0    | 0    | 0   |
| 31 D | Donald Lee          |       | 0    | 1   | 1     | 0.0-0     | 0.0-0   | 0  | 0-0    | 0-0     | 0    | 0    | 0   |
| 25 J | lames Smyre         |       | 0    | 1   | 1     | 0.0-0     | 0.0-0   | 0  | 0-0    | 0-0     | 0    | 0    | 0   |
| 26 T | ylan McNichols      |       | 0    | 1   | 1     | 0.0-0     | 0.0-0   | 0  | 0-0    | 0-0     | 0    | 0    | 0   |
| 21 T | Troy Jakubec        |       | 0    | 1   | 1     | 0.0-0     | 0.0-0   | 0  | 0-0    | 0-0     | 0    | 0    | 0   |
| 10 E | Eddy Toussom        |       | 0    | 1   | 1     | 0.0-0     | 0.0-0   | 0  | 0-0    | 0-0     | 0    | 0    | 0   |
|      | 1                   | otals | 20   | 72  | 92    | 0.0-0     | 1.0-2   | 0  | 0-0    | 0-0     | 1    | 0    | 2   |

### ULM

| # Name                 | :      | Solo | Ast | Total | Sacks-Yds | TFL-Yds | FF | FR-Yds | Int-Yds | BrUp | Blks | QBH |
|------------------------|--------|------|-----|-------|-----------|---------|----|--------|---------|------|------|-----|
| 35 Carl Glass Jr.      |        | 5    | 7   | 12    | 0.0-0     | 0.0-0   | 0  | 0-0    | 0-0     | 0    | 0    | 1   |
| 12 Wydett Williams Jr. |        | 4    | 5   | 9     | 0.5-1     | 0.5-1   | 0  | 0-0    | 0-0     | 1    | 0    | 0   |
| 5 Billy Pullen         |        | 3    | 4   | 7     | 1.5-12    | 2.5-17  | 1  | 0-0    | 0-0     | 0    | 0    | 0   |
| 13 David Godsey Jr     |        | 3    | 3   | 6     | 0.0-0     | 1.0-2   | 0  | 0-0    | 0-0     | 0    | 0    | 0   |
| 1 Car'lin Vigers       |        | 2    | 4   | 6     | 0.0-0     | 0.0-0   | 0  | 0-0    | 1-30    | 0    | 0    | 0   |
| 7 Daniel Knudsen       |        | 0    | 6   | 6     | 0.0-0     | 0.0-0   | 0  | 0-0    | 0-0     | 0    | 0    | 0   |
| 6 Tyrese Hopkins       |        | 3    | 2   | 5     | 0.0-0     | 0.5-2   | 0  | 0-0    | 0-0     | 0    | 0    | 0   |
| 4 Travor Randle        |        | 0    | 5   | 5     | 0.0-0     | 0.0-0   | 0  | 1-0    | 0-0     | 0    | 0    | 0   |
| 8 Carl Fauntroy        |        | 1    | 3   | 4     | 0.0-0     | 0.5-3   | 0  | 0-0    | 0-0     | 1    | 0    | 0   |
| 54 Brett Drillette     |        | 1    | 3   | 4     | 0.0-0     | 0.0-0   | 0  | 0-0    | 0-0     | 0    | 0    | 1   |
| 0 Tristan Shorter      |        | 2    | 1   | 3     | 1.0-9     | 2.0-10  | 1  | 0-0    | 0-0     | 0    | 0    | 1   |
| 41 Dylan Howell        |        | 2    | 1   | 3     | 1.5-16    | 1.5-16  | 0  | 0-0    | 0-0     | 0    | 0    | 0   |
| 27 Stephen Saywahn     |        | 1    | 2   | 3     | 0.0-0     | 0.0-0   | 0  | 0-0    | 0-0     | 0    | 0    | 0   |
| 18 Kevontay Wells      |        | 0    | 3   | 3     | 0.5-3     | 0.5-3   | 0  | 0-0    | 0-0     | 0    | 0    | 2   |
| 14 Jaylan Ware         |        | 1    | 1   | 2     | 0.0-0     | 0.0-0   | 0  | 0-0    | 0-0     | 0    | 0    | 0   |
| 9 Andre Mack           |        | 1    | 1   | 2     | 0.0-0     | 0.0-0   | 0  | 0-0    | 0-0     | 0    | 0    | 0   |
| 2 Korian Wilson        |        | 1    | 0   | 1     | 0.0-0     | 0.0-0   | 0  | 0-0    | 0-0     | 0    | 0    | 0   |
| 97 Earl Barquet Jr.    |        | 0    | 1   | 1     | 0.0-0     | 0.0-0   | 0  | 1-0    | 0-0     | 0    | 0    | 0   |
| 21 Lynard Harris       |        | 0    | 1   | 1     | 0.0-0     | 0.0-0   | 0  | 0-0    | 0-0     | 0    | 0    | 0   |
| 32 Nick Torres         |        | 0    | 1   | 1     | 0.0-0     | 0.0-0   | 0  | 0-0    | 0-0     | 0    | 0    | 0   |
| 17 JD Stewart          |        | 0    | 0   | 0     | 0.0-0     | 0.0-0   | 0  | 0-0    | 0-0     | 0    | 1    | 0   |
|                        | Totals | 30   | 54  | 84    | 5.0-41    | 9.0-54  | 2  | 2-0    | 1-30    | 2    | 1    | 5   |





| UAB |    |                      | ULM |    |                      |
|-----|----|----------------------|-----|----|----------------------|
| Pos | ## | OFFENSE              | Pos | ## | OFFENSE              |
| WR  | 1  | Thomas, Amare        | WR  | 0  | Griffin, Tyler       |
| QB  | 10 | Jennings, Cameron    | QB  | 14 | Booty, General       |
| RB  | 29 | Beebe Jr., Lee       | WR  | 3  | Wells, Davon         |
| QB  | 4  | Zeno, Jacob          | RB  | 4  | Jones, James         |
| TE  | 48 | Damous, Bryce        | OL  | 50 | Miller, Carter       |
| OL  | 51 | Townsend, Delano     | OG  | 56 | Mickle, Jay          |
| OL  | 70 | Morgan, JonDarius    | OL  | 58 | Fisher, Elijah       |
| OL  | 71 | Yates, Quez          | OL  | 60 | Carson, Sam          |
| OL  | 72 | Wilson, Brady        | OL  | 65 | Smith, Devon         |
| OL  | 78 | Jones, DJ            | TE  | 80 | Sullivan Jr., Nate   |
| WR  | 8  | Shanks, Kam          | TE  | 85 | Green, Rylan         |
| Pos | ## | DEFENSE              | Pos | ## | DEFENSE              |
| LB  | 0  | Brothers, O.C.       | СВ  | 1  | Vigers, Car'lin      |
| CB  | 1  | Dempsey, Colby       | DB  | 12 | Williams Jr., Wydett |
| DL  | 11 | Cox, LD              | СВ  | 13 | Godsey Jr, David     |
| LB  | 15 | Moore, Michael       | DL  | 14 | Ware, Jaylan         |
| LB  | 18 | Johnson, Kendall     | LB  | 17 | Stewart, JD          |
| CB  | 36 | Hill, Kelvin         | DL  | 18 | Wells, Kevontay      |
| DB  | 4  | Jones, Tyjon         | LB  | 35 | Glass Jr., Carl      |
| S   | 5  | Bracy, Chris         | DL  | 44 | Carbajal III, Alvino |
| LB  | 6  | Roussaw Jr., Everett | DE  | 5  | Pullen, Billy        |
| DE  | 8  | Little, Desmond      | LB  | 6  | Hopkins, Tyrese      |
| DL  | 95 | Shepard Jr., Derrick | DL  | 97 | Barquet Jr., Earl    |

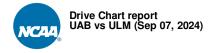
### UAB

0-Hooks, Iverson, 10-Toussom, Eddy, 10-McDonald, Terrell, 11-Payne, Dallas, 12-Bryant, Sirad, 13-Holt-Bennett, Malachi, 16-Van Zandt, Jax, 17-Watson, Tariq, 19-Smith, Demarcus, 19-Hawkins Jr., Brandon, 2-Odinjor, Ezra, 20-Brown, AJ, 21-Jakubec, Troy, 22-Peppins, Ryan, 25-Smyre, James, 26-McNichols, Tylan, 27-Riles Jr., Jason, 27-Foley, Patrick, 29-McDaniel, T'sai, 3-Jacobs, Isaiah, 31-Lee, Donald, 32-Gill, Joker, 38-Grant, Noah, 39-Delange, Jonah, 47-Moser, Caleb, 5-Witherspoon, Lee, 54-Mosley, Kyle, 6-Milliner, Corri, 65-Hadfield, Tennyson, 66-Hall, Jordan, 7-Maddox, Adrian, 86-Nickel, Jack, 9-Waller, Emmanuel, 9-Buckhaulter, Brandon, 92-Penn, Kevin

#### ULM

0-Shorter, Tristan, 1-McGruder, Amir, 10-Armenta, Aidan, 12-Campbell, Javon, 16-Langston, Seidrion, 17-Herring, Hunter, 18-Curry, Taven, 19-Onezime, Ra'shad, 19-Kimber, Justin, 2-Wilson, Korian, 2-Godfrey, Jake, 20-Ester, Jyren, 21-Harris, Lynard, 22-Hardy, Ahmad, 23-Norman, Charles, 26-Galloway, Bennett, 27-Saywahn, Stephen, 28-Anderson, Davin, 32-Torres, Nick, 33-Wells, Andrew, 33-Gorski, Steven, 34-Smith, Ozarrio, 38-Gray, Markeegan, 4-Randle, Travor, 41-Howell, Dylan, 47-Ryan, Makenzie, 48-Wilson, Nolan, 5-Cole, Artis, 54-Drillette, Brett, 57-Telesa, Sam, 6-Campbell VI, Wesley, 7-Knudsen, Daniel, 75-McBroom, Que, 77-Steele, Reese, 8-Fauntroy, Carl, 82-Stovall, Si, 83-Bibbs, Jonathan, 88-Nixon, Julian, 9-Mack, Andre, 90-Hamlin, Jaden, 99-Larson, Max





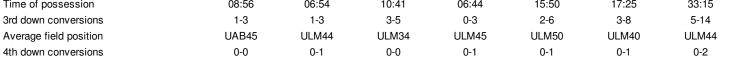
### UAB

|      |     |       | Drive Starte | ed       |       | Drive E | nded         | Consu    | ned   |
|------|-----|-------|--------------|----------|-------|---------|--------------|----------|-------|
| Team | Qtr | Spot  | Time         | Obtained | Spot  | Time    | How lost     | PI - Yds | TOP   |
| UAB  | 1st | UAB16 | 14:56        | Kickoff  | UAB10 | 13:40   | Punt         | 36       | 01:16 |
| UAB  |     | UAB25 | 09:19        | Kickoff  | ULM27 | 06:34   | *FIELD GOAL  | 10 - 48  | 02:45 |
| UAB  |     | UAB20 | 02:15        | Punt     | UAB17 | 00:16   | Punt         | 33       | 01:59 |
| UAB  | 2nd | UAB22 | 14:04        | Kickoff  | ULM08 | 07:34   | *FIELD GOAL  | 15 - 70  | 06:30 |
| UAB  |     | UAB34 | 03:24        | Downs    | UAB38 | 01:57   | Fumble       | 4 - 4    | 01:27 |
| UAB  | 3rd | UAB04 | 10:53        | Punt     | UAB00 | 10:19   | *SAFETY      | 24       | 00:34 |
| UAB  |     | UAB25 | 04:52        | Kickoff  | ULM37 | 01:07   | Fumble       | 9 - 38   | 03:45 |
| UAB  | 4th | UAB06 | 12:37        | Punt     | UAB30 | 10:34   | Interception | 6 - 24   | 02:03 |
| UAB  |     | UAB21 | 10:26        | Kickoff  | UAB40 | 08:04   | Punt         | 6 - 19   | 02:22 |
| UAB  |     | UAB48 | 07:35        | Punt     | UAB37 | 05:45   | Downs        | 411      | 01:50 |
| UAB  |     | UAB22 | 03:29        | Kickoff  | UAB41 | 01:46   | Downs        | 6 - 19   | 01:43 |
| UAB  |     | UAB33 | 00:03        | Downs    | UAB46 | 00:00   | End of half  | 1 - 13   | 00:03 |

| UAB                    | Q1    | Q2    | Q3    | Q4    | H1    | H2    | Total |
|------------------------|-------|-------|-------|-------|-------|-------|-------|
| Time of possession     | 06:04 | 08:06 | 04:19 | 08:16 | 14:10 | 12:35 | 26:45 |
| 3rd down conversions   | 1-4   | 2-3   | 2-2   | 1-4   | 3-7   | 3-6   | 6-13  |
| Average field position | UAB20 | UAB28 | UAB15 | UAB26 | UAB23 | UAB23 | UAB23 |
| 4th down conversions   | 0-0   | 0-0   | 0-0   | 0-2   | 0-0   | 0-2   | 0-2   |

### ULM

|            |           |       | Drive Sta | arted    |       |       | Driv  | ve Endec | 1           | Consu    | umed  |
|------------|-----------|-------|-----------|----------|-------|-------|-------|----------|-------------|----------|-------|
| Team       | Qtr       | Spot  | Time      | Obtained | d .   | Spot  | Time  |          | How lost    | PI - Yds | TOP   |
| ULM        | 1st       | UAB32 | 13:40     | Punt     |       | UAB08 | 09:19 |          | *FIELD GOAL | 8 - 24   | 04:21 |
| ULM        |           | ULM25 | 06:34     | Kickoff  |       | UAB46 | 02:15 |          | Punt        | 8 - 29   | 04:19 |
| ULM        |           | UAB28 | 00:16     | Punt     |       | UAB00 | 14:10 |          | *TOUCHDOWN  | 3 - 28   | 01:06 |
| ULM        | 2nd       | ULM25 | 07:34     | Kickoff  |       | UAB34 | 03:24 |          | Downs       | 7 - 41   | 04:10 |
| ULM        |           | UAB38 | 01:57     | Fumble   |       | UAB19 | 00:03 |          | *FIELD GOAL | 7 - 19   | 01:54 |
| ULM        | 3rd       | ULM25 | 15:00     | Kickoff  |       | ULM50 | 10:53 |          | Punt        | 8 - 25   | 04:07 |
| ULM        |           | ULM39 | 10:15     | Kickoff  |       | UAB00 | 04:52 |          | *TOUCHDOWN  | 9 - 61   | 05:23 |
| ULM        |           | ULM37 | 01:07     | Fumble   |       | UAB49 | 12:37 |          | Punt        | 5 - 14   | 03:30 |
| ULM        | 4th       | ULM14 | 08:04     | Punt     |       | ULM19 | 07:35 |          | Punt        | 3 - 5    | 00:29 |
| ULM        |           | UAB37 | 05:45     | Downs    |       | UAB22 | 03:36 |          | *FIELD GOAL | 5 - 15   | 02:09 |
| ULM        |           | UAB41 | 01:46     | Downs    |       | UAB33 | 00:03 |          | Downs       | 4 - 8    | 01:43 |
| ULM        |           |       |           | Q1       | Q2    | G     | 3     | Q4       | H1          | H2       | Total |
| Time of po | ossession |       |           | 08:56    | 06:54 | 10    | :41   | 06:44    | 15:50       | 17:25    | 33:15 |

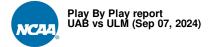






|      |     |       | Drive Starte | ed       |       | Drive E | Ended             | Consu    | ned   |
|------|-----|-------|--------------|----------|-------|---------|-------------------|----------|-------|
| Team | Qtr | Spot  | Time         | Obtained | Spot  | Time    | How lost          | PI - Yds | TOP   |
| UAB  | 1st | UAB16 | 14:56        | Kickoff  | UAB10 | 13:40   | Punt              | 36       | 01:16 |
| ULM  |     | UAB32 | 13:40        | Punt     | UAB08 | 09:19   | *FIELD GOAL       | 8 - 24   | 04:21 |
| UAB  |     | UAB25 | 09:19        | Kickoff  | ULM27 | 06:34   | *FIELD GOAL       | 10 - 48  | 02:45 |
| ULM  |     | ULM25 | 06:34        | Kickoff  | UAB46 | 02:15   | Punt              | 8 - 29   | 04:19 |
| UAB  |     | UAB20 | 02:15        | Punt     | UAB17 | 00:16   | Punt              | 33       | 01:59 |
| ULM  |     | UAB28 | 00:16        | Punt     | UAB00 | 14:10   | <b>*TOUCHDOWN</b> | 3 - 28   | 01:06 |
| UAB  | 2nd | UAB22 | 14:04        | Kickoff  | ULM08 | 07:34   | *FIELD GOAL       | 15 - 70  | 06:30 |
| ULM  |     | ULM25 | 07:34        | Kickoff  | UAB34 | 03:24   | Downs             | 7 - 41   | 04:10 |
| UAB  |     | UAB34 | 03:24        | Downs    | UAB38 | 01:57   | Fumble            | 4 - 4    | 01:27 |
| ULM  |     | UAB38 | 01:57        | Fumble   | UAB19 | 00:03   | *FIELD GOAL       | 7 - 19   | 01:54 |
| ULM  | 3rd | ULM25 | 15:00        | Kickoff  | ULM50 | 10:53   | Punt              | 8 - 25   | 04:07 |
| UAB  |     | UAB04 | 10:53        | Punt     | UAB00 | 10:19   | *SAFETY           | 24       | 00:34 |
| ULM  |     | ULM39 | 10:15        | Kickoff  | UAB00 | 04:52   | <b>*TOUCHDOWN</b> | 9 - 61   | 05:23 |
| UAB  |     | UAB25 | 04:52        | Kickoff  | ULM37 | 01:07   | Fumble            | 9 - 38   | 03:45 |
| ULM  |     | ULM37 | 01:07        | Fumble   | UAB49 | 12:37   | Punt              | 5 - 14   | 03:30 |
| UAB  | 4th | UAB06 | 12:37        | Punt     | UAB30 | 10:34   | Interception      | 6 - 24   | 02:03 |
| UAB  |     | UAB21 | 10:26        | Kickoff  | UAB40 | 08:04   | Punt              | 6 - 19   | 02:22 |
| ULM  |     | ULM14 | 08:04        | Punt     | ULM19 | 07:35   | Punt              | 3 - 5    | 00:29 |
| UAB  |     | UAB48 | 07:35        | Punt     | UAB37 | 05:45   | Downs             | 411      | 01:50 |
| ULM  |     | UAB37 | 05:45        | Downs    | UAB22 | 03:36   | *FIELD GOAL       | 5 - 15   | 02:09 |
| UAB  |     | UAB22 | 03:29        | Kickoff  | UAB41 | 01:46   | Downs             | 6 - 19   | 01:43 |
| ULM  |     | UAB41 | 01:46        | Downs    | UAB33 | 00:03   | Downs             | 4 - 8    | 01:43 |
| UAB  |     | UAB33 | 00:03        | Downs    | UAB46 | 00:00   | End of half       | 1 - 13   | 00:03 |





### 1st Quarter

|          |                  | 1st Quarter  |    |
|----------|------------------|--|----|
| U        | LM wins          | toss and defers; UAB will receive; ULM will defend North end-zone.<br>(15:00) #99 M.Larson kickoff 65 yards to the UAB00 #9 B.Buckhaulter return 16 yards to the UAB16 (#4 T.Randle; #7<br>D.Knudsen).   |    |
| U,       | AB driv          | starts at 14:56  |    |
| 1-<br>2- | 10 UAE<br>10 UAE | <ul> <li>(14:52) No Huddle-Shotgun #4 J.Zeno pass incomplete short left to #1 A.Thomas thrown to UAB23.</li> <li>(14:51) No Huddle-Shotgun #29 L.Beebe Jr. rush right for 4 yards gain to the UAB20 (#1 C.Vigers; #18 K.Wells) PENALTY</li> </ul>  |    |
|          | 18 UAE<br>16 UAE | UAB Holding (#71 Q.Yates) 8 yards from UAB16 to UAB08. NO PLAY.<br>(14:36) No Huddle-Shotgun #4 J.Zeno rush right for 2 yards gain to the UAB10 (#97 E.Barquet Jr.; #5 B.Pullen).<br>(10) (13:57) No Huddle-Shotgun #4 J.Zeno pass incomplete short right to #48 B.Damous thrown to UAB18 broken up by #12 |    |
| 4-       | 16 UAE           | <ul> <li>W.Williams Jr. QB hurried by #35 C.Glass Jr. and #0 T.Shorter.</li> <li>(13:49) #27 P.Foley punt 35 yards to the UAB45 #3 D.Wells return 13 yards to the UAB32 (#7 A.Maddox).</li> <li><i>3 plays</i>, -6 yards, 01:16</li> </ul>   |    |
| U        | LM driv          | e starts at 13:40  |    |
| •        |                  | (13:40) Timeout.   |    |
| 1-       | 10 UAE           |  |    |
|          | 8 UAE            |  | R1 |
|          | 10 UAE<br>4 UAE  |  |    |
| 3-       | 3 UAE            | 14 PENALTY UAB Offside (#11 L.Cox) 5 yards from UAB14 to UAB09, 1ST DOWN. NO PLAY.   | X2 |
| 1-       |                  | 09 PENALTY ULM False Start (#50 C.Miller) 5 yards from UAB09 to UAB14. NO PLAY.  |    |
|          |                  | 14 (11:14) No Huddle-Shotgun #22 A.Hardy rush left for 2 yards gain to the UAB12 (#8 D.Little; #95 D.Shepard Jr.).   |    |
|          |                  | 12 (10:45) No Huddle-Shotgun #22 A.Hardy rush middle for 2 yards loss to the UAB14 (#18 K.Johnson; #1 C.Dempsey).  |    |
|          | G UAE            |  |    |
| 4-       | G UAE            |  |    |
|          |                  | UAB 0, ULM 3.  |    |
|          |                  | <i>8 plays, 24 yards, 04:21</i><br>(09:19) #99 M.Larson kickoff 65 yards to the UAB00, Touchback.  |    |
| U,       | AB driv          | starts at 09:19  |    |
| 1-       | 10 UAE           | (09:19) No Huddle-Shotgun #4 J.Zeno pass complete short right to #10 T.McDonald caught at UAB27, for 19 yards to the   | P1 |
|          |                  | UAB44 (#14 J.Ware), out of bounds, 1ST DOWN.   |    |
|          | 10 UAE<br>7 UAE  |  | R2 |
| 1-       | 10 ULN           | <ul> <li>144 (07:58) No Huddle-Shotgun #4 J.Zeno pass complete short left to #29 L.Beebe Jr. caught at ULM46, for 4 yards to the ULM40 (#12 W.Williams Jr.), out of bounds.</li> </ul>   |    |
| 2-<br>3- | 6 ULN<br>1 ULN   | <ul> <li>(140 (07:51) No Huddle-Shotgun #29 L.Beebe Jr. rush middle for 5 yards gain to the ULM35 (#12 W.Williams Jr.; #5 B.Pullen).</li> <li>(135 (07:38) No Huddle-Shotgun #29 L.Beebe Jr. rush middle for 6 yards gain to the ULM29 (#21 L.Harris; #6 T.Hopkins), 1ST DOWN.</li> </ul>                  | R3 |
| 1-       | 10 ULN           | 129 (07:19) No Huddle-Shotgun #29 L.Beebe Jr. rush middle for 2 yards gain to the ULM27 (#6 T.Hopkins).  |    |
|          | 8 ULN            |  |    |
|          |                  | 127 (06:44) No Huddle-Shotgun #4 J.Zeno pass incomplete short right to #13 M.Holt-Bennett thrown to ULM25 QB hurried by<br>#54 B.Drillette.  |    |
| _4-      | 8 ULN            | 127 (06:34) #39 J.Delange field goal attempt from 46 yards GOOD (H: #27 P.Foley, LS: #47 C.Moser), clock 06:34.  |    |
|          |                  | UAB 3, ULM 3.  |    |
|          |                  | 10 plays, 48 yards, 02:45  |    |
| U        | I M driv         | (06:34) #38 N.Grant kickoff 65 yards to the ULM00, Touchback.  |    |
|          |                  | 125 (06:34) No Huddle-Shotgun #14 G.Booty pass complete short right to #3 D.Wells caught at ULM22, for 4 yards to the<br>ULM29 (#7 A.Maddox).  |    |
| 2-       | 6 ULN            | 129 (05:57) No Huddle-Shotgun #22 A.Hardy rush middle for 2 yards gain to the ULM31 (#92 K.Penn; #6 E.Roussaw Jr.).<br>(05:23) Timeout by ULM.   |    |
|          | 4 ULN<br>10 ULN  | 139 (04:49) No Huddle-Shotgun #14 G.Booty pass complete short right to #18 T.Curry caught at ULM36, for 9 yards to the   | R3 |
| 2-       |                  | ULM48 (#5 C.Bracy).<br>148 (04:01) No Huddle-Shotgun #4 J.Jones rush middle for 5 yards gain to the UAB47 (#6 E.Roussaw Jr.), 1ST DOWN.  | R4 |
|          |                  | <ul> <li>(03:30) No Huddle-Shotgun #4 J.Jones rush left for 0 yards to the UAB47 (#11 L.Cox; #4 T.Jones) PENALTY ULM Holding<br/>(#50 C.Miller) 10 yards from UAB47 to ULM43. NO PLAY.</li> </ul>  |    |
| 1-       | 20 ULN           | 143 (03:06) No Huddle-Shotgun #14 G.Booty pass incomplete short middle thrown to UAB45 QB hurried by #8 D.Little.  |    |
|          |                  | (03:01) No Huddle-Shotgun #14 G.Booty pass incomplete deep left to #12 J.Campbell thrown to UAB15.   |    |
|          |                  | 143 (02:55) No Huddle-Shotgun #18 T.Curry rush middle for 11 yards gain to the UAB46 (#2 E.Odinjor). 146 (02:01) #47 M Buon pupt 46 yords to the UAP00. Toyobbook, TUDNOVER ON DOWNS.  |    |
| 4-       | 9 UAE            | 46 (02:21) #47 M.Ryan punt 46 yards to the UAB00, Touchback, TURNOVER ON DOWNS.<br>8 plays, 29 yards, 04:19  |    |
| U,       | AB driv          | e starts at 02:15  |    |
|          |                  | (02:14) No Huddle-Shotgun #4 J.Zeno pass complete short right to #8 K.Shanks caught at UAB18, for 2 yards loss to the<br>UAB18 (#13 D.Godsey Jr).  |    |
| 2-       | 12 UAE           | <ul> <li>(18) (13) (14) No Huddle-Shotgun #4 J.Zeno pass complete short right to #10 T.McDonald caught at UAB14, for 9 yards to the UAB27 (#35 C.Glass Jr.), out of bounds.</li> </ul>   |    |
| 3-       | 3 UAE            | (11:16) No Huddle #1 A.Thomas rush left for 5 yards loss to the UAB22 (#8 C.Fauntroy; #6 T.Hopkins).   |    |
|          |                  | 22 PENALTY UAB Delay Of Game (#27 P.Foley) 5 yards from UAB22 to UAB17. NO PLAY.   |    |
|          |                  | (00:22) #27 P.Foley punt 11 yards to the UAB28 blocked by #17 J.Stewart, TURNOVER ON DOWNS.<br><i>3 plays, -3 yards, 01:59</i>   |    |
| U        | LM driv          | e starts at 00:16  |    |
| 1-       |                  | 28 (00:16) No Huddle-Shotaun #22 A Hardy rush middle for 0 yards to the LIAB28 (#12 S Bryant: #9 F Waller)   |    |

1-10 UAB28 (00:16) No Huddle-Shotgun #22 A.Hardy rush middle for 0 yards to the UAB28 (#12 S.Bryant; #9 E.Waller).





|         |       | Time  |   | 1st D | owns |   | Conve | ersions |         |          |           |
|---------|-------|-------|---|-------|------|---|-------|---------|---------|----------|-----------|
| Summary | Score | Poss  | R | Р     | Х    | Т | 3rd   | 4td     | Rushing | Passing  | Penalties |
| UAB     | 3     | 06:04 | 2 | 1     | 0    | 3 | 1-4   | 0-0     | 7-22    | 4-8-0-30 | 3-18      |
| ULM     | 3     | 08:56 | 3 | 0     | 1    | 4 | 1-3   | 0-0     | 12-50   | 2-4-0-13 | 2-15      |





3-3

|  |                   |            |        |      |            |          |                                     |            |      |       |     | ,      |      |      |
|--|-------------------|------------|--------|------|------------|----------|-------------------------------------|------------|------|-------|-----|--------|------|------|
| FIRST QUARTER  |                   |            |        |      |            |          |                                     | UAB        |      |       |     | ULN    | l    |      |
| Score  |                   |            |        |      |            |          |                                     | 3          |      |       |     | 3      |      |      |
| FIRST DOWNS  |                   |            |        |      |            |          |                                     | 3          |      |       |     | 4      |      |      |
| RUSHES-YARDS (NET  | )                 |            |        |      |            |          |                                     | 7-22       |      |       |     | 12-50  | )    |      |
| PASSING YDS (NET)  |                   |            |        |      |            |          |                                     | 30         |      |       |     | 13     |      |      |
| Passes Cmp-Att-Int   |                   |            |        |      |            |          |                                     | 4-8-0      |      |       |     | 2-4-0  | )    |      |
| TOTAL OFFENSE PLA  | YS-YAF            | <b>IDS</b> |        |      |            |          |                                     | 15-52      |      |       |     | 16-63  | 3    |      |
| Fumble Returns-Yards   |                   |            |        |      |            |          |                                     | 0-0        |      |       |     | 0-0    |      |      |
| Punt Returns-Yards   |                   |            |        |      |            |          |                                     | 0-0        |      |       |     | 1-13   |      |      |
| Kickoff Returns-Yards  |                   |            |        |      |            |          |                                     | 1-16       |      |       |     | 0-0    |      |      |
| Interception Returns-Ya  | rds               |            |        |      |            |          |                                     | 0-0        |      |       |     | 0-0    |      |      |
| Punts (Number-Avg)   |                   |            |        |      |            |          | 2                                   | 2-23.0     |      |       |     | 1-46.  | 0    |      |
| Fumbles-Lost   |                   |            |        |      |            |          |                                     | 0-0        |      |       |     | 0-0    |      |      |
| Penalties-Yards  |                   |            |        |      |            |          |                                     | 3-18       |      |       |     | 2-15   |      |      |
| Possession Time  |                   |            |        |      |            |          |                                     | 06:04      |      |       |     | 08:56  | 6    |      |
| Third-Down Conversion  | S                 |            |        |      |            |          |                                     | 1 of 4     |      |       |     | 1 of 3 | 3    |      |
| Fourth-Down Conversio  | ns                |            |        |      |            |          |                                     | 0 of 0     |      |       |     | 0 of ( | )    |      |
| Red-Zone Scores-Chan   | ces               |            |        |      |            |          |                                     | 0-0        |      |       |     | 2-2    |      |      |
|  |                   | UAI        | в      |      |            |          |                                     |            | UL   | м     |     |        |      |      |
| Rushing  | No.               | Gain       | Loss   | Net  | TD Lg      | Avg      | Rushing                             | No.        | Gain | Loss  | Net | TD     | Lg   | Avç  |
| Lee Beebe Jr.  | 4                 | 22         | 0      | 22   | 0 9        | 5.5      | Taven Curry                         | 3          | 25   | 0     | 25  | 0      | 11   | 8.3  |
| Isaiah Jacobs  | 1                 | 3          | 0      | 3    | 0 3        | 3.0      | James Jones                         | 4          | 22   | 0     | 22  | 0      | 9    | 5.5  |
| Jacob Zeno   | 1                 | 2          | 0      | 2    | 0 2        | 2.0      | Ahmad Hardy                         | 5          | 5    | 2     | 3   | 0      | 2    | 0.6  |
| Amare Thomas   | 1                 | 0          | 5      | -5   | 0 0        | -5.0     |                                     |            |      |       |     |        |      |      |
| Passing  | C-A-I             | Y          | ds T   | D    | Long       | Sack     | Passing                             | C-A-       | -I Y | ′ds 1 | ГD  | Long   | 3    | Sack |
| Jacob Zeno   | 4-8-0             | 3          | 30 (   | )    | 19         | 0        | General Booty                       | 2-4-(      | 0    | 13    | 0   | 9      | -    | 0    |
| Receiving  | TAR               | No.        | Yards  | YAC  | C TD       | Long     | Receiving                           | TAR        | No.  | Yards | YA  | C      | TD   | Long |
| Terrell McDonald   | 2                 | 2          | 28     | 30   | 0          | 19       | Taven Curry                         | 1          | 1    | 9     | 1:  | 2      | 0    | 9    |
| Lee Beebe Jr.  | 1                 | 1          | 4      | 6    | 0          | 4        | Davon Wells                         | 1          | 1    | 4     | 7   | ,      | 0    | 4    |
| Kam Shanks   | 1                 | 1          | -2     | 0    | 0          | 0        | Javon Campbell                      | 1          | 0    | 0     | C   | )      | 0    | 0    |
| Amare Thomas   | 1                 | 0          | 0      | 0    | 0          | 0        |                                     |            |      |       |     |        |      |      |
| Punting  | No.               | Yds        | Avg    | Long | a In20     | тв       | Punting                             | No.        | Yds  | Avg   | Lor | a      | In20 | ТВ   |
| Patrick Foley  | 1                 | 35         | 35.0   | 35   | 0          | 0        | Makenzie Ryan                       | 1          | 46   | 46.0  | 46  | -      | 0    | 1    |
| TEAM   | 1                 | 11         | 11.0   | 11   | 0          | 0        |                                     |            |      |       |     |        | •    |      |
| Punt Returns   | No.               |            | Yards  | Т    |            | Long     | Punt Returns                        | No.        |      | Yards | -   | ГD     | L    | ong  |
|  | -                 |            |        |      |            | <u> </u> | Davon Wells                         | 1          |      | 13    |     | 0      |      | 13   |
| Kick Returns   | No.               |            | Yards  | T    | D          | Long     | Kick Returns                        | No.        |      | Yards | -   | ГD     |      | ong  |
| Brandon Buckhaulter  | 1                 |            | 16     | C    | )          | 16       |                                     |            |      |       |     |        |      |      |
| Tackles  | UA-A              | 4          | Total  | S    | acks       | TFL      | Tackles                             | UA         | -A   | Total | (   | Sacks  |      | TFL  |
|  |                   |            | 2      |      | 0.0        | 0.0      | Tyrese Hopkins                      | 1-2        |      | 3     |     | 0.0    |      | 0.5  |
| Adrian Maddox  | 2-0               |            |        |      |            |          | • •                                 |            |      | -     |     |        |      |      |
|  | 2-0<br>2-0        |            |        |      |            | 0.0      | Wydett Williams Jr                  | 1-2        | 2    | 3     |     | 0.0    |      | 0.0  |
| Chris Bracy  | 2-0               |            | 2      |      | 0.0        | 0.0      | Wydett Williams Jr.<br>Billy Pullen | 1-2<br>0-2 |      | 3     |     | 0.0    |      | 0.0  |
| Adrian Maddox<br>Chris Bracy<br>Derrick Shepard Jr.<br>Everett Boussaw Jr. | 2-0<br>0-2        |            | 2<br>2 |      | 0.0<br>0.0 | 0.0      | Billy Pullen                        | 0-2        | 2    | 2     |     | 0.0    |      | 0.0  |
| Chris Bracy  | 2-0<br>0-2<br>1-1 |            | 2      |      | 0.0        |          |                                     |            | 2    |       |     |        |      |      |

 1st
 09:19
 ULM - #99 M.Larson 26 yd FG, 8-24, 04:21

 1st
 06:34
 UAB - #39 J.Delange 46 yd FG, 10-48, 02:45





### 2nd Quarter

|             |                | 2nd Quarter   |            |
|-------------|----------------|---|------------|
| 2-10        | UAB28          | (15:00) No Huddle-Shotgun #14 G.Booty pass complete short right to #85 R.Green caught at UAB21, for 12 yards to the   | P5         |
| 1 10        |                | UAB16 (#12 S.Bryant), 1ST DOWN.<br>(14:15) No Huddle Shetsup #22 A Herdy ruch middle for 16 yorde gain to the HAR00 TOHICHDOW(N) cleak 14:10, 1ST   | DC         |
| 1-10        | UABIO          | (14:15) No Huddle-Shotgun #22 A.Hardy rush middle for 16 yards gain to the UAB00 TOUCHDOWN, clock 14:10, 1ST DOWN.  | R6         |
|             | UAB03          | #99 M.Larson kick attempt good (H: #33 A.Wells, LS: #48 N.Wilson).  |            |
|             | 0.200          | UAB 3, ULM 10.  | ĺ          |
|             |                | 3 plays, 28 yards, 01:06  |            |
|             |                | (14:10) #99 M.Larson kickoff 59 yards to the UAB06 #9 E.Waller return 16 yards to the UAB22 (#0 T.Shorter; #9 A.Mack).  |            |
|             |                | <b>arts at 14:04</b><br>(14:02) No Huddle-Shotgun #29 L.Beebe Jr. rush right for 8 yards gain to the UAB30, out of bounds at UAB30.   |            |
|             |                | (13:48) No Huddle-Shotgun #29 E.Beebe 31. fush right for 8 yards gain to the OABS0, out of bounds at OABS0.<br>(13:48) No Huddle-Shotgun #4 J.Zeno pass complete short middle to #13 M.Holt-Bennett caught at UAB35, for 5 yards to<br>the UAB35 (#35 C.Glass Jr.), 1ST DOWN.       | P4         |
|             | UAB35<br>UAB38 | (13:20) No Huddle-Shotgun #29 L.Beebe Jr. rush middle for 3 yards gain to the UAB38 (#8 C.Fauntroy; #35 C.Glass Jr.).<br>(12:55) No Huddle-Shotgun #4 J.Zeno pass complete short middle to #10 T.McDonald caught at UAB41, for 9 yards to the<br>UAB47 (#35 C.Glass Jr.), 1ST DOWN. | P5         |
| 1-10        | UAB47          | (12:23) No Huddle-Shotgun #3 I.Jacobs rush middle for 5 yards gain to the ULM48 (#27 S.Saywahn).  |            |
|             |                | (11:40) No Huddle-Shotgun #29 L.Beebe Jr. rush right for 7 yards gain to the ULM41 (#1 C.Vigers; #54 B.Drillette), 1ST DOWN.  | R6         |
| 1-10        |                | (11:04) No Huddle-Shotgun #4 J.Zeno pass complete short middle to #8 K.Shanks caught at ULM36, for 9 yards to the ULM32 (#1 C.Vigers; #12 W.Williams Jr.).  |            |
| 2-1<br>1-10 |                | (10:44) No Huddle-Shotgun #3 I.Jacobs rush middle for 6 yards gain to the ULM26 (#8 C.Fauntroy), 1ST DOWN.<br>(10:24) No Huddle-Shotgun #4 J.Zeno pass complete short right to #48 B.Damous caught at ULM25, for 3 yards to the<br>ULM23 (#1 C.Vigers).                             | R7         |
| 2-7         | ULM23          | (09:47) No Huddle-Shotgun #4 J.Zeno pass complete short left to #29 L.Beebe Jr. caught at ULM26, for 6 yards to the ULM17 (#6 T.Hopkins).   |            |
| 3-1         |                | (09:25) No Huddle-Shotgun #29 L.Beebe Jr. rush middle for 5 yards gain to the ULM12 (#6 T.Hopkins), 1ST DOWN.   | R8         |
|             |                | (09:13) No Huddle-Shotgun #29 L.Beebe Jr. rush left for 5 yards gain to the ULM07 (#35 C.Glass Jr.), out of bounds. (08:44) No Huddle-Shotgun #29 L.Beebe Jr. rush middle for 0 yards to the ULM07 (#12 W.Williams Jr.).  |            |
| 20          | OLMOT          | (08:03) Timeout by UAB.   |            |
| 3-5         |                | (08:03) Shotgun #3 I.Jacobs rush middle for 4 yards gain to the ULM03 (#35 C.Glass Jr.; #5 B.Pullen).   |            |
| 4-1         |                | PENALTY UAB False Start (#78 D.Jones) 5 yards from ULM03 to ULM08. NO PLAY.   |            |
| 4-6         |                | (07:37) #39 J.Delange field goal attempt from 26 yards GOOD (H: #27 P.Foley, LS: #47 C.Moser), clock 07:34.<br>UAB 6, ULM 10.   |            |
| L           |                | 15 plays, 70 yards, 06:30   |            |
|             |                | (07:34) Timeout.  |            |
|             |                | (07:34) #38 N.Grant kickoff 65 yards to the ULM00, Touchback.   |            |
|             |                | arts at 07:34<br>. (07:04) No Lluddla, Shatawa #14, C. Baaty page complete chart right to #00 N Sulliven, by cought at Ll M02, for 00 yorde to  | 70         |
| 1-10        | ULIVI25        | (07:34) No Huddle-Shotgun #14 G.Booty pass complete short right to #80 N.Sullivan Jr. caught at ULM23, for 20 yards to the ULM45, out of bounds at ULM45, 1ST DOWN.   | P7         |
| 1-10        | ULM45          | (07:05) No Huddle-Shotgun #4 J.Jones rush middle for 5 yards gain to the ULM50 (#12 S.Bryant; #6 E.Roussaw Jr.).  |            |
| 2-5         | UAB50          | (06:30) No Huddle-Shotgun #4 J.Jones rush right for 7 yards gain to the UAB43 (#12 S.Bryant; #31 D.Lee), 1ST DOWN.  | R8         |
| 1-10        | UAB43          | PENALTY ULM False Start (#12 J.Campbell) 5 yards from UAB43 to UAB48. NO PLAY.  |            |
| 1-15        | UAB48          | (05:25) No Huddle-Shotgun #14 G.Booty pass complete short right to #80 N.Sullivan Jr. caught at ULM45, for 2 yards to the UAB46 (#12 S.Bryant).   |            |
| 2-13        | UAB46          | (04:45) No Huddle-Shotgun #18 T.Curry rush middle for 10 yards gain to the UAB36 (#12 S.Bryant; #15 M.Moore).   |            |
|             |                |   |            |
| 4-1         | UAB34          | (03:29) No Huddle-Shotgun #22 A.Hardy rush middle for 0 yards to the UAB34 (#11 L.Cox; #12 S.Bryant), TURNOVER ON   |            |
|             |                | DOWNS.  |            |
| UAB         | drive sta      | 7 plays, 41 yards, 04:10<br>Ints at 03:24   |            |
|             | UAB34          | (03:24) No Huddle-Shotgun #29 L.Beebe Jr. rush middle for 6 yards gain to the UAB40 (#35 C.Glass Jr.; #13 D.Godsey Jr).   |            |
| 2-4         | UAB40          | (03:02) No Huddle-Shotgun #29 L.Beebe Jr. rush middle for 1 yard gain to the UAB41 (#41 D.Howell).  | -          |
| 3-3         | UAB41          | (02:27) No Huddle-Shotgun #4 J.Zeno pass complete short right to #3 I.Jacobs caught at UAB40, for 6 yards to the UAB47 (#13 D.Godsey Jr), out of bounds, 1ST DOWN.  | P9         |
| 1-10        | UAB47          | (02:02) No Huddle-Shotgun #4 J.Zeno sacked for loss of 9 yards to the UAB38 (#5 B.Pullen), fumble by #4 J.Zeno recovered by ULM #97 E.Barquet Jr. at UAB38, End Of Play.  |            |
| ШΜ          | drive sta      | 4 plays, 4 yards, 01:27<br>arts at 01:57  |            |
| 0           | 2              | (01:57) Timeout.  |            |
| -           | UAB38          | (01:57) No Huddle-Shotgun #18 T.Curry rush left for 0 yards to the UAB38 (#95 D.Shepard Jr.; #6 E.Roussaw Jr.).   |            |
|             | UAB38          | (01:12) No Huddle-Shotgun #14 G.Booty pass incomplete short right to #3 D.Wells thrown to UAB32.  | <b>D</b> 2 |
|             | UAB38<br>UAB28 | (01:09) No Huddle-Shotgun #18 T.Curry rush left for 10 yards gain to the UAB28 (#4 T.Jones; #11 L.Cox), 1ST DOWN.<br>(00:47) No Huddle-Shotgun #18 T.Curry rush left for 4 yards gain to the UAB24 (#95 D.Shepard Jr.; #0 O.Brothers).  | R9         |
| 1-10        |                | (00:34) Timeout by ULM.   |            |
| 2-6         | UAB24          | (00:34) No Huddle-Shotgun #14 G.Booty pass incomplete short left to #22 A.Hardy thrown to UAB20.  |            |
| 3-6         | UAB24          | (00:30) No Huddle-Shotgun #18 T.Curry rush middle for 5 yards gain to the UAB19 (#5 C.Bracy; #8 D.Little).  |            |
| A 4         |                | (00:07) Timeout by UAB.   |            |
| 4-1         | UAB19          | (00:07) #99 M.Larson field goal attempt from 37 yards GOOD (H: #33 A.Wells, LS: #48 N.Wilson), clock 00:03.<br>UAB 6, ULM 13.   |            |
| L           |                | 7 plays, 19 yards, 01:54  |            |
|             |                |   |            |

7 plays, 19 yards, 01:54 (00:03) #99 M.Larson kickoff 54 yards to the UAB11 #22 R.Peppins return 19 yards to the UAB30 (#1 C.Vigers; #4 T.Randle).





|         |       | Time  |   | 1st D | owns |   | Conve | ersions |         |          |           |
|---------|-------|-------|---|-------|------|---|-------|---------|---------|----------|-----------|
| Summary | Score | Poss  | R | Р     | Х    | т | 3rd   | 4td     | Rushing | Passing  | Penalties |
| UAB     | 3     | 08:06 | 3 | 3     | 0    | 6 | 2-3   | 0-0     | 12-41   | 6-6-0-38 | 1-5       |
| ULM     | 10    | 06:54 | 3 | 2     | 0    | 5 | 1-3   | 0-1     | 10-59   | 3-5-0-34 | 1-5       |





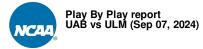
| SECOND QUARTER         |       |      |      |     |    |    |     |         | UAB    |      |      |     | ULM    |    |     |
|------------------------|-------|------|------|-----|----|----|-----|---------|--------|------|------|-----|--------|----|-----|
| Score                  |       |      |      |     |    |    |     |         | 3      |      |      |     | 10     |    |     |
| FIRST DOWNS            |       |      |      |     |    |    |     |         | 6      |      |      |     | 5      |    |     |
| RUSHES-YARDS (NE       | Г)    |      |      |     |    |    |     |         | 12-41  |      |      |     | 10-59  |    |     |
| PASSING YDS (NET)      |       |      |      |     |    |    |     |         | 38     |      |      |     | 34     |    |     |
| Passes Cmp-Att-Int     |       |      |      |     |    |    |     |         | 6-6-0  |      |      |     | 3-5-0  |    |     |
| TOTAL OFFENSE PL       | AYS-Y | ARDS |      |     |    |    |     |         | 18-79  |      |      |     | 15-93  |    |     |
| Fumble Returns-Yards   |       |      |      |     |    |    |     |         | 0-0    |      |      |     | 0-0    |    |     |
| Punt Returns-Yards     |       |      |      |     |    |    |     |         | 0-0    |      |      |     | 0-0    |    |     |
| Kickoff Returns-Yards  |       |      |      |     |    |    |     |         | 2-35   |      |      |     | 0-0    |    |     |
| Interception Returns-Y | ards  |      |      |     |    |    |     |         | 0-0    |      |      |     | 0-0    |    |     |
| Punts (Number-Avg)     |       |      |      |     |    |    |     |         | 0-0.0  |      |      |     | 0-0.0  |    |     |
| Fumbles-Lost           |       |      |      |     |    |    |     |         | 1-1    |      |      |     | 0-0    |    |     |
| Penalties-Yards        |       |      |      |     |    |    |     |         | 1-5    |      |      |     | 1-5    |    |     |
| Possession Time        |       |      |      |     |    |    |     |         | 08:06  |      |      |     | 06:54  |    |     |
| Third-Down Conversior  | IS    |      |      |     |    |    |     |         | 2 of 3 |      |      |     | 1 of 3 |    |     |
| Fourth-Down Conversion | ons   |      |      |     |    |    |     |         | 0 of 0 |      |      |     | 0 of 1 |    |     |
| Red-Zone Scores-Char   | nces  |      |      |     |    |    |     |         | 1-1    |      |      |     | 1-1    |    |     |
|                        |       | UA   | в    |     |    |    |     |         |        | ULI  | M    |     |        |    |     |
| Rushing                | No.   | Gain | Loss | Net | TD | Lg | Ava | Rushing | No.    | Gain | Loss | Net | TD     | La | Avg |

| Rushing             | No.   | Gain | Loss  | Net  | TD    | Lg   | Avg  |
|---------------------|-------|------|-------|------|-------|------|------|
| Lee Beebe Jr.       | 8     | 35   | 0     | 35   | 0     | 8    | 4.4  |
| Isaiah Jacobs       | 3     | 15   | 0     | 15   | 0     | 6    | 5.0  |
| Jacob Zeno          | 1     | 0    | 9     | -9   | 0     | 0    | -9.0 |
| Passing             | C-A-  | I Y  | ds    | TD   | Long  | I    | Sack |
| Jacob Zeno          | 6-6-0 | ) (  | 38    | 0    | 9     |      | 1    |
| Receiving           | TAR   | No.  | Yard  | s YA | °C .  | TD   | Long |
| Terrell McDonald    | 1     | 1    | 9     | 6    | 5     | 0    | 9    |
| Kam Shanks          | 1     | 1    | 9     | 4    |       | 0    | 9    |
| Lee Beebe Jr.       | 1     | 1    | 6     | g    |       | 0    | 6    |
| Isaiah Jacobs       | 1     | 1    | 6     | 7    | ,     | 0    | 6    |
| Punting             | No.   | Yds  | Avg   | Lor  | ıg    | In20 | тв   |
| Punt Returns        | No.   |      | Yards | -    | ΓD    | L    | ong  |
| Kick Returns        | No.   |      | Yards | -    | ΓD    | L    | ong  |
| Ryan Peppins        | 1     |      | 19    |      | 0     |      | 19   |
| Emmanuel Waller     | 1     |      | 16    |      | 0     |      | 16   |
| Tackles             | UA-   | Α    | Total | 9    | Sacks |      | TFL  |
| Sirad Bryant        | 2-4   | 1    | 6     |      | 0.0   |      | 0.0  |
| Derrick Shepard Jr. | 0-2   | 2    | 2     |      | 0.0   |      | 0.0  |
| Desmond Little      | 0-2   | 2    | 2     |      | 0.0   |      | 0.0  |
| Everett Roussaw Jr. | 0-2   | 2    | 2     |      | 0.0   |      | 0.0  |
| Qtr Time Scoring Pl |       |      |       |      |       |      |      |

|                   |       | UL   | IVI   |      |      |      |      |
|-------------------|-------|------|-------|------|------|------|------|
| Rushing           | No.   | Gain | Loss  | Net  | TD   | Lg   | Avg  |
| Taven Curry       | 6     | 31   | 0     | 31   | 0    | 10   | 5.2  |
| Ahmad Hardy       | 2     | 16   | 0     | 16   | 1    | 16   | 8.0  |
| James Jones       | 2     | 12   | 0     | 12   | 0    | 7    | 6.0  |
| Passing           | C-A-I | ۲ Y  | /ds   | TD   | Long |      | Sack |
| General Booty     | 3-5-0 |      | 34    | 0    | 20   |      | 0    |
| Receiving         | TAR   | No.  | Yard  | s YA |      | ٢D   | Long |
| Nate Sullivan Jr. | 2     | 2    | 22    | 3    | 1    | 0    | 20   |
| Rylan Green       | 1     | 1    | 12    | 5    | 5    | 0    | 12   |
| Davon Wells       | 1     | 0    | 0     | (    | )    | 0    | 0    |
| Ahmad Hardy       | 1     | 0    | 0     | (    | )    | 0    | 0    |
| Punting           | No.   | Yds  | Avg   | Lor  | ng   | In20 | тв   |
| Punt Returns      | No.   |      | Yards |      | TD   | L    | .ong |
| Kick Returns      | No.   |      | Yards |      | TD   | L    | .ong |
|                   |       |      |       |      |      |      |      |

| ackles                | UA-A         | Total         | Sacks           | TFL         |   | Tackles        | Tackles UA-A       | Tackles UA-A Total   | Tackles UA-A Total Sacks |
|-----------------------|--------------|---------------|-----------------|-------------|---|----------------|--------------------|----------------------|--------------------------|
| Sirad Bryant          | 2-4          | 6             | 0.0             | 0.0         | - | Carl Glass Jr. | Carl Glass Jr. 3-3 | Carl Glass Jr. 3-3 6 | Carl Glass Jr. 3-3 6 0.0 |
| Derrick Shepard Jr.   | 0-2          | 2             | 0.0             | 0.0         |   | Car'lin Vigers | Car'lin Vigers 1-3 | Car'lin Vigers 1-3 4 | Car'lin Vigers 1-3 4 0.0 |
| Desmond Little        | 0-2          | 2             | 0.0             | 0.0         |   | Billy Pullen   | Billy Pullen 1-1   | Billy Pullen 1-1 2   | Billy Pullen 1-1 2 1.0   |
| Everett Roussaw Jr.   | 0-2          | 2             | 0.0             | 0.0         |   | Carl Fauntroy  | Carl Fauntroy 1-1  | Carl Fauntroy 1-1 2  | Carl Fauntroy 1-1 2 0.0  |
| Qtr Time Scoring Pla  | ау           |               |                 |             |   |                |                    |                      |                          |
| 2nd 14:10 ULM - #22 A | A.Hardy 16 y | d rush (#99 N | I.Larson kick), | 3-28, 01:06 | 6 | 6              | 6                  | 6                    | 6                        |
| 2nd 07:34 UAB - #39 J | Delange 26   | yd FG, 15-70  | 0, 06:30        |             |   |                |                    |                      |                          |
| 2nd 00:03 ULM - #99 N | A.Larson 37  | yd FG, 7-19,  | 01:54           |             |   |                |                    |                      |                          |

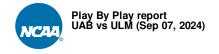




### 244 0

|             |                |   | 3rd Qua  | irter  |      |
|-------------|----------------|---|--|--|------|
|             | ما بيان م      | (15:00) #38 N.Grant kickoff 62  | yards to the ULM03 fair catc   | h by #3 D.Wells at ULM03.  |      |
| 1-10        | ULM25          |   |  | gain to the ULM30 (#0 O.Brothers; #6 E.Roussaw Jr.).<br>rds gain to the ULM35 (#6 E.Roussaw Jr.; #15 M.Moore), 1ST   | R10  |
| 1-10        | ULM35          |   | 4 G.Booty pass complete sh   | ort left to #3 D.Wells caught at ULM35, for 1 yard to the ULM36  |      |
| 2-9         | ULM36          |   | 4 G.Booty pass incomplete s  | hort middle to #4 J.Jones thrown to ULM35 QB hurried by #7   |      |
| 3-9<br>3-14 |                |   | 4 G.Booty pass complete sh   | /I36 to ULM31. NO PLAY.<br>ort middle to #3 D.Wells caught at ULM46, for 15 yards to the   | P11  |
| 2-6<br>3-6  | ULM50<br>ULM50 | (11:44) No Huddle-Shotgun #2<br>(11:06) No Huddle-Shotgun #                                 | 22 A.Hardy rush middle for 4<br>22 A.Hardy rush left for 0 yard<br>4 G.Booty pass incomplete s | vards gain to the ULM50 (#6 E.Roussaw Jr.; #8 D.Little).<br>Is to the ULM50 (#36 K.Hill; #6 E.Roussaw Jr.).<br>hort right to #3 D.Wells thrown to UAB44.                         |      |
| 4-6         | ULM50          | (11:03) #47 M.Ryan punt 46 y  | ards to the UAB04, TURNOV<br><i>8 plays, 25 ya</i>   |  |      |
| UAB         | drive sta      | rts at 10:53  | o piajo, 20 ju   |  |      |
|             |                |   |  | r 1 yard gain to the UAB05 (#13 D.Godsey Jr; #18 K.Wells).<br>or 5 yards loss to the UAB00 (#5 B.Pullen). #5 B.Pullen  |      |
| -<br>-      |                | SAFETY, clock 10:19.  | -  |  |      |
|             |                |   | UAB 6, UL<br>2 plays, -4 ya  |  |      |
|             |                | (10:19) Timeout.  | 2 piays, -4 ya   | us, 00.34  |      |
|             | drive et       | T.McNichols).   | yards to the ULM24 #3 D.We   | ells return 15 yards to the ULM39 (#25 J.Smyre; #26  |      |
|             |                | urts at 10:15´<br>(10:14) No Huddle-Shotaun #:  | 2 A Hardy rush middle for 4  | vards gain to the ULM43 (#12 S.Bryant; #92 K.Penn).  |      |
| 2-6         | ULM43          | (09:36) No Huddle-Shotgun #2<br>(09:10) No Huddle-Shotgun #2                                | 22 A.Hardy rush right for 4 ya   | rds gain to the ULM47 (#0 O.Brothers; #9 E.Waller).<br>vards gain to the ULM49 (#15 M.Moore; #2 E.Odinjor), 1ST  | R12  |
| 1-10        | ULM49          | DOWN.<br>(08:28) No Huddle-Shotgun #2<br>DOWN.  | 22 A.Hardy rush right for 19 y   | ards gain to the UAB32 (#1 C.Dempsey; #7 A.Maddox), 1ST  | R13  |
| 2-8         | UAB30          | (07:41) No Huddle-Shotgun #<br>(06:57) No Huddle-Shotgun #                                  | 4 G.Booty rush right for 2 ya  | ards gain to the UAB30 (#2 E.Odinjor; #11 L.Cox).<br>rds gain to the UAB28 (#6 E.Roussaw Jr.), out of bounds.<br>ort middle to #2 J.Godfrey caught at UAB21, for 18 yards to the | P14  |
|             |                | UAB10 (#21 T.Jakubec; #12 S   | Bryant), 1ST DOWN.   | vards gain to the UAB04 (#95 D.Shepard Jr.; #12 S.Bryant).   |      |
| 2-G         | UAB04          |   | 7 H.Herring rush right for 4 y   | ards gain to the UAB00 TOUCHDOWN, clock 04:52, 1ST   | R15  |
|             | UAB03          | #99 M.Larson kick attempt go  |  |  |      |
|             |                |   | UAB 6, UL<br>9 plays, 61 ya  |  |      |
|             |                | (04:52) Timeout.<br>(04:52) #99 M.Larson kickoff 6  |  |  |      |
|             |                | rts at 04:52  |  |  |      |
| 1-10<br>2-9 | UAB25<br>UAB26 | (04:52) No Huddle-Shotgun #4<br>(04:29) No Huddle-Shotgun #4<br>UAB39 (#1 C.Vigers), 1ST DO | J.Zeno pass complete short   | d gain to the UAB26, End Of Play.<br>left to #29 L.Beebe Jr. caught at UAB25, for 13 yards to the  | P10  |
|             |                | (03:57) No Huddle-Shotgun #4<br>C.Fauntroy.   | J.Zeno pass incomplete sho   | rt right to #8 K.Shanks thrown to UAB45 broken up by #8  |      |
|             | UAB39<br>UAB45 | (03:52) Shotgun #4 J.Zeno rus<br>(03:31) No Huddle-Shotgun #3<br>DOWN.                      | sh middle for 6 yards gain to t<br>3 I.Jacobs rush middle for 5 y                              | he UAB45 (#35 C.Glass Jr.; #7 D.Knudsen).<br>ards gain to the UAB50 (#4 T.Randle; #7 D.Knudsen), 1ST   | R11  |
|             |                | (02:58) No Huddle-Shotgun #4<br>#18 K.Wells.  |  | rt right to #13 M.Holt-Bennett thrown to ULM50 QB hurried by   |      |
|             |                | bounds PENALTY UAB Holdin   | g (#78 D.Jones) 10 yards froi  | ards gain to the ULM04 (#12 W.Williams Jr.; #4 T.Randle), out of<br>n ULM50 to UAB40. NO PLAY.   | f    |
| 2-20<br>3-7 |                | ULM47 (#12 W.Williams Jr.; #  | 54 B.Drillette).   | middle to #1 A.Thomas caught at UAB44, for 13 yards to the gain to the ULM36 (#7 D.Knudsen; #27 S.Saywahn), 1ST  | R12  |
| 0-1         | 0010147        | DOWN.   | soono ruon leit ior i ri yalus   | $\pi$ gain to the OLIVIOU ( $\pi$ i D. Mildoon, $\pi$ i O.Oaywallij, 101   | 1112 |
| 1-10        | ULM36          | (01:17) No Huddle-Shotgun #3<br>by #0 T.Shorter recovered by                                |  |  |      |
|             |                | orts at 01:07   |  |  |      |
| 1-10<br>2-1 |                |   |  | s gain to the ULM46 (#36 K.Hill).<br>rds gain to the ULM49 (#5 C.Bracy), 1ST DOWN.   | R16  |
|             |                | Time  | 1st Downs  | Conversions  |      |

POWERED BY genius sports



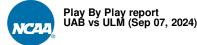
| Summary | Score | Poss  | R | Р | Х | т | 3rd | 4td | Rushing | Passing  | Penalties |
|---------|-------|-------|---|---|---|---|-----|-----|---------|----------|-----------|
| UAB     | 0     | 04:19 | 2 | 1 | 0 | 3 | 2-2 | 0-0 | 7-18    | 2-4-0-26 | 1-10      |
| ULM     | 9     | 10:41 | 5 | 2 | 0 | 7 | 3-4 | 0-0 | 14-69   | 3-5-0-34 | 1-5       |





| THIRD QUARTER           |          |       |          |     |       |      |      |                 | UAB    |      |       |     | ULN   | 1    |      |
|-------------------------|----------|-------|----------|-----|-------|------|------|-----------------|--------|------|-------|-----|-------|------|------|
| Score                   |          |       |          |     |       |      |      |                 | 0      |      |       |     | 9     |      |      |
| FIRST DOWNS             |          |       |          |     |       |      |      |                 | 3      |      |       |     | 7     |      |      |
| RUSHES-YARDS (NET       | Г)       |       |          |     |       |      |      |                 | 7-18   |      |       |     | 14-6  | 9    |      |
| PASSING YDS (NET)       |          |       |          |     |       |      |      |                 | 26     |      |       |     | 34    |      |      |
| Passes Cmp-Att-Int      |          |       |          |     |       |      |      |                 | 2-4-0  |      |       |     | 3-5-0 | )    |      |
| TOTAL OFFENSE PL        | AYS-YAF  | RDS   |          |     |       |      |      |                 | 11-44  |      |       |     | 19-10 | )3   |      |
| Fumble Returns-Yards    |          |       |          |     |       |      |      |                 | 0-0    |      |       |     | 0-0   |      |      |
| Punt Returns-Yards      |          |       |          |     |       |      |      |                 | 0-0    |      |       |     | 0-0   |      |      |
| Kickoff Returns-Yards   |          |       |          |     |       |      |      |                 | 0-0    |      |       |     | 1-15  | 5    |      |
| Interception Returns-Ya | ards     |       |          |     |       |      |      |                 | 0-0    |      |       |     | 0-0   |      |      |
| Punts (Number-Avg)      |          |       |          |     |       |      |      |                 | 0-0.0  |      |       |     | 1-46. | 0    |      |
| Fumbles-Lost            |          |       |          |     |       |      |      |                 | 1-1    |      |       |     | 0-0   |      |      |
| Penalties-Yards         |          |       |          |     |       |      |      |                 | 1-10   |      |       |     | 1-5   |      |      |
| Possession Time         |          |       |          |     |       |      |      |                 | 04:19  |      |       |     | 10:4  | 1    |      |
| Third-Down Conversion   | IS       |       |          |     |       |      |      |                 | 2 of 2 |      |       |     | 3 of  | 4    |      |
| Fourth-Down Conversion  | ons      |       |          |     |       |      |      |                 | 0 of 0 |      |       |     | 0 of  | 0    |      |
| Red-Zone Scores-Char    | nces     |       |          |     |       |      |      |                 | 0-0    |      |       |     | 1-1   |      |      |
|                         |          | UA    | В        |     |       |      |      |                 |        | ULI  | М     |     |       |      |      |
| Rushing                 | No.      | Gain  | Loss     | Net | TD    | Lg   | Avg  | Rushing         | No.    | Gain | Loss  | Net | TD    | Lg   | Av   |
| Jacob Zeno              | 3        | 18    | 0        | 18  | 0     | 11   | 6.0  | Ahmad Hardy     | 7      | 39   | 0     | 39  | 0     | 19   | 5.6  |
| Isaiah Jacobs           | 2        | 5     | 1        | 4   | 0     | 5    | 2.0  | James Jones     | 4      | 22   | 0     | 22  | 0     | 9    | 5.   |
| Lee Beebe Jr.           | 1        | 1     | 0        | 1   | 0     | 1    | 1.0  | Hunter Herring  | 1      | 4    | 0     | 4   | 1     | 4    | 4.0  |
| Lee Witherspoon         | 1        | 0     | 5        | -5  | 0     | 0    | -5.0 | Taven Curry     | 1      | 2    | 0     | 2   | 0     | 2    | 2.0  |
| Passing                 | C-A-I    | Y     | ′ds T    | D   | Lon   | g    | Sack | Passing         | C-A-I  | Y    | ds 1  | D   | Long  | g    | Sack |
| Jacob Zeno              | 2-4-0    | 2     | 26       | C   | 13    |      | 0    | General Booty   | 3-5-0  | ;    | 34    | 0   | 18    |      | 0    |
| Receiving               | TAR      | No.   | Yards    | YA  | AC    | TD   | Long | Receiving       | TAR    | No.  | Yards | YA  | AC    | TD   | Long |
| Lee Beebe Jr.           | 1        | 1     | 13       | 1   | 4     | 0    | 13   | Davon Wells     | 3      | 2    | 16    | 1   |       | 0    | 15   |
| Amare Thomas            | 1        | 1     | 13       | ę   | 9     | 0    | 13   | Jake Godfrey    | 1      | 1    | 18    | 1   | 1     | 0    | 18   |
| Kam Shanks              | 1        | 0     | 0        | C   | )     | 0    | 0    | James Jones     | 1      | 0    | 0     | C   | )     | 0    | 0    |
| Malachi Holt-Bennett    | 1        | 0     | 0        | (   | )     | 0    | 0    |                 |        |      |       |     |       |      |      |
| Punting                 | No.      | Yds   | Avg      | Lor | ng    | In20 | тв   | Punting         | No.    | Yds  | Avg   | Lor | ng    | In20 | TE   |
|                         |          |       |          |     | -     |      |      | Makenzie Ryan   | 1      | 46   | 46.0  | 46  | 5     | 1    | 0    |
| Punt Returns            | No.      |       | Yards    | •   | TD    | L    | ong  | Punt Returns    | No.    |      | Yards | •   | TD    | L    | ong  |
| Kick Returns            | No.      |       | Yards    |     | TD    |      | Long | Kick Returns    | No.    |      | Yards |     | TD    |      | ong  |
|                         |          |       |          |     |       | _    | 3    | Davon Wells     | 1      |      | 15    |     | 0     |      | 15   |
| Tackles                 | UA-A     | Δ     | Total    | 9   | Sacks | 3    | TFL  | Tackles         | UA-A   | 4    | Total | 9   | Sacks |      | TFL  |
| Everett Roussaw Jr.     | 1-4      |       | 5        |     | 0.0   |      | 0.0  | Daniel Knudsen  | 0-3    |      | 3     |     | 0.0   |      | 0.0  |
| Kelvin Hill             | 2-1      |       | 3        |     | 0.0   |      | 0.0  | Billy Pullen    | 1-0    |      | 1     |     | 0.0   |      | 1.0  |
| Michael Moore           | 1-2      |       | 3        |     | 0.0   |      | 0.0  | Brett Drillette | 0-1    |      | 1     |     | 0.0   |      | 0.0  |
| Sirad Bryant            | 0-3      |       | 3        |     | 0.0   |      | 0.0  | Car'lin Vigers  | 1-0    |      | 1     |     | 0.0   |      | 0.0  |
| Qtr Time Scoring P      |          |       | 0        |     | 0.0   |      | 0.0  | Our int Vigers  | 1-0    |      | ,     |     | 0.0   |      |      |
| 3rd 10:19 ULM - #5 E    |          | CAFET | N 00.04  |     |       |      |      |                 |        |      |       |     |       |      | V-H  |
|                         | - Pullen | SAFFI | r. UU:34 |     |       |      |      |                 |        |      |       |     |       |      | 0-2  |





### 4th Quarter

- 1-10 ULM49 (15:00) No Huddle-Shotgun #4 J.Jones rush right for 0 yards to the ULM49 (#0 O.Brothers; #11 L.Cox).
- 2-10 ULM49 (14:18) No Huddle-Shotgun #14 G.Booty pass complete short left to #12 J.Campbell caught at UAB46, for 6 yards to the UAB45 (#36 K.Hill), out of bounds.
- (13:38) Timeout by ULM. 3-4UAB45 (13:37) No Huddle-Shotgun #18 T.Curry rush middle for 1 yard gain to the UAB44 (#8 D.Little; #15 M.Moore).
- UAB44 PENALTY ULM Delay Of Game (#47 M.Ryan) 5 yards from UAB44 to UAB49. NO PLAY. 4-3
- 4-8 UAB49 (12:46) #47 M.Ryan punt 43 yards to the UAB06, TURNOVER ON DOWNS.
  - 5 plays, 14 yards, 03:30

### UAB drive starts at 12:37

1-10 UAB06 (12:37) No Huddle-Shotgun #29 L.Beebe Jr. rush middle for 4 yards gain to the UAB10 (#35 C.Glass Jr.; #7 D.Knudsen). UAB10 (12:08) No Huddle-Shotgun #4 J.Zeno pass incomplete short middle to #6 C.Milliner thrown to UAB13. 2-6 UAB10 (12:03) No Huddle-Shotgun #4 J.Zeno pass complete short right to #29 L.Beebe Jr. caught at UAB18, for 8 yards to the P13 3-6 UAB18 (#54 B.Drillette), out of bounds, 1ST DOWN. 1-10 UAB18 (11:40) No Huddle-Shotgun #4 J.Zeno pass complete short left to #1 A.Thomas caught at UAB18, for 4 yards to the UAB22 (#4 T.Randle; #8 C.Fauntroy). UAB22 (11:11) No Huddle-Shotgun #3 I.Jacobs rush left for 8 yards gain to the UAB30 (#5 B.Pullen), 1ST DOWN. R14 2-6 1-10 UAB30 (10:40) Shotgun #4 J.Zeno pass intercepted by #1 C.Vigers at UAB30 #1 C.Vigers return 30 yards to the UAB00 TOUCHDOWN, clock 10:34. UAB03 #99 M.Larson kick attempt good (H: #33 A.Wells, LS: #48 N.Wilson) UAB 6, ULM 29. 6 plays, 24 yards, 02:03

## (10:33) Timeout.

(10:33) #99 M.Larson kickoff 54 yards to the UAB11 #22 R.Peppins return 10 yards to the UAB21 (#9 A.Mack). UAB drive starts at 10:26 1-10 UAB21 (10:26) Shotgun #4 J.Zeno pass complete short left to #8 K.Shanks caught at UAB19, for 16 yards to the UAB37 (#2 P15 K.Wilson), 1ST DOWN. 1-10 UAB37 (10:01) Shotgun #4 J.Zeno pass incomplete short right to #13 M.Holt-Bennett thrown to UAB40 QB hurried by #18 K.Wells. P16

- 2-10 UAB37 (09:54) No Huddle-Shotgun #4 J.Zeno pass complete short right to #8 K.Shanks caught at ULM47, for 20 yards to the ÙLM43, out of bounds at ULM43, 1ST DOWN.
- 1-10 ULM43 (09:03) Shotgun #4 J.Zeno rush middle for 3 yards gain to the ULM40 (#54 B.Drillette; #13 D.Godsey Jr) PENALTY UAB UNR: Unnecessary Roughness (#71 Q.Yates) 15 yards from ULM40 to UAB45.
- 2-22 UAB45 (08:27) Shotgun #4 J.Zeno pass complete short left to #1 A.Thomas caught at UAB44, for 0 yards to the UAB45 (#12 W.Williams Jr.).
- 3-22 UAB45 PENALTY UAB False Start 5 yards from UAB45 to UAB40. NO PLAY.
- 3-27 UAB40 (08:11) Shotgun #4 J.Zeno pass incomplete short right to #1 A.Thomas thrown to UAB40.
- 4-27 UAB40 (08:08) #27 P.Foley punt 46 yards to the ULM14 fair catch by #3 D.Wells at ULM14. 6 plays, 19 yards, 02:22

### ULM drive starts at 08:04

- (08:04) Timeout. 1-10 ULM14 (08:04) No Huddle-Shotgun #18 T.Curry rush middle for 2 yards gain to the ULM16 (#19 D.Smith; #2 E.Odinjor).
- (07:58) Timeout by UAB.
- (07:58) No Huddle-Shotgun #18 T.Curry rush middle for 3 yards gain to the ULM19 (#19 D.Smith; #95 D.Shepard Jr.). 2-8 ULM16 (07:52) Timeout by UAB.
- 3 5ULM19 (07:52) No Huddle-Shotgun #14 G.Booty pass incomplete short right to #6 W.Campbell VI thrown to ULM22 broken up by #4 T.Jones
- ULM19 (07:45) #47 M.Ryan punt 33 yards to the UAB48, TURNOVER ON DOWNS. 4-5 3 plays, 5 yards, 00:29

### UAB drive starts at 07:35

- (07:32) No Huddle-Shotgun #4 J.Zeno sacked for loss of 9 yards to the UAB39 (#0 T.Shorter). 1-10 UAB48
- 2-19 UAB39 (07:08) No Huddle-Shotgun #4 J.Zeno sacked for loss of 6 yards to the UAB33 (#18 K.Wells, #5 B.Pullen).
- 3-25 UAB33 (06:26) No Huddle-Shotgun #4 J.Zeno pass complete short right to #48 B.Damous caught at UAB37, for 6 yards to the UAB39 (#12 W.Williams Jr.).
- 4-19 UAB39 (05:51) No Huddle-Shotgun #4 J.Zeno sacked for loss of 2 yards to the UAB37 (#12 W.Williams Jr., #41 D.Howell), TURNÖVER ON DOWNS. 4 plays, -11 yards, 01:50

### ULM drive starts at 05:45

- 1-10 UAB37 (05:45) No Huddle-Shotgun #34 O.Smith rush middle for 11 yards gain to the UAB26 (#4 T.Jones; #12 S.Bryant), 1ST **RX18** DOWN, PENALTY UAB Personal Foul (#15 M.Moore) 13 yards from UAB26 to UAB13, 1ST DOWN. 1-10 UAB13 (05:11) No Huddle-Shotgun #34 O.Smith rush left for 1 yard gain to the UAB12 (#4 T.Jones; #19 D.Smith) PENALTY ULM UNS: Unsportsmanlike Conduct (#75 Q.McBroom) 15 yards from UAB12 to UAB27. (04:33) No Huddle-Shotgun #26 B.Galloway rush middle for 3 yards gain to the UAB24 (#2 E.Odinjor; #10 E.Toussom). 2-24 UAB27
- (03:47) Timeout by ULM. 3-21 UAB24 (03:47) No Huddle-Shotgun #26 B.Galloway rush middle for 2 yards gain to the UAB22 (#4 T.Jones; #12 S.Bryant).
- (03:40) Timeout by UAB.

(03:40) #99 M.Larson field goal attempt from 40 yards GOOD (H: #33 A.Wells, LS: #48 N.Wilson), clock 03:36. 4-19 UAB22

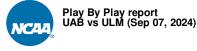
### UAB 6, ULM 32.

5 plays, 15 yards, 02:09 (03:36) #99 M.Larson kickoff 63 yards to the UAB02 #22 R.Peppins return 20 yards to the UAB22 (#32 N.Torres; #35 C.Glass Jr.).

### UAB drive starts at 03:29

- 1-10 UAB22 (03:29) No Huddle-Shotgun #4 J.Zeno pass complete short left to #1 A.Thomas caught at UAB26, for 4 yards to the UAB26 (#13 D.Godsey Jr).
- P17 2-6 UAB26 (03:04) No Huddle-Shotgun #4 J.Zeno pass complete short middle to #1 A.Thomas caught at UAB30, for 9 yards to the UAB35 (#27 S.Saywahn; #35 C.Glass Jr.), 1ST DOWN.





- 1-10 UAB35 (02:42) No Huddle-Shotgun #4 J.Zeno pass complete short left to #29 L.Beebe Jr. caught at UAB38, for 5 yards to the UAB40, out of bounds at UAB40.
- 2-5 UAB40 (02:08) No Huddle-Shotgun #4 J.Zeno pass incomplete short right to #3 I.Jacobs thrown to UAB45 QB hurried by #41 D.Howell PENALTY UAB Intentional Grounding (#4 J.Zeno).
- 3-20 UAB25 (01:57) No Huddle-Shotgun #4 J.Zeno rush middle for 15 yards gain to the UAB40, End Of Play.
- (01:57) Timeout.
   4-5 UAB40 (01:57) No Huddle-Shotgun #4 J.Zeno pass complete short right to #3 I.Jacobs caught at UAB40, for 1 yard to the UAB41 (#35 C.Glass Jr.), TURNOVER ON DOWNS.

### 6 plays, 19 yards, 01:43

### ULM drive starts at 01:46

- 1-10 UAB41 (01:45) No Huddle-Shotgun #23 C.Norman rush left for 4 yards gain to the UAB37 (#6 E.Roussaw Jr.), out of bounds.
- 2-6 UAB37 (01:40) No Huddle-Shotgun #10 A.Armenta rush left for 4 yards gain to the UAB33 (#29 T.McDaniel).
- 3-2 UAB33 (00:53) No Huddle-Shotgun #23 C.Norman rush right for 0 yards to the UAB33 (#15 M.Moore).
- 4-2 UAB33 (00:09) No Huddle-Shotgun #23 C.Norman rush right for 0 yards to the UAB33 (#15 M.Moore; #12 S.Bryant), TURNOVER ON DOWNS.
   4 plays, 8 yards, 01:43

### UAB drive starts at 00:03

1-10 UAB33 (00:00) No Huddle-Shotgun #5 L.Witherspoon rush middle for 13 yards gain to the UAB46 (#7 D.Knudsen; #4 T.Randle), R18 1ST DOWN.

#### 1 plays, 13 yards, 00:03

|         |       | Time  |   | 1st D | owns |   | Conve | ersions |         |            |           |
|---------|-------|-------|---|-------|------|---|-------|---------|---------|------------|-----------|
| Summary | Score | Poss  | R | Р     | Х    | Т | 3rd   | 4td     | Rushing | Passing    | Penalties |
| UAB     | 0     | 08:16 | 2 | 4     | 0    | 6 | 1-4   | 0-2     | 9-11    | 10-14-1-73 | 4-33      |
| ULM     | 10    | 06:44 | 1 | 0     | 1    | 2 | 0-4   | 0-1     | 12-31   | 1-2-0-6    | 2-20      |





| FOURTH QUARTER         |        |            |       |     |     |    |      |   |                    | UAB    |      |       |     | ULM    |    |      |
|------------------------|--------|------------|-------|-----|-----|----|------|---|--------------------|--------|------|-------|-----|--------|----|------|
| Score                  |        |            |       |     |     |    |      |   |                    | 0      |      |       |     | 10     |    |      |
| FIRST DOWNS            |        |            |       |     |     |    |      |   |                    | 6      |      |       |     | 2      |    |      |
| RUSHES-YARDS (NE       | T)     |            |       |     |     |    |      |   |                    | 9-11   |      |       |     | 12-31  |    |      |
| PASSING YDS (NET)      |        |            |       |     |     |    |      |   |                    | 73     |      |       |     | 6      |    |      |
| Passes Cmp-Att-Int     |        |            |       |     |     |    |      |   | 1                  | 0-14-1 |      |       |     | 1-2-0  |    |      |
| TOTAL OFFENSE PL       | AYS-YA | RDS        |       |     |     |    |      |   | 2                  | 23-84  |      |       |     | 14-37  |    |      |
| Fumble Returns-Yards   |        |            |       |     |     |    |      |   |                    | 0-0    |      |       |     | 0-0    |    |      |
| Punt Returns-Yards     |        |            |       |     |     |    |      |   |                    | 0-0    |      |       |     | 0-0    |    |      |
| Kickoff Returns-Yards  |        |            |       |     |     |    |      |   |                    | 2-30   |      |       |     | 0-0    |    |      |
| Interception Returns-Y | ards   |            |       |     |     |    |      |   |                    | 0-0    |      |       |     | 1-30   |    |      |
| Punts (Number-Avg)     |        |            |       |     |     |    |      |   | 1                  | -46.0  |      |       |     | 2-38.0 |    |      |
| Fumbles-Lost           |        |            |       |     |     |    |      |   |                    | 0-0    |      |       |     | 0-0    |    |      |
| Penalties-Yards        |        |            |       |     |     |    |      |   |                    | 4-33   |      |       |     | 2-20   |    |      |
| Possession Time        |        |            |       |     |     |    |      |   | (                  | 08:16  |      |       |     | 06:44  |    |      |
| Third-Down Conversion  | ns     |            |       |     |     |    |      |   |                    | 1 of 4 |      |       |     | 0 of 4 |    |      |
| Fourth-Down Conversi   | ons    |            |       |     |     |    |      |   | (                  | ) of 2 |      |       |     | 0 of 1 |    |      |
| Red-Zone Scores-Cha    | nces   |            |       |     |     |    |      |   |                    | 0-0    |      |       |     | 1-1    |    |      |
|                        |        | UA         | В     |     |     |    |      |   |                    |        | ULI  | М     |     |        |    |      |
| Rushing                | No.    | Gain       | Loss  | Net | TD  | Lg | Avg  | _ | Rushing            | No.    | Gain | Loss  | Net | TD     | Lg | Avg  |
| Lee Witherspoon        | 1      | 13         | 0     | 13  | 0   | 13 | 13.0 |   | Ozarrio Smith      | 2      | 12   | 0     | 12  | 0      | 11 | 6.0  |
| Isaiah Jacobs          | 1      | 8          | 0     | 8   | 0   | 8  | 8.0  |   | Taven Curry        | 3      | 6    | 0     | 6   | 0      | 3  | 2.0  |
| Lee Beebe Jr.          | 1      | 4          | 0     | 4   | 0   | 4  | 4.0  |   | Bennett Galloway   | 2      | 5    | 0     | 5   | 0      | 3  | 2.5  |
| Jacob Zeno             | 6      | 18         | 32    | -14 | 0   | 15 | -2.3 |   | Charles Norman     | 3      | 4    | 0     | 4   | 0      | 4  | 1.3  |
| Passing                | C-4    | <b>\-I</b> | Yds   | TD  | Lon | g  | Sack |   | Passing            | C-A-   | I Y  | ds T  | D   | Long   |    | Sack |
| Jacob Zeno             | 10-1   | 4-1        | 73    | 0   | 20  |    | 4    |   | General Booty      | 1-2-0  | )    | 6     | 0   | 6      |    | 0    |
| Receiving              | TAR    | No.        | Yards | YA  | C   | TD | Long |   | Receiving          | TAR    | No.  | Yards | Y   | AC 1   | D  | Long |
| Amare Thomas           | 6      | 4          | 17    | 10  | )   | 0  | 9    |   | Javon Campbell     | 1      | 1    | 6     |     | 1      | 0  | 6    |
| Kam Shanks             | 2      | 2          | 36    | 22  | 2   | 0  | 20   |   | Wesley Campbell VI | 1      | 0    | 0     | (   | 0      | 0  | 0    |
| Lee Beebe Jr.          | 2      | 2          | 13    | 2   |     | 0  | 8    |   |                    |        |      |       |     |        |    |      |
| Bryce Damous           | 1      | 1          | 6     | 2   |     | 0  | 6    |   |                    |        |      |       |     |        |    |      |

In20

1

ΤВ

0

Long

Long

20

TFL

0.0

0.0

0.0

0.0

Punting

Tackles

Makenzie Ryan

**Punt Returns** 

Kick Returns

Carl Glass Jr.

**Billy Pullen** 

Brett Drillette

Wydett Williams Jr.

No.

2

No.

No.

UA-A

1-3

2-1

1-1

1-1

Yds

76

Avg

38.0

Yards

Yards

Total

4

3

2

2

Long

43

TD

TD

Sacks

0.0

0.5

0.5

0.0

In20

1

ΤВ

0

Long

Long

TFL

0.0

0.5

0.5

0.0

V-H

0-7

0-10

| Qtr | Time | Scoring | Play |
|-----|------|---------|------|
|-----|------|---------|------|

Punting

Patrick Foley

**Punt Returns** 

**Kick Returns** 

Ryan Peppins

Demarcus Smith

Michael Moore

Sirad Bryant

Tyjon Jones

Tackles

4th 10:34 ULM - #1 C.Vigers 30 yd interception return (#99 M.Larson kick), 02:03

Yds

46

Avg

46.0

Yards

Yards

30

Total

3

3

3

3

Long

46

TD

TD

0

Sacks

0.0

0.0

0.0

0.0

No.

1

No.

No.

2

UA-A

0-3

1-2

0-3

0-3

4th 03:36 ULM - #99 M.Larson 40 yd FG, 5-15, 02:09

