

SCORE BY QUARTERS

Team	1st	2nd	3rd	4th	Total
Pittsburgh	3	3	7	15	28
Cincinnati	14	3	10	0	27

SCORING SUMMARY

Qtr	Time	Scoring Play	V-H
1st	07:47	CIN - #10 J.Mayes 52 yd pass from #2 B.Sorsby (#33 C.Brown kick), 4-80, 01:20	0-7
1st	03:52	PIT - #90 B.Sauls 47 yd FG, 10-48, 03:50	3-7
1st	01:11	CIN - #0 T.Johnson 5 yd pass from #2 B.Sorsby (#33 C.Brown kick), 6-75, 02:41	3-14
2nd	08:11	CIN - #33 C.Brown 49 yd FG, 14-31, 07:14	3-17
2nd	00:00	PIT - #90 B.Sauls 53 yd FG, 4-45, 00:23	6-17
3rd	07:25	CIN - #11 J.Royer 16 yd pass from #2 B.Sorsby (#33 C.Brown kick), 10-58, 05:13	6-24
3rd	04:50	CIN - #33 C.Brown 26 yd FG, 6-31, 01:59	6-27
3rd	00:46	PIT - #9 K.Mumpfield 11 yd pass from #10 E.Holstein (#90 B.Sauls kick), 10-75, 04:04	13-27
4th	10:41	PIT - #9 K.Mumpfield 38 yd pass from #10 E.Holstein (#2 K.Johnson pass from #10 E.Holstein failed), 7-82, 03:23	19-27
4th	05:40	PIT - #0 D.Reid 56 yd pass from #10 E.Holstein (pass from #10 E.Holstein failed), 7-94, 02:04	25-27
4th	00:17	PIT - #90 B.Sauls 35 yd FG, 9-63, 02:21	28-27

TIME DETAILS

Kickoff time: 12:02 PM End of Game: 03:37 PM Total elapsed: 03:34

OFFICIALS

Referee: Adam Savoie Umpire: Brandon Ellison Linesman: Darryl Johnson Line judge: Peter Beratta Back judge: Michael Griffith Field judge: Kip Johnson Side judge: Brian McGready Center judge: Jon Baden Replay Official: Kris Raper

WEATHER

Weather: Sunny 62 F Wind: North 12 mph





FULL GAME

PITTSBURGH

RUSHING			No.	G	ain	Loss	Ne	ət	TD) L <u>(</u>	J	Avg
Desmond Reid			19	1	50	2	14	8	0	20	ô	7.8
Eli Holstein			10	Ę	50	14	3	6	0	1	1	3.6
Derrick Davis Jr.			3		8	0	8	3	0	6		2.7
Kenny Johnson			1		4	0	4	ŀ	0	4		4.0
	Tota	ls:	33	2	212	16	19	6	0	2	6	5.9
PASSING		·	С	-A-	-1	Yds	Т	D	Lo	ong	S	ack
Eli Holstein			20	-35	5-1	302	3		Ę	56		2
	Tot	als:	20	-35	5-1	302	3		ę	56		2
RECEIVING			TAI	R	No.	Yard	s	YA	C	TD	L	ong
Desmond Reid			8		6	106	;	9	4	1		56
Konata Mumpfield			8		5	123	;	2	6	2		38
Raphael Williams			3		2	26	26)	0		14
Gavin Bartholomew			5		2	25		1	5	0		13
Censere Lee			2		2	12		2	2	0		8
Jake Overman			2		2	7		5	5	0		9
Derrick Davis Jr.			2		1	1 3		8	3	0		3
Kenny Johnson			5		0	0		C)	0		0
	Tot	als:	35		20	302	:	15	50	3		56
PUNTING			No.	-	Yds	Avg	L	_or	ng	In2)	тв
Caleb Junko			3		95	31.7	'	44	1	0		0
	Tot	als:	3		95	31.7	'	44	1	0		0
RETURNS		Pur	nt			Kicko	ff			Inter	ce	pt
	No	Yd	s L	g	No	Yds	L	g	No) Yo	ls	Lg
Kenny Johnson	0 0		C)	4	95	4	40 0		0)	0
Totals:	0	0	0)	4	95	4	0	0	0)	0

FIELD GOALS	Qtr	Tim	ne	Dist	R	esult
Ben Sauls	1st	03:5	52	47	G	OOD
Ben Sauls	2nd	00:0	00	53	G	OOD
Ben Sauls	4th	00:	17	35	G	OOD
KICKOFFS	No.	Yard	S	Avg	тв	OB
Ben Sauls	6	386		64.3	5	0
ALL-PURPOSE	Rush	Rcv	KR	PR	IR	Total
Desmond Reid	148	106	0	0	0	254
Konata Mumpfield	0	123	0	0	0	123
Kenny Johnson	4	0	95	0	0	99
Eli Holstein	36	0	0	0	0	36

FUMBLES

Pittsburgh - None

Cincinnati - Corey Kiner 1-1

CINCINNATI

RUSHING			No.	Gai	n	Loss	Ne	t	TD	Lg		Avg
Corey Kiner			20	14	9	0	14	9	0	28	;	7.4
Evan Pryor			5	9		5	4		0	4		0.8
Chance Williams			4	5		2	3		0	4		0.8
Brendan Sorsby			8	15	5	20	-5	;	0	7	-	-0.6
	Totals:		37	17	8	27	15	1	0	28	;	4.1
PASSING				-A-I		Yds	TD		Lor	ng	Sa	ack
Brendan Sorsby			22	-38-()	298	3		52			3
	Tot	als:	22	-38-()	298	3		52	52		3
RECEIVING			TA	RN	lo.	Yard	s	YA	C 1	ГD	Lo	ong
Xzavier Henderson			9		5	80		9		0	3	34
Jamoi Mayes			4		3	72		15	;	1	5	52
Joe Royer			8		3	49		28		1	3	32
Tony Johnson			7		3	24		13	;	1	1	16
Aaron Turner			5		3	17		4		0		7
Sterling Berkhalter			2		2	26		11		0	1	15
Corey Kiner			2		2	18		13	;	0		9
Tyrin Smith			1		1	12		15	,	0	1	12
	Tot	Totals:		: :	22	298		108	В	3	Ę	52
PUNTING			No	_	ds	Avg	Lor		g I	In20) '	тв
Mason Fletcher			4	1	94	48.5		62		2		2
	T - 4	<u> </u>				40 E		~~				
	Tot	ais.	4	1	94	48.5		62		2		2
RETURNS	TO	Pu	1	1		Kickof		62		2 ntero) cep	
	No		nt	1							-	
Logan Wilson	No	Pu Yd	nt Is L	g	ا No 1	Kickol Yds 18	ff Lg 18	j 3	Ir No 0	ntero	s	t
	No	Pu Yd	nt Is L	g	No	Kickol Yds	ff Lç	j 3	Ir No	ntero Yd	s	t Lg
Logan Wilson Josh Minkins Totals:	No	Pu Yd	nt s L ((g)))	No 1 0 1	Kickol Yds 18 0 18	ff Lç 18 0 18	3 3	Ir No 0	Yd 0 0 0	s	t Lg 0 0 0
Logan Wilson Josh Minkins	No 0	Pur Yd 0	nt Is L	g)))	No 1 0 1	Kickol Yds 18 0	ff Lç 18 0 18	3	Ir <u>No</u> 0 1	Yd 90	s	t Lg 0 0 0
Logan Wilson Josh Minkins Totals: FIELD GOALS Carter Brown	No 0	Pur Yd 0	nt s L () () () () () () () ()	g))) tr id	No 1 0 1 Ti	Kickol Yds 18 0 18	ff Lç 18 0 18 Di	3 3	Ir <u>No</u> 0 1 1	Yd 9 0 0 0 Res GC	s sul	nt Lg 0 0 0 0 t
Logan Wilson Josh Minkins Totals: FIELD GOALS Carter Brown Carter Brown	No 0	Pur Yd 0	nt s L ((((((2n 2n 2n	g))) itr id id	1 1 1 1 1 1 08 00	Kickof Yds 18 0 18 me 3:11 0:23	ff Lç 18 0 18 Di 4 2	3 3 ist 9	Ir <u>No</u> 0 1 1	Yd 0 0 0 Re: GC	s sul SE	ht Lg 0 0 0 0 t D
Logan Wilson Josh Minkins Totals: FIELD GOALS Carter Brown Carter Brown Carter Brown	No 0	Pur Yd 0	nt s L ((((2n 2n 3r	g))) id id id id	No 1 0 1 1 1 08 00 04	Kickot Yds 18 0 18 me 3:11 0:23 4:50	ff Lç 18 0 18 Di 4 2 2	3 3 ist 9 25	Ir No 0 1 1	Yd 0 0 Re: GC MIS GC	s sul DOE SE	nt Lg 0 0 0 0 t D 0 0
Logan Wilson Josh Minkins Totals: FIELD GOALS Carter Brown Carter Brown Carter Brown KICKOFFS	No 0	Pur Yd 0	nt s L (((2n 2n 3r 3r	g)) itr id id id id id	1 1 0 1 1 0 1 0 0 0 0 0 4 Ya	Kickol Yds 18 0 18 me 3:11 0:23 4:50 rds	ff Lç 11 0 11 Di 4 2 2 2 A	3 3 3 3 3 3 3 3	Ir No 1 1 1	Yd 0 0 0 Res GC MIS GC	sul sul SE	ht Lg 0 0 0 t 0 1 0 0 0 0 0 0 0 0 0 0 0 0 0
Logan Wilson Josh Minkins Totals: FIELD GOALS Carter Brown Carter Brown Carter Brown Carter Brown KICKOFFS Nathan Hawks	No 0	Pur Yd 0	nt s L (((0 0 0 0 1 2 n 2 n 3 r 0 0 0 0 0 0 0 0 0 0 0 0 0 0 0 0 0 0	g))) itr id d).	1 0 1 1 0 1 0 0 0 0 0 4 7 a 3	Kickol Yds 18 0 18 me 3:11 0:23 4:50 rds 82	ff Lç 18 0 18 Di 18 2 2 2 4 2 2 2 4 5 3	3 3 3 3 3 3 3 3	Ir <u>No</u> 0 1 1 1 1	Yd 0 0 0 Res GC MIS GC B 2	s sul SE OOE	•t 0 t D D D 0 0
Logan Wilson Josh Minkins Totals: FIELD GOALS Carter Brown Carter Brown Carter Brown Carter Brown KICKOFFS Nathan Hawks ALL-PURPOSE	No 0	Pur Yd 0	nt s L (((2n 2n 2n 3r 3r No 6 Ru	g)	1 1 0 1 0 1 0 1 0 0 0 0 0 0 0 4 7 a 3 Rc	Kickol Yds 18 0 18 0 18 0 18 0 18 0 18 0 18 0 18 0 18 0 18 0 18 0 18 0 18 18 19 10 10 11 12 13 14 150 16 17 18 18 19 10 18 19 10 10 11 12 13 14 15 16 1	ff Lç 1 1 0 1 8 Di 4 2 2 2 2 4 6 3 8	3 3 3 3 3 3 3 3	Ir <u>No</u> 0 1 1 1 1 1 1 1 1 1 1 1 1 1	Yd 0	sul sul SE OOE C	t Lg 0 0 0 0 t 0 0 0 0 0 0 0 0 0 0 0 0
Logan Wilson Josh Minkins Totals: FIELD GOALS Carter Brown Carter Brown Carter Brown Carter Brown KICKOFFS Nathan Hawks ALL-PURPOSE Corey Kiner	No 0	Pur Yd 0	nt s L (((((((((((((((((((g)))))))) tr tr dd dd), , , , , , , , , , , , , , , ,	1 0 1 1 0 1 1 0 1 0 0 0 0 4 7 2 3 Rc 1 8	Yds 18 0 18 0 18 me 3:11 0:23 4:50 ids ids 82 ids 82 ids 82 3 0	H L g 118 0 118 0 118 0 118 0 12 0 4 2 2 0 63 0	3 3 3 3 3 3 3 5 5 5 5 6 7 7 7 7 7 7 7 7	Ir No 0 1 1 1 1 1 1 1 1 1 1 1 1 1	Yd 0 0 0 0 0 0 0 0 0 0 0 0 0 0	sul 0000 SE 0000 0000 0000 0000 0000 0000	t Lg 0 0 0 t 2 D 0 D 0 0 0 0 0 0 0 0 0 0 0 0 0 0 0 0
Logan Wilson Josh Minkins Totals: FIELD GOALS Carter Brown Carter Brown Carter Brown Carter Brown KICKOFFS Nathan Hawks ALL-PURPOSE Corey Kiner Xzavier Henderson	No 0	Pur Yd 0	nt s L (((Qti 2n 2n 3r Nc Ru 14 ()	g))) d d d 0. 5.	1 0 1 1 0 0 0 0 4 7 a 3 Rc 1 8 0	Yds 18 0 18 me 3:11 0:23 4:50 rds 82 w KF 3 0 0 0	If Lç 11 0 11 0 11 0 12 0 13 0 14 0 15 0 16 0 17 0 18 0 19 0 10 0 10 0 11 0 12 0 13 0 14 0 15 0 16 0 17 0 18 0 19 0 10 0 10 0 10 0 10 0 10 0 10 0 10 0 10 0 10 0 10 0 10 0 10 0	3 3 3 3 3 3 3 3	Ir No 0 1 1 1 1	Yd 0 0 0 0 0 0 0 0 0 0 0 0 0	s suli 000 SE 000 To 1 8	t Lg 0 0 0 0 t 0 D 0 D 0 O 0 O 0 O 0 O 0 O 0 O 0 O 0 O 0 O 0 O 0 0 0 0 0 0 0 0 0 0 0 0 0 0 0 0 0 0 0 0 0 0 0 0 0 0 0 0 0 0 0 0 0 0 0
Logan Wilson Josh Minkins Totals: FIELD GOALS Carter Brown Carter Brown Carter Brown Carter Brown KICKOFFS Nathan Hawks ALL-PURPOSE Corey Kiner	No 0	Pur Yd 0	nt s L (((((((((((((((((((g)))))) itr itr itr itr itr itr itr itr itr itr	1 0 1 1 0 1 1 0 1 0 0 0 0 4 7 2 3 Rc 1 8	Kickol Yds 18 0 18 me 3:11 0:23 4:50 inds 82 inds 82 inds 82 inds 0 0 0 0 0 0 0 0 0 0 0 0	ff Lç 11 18 0 18 0 18 2 2 2 2 2 2 2 3 4 2 2 3 8	3 3 3 3 3 3 3 5 5 5 5 6 7 7 7 7 7 7 7 7	Ir No 0 1 1 1 1 1 1 1 1 1 1 1 1 1	Yd 0 0 0 0 0 0 0 0 0 0 0 0 0 0	sul sul 00E SE 00E 00E 00E 00E 00E 00E	t Lg 0 0 0 t 2 D 0 D 0 0 0 0 0 0 0 0 0 0 0 0 0 0 0 0





FULL GAME	PIT	CIN
FIRST DOWNS	24	21
Rushing	10	7
Passing	12	14
Penalty	2	0
NET YARDS RUSHING	196	151
Rushing Attempts	33	37
Average Per Rush	5.9	4.1
Rushing Touchdowns	0	0
Yards Gained Rushing	212	178
Yards Lost Rushing	16	27
NET YARDS PASSING	302	298
Completions-Attempts-Int	20-35-1	22-38-0
Average Per Attempt	8.6	7.8
Average Per Completion	15.1	13.5
Passing Touchdowns	3	3
TOTAL OFFENSE YARDS	498	449
Total offense plays	68	75
Average Gain Per Play	7.3	6.0
Fumbles: Number-Lost	1-0	1-1
Penalties: Number-Yards	5-50	6-59
PUNTS-YARDS	3-95	4-194
Average Yards Per Punt	31.7	48.5
Net Yards Per Punt	31.7	38.5
Inside 20	0	2
50+ Yards	0	2
Touchbacks	0	2
Fair catch	0	0
KICKOFF-YARDS	6-386	6-382
Average Yards Per Kickoff	64.3	63.7
Net Yards Per Kickoff	40.5	39.5
Touchbacks	5	2
Fair Catch Yards	0	0
Punt returns: Number-Yards-TD	0-0-0	0-0-0
Average Per Return	0.0	0.0
Kickoff returns: Number-Yds-TD	4-95-0	1-18-0
Average Per Return	23.8	18.0
Interceptions: Number-Yds-TD	0-0-0	1-0-0
Fumble Returns: Number-Yds-TD	0-0-0	0-0-0
Miscellaneous Yards	0	0
Possession Time	23:35	36:25
1st Quarter	06:32	08:28
2nd Quarter	02:13 07:02	12:47
3rd Quarter		07:58
4th Quarter	07:48	07:12
Third-Down Conversions	4-11	7-16
Fourth-Down Conversions	1-2	1-1
Red-Zone Scores-Chances	2-2	4-5
Touchdowns	1	2
Field goals	1	2
Sacks By: Number-Yards	3-20	2-14
PAT Kicks	1-1	3-3
2Pts Conversions	0-2	0-0
Field Goals	3-3	2-3
Points off Turnover	0	7





FULL GAME PITTSBURGH

# Name		Solo	Ast	Total	Sacks-Yds	TFL-Yds	FF	FR-Yds	Int-Yds	BrUp	Blks	QBH
3 Donovan McMillon		10	5	15	0.0-0	0.0-0	0	0-0	0-0	0	0	0
7 Javon McIntyre		6	2	8	0.0-0	0.0-0	0	1-0	0-0	0	0	0
15 Rashad Battle		5	1	6	0.0-0	0.0-0	0	0-0	0-0	0	0	1
31 Rasheem Biles		3	2	5	0.0-0	1.0-2	0	0-0	0-0	0	0	0
0 Braylan Lovelace		2	2	4	0.0-0	0.0-0	0	0-0	0-0	0	0	0
9 Kyle Louis		1	3	4	0.0-0	0.5-1	0	0-0	0-0	0	0	4
8 Tamon Lynum		1	3	4	0.0-0	0.0-0	0	0-0	0-0	1	0	0
38 Keye Thompson		2	1	3	0.0-0	0.0-0	0	0-0	0-0	0	0	0
2 Nate Matlack		2	1	3	1.0-4	1.5-5	0	0-0	0-0	1	0	0
10 Ryland Gandy		1	2	3	0.0-0	0.0-0	0	0-0	0-0	0	0	1
30 Brandon George		1	2	3	0.0-0	0.0-0	0	0-0	0-0	0	0	0
5 Phillip O'Brien Jr.		2	0	2	0.0-0	0.0-0	0	0-0	0-0	0	0	0
94 Elliot Donald		0	2	2	0.0-0	0.5-1	0	0-0	0-0	0	0	0
44 Jimmy Scott		0	2	2	0.0-0	0.5-2	0	0-0	0-0	0	0	0
11 Nick James		1	0	1	0.0-0	0.0-0	0	0-0	0-0	0	0	0
90 Sincere Edwards		1	0	1	1.0-7	1.0-7	0	0-0	0-0	0	0	0
12 Cruce Brookins		1	0	1	0.0-0	0.0-0	0	0-0	0-0	0	0	0
21 Shadarian Harrison		1	0	1	1.0-9	1.0-9	0	0-0	0-0	0	0	0
4 Nahki Johnson		0	1	1	0.0-0	0.0-0	0	0-0	0-0	0	0	0
39 Maverick Gracio		0	1	1	0.0-0	0.0-0	0	0-0	0-0	0	0	0
59 Nick Lapi		0	1	1	0.0-0	0.0-0	0	0-0	0-0	0	0	0
35 Josh McCarty		0	1	1	0.0-0	0.0-0	0	0-0	0-0	0	0	0
	Totals	40	32	72	3.0-20	6.0-27	0	1-0	0-0	2	0	6

CINCINNATI

#	Name	Solo	Ast	Total	Sacks-Yds	TFL-Yds	FF	FR-Yds	Int-Yds	BrUp	Blks	QBH
10	Derrick Canteen	5	3	8	0.0-0	0.0-0	0	0-0	0-0	3	0	0
20	Mehki Miller	4	4	8	0.0-0	1.0-2	0	0-0	0-0	0	0	0
49	Jack Dingle	4	2	6	0.0-0	0.0-0	0	0-0	0-0	0	0	0
2	Dontay Corleone	2	4	6	1.0-6	1.0-6	0	0-0	0-0	0	0	1
7	Jared Bartlett	2	2	4	0.0-0	1.0-2	0	0-0	0-0	1	0	0
22	Jonathan Thompson	1	2	3	1.0-8	1.0-8	0	0-0	0-0	0	0	0
24	Darian Varner	1	2	3	0.0-0	0.0-0	0	0-0	0-0	0	0	0
1	Jordan Young	1	2	3	0.0-0	0.0-0	0	0-0	0-0	0	0	0
9	Jiquan Sanks	2	0	2	0.0-0	0.0-0	0	0-0	0-0	0	0	0
17	Brian Simms III	2	0	2	0.0-0	0.0-0	0	0-0	0-0	0	0	0
0	Josh Minkins	1	1	2	0.0-0	0.0-0	0	0-0	1-0	0	0	0
97	Eric Phillips	1	1	2	0.0-0	0.0-0	0	0-0	0-0	0	0	1
11	Jake Golday	1	1	2	0.0-0	0.0-0	0	0-0	0-0	0	0	0
26	Cameron Roetherford	0	2	2	0.0-0	0.0-0	0	0-0	0-0	0	0	0
13	Logan Wilson	0	2	2	0.0-0	0.0-0	0	0-0	0-0	1	0	0
16	Jordan Robinson	1	0	1	0.0-0	0.0-0	0	0-0	0-0	0	0	0
3	Kye Stokes	0	1	1	0.0-0	0.0-0	0	0-0	0-0	0	0	0
31	Simeon Coleman	0	1	1	0.0-0	0.0-0	0	0-0	0-0	0	0	1
15	Kam Wilson	0	1	1	0.0-0	0.0-0	0	0-0	0-0	0	0	0
46	Antwan Peek Jr.	0	1	1	0.0-0	0.0-0	0	0-0	0-0	0	0	0
98	Marquaze Parker	0	0	0	0.0-0	0.0-0	0	0-0	0-0	0	0	1
40	Kamari Burns	0	0	0	0.0-0	0.0-0	0	0-0	0-0	0	0	1
	Tota	als 28	32	60	2.0-14	4.0-18	0	0-0	1-0	5	0	5





PITTSBURGH

Pos	##	OFFENSE	Pos	##	OFFENSE
RB	0	Reid, Desmond	WR	10	Mayes, Jamoi
QB	10	Holstein, Eli	TE	11	Royer, Joe
WR	2	Johnson, Kenny	QB	2	Sorsby, Brendan
WR	5	Williams, Raphael	RB	21	Kiner, Corey
OL	50	Collier, Jason	OL	53	Gerhardt, Gavin
OL	55	Williams, BJ	OL	54	Tinsley, Dartanyan
OL	56	Cooper, Lyndon	OL	56	Buford, Deondre
OL	70	Baer, Ryan	OL	67	Kandra, Luke
OL	78	Taylor, Branson	OL	75	Williams, John
TE	86	Bartholomew, Gavin	WR	8	Henderson, Xzavier
WR	9	Mumpfield, Konata	TE	87	Grover, Gavin
Pos	##	DEFENSE	Pos	##	DEFENSE
LB	0	Lovelace, Braylan	DB	0	Minkins, Josh
DB	10	Gandy, Ryland	CB	1	Young, Jordan
DB DL	10 11	Gandy, Ryland James, Nick	CB DB	1 10	Young, Jordan Canteen, Derrick
			-		
DL	11	James, Nick	DB	10	Canteen, Derrick
DL DB	11 15	James, Nick Battle, Rashad	DB DL	10 2	Canteen, Derrick Corleone, Dontay
DL DB DE	11 15 2	James, Nick Battle, Rashad Matlack, Nate	DB DL CB	10 2 21	Canteen, Derrick Corleone, Dontay Carroll, Kalen
DL DB DE DB	11 15 2 3	James, Nick Battle, Rashad Matlack, Nate McMillon, Donovan	DB DL CB LB	10 2 21 22	Canteen, Derrick Corleone, Dontay Carroll, Kalen Thompson, Jonathan
DL DB DE DB LB	11 15 2 3 30	James, Nick Battle, Rashad Matlack, Nate McMillon, Donovan George, Brandon	DB DL CB LB LB	10 2 21 22 49	Canteen, Derrick Corleone, Dontay Carroll, Kalen Thompson, Jonathan Dingle, Jack
DL DB DE DB LB DL	11 15 2 3 30 4	James, Nick Battle, Rashad Matlack, Nate McMillon, Donovan George, Brandon Johnson, Nahki	DB DL CB LB LB LB	10 2 21 22 49 7	Canteen, Derrick Corleone, Dontay Carroll, Kalen Thompson, Jonathan Dingle, Jack Bartlett, Jared

CINCINNATI

Pittsburgh

11-Lee, Censere, 12-Brookins, Cruce, 14-Borders, Chief, 16-Anderson, Jesse, 20-Bass, Jordan, 21-Harrison, Shadarian, 3-Reynolds, Daejon, 31-Biles, Rasheem, 34-Davis Jr., Derrick, 35-McCarty, Josh, 38-Thompson, Keye, 39-Gracio, Maverick, 4-Carter, Daniel, 45-Bennett, Dylan, 47-Upadhyayula, Nilay, 48-Crawford, Nico, 5-O'Brien Jr., Phillip, 58-Moore, Terrence, 59-Lapi, Nick, 71-Carretta, Ryan, 74-Enos Jr., Terrence, 8-Lynum, Tamon, 82-Thomas, Malachi, 87-Overman, Jake, 90-Sauls, Ben, 90-Edwards, Sincere, 91-Junko, Caleb, 92-Guess, Cam, 94-Donald, Elliot, 95-Brewu, Francis, 97-Neal, Isaiah

Cincinnati

0-Johnson, Tony, 11-Golday, Jake, 13-Wilson, Logan, 15-Wilson, Kam, 16-Robinson, Jordan, 17-Simms III, Brian, 18-Saboor, Marqavious, 20-Miller, Mehki, 24-Varner, Darian, 24-Dawson, Victor, 26-Roetherford, Cameron, 27-Willis, Ken, 29-Covey, Manny, 3-Stokes, Kye, 3-Prater, Evan, 31-Fletcher, Mason, 31-Coleman, Simeon, 33-Brown, Carter, 4-Smith, Tyrin, 40-Burns, Kamari, 43-Perry, Jayden, 44-Sherman, Francis, 46-Peek Jr., Antwan, 6-Pryor, Evan, 6-Gola-Callard, Tre, 66-Lozowicki, Xavier, 7-Williams, Chance, 77-Harder, Jonathan, 8-Arnold, Ormanie, 82-McCalmont, Michael, 84-Berkhalter, Sterling, 9-Turner, Aaron, 96-Hawks, Nathan, 98-Parker, Marquaze





PITTSBURGH

			Drive	Started			Dri	ve End	ed	Consu	imed
Team	Qtr	Spot	Time	Obtained		Spot	Time		How lost	PI - Yds	TOP
PIT	1st	PIT20	10:58	Punt		CIN26	09:07		Interception	7 - 54	01:51
PIT		PIT23	07:42	Kickoff		CIN29	03:52		*FIELD GOAL	10 - 48	03:50
PIT		PIT14	01:06	Kickoff		PIT18	00:25		Punt	3 - 4	00:41
PIT	2nd	PIT10	08:04	Kickoff		PIT17	06:21		Punt	6 - 7	01:43
PIT		PIT20	00:23	FieldGoalMisse	d	CIN35	00:00		*FIELD GOAL	4 - 45	00:23
PIT	3rd	CIN49	14:53	Kickoff		CIN42	12:38		Downs	5 - 7	02:15
PIT		PIT25	07:25	Kickoff		PIT28	06:49		Punt	3 - 3	00:36
PIT		PIT25	04:50	Kickoff		CIN00	00:46		*TOUCHDOWN	10 - 75	04:04
PIT	4th	PIT18	14:04	Punt		CIN00	10:41		*TOUCHDOWN	7 - 82	03:23
PIT		PIT06	07:44	Punt		CIN00	05:40		*TOUCHDOWN	7 - 94	02:04
PIT		PIT20	02:38	Punt		CIN17	00:17		*FIELD GOAL	9 - 63	02:21
Pittsburg	h			Q1	Q2	Q3		Q4	H1	H2	Total

-							
Time of possession	06:32	02:13	07:02	07:48	08:45	14:50	23:35
3rd down conversions	2-4	0-1	2-4	0-2	2-5	2-6	4-11
Average field position	PIT19	PIT15	PIT34	PIT15	PIT17	PIT24	PIT21
4th down conversions	0-0	0-0	0-1	1-1	0-0	1-2	1-2

CINCINNATI

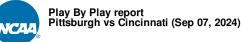
			Drive St	arted			Dri	ve Ended		Consu	Imed
Team	Qtr	Spot	Time	Obtained		Spot	Time	I	How lost	PI - Yds	TOP
CIN	1st	CIN25	15:00	Kickoff		PIT50	10:58		Punt	7 - 25	04:02
CIN		CIN20	09:07	Interception		PIT00	07:47	*TC	OUCHDOWN	4 - 80	01:20
CIN		CIN25	03:52	Kickoff		PIT00	01:11	*TC	OUCHDOWN	6 - 75	02:41
CIN		CIN38	00:25	Punt		PIT31	08:11	*FI	ELD GOAL	14 - 31	07:14
CIN	2nd	CIN44	06:21	Punt		PIT07	00:23	N	lissed FG	14 - 49	05:58
CIN	3rd	CIN42	12:38	Downs		PIT00	07:25	*TC	OUCHDOWN	10 - 58	05:13
CIN		PIT40	06:49	Punt		PIT09	04:50	*FI	ELD GOAL	6 - 31	01:59
CIN		CIN22	00:40	Kickoff		CIN48	14:04		Punt	5 - 26	01:36
CIN	4th	CIN25	10:41	Kickoff		CIN32	07:44		Punt	4 - 7	02:57
CIN		CIN25	05:40	Kickoff		PIT48	02:38		Punt	5 - 27	03:02
CIN		CIN25	00:17	Kickoff		CIN35	00:00		Fumble	3 - 10	00:17
Cincinnat	ti			Q1	Q2		Q3	Q4	H1	H2	Total
Time of po	ossession			08:28	12:47		07:58	07:12	21:15	15:10	36:25
3rd down o	conversions			5-7	0-2		2-4	0-3	5-9	2-7	7-16
Average fi	eld position			CIN27	CIN44		CIN41	CIN25	CIN30	CIN33	CIN32
4th down o	conversions			0-0	1-1		0-0	0-0	1-1	0-0	1-1





		Drive Started Spot Time Obtained	Started		Drive	Ended	Consu	med	
Team	Qtr	Spot	Time		Spot	Time	How lost	PI - Yds	TOP
CIN	1st	CIN25	15:00	Kickoff	PIT50	10:58	Punt	7 - 25	04:02
PIT		PIT20	10:58	Punt	CIN26	09:07	Interception	7 - 54	01:51
CIN		CIN20	09:07	Interception	PIT00	07:47	*TOUCHDOWN	4 - 80	01:20
PIT		PIT23	07:42	Kickoff	CIN29	03:52	*FIELD GOAL	10 - 48	03:50
CIN		CIN25	03:52	Kickoff	PIT00	01:11	*TOUCHDOWN	6 - 75	02:41
PIT		PIT14	01:06	Kickoff	PIT18	00:25	Punt	3 - 4	00:41
CIN		CIN38	00:25	Punt	PIT31	08:11	*FIELD GOAL	14 - 31	07:14
PIT	2nd	PIT10	08:04	Kickoff	PIT17	06:21	Punt	6 - 7	01:43
CIN		CIN44	06:21	Punt	PIT07	00:23	Missed FG	14 - 49	05:58
PIT		PIT20	00:23	FieldGoalMissed	CIN35	00:00	*FIELD GOAL	4 - 45	00:23
PIT	3rd	CIN49	14:53	Kickoff	CIN42	12:38	Downs	5 - 7	02:15
CIN		CIN42	12:38	Downs	PIT00	07:25	*TOUCHDOWN	10 - 58	05:13
PIT		PIT25	07:25	Kickoff	PIT28	06:49	Punt	3 - 3	00:36
CIN		PIT40	06:49	Punt	PIT09	04:50	*FIELD GOAL	6 - 31	01:59
PIT		PIT25	04:50	Kickoff	CIN00	00:46	*TOUCHDOWN	10 - 75	04:04
CIN		CIN22	00:40	Kickoff	CIN48	14:04	Punt	5 - 26	01:36
PIT	4th	PIT18	14:04	Punt	CIN00	10:41	*TOUCHDOWN	7 - 82	03:23
CIN		CIN25	10:41	Kickoff	CIN32	07:44	Punt	4 - 7	02:57
PIT		PIT06	07:44	Punt	CIN00	05:40	*TOUCHDOWN	7 - 94	02:04
CIN		CIN25	05:40	Kickoff	PIT48	02:38	Punt	5 - 27	03:02
PIT		PIT20	02:38	Punt	CIN17	00:17	*FIELD GOAL	9 - 63	02:21
CIN		CIN25	00:17	Kickoff	CIN35	00:00	Fumble	3 - 10	00:17

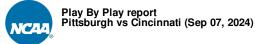




1st Quarter

Pittsburgh wins toss and defers; CIN will receive; PIT will defend South end-zone. (15:00) #90 B.Sauls kickoff 65 yards to the CIN00, Touchback. Cincinnati drive starts at 15:00 1-10 CIN25 (15:00) No Huddle-Shotgun #2 B.Sorsby pass complete short right to #11 J.Royer caught at CIN24, for 1 yard to the CIN26 (#9 K.Louis). (14:23) Shotgun #21 C.Kiner rush middle for 11 yards gain to the CIN37 (#3 D.McMillon), 1ST DOWN. R1 CIN26 2-9 1-10 CIN37 (13:47) Shotgun #21 C.Kiner rush middle for 2 yards gain to the CIN39 (#11 N.James). 2-8 CIN39 (13:13) Shotgun #2 B.Sorsby pass complete short left to #84 S.Berkhalter caught at CIN45, for 15 yards to the PIT46 (#9 P2 K.Louis; #10 R.Gandy), 1ST DOWN. 1-10 PIT46 (12:37) Shotgun #6 E.Pryor rush right for 3 yards gain to the PIT43 (#30 B.George; #7 J.McIntyre). PIT43 (11:53) Shotgun #2 B.Sorsby pass incomplete short right to #0 T.Johnson thrown to PIT35 QB hurried by #15 R.Battle. 2-7 3-7 PIT43 (11:47) Shotgun #2 B.Sorsby sacked for loss of 7 yards to the PIT50 (#90 S.Edwards). 4-14 PIT50 (11:06) #31 M.Fletcher punt 50 yards to the PIT00, Touchback, TURNOVER ON DOWNS. 7 plays, 25 yards, 04:02 Pittsburgh drive starts at 10:58 1-10 PIT20 (10:57) No Huddle-Shotgun #10 E.Holstein pass complete short middle to #86 G.Bartholomew caught at PIT18, for 13 yards P1 to the PIT33 (#49 J.Dingle), 1ST DOWN. 1-10 PIT33 (10:36) No Huddle-Shotgun #0 D.Reid rush middle for 23 yards gain to the CIN44 (#10 D.Canteen), 1ST DOWN. R2 1-10 CIN44 (10:16) No Huddle-Shotgun #10 E.Holstein pass incomplete short right to #2 K.Johnson thrown to CIN34. (10:12) No Huddle-Shotgun #10 E.Holstein pass incomplete short right to #2 K.Johnson thrown to CIN30. 2-10 CIN44 (10:08) No Huddle-Shotgun #10 E.Holstein pass complete short left to #9 K.Mumpfield caught at CIN29, for 15 yards to the 3-10 CIN44 P3 CIN29 (#10 D.Canteen), 1ST DOWN. (09:44) No Huddle-Shotgun #0 D.Reid rush middle for 3 yards gain to the CIN26 (#9 J.Sanks). 1-10 CIN29 2-7 CIN26 (09:14) No Huddle-Shotgun #10 E.Holstein pass intercepted by #0 J.Minkins at CIN00, Touchback. 7 plays, 54 yards, 01:51 Cincinnati drive starts at 09:07 (09:07) No Huddle-Shotgun #21 C.Kiner rush middle for 28 yards gain to the CIN48 (#3 D.McMillon), out of bounds, 1ST R3 1-10 CIN20 DOWN 1-10 CIN48 (08:37) No Huddle-Shotgun #21 C.Kiner rush middle for 0 yards to the CIN48 (#31 R.Biles). 2-10 CIN48 (08:01) No Huddle-Shotgun #2 B.Sorsby pass incomplete deep middle to #8 X.Henderson thrown to PIT23 QB hurried by #9 K.Louis. (07:55) No Huddle-Shotgun #2 B.Sorsby pass complete deep right to #10 J.Mayes caught at PIT12, for 52 yards to the P4 3-10 CIN48 PIT00 TOUCHDOWN, clock 07:47, 1ST DOWN. #33 C.Brown kick attempt good (H: #31 M.Fletcher, LS: #43 J.Perry) PIT03 Pittsburgh 0, Cincinnati 7. 4 plays, 80 yards, 01:20 (07:47) #96 N.Hawks kickoff 63 yards to the PIT02 #2 K.Johnson return 21 yards to the PIT23 (#17 B.Simms III). Pittsburgh drive starts at 07:42 1-10 PIT23 (07:42) No Huddle-Shotgun #0 D.Reid rush middle for 14 yards gain to the PIT37 (#49 J.Dingle), 1ST DOWN. R4 1-10 PIT37 (07:20) No Huddle-Shotgun #0 D.Reid rush middle for 6 yards gain to the PIT43 (#0 J.Minkins). PIT43 (07:00) No Huddle-Shotgun #10 E.Holstein pass complete short right to #5 R.Williams caught at CIN45, for 12 yards to the P5 2-4 CIN45 (#20 M.Miller), 1ST DOWN. 1-10 CIN45 (06:33) No Huddle-Shotgun #0 D.Reid rush middle for 4 yards gain to the CIN41 (#22 J.Thompson; #24 D.Varner). 2-6 CIN41 (06:02) No Huddle-Shotgun #10 E.Holstein rush middle for 5 yards gain to the CIN36 (#7 J.Bartlett; #24 D.Varner) 3-1 CIN36 (05:37) No Huddle-Shotgun #0 D.Reid rush middle for 4 yards gain to the CIN32 (#7 J.Bartlett; #10 D.Canteen), 1ST DOWN. R6 (04:54) No Huddle-Shotgun #10 E.Holstein pass incomplete deep middle to #9 K.Mumpfield thrown to CIN00. 1-10 CIN32 2-10 CIN32 (04:48) No Huddle-Shotgun #10 E.Holstein rush middle for 3 yards gain to the CIN29 (#20 M.Miller; #26 C.Roetherford). (04:02) Timeout by PIT. CIN29 3-7 (04:02) No Huddle-Shotgun #10 E.Holstein pass incomplete deep left to #5 R.Williams thrown to CIN06. CIN29 (03:56) #90 B.Sauls field goal attempt from 47 yards GOOD (H: #92 C.Guess, LS: #48 N.Crawford), clock 03:52. 4-7 Pittsburgh 3, Cincinnati 7. 10 plays, 48 yards, 03:50 (03:52) #90 B.Sauls kickoff 65 yards to the CIN00, Touchback. Cincinnati drive starts at 03:52 1-10 CIN25 (03:51) No Huddle-Shotgun #21 C.Kiner rush middle for 3 yards gain to the CIN28 (#0 B.Lovelace). 2-7 CIN28 (03:17) No Huddle-Shotgun #2 B.Sorsby pass incomplete short middle to #11 J.Royer thrown to CIN30. (03:14) No Huddle-Shotgun #2 B.Sorsby pass complete deep right to #8 X.Henderson caught at PIT41, for 34 yards to the PIT38 (#15 R.Battle), 1ST DOWN, PENALTY PIT Pass Interference declined. 3-7 CIN28 P5 (02:50) No Huddle-Shotgun #2 B.Sorsby pass complete short middle to #11 J.Rover caught at PIT27, for 32 yards to the 1-10 PIT38 P6 PIT06 (#3 D.McMillon), 1ST DOWN. 1-G PIT06 (02:06) Shotgun #2 B.Sorsby rush middle for 1 yard gain to the PIT05 (#3 D.McMillon; #4 N.Johnson). 2-G PIT05 (01:16) Shotgun #2 B.Sorsby pass complete short left to #0 T.Johnson caught at PIT00, for 5 yards to the PIT00 TOUCHDOWN, clock 01:11. PIT03 #33 C.Brown kick attempt good (H: #31 M.Fletcher, LS: #43 J.Perry) Pittsburgh 3, Cincinnati 14. 6 plays, 75 yards, 02:41 (01:11) #96 N.Hawks kickoff 62 yards to the PIT03 #2 K.Johnson return 23 yards to the PIT26 (#27 K.Willis) PENALTY PIT Holding (#12 C.Brookins) 10 yards from PIT24 to PIT14. Pittsburgh drive starts at 01:06 1-10 PIT14 (01:06) No Huddle-Shotgun #10 E.Holstein pass complete short right to #0 D.Reid caught at PIT12, for 4 yards to the PIT18 (#26 C.Roetherford; #3 K.Stokes) 2-6 PIT18 (00:44) No Huddle-Shotgun #10 E.Holstein pass incomplete short left to #86 G.Bartholomew thrown to PIT15 QB hurried by #98 M.Parker.





3-6 PIT18 (00:38) No Huddle-Shotgun #10 E.Holstein pass incomplete short middle to #9 K.Mumpfield thrown to PIT34 broken up by #10 D.Canteen.

4-6 PIT18 (00:33) #91 C.Junko punt 44 yards to the CIN38, out of bounds at CIN38. 3 plays, 4 yards, 00:41

Cincinnati drive starts at 00:25

1-10 CIN38 (00:24) No Huddle-Shotgun #6 E.Pryor rush middle for 4 yards gain to the CIN42 (#3 D.McMillon).

		Time		1st D	owns		Conve	ersions			
Summary	Score	Poss	R	Р	Х	Т	3rd	4td	Rushing	Passing	Penalties
Pittsburgh	3	06:32	3	3	0	6	2-4	0-0	8-62	4-11-1-44	1-10
Cincinnati	14	08:28	2	4	0	6	2-3	0-0	9-45	6-9-0-139	0-0





3-14

FIRST QUARTER								PIT				CIN		
Score								3				14		
FIRST DOWNS								6				6		
RUSHES-YARDS (NE	T)							8-62				9-45		
PASSING YDS (NET)								44				139		
Passes Cmp-Att-Int								4-11-1				6-9-0		
TOTAL OFFENSE PL	AYS-YA	RDS						19-106				18-184	4	
Fumble Returns-Yards	;							0-0				0-0		
Punt Returns-Yards								0-0				0-0		
Kickoff Returns-Yards								2-42				0-0		
Interception Returns-Y	ards							0-0				1-0		
Punts (Number-Avg)								1-44.0				1-50.0)	
Fumbles-Lost								0-0				0-0		
Penalties-Yards								1-10				0-0		
Possession Time								06:32				08:28	1	
Third-Down Conversion	ns							2 of 4				2 of 3	\$	
Fourth-Down Conversi	ons							0 of 0				0 of 0)	
Red-Zone Scores-Cha	nces							0-0				2-2		
	Pľ	TTSE	BURGH					С	INCIN	INATI				
Rushing	No.	Gain	Loss	Net	TD Lg	Avg	Rushing	No.	Gain	Loss	Net	TD	Lg	Avç
Desmond Reid	6	54	0	54	0 23	9.0	Corey Kiner	5	44	0	44	0	28	8.8
Eli Holstein	2	8	0	8	0 5	4.0	Evan Pryor	2	7	0	7	0	4	3.5
							Brendan Sorsby	2	1	7	-6	0	1	-3.0
Passing	C-A-	I	Yds	TD	Long	Sack	Passing	C-A-I	٢	′ds T	D	Long	1	Sack
Eli Holstein	4-11-	1	44	0	15	0	Brendan Sorsby	6-9-0	1	39	2	52		1
Receiving	TAR	No.	Yards	YAC	TD	Long	Receiving	TAR	No.	Yards	YA	ר כ	TD	Long
Konata Mumpfield	3	1	15	0	0	15	Joe Royer	3	2	33	23		0	32
Gavin Bartholomew	2	1	13	15	0	13	Jamoi Mayes	1	1	52	12		1	52
Raphael Williams	2	1	12	0	0	12	Xzavier Henderson	2	1	34	3		0	34
Desmond Reid	1	1	4	6	0	4	Sterling Berkhalter	1	1	15	9		0	15
Punting	No.	Yds	Avg	Long	In20	тв	Punting	No.	Yds	Avg	Long	J	In20	тв
Caleb Junko	1	44	44.0	44	0	0	Mason Fletcher	1	50	50.0	50		0	1
Punt Returns	No.		Yards	TC)	Long	Punt Returns	No.		Yards	Т	D	L	ong
Kick Returns	No.		Yards	TC)	Long	Kick Returns	No.		Yards	Т	D	L	ong
Kenny Johnson	2		42	0		21								
Tackles	UA-/	4	Total	Sa	cks	TFL	Tackles	UA-A	4	Total	S	acks		TFL
Donovan McMillon	4-1		5	C).0	0.0	Derrick Canteen	2-1		3		0.0		0.0
Kyle Louis	1-1		2	C	0.0	0.0	Cameron Roetherford	d 0-2		2		0.0		0.0
Brandon George	0-1		1	C	0.0	0.0	Darian Varner	0-2		2		0.0		0.0
Braylan Lovelace	1-0		1	C	0.0	0.0	Jack Dingle	2-0		2		0.0		0.0
Qtr Time Scoring I	Play													V-H
1st 07:47 CIN - #10	J.Mayes	52 yd	pass from	1 #2 B.Sc	orsby (#33	C.Brown	kick), 4-80, 01:20							0-7
1st 03:52 PIT - #90														3-7
1-+ 01-11 CIN #0 T		E vel	non fur	#0 D C -			iak) 0.75 00:41							0.4

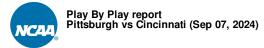
1st 01:11 CIN - #0 T.Johnson 5 yd pass from #2 B.Sorsby (#33 C.Brown kick), 6-75, 02:41



2nd Quarter

		(15:00) No Huddle-Shotgun #6 E.Pryor rush right for 2 yards gain to the CIN44 (#31 R.Biles). (14:21) No Huddle-Shotgun #2 B.Sorsby pass complete short right to #8 X.Henderson caught at PIT41, for 15 yards to the	P7
2-10	PIT41 PIT41 PIT39	PIT41 (#3 D.McMillon), out of bounds, 1ST DOWN. (13:47) Shotgun #2 B.Sorsby pass incomplete short right to #11 J.Royer thrown to PIT29 QB hurried by #9 K.Louis. (13:42) Shotgun #21 C.Kiner rush left for 2 yards gain to the PIT39 (#31 R.Biles; #38 K.Thompson). (13:01) Shotgun #2 B.Sorsby pass complete short left to #21 C.Kiner caught at PIT40, for 9 yards to the PIT30 (#3	P8
		D.McMillon), 1ST DOWN.	10
	PIT30 PIT29	(12:35) Shotgun #2 B.Sorsby rush middle for 1 yard gain to the PIT29 (#31 R.Biles; #94 E.Donald). (11:55) Shotgun #2 B.Sorsby pass incomplete deep right to #0 T.Johnson thrown to PIT00 broken up by #10 R.Gandy. The previous play is under automatic review - "Incomplete pass". PLAY OVERTURNED. (Original Play: (11:55) Shotgun #2 B.Sorsby pass intercepted by #10 R.Gandy at PIT00, Touchback).	
3-9	PIT29	(11:49) Shotgun #2 B.Sorsby pass complete short right to #4 T.Smith caught at PIT32, for 12 yards to the PIT17 (#12 C.Brookins), 1ST DOWN.	P9
		(11:05) Shotgun #2 B.Sorsby rush right for 2 yards gain to the PIT15 (#44 J.Scott; #3 D.McMillon) PENALTY CIN Personal Foul (#21 C.Kiner) 15 yards from PIT15 to PIT30.	
		(10:38) Shotgun #7 C. Williams rush middle for 2 yards loss to the PIT32 (#31 R.Biles). (10:02) Shotgun #2 B.Sorsby pass complete short left to #8 X.Henderson caught at PIT25, for 7 yards to the PIT25 (#15	
3-18	PIT25	R.Battle), out of bounds. (09:22) Shotgun #2 B.Sorsby pass complete short middle to #9 A.Turner caught at PIT11, for 19 yards to the PIT06 (#10 R.Gandy) PENALTY CIN Holding (#54 D.Tinsley) 10 yards from PIT25 to PIT35. NO PLAY.	
3-28	PIT35	(08:54) Shotgun #2 B.Sorsby pass complete short left to #9 A.Turner caught at PIT35, for 4 yards to the PIT31 (#38 K.Thompson).	
4-24	PIT31	(08:15) #33 Ć.Brown field goal attempt from 49 yards GOOD (H: #31 M.Fletcher, LS: #43 J.Perry), clock 08:11. Pittsburgh 3, Cincinnati 17.	
		14 plays, 31 yards, 07:14	
Pittsl	burgh d	(08:11) #96 N.Hawks kickoff 58 yards to the PIT07 #2 K.Johnson return 13 yards to the PIT20 (#46 A.Peek Jr.; #18 M.Saboor) PENALTY PIT Holding declined PIT Holding (#8 T.Lynum) 10 yards from PIT20 to PIT10. rive starts at 08:04	
1-10	PIT10	(08:01) No Huddle-Shotgun #0 D.Reid rush left for 9 yards gain to the PIT19 (#0 J.Minkins; #13 L.Wilson).	
2-1 1-10	PIT19 PIT22	(07:45) No Huddle-Shotgun #0 D.Reid rush middle for 3 yards gain to the PIT22 (#97 E.Phillips; #11 J.Golday), 1ST DOWN. (07:21) No Huddle-Shotgun #0 D.Reid rush middle for 7 yards gain (3) to the PIT29 (#9 J.Sanks; #7 J.Bartlett) PENALTY PIT Holding (#86 G.Bartholomew) 10 yards from PIT25 to PIT15.	R7
1-17	PIT15	(07:06) No Huddle-Shotgun #10 E.Holstein pass complete short left to #0 D.Reid caught at PIT15, for 2 yards to the PIT17 (#1 J.Young), out of bounds.	
		(06:43) No Huddle-Shotgun #10 E.Holstein pass incomplete short right to #9 K.Mumpfield thrown to PIT26 broken up by #13 L.Wilson.	
		(06:39) No Huddle-Shotgun #10 E.Holstein pass incomplete short middle to #0 D.Reid thrown to PIT23 QB hurried by #2 D.Corleone.	
		(06:29) #91 C.Junko punt 39 yards to the CIN44, TURNOVER ON DOWNS. 6 plays, 7 yards, 01:43	
		rive starts at 06:21 (06:21) No Huddle-Shotgun #2 B.Sorsby pass complete short left to #21 C.Kiner caught at CIN50, for 9 yards to the PIT47 (#8 T.Lynum; #7 J.McIntyre).	
2-1	PIT47	(05:48) No Huddle-Shotgun #21 C.Kiner rush middle for 3 yards gain to the PIT44 (#7 J.McIntyre), 1ST DOWN.	R10
	PIT44 PIT44	(05:26) No Huddle-Shotgun #2 B.Sorsby pass incomplete short right to #8 X.Henderson thrown to PIT27. (05:20) No Huddle-Shotgun #2 B.Sorsby pass complete short left to #84 S.Berkhalter caught at PIT35, for 11 yards to the	P11
	PIT33 PIT28	PIT33 (#8 T.Lynum), out of bounds, 1ST DOWN. (04:42) Shotgun #21 C.Kiner rush middle for 5 yards gain to the PIT28 (#7 J.McIntyre). (04:00) Shotgun #2 B.Sorsby rush right for 4 yards gain to the PIT24 (#7 J.McIntyre), out of bounds.	
3-1	PIT24	(03:18) Timeout by CIN. (03:18) Shotgun #7 C.Williams rush middle for 0 yards to the PIT24 (#2 N.Matlack).	
4-1	PIT24 PIT21	(02:44) Shotgun #21 C.Kiner rush middle for 3 yards gain to the PIT21 (#5 P.O'Brien Jr.), 1ST DOWN. (02:00) No Huddle-Shotgun #2 B.Sorsby pass incomplete short left to #11 J.Royer thrown to PIT22 broken up by #2	R12
2-10	PIT21	N.Matlack. (01:55) No Huddle-Shotgun #21 C.Kiner rush middle for 10 yards gain to the PIT11 (#8 T.Lynum; #10 R.Gandy), 1ST DOWN.	R13
1-10 2-6	PIT11 PIT07	(01:18) No Huddle-Shotgun #21 C.Kiner rush left for 4 yards gain to the PIT07 (#7 J.McIntyre). (00:36) Shotgun #2 B.Sorsby pass incomplete short left to #9 A.Turner thrown to PIT00 broken up by #8 T.Lynum. (00:33) Timeout.	
3-6 4-6	PIT07 PIT07	(00:33) Shotgun #2 B.Sorsby pass incomplete short left to #0 T.Johnson thrown to PIT00 QB hurried by #9 K.Louis. (00:25) #33 C.Brown field goal attempt from 25 yards NO GOOD (H: #31 M.Fletcher, LS: #43 J.Perry), clock 00:23, TURNOVER ON DOWNS.	
D :		14 plays, 49 yards, 05:58	
		rive starts at 00:23 (00:23) No Huddle-Shotgun #10 E.Holstein pass complete short middle to #0 D.Reid caught at PIT25, for 20 yards to the PIT40 (#2 D.Corleone; #22 J.Thompson), 1ST DOWN.	P8
1-10	PIT40	(00:13) Timeout by PIT. (00:13) No Huddle-Shotgun #10 E.Holstein pass incomplete short right to #86 G.Bartholomew thrown to CIN47 QB hurried	
2-10	PIT40	by #97 E.Phillips. (00:06) No Huddle-Shotgun #10 E.Holstein pass complete deep middle to #9 K.Mumpfield caught at CIN35, for 25 yards to the CIN35, End Of Play, 1ST DOWN.	P9
		e, #97 E.Phillips injured on the play.	
1-10	CIN35	(00:01) #90 B.Sauls field goal attempt from 53 yards GOOD (H: #92 C.Guess, LS: #48 N.Crawford), clock 00:00. Pittsburgh 6, Cincinnati 17.	
L			

POWERED BY **Senius sports**



4 plays, 45 yards, 00:23

		Time		1st D	owns		Conve	ersions			
Summary	Score	Poss	R	Р	Х	Т	3rd	4td	Rushing	Passing	Penalties
Pittsburgh	3	02:13	1	2	0	3	0-1	0-0	3-15	3-6-0-47	2-20
Cincinnati	3	12:47	3	4	0	7	3-6	1-1	12-34	7-13-0-67	2-25





SECOND QUARTER								PIT				CIN		
Score								3				3		
FIRST DOWNS								3				7		
RUSHES-YARDS (NE							;	3-15				12-34	1	
PASSING YDS (NET)								47				67		
Passes Cmp-Att-Int							3	3-6-0				7-13-	0	
TOTAL OFFENSE PL	-	IDS						9-62				25-10	1	
Fumble Returns-Yards	5							0-0				0-0		
Punt Returns-Yards								0-0				0-0		
Kickoff Returns-Yards								1-13				0-0		
Interception Returns-Y	'ards							0-0				0-0		
Punts (Number-Avg)							1	-39.0				0-0.0)	
Fumbles-Lost								0-0				0-0		
Penalties-Yards							:	2-20				2-25		
Possession Time							C)2:13				12:47	7	
Third-Down Conversio	ns						C) of 1				3 of 6	6	
Fourth-Down Conversion	ons						0) of 0				1 of ⁻	1	
Red-Zone Scores-Cha	nces							0-0				0-1		
	Pľ	ITSB	URGH					C		INATI				
De e e la face as	No.	Gain	Loss	Net T	D Lg	Avg	Rushing	No.	Gain	Loss	Net	TD	Lg	Av
Rusning	NO.	Gam												
	3	15	0	15 0	9	5.0	Corey Kiner	6	27	0	27	0	10	4.5
Rushing Desmond Reid			0	15 0	9	5.0	Corey Kiner Brendan Sorsby	6 3	27 7	0 0	27 7	0	10 4	
			0	15 0	9	5.0	,			-			-	2.3
			0	15 0	9	5.0	Brendan Sorsby	3	7	0	7	0	4	2.3 2.0
		15	0 Yds TE		-	5.0 Sack	Brendan Sorsby Evan Pryor	3 1	7 2 0	0 0 2	7 2	0	4 2 0	2.3 2.0
Desmond Reid	3	15 Y	-) Lo	ng		Brendan Sorsby Evan Pryor Chance Williams	3 1 2	7 2 0	0 0 2	7 2 -2	0 0 0	4 2 0	2.3 2.0 -1.0
Desmond Reid Passing Eli Holstein	3 C-A-I	15 Y	′ds T[D Lo	ng	Sack	Brendan Sorsby Evan Pryor Chance Williams Passing	3 1 2 C-A -	7 2 0	0 0 2 Yds	7 2 -2 TD 0	0 0 0 Lon 15	4 2 0	2.3 2.0 -1.0 Sack 0
Desmond Reid Passing	3 C-A-I 3-6-0	15 Y	′ds TE 47 0	D Lo 2	ng 5	Sack 0	Brendan Sorsby Evan Pryor Chance Williams Passing Brendan Sorsby	3 1 2 C-A - 7-13-	7 2 0 I	0 0 2 Yds 67	7 2 -2 TD 0 YA	0 0 0 Lon 15	4 2 0 g	
Passing Eli Holstein Receiving	3 C-A-I 3-6-0 TAR	15 Y No.	′ds TE 47 0 Yards	2 Lo 2 YAC	ng 5 TD	Sack 0 Long	Brendan Sorsby Evan Pryor Chance Williams Passing Brendan Sorsby Receiving	3 1 2 C-A- 7-13- TAR	7 2 0 1 0 No.	0 2 Yds 67 Yards	7 2 -2 TD 0 YA	0 0 0 Lon 15 AC	4 2 0 g	2.3 2.0 -1.0 Sack 0 Long
Passing Eli Holstein Receiving Desmond Reid	3 C-A-I 3-6-0 TAR 3	15 Y No. 2	7 <mark>ds TE</mark> 47 0 Yards 22	D Lo 2 YAC 17	ng 5 TD 0	Sack 0 Long 20	Brendan Sorsby Evan Pryor Chance Williams Passing Brendan Sorsby Receiving Xzavier Henderson	3 1 2 C-A- 7-13- TAR 3	7 2 0 1 0 No. 2	0 0 2 Yds 67 Yards 22	7 2 -2 TD 0 YA	0 0 Lon 15 AC 3	4 2 0 g TD	2.3 2.0 -1.(Sack 0 Long 15
Passing Eli Holstein Receiving Desmond Reid Konata Mumpfield	3 C-A-I 3-6-0 TAR 3 2	15 Y No. 2 1	7ds TE 47 0 Yards 22 25	D Lo 2 YAC 17 0	ng 5 TD 0 0	Sack 0 Long 20 25	Brendan Sorsby Evan Pryor Chance Williams Passing Brendan Sorsby Receiving Xzavier Henderson Corey Kiner	3 1 2 C-A- 7-13- TAR 3 2	7 2 0 1 0 No. 2 2	0 0 2 Yds 67 Yards 22 18	7 2 -2 TD 0 Y 7 (1 1	0 0 Lon 15 AC 3	4 2 0 g TD 0 0	2.3 2.0 -1.0 Sack 0 Long 15 9
Passing Eli Holstein Receiving Desmond Reid Konata Mumpfield	3 C-A-I 3-6-0 TAR 3 2	15 Y No. 2 1	7ds TE 47 0 Yards 22 25	D Lo 2 YAC 17 0	ng 5 TD 0 0	Sack 0 Long 20 25	Brendan Sorsby Evan Pryor Chance Williams Passing Brendan Sorsby Receiving Xzavier Henderson Corey Kiner Tyrin Smith	3 1 2 C-A- 7-13- TAR 3 2 1	7 2 0 1 0 No. 2 2 2 1	0 0 2 Yds 67 Yards 22 18 12	7 2 -2 TD 0 Y 7 (1 1	0 0 Lon 15 AC 3 5	4 2 0 g TD 0 0 0	2.3 2.0 -1.0 Sack 0 Long 15 9 12 11
Desmond Reid Passing Eli Holstein Receiving Desmond Reid Konata Mumpfield Gavin Bartholomew	3 C-A-I 3-6-0 TAR 3 2 1	15 Y No. 2 1 0	7ds TE 47 0 Yards 22 25 0	D Lo 2 YAC 17 0 0	ng 5 TD 0 0 0 0	Sack 0 Long 20 25 0	Brendan Sorsby Evan Pryor Chance Williams Passing Brendan Sorsby Receiving Xzavier Henderson Corey Kiner Tyrin Smith Sterling Berkhalter	3 1 2 C-A- 7-13- TAR 3 2 1 1	7 2 0 1 2 2 2 1 1	0 0 2 Yds 67 Yards 22 18 12 11	7 2 -2 TD 0 Y (1 1 1 2	0 0 Lon 15 AC 3 5	4 2 0 g TD 0 0 0 0	2.3 2.0 -1.(Sack 0 Long 15 9 12 11
Desmond Reid Passing Eli Holstein Receiving Desmond Reid Konata Mumpfield Gavin Bartholomew Punting	3 C-A-I 3-6-0 TAR 3 2 1 No.	15 Y No. 2 1 0 Yds	7ds TE 47 0 Yards 22 25 0 Avg	D Lo 2 YAC 17 0 0 Long	ng 5 TD 0 0 0 0 0 In20 0	Sack 0 Long 20 25 0 TB	Brendan Sorsby Evan Pryor Chance Williams Passing Brendan Sorsby Receiving Xzavier Henderson Corey Kiner Tyrin Smith Sterling Berkhalter	3 1 2 C-A- 7-13- TAR 3 2 1 1	7 2 0 1 2 2 2 1 1	0 0 2 Yds 67 Yards 22 18 12 11	7 2 -2 TD 0 Y (1 1 1 2 Lor	0 0 Lon 15 AC 3 5	4 2 0 g TD 0 0 0 0 0 0 1n20	2.3 2.0 -1.0 Sack 0 Long 15 9 12
Desmond Reid Passing Eli Holstein Receiving Desmond Reid Konata Mumpfield Gavin Bartholomew Punting Caleb Junko	3 C-A-I 3-6-0 TAR 3 2 1 1 No. 1	15 Y No. 2 1 0 Yds	Yds TE 47 0 Yards 22 25 0 Avg 39.0	D Lo 2 YAC 17 0 0 Long 39	ng 5 TD 0 0 0 0 1n20 0	Sack 0 Long 20 25 0 TB 0	Brendan Sorsby Evan Pryor Chance Williams Passing Brendan Sorsby Receiving Xzavier Henderson Corey Kiner Tyrin Smith Sterling Berkhalter Punting	3 1 2 C-A- 7-13- TAR 3 2 1 1 1 No.	7 2 0 1 2 2 2 1 1	0 0 2 Yds 67 Yards 22 18 12 11 Avg	7 2 -2 TD 0 Y (1 1 2 Lor	0 0 15 AC 0 3 5 5 2 9	4 2 0 g TD 0 0 0 0 1n20	2.3 2.0 -1.0 Sack 0 Long 15 9 12 11 TB
Desmond Reid Passing Eli Holstein Receiving Desmond Reid Konata Mumpfield Gavin Bartholomew Punting Caleb Junko Punt Returns	3 C-A-I 3-6-0 TAR 3 2 1 No. 1 No.	15 Y No. 2 1 0 Yds	7ds TE 47 0 Yards 22 25 0 Avg 39.0 Yards	D Lo 2 YAC 17 0 0 0 Long 39 TD	ng 5 TD 0 0 0 0 1n20 0	Sack 0 Long 20 25 0 TB 0	Brendan Sorsby Evan Pryor Chance Williams Passing Brendan Sorsby Receiving Xzavier Henderson Corey Kiner Tyrin Smith Sterling Berkhalter Punting Punt Returns	3 1 2 C-A - 7-13- TAR 3 2 1 1 1 No.	7 2 0 1 2 2 2 1 1	0 0 2 Yds 67 22 18 12 11 Avg Yards	7 2 -2 TD 0 Y (1 1 2 Lor	0 0 15 AC 3 5 2 19 TD	4 2 0 g TD 0 0 0 0 1n20	2.3 2.0 -1.0 Sack 0 Long 15 9 12 11 TB ong
Passing Eli Holstein Receiving Desmond Reid Konata Mumpfield Gavin Bartholomew Punting Caleb Junko Punt Returns Kick Returns	3 C-A-I 3-6-0 TAR 3 2 1 No. 1 No. No.	15 Y No. 2 1 0 Yds 39	Yds TI 47 0 Yards 22 25 0 Avg 39.0 Yards Yards	D Lo 2 YAC 17 0 0 39 TD TD	ng 5 TD 0 0 0 0 In20 0 1 1	Sack 0 Long 20 25 0 TB 0 -ong	Brendan Sorsby Evan Pryor Chance Williams Passing Brendan Sorsby Receiving Xzavier Henderson Corey Kiner Tyrin Smith Sterling Berkhalter Punting Punt Returns	3 1 2 C-A - 7-13- TAR 3 2 1 1 1 No.	7 2 0 I 0 No. 2 2 1 1 7 Yds	0 0 2 Yds 67 22 18 12 11 Avg Yards	7 2 -2 TD 0 Y/ (1 1 1 2 Lor	0 0 15 AC 3 5 2 19 TD	4 2 0 g TD 0 0 0 0 1n20	2.3 2.0 -1.(Sack 0 Long 15 9 12 11 TB
Passing Eli Holstein Receiving Desmond Reid Konata Mumpfield Gavin Bartholomew Punting Caleb Junko Punt Returns Kick Returns Kenny Johnson Tackles	3 C-A-I 3-6-0 TAR 3 2 1 No. 1 No. No. 1 No. 1	15 Y No. 2 1 0 Yds 39	Yds TI 47 0 47 22 25 0 39.0 39.0 Yards 13	D Lo 24 YAC 17 0 0 Long 39 TD TD 0	ng 5 TD 0 0 0 0 In20 0 1 (s	Sack 0 Long 20 25 0 TB 0 -ong -ong 13	Brendan Sorsby Evan Pryor Chance Williams Passing Brendan Sorsby Receiving Xzavier Henderson Corey Kiner Tyrin Smith Sterling Berkhalter Punting Punt Returns Kick Returns	3 1 2 C-A - 7-13- TAR 3 2 1 1 1 No. No. No.	7 2 0 1 2 2 1 1 Yds	0 0 2 Yds 67 Yards 22 18 12 11 Avg Yards Yards	7 2 -2 TD 0 Y/ (1 1 1 2 Lor	0 0 Lon 15 AC 0 3 5 5 2 Ng TD TD	4 2 0 g TD 0 0 0 0 1n20	2.3 2.0 -1.0 Sack 0 Long 15 9 12 11 TB ong
Passing Eli Holstein Receiving Desmond Reid Konata Mumpfield Gavin Bartholomew Punting Caleb Junko Punt Returns Kick Returns Kenny Johnson Tackles Javon McIntyre	3 C-A-I 3-6-0 TAR 3 2 1 No. 1 No. 1 No. 1 UA-A	15 Y No. 2 1 0 Yds 39	Yds TE 47 0 Yards 22 25 0 39.0 4/2 Yards 13 Total 1	D Lo 22 YAC 17 0 0 Long 39 TD 0 Sack	ng 5 TD 0 0 0 0 1n20 0 1 1 5 5 1 1 5 5 1 1 5 5 1 1 1 1 1 1	Sack 0 Long 20 25 0 TB 0 .ong 13 TFL	Brendan Sorsby Evan Pryor Chance Williams Passing Brendan Sorsby Receiving Xzavier Henderson Corey Kiner Tyrin Smith Sterling Berkhalter Punting Punt Returns Kick Returns Tackles	3 1 2 C-A- 7-13- TAR 3 2 1 1 1 No. No. No. No.	7 2 0 1 2 2 2 1 1 1 Yds	0 0 2 Yds 67 22 18 12 11 Avg Yards Yards Yards	7 2 -2 TD 0 Y/ (1 1 1 2 Lor	0 0 Lon 15 AC 0 3 5 2 D TD TD Sacks	4 2 0 g TD 0 0 0 0 1n20	2.0 2.0 5 3 5 5 9 12 11 12 11 TE 5 0 0 0 12 11 TE 5 0 0 7 7 7 7 7 7 7 7 7 7 7 7 7 7 7 7 7
Passing Eli Holstein Receiving Desmond Reid Konata Mumpfield Gavin Bartholomew Punting Caleb Junko Punt Returns Kick Returns Kenny Johnson Tackles Javon McIntyre Rasheem Biles	3 C-A-I 3-6-0 TAR 3 2 1 No. 1 No. 1 No. 1 UA-A 4-1	15 Y No. 2 1 0 Yds 39	Yds TE 47 0 22 25 0 25 0 39.0 Yards 239.0 Yards 330.0 Tards 330.0 Tards 330.0 13 300.0 5 5	D Lo 2 YAC 17 0 0 Long 39 TD TD 0 Sack 0.0	ng 5 TD 0 0 0 0 1n20 0 1 1 3 5 5 5 5 5 5 5 5 5 5 5 5 5 5 5 5 5	Sack 0 Long 20 25 0 TB 0 Long 13 TFL 0.0	Brendan Sorsby Evan Pryor Chance Williams Passing Brendan Sorsby Receiving Xzavier Henderson Corey Kiner Tyrin Smith Sterling Berkhalter Punting Punt Returns Kick Returns Tackles Dontay Corleone	3 1 2 C-A- 7-13- TAR 3 2 1 1 1 No. No. No. No. UA- 0-1	7 2 0 1 2 2 1 1 1 Yds	0 0 2 Yds 67 22 18 12 11 Avg Yards Yards Yards 1	7 2 -2 TD 0 Y/ (1 1 1 2 Lor	0 0 Lon 15 AC 3 5 2 D TD TD TD Sacks 0.0	4 2 0 g TD 0 0 0 0 1n20	2.0 2.0 5 3 5 3 5 9 12 11 12 11 12 11 TE 5 0 0 0 0 0 0 0 0 0 0 0
Passing Eli Holstein Receiving Desmond Reid Konata Mumpfield Gavin Bartholomew Punting Caleb Junko Punt Returns Kick Returns Kenny Johnson Tackles Javon McIntyre Rasheem Biles Donovan McMillon	3 C-A-I 3-6-0 TAR 3 2 1 No. 1 No. 1 No. 1 No. 1 UA-A 4-1 2-2	15 Y No. 2 1 0 Yds 39	Yds TE 47 0 22 25 25 0 39.0 39.0 Yards 13 13 13 5 4	D Lo 2 YAC 17 0 0 39 TD 39 TD 0 Sack 0.0 0.0	ng 5 TD 0 0 0 0 0 0 1 0 0 1 5 5 0 0	Sack 0 Long 20 25 0 TB 0 Long 13 TFL 0.0 1.0	Brendan Sorsby Evan Pryor Chance Williams Passing Brendan Sorsby Receiving Xzavier Henderson Corey Kiner Tyrin Smith Sterling Berkhalter Punting Punt Returns Kick Returns Tackles Dontay Corleone Eric Phillips	3 1 2 C-A - 7-13- TAR 3 2 1 1 No. No. No. No. UA - 0-1 0-1	7 2 0 1 2 2 1 1 1 Yds	0 0 2 Yds 67 22 18 12 11 Avg Yards Yards Yards 1 a	7 2 -2 TD 0 Y/ (1 1 1 2 Lor	0 0 Lon 15 C 3 5 2 D TD TD TD Sacks 0.0 0.0	4 2 0 g TD 0 0 0 0 1n20	2.3 2.0 -1.0 Sack 0 Long 15 9 12 11 TE Dong Dong TFL 0.0 0.0
Passing Eli Holstein Receiving Desmond Reid Konata Mumpfield Gavin Bartholomew Punting Caleb Junko Punt Returns Kick Returns Kenny Johnson	3 C-A-I 3-6-0 TAR 3 2 1 No. 1 No. 1 No. 1 UA-A 4-1 2-2 2-1 1-2	15 Y No. 2 1 0 Yds 39	Zds TE 47 0 Yards 22 25 0 Avg 39.0 Yards 13 13 13 5 4 3 3	D Lo 2 YAC 17 0 0 39 TD 39 TD 0	ng 5 TD 0 0 0 0 0 0 1 0 0 1 5 5 0 0	Sack 0 Long 20 25 0 TB 0 I3 TFL 0.0 1.0 0.0	Brendan Sorsby Evan Pryor Chance Williams Passing Brendan Sorsby Receiving Xzavier Henderson Corey Kiner Tyrin Smith Sterling Berkhalter Punting Punt Returns Kick Returns Tackles Dontay Corleone Eric Phillips Jake Golday	3 1 2 C-A- 7-13- TAR 3 2 1 1 No. No. No. No. No. No. UA- 0-1 0-1 0-1	7 2 0 1 2 2 1 1 1 Yds	0 0 2 Yds 67 22 18 12 11 Avg Yards Yards Yards Total 1 1 1	7 2 -2 TD 0 Y/ (1 1 1 2 Lor	0 0 15 AC 3 5 2 ng TD TD Sacks 0.0 0.0 0.0	4 2 0 g TD 0 0 0 0 1n20	2.3 2.0 -1.(Sack 0 Long 12 11 TB Dng Dng TFL 0.0 0.0 0.0



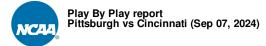
4 0

		3rd Quarter	
		PENALTY CIN UNR: Unnecessary Roughness 15 yards from CIN35 to CIN20. NO PLAY. (14:53) #96 N.Hawks kickoff 69 yards to the PIT11 #2 K.Johnson return 40 yards to the CIN49 (#16 J.Robinson).	
	CIN49	rive starts at 14:53 (14:23) No Huddle-Shotgun #0 D.Reid rush middle for 4 yards gain to the CIN45 (#2 D.Corleone). (14:12) No Huddle-Shotgun #10 E.Holstein rush left for 9 yards gain (4) to the CIN36 (#21 K.Carroll), out of bounds PENALTY PIT Holding (#50 J.Collier) 10 yards from CIN41 to PIT49.	
2-12 3-3 4-3	CIN42	 (13:01) No Huddle-Shotgun #0 D.Reid rush right for 9 yards to the CIN42 (#9 J.Sanks), out of bounds. (13:01) No Huddle-Shotgun #0 D.Reid rush middle for 0 yards to the CIN42, End Of Play. (12:59) No Huddle-Shotgun #10 E.Holstein pass incomplete short middle to #0 D.Reid thrown to CIN39 broken up by #10 	
		D.Canteen, TURNOVER ON DOWNS. 5 plays, 7 yards, 02:15	
		rive starts at 12:38	
2-7	CIN45	(12:08) Shotgun #21 C.Kiner rush middle for 3 yards gain to the CIN45 (#0 B.Lovelace; #39 M.Gracio). (11:52) Shotgun #2 B.Sorsby pass complete short right to #0 T.Johnson caught at CIN48, for 16 yards to the PIT39 (#3 D.McMillon), out of bounds, 1ST DOWN.	P14
2-3	PIT32	(11:25) Shotgun #2 B.Sorsby rush right for 7 yards gain to the PIT32 (#15 R.Battle). (11:09) Shotgun #2 B.Sorsby pass complete short right to #0 T.Johnson caught at PIT29, for 3 yards to the PIT29 (#15 R.Battle), out of bounds, 1ST DOWN.	P15
1-10 2-9 3-9	PIT28	(10:03) Shotgun #2 B.Sorsby pass incomplete short left to #8 X.Henderson thrown to PIT18. (09:59) Shotgun #2 B.Sorsby pass complete short left to #8 X.Henderson caught at PIT19, for 13 yards to the PIT15 (#3	P16
		(08:52) Timeout by CIN.	
1-15	PIT20	(08:51) Shotgun #2 B.Sorsby pass complete short right to #9 A.Turner caught at PIT13, for 7 yards to the PIT13 (#7 J.McIntyre).	
2-8 3-11	PIT16	(08:12) Shotgun #6 E.Pryor rush left for 3 yards loss to the PIT16 (#44 J.Scott; #94 E.Donald). (07:29) Shotgun #2 B.Sorsby pass complete short middle to #11 J.Royer caught at PIT05, for 16 yards to the PIT00 TOUCHDOWN, clock 07:25, 1ST DOWN.	P17
	PIT03	#33 C.Brown kick attempt good (H: #31 M.Fletcher, LS: #43 J.Perry). Pittsburgh 6, Cincinnati 24.	
		10 plays, 58 yards, 05:13	
D:	la consulta d	(07:25) #96 N.Hawks kickoff 65 yards to the PIT00, Touchback.	
		rive starts at 07:25 (07:25) No Huddle-Shotgun #10 E.Holstein pass complete short right to #34 D.Davis Jr. caught at PIT20, for 3 yards to the PIT28 (#13 L.Wilson; #20 M.Miller), out of bounds.	
2-7 3-7	PIT28 PIT28	(07:01) No Huddle-Shotgun #10 E.Holstein pass incomplete short middle to #2 K.Johnson thrown to PIT40. (06:59) No Huddle-Shotgun #10 E.Holstein pass incomplete short middle to #2 K.Johnson thrown to PIT38 broken up by #7 J.Bartlett.	
4-7	PIT28	(06:50) #91 C.Junko punt 12 yards to the PIT40, out of bounds at PIT40. 3 plays, 3 yards, 00:36	
		rive starts at 06:49	
1-10 2-6		(06:48) No Huddle-Shotgun #21 C.Kiner rush middle for 4 yards gain to the PIT36 (#3 D.McMillon). (06:10) Shotgun #21 C.Kiner rush right for 26 yards gain to the PIT10 (#7 J.McIntyre), out of bounds, 1ST DOWN.	R18
	PIT10	(05:29) Shotgun #2 B.Sorsby pass incomplete short middle to #11 J.Royer thrown to PIT00.	1110
		(05:25) Shotgun #21 C.Kiner rush middle for 1 yard gain to the PIT09 (#38 K.Thompson).	
		oson injured on the play. (04:57) No Huddle-Shotgun #2 B.Sorsby pass incomplete short right to #8 X.Henderson thrown to PIT00 QB hurried by #9 K.Louis.	
4-G	PIT09	(04:53) #33 C.Brown field goal attempt from 26 yards GOOD (H: #31 M.Fletcher, LS: #43 J.Perry), clock 04:50. Pittsburgh 6, Cincinnati 27.	
		6 plays, 31 yards, 01:59	.
Pitte	burah d	(04:50) #96 N.Hawks kickoff 65 yards to the PIT00, Touchback. rive starts at 04:50	
		(04:50) No Huddle-Shotgun #0 D.Reid rush left for 9 yards gain to the PIT34 (#2 D.Corleone; #31 S.Coleman).	
2-1	PIT34	(04:28) No Huddle-Shotgun #0 D.Reid rush middle for 39 yards gain (26) to the CIN27 (#11 J.Golday), 1ST DOWN, PENALTY PIT Holding (#11 C.Lee) 10 yards from CIN40 to CIN50.	R10
1-10	CIN50 CIN39	(03:43) No Huddle-Shotgun #10 E.Holstein rush left for 10 yards gain to the CIN29, out of bounds at CIN29, 1ST DOWN.	R11 R12
1-10	CIN29	(03:23) No Huddle-Shotgun #10 E.Holstein pass complete short left to #11 C.Lee caught at CIN23, for 8 yards to the CIN21 (#11 J.Golday).	
2-2	CIN21	(03:01) No Huddle-Shotgun #10 E.Holstein pass incomplete short left to #34 D.Davis Jr. thrown to CIN13 broken up by #10 D.Canteen QB hurried by #31 S.Coleman.	
3-2	CIN21	(02:48) No Huddle-Shotgun #2 K.Johnson rush middle for 4 yards gain to the CIN17 (#49 J.Dingle), 1ST DOWN.	R13
_		(02:29) No Huddle-Shotgun #10 E.Holstein pass incomplete short left to #5 R.Williams thrown to CIN04 broken up by #10 D.Canteen PENALTY CIN Roughing The Passer (#97 E.Phillips) 9 yards from CIN17 to CIN08, 1ST DOWN. NO PLAY.	X14
1-G 2-G		(02:24) No Huddle-Shotgun #10 E.Holstein sacked for loss of 8 yards to the CIN16 (#22 J.Thompson). (01:39) Shotgun #10 E.Holstein rush left for 5 yards gain to the CIN11 (#24 D.Varner).	
3-G		(00:53) Shotgun #10 E.Holstein pass complete short right to #9 K.Mumpfield caught at CIN03, for 11 yards to the CIN00 TOUCHDOWN, clock 00:46.	
	CIN03	#90 B.Sauls kick attempt good (H: #92 C.Guess, LS: #48 N.Crawford).	

CIN03 #90 B.Sauls kick attempt good (H: #92 C.Guess, LS: #48 N.Crawford). Pittsburgh 13, Cincinnati 27.

10 plays, 75 yards, 04:04

POWERED BY Senius sports



(00:46) #90 B.Sauls kickoff 61 yards to the CIN04 #13 L.Wilson return 18 yards to the CIN22 (#59 N.Lapi; #35 J.McCarty). Cincinnati drive starts at 00:40

1-10 CIN22 (00:39) No Huddle-Shotgun #21 C.Kiner rush middle for 0 yards to the CIN22 (#0 B.Lovelace).

		Time		1st D	owns		Conve	ersions			
Summary	Score	Poss	R	Р	Х	т	3rd	4td	Rushing	Passing	Penalties
Pittsburgh	7	07:02	4	0	1	5	2-4	0-1	11-74	3-7-0-22	2-20
Cincinnati	10	07:58	1	4	0	5	2-3	0-0	8-39	5-8-0-55	3-29





7-10

THIRD QUARTER								PIT				CIN		
Score								7				10		
FIRST DOWNS								5				5		
RUSHES-YARDS (NE	T)							11-74				8-39		
PASSING YDS (NET))							22				55		
Passes Cmp-Att-Int								3-7-0				5-8-0		
TOTAL OFFENSE PL	AYS-YAF	RDS						18-96				16-94		
Fumble Returns-Yards	3							0-0				0-0		
Punt Returns-Yards								0-0				0-0		
Kickoff Returns-Yards								1-40				1-18		
Interception Returns-Y	'ards							0-0				0-0		
Punts (Number-Avg)							-	-12.0				0-0.0		
Fumbles-Lost								1-0				0-0		
Penalties-Yards								2-20				3-29		
Possession Time								07:02				07:58		
Third-Down Conversio	ns						2	2 of 4				2 of 3		
Fourth-Down Conversi	ions) of 1				0 of 0		
Red-Zone Scores-Cha	inces							1-1				2-2		
	Pľ	гтѕв	URGH					С	INCIN	NATI				
Rushing	No.	Gain	Loss	Net	TD Lç	Avg	Rushing	No.	Gain	Loss	Net	TD	Lg	Avg
Desmond Reid	5	48	0	48	0 26	9.6	Corey Kiner	6	35	0	35	0	26	5.8
Eli Holstein	5	30	8	22	0 11	4.4	Brendan Sorsby	1	7	0	7	0	7	7.0
Kenny Johnson	1	4	0	4	0 4	4.0	Evan Pryor	1	0	3	-3	0	0	-3.0
Passing	C-A-I	Y	/ds T	D L	ong	Sack	Passing	C-A-I	Y	ds T	D	Long		Sack
Eli Holstein	3-7-0		22 1	l	11	1	Brendan Sorsby	5-8-0	Ę	55 ·	1	16		0
Receiving	TAR	No.	Yards	YAC	TD	Long	Receiving	TAR	No.	Yards	YAC	с т	D	Long
Konata Mumpfield	1	1	11	3	1	11	Tony Johnson	2	2	19	13	(0	16
Censere Lee	1	1	8	2	0	8	Joe Royer	2	1	16	5		1	16
Derrick Davis Jr.	2	1	3	8	0	3	Xzavier Henderson	3	1	13	4	(0	13
Desmond Reid	1	0	0	0	0	0	Aaron Turner	1	1	7	0	(0	7
Punting	No.	Yds	Avg	Long	In20	тв	Punting	No.	Yds	Avg	Long	j I	n20	тв
Caleb Junko	1	12	12.0	12	0	0								
Punt Returns	No.		Yards	TD)	Long	Punt Returns	No.		Yards	Т	D	L	ong
Kick Returns	No.		Yards	TD)	Long	Kick Returns	No.		Yards	Т	D	L	ong
Kenny Johnson	1		40	0		40	Logan Wilson	1		18	()		18
Tackles	UA-A	۱.	Total	Sa	cks	TFL	Tackles	UA-A	4	Total	S	acks		TFL
Braylan Lovelace	1-2		3	0	0.0	0.0	Dontay Corleone	1-1		2		0.0		0.0
Donovan McMillon	2-1		3	0	0.0	0.0	Darian Varner	1-0		1		0.0		0.0
Rashad Battle	2-1		3	0	0.0	0.0	Jack Dingle	1-0		1		0.0		0.0
Javon McIntyre	2-0		2	0	0.0	0.0	Jake Golday	1-0		1		0.0		0.0
Qtr Time Scoring	Play													V-H
3rd 07:25 CIN - #11	J.Royer 1	6 yd p	ass from	#2 B.Sor	rsby (#33	C.Brown k	kick), 10-58, 05:13							0-7
3rd 04:50 CIN - #33														0-10

3rd 00:46 PIT - #9 K.Mumpfield 11 yd pass from #10 E.Holstein (#90 B.Sauls kick), 10-75, 04:04



4th Quarter

4th Quarter		
2-10 CIN22 (15:00) No Huddle-Shotgun #21 C.Kiner rush left for 26 yards gair 1-10 CIN48 (14:26) No Huddle-Shotgun #2 B.Sorsby pass incomplete deep lef 2-10 CIN48 (14:19) No Huddle-Shotgun #2 B.Sorsby pass incomplete deep lef 3-10 CIN48 (14:15) No Huddle-Shotgun #2 B.Sorsby pass incomplete short rig	t to #11 J.Royer thrown to PIT32. t to #0 T.Johnson thrown to PIT30. ht to #9 A.Turner thrown to CIN48.	19
4-10 CIN48 (14:11) #31 M.Fletcher punt 34 yards to the PIT18, TURNOVER C 5 plays, 26 yards, 0		
Pittsburgh drive starts at 14:04	1.00	
1-10 PIT18 (14:03) No Huddle-Shotgun #10 E.Holstein rush middle for 5 yards		
 2-5 PIT23 (13:36) No Huddle-Shotgun #0 D.Reid rush middle for 16 yards ga 1-10 PIT39 (13:15) No Huddle-Shotgun #10 E.Holstein pass complete short m CIN45 (#49 J.Dingle; #20 M.Miller), 1ST DOWN. 		
1-10 CIN45 (12:42) No Huddle-Shotgun #10 E.Holstein pass complete short rig CIN36 (#10 D.Canteen).	ht to #87 J.Overman caught at CIN41, for 9 yards to the	
2-1 CIN36 (12:08) No Huddle-Shotgun #10 E.Holstein pass complete short le the CIN38 (#20 M.Miller).		
 3-3 CIN38 (11:32) No Huddle-Shotgun #34 D.Davis Jr. rush middle for 0 yard 4-3 CIN38 (10:48) No Huddle-Shotgun #10 E.Holstein pass complete short m the CIN00 TOUCHDOWN, clock 10:41, 1ST DOWN. CIN02 #10 E.Holstein pass attempt foiled 		7
CIN03 #10 E.Holstein pass attempt failed. Pittsburgh 19, Cincin	nati 27.	
7 plays, 82 yards, 0		
(10:41) #90 B.Sauls kickoff 65 yards to the CIN00, Touchback.		
Cincinnati drive starts at 10:41 1-10 CIN25 (10:41) No Huddle-Shotgun #2 B.Sorsby pass complete short left t CIN36 (#3 D.McMillon), 1ST DOWN.	o #8 X.Henderson caught at CIN34, for 11 yards to the P2	20
1-10 CIN36 (09:59) Shotgun #7 C. Williams rush middle for 4 yards gain to the		
2-6 CIN40 (09:16) Shotgun #7 C. Williams rush middle for 1 yard gain to the C		
 3-5 CIN41 (08:17) Shotgun #2 B.Sorsby sacked for loss of 9 yards to the CIN 4-14 CIN32 (07:57) #31 M.Fletcher punt 62 yards to the PIT06, TURNOVER C 		
4 plays, 7 yards, 02		
Pittsburgh drive starts at 07:44		
1-10 PIT06 (07:43) No Huddle-Shotgun #10 E.Holstein pass complete short le the PIT18, End Of Play, 1ST DOWN.	ft to #86 G.Bartholomew caught at PIT18, for 12 yards to P1	8
1-10 PIT18 (07:19) No Huddle-Shotgun #0 D.Reid rush middle for 7 yards gai	n to the PIT25 (#10 D.Canteen).	
2-3 PIT25 (07:00) No Huddle-Shotgun #10 E.Holstein pass complete short m PIT29 (#49 J.Dingle), 1ST DOWN.	iddle to #11 C.Lee caught at PIT29, for 4 yards to the P1	9
 1-10 PIT29 (06:38) No Huddle-Shotgun #0 D.Reid rush middle for 1 yard gain 2-9 PIT30 (06:11) No Huddle-Shotgun #10 E.Holstein pass complete short le PIT44 (#10 D.Canteen; #1 J.Young), 1ST DOWN. 		20
 #2 D.Corleone injured on the play. 1-10 PIT44 (05:55) No Huddle-Shotgun #10 E.Holstein pass incomplete short by #40 K.Burns. 	right to #86 G.Bartholomew thrown to CIN42 QB hurried	
2-10 PIT44 (05:50) No Huddle-Shotgun #10 E.Holstein pass complete short m CIN00 TOUCHDOWN, clock 05:40, 1ST DOWN.	iddle to #0 D.Reid caught at PIT50, for 56 yards to the P2	21
CIN03 #10 E.Holstein pass attempt failed. #97 E.Phillips injured on the play.		
Pittsburgh 25, Cincin		
7 plays, 94 yards, 0 (05:40) #90 B.Sauls kickoff 65 yards to the CIN00, Touchback. Cincinnati drive starts at 05:40	2:04	
1-10 CIN25 (05:39) No Huddle-Shotgun #21 C.Kiner rush right for 8 yards gair		
2-2 CIN33 (04:58) Shotgun #2 B.Sorsby pass complete short right to #10 J.M T.Lynum; #3 D.McMillon), 1ST DOWN.		21
1-10 CIN45 (04:14) Shotgun #21 C.Kiner rush left for 9 yards gain to the PIT46 2-1 PIT46 (03:30) Shotgun #6 E.Pryor rush middle for 2 yards loss to the PIT		
3-3 PIT48 (02:50) Shotgun #2 B.Sorsby pass incomplete short right to #10 J.	Mayes thrown to PIT30 QB hurried by #10 R.Gandy.	
4-3 PIT48 (02:46) #31 M.Fletcher punt 48 yards to the PIT00, Touchback, TI	JRNOVER ON DOWNS.	
5 plays, 27 yards, 0		
Pittsburgh drive starts at 02:38 1-10 PIT20 (02:37) No Huddle-Shotgun #0 D.Reid rush middle for 2 yards loss	to the PIT18 (#7 Bartlett)	
2-12 PIT18 (02:16) No Huddle-Shotgun #10 E.Holstein pass complete short m PIT26 (#97 E.Phillips).		
3-4 PIT26 (01:59) No Huddle-Shotgun #34 D.Davis Jr. rush middle for 0 yard CIN Delay Of Game (#15 K.Wilson) 5 yards from PIT26 to PIT31,	IST DOWN. NO PLAY.	22
1-10 PIT31 (01:22) No Huddle-Shotgun #10 E.Holstein rush middle for 7 yards	s gain to the PIT38 (#10 D.Canteen).	20
 2-3 PIT38 (01:13) No Huddle-Shotgun #0 D.Reid rush left for 9 yards gain to 1-10 PIT47 (00:57) No Huddle-Shotgun #10 E.Holstein pass complete deep rig CIN19 (#20 M.Miller), out of bounds, 1ST DOWN. 		
1-10 CIN19 (00:50) No Huddle-Shotgun #34 D.Davis Jr. rush middle for 6 yard 2-4 CIN13 (00:30) No Huddle-Shotgun #10 E.Holstein sacked for loss of 6 ya		
(00:23) Timeout by PIT. 3-10 CIN19 (00:22) No Huddle-Shotgun #34 D.Davis Jr. rush left for 2 yards ga	ain to the CIN17 (#7 J.Bartlett).	
(00:20) Timeout by CIN. 4-8 CIN17 (00:17) #90 B.Sauls field goal attempt from 35 yards GOOD (H: #9	2 C.Guess, LS: #48 N.Crawford), clock 00:17	

POWERED BY **Sequences**

Pittsburgh 28, Cincinnati 27.

9 plays, 63 yards, 02:21 (00:17) #90 B.Sauls kickoff 65 yards to the CIN00, Touchback.

Cincinnati drive starts at 00:17

1-10 CIN25 (00:16) No Huddle-Shotgun #2 B.Sorsby pass complete short left to #9 A.Turner caught at CIN31, for 6 yards to the CIN31 (#15 R.Battle), out of bounds.

CIN31 (00:11) Shotgun #2 B.Sorsby sacked for loss of 4 yards to the CIN27 (#2 N.Matlack). 2-4

(00:01) Timeout by CIN.

(00:01) Timeout by PIT.

(00:00) No Huddle-Shotgun #2 B.Sorsby pass complete short middle to #10 J.Mayes caught at CIN39, for 8 yards to the CIN35 lateral to #21 C.Kiner fumbled by #21 C.Kiner at recovered by PIT #7 J.McIntyre at CIN35, End Of Play. 3-8 CIN27 3 plays, 10 yards, 00:17

		Time		1st D	owns		Conve	rsions			
Summary	Score	Poss	R	Р	Х	Т	3rd	4td	Rushing	Passing	Penalties
Pittsburgh	15	07:48	2	7	1	10	0-2	1-1	11-45	10-11-0-189	0-0
Cincinnati	0	07:12	1	2	0	3	0-4	0-0	8-33	4-8-0-37	1-5





15-0

FOURTH QUARTER									PIT				CIN		
Score									15				0		
FIRST DOWNS									10				3		
RUSHES-YARDS (NE	T)								11-45				8-33		
PASSING YDS (NET)									189				37		
Passes Cmp-Att-Int									10-11-0				4-8-0)	
TOTAL OFFENSE PL	AYS-YA	RDS							22-234				16-70)	
Fumble Returns-Yards	;								0-0				0-0		
Punt Returns-Yards									0-0				0-0		
Kickoff Returns-Yards									0-0				0-0		
Interception Returns-Y	ards								0-0				0-0		
Punts (Number-Avg)									0-0.0				3-48.	0	
Fumbles-Lost									0-0				1-1		
Penalties-Yards									0-0				1-5		
Possession Time									07:48				07:12	2	
Third-Down Conversio	ns								0 of 2				0 of 4	1	
Fourth-Down Conversi	ons								1 of 1				0 of ()	
Red-Zone Scores-Cha	nces								1-1				0-0		
	PI	TTSB	URGH						С	INCIN	INATI				
Rushing	No.	Gain	Loss	Net	TD	Lg	Avg	Rushing	No.	Gain	Loss	Net	TD	Lg	Avg
Desmond Reid	5	33	2	31	0	16	6.2	Corey Kiner	3	43	0	43	0	26	14.3
Derrick Davis Jr.	3	8	0	8	0	6	2.7	Chance Williams	2	5	0	5	0	4	2.5
Eli Holstein	3	12	6	6	0	7	2.0	Evan Pryor	1	0	2	-2	0	0	-2.0
								Brendan Sorsby	2	0	13	-13	0	0	-6.5
Passing	C-A	-I	Yds	TD	Long	3	Sack	Passing	C-A-I	١	/ds ⁻	ГD	Long	J	Sack
Eli Holstein	10-1	I-0	189	2	56		1	Brendan Sorsby	4-8-0		37	0	12		2
Receiving	TAR	No.	Yards	YA	с т	D	Long	Receiving	TAR	No.	Yards	S YA	AC	TD	Long
Desmond Reid	3	3	80	71		1	56	Jamoi Mayes	3	2	20		3	0	12
Konata Mumpfield	2	2	72	23	; ·	1	38	Xzavier Henderson	1	1	11	2	2	0	11
Jake Overman	2	2	7	5	(0	9	Aaron Turner	2	1	6	()	0	6
Raphael Williams	1	1	14	0	(0	14	Joe Royer	1	0	0	()	0	0
Punting	No.	Yds	Avg	Lon	g l	n20	тв	Punting	No.	Yds	Avg	Loi	ng	In20	тв
					-			Mason Fletcher	3	144	48.0	62	2	2	1
Punt Returns	No.		Yards	Т	D	L	ong	Punt Returns	No.		Yards		TD	L	ong
Kick Returns	No.		Yards	Т	D	L	ong	Kick Returns	No.		Yards		TD	L	.ong
Tackles	UA-	A	Total		acks		TFL	Tackles	UA-A	1	Total	:	Sacks		TFL
Donovan McMillon	2-2		4		0.0		0.0	Derrick Canteen	3-2		5		0.0		0.0
Kyle Louis	0-2		2		0.0		0.5	Mehki Miller	3-2		5		0.0		1.0
Nate Matlack	1-1		2		1.0		1.5	Dontay Corleone	1-2		3		1.0		1.0
Brandon George	1-0		1		0.0		0.0	Jack Dingle	1-2		3		0.0		0.0
Qtr Time Scoring								3 -							V-H
-	-														
4th 10:41 PIT - #9 k	(Mumnfi)	ald 38 v	d pass fr	om #1∩	E Hole	stein	(#2 K .I∩hr	ison pass from #10 F Hols	tein failed)	7-82	03:23				6-0

4th 00:17 PIT - #90 B.Sauls 35 yd FG, 9-63, 02:21

