SCORE BY QUARTERS

| Team | 1st | 2nd | 3rd | 4th | Total |
|------|-----|-----|-----|-----|-------|
| Navy | 7 | 14 | 10 | 10 | 41 |
| UAB | 0 | 3 | 7 | 8 | 18 |

SCORING SUMMARY

| Qtr | Time | Scoring Play | V-H |
|-----|-------|---|-------|
| 1st | 07:52 | NAVY - #11 B.Horvath 20 yd rush (#17 N.Kirkwood kick), 7-61, 03:33 | 7-0 |
| 2nd | 09:01 | NAVY - #46 A.Tecza 6 yd rush (#17 N.Kirkwood kick), 14-84, 07:56 | 14-0 |
| 2nd | 01:11 | UAB - #39 J.Delange 35 yd FG, 15-57, 07:45 | 14-3 |
| 2nd | 00:31 | NAVY - #82 N.Kent 77 yd pass from #11 B.Horvath (#17 N.Kirkwood kick), 2-75, 00:40 | 21-3 |
| 3rd | 13:36 | NAVY - #22 E.Heidenreich 74 yd pass from #11 B.Horvath (#17 N.Kirkwood kick), 3-75, 01:24 | 28-3 |
| 3rd | 06:49 | NAVY - #17 N.Kirkwood 45 yd FG, 6-49, 02:47 | 31-3 |
| 3rd | 05:08 | UAB - #0 I.Hooks 39 yd pass from #4 J.Zeno (#39 J.Delange kick), 4-80, 01:36 | 31-10 |
| 4th | 10:32 | NAVY - #45 D.Fofana 16 yd rush (#17 N.Kirkwood kick), 8-94, 04:28 | 38-10 |
| 4th | 09:09 | UAB - #29 L.Beebe Jr. 2 yd rush (#8 K.Shanks pass from #4 J.Zeno), 3-75, 01:17 | 38-18 |
| 4th | 02:14 | NAVY - #17 N.Kirkwood 46 yd FG, 12-46, 06:55 | 41-18 |

TIME DETAILS

Kickoff time: 11:02 AM End of Game: 02:25 PM Total elapsed: 03:23

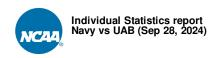
OFFICIALS

Referee: Charles Lamertina Umpire: Bill Lamkin Linesman: Braden Cox Line judge: Keegan Ashbee Back judge: Robert Luklan Field judge: Ben Vasconcells Side judge: Martine Jones Center judge: Joe Clarkson Replay Official: Mark Larson

<u>WEATHER</u>

Weather: Rain 70 F Wind: South West 10 mph





FULL GAME

NAVY

| RUSHING | | No. | Gain | Loss | Net | TD | Lg | Avg |
|-----------------|---------|-----|------|------|-----|-----|-----|------|
| Blake Horvath | | 13 | 85 | 1 | 84 | 1 | 23 | 6.5 |
| Daba Fofana | | 8 | 42 | 0 | 42 | 1 | 16 | 5.2 |
| Brandon Chatman | | 7 | 38 | 2 | 36 | 0 | 12 | 5.1 |
| Eli Heidenreich | | 4 | 24 | 0 | 24 | 0 | 10 | 6.0 |
| Alex Tecza | | 4 | 22 | 0 | 22 | 1 | 6 | 5.5 |
| Shane Reynolds | | 3 | 13 | 0 | 13 | 0 | 8 | 4.3 |
| Braxton Woodson | | 2 | 4 | 0 | 4 | 0 | 3 | 2.0 |
| Isaiah Bryant | | 1 | 2 | 0 | 2 | 0 | 2 | 2.0 |
| | Totals: | 42 | 230 | 3 | 227 | 3 | 23 | 5.4 |
| PASSING | | C- | A-I | Yds | TD | Lon | g S | Sack |
| Blake Horvath | | 9- | 11-0 | 225 | 2 | 77 | | 0 |
| _ | Totals: | 9- | 11-0 | 225 | 2 | 77 | | 0 |

| RECEIVING | TAR | No. | Yards | YAC | TD | Long |
|-----------------|--------|-----|-------|-----|----|------|
| Eli Heidenreich | 4 | 3 | 108 | 88 | 1 | 74 |
| Brandon Chatman | 2 | 2 | 9 | 9 | 0 | 5 |
| Nathan Kent | 1 | 1 | 77 | 36 | 1 | 77 |
| Alex Tecza | 1 | 1 | 23 | 1 | 0 | 23 |
| Cody Howard | 1 | 1 | 5 | 3 | 0 | 5 |
| Daba Fofana | 1 | 1 | 3 | 7 | 0 | 3 |
| Isaiah Bryant | 1 | 0 | 0 | 0 | 0 | 0 |
| Total | ls: 11 | 9 | 225 | 144 | 2 | 77 |

| PUNTING | | | No. | Yds | Avg | Lo | ng | In20 | ТВ |
|--------------------|-----|------|------|-----|--------|------|----|--------|-------|
| Riley Riethman | | | 1 | 47 | 47.0 | 4 | 7 | 0 | 0 |
| | Tot | als: | 1 | 47 | 47.0 | 4 | 7 | 0 | 0 |
| RETURNS | | Pun | t | ŀ | Cickof | f | ĺ | Interd | ept |
| | No | Yds | Lg | No | Yds | Lg | No | Yd | s Lg |
| Mbiti Williams Jr. | 0 | 0 | 0 | 0 | 0 | 0 | 1 | 1 | 1 |
| Justin Ross | 0 | 0 | 0 | 0 | 0 | 0 | 1 | 0 | 0 |
| Totals: | 0 | 0 | 0 | 0 | 0 | 0 | 2 | 1 | 1 |
| FIELD GOALS | | | Qtr | Ti | ime | Di | st | Re | sult |
| Nathan Kirkwood | | | 3rd | 06 | 6:49 | 4 | 5 | G | OOD |
| Nathan Kirkwood | | | 4th | 02 | 2:14 | 4 | ô | G | DOD |
| KICKOFFS | | | No. | Ya | rds | Avg | | ТВ | ОВ |
| Lance Gossett | | | 8 | 48 | 38 | 61.0 |) | 2 | 0 |
| ALL-PURPOSE | | , | Rush | Rc | v KF | P | R | IR | Total |
| Eli Heidenreich | | | 24 | 108 | 3 0 | (|) | 0 | 132 |
| Blake Horvath | | | 84 | 0 | 0 | (|) | 0 | 84 |
| Nathan Kent | | | 0 | 77 | 0 | (|) | 0 | 77 |
| Brandon Chatman | | | 36 | 9 | 0 | (|) | 0 | 45 |

FUMBLES

Navy - None UAB - Tariq Watson 1-0,Bryce Damous 1-0,Jacob Zeno 1-0,Terrell McDonald 1-0

UAB

| RUSHING | No. | Gain | Loss | Net | TD | Lg | Avg |
|---------------------|--------|------|------|-----|----|----|------|
| Lee Beebe Jr. | 15 | 83 | 1 | 82 | 1 | 18 | 5.5 |
| Jacob Zeno | 14 | 66 | 12 | 54 | 0 | 10 | 3.9 |
| Lee Witherspoon | 3 | 20 | 2 | 18 | 0 | 15 | 6.0 |
| Brandon Hawkins Jr. | 1 | 14 | 0 | 14 | 0 | 14 | 14.0 |
| Armoni Goodwin | 3 | 13 | 0 | 13 | 0 | 6 | 4.3 |
| Isaiah Jacobs | 7 | 16 | 4 | 12 | 0 | 9 | 1.7 |
| Tota | ls: 43 | 212 | 19 | 193 | 1 | 18 | 4.5 |

| PASSING | | | C-A | \-l | Yds | TD | Lo | ong | Sack |
|----------------------|-----|------|------|-----|-------|-----|----|-------|-------|
| Jacob Zeno | | | 14-2 | 2-2 | 202 | 1 | 6 | 67 | 3 |
| TEAM | | | 0-1 | -0 | 0 | 0 | | 0 | 0 |
| | Tot | als: | 14-2 | 3-2 | 202 | 1 | 6 | 67 | 3 |
| RECEIVING | | | TAR | No. | Yard | s Y | AC | TD | Long |
| Kam Shanks | | | 6 | 4 | 16 | 2 | 24 | 0 | 10 |
| Iverson Hooks | | | 5 | 3 | 56 | - | 2 | 1 | 39 |
| Bryce Damous | | | 3 | 3 | 23 | - 1 | 8 | 0 | 9 |
| Terrell McDonald | | | 1 | 1 | 67 | 5 | 59 | 0 | 67 |
| Malachi Holt-Bennett | | | 1 | 1 | 20 | | 6 | 0 | 20 |
| Lee Beebe Jr. | | | 3 | 1 | 12 | 1 | 1 | 0 | 12 |
| Amare Thomas | | | 3 | 1 | 8 | | 2 | 0 | 8 |
| Quez Yates | | | 0 | 0 | 0 | - | 0 | 0 | 0 |
| | Tot | als: | 22 | 14 | 202 | 1 1 | 80 | 1 | 67 |
| PUNTING | | | No. | Yds | Avg | Lo | ng | In20 | ТВ |
| Patrick Foley | | | 2 | 78 | 39.0 | 4 | 0 | 1 | 0 |
| | Tot | als: | 2 | 78 | 39.0 | 4 | 0 | 1 | 0 |
| RETURNS | | Pun | t | | Kicko | ff | | Inter | cept |
| | No | Yds | Lg | No | Yds | Lg | No | Yd | s Lg |
| Tariq Watson | 0 | 0 | 0 | 5 | 68 | 18 | 0 | 0 | 0 |
| Solomon Beebe | 0 | 0 | 0 | 1 | 24 | 24 | 0 | 0 | 0 |
| Totals: | 0 | 0 | 0 | 6 | 92 | 24 | 0 | 0 | 0 |
| FIELD GOALS | | | Qtr | 1 | Гime | Di | st | Re | esult |
| Jonah Delange | | | 2nd | (|)1:11 | 3 | 5 | G | OOD |

| KICKOFFS | No. | Yard | S | Avg | ТВ | ОВ |
|------------------|------|------|----|------|----|-------|
| Noah Grant | 4 | 241 | | 60.2 | 3 | 0 |
| ALL-PURPOSE | Rush | Rcv | KR | PR | IR | Total |
| Lee Beebe Jr. | 82 | 12 | 0 | 0 | 0 | 94 |
| Tariq Watson | 0 | 0 | 68 | 0 | 0 | 68 |
| Terrell McDonald | 0 | 67 | 0 | 0 | 0 | 67 |
| Iverson Hooks | 0 | 56 | 0 | 0 | 0 | 56 |



| FULL GAME | NAVY | UAB |
|--------------------------------|--------|---------|
| FIRST DOWNS | 22 | 22 |
| Rushing | 14 | 11 |
| Passing | 5 | 9 |
| Penalty | 3 | 2 |
| NET YARDS RUSHING | 227 | 193 |
| Rushing Attempts | 42 | 43 |
| Average Per Rush | 5.4 | 4.5 |
| Rushing Touchdowns | 3 | 1 |
| Yards Gained Rushing | 230 | 212 |
| Yards Lost Rushing | 3 | 19 |
| NET YARDS PASSING | 225 | 202 |
| Completions-Attempts-Int | 9-11-0 | 14-23-2 |
| Average Per Attempt | 20.5 | 8.8 |
| Average Per Completion | 25.0 | 14.4 |
| Passing Touchdowns | 2 | 1 |
| TOTAL OFFENSE YARDS | 452 | 395 |
| Total offense plays | 53 | 66 |
| Average Gain Per Play | 8.5 | 6.0 |
| Fumbles: Number-Lost | 0-0 | 4-0 |
| Penalties: Number-Yards | 6-47 | 11-104 |
| PUNTS-YARDS | 1-47 | 2-78 |
| Average Yards Per Punt | 47.0 | 39.0 |
| Net Yards Per Punt | 47 | 39 |
| Inside 20 | 0 | 1 |
| 50+ Yards | 0 | 0 |
| Touchbacks | 0 | 0 |
| Fair catch | 0 | 1 |
| KICKOFF-YARDS | 8-488 | 4-241 |
| Average Yards Per Kickoff | 61.0 | 60.2 |
| Net Yards Per Kickoff | 43.2 | 40 |
| Touchbacks | 2 | 3 |
| Fair Catch Yards | 0 | 6 |
| Punt returns: Number-Yards-TD | 0-0-0 | 0-0-0 |
| Average Per Return | 0.0 | 0.0 |
| Kickoff returns: Number-Yds-TD | 0-0-0 | 6-92-0 |
| Average Per Return | 0.0 | 15.3 |
| nterceptions: Number-Yds-TD | 2-1-0 | 0-0-0 |
| Fumble Returns: Number-Yds-TD | 0-0-0 | 1-1-0 |
| Miscellaneous Yards | 0 | 0 |
| Possession Time | 29:49 | 30:11 |
| 1st Quarter | 05:30 | 09:30 |
| 2nd Quarter | 06:39 | 08:21 |
| 3rd Quarter | 06:17 | 08:43 |
| | | |
| 4th Quarter | 11:23 | 03:37 |
| Third-Down Conversions | 3-8 | 4-11 |
| Fourth-Down Conversions | 1-1 | 3-4 |
| Red-Zone Scores-Chances | 3-3 | 2-3 |
| Touchdowns | 3 | 1 |
| Field goals | 0 | 1 |
| Sacks By: Number-Yards | 3-12 | 0-0 |
| PAT Kicks | 5-5 | 1-1 |
| 2Pts Conversions | 0-0 | 1-1 |
| Field Goals | 2-2 | 1-1 |
| Points off Turnover | 7 | 0 |



FULL GAME **NAVY**

NC44

| # | Name | | Solo | Ast | Total | Sacks-Yds | TFL-Yds | FF | FR-Yds | Int-Yds | BrUp | Blks | QBH |
|----|--------------------|--------|------|-----|-------|-----------|---------|----|--------|---------|------|------|-----|
| 18 | Rayuan Lane | | 7 | 5 | 12 | 0.0-0 | 0.5-1 | 2 | 0-0 | 0-0 | 1 | 0 | 0 |
| 94 | Justin Reed | | 5 | 2 | 7 | 2.0-6 | 3.0-9 | 1 | 0-0 | 0-0 | 0 | 0 | 0 |
| 44 | Colin Ramos | | 4 | 2 | 6 | 0.0-0 | 2.0-4 | 0 | 0-0 | 0-0 | 0 | 0 | 0 |
| 7 | Mbiti Williams Jr. | | 4 | 1 | 5 | 0.0-0 | 0.0-0 | 0 | 0-0 | 1-1 | 0 | 0 | 0 |
| 43 | Kyle Jacob | | 2 | 3 | 5 | 0.0-0 | 0.0-0 | 0 | 0-0 | 0-0 | 0 | 0 | 0 |
| 96 | Landon Robinson | | 3 | 1 | 4 | 1.0-6 | 1.0-6 | 0 | 0-0 | 0-0 | 0 | 0 | 1 |
| 35 | Luke Pirris | | 2 | 1 | 3 | 0.0-0 | 0.0-0 | 0 | 0-0 | 0-0 | 0 | 0 | 0 |
| 16 | Giuseppe Sessi | | 2 | 1 | 3 | 0.0-0 | 0.0-0 | 0 | 0-0 | 0-0 | 0 | 0 | 0 |
| 0 | Kenneth McShan | | 2 | 1 | 3 | 0.0-0 | 0.0-0 | 0 | 0-0 | 0-0 | 0 | 0 | 0 |
| 53 | Marcus Bleazard | | 2 | 1 | 3 | 0.0-0 | 0.0-0 | 0 | 0-0 | 0-0 | 0 | 0 | 0 |
| 1 | Dashaun Peele | | 1 | 2 | 3 | 0.0-0 | 0.0-0 | 0 | 0-0 | 0-0 | 0 | 0 | 0 |
| 29 | Gage Leonard | | 2 | 0 | 2 | 0.0-0 | 0.0-0 | 0 | 0-0 | 0-0 | 0 | 0 | 0 |
| 14 | Jaxson Campbell | | 2 | 0 | 2 | 0.0-0 | 1.0-1 | 0 | 0-0 | 0-0 | 0 | 0 | 0 |
| 13 | Andrew Duhart | | 2 | 0 | 2 | 0.0-0 | 0.0-0 | 0 | 0-0 | 0-0 | 0 | 0 | 0 |
| 95 | Griffen Willis | | 2 | 0 | 2 | 0.0-0 | 0.0-0 | 0 | 0-0 | 0-0 | 0 | 0 | 0 |
| 57 | Dylan Spelios | | 1 | 1 | 2 | 0.0-0 | 0.5-0 | 0 | 0-0 | 0-0 | 0 | 0 | 0 |
| 17 | Justin Ross | | 1 | 1 | 2 | 0.0-0 | 0.0-0 | 0 | 0-0 | 1-0 | 0 | 0 | 0 |
| 33 | Jordan Sanders | | 1 | 0 | 1 | 0.0-0 | 0.0-0 | 0 | 0-0 | 0-0 | 0 | 0 | 0 |
| 99 | Tyler Narayan | | 1 | 0 | 1 | 0.0-0 | 0.0-0 | 0 | 0-0 | 0-0 | 0 | 0 | 0 |
| 32 | Turner Stepp | | 1 | 0 | 1 | 0.0-0 | 0.0-0 | 0 | 0-0 | 0-0 | 0 | 0 | 0 |
| 54 | Justice Rider | | 1 | 0 | 1 | 0.0-0 | 0.0-0 | 0 | 0-0 | 0-0 | 0 | 0 | 0 |
| 36 | Phillip Hamilton | | 1 | 0 | 1 | 0.0-0 | 0.0-0 | 0 | 0-0 | 0-0 | 0 | 0 | 0 |
| 5 | Matthew Seliga | | 1 | 0 | 1 | 0.0-0 | 0.0-0 | 0 | 0-0 | 0-0 | 0 | 0 | 0 |
| | | Totals | 50 | 22 | 72 | 3.0-12 | 8.0-21 | 3 | 0-0 | 2-1 | 1 | 0 | 1 |

UAB

| # | Name | | Solo | Ast | Total | Sacks-Yds | TFL-Yds | FF | FR-Yds | Int-Yds | BrUp | Blks | QBH |
|----|---------------------|--------|------|-----|-------|-----------|---------|----|--------|---------|------|------|-----|
| 7 | Adrian Maddox | | 5 | 2 | 7 | 0.0-0 | 0.0-0 | 0 | 0-0 | 0-0 | 0 | 0 | 0 |
| 15 | Michael Moore | | 1 | 6 | 7 | 0.0-0 | 0.5-0 | 0 | 0-0 | 0-0 | 0 | 0 | 0 |
| 0 | O.C. Brothers | | 3 | 3 | 6 | 0.0-0 | 1.0-2 | 0 | 0-0 | 0-0 | 0 | 0 | 1 |
| 4 | Tyjon Jones | | 2 | 3 | 5 | 0.0-0 | 0.0-0 | 0 | 0-0 | 0-0 | 0 | 0 | 0 |
| 20 | AJ Brown | | 4 | 0 | 4 | 0.0-0 | 0.0-0 | 0 | 0-0 | 0-0 | 0 | 0 | 0 |
| 18 | Kendall Johnson | | 2 | 2 | 4 | 0.0-0 | 0.0-0 | 0 | 0-0 | 0-0 | 0 | 0 | 1 |
| 3 | Ray Thornton III | | 2 | 2 | 4 | 0.0-0 | 0.0-0 | 0 | 0-0 | 0-0 | 0 | 0 | 0 |
| 8 | Desmond Little | | 1 | 3 | 4 | 0.0-0 | 0.5-1 | 0 | 0-0 | 0-0 | 0 | 0 | 0 |
| 12 | Sirad Bryant | | 2 | 1 | 3 | 0.0-0 | 0.0-0 | 0 | 0-0 | 0-0 | 0 | 0 | 0 |
| 36 | Kelvin Hill | | 1 | 2 | 3 | 0.0-0 | 0.0-0 | 0 | 0-0 | 0-0 | 1 | 0 | 0 |
| 1 | Colby Dempsey | | 2 | 0 | 2 | 0.0-0 | 0.0-0 | 0 | 0-0 | 0-0 | 0 | 0 | 0 |
| 11 | LD Cox | | 1 | 1 | 2 | 0.0-0 | 0.0-0 | 0 | 0-0 | 0-0 | 0 | 0 | 0 |
| 95 | Derrick Shepard Jr. | | 0 | 2 | 2 | 0.0-0 | 0.0-0 | 0 | 0-0 | 0-0 | 0 | 0 | 0 |
| 32 | Joker Gill | | 0 | 2 | 2 | 0.0-0 | 0.0-0 | 0 | 0-0 | 0-0 | 0 | 0 | 0 |
| 92 | Kevin Penn | | 0 | 2 | 2 | 0.0-0 | 0.0-0 | 0 | 0-0 | 0-0 | 0 | 0 | 0 |
| 2 | Ezra Odinjor | | 1 | 0 | 1 | 0.0-0 | 0.0-0 | 0 | 0-0 | 0-0 | 0 | 0 | 0 |
| 8 | Kam Shanks | | 1 | 0 | 1 | 0.0-0 | 0.0-0 | 0 | 0-0 | 0-0 | 0 | 0 | 0 |
| 19 | Demarcus Smith | | 1 | 0 | 1 | 0.0-0 | 0.0-0 | 0 | 0-0 | 0-0 | 0 | 0 | 0 |
| 9 | Emmanuel Waller | | 1 | 0 | 1 | 0.0-0 | 0.0-0 | 0 | 0-0 | 0-0 | 0 | 0 | 0 |
| 34 | Jonathan Allen | | 0 | 1 | 1 | 0.0-0 | 0.0-0 | 0 | 0-0 | 0-0 | 0 | 0 | 0 |
| 29 | Lee Beebe Jr. | | 0 | 0 | 0 | 0.0-0 | 0.0-0 | 0 | 0-1 | 0-0 | 0 | 0 | 0 |
| | | Totals | 30 | 32 | 62 | 0.0-0 | 2.0-3 | 0 | 0-1 | 0-0 | 1 | 0 | 2 |
| | | | | | | | | | | | | | |



| 11771 | | | OAD | | |
|------------------------|--|---|---------------------------|---|--|
| Pos | ## | OFFENSE | Pos | ## | OFFENSE |
| QB | 11 | Horvath, Blake | WR | 1 | Thomas, Amare |
| RB | 22 | Heidenreich, Eli | WR | 13 | Holt-Bennett, Malachi |
| RB | 24 | Chatman, Brandon | WR | 19 | Hawkins Jr., Brandon |
| FB | 46 | Tecza, Alex | RB | 29 | Beebe Jr., Lee |
| OG | 62 | Bouton, Javan | QB | 4 | Zeno, Jacob |
| OG | 64 | Purvis, Ben | TE | 48 | Damous, Bryce |
| OC | 65 | Self, Brent | OL | 51 | Townsend, Delano |
| OT | 68 | McMahon, Connor | OL | 70 | Morgan, JonDarius |
| OG | 69 | Nichols, Cam | OL | 71 | Yates, Quez |
| WR | 82 | Kent, Nathan | OL | 72 | Wilson, Brady |
| TE | 83 | Howard, Cody | OL | 78 | Jones, DJ |
| | | | | | |
| Pos | ## | DEFENSE | Pos | ## | DEFENSE |
| Pos CB | ## 1 | DEFENSE Peele, Dashaun | Pos LB | ## 0 | DEFENSE Brothers, O.C. |
| | | | | | - |
| СВ | 1 | Peele, Dashaun | LB | 0 | Brothers, O.C. |
| CB CB | 1 13 | Peele, Dashaun Duhart, Andrew | LB CB | 0 | Brothers, O.C. Dempsey, Colby |
| CB CB LB | 1 13 14 | Peele, Dashaun Duhart, Andrew Campbell, Jaxson | LB CB DL | 0 1 11 | Brothers, O.C. Dempsey, Colby Cox, LD |
| CB CB LB S | 1 13 14 18 | Peele, Dashaun Duhart, Andrew Campbell, Jaxson Lane, Rayuan | LB CB DL S | 0 1 11 12 | Brothers, O.C. Dempsey, Colby Cox, LD Bryant, Sirad |
| CB CB LB S | 1 13 14 18 35 | Peele, Dashaun Duhart, Andrew Campbell, Jaxson Lane, Rayuan Pirris, Luke | LB CB DL S LB | 0 1 11 12 15 | Brothers, O.C. Dempsey, Colby Cox, LD Bryant, Sirad Moore, Michael |
| CB CB LB S LB LB | 1 13 14 18 35 43 | Peele, Dashaun Duhart, Andrew Campbell, Jaxson Lane, Rayuan Pirris, Luke Jacob, Kyle | LB CB DL S LB LB | 0 1 11 12 15 18 | Brothers, O.C. Dempsey, Colby Cox, LD Bryant, Sirad Moore, Michael Johnson, Kendall |
| CB CB LB S LB LB LB | 1 13 14 18 35 43 | Peele, Dashaun Duhart, Andrew Campbell, Jaxson Lane, Rayuan Pirris, Luke Jacob, Kyle Ramos, Colin | LB CB DL S LB LB S | 0 1 11 12 15 18 3 | Brothers, O.C. Dempsey, Colby Cox, LD Bryant, Sirad Moore, Michael Johnson, Kendall Thornton III, Ray |
| CB CB LB S LB LB LB CB | 1 13 14 18 35 43 44 7 | Peele, Dashaun Duhart, Andrew Campbell, Jaxson Lane, Rayuan Pirris, Luke Jacob, Kyle Ramos, Colin Williams Jr., Mbiti | LB CB DL S LB LB CB | 0 1 11 12 15 18 3 36 | Brothers, O.C. Dempsey, Colby Cox, LD Bryant, Sirad Moore, Michael Johnson, Kendall Thornton III, Ray Hill, Kelvin |

UAB

Navy

DT

98

Whiteside, Kendall

NAVY

0-McShan, Kenneth, 16-Sessi, Giuseppe, 17-Ross, Justin, 17-Kirkwood, Nathan, 25-Bryant, Isaiah, 28-Hassan, Amin, 29-Leonard, Gage, 32-Stepp, Turner, 33-Sanders, Jordan, 34-Franklin, Benjamin, 36-Hamilton, Phillip, 37-Reynolds, Shane, 39-Grant, Job, 4-Walker, Adam, 42-Ingle, William, 43-Noe, Gavin, 45-Fofana, Daba, 5-Woodson, Braxton, 5-Seliga, Matthew, 53-Bleazard, Marcus, 54-Rider, Justice, 56-Parker, MarcAnthony, 57-Spelios, Dylan, 58-Cauley, Coleman, 61-Acevedo, Jaylin, 72-Crawford, Greyson, 73-Whitehouse, Michael, 74-Hooper, Caden, 79-Smith II, Hoke, 8-Johnson II, Greg, 80-Slade, Myles, 84-Velez, Regis, 85-Evans, Kendall, 88-Scully, Thomas, 89-Hutchison, Luke, 90-Riethman, Riley, 91-LaFond, Chreign, 92-Fry, Rayne, 95-Willis, Griffen, 97-Reyes, Matthew, 99-Narayan, Tyler, 99-Gossett, Lance

92

Penn, Kevin

DL

UAB

0-Hooks, Iverson, 10-McDonald, Terrell, 11-Payne, Dallas, 12-Barker, Harrison, 17-Watson, Tariq, 19-Smith, Demarcus, 2-Odinjor, Ezra, 20-Brown, AJ, 21-Jakubec, Troy, 24-Trawick, Skyler, 25-Smyre, James, 26-McNichols, Tylan, 27-Riles Jr., Jason, 27-Foley, Patrick, 28-Beebe, Solomon, 29-McDaniel, T'sai, 3-Jacobs, Isaiah, 31-Lee, Donald, 32-Gill, Joker, 34-Allen, Jonathan, 38-Grant, Noah, 39-Delange, Jonah, 4-Jones, Tyjon, 47-Moser, Caleb, 5-Witherspoon, Lee, 5-Bracy, Chris, 6-Milliner, Corri, 65-Hadfield, Tennyson, 66-Hall, Jordan, 7-Maddox, Adrian, 7-Goodwin, Armoni, 79-Bedosky, Trey, 8-Shanks, Kam, 82-Daisy, Xavier, 86-Nickel, Jack, 88-Sivley, J.C., 9-Waller, Emmanuel, 95-Shepard Jr., Derrick, 99-Smalls, Eamon



NAVY

| | ĺ | | Drive Start | ted | Drive Ended | | | Consumed | | |
|------|-----|--------|-------------|--------------|-------------|-------|-------------|----------|-------|--|
| Team | Qtr | Spot | Time | Obtained | Spot | Time | How lost | PI - Yds | TOP | |
| NAVY | 1st | NAVY39 | 11:25 | Downs | UAB00 | 07:52 | *TOUCHDOWN | 7 - 61 | 03:33 | |
| NAVY | | NAVY16 | 01:57 | Punt | UAB00 | 09:01 | *TOUCHDOWN | 14 - 84 | 07:56 | |
| NAVY | 2nd | NAVY25 | 01:11 | Kickoff | UAB00 | 00:31 | *TOUCHDOWN | 2 - 75 | 00:40 | |
| NAVY | 3rd | NAVY25 | 15:00 | Kickoff | UAB00 | 13:36 | *TOUCHDOWN | 3 - 75 | 01:24 | |
| NAVY | | NAVY23 | 09:36 | Punt | UAB28 | 06:49 | *FIELD GOAL | 6 - 49 | 02:47 | |
| NAVY | | NAVY25 | 05:08 | Kickoff | NAVY32 | 03:02 | Punt | 3 - 7 | 02:06 | |
| NAVY | 4th | NAVY06 | 15:00 | Interception | UAB00 | 10:32 | *TOUCHDOWN | 8 - 94 | 04:28 | |
| NAVY | | NAVY25 | 09:09 | Kickoff | UAB29 | 02:14 | *FIELD GOAL | 12 - 46 | 06:55 | |

| Navy | Q1 | Q2 | Q3 | Q4 | H1 | H2 | Total |
|------------------------|--------|--------|--------|--------|--------|--------|--------|
| Time of possession | 05:30 | 06:39 | 06:17 | 11:23 | 12:09 | 17:40 | 29:49 |
| 3rd down conversions | 2-3 | 0-0 | 1-3 | 0-2 | 2-3 | 1-5 | 3-8 |
| Average field position | NAVY28 | NAVY25 | NAVY24 | NAVY16 | NAVY27 | NAVY21 | NAVY23 |
| 4th down conversions | 0-0 | 0-0 | 0-0 | 1-1 | 0-0 | 1-1 | 1-1 |

UAB

| | | | Drive Start | ed | Drive Ended | | Consu | med | |
|------|-----|-------|-------------|----------|-------------|-------|--------------|----------|-------|
| Team | Qtr | Spot | Time | Obtained | Spot | Time | How lost | PI - Yds | TOP |
| UAB | 1st | UAB25 | 15:00 | Kickoff | NAVY39 | 11:25 | Downs | 8 - 36 | 03:35 |
| UAB | | UAB13 | 07:48 | Kickoff | UAB44 | 01:57 | Punt | 11 - 31 | 05:51 |
| UAB | 2nd | UAB26 | 08:56 | Kickoff | NAVY17 | 01:11 | *FIELD GOAL | 15 - 57 | 07:45 |
| UAB | | UAB15 | 00:23 | Kickoff | UAB25 | 00:00 | End of half | 2 - 10 | 00:23 |
| UAB | 3rd | UAB15 | 13:31 | Kickoff | UAB39 | 09:36 | Punt | 7 - 24 | 03:55 |
| UAB | | UAB20 | 06:44 | Kickoff | NAVY00 | 05:08 | *TOUCHDOWN | 4 - 80 | 01:36 |
| UAB | | UAB21 | 03:02 | Punt | UAB49 | 00:00 | Interception | 6 - 28 | 03:02 |
| UAB | 4th | UAB25 | 10:26 | Kickoff | NAVY00 | 09:09 | *TOUCHDOWN | 3 - 75 | 01:17 |
| UAB | | UAB25 | 02:14 | Kickoff | NAVY19 | 00:00 | Interception | 11 - 56 | 02:14 |

| UAB | Q1 | Q2 | Q3 | Q4 | H1 | H2 | Total |
|------------------------|-------|-------|-------|-------|-------|-------|-------|
| Time of possession | 09:30 | 08:21 | 08:43 | 03:37 | 17:51 | 12:20 | 30:11 |
| 3rd down conversions | 0-3 | 2-4 | 2-3 | 0-1 | 2-7 | 2-4 | 4-11 |
| Average field position | UAB19 | UAB21 | UAB19 | UAB25 | UAB20 | UAB21 | UAB21 |
| 4th down conversions | 1-2 | 1-1 | 0-0 | 1-1 | 2-3 | 1-1 | 3-4 |



| | | | Drive Start | ed | Drive Ended | | | d Drive Ended Consumed | | | med |
|------|-----|--------|-------------|--------------|-------------|-------|--------------|------------------------|-------|--|-----|
| Team | Qtr | Spot | Time | Obtained | Spot | Time | How lost | PI - Yds | TOP | | |
| UAB | 1st | UAB25 | 15:00 | Kickoff | NAVY39 | 11:25 | Downs | 8 - 36 | 03:35 | | |
| NAVY | | NAVY39 | 11:25 | Downs | UAB00 | 07:52 | *TOUCHDOWN | 7 - 61 | 03:33 | | |
| UAB | | UAB13 | 07:48 | Kickoff | UAB44 | 01:57 | Punt | 11 - 31 | 05:51 | | |
| NAVY | | NAVY16 | 01:57 | Punt | UAB00 | 09:01 | *TOUCHDOWN | 14 - 84 | 07:56 | | |
| UAB | 2nd | UAB26 | 08:56 | Kickoff | NAVY17 | 01:11 | *FIELD GOAL | 15 - 57 | 07:45 | | |
| NAVY | | NAVY25 | 01:11 | Kickoff | UAB00 | 00:31 | *TOUCHDOWN | 2 - 75 | 00:40 | | |
| UAB | | UAB15 | 00:23 | Kickoff | UAB25 | 00:00 | End of half | 2 - 10 | 00:23 | | |
| NAVY | 3rd | NAVY25 | 15:00 | Kickoff | UAB00 | 13:36 | *TOUCHDOWN | 3 - 75 | 01:24 | | |
| UAB | | UAB15 | 13:31 | Kickoff | UAB39 | 09:36 | Punt | 7 - 24 | 03:55 | | |
| NAVY | | NAVY23 | 09:36 | Punt | UAB28 | 06:49 | *FIELD GOAL | 6 - 49 | 02:47 | | |
| UAB | | UAB20 | 06:44 | Kickoff | NAVY00 | 05:08 | *TOUCHDOWN | 4 - 80 | 01:36 | | |
| NAVY | | NAVY25 | 05:08 | Kickoff | NAVY32 | 03:02 | Punt | 3 - 7 | 02:06 | | |
| UAB | | UAB21 | 03:02 | Punt | UAB49 | 00:00 | Interception | 6 - 28 | 03:02 | | |
| NAVY | 4th | NAVY06 | 15:00 | Interception | UAB00 | 10:32 | *TOUCHDOWN | 8 - 94 | 04:28 | | |
| UAB | | UAB25 | 10:26 | Kickoff | NAVY00 | 09:09 | *TOUCHDOWN | 3 - 75 | 01:17 | | |
| NAVY | | NAVY25 | 09:09 | Kickoff | UAB29 | 02:14 | *FIELD GOAL | 12 - 46 | 06:55 | | |
| UAB | | UAB25 | 02:14 | Kickoff | NAVY19 | 00:00 | Interception | 11 - 56 | 02:14 | | |



P1

R4

R3

R5

R5

1st Quarter

Navy wins toss and defers; UAB will receive; NAV will defend South end-zone. (15:00) #99 L.Gossett kickoff 65 yards to the UAB00, Touchback.

UAB drive starts at 15:00

| 1-1 | 10 | UAB25 | (15:00) Shotgun #29 L.Beebe Jr. rush middle for 3 yards gain to the UAB28 (#35 L.Pirris; #43 K.Jacob). | |
|-----|----|-------|---|----|
| 2-7 | 7 | UAB28 | (14:34) No Huddle-Shotgun #29 L.Beebe Jr. rush right for 18 yards gain to the UAB46 (#18 R.Lane), 1ST DOWN. | R1 |
| 1-1 | 10 | UAB46 | (14:05) No Huddle-Shotgun #4 J.Zeno pass complete short left to #8 K.Shanks caught at UAB44, for 2 yards to the UAB48 | |
| | | | (#18 R.Lane). | |

2-8 UAB48 (13:34) No Huddle-Shotgun #4 J.Zeno pass incomplete short left to #29 L.Beebe Jr. thrown to UAB43 QB hurried by #96 L.Robinson.

3-8 UAB48 (13:28) No Huddle-Shotgun #4 J.Zeno pass incomplete short middle to #1 A.Thomas thrown to NAVY40, 1ST DOWN, X2 PENALTY NAVY Pass Interference (#18 R.Lane) 12 yards from UAB48 to NAVY40, 1ST DOWN. NO PLAY.

1-10 NAVY40 (13:25) Shotgun #3 I.Jacobs rush middle for 1 yard gain to the NAVY39 (#96 L.Robinson).

2-9 NAVY39 (12:46) No Huddle-Shotgun #3 I.Jacobs rush middle for 5 yards gain to the NAVY34 (#43 K.Jacob; #44 C.Ramos).

3-4 NAVY34 (12:08) Shotgun #3 I.Jacobs rush middle for 1 yard gain to the NAVY33 (#94 J.Reed).

4-3 NAVY33 (11:27) No Huddle-Shotgun #4 J.Zeno sacked for loss of 6 yards to the NAVY39 (#96 L.Robinson), TURNOVER ON DOWNS.

8 plays, 36 yards, 03:35

Navy drive starts at 11:25

- 1-10 NAVY39 (11:25) No Huddle-Shotgun #24 B.Chatman rush middle for 2 yards gain to the NAVY41 (#0 O.Brothers; #95 D.Shepard Jr.).
- 2-8 NAVY41 (10:55) No Huddle #11 B.Horvath pass complete short right to #22 E.Heidenreich caught at NAVY39, for 8 yards to the NAVY49 (#7 A.Maddox; #4 T.Jones), 1ST DOWN.

1-10 NAVY49 (10:18) No Huddle #46 A.Tecza rush left for 6 yards gain to the UAB45 (#36 K.Hill).

- 2-4 UAB45 (09:49) No Huddle #45 D.Fofana rush middle for 3 yards gain to the UAB42 (#18 K.Johnson; #0 O.Brothers).
- 3-1 UAB42 (09:17) No Huddle #11 B.Horvath rush middle for 2 yards gain to the UAB40 (#18 K.Johnson), 1ST DOWN. R2
 1-10 UAB40 (08:43) No Huddle #11 B.Horvath pass incomplete deep middle to #89 L.Hutchison thrown to UAB08 PENALTY UAB Pass X3
- Interference (#1 C.Dempsey) 15 yards from UAB40 to UAB25, 1ST DOWN. NO PLAY.

 1-10 UAB25 (08:35) No Huddle-Shotgun #46 A.Tecza rush middle for 5 yards gain to the UAB20 (#4 T.Jones; #15 M.Moore).
- 2-5 UAB20 (07:57) No Huddle #11 B.Horvath rush right for 20 yards gain to the UAB00 TOUCHDOWN, clock 07:52, 1ST DOWN.
 - UAB03 #17 N.Kirkwood kick attempt good (H: #90 R.Riethman, LS: #92 R.Fry)

Navy 7, UAB 0.

7 plays, 61 yards, 03:33 (07:52) #99 L.Gossett kickoff 65 yards to the UAB00 #17 T.Watson return 13 yards to the UAB13 (#33 J.Sanders).

UAB drive starts at 07:48

1-10 UAB13 (07:48) No Huddle-Shotgun #29 L.Beebe Jr. rush middle for 8 yards gain to the UAB21 (#7 M.Williams Jr.).
2-2 UAB21 (07:25) No Huddle-Shotgun #29 L.Beebe Jr. rush middle for 2 yards gain to the UAB23 (#43 K.Jacob; #18 R.Lane), 1ST

DOWN.
1-10 UAB23 (06:59) No Huddle-Shotgun #4 J.Zeno rush right for 8 yards gain to the UAB31 (#35 L.Pirris), out of bounds.

- 2-2 UAB31 (06:29) No Huddle-Shotgun #29 L.Beebe Jr. rush right for 9 yards gain to the UAB40 (#7 M.Williams Jr.; #1 D.Peele), 1ST R4 DOWN.
- 1-10 UAB40 (06:06) No Huddle-Shotgun #29 L.Beebe Jr. rush middle for 6 yards gain to the UAB46 (#18 R.Lane; #96 L.Robinson).
- 2-4 UAB46 (05:28) No Huddle #3 I.Jacobs rush middle for 3 yards loss to the UAB43 (#94 J.Reed).
- 3-7 UAB43 (04:49) No Huddle-Shotgun #4 J.Zeno rush right for 6 yards gain to the UAB49 (#99 T.Narayan), out of bounds.
- 4-1 UAB49 (04:09) No Huddle-Shotgun #29 L.Beebe Jr. rush middle for 3 yards gain to the NAVY48 (#1 D.Peele), 1ST DOWN.
- 1-10 NAVY48 (03:41) No Huddle-Shotgun #4 J.Zeno pass incomplete short middle to #0 I.Hooks thrown to NAVY37 broken up by #18 R.Lane.
- 2-10 NAVY48 (03:35) Shotgun #5 L.Witherspoon rush middle for 2 yards loss to the NAVY50 (#44 C.Ramos).
- 3-12 NAVY50 (02:58) Shotgun #4 J.Zeno sacked for loss of 6 yards to the UAB44 (#94 J.Reed).
- 4-18 UAB44 (02:08) #27 P.Foley punt 40 yards to the NAVY16, TURNOVER ON DOWNS.

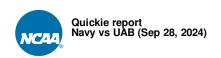
Navy drive starts at 01:57

- 1-10 NAVY16 (01:56) No Huddle-Shotgun #24 B.Chatman rush middle for 0 yards to the NAVY16 (#18 K.Johnson)
- 2-10 NAVY16 (01:18) No Huddle #22 E.Heidenreich rush left for 10 yards gain to the NAVY26 (#7 À.Maddox), 1ST DOWN.
- 1-10 NAVY26 PENALTY UAB Offside (#95 D.Shepard Jr.) 5 yards from NAVY26 to NAVY31. NO PLAY.
- 1-5 NAVY31 (00:27) No Huddle-Shotgun #11 B.Horvath pass complete short right to #45 D.Fofana caught at NAVY27, for 3 yards to the NAVY34 (#15 M.Moore; #36 K.Hill).

| | | Time | | 1st D | owns | | Conve | rsions | | | |
|---------|-------|-------|---|-------|------|---|-------|--------|---------|----------|-----------|
| Summary | Score | Poss | R | Р | X | Т | 3rd | 4td | Rushing | Passing | Penalties |
| Navy | 7 | 05:30 | 3 | 1 | 1 | 5 | 1-1 | 0-0 | 8-48 | 2-2-0-11 | 1-12 |
| UAB | 0 | 09:30 | 4 | 0 | 1 | 5 | 0-3 | 1-2 | 16-53 | 1-3-0-2 | 2-20 |

11 plays, 31 yards, 05:51





| FIRST QUARTER | NAVY | UAB |
|----------------------------|--------|--------|
| Score | 7 | 0 |
| FIRST DOWNS | 5 | 5 |
| RUSHES-YARDS (NET) | 8-48 | 16-53 |
| PASSING YDS (NET) | 11 | 2 |
| Passes Cmp-Att-Int | 2-2-0 | 1-3-0 |
| TOTAL OFFENSE PLAYS-YARDS | 10-59 | 19-55 |
| Fumble Returns-Yards | 0-0 | 0-0 |
| Punt Returns-Yards | 0-0 | 0-0 |
| Kickoff Returns-Yards | 0-0 | 1-13 |
| Interception Returns-Yards | 0-0 | 0-0 |
| Punts (Number-Avg) | 0-0.0 | 1-40.0 |
| Fumbles-Lost | 0-0 | 0-0 |
| Penalties-Yards | 1-12 | 2-20 |
| Possession Time | 05:30 | 09:30 |
| Third-Down Conversions | 1 of 1 | 0 of 3 |
| Fourth-Down Conversions | 0 of 0 | 1 of 2 |
| Red-Zone Scores-Chances | 2-2 | 0-0 |
| NAVY | UAB | |

| NAVY | | | | | | | | | |
|-----------------|-------|------|------|------|------|----|------|--|--|
| Rushing | No. | Gain | Loss | Net | TD | Lg | Avg | | |
| Blake Horvath | 2 | 22 | 0 | 22 | 1 | 20 | 11.0 | | |
| Alex Tecza | 2 | 11 | 0 | 11 | 0 | 6 | 5.5 | | |
| Eli Heidenreich | 1 | 10 | 0 | 10 | 0 | 10 | 10.0 | | |
| Daba Fofana | 1 | 3 | 0 | 3 | 0 | 3 | 3.0 | | |
| Passing | C-A- | ·I Y | ds | TD | Long | l | Sack | | |
| Blake Horvath | 2-2-0 | 0 . | 11 | 0 | 8 | | 0 | | |
| Receiving | TAR | No. | Yard | s YA | C | TD | Long | | |
| Eli Heidenreich | 1 | 1 | 8 | 1 | 0 | 0 | 8 | | |
| Daba Fofana | 1 | 1 | 3 | 7 | 7 | 0 | 3 | | |
| | | | | | | | | | |

| Punt Returns | No. | Yards | TD | Long |
|--------------|-----|-------|----|------|
| Kick Returns | No. | Yards | TD | Long |

Avg

Long

Yds

In20

ТВ

No.

Punting

| Tackles | UA-A | Total | Sacks | TFL |
|---------------------|------|-------|-------|-----|
| Rayuan Lane | 2-2 | 4 | 0.0 | 0.0 |
| Justin Reed | 3-0 | 3 | 1.0 | 2.0 |
| Kyle Jacob | 0-3 | 3 | 0.0 | 0.0 |
| Landon Robinson | 2-1 | 3 | 1.0 | 1.0 |
| Qtr Time Scoring Pl | ay | | | |

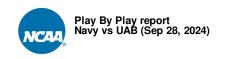
| | | U.A | LD. | | | | |
|-----------------|-------|------|-------|-----|-------|------|------|
| Rushing | No. | Gain | Loss | Net | TD | Lg | Avg |
| Lee Beebe Jr. | 7 | 49 | 0 | 49 | 0 | 18 | 7.0 |
| Isaiah Jacobs | 4 | 7 | 3 | 4 | 0 | 5 | 1.0 |
| Jacob Zeno | 4 | 14 | 12 | 2 | 0 | 8 | 0.5 |
| Lee Witherspoon | 1 | 0 | 2 | -2 | 0 | 0 | -2.0 |
| Passing | C-A- | l Y | /ds | TD | Long | J | Sack |
| Jacob Zeno | 1-3-0 |) | 2 | 0 | 2 | | 2 |
| Receiving | TAR | No. | Yard | s Y | AC | TD | Long |
| Kam Shanks | 1 | 1 | 2 | 4 | 4 | 0 | 2 |
| Lee Beebe Jr. | 1 | 0 | 0 | (|) | 0 | 0 |
| Iverson Hooks | 1 | 0 | 0 | (|) | 0 | 0 |
| Punting | No. | Yds | Avg | Loi | ng | In20 | ТВ |
| Patrick Foley | 1 | 40 | 40.0 | 40 |) | 1 | 0 |
| Punt Returns | No. | | Yards | | TD | L | ong |
| Kick Returns | No. | | Yards | | TD | L | ong |
| Tariq Watson | 1 | | 13 | | 0 | | 13 |
| Tackles | UA- | Α | Total | | Sacks | | TFL |
| Kendall Johnson | 2-1 | | 3 | | 0.0 | | 0.0 |
| Adrian Maddox | 1-1 | | 2 | | 0.0 | | 0.0 |
| Kelvin Hill | 1-1 | | 2 | | 0.0 | | 0.0 |
| Michael Moore | 0-2 | 2 | 2 | | 0.0 | | 0.0 |
| | | | | | | | V-H |
| | | | | | | | |

1st 07:52 NAVY - #11 B.Horvath 20 yd rush (#17 N.Kirkwood kick), 7-61, 03:33

7-0



P6



2nd Quarter

| 2-2 | NAVY34 | (| R6 |
|------|--------|--|-----|
| 1-10 | NAVY37 | (14:24) No Huddle #22 E.Heidenreich rush right for 3 yards gain to the NAVY40 (#7 A.Maddox). | |
| 2-7 | NAVY40 | (13:51) No Huddle #24 B.Chatman rush left for 10 yards gain to the NAVY50 (#7 A.Maddox), 1ST DOWN. | R7 |
| 1-10 | NAVY50 | (13:09) No Huddle #11 B.Horvath pass incomplete short right to #25 I.Bryant thrown to UAB45 broken up by #36 K.Hill QB | |
| | | hurried by #0 O.Brothers. | |
| 2-10 | NAVY50 | (13:01) No Huddle #11 B.Horvath rush right for 8 yards gain to the UAB42 (#12 S.Bryant). | |
| 3-2 | UAB42 | (12:23) No Huddle #46 A.Tecza rush left for 5 yards gain to the UAB37 (#7 A.Maddox; #15 M.Moore), 1ST DOWN. | R8 |
| 1-10 | UAB37 | (11:50) No Huddle-Shotgun #11 B.Horvath rush left for 22 yards gain to the UAB15 (#7 A.Maddox) PENALTY NAVY Illegal | |
| | | Formation (#62 J.Bouton) 5 yards from UAB37 to UAB42. NO PLÂY. | |
| 1-15 | UAB42 | (11:20) No Huddle #24 B.Chatman rush right for 8 yards gain to the UAB34 (#20 A.Brown). | |
| 2-7 | UAB34 | (10:39) No Huddle #11 B.Horvath pass complete short left to #24 B.Chatman caught at UAB33, for 5 yards to the UAB29 | |
| | | (#3 R.Thornton III). | |
| 3-2 | UAB29 | (10:01) No Huddle #45 D.Fofana rush middle for 1 yard gain to the UAB28 (#4 T.Jones; #8 D.Little) PENALTY UAB UNR: | X9 |
| | | Unnecessary Roughness (#15 M.Moore) 14 yards from UAB28 to UAB14, 1ST DOWN. | |
| 1-10 | UAB14 | (09:31) No Huddle #22 E.Heidenreich rush left for 8 yards gain to the UAB06 (#0 O.Brothers), out of bounds. | |
| 2-2 | UAB06 | (09:04) No Huddle #46 A.Tecza rush middle for 6 yards gain to the UAB00 TOUCHDOWN, clock 09:01, 1ST DOWN. | R10 |
| | UAB03 | #17 N.Kirkwood kick attempt good (H: #90 R.Riethman, LS: #92 R.Fry). | |
| | | | |

Navy 14, UAB 0.

14 plays, 84 yards, 07:56

(09:01) #99 L.Gossett kickoff 57 yards to the UAB08 #17 T.Watson return 5 yards to the UAB08 fumbled by #17 T.Watson at UAB08 recovered by UAB #17 T.Watson at UAB13 (#29 G.Leonard).

UAB drive starts at 08:56

| 1-10 | UAB26 | PENALTY UAB False Start (#48 B.Damous) 5 yards from UAB26 to UAB21. NO PLAY. | |
|------|--------|--|---|
| 1-15 | UAB21 | (08:53) No Huddle-Shotgun #4 J.Zeno pass incomplete deep left to #8 K.Shanks thrown to NAVY45. | |
| 2-15 | UAB21 | (08:49) No Huddle-Shotgun #3 I.Jacobs rush left for 9 yards gain to the UAB30 (#57 D.Spelios). | |
| | 114500 | | _ |

(08:21) Shotgun #4 J.Zeno pass complete short middle to #48 B.Damous caught at UAB38, for 8 yards to the UAB38 3-6 UAB30 fumbled by #48 B.Damous at UAB38 forced by #18 R.Lane recovered by UAB #71 Q.Yates at UAB38, End Of Play, 1ST DOWN.

(07:47) Timeout by UAB.

1-10 UAB38 (07:37) No Huddle-Shotgun #4 J.Zeno pass complete short left to #8 K.Shanks caught at UAB35, for 6 yards to the UAB44 (#16 G.Sessi).

UAB44 (07:12) No Huddle #3 I.Jacobs rush middle for 1 yard loss to the UAB43 (#18 R.Lane; #57 D.Spelios) 2-4

3-5 UAB43 (06:29) No Huddle-Shotgun #4 J.Zeno rush middle for 8 yards gain to the NAVY49 (#44 C.Ramos), 1ST DOWN. R7 R8

(05:56) No Huddle-Shotgun #29 L.Beebe Jr. rush middle for 11 yards gain to the NAVY38 (#1 D.Peele; #18 R.Lane), 1ST 1-10 NAVY49 DOWN.

1-10 NAVY38 PENALTY UAB False Start (#79 T.Bedosky) 5 yards from NAVY38 to NAVY43. NO PLAY.

1-15 NAVY43 (04:54) No Huddle-Shotgun #4 J.Zeno rush right for 5 yards gain to the NAVY38 (#35 L.Pirris), out of bounds.

2-10 NAVY38 (04:23) Shotgun #29 L.Beebe Jr. rush right for 8 yards gain to the NAVY30 (#17 J.Ross).

3-2 NAVY30 (03:42) No Huddle #29 L.Beebe Jr. rush middle for 1 yard loss to the NAVY31 (#14 J.Campbell).

NAVY31 (02:52) No Huddle #4 J.Zeno pass complete short left to #1 A.Thomas caught at NAVY25, for 8 yards to the NAVY23 (#18 P9 4-3 R.Lane), out of bounds, 1ST DOWN.

(02:43) Timeout by UAB.

1-10 NAVY23 (02:31) No Huddle-Shotgun #3 I.Jacobs rush left for 0 yards to the NAVY23 (#44 C.Ramos).

(02:00) Timeout.

2-10 NAVY23 (02:00) Shotgun #4 J.Zeno rush middle for 6 yards gain to the NAVY17 (#13 A.Duhart).

NAVY17 3-4 (01:18) Shotgun #4 J.Zeno pass incomplete short left to #0 I.Hooks thrown to NAVY13.

(01:16) Timeout by UAB.

(01:14) #39 J.Delange field goal attempt from 35 yards GOOD (H: #27 P.Foley, LS: #47 C.Moser), clock 01:11. NAVY17

Navy 14, UAB 3.

15 plays, 57 yards, 07:45

(01:11) #38 N.Grant kickoff 65 yards to the NAVY00, Touchback.

Navy drive starts at 01:11

1-10 NAVY25 (01:11) No Huddle #24 B.Chatman rush left for 2 yards loss to the NAVY23 (#0 O.Brothers)

(00:40) No Huddle #11 B.Horvath pass complete deep middle to #82 N.Kent caught at UAB36, for 77 yards to the UAB00 2-12 NAVY23 TOUCHDOWN, clock 00:31, 1ST DOWN.

UAB03 #17 N.Kirkwood kick attempt good (H: #90 R.Riethman, LS: #92 R.Fry)

Navy 21, UAB 3.

2 plays, 75 yards, 00:40

(00:31) #99 L.Gossett kickoff 58 yards to the UAB07 #17 T.Watson return 30 yards to the UAB37 (#5 M.Seliga; #18 R.Lane) PENALTY UAB Holding (#24 S.Trawick) 10 yards from UAB25 to UAB15.

UAB drive starts at 00:23

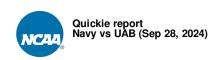
1-10 UAB15 (00:23) No Huddle-Shotgun #4 J.Zeno pass complete short middle to #48 B.Damous caught at UAB21, for 9 yards to the UAB24 (#16 G.Sessi).

P10 2-1 UAB24 (00:00) No Huddle-Shotgun #4 J.Zeno sacked for loss of 1 yard to the UAB25 (#94 J.Reed), fumble by #4 J.Zeno recovered by UAB #29 L.Beebe Jr. at UAB24 #29 L.Beebe Jr. return 1 yard to the UAB25 (#96 L.Robinson), 1ST DOWN, PENALTY UAB Illegal Formation declined.

2 plays, 10 yards, 00:23

| | | Time | | 1st D | owns | | Conve | ersions | | | |
|---------|-------|-------|---|-------|------|---|-------|---------|---------|----------|-----------|
| Summary | Score | Poss | R | Р | Χ | Т | 3rd | 4td | Rushing | Passing | Penalties |
| Navy | 14 | 06:39 | 4 | 1 | 1 | 6 | 1-2 | 0-0 | 10-50 | 2-3-0-82 | 1-5 |
| UAB | 3 | 08:21 | 2 | 3 | 0 | 5 | 2-4 | 1-1 | 10-46 | 4-6-0-31 | 4-34 |





| SECOND QUARTER | | | | | | | | | NAVY | | | | | UAE | 3 | |
|-------------------------|---------|------|------|-----|------|----|------|---------------|--------|------|------|-------|-----|--------|----------|------|
| Score | | | | | | | | | 14 | | | | | 3 | | |
| FIRST DOWNS | | | | | | | | | 6 | | | | | 5 | | |
| RUSHES-YARDS (NI | ET) | | | | | | | | 10-50 | | | | | 10-46 | 3 | |
| PASSING YDS (NET | ") | | | | | | | | 82 | | | | | 31 | | |
| Passes Cmp-Att-Int | | | | | | | | | 2-3-0 | | | | | 4-6-0 |) | |
| TOTAL OFFENSE P | LAYS-YA | RDS | | | | | | | 13-132 | | | | | 16-7 | 7 | |
| Fumble Returns-Yard | s | | | | | | | | 0-0 | | | | | 1-1 | | |
| Punt Returns-Yards | | | | | | | | | 0-0 | | | | | 0-0 | | |
| Kickoff Returns-Yards | S | | | | | | | | 0-0 | | | | | 2-36 | ; | |
| Interception Returns- | Yards | | | | | | | | 0-0 | | | | | 0-0 | | |
| Punts (Number-Avg) | | | | | | | | | 0-0.0 | | | | | 0-0.0 |) | |
| Fumbles-Lost | | | | | | | | | 0-0 | | | | | 3-0 | | |
| Penalties-Yards | | | | | | | | | 1-5 | | | | | 4-34 | | |
| Possession Time | | | | | | | | | 06:39 | | | | | 08:2 | 1 | |
| Third-Down Conversion | ons | | | | | | | | 1 of 2 | | | | | 2 of 4 | 4 | |
| Fourth-Down Convers | sions | | | | | | | | 0 of 0 | | | | | 1 of | 1 | |
| Red-Zone Scores-Cha | ances | | | | | | | | 0-0 | | | | | 1-1 | | |
| | | NAV | /Y | | | | | | | | UA | В | | | | |
| Rushing | No. | Gain | Loss | Net | TD | Lg | Avg | Rushing | No |). | Gain | Loss | Net | TD | Lg | Avg |
| Brandon Chatman | 3 | 18 | 2 | 16 | 0 | 10 | 5.3 | Jacob Zeno | 4 | | 19 | 0 | 19 | 0 | 8 | 4.8 |
| Eli Heidenreich | 2 | 11 | 0 | 11 | 0 | 8 | 5.5 | Lee Beebe Jr. | . 3 | | 20 | 1 | 19 | 0 | 11 | 6.3 |
| Alex Tecza | 2 | 11 | 0 | 11 | 1 | 6 | 5.5 | Isaiah Jacobs | 3 | | 9 | 1 | 8 | 0 | 9 | 2.7 |
| Blake Horvath | 1 | 8 | 0 | 8 | 0 | 8 | 8.0 | | | | | | | | | |
| Passing | C-A- | -I Y | 'ds | TD | Long | J | Sack | Passing | C | -A-I | Υ | ds | ΤD | Long | 3 | Sack |
| Blake Horvath | 2-3-0 | 0 0 | 32 | 1 | 77 | | 0 | Jacob Zeno | 4 | -6-0 | 3 | 31 | 0 | 9 | | 1 |
| Receiving | TAR | No. | Yard | s Y | AC | TD | Long | Receiving | TA | ٩R | No. | Yards | Y | AC | TD | Long |

| Punting | No. | Yds | Avg | Long | In20 | TB |
|--------------|-----|-----|-------|------|------|----|
| Punt Returns | No. | | Yards | TD | Lo | ng |
| Kick Returns | No. | | Yards | TD | Lo | ng |
| | | | | | | |

Nathan Kent

Isaiah Bryant

Brandon Chatman

| Tackles | UA-A | Total | Sacks | TFL |
|----------------------|------|-------|-------|-----|
| Rayuan Lane | 2-2 | 4 | 0.0 | 0.5 |
| Colin Ramos | 2-0 | 2 | 0.0 | 0.0 |
| Dylan Spelios | 1-1 | 2 | 0.0 | 0.5 |
| Giuseppe Sessi | 2-0 | 2 | 0.0 | 0.0 |
| Qtr Time Scoring Pla | у | | | |

| 2nd | 09:01 | NAVY - #46 A.Tecza 6 yd rush (#17 N.Kirkwood kick), 14-84, 07:56 |
|-----|-------|--|
| 2nd | 01:11 | UAB - #39 J.Delange 35 yd FG, 15-57, 07:45 |
| 0 | 00.01 | NAVV #00 N Kent 77 vd mans from #11 D Henrich (#17 N Kinkurged kink) 0.75 00 |

| Jacob Zeno | 4-6-0 | | 31 0 | 9 |) | 1 |
|----------------|-------|-----|-------|------|------|------|
| Receiving | TAR | No. | Yards | YAC | TD | Long |
| Bryce Damous | 2 | 2 | 17 | 3 | 0 | 9 |
| Amare Thomas | 1 | 1 | 8 | 2 | 0 | 8 |
| Kam Shanks | 2 | 1 | 6 | 9 | 0 | 6 |
| Quez Yates | 0 | 0 | 0 | 0 | 0 | 0 |
| Punting | No. | Yds | Avg | Long | In20 | ТВ |
| Punt Returns | No. | | Yards | TD | L | ong. |
| Kick Returns | No. | | Yards | TD | L | ong. |
| Tariq Watson | 2 | | 36 | 0 | | 18 |
| Tackles | UA-A | ١ | Total | Sack | s | TFL |
| Adrian Maddox | 2-1 | | 3 | 0.0 | | 0.0 |
| O.C. Brothers | 2-0 | | 2 | 0.0 | | 1.0 |
| AJ Brown | 1-0 | | 1 | 0.0 | | 0.0 |
| Desmond Little | 0-1 | | 1 | 0.0 | | 0.0 |
| | | | | | | V-H |
| | | | | | | 7-0 |

| 7-3 | |
|------|--|
| 14-3 | |



P13

3rd Quarter

(15:00) #38 N.Grant kickoff 65 yards to the NAVY00, Touchback.

Navy drive starts at 15:00

- 1-10 NAVY25 (14:59) No Huddle #11 B.Horvath rush middle for 2 yards gain to the NAVY27 (#32 J.Gill; #11 L.Cox).
- 2-8 NAVY27 (14:25) No Huddle #11 B.Horvath rush left for 1 yard loss to the NAVY26 (#8 D.Little; #15 M.Moore).
- 3-9 NAVY26 (13:48) No Huddle-Shotgun #11 B.Horvath pass complete short left to #22 E.Heidenreich caught at NAVY25, for 74 yards P12 to the UAB00 TOUCHDOWN, clock 13:36, 1ST DOWN.

UAB03 #17 N.Kirkwood kick attempt good (H: #90 R.Riethman, LS: #92 R.Fry).

Navy 28, UAB 3.

3 plays, 75 yards, 01:24
(13:36) #99 L.Gossett kickoff 59 yards to the UAB06 #17 T.Watson return 9 yards to the UAB15 (#32 T.Stepp).

UAB drive starts at 13:31

- 1-10 UAB15 (13:30) No Huddle-Shotgun #29 L.Beebe Jr. rush middle for 5 yards gain to the UAB20 (#43 K.Jacob).
- 2-5 UAB20 (13:07) No Huddle-Shotgun #4 J.Zeno pass incomplete short right to #29 L.Beebe Jr. thrown to UAB35 QB hurried by

#96 L.Robinson PENALTY UAB Holding (#48 B.Damous) 10 yards from UAB20 to UAB10. NO PLAY.

- 2-15 UAB10 (13:01) No Huddle-Shotgun #4 J.Zeno rush middle for 5 yards gain to the UAB15 (#7 M.Williams Jr.).
- 3-10 UAB15 (12:21) No Huddle-Shotgun #4 J.Zeno rush right for 10 yards gain to the UAB25 (#14 J.Campbell), out of bounds, 1ST R11 DOWN. The previous play is under automatic review "First down". PLAY OVERTURNED. (Original Play: (12:21) No

Huddle-Shotgun #4 J.Zeno rush right for 9 yards gain to the UAB24 (#14 J.Campbell), out of bounds).

1-10 UAB25 (11:44) No Huddle-Shotgun #19 B.Hawkins Jr. rush left for 14 yards gain to the UAB39 (#13 A.Duhart), out of bounds, R12 1ST DOWN.

7 plays, 24 yards, 03:55

- 1-10 UAB39 (11:21) No Huddle #4 J.Zeno rush right for 4 yards gain to the UAB43 (#43 K.Jacob), out of bounds.
- 2-6 UAB43 (10:42) No Huddle-Shotgun #29 L.Beebe Jr. rush right for 1 yard gain to the UAB44 (#94 J.Reed).
- 3-5 UAB44 PENALTY UAB False Start (#70 J.Morgan) 5 yards from UAB44 to UAB39. NO PLAY.
- 3-10 UAB39 (09:47) No Huddle-Shotgun #4 J.Zeno pass incomplete short middle to #29 L.Beebe Jr. thrown to UAB40.
- 4-10 UAB39 (09:41) #27 P.Foley punt 38 yards to the NAVY23 fair catch by #22 E.Heidenreich at NAVY23.

Navy drive starts at 09:36

- 1-10 NAVY23 (09:35) No Huddle #24 B.Chatman rush left for 6 yards gain to the NAVY29 (#1 C.Dempsey).
- 2-4 NAVY29 (09:01) No Huddle-Shotgun #11 B.Horvath rush right for 23 yards gain to the UAB48 (#3 R.Thornton III), out of bounds, RX14 1ST DOWN, PENALTY UAB Personal Foul (#3 R.Thornton III) 15 yards from UAB48 to UAB33, 1ST DOWN.
- 1-10 UAB33 PENALTY UAB Offside (#95 D.Shepard Jr.) 5 yards from UAB33 to UAB28. NO PLAY.
- 1-5 UAB28 PENALTY NAVY False Start (#64 B.Purvis) 5 yards from UAB28 to UAB33. NO PLAY.
- 1-10 UAB33 (08:23) No Huddle-Shotgun #11 B.Horvath rush middle for 1 yard gain to the UAB32 (#0 O.Brothers; #18 K.Johnson).
- 2-9 UAB32 (07:40) No Huddle-Shotgun #11 B.Horvath pass complete short right to #24 B.Chatman caught at UAB33, for 4 yards to the UAB28 (#12 S.Bryant).
- 3-5 UAB28 (06:58) No Huddle-Shotgun #11 B.Horvath pass incomplete short left to #22 E.Heidenreich thrown to UAB16 QB hurried by #18 K.Johnson.
- 4-5 UAB28 (06:49) #17 N.Kirkwood field goal attempt from 45 yards GOOD (H: #90 R.Riethman, LS: #92 R.Fry), clock 06:49.

Navy 31, UAB 3.

6 plays, 49 yards, 02:47 (06:49) #99 L.Gossett kickoff 55 yards to the UAB10 #17 T.Watson return 10 yards to the UAB20 (#0 K.McShan).

UAB drive starts at 06:44

- 1-10 UAB20 (06:44) No Huddle-Shotgun #29 L.Beebe Jr. rush right for 6 yards gain to the UAB26 (#0 K.McShan; #18 R.Lane).
- 2-4 UAB26 (06:17) No Huddle #4 J.Zeno pass complete short middle to #13 M.Holt-Bennett caught at UAB40, for 20 yards to the UAB46 (#7 M.Williams Jr.), 1ST DOWN.
- 1-10 UAB46 (05:38) No Huddle-Shotgun #29 L.Beebe Jr. rush left for 0 yards to the UAB46 (#53 M.Bleazard) PENALTY NAVY Face X14 Mask (#53 M.Bleazard) 15 yards from UAB46 to NAVY39, 1ST DOWN.
- 1-10 NAVY39 (05:15) No Huddle #4 J.Zeno pass complete deep middle to #0 I.Hooks caught at NAVY00, for 39 yards to the NAVY00 P15 TOUCHDOWN, clock 05:08, 1ST DOWN.
 - NAVY03 #1 A.Thomas pass attempt Successful PENALTY UAB Pass Interference (#13 M.Holt-Bennett) 15 yards from NAVY03 to NAVY18. NO PLAY.
 - NAVY18 #39 J.Delange kick attempt good (H: #27 P.Foley, LS: #47 C.Moser)

Navy 31, UAB 10.

4 plays, 80 yards, 01:36 (05:08) #38 N.Grant kickoff 65 yards to the NAVY00, Touchback.

Navy drive starts at 05:08

- 1-10 NAVY25 (05:08) No Huddle #25 I.Bryant rush left for 2 yards gain to the NAVY27 (#20 A.Brown).
- 2-8 NAVY27 (04:34) No Huddle #11 B.Horvath rush middle for 0 yards to the NAVY27 (#2 E.Odinjor).
- 3-8 NAVY27 (03:58) No Huddle-Shotgun #11 B.Horvath pass complete short middle to #83 C.Howard caught at NAVY29, for 5 yards to the NAVY32 (#20 A.Brown).
- 4-3 NAVY32 (03:09) #90 R.Riethman punt 47 yards to the UAB21, TURNOVER ON DOWNS. 3 plays, 7 yards, 02:06

UAB drive starts at 03:02

1-10 UAB21

- is at 03:02 (03:00) No Huddle-Shotgun #4 J.Zeno pass complete short right to #8 K.Shanks caught at UAB17, for 2 yards loss to the
- UAB19 (#44 C.Ramos).
 2-12 UAB19 (02:34) No Huddle-Shotgun #4 J.Zeno pass complete short middle to #29 L.Beebe Jr. caught at UAB20, for 12 yards to P16 the UAB31 (#44 C.Ramos; #94 J.Reed), 1ST DOWN.
- 1-10 UAB31 (01:53) No Huddle-Shotgun #4 J.Zeno rush middle for 2 yards gain to the UAB33 (#54 J.Rider).
- 2-8 UAB33 (01:18) Shotgun #4 J.Zeno pass complete short middle to #48 B.Damous caught at UAB34, for 6 yards to the UAB39 (#94 J.Reed; #53 M.Bleazard).
- 3-2 UAB39 (00:42) No Huddle-Shotgun #4 J.Zeno pass complete short left to #8 K.Shanks caught at UAB40, for 10 yards to the P17 UAB49 (#18 R.Lane), 1ST DOWN. The previous play is under automatic review "Pass completion". PLAY CONFIRMED.
- 1-10 UAB49 (00:00) No Huddle #4 J.Zeno pass intercepted by #7 M.Williams Jr. at NAVY05 #7 M.Williams Jr. return 1 yard to the



NAVY06 (#8 K.Shanks).

6 plays, 28 yards, 03:02

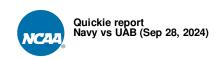
| | | Time | | 1st D | owns | | Conve | ersions | | | |
|---------|-------|-------|---|-------|------|---|-------|---------|---------|----------|-----------|
| Summary | Score | Poss | R | Р | X | Т | 3rd | 4td | Rushing | Passing | Penalties |
| Navy | 10 | 06:17 | 1 | 1 | 1 | 3 | 1-3 | 0-0 | 7-33 | 3-4-0-83 | 2-20 |
| UAB | 7 | 08:43 | 2 | 4 | 1 | 7 | 2-3 | 0-0 | 9-47 | 6-8-1-85 | 5-50 |



7-0

10-0

10-7



| THIRD QUARTER | | | | | | | | 1 | YVAN | | | | UAB | | |
|-------------------------|---------|------|------|-----|------|----|------|---------------------|--------|------|------|-----|--------|----|------|
| Score | | | | | | | | | 10 | | | | 7 | | |
| FIRST DOWNS | | | | | | | | | 3 | | | | 7 | | |
| RUSHES-YARDS (NI | ET) | | | | | | | | 7-33 | | | | 9-47 | | |
| PASSING YDS (NET |) | | | | | | | | 83 | | | | 85 | | |
| Passes Cmp-Att-Int | | | | | | | | | 3-4-0 | | | | 6-8-1 | | |
| TOTAL OFFENSE P | LAYS-YA | RDS | | | | | | 1 | 1-116 | | | | 17-132 | | |
| Fumble Returns-Yard | ls | | | | | | | | 0-0 | | | | 0-0 | | |
| Punt Returns-Yards | | | | | | | | | 0-0 | | | | 0-0 | | |
| Kickoff Returns-Yards | s | | | | | | | | 0-0 | | | | 2-19 | | |
| Interception Returns- | Yards | | | | | | | | 1-1 | | | | 0-0 | | |
| Punts (Number-Avg) | | | | | | | | • | -47.0 | | | | 1-38.0 | | |
| Fumbles-Lost | | | | | | | | | 0-0 | | | | 0-0 | | |
| Penalties-Yards | | | | | | | | | 2-20 | | | | 5-50 | | |
| Possession Time | | | | | | | | | 06:17 | | | | 08:43 | | |
| Third-Down Conversion | ons | | | | | | | | 1 of 3 | | | | 2 of 3 | | |
| Fourth-Down Convers | sions | | | | | | | - | 0 of 0 | | | | 0 of 0 | | |
| Red-Zone Scores-Cha | ances | | | | | | | | 0-0 | | | | 0-0 | | |
| | | NA۱ | /Y | | | | | | | UA | В | | | | |
| Rushing | No. | Gain | Loss | Net | TD | Lg | Avg | Rushing | No. | Gain | Loss | Net | TD | Lg | Avg |
| Blake Horvath | 5 | 26 | 1 | 25 | 0 | 23 | 5.0 | Jacob Zeno | 4 | 21 | 0 | 21 | 0 | 10 | 5.2 |
| Brandon Chatman | 1 | 6 | 0 | 6 | 0 | 6 | 6.0 | Brandon Hawkins Jr. | 1 | 14 | 0 | 14 | 0 | 14 | 14.0 |
| Isaiah Bryant | 1 | 2 | 0 | 2 | 0 | 2 | 2.0 | Lee Beebe Jr. | 4 | 12 | 0 | 12 | 0 | 6 | 3.0 |
| Passing | C-A- | l Y | ds | TD | Long | | Sack | Passing | C-A- | ı Y | 'ds | TD | Long | | Sack |

| Rushing | No. | Gain | Loss | Net | TD | Lg | Avg |
|---------------------------|----------|--------------|-------------|------|------|-----------|------------|
| Blake Horvath | 5 | 26 | 1 | 25 | 0 | 23 | 5.0 |
| Brandon Chatman | 1 | 6 | 0 | 6 | 0 | 6 | 6.0 |
| Isaiah Bryant | 1 | 2 | 0 | 2 | 0 | 2 | 2.0 |
| Passing | C-A- | l Y | ds ' | TD | Long | | Sack |
| Blake Horvath | 3-4-0 |) (| 33 | 1 | 74 | | 0 |
| | | | | | | | |
| Receiving | TAR | No. | Yards | S YA | C - | ΓD | Long |
| Receiving Eli Heidenreich | TAR 2 | No. | Yards 74 | 7: | | ΓD | Long 74 |
| | | No. 1 | | | 5 | 1 0 | |

| Punting | No. | Yds | Avg | Long | In20 | ТВ | | |
|----------------|-----|-----|-------|------|---------|----|--|--|
| Riley Riethman | 1 | 47 | 47.0 | 47 | 0 | 0 | | |
| Punt Returns | No. | | Yards | TD | Long | | | |
| Kick Returns | No. | | Yards | TD | TD Long | | | |

| Tackles | UA-A | Total | Sacks | TFL |
|--------------------|------|-------|-------|-----|
| Justin Reed | 1-2 | 3 | 0.0 | 0.0 |
| Colin Ramos | 1-1 | 2 | 0.0 | 1.0 |
| Kenneth McShan | 1-1 | 2 | 0.0 | 0.0 |
| Kyle Jacob | 2-0 | 2 | 0.0 | 0.0 |
| Otr Time Scoring F | Dlav | | | |

3rd 06:49 NAVY - #17 N.Kirkwood 45 yd FG, 6-49, 02:47

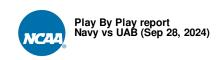
| 40.00 NAVO/ #00.1 | | | | | |
|-----------------------|-----|---|-----|-----|--|
| Qtr Time Scoring Play | y | | | | |
| Kyle Jacob | 2-0 | 2 | 0.0 | 0.0 | |
| Kenneth McShan | 1-1 | 2 | 0.0 | 0.0 | |
| Colin Ramos | 1-1 | 2 | 0.0 | 1.0 | |

| Kenneth McShan | | | 1-1 | 2 | 0.0 | 0.0 | Desmond Little |
|----------------|-------|---------------|----------------|--------------|--------------|-----------------|--------------------------|
| Kyle | Jacob | | 2-0 | 2 | 0.0 | 0.0 | Ezra Odinjor |
| Qtr | Time | Scoring Play | | | | | |
| 3rd | 13:36 | NAVY - #22 E. | Heidenreich 74 | yd pass fror | n #11 B.Horv | ath (#17 N.Kirl | (wood kick), 3-75, 01:24 |

 $3 \text{rd} \quad 05{:}08 \quad \text{UAB} \text{ -} \#0 \text{ I.Hooks } 39 \text{ yd pass from } \#4 \text{ J.Zeno } (\#39 \text{ J.Delange kick}), \ 4\text{-}80, \ 01{:}36$

| nusilling | 140. | Gaiii | LUSS | Mer | טו | Lg | Avg | |
|----------------------|-------|-------|-------|-------|-------|------|------|---|
| Jacob Zeno | 4 | 21 | 0 | 21 | 0 | 10 | 5.2 | _ |
| Brandon Hawkins Jr. | 1 | 14 | 0 | 14 | 0 | 14 | 14.0 | |
| Lee Beebe Jr. | 4 | 12 | 0 | 12 | 0 | 6 | 3.0 | |
| Passing | C-A-I | , | Yds | TD | Lon | g | Sack | |
| Jacob Zeno | 6-8-1 | | 85 | 1 | 39 | | 0 | |
| Receiving | TAR | No. | Yard | s Y | AC | TD | Long | |
| Kam Shanks | 3 | 2 | 8 | 1 | 1 | 0 | 10 | _ |
| Iverson Hooks | 1 | 1 | 39 | (|) | 1 | 39 | |
| Malachi Holt-Bennett | 1 | 1 | 20 | 6 | 6 | | 20 | |
| Lee Beebe Jr. | 2 | 1 | 12 | 12 11 | | 0 | 12 | |
| Punting | No. | Yds | Avg | Loi | ng | In20 | TB | |
| Patrick Foley | 1 | 38 | 38.0 | 38 | 3 | 0 | 0 | |
| Punt Returns | No. | | Yards | | TD | L | .ong | |
| Kick Returns | No. | | Yards | , | TD | L | .ong | |
| Tariq Watson | 2 | | 19 | | 0 | | 10 | |
| Tackles | UA- | 4 | Total | | Sacks | ; | TFL | |
| AJ Brown | 2-0 | | 2 | | 0.0 | | 0.0 | |
| Colby Dempsey | 1-0 | | 1 | | 0.0 | | 0.0 | |
| Desmond Little | 0-1 | | 1 | | 0.0 | | 0.5 | |
| Ezra Odinjor | 1-0 | | 1 | | 0.0 | | 0.0 | |
| | | | | | | | V-H | |





4th Quarter

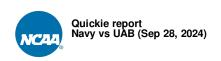
| | | 4th Quarter | |
|----------|------------|--|------|
| Navy | drive sta | rts at 15:00 | |
| 1-10 | NAVY06 | (14:51) No Huddle-Shotgun #11 B.Horvath rush right for 6 yards gain to the NAVY12 (#7 A.Maddox). | |
| | | (14:27) No Huddle #11 B.Horvath rush right for 6 yards gain to the NAVY18 (#7 A.Maddox), 1ST DOWN. | R15 |
| | | (13:48) No Huddle-Shotgun #11 B.Horvath rush middle for 6 yards gain to the NAVY24 (#19 D.Smith). | |
| 2-4 | NAVY24 | (13:06) No Huddle #11 B.Horvath pass complete deep right to #22 E.Heidenreich caught at NAVY47, for 26 yards to the | P16 |
| | | NAVY50, out of bounds at UAB50, 1ST DOWN. | |
| 1-10 | UAB50 | (12:32) No Huddle #45 D.Fofana rush left for 6 yards gain to the UAB44 (#1 C.Dempsey), out of bounds. | |
| 2-4 | UAB44 | (11:56) No Huddle #11 B.Horvath rush middle for 5 yards gain to the UAB39 (#15 M.Moore; #36 K.Hill), 1ST DOWN. | R17 |
| 1-10 | UAB39 | (11:12) No Huddle-Shotgun #11 B.Horvath pass complete deep middle to #46 A.Tecza caught at UAB17, for 23 yards to | P18 |
| | | the UAB16 (#0 O.Brothers), 1ST DOWN. | |
| 1-10 | UAB16 | (10:38) No Huddle #45 D.Fofana rush middle for 16 yards gain to the UAB00 TOUCHDOWN, clock 10:32, 1ST DOWN. | R19 |
| | UAB03 | PENALTY NAVY False Start (#79 H.Smith II) 5 yards from UAB03 to UAB08. NO PLAY. | |
| | UAB08 | #17 N.Kirkwood kick attempt good (H: #90 K.Riethman, LS: #92 R.Fry). | |
| | | Navy 38, UAB 10. | |
| <u> </u> | | 8 plays, 94 yards, 04:28 | |
| | | (10:32) #99 L.Gossett kickoff 64 yards to the UAB01 #28 S.Beebe return 24 yards to the UAB25 (#29 G.Leonard). | |
| UAB | drive star | ts at 10:26 | |
| | UAB25 | (10:26) No Huddle-Shotgun #4 J.Zeno pass complete short middle to #10 T.McDonald caught at UAB33, for 67 yards to | P18 |
| | | the NAVY08 fumbled by #10 T.McDonald at NAVY08 forced by #18 R.Lane (#18 R.Lane), out of bounds, 1ST DOWN. | |
| 1-G | NAVY08 | (09:50) No Huddle-Shotgun #4 J.Zeno rush middle for 6 yards gain to the NAVY02 (#7 M.Williams Jr.). | |
| | | (09:09) Shotgun #29 L.Beebe Jr. rush middle for 2 yards gain to the NAVY00 TOUCHDOWN, clock 09:09. | |
| | | #8 K.Shanks pass attempt Successful. | |
| | | Navy 38, UAB 18. | |
| | | 3 plays, 75 yards, 01:17 | |
| | | (09:09) #38 N.Grant kickoff 46 yards to the NAVY19 fair catch by #25 I.Bryant at NAVY19. | |
| Navv | drive sta | rts at 09:09 | |
| | | (09:09) No Huddle #45 D.Fofana rush middle for 4 yards gain to the NAVY29 (#92 K.Penn; #32 J.Gill). | |
| | | (08:25) No Huddle-Shotgun #24 B.Chatman rush right for 12 yards gain to the NAVY41 (#4 T.Jones), out of bounds, 1ST | R20 |
| 2 0 | 14717120 | DOWN. | 1120 |
| 1-10 | NAVY41 | (07:38) No Huddle-Shotgun #45 D.Fofana rush middle for 5 yards gain to the NAVY46 (#15 M.Moore; #3 R.Thornton III). | |
| 2-5 | NAVY46 | PENALTY NAVY False Start (#85 K.Evans) 5 yards from NAVY46 to NAVY41. NO PLAY. | |
| 2-10 | NAVY41 | (06:37) No Huddle-Shotgun #11 B.Horvath rush middle for 6 yards gain to the NAVY47 (#15 M.Moore). | |
| | | (05:53) No Huddle #22 E.Heidenreich rush right for 3 yards gain to the NAVY50 (#4 T.Jones). | |
| | | (04:59) No Huddle #45 D.Fofana rush middle for 4 yards gain to the UAB46 (#20 A.Brown), 1ST DOWN. | R21 |
| | UAB46 | (04:15) No Huddle #37 S.Reynolds rush middle for 8 yards gain to the UAB38 (#3 R.Thornton III; #95 D.Shepard Jr.). | 1121 |
| 1-10 | UAD40 | (04:13) Timeout by UAB. | |
| 2-2 | UAB38 | (04:07) No Huddle-Shotgun #5 B.Woodson rush right for 3 yards gain to the UAB35 (#8 D.Little), 1ST DOWN. | R22 |
| | UAB35 | (03:50) No Huddle #37 S.Reynolds rush middle for 3 yards gain to the UAB32 (#8 D.Little; #12 S.Bryant). | 1122 |
| 1-10 | UADSS | (03:34) Timeout by UAB. | |
| 2-7 | UAB32 | (03:44) No Huddle-Shotgun #5 B.Woodson rush left for 1 yard gain to the UAB31 (#9 E.Waller). | |
| 3-6 | UAB31 | (03:02) #37 S.Reynolds rush middle for 2 yards gain to the UAB29 (#92 K.Penn; #34 J.Allen). | |
| 3-0 | UADS I | (02:53) Timeout by NAV. | |
| 4-4 | UAB29 | (02:17) #17 N.Kirkwood field goal attempt from 46 yards GOOD (H: #90 R.Riethman, LS: #92 R.Fry), clock 02:14. | |
| 4-4 | UADZS | Navy 41, UAB 18. | |
| <u> </u> | | 12 plays, 46 yards, 06:55 | |
| | | (02:14) #99 L.Gossett kickoff 65 yards to the UAB00, Touchback. | |
| ΙΙΔΒ | drive star | ts at 02:14 | |
| | UAB25 | (02:12) No Huddle-Shotgun #5 L.Witherspoon rush middle for 15 yards gain to the UAB40 (#17 J.Ross; #16 G.Sessi), 1ST | D10 |
| 1-10 | UADZJ | DOWN. | 1119 |
| | | (02:06) Timeout. | |
| 1 10 | UAB40 | | |
| - | - | (01:59) Shotgun #7 A.Goodwin rush right for 5 yards gain to the UAB45 (#95 G.Willis), out of bounds. | Dan |
| | UAB45 | (01:54) Shotgun #7 A.Goodwin rush middle for 6 yards gain to the NAVY49 (#53 M.Bleazard), 1ST DOWN. | R20 |
| | | (01:34) No Huddle-Shotgun #7 A.Goodwin rush middle for 2 yards gain to the NAVY47 (#95 G.Willis). | D21 |
| 2-8 | INAVY4/ | (01:06) No Huddle-Shotgun #4 J.Zeno pass complete short left to #0 I.Hooks caught at NAVY29, for 17 yards to the | P21 |
| 1 10 | NIANAAA | NAVY30 (#36 P.Hamilton), out of bounds, 1ST DOWN. | |
| | | (00:47) No Huddle-Shotgun #4 J.Zeno rush middle for 6 yards gain to the NAVY24 (#5 M.Seliga). | |
| 2-4 | NAVY24 | (00:45) No Huddle-Shotgun #4 J.Zeno pass complete short middle to #0 I.Hooks caught at NAVY23, for 0 yards to the | |
| 0 4 | NIAN 0/0 1 | NAVY24, End Of Play. | |
| 3-4 | | (00:17) No Huddle-Shotgun #4 J.Zeno pass incomplete short right to #1 A.Thomas thrown to NAVY15. | Doo |
| 4-4 | | (00:10) No Huddle-Shotgun #5 L.Witherspoon rush middle for 5 yards gain to the NAVY19 (#0 K.McShan), 1ST DOWN. | R22 |
| | | (00:06) No Huddle #4 J.Zeno pass incomplete, Spike. | |
| 2-10 | NAVY19 | (00:03) No Huddle-Shotgun #4 J.Zeno pass intercepted by #17 J.Ross at NAVY01. End Of Play. | |

| Time | | | | 1st D | owns | | Conve | rsions | | | |
|---------|-------|-------|---|-------|------|---|-------|--------|---------|----------|-----------|
| Summary | Score | Poss | R | Р | X | Т | 3rd | 4td | Rushing | Passing | Penalties |
| Navy | 10 | 11:23 | 6 | 2 | 0 | 8 | 0-2 | 1-1 | 17-96 | 2-2-0-49 | 2-10 |
| UAB | 8 | 03:37 | 3 | 2 | 0 | 5 | 0-1 | 1-1 | 8-47 | 3-6-1-84 | 0-0 |

11 plays, 56 yards, 02:14

2-10 NAVY19 (00:03) No Huddle-Shotgun #4 J.Zeno pass intercepted by #17 J.Ross at NAVY01, End Of Play.





FOURTH QUARTER NAVY UAB Score 10 8 5 **FIRST DOWNS** 8 **RUSHES-YARDS (NET)** 17-96 8-47 PASSING YDS (NET) 49 84 Passes Cmp-Att-Int 2-2-0 3-6-1 **TOTAL OFFENSE PLAYS-YARDS** 19-145 14-131 0-0 0-0 Fumble Returns-Yards 0-0 Punt Returns-Yards 0-0 Kickoff Returns-Yards 0-0 1-24

| Interception Returns- | Yards | | | | | | | | | 1-0 | | | | 0-0 | | |
|-----------------------|------------|-------|-----------|----------|------------|--------|-----------|------|------------------|--------|------|-------|-----|--------|------|------|
| Punts (Number-Avg) | | | | | | | | | | 0-0.0 | | | | 0-0.0 |) | |
| Fumbles-Lost | | | | | | | | | | 0-0 | | | | 1-0 | | |
| Penalties-Yards | | | | | | | | | | 2-10 | | | | 0-0 | | |
| Possession Time | | | | | | | | | | 11:23 | | | | 03:37 | 7 | |
| Third-Down Conversion | ons | | | | | | | | | 0 of 2 | | | | 0 of | 1 | |
| Fourth-Down Convers | ions | | | | | | | | | 1 of 1 | | | | 1 of ' | 1 | |
| Red-Zone Scores-Cha | ances | | | | | | | | | 1-1 | | | | 1-2 | | |
| | | NA | VY | | | | | | | | UA | NΒ | | | | |
| Rushing | No. | Gain | Loss | Net | TD | Lg | Avg | | Rushing | No. | Gain | Loss | Net | TD | Lg | Αv |
| Daba Fofana | 5 | 35 | 0 | 35 | 1 | 16 | 7.0 | - | Lee Witherspoon | 2 | 20 | 0 | 20 | 0 | 15 | 10. |
| Blake Horvath | 5 | 29 | 0 | 29 | 0 | 6 | 5.8 | | Armoni Goodwin | 3 | 13 | 0 | 13 | 0 | 6 | 4.3 |
| Shane Reynolds | 3 | 13 | 0 | 13 | 0 | 8 | 4.3 | | Jacob Zeno | 2 | 12 | 0 | 12 | 0 | 6 | 6.0 |
| Brandon Chatman | 1 | 12 | 0 | 12 | 0 | 12 | 12.0 | | Lee Beebe Jr. | 1 | 2 | 0 | 2 | 1 | 2 | 2.0 |
| Passing | C-A-I | , | Yds | TD | Long | 9 | Sack | | Passing | C-A- | ı ' | Yds | TD | Long | j | Sack |
| Blake Horvath | 2-2-0 | | 49 | 0 | 26 | | 0 | • | Jacob Zeno | 3-5- | | 84 | 0 | 67 | | 0 |
| | | | | | | | | | TEAM | 0-1-0 |) | 0 | 0 | 0 | | 0 |
| Receiving | TAR | No. | Yard | s Y | AC | TD | Long | | Receiving | TAR | No. | Yard | s Y | AC | TD | Long |
| Eli Heidenreich | 1 | 1 | 26 | | 3 | 0 | 26 | • | Iverson Hooks | 2 | 2 | 17 | | -2 | 0 | 17 |
| Alex Tecza | 1 | 1 | 23 | | 1 | 0 | 23 | | Terrell McDonald | 1 | 1 | 67 | Ę | 59 | 0 | 67 |
| | | | | | | | | | Amare Thomas | 2 | 0 | 0 | | 0 | 0 | 0 |
| Punting | No. | Yds | Avg | Lo | ng | In20 | ТВ | | Punting | No. | Yds | Avg | Lo | ng | In20 | TE |
| Punt Returns | No. | | Yards | | TD | | Long | | Punt Returns | No. | | Yards | | TD | L | ong |
| Kick Returns | No. | | Yards | | TD | | Long | | Kick Returns | No. | | Yards | | TD | L | ong |
| | | | | | | | | • | Solomon Beebe | 1 | | 24 | | 0 | | 24 |
| Tackles | UA-A | 4 | Total | | Sacks | | TFL | | Tackles | UA- | A | Total | | Sacks | | TFL |
| Griffen Willis | 2-0 | | 2 | | 0.0 | | 0.0 | | Michael Moore | 1-2 | 2 | 3 | | 0.0 | | 0.0 |
| Rayuan Lane | 2-0 | | 2 | | 0.0 | | 0.0 | | Adrian Maddox | 2-0 |) | 2 | | 0.0 | | 0.0 |
| Gage Leonard | 1-0 | | 1 | | 0.0 | | 0.0 | | Desmond Little | 1-1 | | 2 | | 0.0 | | 0.0 |
| Giuseppe Sessi | 0-1 | | 1 | | 0.0 | | 0.0 | | Kevin Penn | 0-2 | 2 | 2 | | 0.0 | | 0.0 |
| Qtr Time Scoring | Play | | | | | | | | | | | | | | | V-F |
| 4th 10:32 NAVY - # | #45 D.Fofa | na 16 | yd rush (| #17 N.I | Kirkwo | od kic | k), 8-94, | 4:28 | | | | | | | | 7-0 |
| 41 00-00 HAD #0 | O I Daalii | I C | / استناست | #0 I/ OI | ما المالية | | 44 1 | 7 | 0.75 04:47 | | | | | | | 7.0 |

| Gag | e Leona | ard | 1-0 | 1 | 0.0 | 0.0 | Desmond Little | 1-1 | 2 | 0.0 | 0.0 |
|--|---|--------------|-----|---|-----|-----|----------------|-----|------|-----|-----|
| Gius | seppe S | Sessi | 0-1 | 1 | 0.0 | 0.0 | Kevin Penn | 0-2 | 2 | 0.0 | 0.0 |
| Qtr | Time | Scoring Play | | | | | | | | | V-H |
| 4th | 4th 10:32 NAVY - #45 D.Fofana 16 yd rush (#17 N.Kirkwood kick), 8-94, 04:28 | | | | | | | | | | 7-0 |
| 4th 09:09 UAB - #29 L.Beebe Jr. 2 yd rush (#8 K.Shanks pass from #4 J.Zeno), 3-75, 01:17 | | | | | | | | | 7-8 | | |
| 4th | 4th 02:14 NAVY - #17 N Kirkwood 46 vd FG 12-46 06:55 | | | | | | | | 10-8 | | |

