

SCORE BY QUARTERS

Team	1st	2nd	3rd	4th	Total
South Fla.	0	7	3	0	10
Tulane	14	17	0	14	45

SCORING SUMMARY

Qtr	Time	Scoring Play	V-H
1st	10:37	TLN - #21 M.Hughes 5 yd rush (#63 E.Head kick), 6-69, 03:14	0-7
1st	04:39	TLN - #1 D.Fleming 15 yd pass from #10 D.Mensah (#63 E.Head kick), 7-88, 04:17	0-14
2nd	08:50	TLN - #63 E.Head 35 yd FG, 14-68, 08:20	0-17
2nd	04:19	TLN - #4 M.Williams 53 yd pass from #10 D.Mensah (#63 E.Head kick), 4-74, 01:35	0-24
2nd	01:54	TLN - #4 M.Williams 27 yd pass from #10 D.Mensah (#63 E.Head kick), 2-29, 00:31	0-31
2nd	00:34	USF - #17 B.Brown 10 yd rush (#39 J.Cannon kick), 6-75, 01:20	7-31
3rd	06:19	USF - #39 J.Cannon 45 yd FG, 12-53, 04:58	10-31
4th	14:54	TLN - #21 M.Hughes 9 yd rush (#63 E.Head kick), 12-75, 06:25	10-38
4th	12:28	TLN - #24 T.Cornist 2 yd rush (#63 E.Head kick), 2-51, 00:28	10-45

TIME DETAILS

Kickoff time: 11:08 AM End of Game: 02:07 PM Total elapsed: 02:59

OFFICIALS

Referee: Kevin Randall Umpire: Anthony Gibson Linesman: Tracy Lynch Line judge: James Bryant III Back judge: Ryan Pike Field judge: James Reif Side judge: Matthew Waldron Center judge: Patrick Oldham Replay Official: James Schaefer

WEATHER

Weather: Sunny 84 F Wind: West 10 mph





Date: Sep 28, 2024 Site: New Orleans, Louisiana Stadium: Yulman Stadium Attendance: 20783

FULL GAME

SOUTH FLA.

RUSHING	No.	Gain	Loss	Net	TD	Lg	Avg
Nay'Quan Wright	7	38	0	38	0	11	5.4
Ta'Ron Keith	5	10	0	10	0	4	2.0
Yasias Young	1	4	0	4	0	4	4.0
Kelley Joiner	2	0	3	-3	0	0	-1.5
Bryce Archie	2	0	11	-11	0	0	-5.5
Byrum Brown	8	16	28	-12	1	10	-1.5
Totals:	25	68	42	26	1	11	1.0

PASSING			C-A	-1	Yds	Т	D	Lo	ong	Sack
Byrum Brown			12-18	8-0	134	()	Ę	51	4
Bryce Archie			4-10	-0	41	0)	-	16	2
	Tot	als:	16-28	B-0	175	()	Ę	51	6
RECEIVING			TAR	No.	Yard	ls	YA	С	TD	Long
Abdur-Rahmaan Yaseen			8	5	84	84		7	0	51
Michael Brown-Stephens			7	3	30		20	0 0		16
Sean Atkins			4	3	20		6		0	10
Joshua Hardeman			3	2	23		6		0	15
Joshua Porter			3	2	15		5		0	8
Kelley Joiner			1	1	3		0		0	3
Nay'Quan Wright			1	0	0		0		0	0
Keshaun Singleton			1	0	0		0		0	0
	Tot	als:	28	16	175	5	10	40		51
PUNTING			No.	Yds	Avg	l I	Long		In20) ТВ
Andrew Stokes			5	5 232		ļ	-		3	0
	Tot	als:	5	232	46.4	L	61		3	0
		a.o.	5		1	•			-	
RETURNS		Pun	- 1		Kicko				Inter	-
RETURNS	No		t		1				Inter	cept
RETURNS Sean Atkins		Pun	t		Kicko	ff L			Inter	cept Is Lg
	No	Pun Yds	t s Lg	No	Kicko Yds	ff L	g	No	Inter	cept Is Lg
Sean Atkins	No	Pun Yds 0	t 5 Lg 0	No	Kicko Yds 0	ff L (2	.g	Nc	Inter VC	cept Is Lg 0 0 0 0
Sean Atkins Ta'Ron Keith	No 1 0	Pun Yds 0 0	t 5 Lg 0 0	No 0 1	Kicko Yds 0 20	ff L 2 2	g 0	Nc 0	Inter D Yo	cept Is Lg 0 0 0 0 0 0
Sean Atkins Ta'Ron Keith Kelley Joiner	No 1 0	Pun Yds 0 0	t 5 Lg 0 0 0	No 0 1 1 2	Kicko Yds 0 20 22	ff L 2 2	.g 0 20 22	Nc 0 0 0	Inter VC C C C	cept Is Lg 0 0 0 0 0 0
Sean Atkins Ta'Ron Keith Kelley Joiner Totals:	No 1 0	Pun Yds 0 0	t Lg 0 0 0 0 0	No 0 1 1 2 T	Kicko Yds 0 20 22 42	ff L 2 2	.g 0 20 22 22	Nc 0 0 0	Inter Ya C C C R	cept Is Lg 0 0 0 0 0 0 0 0 0 0
Sean Atkins Ta'Ron Keith Kelley Joiner Totals: FIELD GOALS	No 1 0	Pun Yds 0 0	t 5 Lg 0 0 0 0 0 0 0 0 0 0	No 0 1 1 2 T	Kicko Yds 0 20 22 42 ime	ff L 2 2 2	g 0 20 22 22 Dis	Nc 0 0 0	Inter Ya C C C R	cept Is Lg 0 0 0 0 0 0 0 0 0 0 0 0 0 0 0 0 0 0
Sean Atkins Ta'Ron Keith Kelley Joiner Totals: FIELD GOALS John Cannon	No 1 0	Pun Yds 0 0	t Lg 0 0 0 0 0 0 0 0 0 0 0 0 0	No 0 1 1 2 T 0 Ya	Kicko Yds 0 20 22 42 Time 06:19	ff L 2 2 2 2 2	g 20 22 22 23 245	Nc 0 0 0	Inter Va C C C R G	cept Is Lg 0 0 0 0 0 0 0 0 0 0 0 0 0 0 0 0 0 0 0 0 0 0
Sean Atkins Ta'Ron Keith Kelley Joiner Totals: FIELD GOALS John Cannon KICKOFFS	No 1 0	Pun Yds 0 0	t 5 Lg 0 0 0 0 0 0 0 0 0 0 0 0 0 0 0 0 0 0 0	No 0 1 1 2 T 0 Ya 1	Kicko Yds 0 20 22 42 6:19 ards 95	ff L 2 2 2 2 2 2 2 6	g 0 20 22 22 22 22 22 22 23 245 30 22 245	Nc 0 0 0	Inter Va C C C R G TB	ccept Is Lg 0 0 0 0 0 0 0 0 0 0 0 0 0 0 0 0 0 0 0 0 0 0 0 0 0 0 0 0 0 0
Sean Atkins Ta'Ron Keith Kelley Joiner Totals: FIELD GOALS John Cannon <u>KICKOFFS</u> Nico Gramatica	No 1 0	Pun Yds 0 0	Lg 0	No 0 1 1 2 T 0 Ya 1	Kicko Yds 0 20 22 42 6:19 ards 95 cv K	ff L 2 2 2 2 2 6 8	g 0 20 22 22 22 22 22 22 25.0	Nc 0 0 0	Inter Y 0 0 0 0 0 0 0 0 0 0 0 0 0 0	ccept Is Lg 0 0 0 0 0 0 0 0 0 0 0 0 0 0 0 0 0 0 0 0 0 0 0 0 0 0
Sean Atkins Ta'Ron Keith Kelley Joiner Totals: FIELD GOALS John Cannon <u>KICKOFFS</u> Nico Gramatica <u>ALL-PURPOSE</u>	No 1 0	Pun Yds 0 0	t 5 Lg 0 0 0 0 0 0 0 0 0 0 0 0 0 0 0 0 0 0 0	No 0 1 1 2 T 0 1 2 T 0 1 2 T 0 1 2 T 0 1 0 1 Ro	Kicko Yds 0 20 22 42 6:19 ards 95 cv K 4 0	ff L 2 2 2 2 2 2 2 2 2 2 6 8 8	g 20 22 22 22 22 22 22 22 22 22 22 25.0 25.0	Nc 0 0 0	Inter Yo Yo C C C C C C C C C C C C C	ccept Is Lg 0 0 0 0 0 0 0 0 0 0 0 0 0 0 0 0 0 0 0 0 0 0 0 0 0 0 0 0 Total
Sean Atkins Ta'Ron Keith Kelley Joiner Totals: FIELD GOALS John Cannon <u>KICKOFFS</u> Nico Gramatica <u>ALL-PURPOSE</u> Abdur-Rahmaan Yaseen	No 1 0	Pun Yds 0 0	Lg 0 0 0 0 0 0 0 0 0 0 0 0 0 0 0 0 0 3 Rush 0	No 0 1 1 2 T 0 Va 1 0 8	Kicko Yds 0 20 22 42 ime 96:19 ards 95 cv K 4 0 0	ff L 2 2 2 2 2 2 2 2 2 2 2 2 2 2 2 2 2 2 2	g 0 22 22 22 22 55.0 9F 0	Nc 0 0 0	Inter Yc C C C C C C C C C C C C C	ccept Is Lg 0 0

FUMBLES

South Fla. - Sean Atkins 1-0,Nay'Quan Wright 1-1,Byrum Brown 1-1 Tulane - None

TULANE

RUSHING	No.	Ga	ain	Loss	Net	T) L	g	Avg
Makhi Hughes	17	6	67	6	61	2	1	6	3.6
Ty Thompson	7	З	39	0	39	0	13	3	5.6
Arnold Barnes III	7	З	86	0	36	0	1	0	5.1
Shaadie Clayton-Johnson	5	З	35	4	31	0	1	7	6.2
Trey Cornist	7	2	26	0	26	1	1	1	3.7
Darian Mensah	2	1	7	0	17	0	1	0	8.5
TEAM	5		0	12	-12	0	C)	-2.4
Totals:	50	2	20	22	198	3	1	7	4.0
PASSING	Ċ)-A-	ł	Yds	TD	Lo	ong	S	Back
Darian Mensah	18	3-22	-0	326	3		53		0
Ty Thompson	1	-1-(C	4	0		4		0
Totals	s: 19)-23	-0	330	3		53		0
RECEIVING	TA	R	No.	Yard	s Y	AC	TD	L	.ong
Dontae Fleming	8		7	128		85	1		46
Mario Williams	4		4	94	4	53	2		53
Yulkeith Brown	4		3	55		29	0		25
Alex Bauman	3		2	34		29	0		35
Makhi Hughes	2		1	8		15	0		8
Bryce Bohanon	1		1	7		11	0		7
Anthony Miller Jr.	1		1	4		4	0		4
Totals	5: 23	3	19	330	2	26	3		53

PUNTING			No.	Yds	Avg	Lo	ng	In20	тв
Will Karoll			2	77	38.5	4	5	0	0
	Tot	als:	2	77	38.5	4	5	0	0
RETURNS		Pun	t	I	Kickof	f	l	nterce	pt
	No	Yds	Lg	No	Yds	Lg	No	Yds	Lg
Dontae Fleming	1	-10	0	0	0	0	0	0	0
Rayshawn Pleasant	0	0	0	1	15	15	0	0	0
Totals:	1	-10	0	1	15	15	0	0	0

FIELD GOALS	Qtr	Tim	ne	Dist	R	esult
Ethan Head	2nd	08:5	50	35	G	OOD
KICKOFFS	No.	Yard	s	Avg	тв	OB
Ethan Head	8	517		64.6	5	0
ALL-PURPOSE	Rush	Rcv	KR	PR	IR	Total
Dontae Fleming	0	128	0	-10	0	118
Mario Williams	0	94	0	0	0	94
Makhi Hughes	61	8	0	0	0	69
Yulkeith Brown	0	55	0	0	0	55





FULL GAME	USF	TLN
FIRST DOWNS	12	30
Rushing	2	14
Passing	8	13
Penalty	2	3
NET YARDS RUSHING	26	198
Rushing Attempts	25	50
Average Per Rush	1.0	4.0
Rushing Touchdowns	1	3
Yards Gained Rushing	68	220
Yards Lost Rushing	42	22
NET YARDS PASSING	175	330
Completions-Attempts-Int	16-28-0	19-23-0
Average Per Attempt	6.2	14.3
Average Per Completion	10.9	17.4
Passing Touchdowns	0	3
TOTAL OFFENSE YARDS	201	528
Total offense plays	53	73
Average Gain Per Play	3.8	7.2
Fumbles: Number-Lost	3-2	1-0
Penalties: Number-Yards	4-38	4-45
PUNTS-YARDS	5-232	2-77
Average Yards Per Punt	46.4	38.5
Net Yards Per Punt	48.4	38.5
Inside 20	3	0
50+ Yards	1	0
Touchbacks	0	0
Fair catch	0	1
KICKOFF-YARDS	3-195	8-517
Average Yards Per Kickoff	65.0	64.6
Net Yards Per Kickoff	43.3	40.6
Touchbacks	2	5
Fair Catch Yards	0	25
Punt returns: Number-Yards-TD	1-0-0	110-0
Average Per Return	0.0	-10.0
Kickoff returns: Number-Yds-TD	2-42-0	1-15-0
Average Per Return	21.0	15.0
Interceptions: Number-Yds-TD	0-0-0	0-0-0
Fumble Returns: Number-Yds-TD	0-0-0	0-0-0
Miscellaneous Yards	0	0
Possession Time	17:59	42:01
1st Quarter	05:19	09:41
2nd Quarter	04:45	10:15
3rd Quarter	04:58	10:02
4th Quarter	02:57	12:03
Third-Down Conversions	6-13	8-12
Fourth-Down Conversions	0-1	0-1
Red-Zone Scores-Chances	2-2	5-6
Touchdowns	1	4
Field goals	1	1
Sacks By: Number-Yards	0-0	6-39
PAT Kicks	1-1	6-6
2Pts Conversions	0-0	0-0
Field Goals	1-1	1-1





FULL GAME SOUTH FLA.

#	Name	Solo	Ast	Total	Sacks-Yds	TFL-Yds	FF	FR-Yds	Int-Yds	BrUp	Blks	QBH
24	Mac Harris	5	1	6	0.0-0	0.0-0	0	0-0	0-0	0	0	0
2	Tavin Ward	4	2	6	0.0-0	0.0-0	0	0-0	0-0	0	0	0
20	Brent Austin	4	0	4	0.0-0	0.0-0	0	0-0	0-0	0	0	0
90	Decarius Hawthorne	3	1	4	0.0-0	1.0-3	0	0-0	0-0	0	0	0
4	Jason Vaughn	3	1	4	0.0-0	1.0-4	0	0-0	0-0	0	0	0
3	Bernard Gooden	2	2	4	0.0-0	0.0-0	0	0-0	0-0	0	0	0
10	D'Marco Augustin	3	0	3	0.0-0	0.0-0	0	0-0	0-0	0	0	0
1	Ben Knox	3	0	3	0.0-0	0.0-0	0	0-0	0-0	0	0	0
5	Caqavouis Berryhill	3	0	3	0.0-0	1.0-1	0	0-0	0-0	0	0	0
17	Rodney Hill	3	0	3	0.0-0	0.0-0	0	0-0	0-0	0	0	0
9	Aamaris Brown-Bunkley	2	1	3	0.0-0	0.0-0	0	0-0	0-0	0	0	0
0	Doug Blue-Eli	2	1	3	0.0-0	0.5-1	0	0-0	0-0	0	0	0
32	James Chenault	2	0	2	0.0-0	0.0-0	0	0-0	0-0	0	0	0
12	Tawfiq Byard	2	0	2	0.0-0	0.0-0	0	0-0	0-0	0	0	0
8	DJ Gordon IV	2	0	2	0.0-0	0.0-0	0	0-0	0-0	0	0	0
6	Jamie Pettway	1	1	2	0.0-0	0.0-0	0	0-0	0-0	1	0	0
14	Michael Williams II	1	1	2	0.0-0	0.5-1	0	0-0	0-0	0	0	0
50	Dinellson Exume	1	1	2	0.0-0	0.0-0	0	0-0	0-0	0	0	0
13	Kajuan Banks	1	0	1	0.0-0	0.0-0	0	0-0	0-0	0	0	0
	JeyQuan Smith	1	0	1	0.0-0	0.0-0	0	0-0	0-0	0	0	0
7	Jhalyn Shuler	1	0	1	0.0-0	0.0-0	0	0-0	0-0	0	0	0
11	D.J. Harris	1	0	1	0.0-0	0.0-0	0	0-0	0-0	1	0	0
81	Keshaun Singleton	1	0	1	0.0-0	0.0-0	0	0-0	0-0	0	0	0
30	Ira Singleton	0	1	1	0.0-0	0.0-0	0	0-0	0-0	0	0	0
44	Jacquez Williams	0	1	1	0.0-0	0.0-0	0	0-0	0-0	0	0	0
	Totals	51	14	65	0.0-0	4.0-10	0	0-0	0-0	2	0	0

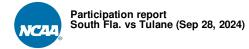
TULANE

#	Name	Solo	Ast	Total	Sacks-Yds	TFL-Yds	FF	FR-Yds	Int-Yds	BrUp	Blks	QBH
13	Tyler Grubbs	4	2	6	1.0-8	1.0-8	1	0-0	0-0	0	0	0
7	Caleb Ransaw	3	1	4	0.0-0	0.0-0	0	0-0	0-0	0	0	0
92	Gerrod Henderson	3	1	4	2.0-17	2.0-17	1	0-0	0-0	0	0	0
5	Rayshawn Pleasant	2	1	3	0.0-0	0.0-0	0	1-0	0-0	0	0	0
32	Bailey Despanie	2	0	2	0.0-0	0.0-0	0	0-0	0-0	0	0	0
29	Jack Tchienchou	2	0	2	0.0-0	0.0-0	0	0-0	0-0	0	0	0
21	Jayden Lewis	2	0	2	0.0-0	0.0-0	0	0-0	0-0	0	0	0
0	Patrick Jenkins	2	0	2	1.0-9	1.0-9	0	0-0	0-0	0	0	0
6	Micah Robinson	2	0	2	0.0-0	0.0-0	0	0-0	0-0	1	0	0
35	Matthew Fobbs-White	2	0	2	0.0-0	1.0-3	0	0-0	0-0	1	0	0
98	Parker Petersen	2	0	2	1.0-3	1.0-3	0	1-0	0-0	0	0	0
23	Kevin Adams III	1	1	2	0.0-0	0.0-0	0	0-0	0-0	0	0	0
30	Joshua Moore	1	0	1	0.0-0	0.0-0	0	0-0	0-0	0	0	0
44	Michael Lunz	1	0	1	0.0-0	0.0-0	0	0-0	0-0	0	0	0
15	Sam Howard	1	0	1	0.0-0	0.0-0	0	0-0	0-0	0	0	0
91	Deshaun Batiste	1	0	1	0.0-0	0.0-0	0	0-0	0-0	0	0	0
8	Johnathan Edwards	1	0	1	0.0-0	0.0-0	0	0-0	0-0	0	0	0
45	Adin Huntington	1	0	1	0.0-0	0.0-0	0	0-0	0-0	0	0	0
95	Adonis Friloux	1	0	1	0.0-0	0.0-0	0	0-0	0-0	0	0	0
4	Chris Rodgers	0	1	1	0.0-0	0.0-0	0	0-0	0-0	0	0	0
10	Lucius Tillery	0	1	1	0.0-0	0.0-0	0	0-0	0-0	0	0	0
70	Kameron Hamilton	0	1	1	0.5-1	0.5-1	0	0-0	0-0	0	0	0
93	Elijah Champaigne	0	1	1	0.5-1	0.5-1	0	0-0	0-0	0	0	0
	Та	tals 34	10	44	6.0-39	7.0-42	2	2-0	0-0	2	0	0









SOUTH	FLA.		TULAN	E	
Pos	##	OFFENSE	Pos	##	OFFENSE
			WR	1	Fleming, Dontae
			QB	10	Mensah, Darian
			RB	21	Hughes, Makhi
			WR	4	Williams, Mario
			WR	5	Brown, Yulkeith
			OL	56	Hurst, Shadre
			OL	64	Murphy, Vincent
			OL	68	Remetich, Josh
			OL	69	Green, Rashad
			OL	76	Graham, Derrick
			TE	87	Bauman, Alex
Pos	##	DEFENSE	Pos	##	DEFENSE
			DL	0	Jenkins, Patrick
			LB	13	Grubbs, Tyler
			LB	15	Howard, Sam
			DB	2	Geiger, Jalen
			S	32	Despanie, Bailey
			DE	35	Fobbs-White, Matthew
			DB	5	Pleasant, Rayshawn
			CB	7	Ransaw, Caleb
			DL	70	Hamilton, Kameron
			DB	8	Edwards, Johnathan
			DL	98	Petersen, Parker

South Fla.

0-Blue-Eli, Doug, 1-Knox, Ben, 1-Hardeman, Joshua, 10-Augustin, D'Marco, 11-Harris, D.J., 12-Byard, Tawfiq, 13-Banks, Kajuan, 14-Williams II, Michael, 15-Kelly, Tyree, 16-Bolduc, Ryan, 17-Hill, Rodney, 17-Brown, Byrum, 19-Smith, JeyQuan, 2-Yaseen, Abdur-Rahmaan, 2-Ward, Tavin, 20-Austin, Brent, 21-Stokes, Jaelen, 23-Young, Yasias, 24-Harris, Mac, 25-Gramatica, Nico, 3-Gooden, Bernard, 3-Archie, Bryce, 30-Singleton, Ira, 32-Chenault, James, 36-Stokes, Andrew, 38-Atkins, Sean, 39-Cannon, John, 4-Vaughn, Jason, 44-Williams, Jacquez, 5-Wright, Nay'Quan, 5-Berryhill, Caqavouis, 50-Exume, Dinellson, 6-Pettway, Jamie, 7-Shuler, Jhalyn, 7-Brown-Stephens, Michael, 8-Joiner, Kelley, 8-Gordon IV, DJ, 80-Porter, Joshua, 81-Singleton, Keshaun, 9-Keith, Ta'Ron, 9-Brown-Bunkley, Aamaris, 90-Hawthorne, Decarius, 95-Cates, Garrett

Tulane

10-Tillery, Lucius, 2-Clayton-Johnson, Shaadie, 20-Barnes III, Arnold, 21-Lewis, Jayden, 23-Adams III, Kevin, 24-Cornist, Trey, 29-Tchienchou, Jack, 30-Moore, Joshua, 4-Rodgers, Chris, 44-Lunz, Michael, 45-Huntington, Adin, 49-Karoll, Will, 57-Hudak, Ethan, 58-Thomas, Caleb, 6-Robinson, Micah, 62-Busch, Brice, 63-Head, Ethan, 7-Thompson, Ty, 74-Cannon, Landry, 83-Bohanon, Bryce, 85-Miller Jr., Anthony, 91-Batiste, Deshaun, 92-Henderson, Gerrod, 93-Champaigne, Elijah, 95-Friloux, Adonis





SOUTH FLA.

			Drive Sta	arted			Driv	ve Ended		Consu	Imed
Team	Qtr	Spot	Time	Obtained	l .	Spot	Time		How lost	PI - Yds	TOP
USF	1st	USF25	15:00	Kickoff		USF28	13:51		Punt	3 - 3	01:09
USF		USF25	10:37	Kickoff		USF42	08:56		Punt	5 - 17	01:41
USF		USF25	04:39	Kickoff		USF36	02:10		Punt	6 - 11	02:29
USF	2nd	USF21	08:45	Kickoff		USF18	08:03		Punt	33	00:42
USF		USF44	06:38	Punt		TLN26	05:54		Fumble	3 - 30	00:44
USF		USF14	04:13	Kickoff		USF29	02:25		Fumble	5 - 15	01:48
USF		USF25	01:54	Kickoff		TLN00	00:34	ł	TOUCHDOWN	6 - 75	01:20
USF	3rd	USF20	11:17	Punt		TLN27	06:19		*FIELD GOAL	12 - 53	04:58
USF	4th	USF25	14:54	Kickoff		TLN49	12:56		Downs	7 - 26	01:58
USF		USF25	12:28	Kickoff		USF25	12:05		Punt	3 - 0	00:23
USF		USF05	00:36	Downs		USF09	00:00		End of half	1 - 4	00:36
South Fla.				Q1	Q2		Q3	Q4	H1	H2	Total
Time of pos	session			05:19	04:45	04	4:58	02:57	10:04	07:55	17:59

Time of possession	05:19	04:45	04:58	02:57	10:04	07:55	17:59	
3rd down conversions	1-4	2-3	2-3	1-3	3-7	3-6	6-13	
Average field position	USF25	USF26	USF20	USF18	USF26	USF19	USF23	
4th down conversions	0-0	0-0	0-0	0-1	0-0	0-1	0-1	

TULANE

			Drive Sta	arted		Dri	ve Ended		Consu	Imed
Team	Qtr	Spot	Time	Obtained	Spot	Time	Н	low lost	PI - Yds	TOP
TLN	1st	TLN31	13:51	Punt	USF00	10:37	*TO	JCHDOWN	6 - 69	03:14
TLN		TLN12	08:56	Punt	USF00	04:39	*TO	JCHDOWN	7 - 88	04:17
TLN		TLN15	02:10	Punt	USF17	08:50	*FIE	ELD GOAL	14 - 68	08:20
TLN	2nd	TLN11	08:03	Punt	TLN11	06:38		Punt	3 - 0	01:25
TLN		TLN26	05:54	Fumble	USF00	04:19	*TO	JCHDOWN	4 - 74	01:35
TLN		USF29	02:25	Fumble	USF00	01:54	*TO	JCHDOWN	2 - 29	00:31
TLN		TLN25	00:34	Kickoff	TLN24	00:00	Er	nd of half	11	00:34
TLN	3rd	TLN15	14:55	Kickoff	TLN48	11:17		Punt	6 - 33	03:38
TLN		TLN25	06:19	Kickoff	USF00	14:54	*TO	JCHDOWN	12 - 75	06:25
TLN	4th	TLN49	12:56	Downs	USF00	12:28	*TO	JCHDOWN	2 - 51	00:28
TLN		TLN40	12:05	Punt	USF05	00:36		Downs	17 - 55	11:29
Tulane				Q1	Q2	Q3	Q4	H1	H2	Total
Time of po	ssession			09:41	10:15	10:02	12:03	19:56	22:05	42:01
3rd down c	conversions			1-2	1-2	3-4	3-4	2-4	6-8	8-12
Average fie	eld position			TLN19	TLN33	TLN20	TLN45	TLN27	TLN32	TLN29
4th down c	conversions			0-0	0-0	0-0	0-1	0-0	0-1	0-1





			Drive Start	ed		Drive I	Ended	Consu	med
Team	Qtr	Spot	Time	Obtained	Spot	Time	How lost	PI - Yds	TOP
USF	1st	USF25	15:00	Kickoff	USF28	13:51	Punt	3 - 3	01:09
TLN		TLN31	13:51	Punt	USF00	10:37	*TOUCHDOWN	6 - 69	03:14
USF		USF25	10:37	Kickoff	USF42	08:56	Punt	5 - 17	01:41
TLN		TLN12	08:56	Punt	USF00	04:39	*TOUCHDOWN	7 - 88	04:17
USF		USF25	04:39	Kickoff	USF36	02:10	Punt	6 - 11	02:29
TLN		TLN15	02:10	Punt	USF17	08:50	*FIELD GOAL	14 - 68	08:20
USF	2nd	USF21	08:45	Kickoff	USF18	08:03	Punt	33	00:42
TLN		TLN11	08:03	Punt	TLN11	06:38	Punt	3 - 0	01:25
USF		USF44	06:38	Punt	TLN26	05:54	Fumble	3 - 30	00:44
TLN		TLN26	05:54	Fumble	USF00	04:19	*TOUCHDOWN	4 - 74	01:35
USF		USF14	04:13	Kickoff	USF29	02:25	Fumble	5 - 15	01:48
TLN		USF29	02:25	Fumble	USF00	01:54	*TOUCHDOWN	2 - 29	00:31
USF		USF25	01:54	Kickoff	TLN00	00:34	*TOUCHDOWN	6 - 75	01:20
TLN		TLN25	00:34	Kickoff	TLN24	00:00	End of half	11	00:34
TLN	3rd	TLN15	14:55	Kickoff	TLN48	11:17	Punt	6 - 33	03:38
USF		USF20	11:17	Punt	TLN27	06:19	*FIELD GOAL	12 - 53	04:58
TLN		TLN25	06:19	Kickoff	USF00	14:54	*TOUCHDOWN	12 - 75	06:25
USF	4th	USF25	14:54	Kickoff	TLN49	12:56	Downs	7 - 26	01:58
TLN		TLN49	12:56	Downs	USF00	12:28	*TOUCHDOWN	2 - 51	00:28
USF		USF25	12:28	Kickoff	USF25	12:05	Punt	3 - 0	00:23
TLN		TLN40	12:05	Punt	USF05	00:36	Downs	17 - 55	11:29
USF		USF05	00:36	Downs	USF09	00:00	End of half	1 - 4	00:36



1st Quarter

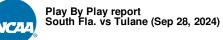
	1st Quarter	
Tulane wins	s toss and defers; USF will receive; TLN will defend South end-zone.	
South Ela	(15:00) #63 E.Head kickoff 65 yards to the USF00, Touchback.	
	drive starts at 15:00	
	5 (15:00) No Huddle-Shotgun #8 K.Joiner rush middle for 0 yards to the USF25 (#7 C.Ransaw).	
2-10 0552	 (14:37) No Huddle-Shotgun #17 B.Brown pass incomplete short left to #1 J.Hardeman thrown to USF30. (14:37) No Huddle-Shotgun #17 B.Brown pass complete short middle to #8 K.Joiner caught at USF28, for 3 yards to the 	
5-10 0372	USF28 (#92 G.Henderson; #13 T.Grubbs).	
4-7 USF2		
+-7 USFZ	8 (13:53) #36 A.Stokes punt 41 yards to the TLN31, TURNOVER ON DOWNS. 3 plays, 3 yards, 01:09	
Fulane driv	e starts at 13:51	
	1 (13:51) No Huddle-Shotgun #10 D.Mensah pass complete short middle to #87 A.Bauman caught at TLN39, for 35 yards to	P1
	the USF34 (#20 B.Austin), 1ST DOWN.	
1-10 LISE3	(13:04) Shotgun #21 M.Hughes rush middle for 4 yards gain to the USF30 (#2 T.Ward; #9 A.Brown-Bunkley).	
2-6 USE3	0 (12:26) No Huddle-Shotgun #10 D.Mensah pass complete short left to #5 Y.Brown caught at USF32, for 14 yards to the	P2
- 0 0010	USF16 (#24 M.Harris), 1ST DOWN.	
1-10 USF1	6 (11:44) Shotgun #21 M.Hughes rush middle for 1 yard gain to the USF15 (#10 D.Augustin).	
	5 (11:13) No Huddle-Shotgun #10 D.Mensah pass complete short right to #1 D.Fleming caught at USF18, for 10 yards to the	P3
	USF05 (#9 A.Brown-Bunkley), out of bounds, 1ST DOWN.	
I-G USF0	5 (10:37) Shotgun #21 M.Hughes rush right for 5 yards gain to the USF00 TOUCHDOWN, clock 10:37.	
	3 #63 E.Head kick attempt good (H: #62 B.Busch, LS: #57 E.Hudak).	
	South Fla. 0, Tulane 7.	
	6 plays, 69 yards, 03:14	
	(10:37) #63 E.Head kickoff 65 yards to the USF00, Touchback.	
South Fla.	drive starts at 10:37	
	5 (10:33) No Huddle-Shotgun #17 B.Brown pass complete short left to #2 A.Yaseen caught at USF23, for 8 yards to the	
	USF33 (#32 B.Despanie), out of bounds.	
2-2 USF3	3 (10:18) No Huddle-Shotgun #17 B.Brown pass complete short right to #7 M.Brown-Stephens caught at USF38, for 5 yards	P1
	to the USF38 (#92 G.Henderson), 1ST DOWN.	• •
1-10 USF3	8 (09:56) No Huddle-Shotgun #5 N.Wright rush middle for 1 yard gain to the USF39 (#29 J.Tchienchou).	
	9 (09:40) No Huddle-Shotgun #17 B.Brown pass incomplete short middle to #5 N.Wright thrown to USF42.	
	9 (09:42) No Huddle-Shotgun #17 B.Brown rush middle for 3 yards gain to the USF42, End Of Play.	
	2 (09:00) #36 A.Stokes punt 46 yards to the TLN12, out of bounds at TLN12.	
	5 plays, 17 yards, 01:41	
Fulane driv	ve starts at 08:56	
1-10 TLN1	2 (08:52) No Huddle-Shotgun #21 M.Hughes rush middle for 8 yards gain to the TLN20 (#20 B.Austin).	
2-2 TLN2	0 (08:17) No Huddle-Shotgun #21 M.Hughes rush middle for 16 yards gain to the TLN36 (#24 M.Harris), 1ST DOWN.	R4
	6 (07:37) No Huddle-Shotgun #10 D.Mensah pass complete short middle to #1 D.Fleming caught at TLN41, for 15 yards to	P5
	the USF49 (#6 J.Pettway), 1ST DOWN.	
I-10 USF4	9 (06:52) Shotgun #21 M.Hughes rush middle for 2 yards loss to the TLN49 (#14 M.Williams II; #0 D.Blue-Eli).	
	9 (06:11) No Huddle-Shotgun #10 D.Mensah pass complete short middle to #5 Y.Brown caught at USF34, for 25 yards to the	P6
	USF26 (#2 T.Ward), 1ST DOWN.	
1-10 USF2	6 (05:26) No Huddle-Shotgun #7 T.Thompson rush left for 11 yards gain to the USF15 (#32 J.Chenault), 1ST DOWN.	R7
1-10 USF1	5 (04:43) Shotgun #10 D.Mensah pass complete short right to #1 D.Fleming caught at USF01, for 15 yards to the USF00	P8
	TOUCHDOWN, clock 04:39, 1ST DOWN.	
USF0	3 #63 E.Head kick attempt good (H: #62 B.Busch, LS: #57 E.Hudak).	
	South Fla. 0, Tulane 14.	
	7 plays, 88 yards, 04:17	
	(04:39) #63 E.Head kickoff 65 yards to the USF00, Touchback.	
	drive starts at 04:39	
	5 (04:39) No Huddle-Shotgun #9 T.Keith rush middle for 1 yard gain to the USF26, End Of Play.	
2-9 USF2	6 (04:15) No Huddle-Shotgun #17 B.Brown pass incomplete short left to #2 A.Yaseen thrown to USF25 broken up by #35	
	M.Fobbs-White.	
3-9 USF2	6 (04:10) No Huddle-Shotgun #17 B.Brown pass complete short left to #38 S.Atkins caught at USF36, for 10 yards to the	P2
	USF36 (#21 J.Lewis), out of bounds, 1ST DOWN.	
1-10 USF3	6 (03:50) No Huddle-Shotgun #9 T.Keith rush middle for 4 yards gain to the USF40 (#13 T.Grubbs; #4 C.Rodgers).	
2-6 USF4	0 (03:35) No Huddle-Shotgun #17 B.Brown sacked for loss of 9 yards to the USF31 (#0 P.Jenkins).	
	(02:57) Timeout by USF.	
3-15 USF3	1 (02:57) No Huddle-Shotgun #17 B.Brown pass complete short middle to #2 A.Yaseen caught at USF30, for 5 yards to the	
	USF36 (#6 M.Robinson).	
4-10 USF3	6 (02:17) #36 A.Stokes punt 49 yards to the TLN15, TURNOVER ON DOWNS.	
	6 plays, 11 yards, 02:29	
Fulane driv	ve starts at 02:10	
	5 (02:10) Shotgun #24 T.Cornist rush middle for 3 yards gain to the TLN18 (#0 D.Blue-Eli).	
	(01:32) Shotgun #24 T.Cornist rush middle for 7 yards gain to the TLN25 (#20 B.Austin), 1ST DOWN.	R9
	5 (00:50) No Huddle-Shotgun #24 T.Cornist rush left for 1 yard gain to the TLN26 (#90 D.Hawthorne).	
	6 (00:15) No Huddle-Shotgun #10 D.Mensah pass complete short right to #4 M.Williams caught at TLN21, for 10 yards to the	P10
	TLN36 (#90 D.Hawthorne), out of bounds, 1ST DOWN.	
	······································	
	Time 1st Downs Conversions	
Summary	Score Poss R P X T 3rd 4td Rushing Passing Penal	ties
South Fla.	0 05:19 0 2 0 2 1-4 0-0 6-0 5-8-0-31 0-0	
Tulane	14 09:41 3 7 0 10 0-0 0-0 10-54 7-7-0-124 0-0	
		-





							USF				TLN	I	
							0				14		
							2				10		
							6-0				10-5	4	
							31				124		
							5-8-0				7-7-(C	
S-YAR	DS						14-31				17-17	78	
							0-0				0-0		
							0-0				0-0		
							0-0				0-0		
s							0-0				0-0		
							3-45.3				0-0.0	D	
							0-0				0-0		
							0-0				0-0		
							05:19				09:4	1	
							1 of 4				0 of	0	
;							0 of 0				0 of	0	
s							0-0				3-3		
SC)UTH F	FLA.						TUL	ANE				
No. C	Gain	Loss	Net T	D Lg	Avg	Rushing	No.	Gain	Loss	Net	TD	Lg	Av
2	5	0	5 () 4	2.5	Makhi Hughes	6	34	2	32	1	16	5.
1	1	0	1 () 1	1.0	Trey Cornist	3	11	0	11	0	7	3.
1	0	0	0 0) 0	0.0	Ty Thompson	1	11	0	11	0	11	11
2	3	9	-6 () 3	-3.0								
C-A-I	Yd	s TD) Lo	ng	Sack	Passing	C-A-I	١	/ds]	٢D	Long	g	Sack
5-8-0	31	0	1	0	1	Darian Mensah	7-7-0	1	124	1	35		0
TAR	No.	Yards	YAC	TD	Long	Receiving	TAR	No.	Yards	Y/	AC	TD	Lon
3	2	13	16	0	8	Dontae Fleming	3	3	40	2	:4	1	15
1	1	10	0	0	10	Yulkeith Brown	2	2	39	2	4	0	25
1	1	5	0	0	5	Alex Bauman	1	1	35	2	27	0	35
1	1	3	0	0	3	Mario Williams	1	1	10	1	5	0	10
No.	Yds	Avg	Long	In20	тв	Punting	No.	Yds	Avg	Lor	ng	In20	T
3	136	45.3	49	2	0								
No.	Y	/ards	TD	I	ong	Punt Returns	No.		Yards		TD	L	ong
No.	Ŷ	/ards	TD	ļ	ong	Kick Returns	No.		Yards		TD	L	.ong
UA-	A	Total	Sac	ks	TFL	Tackles	UA-A	4	Total		Sacks		TFL
3-0)	3	0.	0	0.0	Gerrod Henderson	1-1		2		0.0		0.0
1-1		2	0.	0	0.0	Tyler Grubbs	0-2		2		0.0		0.0
2-0)	2			0.0	Bailey Despanie	1-0		1		0.0		0.0
1-1		2	0.		0.5	Caleb Ransaw	1-0		1		0.0		0.0
y													V-
	s SC No. (2 1 1 2 C-A-I 5-8-0 TAR 3 1 1 1 1 1 No. 3 No. No. UA-J 3-0 1-1 2-0	SOUTH No. Gain 2 5 1 1 2 5 1 1 1 0 2 3 C-A-I Ydd 5-8-0 31 TAR No. 1 1	S S SOUTH FLA. No. Gain LOSS 2 5 0 0 2 5 0 0 1 0 2 3 9 0 2 3 5-8-0 31 3 2 1 10 1 10 5-8-0 31 0 1 5-8-0 31 0 1 1 1 3 2 1 1 3 2 13 45.3 No. Yards No. Yards No. Yards Mo. Yards 3-0 3 3-136 45.3 No. Yards 3-30 3 3-136 3 1-1 2 2-0 2	South FLA. No. Gain Loss Net Ti 2 5 0 5 0 1 1 0 1 0 2 5 0 5 0 1 1 0 1 0 2 3 9 -6 0 2 3 9 -6 0 5-8-0 31 0 1 0 5-8-0 31 0 1 1 1 1 10 0 1 1 5-8-0 31 0 1 1 1 1 1 10 0 1 1 1 3 2 133 16 1 1 1 1 1 1 3 0 1 1 1 1 1 1 1 1 1 1 1 1 1 1 <td>s SUTH FLA. No. Gain Loss Net TD Log 2 5 0 5 00 4 1 1 0 10 10 1 2 3 9 6 0 2 3 9 6 0 3 0 6 10 1 1 0 10 0 1 1 0 1 1 0 1 0 1 1 1 1 0 1 0</td> <td>s s s s s s s s s s s s s s</td> <td>s s S SUTT FLA. No. Gain Loss Net TD Lg Avg 2 5 0 5 0 4 2.5 1 1 0 1 0 1 1.0 1 0 0 1 0 1 1.0 1 0 0 0 0 0 0 0.0 2 3 9 -6 0 3 -3.0 C-A-I Yds TD Long Sack 5-8-0 31 0 10 1 TAR No. Yards YAC TD Long 3 2 13 16 0 8 1 1 1 0 0 10 1 TAR No. Yards YAC TD Long 3 2 13 16 0 8 1 1 1 3 0 10 1 TAR No. Yards YAC TD Long 3 2 13 16 0 8 1 1 3 0 0 0 10 1 TAR No. Yards YAC TD Long No. Yards Long 10 No. Yards Avg Long 10 No. Yards Avg Long 10 No. Yards Avg Long 10 No. Yards TD Long No. Yards Avg 0.0 0.0 NO. Yards Avg 0.0 0.0 NO. Yards Avg 0.0 0.0 NO. Yards Avg 0.0 NO. NO. NO. Bailey Despanie</td> <td>S.YARDS</td> <td>0 2 6-0 31 5-8-0 31 S-YARDS 14-31 0-0 0-0 0-0 0-0 0-0 0-0 s 0-10 s 0-10 s 0-10 s 0 s 0 s 0 s 0 s 0 s 0 s 0 s 0 s 0 s 0 s <td< td=""><td>0 2 6-0 31 31 5-8-0 S-YARDS 14-31 0-0 0-0 0-0 0-0 0-0 0-0 0-0 3-45.3 0-0 0-0 s 0-1 s 0-1 s 0-1 1 0 1 0 1 0 1 0 1 0 1 0 1 0 1 0 1 0 1</td><td>S.YARDS 14.31 0.0 S.YARDS 14.31 0.0 S.YARDS 14.31 0.0 S.YARDS 14.31 0.0 S.YARDS 0.0 0.0 S.YARDS 14.31 0.0 S.YARDS 0.0 0.0 S.YARDS 14.31 0.0 S.UTH FLA. 0.0 0.0 SOUTH FLA. 0.0 0.0 S.OCAAL Yos Yos Yos 1 0 1 0 1 0 2 3 9 -6 0 3 31 2 3 9 -6 3 31 0 11 1 0 10 1 11 0 11 2 3 9 -6 3 32 13 10 11 1 10 0 3 34 2 32 3 136 45.3 49</td><td>0 14 2 10 6-0 10.5 31 124 5-8-0 7-74 5-8-0 0-0 0-1 0 10 0 0 2 5 0 5 3 9 6 0 5 0 1 1.0 1</td><td>0 14 2 10 6-0 10-54 31 124 58-0 7.7-0 14-31 17-178 00 00 00 00 00 00 00 00 00 00 00 00 00 00 00 00 00 00 00 00 00 00 00 00 00 00 00 00 00 00 00 00 00 00 00 00 00 00 00 00 01 1 0 1 0 11 1 0 1 0 0 12 3 0 3 3 10 11 14 1 0 10 1 10 11 13 1 0</td></td<></td>	s SUTH FLA. No. Gain Loss Net TD Log 2 5 0 5 00 4 1 1 0 10 10 1 2 3 9 6 0 2 3 9 6 0 3 0 6 10 1 1 0 10 0 1 1 0 1 1 0 1 0 1 1 1 1 0 1 0	s s s s s s s s s s s s s s	s s S SUTT FLA. No. Gain Loss Net TD Lg Avg 2 5 0 5 0 4 2.5 1 1 0 1 0 1 1.0 1 0 0 1 0 1 1.0 1 0 0 0 0 0 0 0.0 2 3 9 -6 0 3 -3.0 C-A-I Yds TD Long Sack 5-8-0 31 0 10 1 TAR No. Yards YAC TD Long 3 2 13 16 0 8 1 1 1 0 0 10 1 TAR No. Yards YAC TD Long 3 2 13 16 0 8 1 1 1 3 0 10 1 TAR No. Yards YAC TD Long 3 2 13 16 0 8 1 1 3 0 0 0 10 1 TAR No. Yards YAC TD Long No. Yards Long 10 No. Yards Avg Long 10 No. Yards Avg Long 10 No. Yards Avg Long 10 No. Yards TD Long No. Yards Avg 0.0 0.0 NO. Yards Avg 0.0 0.0 NO. Yards Avg 0.0 0.0 NO. Yards Avg 0.0 NO. NO. NO. Bailey Despanie	S.YARDS	0 2 6-0 31 5-8-0 31 S-YARDS 14-31 0-0 0-0 0-0 0-0 0-0 0-0 s 0-10 s 0-10 s 0-10 s 0 s 0 s 0 s 0 s 0 s 0 s 0 s 0 s 0 s 0 s <td< td=""><td>0 2 6-0 31 31 5-8-0 S-YARDS 14-31 0-0 0-0 0-0 0-0 0-0 0-0 0-0 3-45.3 0-0 0-0 s 0-1 s 0-1 s 0-1 1 0 1 0 1 0 1 0 1 0 1 0 1 0 1 0 1 0 1</td><td>S.YARDS 14.31 0.0 S.YARDS 14.31 0.0 S.YARDS 14.31 0.0 S.YARDS 14.31 0.0 S.YARDS 0.0 0.0 S.YARDS 14.31 0.0 S.YARDS 0.0 0.0 S.YARDS 14.31 0.0 S.UTH FLA. 0.0 0.0 SOUTH FLA. 0.0 0.0 S.OCAAL Yos Yos Yos 1 0 1 0 1 0 2 3 9 -6 0 3 31 2 3 9 -6 3 31 0 11 1 0 10 1 11 0 11 2 3 9 -6 3 32 13 10 11 1 10 0 3 34 2 32 3 136 45.3 49</td><td>0 14 2 10 6-0 10.5 31 124 5-8-0 7-74 5-8-0 0-0 0-1 0 10 0 0 2 5 0 5 3 9 6 0 5 0 1 1.0 1</td><td>0 14 2 10 6-0 10-54 31 124 58-0 7.7-0 14-31 17-178 00 00 00 00 00 00 00 00 00 00 00 00 00 00 00 00 00 00 00 00 00 00 00 00 00 00 00 00 00 00 00 00 00 00 00 00 00 00 00 00 01 1 0 1 0 11 1 0 1 0 0 12 3 0 3 3 10 11 14 1 0 10 1 10 11 13 1 0</td></td<>	0 2 6-0 31 31 5-8-0 S-YARDS 14-31 0-0 0-0 0-0 0-0 0-0 0-0 0-0 3-45.3 0-0 0-0 s 0-1 s 0-1 s 0-1 1 0 1 0 1 0 1 0 1 0 1 0 1 0 1 0 1 0 1	S.YARDS 14.31 0.0 S.YARDS 14.31 0.0 S.YARDS 14.31 0.0 S.YARDS 14.31 0.0 S.YARDS 0.0 0.0 S.YARDS 14.31 0.0 S.YARDS 0.0 0.0 S.YARDS 14.31 0.0 S.UTH FLA. 0.0 0.0 SOUTH FLA. 0.0 0.0 S.OCAAL Yos Yos Yos 1 0 1 0 1 0 2 3 9 -6 0 3 31 2 3 9 -6 3 31 0 11 1 0 10 1 11 0 11 2 3 9 -6 3 32 13 10 11 1 10 0 3 34 2 32 3 136 45.3 49	0 14 2 10 6-0 10.5 31 124 5-8-0 7-74 5-8-0 0-0 0-1 0 10 0 0 2 5 0 5 3 9 6 0 5 0 1 1.0 1	0 14 2 10 6-0 10-54 31 124 58-0 7.7-0 14-31 17-178 00 00 00 00 00 00 00 00 00 00 00 00 00 00 00 00 00 00 00 00 00 00 00 00 00 00 00 00 00 00 00 00 00 00 00 00 00 00 00 00 01 1 0 1 0 11 1 0 1 0 0 12 3 0 3 3 10 11 14 1 0 10 1 10 11 13 1 0





2nd Quarter	
1-10 TLN36 (14:56) No Huddle #2 S.Clayton-Johnson rush left for 4 yards loss to the TLN32 (#4 J.Vaughn). 2-14 TLN32 (14:17) Shotgun #10 D.Mensah pass complete short middle to #5 Y.Brown caught at TLN43, for 16 yards to the TLN44	3 (#1 P11
B.Knox), 1ST DOWN.	·
1-10 TLN48 (13:37) No Huddle-Shotgun #10 D.Mensah pass complete short middle to #1 D.Fleming caught at USF45, for 18 yards the USF34 (#13 K.Banks), out of bounds, 1ST DOWN.	to P12
1-10 USF34 (12:56) No Huddle-Shotgun #21 M.Hughes rush middle for 3 yards loss to the USF37 (#90 D.Hawthorne). 2-13 USF37 (12:18) No Huddle-Shotgun #21 M.Hughes rush middle for 12 yards gain to the USF25 (#32 J.Chenault).	
3-1 USF25 (11:32) No Huddle-Shotgun #21 M.Hughes rush right for 1 yard gain to the USF24 (#2 T.Ward; #3 B.Gooden), 1ST DC	WN. R13
1-10 USF24 (10:51) No Huddle-Shotgun #21 M.Hughes rush middle for 2 yards gain to the USF22 (#90 D.Hawthorne; #6 J.Pettway 2-8 USF22 (10:07) Shotgun #21 M.Hughes rush right for 1 yard gain to the USF21 (#10 D.Augustin).).
3-7 USF21 (09:22) No Huddle-Shotgun #10 D.Mensah pass complete short right to #4 M.Williams caught at USF20, for 4 yards to USF17 (#2 T.Ward), out of bounds.	the
4-3 USF17 (08:49) #63 E.Head field goal attempt from 35 yards GOOD (H: #62 B.Busch, LS: #57 E.Hudak), clock 08:50.	
South Fla. 0, Tulane 17. 14 plays, 68 yards, 08:20	
(08:50) #63 E.Head kickoff 64 yards to the USF01 #9 T.Keith return 20 yards to the USF21 (#30 J.Moore).	
South Fla. drive starts at 08:45 1-10 USF21 (08:41) No Huddle-Shotgun #17 B.Brown pass incomplete short middle to #7 M.Brown-Stephens thrown to USF33.	
2-10 USF21 (08:39) No Huddle-Shotgun #8 K.Joiner rush middle for 3 yards loss to the USF18 (#35 M.Fobbs-White). 3-13 USF18 (08:12) No Huddle-Shotgun #17 B.Brown pass incomplete short right to #7 M.Brown-Stephens thrown to USF28 broke	nun
by #6 M.Robinson.	•
4-13 USF18 (08:08) #36 A.Stokes punt 61 yards to the TLN21 #1 D.Fleming return for loss of 10 yards to the TLN11 (#19 J.Smith). 3 plays, -3 yards, 00:42	
Tulane drive starts at 08:03 1-10 TLN11 (07:56) No Huddle-Shotgun #21 M.Hughes rush middle for 1 yard gain to the TLN12 (#7 J.Shuler).	
2-9 TLN12 (07:30) No Huddle-Shotgun #21 M.Hughes rush right for 1 yard loss to the TLN11 (#5 C.Berryhill).	
3-10 TLN11 (06:48) No Huddle-Shotgun #10 D.Mensah pass incomplete short right to #21 M.Hughes thrown to TLN13. 4-10 TLN11 (06:41) #49 W.Karoll punt 45 yards to the USF44 muffed by #38 S.Atkins at USF44, out of bounds at USF44.	
3 plays, 0 yards, 01:25	
South Fla. drive starts at 06:38 1-10 USF44 (06:38) No Huddle-Shotgun #17 B.Brown pass complete short left to #2 A.Yaseen caught at USF43, for 11 yards to the	e P3
TLN45 (#0 P.Jenkins), 1ST DOWN. 1-10 TLN45 (06:13) No Huddle-Shotgun #5 N.Wright rush middle for 8 yards gain to the TLN37 (#5 R.Pleasant; #23 K.Adams III).	
2-2 TLN37 (05:55) No Huddle-Shotgun #5 N.Wright rush middle for 11 yards gain to the TLN26 fumbled by #5 N.Wright at TLN32	
forced by #13 T.Grubbs recovered by TLN #5 R.Pleasant at TLN26, End Of Play. 3 plays, 30 yards, 00:44	
Tulane drive starts at 05:54 1-10 TLN26 (05:50) No Huddle-Shotgun #10 D.Mensah rush left for 0 yards to the TLN26 (#10 D.Augustin) PENALTY USF Holding	(#10 ¥14
D.Augustin) 10 yards from TLN26 to TLN36, 1ST DOWN. NO PLAY.	
1-10 TLN36 (05:31) No Huddle-Shotgun #10 D.Mensah pass incomplete short left to #5 Y.Brown thrown to TLN42 broken up by #1 D.Harris.	1
2-10 TLN36 (05:27) Shotgun #21 M.Hughes rush middle for 1 yard gain to the TLN37 (#11 D.Harris).	
3-9 TLN37 (04:52) Shotgun #10 D.Mensah rush middle for 10 yards gain to the TLN47 (#24 M.Harris; #30 I.Singleton), 1ST DOW #5 C.Berryhill injured on the play.	
1-10 TLN47 (04:24) No Huddle-Shotgun #10 D.Mensah pass complete deep left to #4 M.Williams caught at USF31, for 53 yards to USF00 TOUCHDOWN, clock 04:19, 1ST DOWN.	the P16
USF03 #63 E.Head kick attempt good (H: #62 B.Busch, LS: #57 E.Hudak).	
South Fla. 0, Tulane 24. 4 plays, 74 yards, 01:35	
(04:19) #63 E.Head kickoff 63 yards to the USF02 #8 K.Joiner return 22 yards to the USF24 (#44 M.Lunz) PENALTY L	ISF
Holding (#15 T.Kelly) 10 yards from USF24 to USF14. South Fla. drive starts at 04:13	
1-10 USF14 (04:13) No Huddle-Shotgun #17 B.Brown rush middle for 1 yard gain to the USF15 (#15 S.Howard). 2-9 USF15 (03:45) No Huddle-Shotgun #17 B.Brown pass complete short right to #38 S.Atkins caught at USF14, for 4 yards to the	
USF19 (#13 T.Grubbs), out of bounds.	
3-5 USF19 (03:14) No Huddle-Shotgun #17 B.Brown pass complete short right to #1 J.Hardeman caught at USF34, for 15 yards to USF34, out of bounds at USF34, 1ST DOWN.	o the P4
1-10 USF34 (02:53) No Huddle-Shotgun #9 T.Keith rush right for 4 yards gain to the USF38 (#7 C.Ransaw).	
2-6 USF38 (02:33) No Huddle-Shotgun #17 B.Brown sacked for loss of 9 yards to the USF29 (#92 G.Henderson), fumble by #17 B.Brown recovered by TLN #98 P.Petersen at USF29, End Of Play.	
5 plays, 15 yards, 01:48	
1-10 USF29 (02:21) No Huddle-Shotgun #7 T.Thompson rush left for 2 yards gain to the USF27 (#10 D.Augustin).	
(02:00) Timeout. 2-8 USF27 (01:56) No Huddle #10 D.Mensah pass complete deep left to #4 M.Williams caught at USF04, for 27 yards to the USF0	00 P17
TOUCHDOWN, clock 01:54, 1ST DOWN.	
USF03 #63 E.Head kick attempt good (H: #62 B.Busch, LS: #57 E.Hudak). South Fla. 0, Tulane 31.	
2 plays, 29 yards, 00:31	

POWERED BY genius sports

2 plays, 29 yards, 00:31 (01:54) #63 E.Head kickoff 65 yards to the USF00 fair catch by #9 T.Keith at USF00.

South Fla. drive starts at 01:54

1-10 USF25 (01:48) No Huddle-Shotgun #17 B.Brown pass complete short left to #2 A.Yaseen caught at USF31, for 9 yards to the USF34 (#7 C.Ransaw; #10 L.Tillery).



- 2-1 USF34 (01:24) No Huddle-Shotgun #17 B.Brown sacked for loss of 2 yards to the USF32 (#70 K.Hamilton, #93 E.Champaigne).
- 3-3 USF32 (01:04) No Huddle-Shotgun #17 B.Brown pass complete short middle to #80 J.Porter caught at USF34, for 7 yards to the P5 USF39 (#23 K.Adams III), 1ST DOWN.
- 1-10 USF39 No Huddle-Shotgun #17 B.Brown pass incomplete deep right to #7 M.Brown-Stephens thrown to TLN25.
- 2-10 USF39 No Huddle-Shotgun #17 B.Brown pass complete short middle to #2 A.Yaseen caught at TLN46, for 51 yards to the TLN10 P6 (#5 R.Pleasant), 1ST DOWN.
- 1-G TLN10 No Huddle-Shotgun #17 B.Brown rush middle for 10 yards gain to the TLN00 TOUCHDOWN, clock 00:34, 1ST DOWN. R7 TLN03 #39 J.Cannon kick attempt good (H: #16 R.Bolduc, LS: #95 G.Cates).

|--|

6 plays, 75 yards, 01:20 #25 N.Gramatica kickoff 65 yards to the TLN00, Touchback.

Tulane drive starts at 00:34

1-10 TLN25 Kneel down by #10 D.Mensah at TLN24 for loss of 1 yard.

1 plays, -1 yards, 00:34

		Time		1st D	owns		Conve	ersions			
Summary	Score	Poss	R	Р	Х	Т	3rd	4td	Rushing	Passing	Penalties
South Fla.	7	04:45	1	4	0	5	2-3	0-0	8-20	6-9-0-97	2-20
Tulane	17	10:15	2	4	1	7	2-4	0-0	12-21	5-7-0-118	0-0

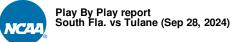




SECOND QUARTER									USF				TLN		
Score									7				17	-	
FIRST DOWNS									5				7		
RUSHES-YARDS (NET)	1								8-20				12-2	1	
PASSING YDS (NET)									97				118		
Passes Cmp-Att-Int									6-9-0				5-7-0)	
TOTAL OFFENSE PLA	YS-YAR	DS							17-117				19-13	9	
Fumble Returns-Yards									0-0				0-0		
Punt Returns-Yards									1-0				11()	
Kickoff Returns-Yards									2-42				0-0		
Interception Returns-Yar	ds								0-0				0-0		
Punts (Number-Avg)									1-61.0				1-45.	0	
Fumbles-Lost									3-2				0-0		
Penalties-Yards									2-20				0-0		
Possession Time									04:45				10:1	5	
Third-Down Conversions									2 of 3				2 of	4	
Fourth-Down Conversion	IS								0 of 0				0 of	0	
Red-Zone Scores-Chanc	es								1-1				0-0		
	S	олтн	FLA.							TULA	NE				
Rushing	No.	Gain	Loss	Net	TD	Lg	Avg	Rushing	No.	Gain	Loss	Net	TD	Lg	Avg
Nay'Quan Wright	2	19	0	19	0	11	9.5	Makhi Hughes	8	18	4	14	0	12	1.8
Ta'Ron Keith	1	4	0	4	0	4	4.0	Darian Mensah	1	10	0	10	0	10	10.0
Byrum Brown	4	11	11	0	1	10	0.0	Ty Thompson	1	2	0	2	0	2	2.0
Kelley Joiner	1	0	3	-3	0	0	-3.0	TEAM	1	0	1	-1	0	0	-1.0
Passing	C-A-I	Yc	is Ti	D	Long		Sack	Passing	C-A-	I Y	′ds	TD	Long	9	Sack
Byrum Brown	6-9-0	9	7 0		51		2	Darian Mensah	5-7-0) 1	18	2	53		0
Receiving	TAR	No.	Yards	YA	C .	TD	Long	Receiving	TAR	No.	Yard	s Y	AC	TD	Long
Abdur-Rahmaan Yaseen	3	3	71	5	1	0	51	Mario Williams	3	3	84	÷	38	2	53
Joshua Hardeman	1	1	15	0)	0	15	Dontae Fleming	1	1	18		11	0	18
Joshua Porter	1	1	7	5	5	0	7	Yulkeith Brown	2	1	16		5	0	16
Sean Atkins	1	1	4	5	5	0	4	Makhi Hughes	1	0	0		0	0	0
Punting	No.	Yds	Avg	Long	g l	In20	тв	Punting	No.	Yds	Avg	Lo	ng	In20	тв
Andrew Stokes	1	61	61.0	61		1	0	Will Karoll	1	45	45.0	4	5	0	0
Punt Returns	No.	•	Yards	т	D	L	ong	Punt Returns	No.		Yards		TD	L	.ong
Sean Atkins	1		0	(0		0	Dontae Fleming	1		-10		0		0
Kick Returns	No.	•	Yards	т	D	L	ong	Kick Returns	No.		Yards		TD	L	.ong
Kelley Joiner	1		22	(0		22								
Ta'Ron Keith	1		20	(0		20								
Tackles	UA-A	1	Total	S	acks		TFL	Tackles	UA-	A	Total		Sacks		TFL
D'Marco Augustin	2-0		2		0.0		0.0	Caleb Ransaw	1-1		2		0.0		0.0
Decarius Hawthorne	1-1		2		0.0		1.0	Kevin Adams III	1-1		2		0.0		0.0

Tavin Ward	1	1-1	2	0.0	0.0	Rayshawn Pleasant	1-1	2	0.0	0.0
Ben Knox	1	1-0	1	0.0	0.0	Tyler Grubbs	2-0	2	0.0	0.0
Qtr Time	Scoring Play									V-H
2nd 08:50	TLN - #63 E.Hea	d 35 yd FG,	14-68, 08:20)						0-3
2nd 04:19	TLN - #4 M.Willia	ams 53 yd pa	ass from #10	D.Mensah (#	63 E.Head kic	:k), 4-74, 01:35				0-10
2nd 01:54	TLN - #4 M.Willia	ams 27 yd pa	ass from #10	D.Mensah (#	63 E.Head kic	:k), 2-29, 00:31				0-17
2nd 00:34	USF - #17 B.Bro	wn 10 yd rus	sh (#39 J.Ca	nnon kick), 6-7	75, 01:20					7-17





3rd Quarter

Tulane drive	(15:00) #25 N. starts at 14:55		kickoff 65	yards to the) TLN00 #5	R.Pleasant	return 15 y	ards to the TLN	15 (#81 K.Singleton	J).
		ddle-Shotg	un #10 D.	Mensah pas	s complete	short right t	o #87 A.Ba	uman caught at	TLN12, for 1 yard I	oss to
2-11 TLN14			un #2 S.C	layton-Johns	son rush leʻ	it for 17 yard	ds gain to th	ie TLN31 (#12 T	.Byard), out of bou	nds, R18
1-10 TLN31 1-10 TLN45 2-8 TLN47 3-7 TLN48 4-7 TLN48	(13:34) No Hu (12:49) Shotgu (12:07) No Hu	ın #2 S.Cla ddle-Shotg ddle-Shotg	ayton-Johr un #21 M. un #10 D.	nson rush mi Hughes rusl Mensah pas to the USF2	ddle for 2 y h middle for s incomple 20 fair catch	ards gain to r 1 yard gair te deep left n by #38 S.A	the TLN47 to the TLN to #1 D.Fler	(#14 M.Williams I48 (#12 T.Byarc ming thrown to L	. (k	/N. R19
South Elo. d	rive starts at 1	.17		6	plays, 33 y	ards, 03:38				
	r ive starts at 1 1 (11:13) No Hu USF26 (#21 J.	ddle-Shotg	un #17 B.	Brown pass	complete s	hort right to	#38 S.Atkin	s caught at USF	25, for 6 yards to t	ne
3-2 USF28 1-10 USF35	(10:41) No Hu (10:25) No Hu (10:10) No Hu	ddle-Śhotg ddle-Shotg ddle-Shotg	un #5 N.W un #17 B.	Vright rush m Brown sacke	niddle for 7 ed for loss c	yards gain t of 8 yards to	o the USF3 the USF27	(#92 G.Henders	chou), 1ST DOWN. son).	R8
3-11 USF34	(09:10) No Hu Foul (#98 P.Pe	ddle-Shotg etersen) 15	un #17 B.	Brown sacke	ed for loss o	of 9 yards to	the USF25	32 B.Despanie) (#13 T.Grubbs)	PENALTY TLN Pe	rsonal X9
	injured on the p (08:54) No Hu		un #5 N W	Vriaht rush m	uiddle for 4	vards dain t	o the TI N4	7 (#91 D.Batiste)	
2-6 TLN47	(08:31) No Hu	ddle-Shotg	un #3 B.A	rchie sackec	for loss of	3 yards to t	he TLN50 (#98 P.Petersen)	•	
3-9 TLN50					omplete sh	ort right to #	7 M.Brown-	Stephens caugh	nt at TLN49, for 16	yards P10
1-10 TLN34	to the TLN34 ((07:33) No Hu Interference (#	ddle-Shotg	un #3 B.A	rchie pass ir					00 PENALTY TLN F	Pass X11
1-10 TLN19	(07:35) No Hu	ddle-Shotg	un #5 N.W	Vright rush m	hiddle for 0	yards to the	TLN19 (#1	3 T.Grubbs).		
2-10 TLN19								#13 T.Grubbs).	we to TLN10	
4-18 TLN27	(06:28) NO HU (06:28) #39 J.(Cannon fie	Id goal att	empt from 4	5 vards GC	OD (H: #16	R.Bolduc, L	n-Stephens thro _S: #95 G.Cates), clock 06:19.	
	x <i>t</i>			So	uth Fla. 10	, Tulane 31				
	(00 40) #05 N		1.1.1.00			vards, 04:58	3			
Tulane drive	(06:19) #25 N. starts at 06:19		KICKOTT 65	yards to the	; ILN00, I	оиспраск.				
	(06:19) No Hu #6 J.Pettway.		un #10 D.	Mensah pas	s incomple	te short mid	dla ta #07 A	Bauman throw		
		ddla-Shota							n to TLN32 broken	up by
3-5 TLN30	(05:34) Shotai					r 5 yards ga	in to the TL	N30 (#1 B.Knox)).	
		ın #10 D.Ñ	lensah pa			r 5 yards ga	in to the TL	N30 (#1 B.Knox)		
	(#1 B.Knox), 1	ın #10 D.Ñ ST DOWN	lensah pa:	ss complete	short midd	r 5 yards ga le to #1 D.F	in to the TL leming caug	N30 (#1 B.Knox pht at TLN33, for).	.N44 P20
1-10 TLN44 2-3 USF49	(#1 B.Knox), 1 (04:57) Shotgu D.Blue-Eli). (04:23) Shotgu	ın #10 D.Ñ ST DOWN ın #10 D.N ın #2 S.Cla	lensah pa: lensah pa: ayton-Johr	ss complete ss complete ison rush lef	short midd short left to t for 2 yard	r 5 yards ga le to #1 D.F 9 #83 B.Boh s gain to the	in to the TL eming caug anon caugh 9 USF47 (#2	N30 (#1 B.Knox) ght at TLN33, for t at TLN40, for 7 24 M.Harris).). ⁻ 14 yards to the TL 7 yards to the USF4	.N44 P20 I9 (#0
1-10 TLN44 2-3 USF49 3-1 USF47	(#1 B.Knox), 1 (04:57) Shotgu D.Blue-Eli). (04:23) Shotgu (03:41) Shotgu (03:01) Shotgu	ın #10 D.Ñ ST DOWN ın #10 D.M ın #2 S.Cla ın #7 T.Th ın #10 D.N	lensah pa: lensah pa: ayton-Johr ompson ru	ss complete ss complete ison rush lef ush left for 13	short midd short left to t for 2 yard 3 yards gail	r 5 yards ga le to #1 D.F 9 #83 B.Boh 9 gain to the 1 to the USF	in to the TL leming caug anon caugh 9 USF47 (#2 534 (#24 M.	N30 (#1 B.Knox ht at TLN33, for t at TLN40, for 7 24 M.Harris). Harris), 1ST DC). ⁻ 14 yards to the TL 7 yards to the USF4	.N44 P20 I9 (#0 R21
1-10 TLN44 2-3 USF49 3-1 USF47 1-10 USF34	(#1 B.Knox), 1 (04:57) Shotgi D.Blue-Eli). (04:23) Shotgi (03:41) Shotgi (03:01) Shotgi T.Ward), out o	ın #10 D.Ñ ST DOWN ın #10 D.№ ın #2 S.Cla ın #7 T.Th ın #10 D.№ f bounds.	lensah pa lensah pa ayton-Johr ompson ru lensah pa	ss complete ss complete nson rush lef ush left for 13 ss complete	short midd short left to t for 2 yard 3 yards gain short left to	5 yards ga le to #1 D.F #83 B.Boh s gain to the n to the USF #21 M.Hug	in to the TL leming caug anon caugh USF47 (#2 34 (#24 M. ghes caught	N30 (#1 B.Knox oht at TLN33, for t at TLN40, for 7 24 M.Harris). Harris), 1ST DC at USF41, for 8). 714 yards to the TL 7 yards to the USF4 WN.	N44 P20 I9 (#0 R21 6 (#2
1-10 TLN44 2-3 USF49 3-1 USF47 1-10 USF34 2-2 USF26 1-10 USF19	(#1 B.Knox), 1 (04:57) Shotgu D.Blue-Eli). (04:23) Shotgu (03:41) Shotgu (03:01) Shotgu T.Ward), out o (02:24) No Hu DOWN. (01:38) Shotgu (00:52) No Hu	In #10 D.Ñ ST DOWN In #10 D.M In #2 S.Cla In #7 T.Th In #10 D.M f bounds. ddle-Shotg In Tulane I ddle-Shotg	lensah pa: Iensah pa: ayton-Johr ompson ru Iensah pa: un #7 T.T rush middl un #10 D.	ss complete ss complete nson rush lef ush left for 13 ss complete hompson rus e for 7 yards	short midd short left to t for 2 yard 3 yards gaii short left to sh left for 7 s loss to the	r 5 yards ga le to #1 D.F #83 B.Boh s gain to the n to the USF #21 M.Hug yards gain	in to the TL leming caug anon caugh 9 USF47 (#2 734 (#24 M. lhes caught to the USF1 d Of Play.	N30 (#1 B.Knox ght at TLN33, for t at TLN40, for 24 M.Harris). Harris), 1ST DC at USF41, for 8 19 (#2 T.Ward),). 7 14 yards to the TL 7 yards to the USF4 WN. yards to the USF2	.N44 P20 I9 (#0 6 (#2 R21 R22
1-10 TLN44 2-3 USF49 3-1 USF47 1-10 USF34 2-2 USF26 1-10 USF19 2-17 USF26	(#1 B.Knox), 1 (04:57) Shotgu D.Blue-Eli). (04:23) Shotgu (03:41) Shotgu (03:01) Shotgu T.Ward), out o (02:24) No Hu DOWN. (01:38) Shotgu (00:52) No Hu USF16, out of	In #10 D.Ñ ST DOWN In #10 D.M In #2 S.Cla In #7 T.Th In #10 D.M f bounds. ddle-Shotg bounds at ddle-Shotg bounds at	lensah pa: lensah pa: ayton-Johr ompson ru lensah pa: un #7 T.T rush middl un #10 D. USF16. un #10 D.	ss complete ss complete uson rush lef ush left for 13 ss complete hompson rus e for 7 yards Mensah pas Mensah rusl	short midd short left to 3 yards gai short left to sh left for 7 s loss to the s complete h right for 7	5 yards ga le to #1 D.F #83 B.Boh s gain to the to the USF #21 M.Hug yards gain USF26, En short left to yards gain	in to the TL leming caug anon caugh USF47 (#2 734 (#24 M. hes caught to the USF1 d Of Play. #1 D.Flemi to the USF0	N30 (#1 B.Knox off at TLN33, for t at TLN40, for 24 M.Harris). Harris), 1ST DC at USF41, for 8 9 (#2 T.Ward), ing caught at US 09 (#4 J.Vaughn). 7 14 yards to the TL 7 yards to the USF4 WN. yards to the USF2 out of bounds, 1ST	N44 P20 I9 (#0 6 (#2 R21 R22 o the
1-10 TLN44 2-3 USF49 3-1 USF47 1-10 USF34 2-2 USF26 1-10 USF19 2-17 USF26	(#1 B.Knox), 1 (04:57) Shotgu D.Blue-Eli). (04:23) Shotgu (03:41) Shotgu (03:01) Shotgu T.Ward), out o (02:24) No Hu DOWN. (01:38) Shotgu (00:52) No Hu USF16, out of (00:16) No Hu	In #10 D.Ñ ST DOWN In #10 D.M In #2 S.Cla In #7 T.Th In #10 D.M f bounds. ddle-Shotg bounds at ddle-Shotg bounds at	lensah pa: lensah pa: ayton-Johr ompson ru lensah pa: un #7 T.T rush middl un #10 D. USF16. un #10 D.	ss complete ss complete uson rush lef ush left for 13 ss complete hompson rus e for 7 yards Mensah pas Mensah rusl	short midd short left to 3 yards gai short left to sh left for 7 s loss to the s complete h right for 7 eview - "Firs	5 yards ga le to #1 D.F #83 B.Boh s gain to the to the USF #21 M.Hug yards gain USF26, En short left to yards gain	in to the TL leming caug anon caugh USF47 (#2 734 (#24 M. hes caught to the USF1 d Of Play. #1 D.Flemi to the USF0 .AY STAND	N30 (#1 B.Knox off at TLN33, for t at TLN40, for 24 M.Harris). Harris), 1ST DC at USF41, for 8 9 (#2 T.Ward), ing caught at US 09 (#4 J.Vaughn). 7 14 yards to the TL 7 yards to the USF4 WN. yards to the USF2 out of bounds, 1ST SF17, for 10 yards t	N44 P20 I9 (#0 6 (#2 R21 R22 o the
1-10 TLN44 2-3 USF49 3-1 USF47 1-10 USF34 2-2 USF26 1-10 USF19 2-17 USF26 3-7 USF16 Summary	(#1 B.Knox), 1 (04:57) Shotgu D.Blue-Eli). (04:23) Shotgu (03:41) Shotgu (03:01) Shotgu T.Ward), out o (02:24) No Hu DOWN. (01:38) Shotgu (00:52) No Hu USF16, out of (00:16) No Hu	In #10 D.Ñ ST DOWN In #10 D.M In #2 S.Cla In #7 T.Th In #10 D.M f bounds. ddle-Shotg bounds at ddle-Shotg bounds at ddle-Shotg revious pla Time Poss	lensah pa: lensah pa: ayton-Johr ompson ru lensah pa: un #7 T.T rush middl un #10 D. USF16. un #10 D.	ss complete ss complete ush left for 13 ss complete hompson rus Mensah pas Mensah rusl automatic re 1st Downs P X	short midd short left to 3 yards gain short left to sh left for 7 s loss to the s complete h right for 7 eview - "Firs	s 5 yards ga le to #1 D.Fl #83 B.Boh s gain to the to the USF #21 M.Hug yards gain USF26, En short left to yards gain st down". PL Conve 3rd	in to the TL eming caug anon caugh USF47 (#2 34 (#24 M. hes caught to the USF1 d Of Play. #1 D.Flemi to the USF(AY STAND rsions 4td	N30 (#1 B.Knox off at TLN33, for t at TLN40, for 24 M.Harris). Harris), 1ST DC at USF41, for 8 9 (#2 T.Ward), ing caught at US 09 (#4 J.Vaughn). 14 yards to the TL 7 yards to the USF4 WN. yards to the USF2 out of bounds, 1ST SF17, for 10 yards t), out of bounds, 1S Passing	N44 P20 19 (#0 6 (#2 R21 R22 0 the ST R23 Penalties
1-10 TLN44 2-3 USF49 3-1 USF47 1-10 USF34 2-2 USF26 1-10 USF19 2-17 USF26 3-7 USF16	(#1 B.Knox), 1 (04:57) Shotgu D.Blue-Eli). (04:23) Shotgu (03:41) Shotgu (03:01) Shotgu T.Ward), out o (02:24) No Hu DOWN. (01:38) Shotgu (00:52) No Hu USF16, out of (00:16) No Hu DOWN. The pu	In #10 D.Ñ ST DOWN In #10 D.M In #2 S.Cla In #7 T.Th In #10 D.M f bounds. ddle-Shotg bounds at ddle-Shotg bounds at ddle-Shotg revious pla	lensah pa: Jensah pa: ompson ru lensah pa: un #7 T.T rush middl un #10 D. USF 16. un #10 D. y is under	ss complete ss complete ush left for 13 ss complete hompson rus e for 7 yards Mensah pas Mensah rus automatic re	short midd short left to 3 yards gain short left to sh left for 7 s loss to the s complete h right for 7 eview - "Firs	5 yards ga le to #1 D.F #83 B.Boh s gain to the to the USF #21 M.Hug yards gain USF26, En short left to yards gain st down". PL Conve	in to the TL leming caug anon caugh USF47 (#2 34 (#24 M. hes caught to the USF1 d Of Play. #1 D.Flemi to the USF0 AY STAND	N30 (#1 B.Knox off at TLN33, for at TLN40, for 7 A M.Harris). Harris), 1ST DC at USF41, for 8 9 (#2 T.Ward), ing caught at US 9 (#4 J.Vaughn S.). 7 4 yards to the TL 7 yards to the USF4 WN. yards to the USF2 out of bounds, 1ST SF17, for 10 yards t), out of bounds, 15	N44 P20 I9 (#0 6 (#2 R21 R22 o the ST R23



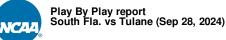


THIRD QUARTER								U	SF				TLN		
Score									3				0		
FIRST DOWNS									4				6		
RUSHES-YARDS (NET))							8	-1				10-61		
PASSING YDS (NET)								2	22				38		
Passes Cmp-Att-Int								2-	3-0				5-7-0		
TOTAL OFFENSE PLA	YS-YAR	DS						11	-23				17-99		
Fumble Returns-Yards								0	-0				0-0		
Punt Returns-Yards								0	-0				0-0		
Kickoff Returns-Yards								0	-0				1-15		
Interception Returns-Yar	rds							0	-0				0-0		
Punts (Number-Avg)								0-	0.0				1-32.0)	
Fumbles-Lost								0	-0				1-0		
Penalties-Yards								0	-0				2-30		
Possession Time								04	:58				10:02		
Third-Down Conversions	;							2 (of 3				3 of 4		
Fourth-Down Conversion	າຣ							0 0	of 0				0 of 0		
Red-Zone Scores-Chance	ces							1	-1				1-1		
	SC	DUTH	FLA.							TULAI	NE				
Rushing	No.	Gain	Loss	Net	TD	Lg	Avg	Rushing	No.	Gain	Loss	Net	TD	Lg	Avg
Nay'Quan Wright	4	18	0	18	0	7	4.5	Shaadie Clayton-Johns	on 4	35	0	35	0	17	8.8
Byrum Brown	2	2	8	-6	0	2	-3.0	Ty Thompson	2	20	0	20	0	13	10.0
Bryce Archie	2	0	11	-11	0	0	-5.5	Darian Mensah	1	7	0	7	0	7	7.0
								Makhi Hughes	2	6	0	6	0	5	3.0
Passing	C-A-I	Yd	ls T	D	Long	I	Sack	Passing	C-A-I	Yc	ls TI	C	Long		Sack
Bryce Archie	1-2-0	16	6 C)	16		2	Darian Mensah	5-7-0	38	з О		14		0
Byrum Brown	1-1-0	6	C)	6		1								
Receiving	TAR	No.	Yards	5 Y.	AC	TD	Long	Receiving	TAR	No.	Yards	YA	C 1	D	Long
Michael Brown-Stephens	s 2	1	16	1	15	0	16	Dontae Fleming	3	2	24	12	2	0	14
Sean Atkins	1	1	6		1	0	6	Makhi Hughes	1	1	8	15	5	0	8
								Bryce Bohanon	1	1	7	11		0	7
								Alex Bauman	2	1	-1	2		0	0
Punting	No.	Yds	Avg	Lon	g	In20	тв	Punting	No.	Yds	Avg	Lon	g	In20	ТВ
								Will Karoll	1	32	32.0	32		0	0
Punt Returns	No.	١	/ards	٦	ГD	L	.ong	Punt Returns	No.	,	Y ards	Т	D	L	ong
Kick Returns	No.	Y	/ards	٦	٢D	L	.ong	Kick Returns	No.	`	Y ards	Т	D	L	ong
								Rayshawn Pleasant	1		15		0		15
Tackles	UA-A		Total	5	Sacks		TFL	Tackles	UA-A	4	Total	S	acks		TFL
Mac Harris	3-0		3		0.0		0.0	Parker Petersen	2-0		2		1.0		1.0
Ben Knox	2-0		2		0.0		0.0	Tyler Grubbs	2-0		2		1.0		1.0
Tavin Ward	2-0		2		0.0		0.0	Bailey Despanie	1-0		1		0.0		0.0
Tawfiq Byard	2-0		2		0.0		0.0	Deshaun Batiste	1-0		1		0.0		0.0
Qtr Time Scoring Pla	ay														V-H

3rd 06:19 USF - #39 J.Cannon 45 yd FG, 12-53, 04:58

3-0





4th Quarter

1-G USF09 (15:00) No Huddle-Shotgun #21 M.Hughes rush left for 9 yards gain to the USF00 TOUCHDOWN, clock 14:54. USF03 #63 E.Head kick attempt good (H: #62 B.Busch, LS: #57 E.Hudak).

	USF03	#63 E.Head kick attempt good (H: #62 B.Busch, LS: #57 E.Hudak).										
		South Fla. 10, Tulane 38.										
		12 plays, 75 yards, 06:25										
		(14:54) #63 E.Head kickoff 65 yards to the USF00, Touchback.										
Court	h Elo dr	ive starts at 14:54										
		(14:54) No Huddle-Shotgun #3 B.Archie pass incomplete short middle to #38 S.Atkins thrown to USF40.										
2-10	USF25	(14:45) No Huddle-Shotgun #3 B.Archie pass complete short left to #1 J.Hardeman caught at USF27, for 8 yards to the										
		USF33 (#8 J.Edwards).										
3-2	USE33	(14:23) No Huddle-Shotgun #3 B.Archie pass complete short right to #7 M.Brown-Stephens caught at USF37, for 9 yards	P12									
02	00100	to the USF42 (#5 R.Pleasant), 1ST DOWN.	112									
4 4 0												
		(14:04) No Huddle-Shotgun #9 T.Keith rush middle for 1 yard gain to the USF43 (#45 A.Huntington).										
2-9		(13:57) No Huddle-Shotgun #3 B.Archie pass incomplete deep right to #80 J.Porter thrown to TLN30.										
3-9	USF43	(13:48) No Huddle-Shotgun #3 B.Archie pass complete short right to #80 J.Porter caught at TLN49, for 8 yards to the										
		TLN49 (#35 M.Fobbs-White).										
4-1		(12:56) No Huddle-Shotgun #9 T.Keith rush middle for 0 yards to the TLN49 (#7 C.Ransaw), TURNOVER ON DOWNS.										
4-1	ILIN49											
		The previous play is under automatic review - "Short of the line to gain". PLAY STANDS.										
		7 plays, 26 yards, 01:58										
Tulane drive starts at 12:56												
1-10	TI N49	(12:51) No Huddle #10 D.Mensah pass complete short right to #1 D.Fleming caught at USF43, for 46 yards to the USF05	PX25									
1 10	I EINHO	(#20 B.Austin), out of bounds, 1ST DOWN, PENALTY USF Personal Foul (#1 B.Knox) 3 yards from USF05 to USF02, 1ST	I XLO									
		DOWN.										
1-G		(12:27) Shotgun #24 T.Cornist rush right for 2 yards gain to the USF00 TOUCHDOWN, clock 12:28.										
	USF03	#63 E.Head kick attempt good (H: #62 B.Busch, LS: #57 E.Hudak) PENALTY USF Running Into The Kicker declined.										
		South Fla. 10, Tulane 45.										
		2 plays, 51 yards, 00:28										
		(12:28) #63 E.Head kickoff 65 yards to the USF00, Touchback.										
Sout	h Fla. dr	ive starts at 12:28										
1-10	USF25	(12:23) No Huddle-Shotgun #3 B.Archie pass incomplete short left to #2 A.Yaseen thrown to USF29.										
		(12:20) No Huddle-Shotgun #3 B.Archie pass incomplete deep right to #81 K.Singleton thrown to TLN35.										
2-10		(12:20) No Huddle Chotsun #0 D. Archie pass incomplete deep right to #0 Nongen through to 12140.										
3-10	USF25	(12:14) No Huddle-Shotgun #3 B.Archie pass incomplete short left to #2 A.Yaseen thrown to USF40.										
4-10	USF25	(12:07) #36 A.Stokes punt 35 yards to the TLN40, out of bounds at TLN40.										
		3 plays, 0 yards, 00:23										
Tulane drive starts at 12:05												
1-10	TI N40	(11:58) No Huddle-Shotgun #24 T.Cornist rush middle for 11 yards gain to the USF49 (#5 C.Berryhill), 1ST DOWN.	R26									
		(11:18) No Huddle-Shotgun #7 T.Thompson rush right for 2 yards gain to the USF47 (#50 D.Exume).	1120									
1-10	05549	(11.18) No Huddle-Shotgun #71.1 nompson rush right for 2 yards gain to the USF47 (#50 D.Exume).										
	USF47	(10:34) No Huddle-Shotgun #24 T.Cornist rush middle for 1 yard gain to the USF46 (#9 A.Brown-Bunkley).										
3-7	USF46	(09:50) Shotgun #20 A.Barnes III rush right for 10 yards gain to the USF36 (#17 R.Hill), 1ST DOWN.	R27									
1-10		(09:04) No Huddle-Shotgun #20 A.Barnes III rush middle for 4 yards gain to the USF32 (#50 D.Exume; #4 J.Vaughn).										
		(08:22) Timeout by TLN.										
0.6												
2-6	03532	(08:16) Shotgun #7 T.Thompson pass complete short right to #85 A.Miller Jr. caught at USF32, for 4 yards to the USF28										
		(#4 J.Vaughn).										
3-2	USF28	(07:43) Shotgun #20 A.Barnes III rush middle for 2 yards gain to the USF26 (#3 B.Gooden), 1ST DOWN.	R28									
1-10	USF26	(07:01) PENĂLTY TLN False Start (#74 L.Cannon) 5 yards from USF26 to USF31. NO PLÁY.										
	USF31	(06:43) No Huddle-Shotgun #20 A.Barnes III rush middle for 4 yards gain to the USF27 (#17 R.Hill).										
2-11	USF2/	(06:01) No Huddle-Shotgun #24 T.Cornist rush middle for 1 yard gain to the USF26 (#8 D.Gordon IV).										
3-10	USF26	(05:19) Shotgun #10 D.Mensah pass incomplete deep left to #1 D.Fleming thrown to USF00 PENALTY USF Pass	X29									
		Interference (#32 J.Chenault) 15 yards from USF26 to USF11, 1ST DOWN. NO PLAY.										
1-10	USF11	(05:14) Shotgun #20 A.Barnes III rush right for 6 yards gain (6) to the USF05 (#17 R.Hill) PENALTY TLN Holding (#58										
		C.Thomas) 10 vards from USF05 to USF15.										
1 1/												
1-14		(04:29) Shotgun #20 A.Barnes III rush left for 3 yards gain to the USF12 (#8 D.Gordon IV).										
	USF12	(03:59) Shotgun #20 A.Barnes III rush middle for 7 yards gain to the USF05 (#44 J.Williams; #3 B.Gooden).	-									
3-4	USF05	(03:11) Shotgun #7 T.Thompson rush left for 4 yards gain to the USF01 (#5 C.Berryhill), 1ST DOWN.	R30									
1-G	USF01	(02:26) #7 T.Thompson rush middle for 0 yards to the USF01 (#3 B.Gooden).										
		njured on the play.										
<i>"</i> + 0.	auginin	(02:00) Timeout.										
~ ~												
		Kneel down by #7 T.Thompson at USF02 for loss of 1 yard.										
3-G	USF02	Kneel down by #7 T.Thompson at USF03 for loss of 1 yard.										
4-G	USF03	Kneel down by #7 T.Thompson at USF05 for loss of 2 yards, TURNOVER ON DOWNS.										
		17 plays, 55 yards, 11:29										
South	h Fla dr	ive starts at 00:36										
1-10 USF05 (00:32) No Huddle-Shotgun #23 Y.Young rush middle for 4 yards gain to the USF09 (#95 A.Friloux).												
		1 plays, 4 yards, 00:36										

		Time Ist Downs						ersions				
Summary	Score	Poss	R	Р	Х	т	3rd	4td	Rushing	Passing	Penalties	
South Fla.	0	02:57	0	1	0	1	1-3	0-1	3-5	3-8-0-25	2-18	
Tulane	14	12:03	4	1	2	7	3-4	0-1	18-62	2-2-0-50	2-15	





FOURTH QUARTER									USF				TLN	1		
Score									0				14			
FIRST DOWNS									1				7			
RUSHES-YARDS (NET)								3-5				18-6	2		
PASSING YDS (NET)									25				50			
Passes Cmp-Att-Int									3-8-0				2-2-(0		
TOTAL OFFENSE PLA	YS-YAR	DS							11-30				20-11	2		
Fumble Returns-Yards									0-0				0-0			
Punt Returns-Yards									0-0				0-0			
Kickoff Returns-Yards									0-0				0-0			
Interception Returns-Ya	rds								0-0				0-0			
Punts (Number-Avg)									1-35.0				0-0.0	0		
Fumbles-Lost									0-0			0-0				
Penalties-Yards									2-18				2-15	5		
Possession Time									02:57				12:0	3		
Third-Down Conversions	6								1 of 3				3 of	4		
Fourth-Down Conversion	าร								0 of 1				0 of	1		
Red-Zone Scores-Chan	ces								0-0				1-2			
	S	оитн	FLA.							TULA	NE					
Rushing	No.	Gain	Loss	Net	TD	Lg	Avg	Rushing	No.	Gain	Loss	Net	TD	Lg	Α	
Yasias Young	1	4	0	4	0	4	4.0	Arnold Barnes III	7	36	0	36	0	10	5	
Ta'Ron Keith	2	1	0	1	0	1	0.5	Trey Cornist	4	15	0	15	1	11	3	
								Makhi Hughes	1	9	0	9	1	9	9	
								Ty Thompson	3	6	0	6	0	4	2	
Passing	C-A-I	Y	ds T	D	Lon	g	Sack	Passing	C-A-I	Y	ds	TD	Long	g	Sac	
Bryce Archie	3-8-0	2	25	0	9		0	Darian Mensah	1-1-0	4	46	0	46		0	
								Ty Thompson	1-1-0		4	0	4		0	
Receiving	TAR	No.	. Yard	s Y	AC	TD	Long	Receiving	TAR	No.	Yard	s Y	AC	TD	Lor	
Michael Brown-Stephen	s 1	1	9		5	0	9	Dontae Fleming	1	1	46	3	88	0	46	
Joshua Hardeman	1	1	8		6	0	8	Anthony Miller Jr.	1	1	4		4	0	4	
Joshua Porter	2	1	8		0	0	8									
Sean Atkins	1	0	0		0	0	0									
Punting	No.	Yds	Avg	Lo	ng	In20	ТВ	Punting	No.	Yds	Avg	Lo	ng	In20	٦	
Andrew Stokes	1	35	35.0	3	5	0	0									
Punt Returns	No.		Yards		TD	L	ong	Punt Returns	No.		Yards		TD	L	ong	
Kick Returns	No.	No. Yards		TD		L	ong	Kick Returns	No.		Yards		TD		Long	
Tackles	UA-A	UA-A Total		Sacks		;	TFL	Tackles	UA-A		Total		Sacks		s TFL	
Bernard Gooden	2-1		3		0.0		0.0	Adin Huntington	1-0		1		0.0		0.0	
Rodney Hill	3-0		3		0.0		0.0	Adonis Friloux	1-0		1		0.0		0.0	
Caqavouis Berryhill	2-0		2		0.0		0.0	Caleb Ransaw	1-0		1		0.0	0.0		
Dinellson Exume	1-1		2		0.0		0.0	Johnathan Edwards	1-0		1		0.0		0.0	
Qtr Time Scoring Pl															v	
			1 (1100		مطارئه	k) 10	75 06:05								0	
4th 14:54 TLN - #21 M	/ Hugho	hv P a	ruch (#6%													

