

SCORE BY QUARTERS

Team	1st	2nd	3rd	4th	Total
Arizona	7	0	3	9	19
BYU	0	14	13	14	41

SCORING SUMMARY

Qtr	Time	Scoring Play	V-H
1st	03:27	ZONA - #5 M.Lemonious-Craig 14 yd pass from #11 N.Fifita (#33 T.Loop kick), 11-95, 04:52	7-0
2nd	13:30	BYU - #11 P.Kingston 20 yd pass from #12 J.Retzlaff (#44 W.Ferrin kick), 10-75, 04:57	7-7
2nd	06:30	BYU - #27 L.Martin 33 yd pass from #11 P.Kingston (#44 W.Ferrin kick), 7-99, 03:40	7-14
3rd	14:50	BYU - #2 C.Roberts 9 yd pass from #12 J.Retzlaff (#44 W.Ferrin kick), 1-9, 00:05	7-21
3rd	13:11	BYU - #44 W.Ferrin 33 yd FG, 4-0, 00:57	7-24
3rd	06:12	ZONA - #33 T.Loop 47 yd FG, 8-22, 03:40	10-24
3rd	01:47	BYU - #44 W.Ferrin 39 yd FG, 10-54, 04:25	10-27
4th	09:02	ZONA - #33 T.Loop 21 yd FG, 18-72, 07:45	13-27
4th	05:38	BYU - #27 L.Martin 1 yd rush (#44 W.Ferrin kick), 6-75, 03:24	13-34
4th	02:58	ZONA - #7 Q.Conley 2 yd rush (#5 M.Lemonious-Craig pass from #11 N.Fifita failed), 10-75, 02:40	19-34
4th	01:02	BYU - #16 I.Glasker 21 yd interception return (#44 W.Ferrin kick), 00:30	19-41

TIME DETAILS

Kickoff time: 02:05 PM End of Game: 05:35 PM Total elapsed: 03:30


OFFICIALS

Referee: Mike McCabe Umpire: Brandon Wood Linesman: John Braun Line judge: Kelly Deterding Back judge: Christopher Alston Field judge: Dion Spenard Side judge: James Murphy Center judge: Corey Long Replay Official: Richard Brown

WEATHER

Weather: Sunny 78 F Wind: South East 5 mph





FULL GAME

ARIZONA

RUSHING		No.	Gain	Loss	Net	TC) Lį	g Avg
Kedrick Reescano		9	48	0	48	0	14	4 5.3
Quali Conley		13	42	3	39	1	1;	3 3.0
Noah Fifita		7	37	13	24	0	12	2 3.4
Kayden Luke		2	6	2	4	0	6	2.0
TEAM		1	0	1	-1	0	0	-1.0
	Totals:	32	133	19	114	1	14	4 3.6
PASSING	·	c	-A-I	Yds	TD	Lo	ong	Sack
Noah Fifita		26-	52-3	275	1	;	39	1
	Totals:	26-	52-3	275	1	:	39	1
RECEIVING		TAF	R No.	Yard	s Y	AC	TD	Long
Tetairoa McMillan		9	5	78		7	0	39
Montana Lemonious-Craig		7	5	43	2	21	1	16
Quali Conley		6	4	29	3	30	0	13
Keyan Burnett		6	3	34	1	5	0	15
Reymello Murphy		3	2	38	1	9	0	25
Jeremiah Patterson		4	2	28	1	2	0	17
Kedrick Reescano		3	2	11		9	0	7
Sam Olson		5	1	6		2	0	6
Devin Hyatt		3	1	5		2	0	5
Chris Hunter		4	1	3		4	0	3
	Totals:	50	26	275	1	21	1	39
PUNTING		No.	Yds	a Avg	Lo	na	In2) ТВ

PUNTING			NO.	Yas	Avg	LO	ng	In20	IB
Michael Salgado-Medina			1	36	36.0	3	6	1	0
	Tot	als:	1	36	36.0	3	6	1	0
RETURNS Punt		t	Kickoff Interce					pt	
	No	Yds	Lg	No	Yds	Lg	No	Yds	Lg
Jeremiah Patterson	1	12	12	0	0	0	0	0	0
Totals:	1	12	12	0	0	0	0	0	0

FIELD GOALS	Qtr	Tim	e	Dist	R	esult
Tyler Loop	3rd	06:1	12	47	G	OOD
Tyler Loop	4th	09:0)2	21	G	OOD
KICKOFFS	No.	Yard	S	Avg	тв	OB
Tyler Loop	4	260		65.0	4	0
ALL-PURPOSE	Rush	Rcv	KR	PR	IR	Total
Tetairoa McMillan	0	78	0	0	0	78
Quali Conley	39	29	0	0	0	68
Kedrick Reescano	48	11	0	0	0	59
Montana Lemonious-Craig	0	43	0	0	0	43
FUMBLES		-				

Arizona - Noah Fifita 1-1 BYU - Hinckley Ropati 1-1

BYU

RUSHING			No.	Gai	in I	Loss	Net	T	D	Lg	Avg
Hinckley Ropati			9	65	5	0	65	0)	15	7.2
LJ Martin			11	52	2	3	49	1		16	4.5
Jake Retzlaff			6	29)	1	28	C)	16	4.7
Keelan Marion			1	5		0	5	C)	5	5.0
	Tota	ls:	27	15	1	4	147	' 1	l	16	5.4
PASSING			С	-A-I		Yds	TD	L	on	g	Sack
Jake Retzlaff			18	-32-(0	218	2		38		0
Parker Kingston			1.	-1-0		33	1		33		0
	Tot	als:	19	-33-(0	251	3		38		0
RECEIVING			TAI	RN	lo.	Yard	s Y	AC	Т	D	Long
Darius Lassiter			11		5	86		31		0	38
Chase Roberts			6		5	61		28		1	17
LJ Martin			3		3	46		13		1	33
Keanu Hill			3		3	29		20		0	16
Parker Kingston			2		1	20		0		1	20
Keelan Marion			2		1	11		2		0	11
Ryner Swanson			2		1	-2		1		0	0
Miles Davis			1		0	0		0		0	0
Mason Fakahua			1		0	0		0		0	0
Jojo Phillips			1		0	0		0		0	0
Mata'ava Ta'ase			1		0	0		0		0	0
	Tot	als:	33		19	251		95		3	38
PUNTING			No.	Y	′ds	Avg	L	ong	I	n20	ТВ
Sam Vander Haar			3	1	26	42.0		49		2	0
	Tot	als:	3	1	26	42.0		49		2	0
RETURNS		Pur	nt		I	Kickof	f		In	terc	ept
	No	Yd	s L	g I	No	Yds	Lg	Ν	0	Yds	s Lg
Tanner Wall	0	0	C		0	0	0	1		0	0
Jakob Robinson	0	0	C)	0	0	0	1		3	3
Isaiah Glasker	0	0	C)	0	0	0	1		21	21
						-			2		21
Totals:	0	0	0		0	0	0	3	'	24 Po	
Totals: FIELD GOALS	0	0	Q	r	Т	ime	D	ist	, i	Re	sult
Totals: FIELD GOALS Will Ferrin	0	0	Qt Qt	r d	T	ime 3:11		i st 33		Re GC	sult DOD
Totals: FIELD GOALS Will Ferrin Will Ferrin	0	0	Qt Qt 3r 3r	r d d	T 1: 0	ime 3:11 1:47		i st 33 39		Re GC GC	sult DOD DOD
Totals: FIELD GOALS Will Ferrin Will Ferrin KICKOFFS	0	0	Qt Qt 3r 3r No	r d d	T 1: 0' Ya	ime 3:11 1:47 rds	D ; ; Av	ist 33 39 9	T	Re GC GC B	sult DOD DOD OD
Totals: FIELD GOALS Will Ferrin Will Ferrin	0	0	Qt Qt 3r 3r	r d d	T 1: 0' Ya	ime 3:11 1:47 rds 03	D ; ; Av 62	ist 33 39 9	T	Re GC GC В	sult DOD DOD OB 1
Totals: FIELD GOALS Will Ferrin Will Ferrin KICKOFFS Will Ferrin	0	0	C Qt 3r 3r No 8	r d d sh	T 13 07 Ya 50	ime 3:11 1:47 rds 03 v KF	D () () () () () () () () () () () () ()	ist 33 39 g .9	T	Re GC GC В	sult DOD DOD OD
Totals: FIELD GOALS Will Ferrin Will Ferrin KICKOFFS Will Ferrin ALL-PURPOSE	0	0	Qt Qt 3r 3r No 8 Ru	r d d sh	T 13 0 Ya 50 Rc	ime 3:11 1:47 rds 03 v KF 6 0	0 3 4v 62 8	ist 33 39 g .9 PR	T (Re GC GC B 3 R	sult DOD DOD OB 1 Total
Totals: FIELD GOALS Will Ferrin Will Ferrin KICKOFFS Will Ferrin ALL-PURPOSE LJ Martin	0	0	0 Qt 3r 3r No 8 Ru 49	r d d sh	T 1: 0 Ya 50 Rc 46	ime 3:11 1:47 rds 03 v KF 5 0 6 0	D 4 62 R H	ist 33 39 9 .9 9 PR 0	T () () ()	Re GC GC В а	sult DOD DOD OD 0B 1 Total 95





Runing89Passing1511Pensity22Penty22Pert VARDS RUSHINO114147Rushing Netments3.65.4Average Per Rush3.65.4Rushing Touchdoma11Yadis Cano Rushing133151Yadis Cano Rushing194Net YARDS PASSING275251Completions-Attemptish5.37.6Average Per Rutimplish5.37.6Average Per Rutimplish5.37.6Average Per Rutimplish3.8386Total OfEnese Rays4.66.6Passing Touchdows11Total OFENE VADS389388Total OfEnese Rays4.66.6Paratigs Touchdows1.11.1Pentiles: Number Vast1.33.12Passing Touchdows1.33.12Passing Touchdows1.33.12Passing Touchdows1.11.1Passing Touchdows1.11.1Passing Touchdows1.33.12Passing Touchdows1.33.12Passing Touchdows1.11.1Passing Touchdows1.11.1Passing Touchdows1.11.1Passing Touchdows1.33.12Passing Touchdows1.33.12Passing Touchdows1.33.12Passing Touchdows1.33.12Passing Touchdows1.33.12	FULL GAME	ZONA	BYU
Passing1511Prendry22NET VARDS RUSHING114147Rushing Attempts3227Rushing Attempts3.65.4Rushing Touchdowns11Yards Gained Rushing194Yards Gained Rushing194Wards Gained Rushing194Completions-Attempts-Int28.52.319.63.0Completions-Attempts-Int28.52.319.63.0Average Par Attempt5.37.6Average Par Completion10.610.2Passing Touchdowns13.8Total OFFENSE YARDS289289Tall offmase plays8460Average Par Attempt5.66.6Purblisto: Nuther Lost1111Purblisto: Nuther Vach3.63.8Purblisto: Nuther Vach3.63.8Purblisto: Nuther Vach3.63.8Purblisto: Nuther Vach3.63.8Son Yands00Purblisto: Nuther Vach3.63.8Son Yands00Purblisto: Nuther Vach3.63.8Son Yands00Purblisto: Nuther Vach3.63.8Purblisto: Nuther Vach3.63.8Purblisto: Nuther Vach00Purblisto: Nuther Vach00Purblisto: Nuther Vach0.00Purblisto: Nuther Vach0.00Purblisto: Nuther Vach0.00 <t< td=""><td>FIRST DOWNS</td><td>25</td><td>22</td></t<>	FIRST DOWNS	25	22
Prentary22Prentary114147Rushing Nathempis3227Average Per Buth3.65.4Rushing Touchdoms11Yards Cast Rushing133151Yards Cast Rushing194Nett ANDS PASSING275251Completions Arthrogis-Int25823319330-0Average Per Completion5.37.6Average Per Completion1.03.2Pasang Touchdowra13.3TOTAL OFFENSE YARDS389388Total offense plays4.66.6Average Campletion1.11.1Pasang Touchdowra1.44.6Average Campletion3.63.9Pasang Touchdowra1.41.4Pasang Touchdowra1.33.8Total offense plays8.613.99Average Der Completion3.63.6Average Varits Per Play3.63.6Average Varits Per Play3.63.6Net Yards Per Play3.63.6Inside 2012Do' Yards00Cortacks46Part Catch11Rushing Yards Per Klooff6.50Part Catch11Part Catch1.1200.0Part Catch Yards0.00.0Part Catch Yards0.00.0Part Catch Yards0.00.0Part Catch Yards0.00.0Part Catch Yards	Rushing	8	9
NET VADPS RUSHING114147Average Per Push3.827Average Per Push3.85.4Raining Touchdowns11Yards Gained Rushing194Yards Cained Rushing194Yards Cained Rushing27.5231Completions-Attempts-Int25.52319.33.0Average Per Attempts5.37.6Average Per Completion10.613.2Passing Touchdowns13.8TotAL OFENNE YARDS388388Total offeren gripp4.66.6Total offeren gripp4.66.6Purts-YARDS3.8.03.8Total offeren gripp3.6.04.2Varage Der Draption3.6.04.2Purts-YARDS3.6.03.8Total offeren gripp3.6.03.8Total offeren gripp3.6.03.8Total offeren gripp3.6.03.8Varage Der Draft3.6.03.8Total offeren gripp3.6.03.8Total offeren gripp3.6.03.8Purts-YARDS00Not Yards0.00.0Touchbacks00Purts-YARDS4.2.03.8Purts-YARDS4.2.03.8Varage Per Nat0.00.0Fair Catch11Purt der Xins-Number-Yards-TO0.00.0Purt der Xins-Number-Yards-TO0.0.00.0Varage Per Natu0.0.00.0Va	Passing	15	11
Rushing Nuterpits3227Avongap Per Rush3.65.4Rushing Touchdowns11Yards Gained Rushing130151Yards Gained Rushing194Nett VARDS PASSING275251Completions Attomberts275251Completions Attomberts106Average Per Completion0.618.2Passing Touchdowns13TOTAL OFFENSE YARDS389398Total offense glays4460Average Per Completion1.41.4Passing Touchdowns1.41.4Total offense glays8513.39PUNTS-VARDS1.363.126Average Yel Completion36.042.0Net Nards Per Punt36.042.0Net Nards Per Punt36.038Inside 2012So Yards00Part atch11KICKOFF-YARDS42.0085.03Average Per Kloyff65.082.9Net Yards Per Punt3636.0So Yards00Punt Stards46Fair Catch11Rushers Per Net Nords64.0Average Per Kloyff65.082.9Net Yards Per Kloyff60.00.0Part atch Yards00.0Rushers Number Yards-TD0.40.0Average Per Return0.000.0Recoting Per Stards00.0Part atch	Penalty	2	2
Average Per hanh8.65.4Bushing Touchdowns11Yade Gaind Bushing133151Yade Gaind Bushing1394Wade Sale Rushing194Dirt YABDS PASSING275251Completions-Attempts-Int28-58-319-33-0Average Per Attempt5.37.6Average Per Attempt0.618.2Passing Touchdowns13Tofal OFFIRSE YABDS399398Tofal offense plays4.66.6Fumbles: Number-Lost1-11-1Pursters YABDS36.042.0Average Par Part Part36.03.6Average Varids Per Part36.03.6Average Varids Per Part36.03.6Naverage Yards Per Part36.03.6Naverage Yards Per Part36.03.6Naverage Yards Per Part36.06.2Touchbacks00Touchbacks46So Yards00Touchbacks46Touchbacks46Touchbacks46Touchbacks46Touchbacks00Part Catch11Naverage Yards Per Kickoff40038.8Touchbacks00Touchbacks00Part Catch Yards00Naverage Yards Per Kickoff00Naverage Yards Per Kickoff00Naverage Yards P	NET YARDS RUSHING	114	147
Rushing11Yards Gained Rushing133151Yards Gained Rushing194NET YARDS PASSING275251Completions Attempts Int26 52-31933.0Average Per Attempt5.37.6Average Per Completion10.613.2Passing Touchdowns13TOTAL OFFENSE YARDS389398TOTAL OFFENSE YARDS369398TOTAL OFFENSE YARDS869398Purts France4.66.6Average Per Completion1.11.1Pendities Number Lost1.41.1Pendities Number Lost1.33.90PURTS YARDS36.042.0Net Yards Per Purt36.042.0Net Yards Per Purt36.042.0Net Yards Per Purt36.042.0Net Yards Per Purt36.06.0Touchbacks00Fair Catch11Net Yards Per Klokoff42.08.03Average Yards Per Klokoff403.8Touchbacks00.0Part returns: Number Yards TD0.400.0Vaerage Ver Klokoff0.00.0Fair Catch11.12.0Purt returns: Number Yards TD0.400.0Vaerage Ver Klokoff0.00.0Vaerage Ver Klokoff0.00.0Nochbart Parts TD0.400.0Vaerage Ver Klokoff0.00.0Vaerage Ver Klokoff0.00	Rushing Attempts	32	27
Yands Calmad Rushing13151Yands Lost Rushing194Yands Lost Rushing275251Completions-Attempts-Int2828-2319-33-0Average Per Attempt5.37.6Average Per Attempt10.613.2Pasing Touchdowns13TOTAL OFFENSE YARDS389398Total offense plays4.66.6Fumbles: Number-Lost1-11-1Parafiles: Number-Lost1-33.9PUNTS-VARDS36.042.0Nevage Gain Per Play36.034.8Average Gain Per Play36.03.9PUNTS-VARDS36.038.0Inside Server36.038.0Inside Server36.038.0Inside Server36.038.0Inside Server36.038.0Inside Server36.038.0Inside Server36.038.0Inside Server36.038.0Inside Server4.2050.0Newage Yards Per Punt36.038.0Newage Yards Per Klokoff4.038.8Touchbacks46Pari Catch Yards1.11Punt Huns: Number Yards TD0.000.0Interceptions: Number Yards TD0.000.0	Average Per Rush	3.6	5.4
Yards Last Rushing194NET VARDS PASSING25251Completions Attempts Int28-52-319-33-0Average Per Attempt5.37.6Average Per Completions10.613.2Passing Touchdowns13Total offense plays8460Average Per Completions1.11.1Passing Touchdowns1.460Total offense plays8460Average Completions Per Play4.66.6Pumbles: Number-Yards8.613.316Pumbles: Namber-Lost1.63.166Pumbles: Namber-Lost1.63.166Average Yards Per Punt36.04.2.0Inside 2012So' Yards00Touchbacks00Part acts Per Punt36.06.2.9Fair catch11KICKOFF-YARDS4.2608.503Average Yards Per Kickoff65.06.2.9Net Yards Per Kickoff65.06.2.9Net Yards Per Kickoff0.00Punt returns: Number-Yards-TD0.400.0Average Per Retur0.00.0Net Yards Per Kickoff0.000.0Net Yards Per Kickoff0.000.0Average Per Retur0.000.0Net Yards Per Kickoff0.000.0Average Per Retur0.000.0Net Yards Per Kickoff0.000.0Average Per Retur0.000.0Int retu	Rushing Touchdowns	1	1
NET VARDS PASSING27.525.1Completions-Attempt26.5.319.30.0Average Per Attempt5.37.6Average Per Attempt5.37.6Passing Touchdowns13TOTAL OFFENSE VARDS38.938.6Total offense plays8.46.6Average Cain Per Play4.66.6Fumbles: Number-Lost1.11.1Panellas: Number-Lost3.604.20Purtes: VARDS3.66.04.20Average Cain Per Play3.63.186Average Cain Per Play3.63.186Average Vardis Per Punt3.63.8Inside 2012Notacy Partis1.00Touchbacks00Touchbacks4.208.503Touchbacks4.208.503Touchbacks4.208.503Touchbacks4.208.503Touchbacks4.208.503Touchbacks4.208.503Touchbacks4.208.503Touchbacks4.208.503Touchbacks4.208.503Touchbacks4.208.503Touchbacks4.208.503Touchbacks4.209.00Average Per Return0.00.0Average Per Return0.409.20Average Per Return0.409.20Average Per Return0.409.20Interceptions: Number-Vast-TD0.409.20Average Per Return0.	Yards Gained Rushing	133	151
Completions-Attempts-Init28-52.319-33-0Average Per Completion10.613.2Passing Touchdowns13Total OrfenSRS VARDS389388Total OrfenSRS VARDS8480Average Pather4.66.6Embers: Number-Vards8413.30PurntS-VARDS1.11.1Panalities: Number-Vards8.813.39PurntS-VARDS1.63.6Average Vards Per Punt36.042.0Net Yards Per Punt36.036Inside 2012Solv Yards00Touchbacks00Fair catch11KCKOFF-YARDS4.2608.50Average Yards Per Kickoff65.062.9Net Yards Per Kickoff65.062.9Net Yards Per Kickoff65.062.9Net Yards Per Kickoff00Ciuchbacks012Purt toturns: Number Yards-TD1.42.00.0Average Per Return1.200.00Kickoff roturns: Number Yards-TD0.40.00.0Average Per Return0.00.0Purt toturns: Number Yards-TD0.40.00.0Average Per Return1.10.60.35.4Intore Sources Chances3.34.5Sol Quarter0.81.00.65.0Sol Quarter0.81.00.65.0Sol Quarter0.83.10.82.9Intore Sources Chances3.34.5Sources Chances </td <td>Yards Lost Rushing</td> <td>19</td> <td>4</td>	Yards Lost Rushing	19	4
Average Per Amergin5.37.6Average Per Completion10.613.2Passing Touchdowns1039398Tot Al OFFENSE YARDS399398Tot al offense plays4.66.6Fundies: Number-Lost1.11.1Punters: Number-Lost1.33.9Punters: Number-Vards363.9Punters: Number-Yards363.8Punters: Number-Yards363.8Inside 2012Nevrage Yards Per Punt363.8Inside 2000Touchbacks00Touchbacks00Sei Yards65.062.9Net Yards Per Kickoff65.062.9Net Yards Per Kickoff603.8Touchbacks46Fair catch11Net Yards Per Kickoff0.00.0Punt returns: Number-Yards-TD1.12.00.040Net Yards Per Kickoff0.00.0Punt returns: Number-Yards-TD0.00.0Net Sei	NET YARDS PASSING	275	251
Average Per Completion10.613.2Passing Touchdowns13Total OFERSE VARDS39398Total Ofense plays8460Average Gain Per Play6.66.6Fumbles: Number-Lost1.11.1Phanties: Number-Yards8513.39PUNTS-YARDS13.63.126Average Gain Per Playt36.042.0Net Yards Per Punt36.042.0Inside 201250- Yards00Touchbacks00Fair catch11Net Yards Per Kickoff50.062.9Net Yards Per Kickoff6062.9Net Yards Per Kickoff012Punt Hums: Number YardsTD11.12.00.0Kickoff returns: Number YardsTD0.40.00.0Vaerage Par Return1.00.00.0Kickoff returns: Number YardsTD0.00.00.0Kickoff returns: Number YardsTD0.00.00.0Nareage Par Return0.00.00.0Interceptions: Number YardsTD0.00.00.0Par Statist1.100.0Presension Time32.3927.211st Outarter0.03.10.0Par Statist1.111.6And Damer Yards1.111.62nd Quarter0.00.0Par Statist1.111.6And Damer Yards1.111.6And Damer Yards1.111.62nd Quarter0.00	Completions-Attempts-Int	26-52-3	19-33-0
Passing Touchdowns13TOTA Lofferbs Y ARDS389398Total offerbs Pars8460Average Gain Per Play4.66.6Fumbles: Number-Lost1.11.1Penalties: Number-Yards8513.39PUNTS-VARDS1.363.126Average Vards Per Punt3638Naverage Vards Per Punt3638Inside 2000So + Yards00Touchbacks00Fair catch11KICKOFFVARDS426086.03Average Yards Per Kickoff403.8Touchbacks46Fair Catch11Churdschacks46Punt returns: Number Yards-TD112.00.40Average Per Rickoff0.00Average Per Rickoff0.00.0Average Per Return0.00.0Interceptions: Number Yards-TD0.400.4Average Per Return0.00.0Interceptions: Number Yards-TD0.400.4Fundele Returns: Number Yards-TD0.000.0Interceptions: Number Yards-TD0.000.4Functopions: Number Yards-TD0.000.0Interceptions: Number Yards-TD0.000.6Sid Quarter0.00.00.6Sid Quarter0.8310.629Jard Quarter0.8310.629Jard Quarter1.1660.6Sid Quarter3.34.	Average Per Attempt	5.3	7.6
Total offense Jays389388Total offense plays8460Average Gain Per Play4.66.6Fumbles: Number-Lot1.11.1Penalties: Number-Yards8.513.39PUNTS-YARDS1.363.126Average Gain Per Punt36.042.0Nut Yards Per Punt36.038Inside 201250 + Yards00Touchbacks00Fair catch11KICKOFF-YARDS4.2608.503Average Yards Per Kickoff65.062.9Net Yards Per Kickoff65.062.9Net Yards Per Kickoff00Fair catch11KICKOFF-YARDS4.2608.503Average Yards Per Kickoff65.062.9Net Yards Per Kickoff0.00Touchbacks012Punt returns: Number-Yards-TD0.400.0Average Per Return0.00.0Kickoff returns: Number-Yards-TD0.400.0Average Per Return0.00.0Possession Time32.3927.21Interceptions: Number-Yards-TD0.45210.08Ard Quarter06.3106.50Ard Quarter0.3345Touchbacks1.41.2Ard Quarter0.34.51Ard Quarter0.34.51Ard Quarter0.33.45Touchbacks1.41.2Ard Quarter3.3 <t< td=""><td>Average Per Completion</td><td>10.6</td><td>13.2</td></t<>	Average Per Completion	10.6	13.2
Total offense plays8460Average Cain Per Play4.66.6Fundbes: Number-Lost1.11.1Ponatis: Number-Lost8.513.38PUNTS-YARDS1.36342.0Naverage Vards Per Punt36.0342.0Net Yards Per Punt36.038Inside 201250 + Yards00Touchbacks00Touchbacks65.065.03Average Yards Per Klokoff60.062.9Net Yards Per Klokoff60.038.8Touchbacks46Touchbacks11Touchbacks00Touchbacks00Touchbacks4.038.8Touchbacks00Touchbacks00Touchbacks0.00Touchbacks0.00Touchbacks0.00Touchbacks0.00Touchbacks0.00Verage Per Return12.00.0Average Per Return0.00Nerdege Per Return0.00Scole Auerage0.00Postession Time32.342.5Strick Orter Scole3.345.5Touchbown Conversions11.194.11Fair Catch Ards0.00.0Postession Time3.345.5Strick Orter Scole3.345.5Touchbown Conversions11.194.11Fair Catch Ards <td>Passing Touchdowns</td> <td>1</td> <td>3</td>	Passing Touchdowns	1	3
Average Gain Per Play4.66.6Fundies: Number-Lost1.11.1Punties: Number-Yards8.513.99PUNTS-YARDS1.363.126Average Yards Per Punt36.042.0Net Yards Per Punt36.038Inside 201250+ Yards00Touchbacks00Fair catch11KICKOFF-YARDS42.608.503Average Yards Per Kickoff6038.8Touchbacks4038.8Touchbacks4038.8Touchbacks46Fair Catch Yards0.00Net Yards Per Kickoff4038.8Touchbacks46Fair Catch Yards0.00Net Yards Per Kickoff0.00.0Net Yards Per Kickoff0.00.0Net Yards Per Kickoff0.00.0Net Yards Per Return0.00.0Net Yards Per Return0.00.0Interceptions: Number-Yds-TD0.0-00.0Net Yards0.000Possession Time32.3927.211st Quarter0.65.03.54Third-Down Conversions141.2Returns: Number-Yds-TD0.00.05.0Jard Quarter0.00.0Arter0.34.55Touchbacks1.41.2Returns: Number-Yds-TD0.0.65.0Jard Quarter0.00.65.0Jard Qu	TOTAL OFFENSE YARDS	389	398
Funbles: Number-Lost1-11-1Penaltis: NumberYards8-513-99PUNTS-YARDS1-363-126Average Yards Per Punt36.042.0Net Yards Per Punt3638Inside 201250- Yards00Touchbacks00Fair catch11KICKOFF-YARDS4-2608-503Average Yards Per Kickoff65.062.9Net Yards Per Kickoff4038.8Touchbacks46Touchbacks46Touchbacks11KICKOFF-YARDS4.2608-503Average Yards Per Kickoff4.2608-503Touchbacks46Touchbacks46Touchbacks1.12.00.0Verage Per Kickoff1.12.00.0Average Per Return0.00.0Average Per Return0.00.0Inter-ceptions: Number-Yads-TD0-0-00.0Average Per Return0.00.0Inter-ceptions: Number-Yads-TD0-0-00.0Postesion Time22.3927211st Quarter08.310.62.92nd Quarter0.334.5Touchbown Conversions11.494.11Fair Catch Scores-Chances3.34.5Touchbown Sonversions1.41.2Pat Kickis1.41.2Pat Kickis1.41.2Pat Kickis1.41.4Pat	Total offense plays	84	60
Penalties: Number Yards 8-51 3-39 PUNTS-YARDS 1-36 3-126 Nevrage Yards Per Punt 36.0 42.0 Net Yards Per Punt 36.0 38 Inside 20 1 2 50+ Yards 0 0 Touchbacks 0 0 Fair catch 1 1 KICKOFF-YARDS 42.60 8-503 Average Yards Per Kickoff 65.0 62.9 Net Yards Per Kickoff 40 38.8 Touchbacks 0 12 Punt returns: Number Yards-TD 1-12.0 0.00 Netrage Per Return 12.0 0.0 Kickoff returns: Number Yds-TD 0-00 0 Funt returns: Number Yds-TD 0-00 0 Funde Returns: Number Yds-TD 0-00 0 Stod Quarter 0 0 <td>Average Gain Per Play</td> <td>4.6</td> <td>6.6</td>	Average Gain Per Play	4.6	6.6
PUNTS-YARDS1.963.126Average Yards Per Punt3.63.8Inside 201250- Yards00Touchbacks00Fair catch11KICKOFF-YARDS4.2608.503Average Yards Per Kickoff4.03.8.8Touchbacks46Fair catch11Net Yards Per Kickoff4.03.8.8Touchbacks46Fair catch Yards00.0Touchbacks46Fair Catch Yards0.00.0Nerage Per Reitwonf1.12.00.00Average Per Reitwonf0.00.0Average Per Reitwonf0.00.0Nerage Per Reitwonf0.00.0Interceptions: Number-Yds-TD0.0-03.24-1Wiscell reitwors: Number-Yds-TD0.0-00.0Interceptions: Number-Yds-TD0.00.0Miscellaneous Yards00Perseesoin Time32.3927.211st Quater0.83106.592nd Quater0.83106.592nd Quater3.34.5Touchbown Conversions11.1060.354Third-Dourostions11.1060.354Third-Dourostions1.131.1Pack Sity: Number-Yards0.01.13Pack Sity: Number-Yards0.01.13Pack Sity: Number-Yards0.01.13Pack Sity: Number-Yards0.01.13Pack Sity: Nu	Fumbles: Number-Lost	1-1	1-1
Average Yards Per Punt 36.0 42.0 Net Yards Per Punt 36 38 Inside 20 1 2 50+ Yards 0 0 Touchbacks 0 0 Fair catch 1 1 KICKOFF-YARDS 4260 8-503 Average Yards Per Kickoff 40 38.8 Touchbacks 4 6 Fair Catch Yards 0 12 Punt Yards Per Kickoff 40 38.8 Touchbacks 4 6 Fair Catch Yards 0 0.0 Verage Per Retum 11-12-0 0-0-0 Average Per Retum 0.0 0.0 Kickoff returns: Number-Yards-TD 0-0-0 3-24-1 Fumble Returns: Number-Yds-TD 0-0-0 3-24-1 Fumble Returns: Number-Yds-TD 0-0-0 0 Sold Quarter 0 0 Sold Quarter 08:31 06:29 2nd Quarter 33 4-5 TouchbownSins	Penalties: Number-Yards	8-51	3-39
Net Yards Per Punt 36 38 Inside 20 1 2 50+ Yards 0 0 Fair Catch 1 1 KCKOFF-YARDS 4260 65.03 Average Yards Per Kickoff 66.0 62.9 Net Yards Per Kickoff 40 38.8 Touchbacks 4 6 Fair Catch Yards 0 12 Punt returns: Number-Yards-TD 112.0 0.00 Average Per Return 12.0 0.0 Average Per Return 0.0 0.0 Average Per Return 0.0 0.0 Miscolar neurons: Number-Yds-TD 0.00 0.0 Miscolar Number-Yds-TD 0.00 0.0 Possession Time 32.39 27:21 Stolar Number-Yds-TD 0.0 0.0 Miscolar Number Yds-TD 0.0 0.0 Miscolar Number Yds-TD 0.0 0.0 Stolar Number Yds-TD 0.0 0.0 Miscolar Number Yds-TD 0.0 0.0	PUNTS-YARDS	1-36	3-126
Inside 20 1 2 50+ Yards 0 0 Touchbacks 0 0 Fair catch 1 1 KKCKFF-YARDS 4260 8-503 Average Yards Per Kickoff 65.0 62.9 Net Yards Per Kickoff 40 38.8 Touchbacks 4 6 Fair Catch Yards 0 12 Punt returns: Number-Yards-TD 1-12.0 0.0 Kickoff returns: Number-Yds-TD 0.0 0.0 Kickoff returns: Number-Yds-TD 0.00 0.0 Kickoff returns: Number-Yds-TD 0.00 0.0 Interceptions: Number-Yds-TD 0.00 0.0 Interceptions: Number-Yds-TD 0.00 0.0 Possesion Time 0.0 0 Possesion Time 0.0 0 Stouthard 0.810 0.650 3rd Quarter 08:10 0.650 3rd Quarter 0.324 1 Fourth-Down Conversions 14 12	Average Yards Per Punt	36.0	42.0
50+ Yards 0 0 Touchbacks 0 0 Fair catch 1 1 KCKOFF-YARDS 4280 8-503 Average Yards Per Kickoff 65.0 62.9 Net Yards Per Kickoff 40 38.8 Touchbacks 4 6 Fair Catch Yards 0 12 Purt returms: Number-Yards-TD 1-12.0 0.00 Average Per Returm 0.0 0.0 Kickoff Teurns: Number-Yds-TD 0-0.0 0.0 Average Per Returm 0.0 0.0 Interceptions: Number-Yds-TD 0-0.0 0.0 Inscellaneous Yards 0 0 0 Possesion Time 22.39 27.21 1 1st Quarter 08:10 0650 36 3rd Quarter 08:31 06:29 41 Fuird-Down Conversions 11.4 1.2 Fuird-Down Conversions 14.4 1.2 Red-Zone Scores-Chances 3.3 4.5 Touch	Net Yards Per Punt	36	38
Touchbacks 0 0 Fair catch 1 1 KICKOFF-YARDS 4260 8-503 Average Yards Per Kickoff 65.0 62.9 Net Yards Per Kickoff 40 38.8 Touchbacks 4 6 Fair Catch Yards 0 12 Punt returns: Number-Yards-TD 1-120 0.0 Average Per Return 12.0 0.0 Kickoff returns: Number-Yds-TD 0.0 0 Average Per Return 0.0 0.0 Interceptions: Number-Yds-TD 0-0.0 0.0 Interceptions: Number-Yds-TD 0-0.0 0.0 Interceptions: Number-Yds-TD 0-0.0 0.0 Interceptions: Number-Yds-TD 0-0.0 0.0 Possession Time 32:39 27:21 1st Quarter 06:31 06:29 4th Quarter 11:06 03:54 Third-Down Conversions 1-4 1-2 Red-Zone Scores-Chances 3-3 4-5 Touchdowrs 2	Inside 20	1	2
Fair catch 1 1 KICKOFF-YARDS 4260 8-503 Average Yards Per Kickoff 40 38.8 Touchbacks 4 6 Fair Catch Yards 0 12 Punt returns: Number-Yards-TD 1-12:0 00-00 Average Per Return 12.0 0.0 Kickoff returns: Number-Yds-TD 0.0 0.0 Average Per Return 0.0 0.0 Interceptions: Number-Yds-TD 0-0.0 0.0 Interceptions: Number-Yds-TD 0-0.0 0.0 Interceptions: Number-Yds-TD 0-0.0 0.0 Interceptions: Number-Yds-TD 0-0.0 0.0 Interceptions: Number-Yds-TD 0.0 0 Furble Returns: Number-Yds-TD 0-0.0 0.0 Interceptions: Number-Yds-TD 0.0 0	50+ Yards	0	0
KICKOFF-YARDS 4-260 8-503 Average Yards Per Kickoff 65.0 62.9 Net Yards Per Kickoff 40 38.8 Touchbacks 40 6 Fair Catch Yards 0 12 Punt returns: Number-Yards-TD 1-12-0 0-0-0 Average Per Return 12.0 0.0 Kickoff returns: Number-Yds-TD 0-0-0 0.0 Average Per Return 0.0 0.0 Average Per Return 0.0 0.0 Interceptions: Number-Yds-TD 0-0-0 3-24.1 Fumble Returns: Number-Yds-TD 0-0-0 0 Possession Time 32.39 27.21 Ist Quarter 08:10 0650 2nd Quarter 08:31 06:29 4th Quarter 11:06 03:54 Third-Down Conversions 11 12 Field goals 1 1 1 Sacks By: Number-Yards 0-0 3-3 4-51 Touchdowns 2 3 3 1	Touchbacks	0	0
Average Yards Per Kickoff 65.0 62.9 Net Yards Per Kickoff 40 38.8 Touchbacks 4 6 Fair Catch Yards 0 12 Punt returns: Number-Yards-TD 1.12.0 0.00 Average Per Return 0.0 0.0 Kickoff returns: Number-Yds-TD 0.0 0.0 Average Per Return 0.0 0.0 Interceptions: Number-Yds-TD 0.00 0.0 Interceptions: Number-Yds-TD 0.00 0.0 Interceptions: Number-Yds-TD 0.00 0.0 Possession Time 32.39 27.21 Ist Quarter 0 0 0 2nd Quarter 08:10 06:50 33 3rd Quarter 08:10 06:50 354 Third-Down Conversions 11:19 4.11 12 Red-Zone Scores-Chances 33 4.5 35 Touchdowns 2 3 35 Field goals 1 1 35 PAT Kicks <td>Fair catch</td> <td>1</td> <td>1</td>	Fair catch	1	1
Net Yards Per Kickoff 40 38.8 Touchbacks 4 6 Fair Catch Yards 0 12 Punt returns: Number-Yards-TD 1-12-0 0-0-0 Average Per Return 12.0 0.0 Kickoff returns: Number-Yds-TD 0-0-0 0.0 Average Per Return 0.0 0.0 Interceptions: Number-Yds-TD 0-0-0 0.0 Interceptions: Number-Yds-TD 0-0-0 0.0 Miscellaneous Yards 0 0 0 Possession Time 32.39 27:21 1.1 1st Quarter 08:10 06:50 35.4 2nd Quarter 08:31 06:29 1.1 4th Quarter 11:06 03:54 1.1 Fuel Scores-Chances 3.3 4.5 1.1 Fuel Quarter 3.3 4.5 1.1<	KICKOFF-YARDS	4-260	8-503
Touchbacks 4 6 Fair Catch Yards 0 12 Punt returns: Number-Yards-TD 1-12-0 0-0-0 Average Per Return 12.0 0.0 Kickoff returns: Number-Yds-TD 0-0-0 0.0 Average Per Return 0.0 0.0 Average Per Return 0.0 0.0 Interceptions: Number-Yds-TD 0-0-0 0.0 Miscellaneous Yards 0 0 Possession Time 32:39 27:21 1st Quarter 08:10 06:50 2nd Quarter 08:10 06:50 3rd Quarter 08:31 06:29 4th Quarter 11:06 03:54 Third-Down Conversions 11:19 4:11 Red-Zone Scores-Chances 3:3 4:5 Touchdowns 2 3 Field goals 1 1 Sacks By: Number-Yards 0-0 1:1 PAT Kicks 0-1 1 2Pts Conversions 1:1 55	Average Yards Per Kickoff	65.0	62.9
Fair Catch Yards 0 12 Punt returms: Number-Yards-TD 1-12-0 0-0-0 Average Per Return 12.0 0.0 Kickoff returns: Number-Yds-TD 0-0-0 0-0-0 Average Per Return 0.0 0.0 Interceptions: Number-Yds-TD 0-0-0 3-2441 Fumble Returns: Number-Yds-TD 0-0-0 0 Punste Returns: Number-Yds-TD 0-0-0 0 Miscellaneous Yards 0 0 0 Possession Time 32:39 27:21 1 1st Quarter 08:10 06:50 3 2nd Quarter 08:31 06:29 4 4th Quarter 11:06 03:54 1 Fuird-Down Conversions 14 1-2 4 Fourth-Down Conversions 14 1-2 3 Fuird-Down Sonses-Chances 3-3 4-5 3 Touchdowns 2 3 3 4-5 Touchdowns 2 3 1 1 Sac	Net Yards Per Kickoff	40	38.8
Punt returns: Number-Yards-TD 1-12-0 0-0-0 Average Per Return 12.0 0.0 Kickoff returns: Number-Yds-TD 0-0-0 0-0-0 Average Per Return 0.0 0.0 Interceptions: Number-Yds-TD 0-0-0 3-24-1 Fumble Returns: Number-Yds-TD 0-0-0 0-0-0 Miscellaneous Yards 0 0 0 Possession Time 32:39 27:21 1 1st Quarter 04:52 10:08 2 2nd Quarter 08:10 06:29 3 3rd Quarter 11:06 03:54 1 Fuirth-Down Conversions 11-19 4-11 1 Fourth-Down Conversions 14 1-2 3 Touchdowns 2 3 3 4-5 Touchdowns 2 3 3 4-5 Field goals 1 1 5 5 2Pts Conversions 1-1 55 2Pts Conversions 1-1 0-0	Touchbacks	4	6
Average Per Return 12.0 0.0 Kickoff returns: Number-Yds-TD 0.0 0.0 Average Per Return 0.0 0.0 Interceptions: Number-Yds-TD 0.00 3-24-1 Fumble Returns: Number-Yds-TD 0.00 0 Miscellaneous Yards 0 0 0 Possession Time 32:39 27:21 1 1st Quarter 08:10 06:50 0 3rd Quarter 08:31 06:29 4 4th Quarter 11:06 03:54 1 Fourth-Down Conversions 11-19 4-11 1 Fourth-Down Conversions 14 1-2 3 Field goals 1 1 1 Sacks By: Number-Yards 0.0 1-13 Field Goals 1-1 5-5 2Pts Conversions 1-1 0-0	Fair Catch Yards	0	12
Kickof op-od op-od Average Per Return 0.0 0.0 Interceptions: Number-Yds-TD 0-0-0 3-24-1 Fumble Returns: Number-Yds-TD 0-0-0 0 Miscellaneous Yards 0 0 Possession Time 32:39 27:21 1st Quarter 08:10 06:50 3rd Quarter 08:10 06:29 4th Quarter 11:06 03:54 Third-Down Conversions 11-19 4-11 Fourth-Down Conversions 14 1-2 Touchdowns 2 3 4-5 Touchdowns 2 3 4-5 Field goals 1 1 5-5 2Pts Conversions 1-1 5-5 Ptield Goals 2-2 2-2	Punt returns: Number-Yards-TD	1-12-0	0-0-0
Average Per Return 0.0 0.0 Interceptions: Number-Yds-TD 0-0-0 3-24-1 Fumble Returns: Number-Yds-TD 0-0-0 0 Miscellaneous Yards 0 0 0 Possession Time 32:39 27:21 1 1st Quarter 04:52 10:08 2 2nd Quarter 08:10 06:50 3 3rd Quarter 08:31 06:29 4 4th Quarter 11:06 03:54 1 Fourth-Down Conversions 11:4 1-2 2 Red-Zone Scores-Chances 3-3 4-5 3 Touchdowns 2 3 3 4-5 Field goals 1 1 1 1 Sacks By: Number-Yards 0-0 1-13 5 2 PAT Kicks 1-1 5-5 2 2 2 2	Average Per Return	12.0	0.0
Interceptions: Number-Yds-TD 0-0-0 3-24-1 Fumble Returns: Number-Yds-TD 0-0-0 0 Miscellaneous Yards 0 0 0 Possession Time 32:39 27:21 1 1st Quarter 04:52 10:08 0 2nd Quarter 08:10 06:50 0 3rd Quarter 08:31 06:29 0 4th Quarter 11:06 03:54 0 Fourth-Down Conversions 11-19 4-11 0 Fourth-Down Conversions 1-4 1-2 0 Fourth-Down Conversions 1 1 1 1 2 3 1 1 1 <	Kickoff returns: Number-Yds-TD	0-0-0	0-0-0
Fumble Returns: Number-Yds-TD 0-0-0 0-0-0 Miscellaneous Yards 0 0 0 Possession Time 32:39 27:21 1st Quarter 04:52 10:08 2nd Quarter 08:10 06:50 3rd Quarter 08:31 06:29 4th Quarter 11:06 03:54 Third-Down Conversions 11-19 4-11 Fourth-Down Conversions 1-4 1-2 Red-Zone Scores-Chances 3-3 4-5 Touchdowns 2 3 Field goals 1 1 Sacks By: Number-Yards 0-0 1-13 PAT Kicks 1-1 5-5 2Pts Conversions 0-1 0-0 Field Goals 2-2 2-2	Average Per Return	0.0	0.0
Miscellaneous Yards 0 0 Possession Time 32:39 27:21 1st Quarter 04:52 10:08 2nd Quarter 08:10 06:50 3rd Quarter 08:31 06:29 4th Quarter 11:06 03:54 Third-Down Conversions 11:19 4-11 Fourth-Down Conversions 1-4 1-2 Red-Zone Scores-Chances 3-3 4-5 Touchdowns 2 3 Field goals 1 1 Sacks By: Number-Yards 0-0 1-13 PAT Kicks 1-1 5-5 2Pts Conversions 0-1 0-0 Field Goals 2-2 2-2	Interceptions: Number-Yds-TD	0-0-0	3-24-1
Possession Time 32:39 27:21 1st Quarter 04:52 10:08 2nd Quarter 08:10 06:50 3rd Quarter 08:31 06:29 4th Quarter 11:06 03:54 Third-Down Conversions 11-19 4-11 Fourth-Down Conversions 1-4 1-2 Red-Zone Scores-Chances 3-3 4-5 Touchdowns 2 3 Field goals 1 1 Sacks By: Number-Yards 0-0 1-13 PAT Kicks 1-1 5-5 2Pts Conversions 0-1 0-0 Field Goals 2-2 2-2	Fumble Returns: Number-Yds-TD	0-0-0	0-0-0
1st Quarter 04:52 10:08 2nd Quarter 08:10 06:50 3rd Quarter 08:31 06:29 4th Quarter 11:06 03:54 Third-Down Conversions 11:19 4-11 Fourth-Down Conversions 1-4 1-2 Red-Zone Scores-Chances 3-3 4-5 Touchdowns 2 3 Field goals 1 1 Sacks By: Number-Yards 0-0 1-13 PAT Kicks 1-1 5-5 2Pts Conversions 0-1 0-0 Field Goals 2-2 2-2	Miscellaneous Yards	0	0
2nd Quarter 08:10 06:50 3rd Quarter 08:31 06:29 4th Quarter 11:06 03:54 Third-Down Conversions 11-19 4-11 Fourth-Down Conversions 1-4 1-2 Red-Zone Scores-Chances 3-3 4-5 Touchdowns 2 3 Field goals 1 1 Sacks By: Number-Yards 0-0 1-13 PAT Kicks 1-1 5-5 2Pts Conversions 0-1 0-0 Field Goals 2-2 2-2	Possession Time	32:39	27:21
3rd Quarter 08:31 06:29 4th Quarter 11:06 03:54 Third-Down Conversions 11-19 4-11 Fourth-Down Conversions 1-4 1-2 Red-Zone Scores-Chances 3-3 4-5 Touchdowns 2 3 Field goals 1 1 Sacks By: Number-Yards 0-0 1-13 PAT Kicks 1-1 5-5 2Pts Conversions 0-1 0-0 Field Goals 2-2 2-2	1st Quarter	04:52	10:08
4th Quarter 11:06 03:54 Third-Down Conversions 11-19 4-11 Fourth-Down Conversions 1-4 1-2 Red-Zone Scores-Chances 3-3 4-5 Touchdowns 2 3 Field goals 1 1 Sacks By: Number-Yards 0-0 1-13 PAT Kicks 1-1 5-5 2Pts Conversions 0-1 0-0 Field Goals 2-2 2-2	2nd Quarter	08:10	06:50
Third-Down Conversions 11-19 4-11 Fourth-Down Conversions 1-4 1-2 Red-Zone Scores-Chances 3-3 4-5 Touchdowns 2 3 Field goals 1 1 Sacks By: Number-Yards 0-0 1-13 PAT Kicks 1-1 5-5 2Pts Conversions 0-1 0-0 Field Goals 2-2 2-2	3rd Quarter	08:31	06:29
Fourth-Down Conversions1-41-2Red-Zone Scores-Chances3-34-5Touchdowns23Touchdowns11Field goals11Sacks By: Number-Yards0-01-13PAT Kicks1-15-52Pts Conversions0-10-0Field Goals2-22-2	4th Quarter	11:06	03:54
Red-Zone Scores-Chances3-34-5Touchdowns23Field goals11Sacks By: Number-Yards0-01-13PAT Kicks1-15-52Pts Conversions0-10-0Field Goals2-22-2	Third-Down Conversions	11-19	4-11
Touchdowns23Field goals11Sacks By: Number-Yards0-01-13PAT Kicks1-15-52Pts Conversions0-10-0Field Goals2-22-2	Fourth-Down Conversions	1-4	1-2
Field goals11Sacks By: Number-Yards0-01-13PAT Kicks1-15-52Pts Conversions0-10-0Field Goals2-22-2	Red-Zone Scores-Chances	3-3	4-5
Sacks By: Number-Yards 0-0 1-13 PAT Kicks 1-1 5-5 2Pts Conversions 0-1 0-0 Field Goals 2-2 2-2	Touchdowns	2	3
PAT Kicks 1-1 5-5 2Pts Conversions 0-1 0-0 Field Goals 2-2 2-2	Field goals	1	1
2Pts Conversions 0-1 0-0 Field Goals 2-2 2-2	Sacks By: Number-Yards	0-0	1-13
Field Goals 2-2 2-2	PAT Kicks	1-1	5-5
	2Pts Conversions	0-1	0-0
Points off Turnover 0 21	Field Goals	2-2	2-2
	Points off Turnover	0	21





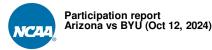
FULL GAME

#	Name	Solo	Ast	Total	Sacks-Yds	TFL-Yds	FF	FR-Yds	Int-Yds	BrUp	Blks	QBH
12	Genesis Smith	5	2	7	0.0-0	0.0-0	1	0-0	0-0	0	0	0
27	Owen Goss	3	3	6	0.0-0	0.0-0	0	0-0	0-0	0	0	0
43	Dalton Johnson	3	3	6	0.0-0	0.0-0	0	0-0	0-0	0	0	0
42	Dominic Lolesio	3	1	4	0.0-0	1.0-1	0	0-0	0-0	0	0	1
6	Taye Brown	2	2	4	0.0-0	0.0-0	0	0-0	0-0	0	0	0
3	Tre Smith	0	4	4	0.0-0	0.0-0	0	0-0	0-0	0	0	0
1	Tacario Davis	2	1	3	0.0-0	0.0-0	0	0-0	0-0	0	0	0
47	Stanley Ta'ufo'ou	2	1	3	0.0-0	0.0-0	0	0-0	0-0	0	0	0
18	Kamuela Ka'aihue	1	2	3	0.0-0	0.5-1	0	0-0	0-0	0	0	0
46	Ta'ita'i Uiagalelei	2	0	2	0.0-0	1.0-3	0	0-0	0-0	0	0	0
20	Marquis Groves-Killebrew	2	0	2	0.0-0	0.0-0	0	0-0	0-0	0	0	0
5	Jacob Manu	1	1	2	0.0-0	0.0-0	0	0-0	0-0	0	0	0
7	Demetrius Freeney	1	1	2	0.0-0	0.0-0	0	1-0	0-0	0	0	0
90	Lance Keneley	0	2	2	0.0-0	0.0-0	0	0-0	0-0	0	0	0
91	Isaiah Johnson	0	2	2	0.0-0	0.0-0	0	0-0	0-0	0	0	0
11	Noah Fifita	1	0	1	0.0-0	0.0-0	0	0-0	0-0	0	0	0
23	Emmanuel Karnley	1	0	1	0.0-0	0.0-0	0	0-0	0-0	1	0	0
11	Chase Kennedy	0	1	1	0.0-0	0.5-1	0	0-0	0-0	0	0	1
8	Stering Lane II	0	0	0	0.0-0	0.0-0	0	0-0	0-0	0	0	1
	Total	s 29	26	55	0.0-0	3.0-6	1	1-0	0-0	1	0	3

BYU

#	Name		Solo	Ast	Total	Sacks-Yds	TFL-Yds	FF	FR-Yds	Int-Yds	BrUp	Blks	QBH
11	Harrison Taggart		6	3	9	0.0-0	0.0-0	0	1-0	0-0	0	0	1
7	Crew Wakley		4	2	6	0.0-0	0.0-0	0	0-0	0-0	0	0	0
92	Tyler Batty		4	2	6	0.0-0	0.0-0	0	0-0	0-0	0	0	1
16	Isaiah Glasker		5	0	5	1.0-13	2.0-14	1	0-0	1-21	1	0	2
0	Jakob Robinson		2	1	3	0.0-0	0.5-1	0	0-0	1-3	0	0	0
45	Viliami Po'uha		1	2	3	0.0-0	0.0-0	0	0-0	0-0	0	0	2
99	Joshua Singh		1	2	3	0.0-0	1.0-2	0	0-0	0-0	0	0	0
28	Tanner Wall		0	3	3	0.0-0	0.0-0	0	0-0	1-0	0	0	0
58	Aisea Moa		0	3	3	0.0-0	0.5-1	0	0-0	0-0	0	0	1
21	Evan Johnson		2	0	2	0.0-0	0.0-0	0	0-0	0-0	1	0	0
2	Marque Collins		1	1	2	0.0-0	0.0-0	0	0-0	0-0	1	0	1
1	Micah Harper		1	1	2	0.0-0	0.0-0	0	0-0	0-0	0	0	0
93	Blake Mangelson		1	1	2	0.0-0	1.0-2	0	0-0	0-0	0	0	0
55	John Taumoepeau		0	2	2	0.0-0	0.0-0	0	0-0	0-0	0	0	0
4	Mory Bamba		0	2	2	0.0-0	0.0-0	0	0-0	0-0	0	0	0
24	Therrian Alexander		1	0	1	0.0-0	0.0-0	0	0-0	0-0	0	0	0
94	John Nelson		1	0	1	0.0-0	0.0-0	0	0-0	0-0	0	0	0
17	Jack Kelly		1	0	1	0.0-0	0.0-0	0	0-0	0-0	0	0	1
22	Tommy Prassas		1	0	1	0.0-0	0.0-0	0	0-0	0-0	0	0	0
15	Chika Ebunoha		1	0	1	0.0-0	0.0-0	0	0-0	0-0	0	0	0
41	Sione Moa		0	1	1	0.0-0	0.0-0	0	0-0	0-0	0	0	0
48	Bodie Schoonover		0	1	1	0.0-0	0.0-0	0	0-0	0-0	0	0	0
19	Ace Kaufusi		0	1	1	0.0-0	0.0-0	0	0-0	0-0	0	0	0
13	Isaiah Bagnah		0	0	0	0.0-0	0.0-0	0	0-0	0-0	1	0	1
59	Logan Lutui		0	0	0	0.0-0	0.0-0	0	0-0	0-0	0	0	2
95	Luke Toomalatai		0	0	0	0.0-0	0.0-0	0	0-0	0-0	0	0	1
54	Siale Esera		0	0	0	0.0-0	0.0-0	0	0-0	0-0	0	0	1
		Totals	33	28	61	1.0-13	5.0-20	1	1-0	3-24	4	0	14





ARIZONA

	NA		BYU			
Pos	##	OFFENSE	Pos	##	OFFENSE	
QB	11	Fifita, Noah	QB	12	Retzlaff, Jake	
WR	16	Hunter, Chris	WR	17	Marion, Keelan	
WR	4	McMillan, Tetairoa	WR	2	Roberts, Chase	
OL	59	Tapa'atoutai, Rhino	WR	5	Lassiter, Darius	
OL	60	Doost, Alexander	OL	55	Leausa, Austin	
RB	7	Conley, Quali	OL	61	Lapuaho, Weylin	
OL	71	Savaiinaea, Jonah	OL	63	Mitchell, Bruce	
OL	72	Moe Jr., Wendell	OL	64	Keim, Braden	
OL	75	Baker, Josh	RB	7	Ropati, Hinckley	
TE	84	Olson, Sam	OL	76	Etienne, Caleb	
TE	85	Miranda, Roberto	TE	88	Ta'ase, Mata'ava	
Pos	##	DEFENSE	Pos	##	DEFENSE	
Pos CB	## 1	DEFENSE Davis, Tacario	Pos CB	## 0	DEFENSE Robinson, Jakob	
СВ	1	Davis, Tacario	CB	0	Robinson, Jakob	
CB DE	1 11	Davis, Tacario Kennedy, Chase	CB	0 11	Robinson, Jakob Taggart, Harrison	
CB DE S	1 11 12	Davis, Tacario Kennedy, Chase Smith, Genesis	CB LB DE	0 11 13	Robinson, Jakob Taggart, Harrison Bagnah, Isaiah	
CB DE S DB	1 11 12 23	Davis, Tacario Kennedy, Chase Smith, Genesis Karnley, Emmanuel	CB LB DE LB	0 11 13 16	Robinson, Jakob Taggart, Harrison Bagnah, Isaiah Glasker, Isaiah	
CB DE S DB DB	1 11 12 23 27	Davis, Tacario Kennedy, Chase Smith, Genesis Karnley, Emmanuel Goss, Owen	CB LB DE LB LB	0 11 13 16 17	Robinson, Jakob Taggart, Harrison Bagnah, Isaiah Glasker, Isaiah Kelly, Jack	
CB DE S DB DB DL	1 11 12 23 27 3	Davis, Tacario Kennedy, Chase Smith, Genesis Karnley, Emmanuel Goss, Owen Smith, Tre	CB LB DE LB LB CB	0 11 13 16 17 2	Robinson, Jakob Taggart, Harrison Bagnah, Isaiah Glasker, Isaiah Kelly, Jack Collins, Marque	
CB DE S DB DB DL DB	1 11 12 23 27 3 43	Davis, Tacario Kennedy, Chase Smith, Genesis Karnley, Emmanuel Goss, Owen Smith, Tre Johnson, Dalton	CB LB DE LB LB CB S	0 11 13 16 17 2 28	Robinson, Jakob Taggart, Harrison Bagnah, Isaiah Glasker, Isaiah Kelly, Jack Collins, Marque Wall, Tanner	
CB DE S DB DB DL DB DL	1 11 12 23 27 3 43 43	 Davis, Tacario Kennedy, Chase Smith, Genesis Karnley, Emmanuel Goss, Owen Smith, Tre Johnson, Dalton Uiagalelei, Ta'ita'i 	CB LB DE LB LB CB S S S	0 11 13 16 17 2 28 7	Robinson, Jakob Taggart, Harrison Bagnah, Isaiah Glasker, Isaiah Kelly, Jack Collins, Marque Wall, Tanner Wakley, Crew	

RVII

Arizona

0-Murphy, Reymello, 10-Hunter, Gavin, 13-Luttrell, Jack, 13-Hyatt, Devin, 14-Haynes, Rex, 18-Ka'aihue, Kamuela, 19-Salgado-Medina, Michael, 2-Patterson, Jeremiah, 20-Johnson, Brandon, 20-Groves-Killebrew, Marquis, 24-Celestine, Jai-Ayviauynn, 25-Mann, Jabari, 3-Reescano, Kedrick, 30-Luke, Kayden, 31-Holloway, Justin, 32-Taliauli, Nela, 33-Loop, Tyler, 40-Small, Jared, 42-Lolesio, Dominic, 45-Darton, Kevon, 5-Lemonious-Craig, Montana, 50-Matautia, Shannco, 51-Mustain, Tyler, 53-Capra, Joey, 7-Freeney, Demetrius, 8-Lane II, Sterlng, 87-Powell, Tyler, 88-Burnett, Keyan, 9-Holman, Jackson, 90-Keneley, Lance, 91-Johnson, Isaiah, 95-Mailoto, Keanu

BYU

1-Hill, Keanu, 1-Harper, Micah, 10-Satuala, Faletau, 11-Kingston, Parker, 13-Phillips, Jojo, 15-Ebunoha, Chika, 18-Hagen, Cody, 19-Kaufusi, Ace, 21-Nawahine, Enoch, 21-Johnson, Evan, 22-Prassas, Tommy, 22-Fakahua, Mason, 23-Kabeya, Jonathan, 23-Haunga, Pokaiaua, 24-Alexander, Therrian, 25-Alfrey, Talan, 26-Slade, Ethan, 27-Martin, LJ, 3-Damuni, Raider, 31-Doe, Kevin, 35-Vander Haar, Sam, 38-VanSteenkiste, Payton, 4-Davis, Miles, 4-Bamba, Mory, 41-Moa, Sione, 42-Paulo, Ray, 44-Ferrin, Will, 44-Asiata, Ephraim, 45-Po'uha, Viliami, 47-Riggs, Dalton, 48-Schoonover, Bodie, 54-Esera, Siale, 55-Taumoepeau, John, 56-Eichorn, Jake, 58-Moa, Aisea, 59-Lutui, Logan, 79-Chidester, Kaden, 80-Swanson, Ryner, 90-Latu, David, 95-Toomalatai, Luke, 99-Singh, Joshua





ARIZONA

			Drive Started			Drive Ende	ed	Cons	umed
Team	Qtr	Spot	Time	Obtained	Spot	Time	How lost	PI - Yds	TOP
ZONA	1st	ZONA05	08:19	Downs	BYU00	03:27	*TOUCHDOWN	11 - 95	04:52
ZONA	2nd	ZONA25	13:30	Kickoff	BYU28	10:10	Interception	7 - 47	03:20
ZONA		ZONA25	06:30	Kickoff	BYU24	01:49	Downs	11 - 51	04:41
ZONA		ZONA12	00:09	Punt	ZONA11	00:00	End of half	11	00:09
ZONA	3rd	ZONA25	15:00	Kickoff	ZONA25	14:55	Interception	1 - 0	00:05
ZONA		ZONA25	14:50	Kickoff	ZONA15	14:08	Fumble	210	00:42
ZONA		ZONA35	13:11	Kickoff	ZONA50	10:54	Punt	6 - 15	02:17
ZONA		ZONA49	09:52	Punt	BYU29	06:12	*FIELD GOAL	8 - 22	03:40
ZONA		ZONA25	01:47	Kickoff	BYU03	09:02	*FIELD GOAL	18 - 72	07:45
ZONA	4th	ZONA25	05:38	Kickoff	BYU00	02:58	*TOUCHDOWN	10 - 75	02:40
ZONA		ZONA32	02:49	Fumble	ZONA36	01:53	Downs	4 - 4	00:56
ZONA		ZONA01	01:32	Punt	ZONA01	01:02	Interception	4 - 0	00:30
ZONA		ZONA25	01:02	Kickoff	BYU47	00:00	End of half	3 - 28	01:02
Arizona			Q1	Q2	Q3	Q4	H1	H2	Total
Time of pos	ssession		04:52	08:10	08:31	11:06	13:02	19:37	32:39
3rd down c	onversions		2-2	2-4	5-9	2-4	4-6	7-13	11-19
Average fie	eld position		ZONA05	ZONA21	ZONA32	ZONA21	ZONA17	ZONA27	ZONA24
4th down c	onversions		0-0	0-1	1-1	0-2	0-1	1-3	1-4

BYU

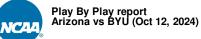
			Drive Starte	ed		Drive Ende	ed	Cons	umed
Team	Qtr	Spot	Time	Obtained	Spot	Time	How lost	PI - Yds	TOP
BYU	1st	BYU25	15:00	Kickoff	ZONA05	08:19	Downs	12 - 70	06:41
BYU		BYU25	03:27	Kickoff	ZONA00	13:30	*TOUCHDOWN	10 - 75	04:57
BYU	2nd	BYU01	10:10	Interception	ZONA00	06:30	*TOUCHDOWN	7 - 99	03:40
BYU		BYU24	01:49	Downs	BYU44	00:09	Punt	5 - 20	01:40
BYU	3rd	ZONA09	14:55	Interception	ZONA00	14:50	*TOUCHDOWN	1 - 9	00:05
BYU		ZONA15	14:08	Fumble	ZONA15	13:11	*FIELD GOAL	4 - 0	00:57
BYU		BYU14	10:54	Punt	BYU14	09:52	Punt	3 - 0	01:02
BYU		BYU25	06:12	Kickoff	ZONA21	01:47	*FIELD GOAL	10 - 54	04:25
BYU	4th	BYU25	09:02	Kickoff	ZONA00	05:38	*TOUCHDOWN	6 - 75	03:24
BYU		ZONA42	02:57	Kickoff	ZONA32	02:49	Fumble	1 - 10	00:08
BYU		ZONA36	01:53	Downs	ZONA34	01:32	Punt	3 - 2	00:21
BYU			Q1	Q2	Q3	Q4	H1	H2	Total
Time of po	ossession		10:0	06:50	06:29	03:54	16:58	10:23	27:21
3rd down	conversions	3	2-4	0-1	1-4	1-2	2-5	2-6	4-11
Average fi	ield positior	ı	BYU	25 BYU13	ZONA46	BYU49	BYU19	ZONA48	BYU40
4th down	conversions	3	1-2	. 0-0	0-0	0-0	1-2	0-0	1-2





			Drive Start	ed	1	Drive E	nded	Consu	med
Team	Qtr	Spot	Time	Obtained	Spot	Time	How lost	PI - Yds	TOP
BYU	1st	BYU25	15:00	Kickoff	ZONA05	08:19	Downs	12 - 70	06:41
ZONA		ZONA05	08:19	Downs	BYU00	03:27	*TOUCHDOWN	11 - 95	04:52
BYU		BYU25	03:27	Kickoff	ZONA00	13:30	*TOUCHDOWN	10 - 75	04:57
ZONA	2nd	ZONA25	13:30	Kickoff	BYU28	10:10	Interception	7 - 47	03:20
BYU		BYU01	10:10	Interception	ZONA00	06:30	*TOUCHDOWN	7 - 99	03:40
ZONA		ZONA25	06:30	Kickoff	BYU24	01:49	Downs	11 - 51	04:41
BYU		BYU24	01:49	Downs	BYU44	00:09	Punt	5 - 20	01:40
ZONA		ZONA12	00:09	Punt	ZONA11	00:00	End of half	11	00:09
ZONA	3rd	ZONA25	15:00	Kickoff	ZONA25	14:55	Interception	1 - 0	00:05
BYU		ZONA09	14:55	Interception	ZONA00	14:50	*TOUCHDOWN	1 - 9	00:05
ZONA		ZONA25	14:50	Kickoff	ZONA15	14:08	Fumble	210	00:42
BYU		ZONA15	14:08	Fumble	ZONA15	13:11	*FIELD GOAL	4 - 0	00:57
ZONA		ZONA35	13:11	Kickoff	ZONA50	10:54	Punt	6 - 15	02:17
BYU		BYU14	10:54	Punt	BYU14	09:52	Punt	3 - 0	01:02
ZONA		ZONA49	09:52	Punt	BYU29	06:12	*FIELD GOAL	8 - 22	03:40
BYU		BYU25	06:12	Kickoff	ZONA21	01:47	*FIELD GOAL	10 - 54	04:25
ZONA		ZONA25	01:47	Kickoff	BYU03	09:02	*FIELD GOAL	18 - 72	07:45
BYU	4th	BYU25	09:02	Kickoff	ZONA00	05:38	*TOUCHDOWN	6 - 75	03:24
ZONA		ZONA25	05:38	Kickoff	BYU00	02:58	*TOUCHDOWN	10 - 75	02:40
BYU		ZONA42	02:57	Kickoff	ZONA32	02:49	Fumble	1 - 10	80:00
ZONA		ZONA32	02:49	Fumble	ZONA36	01:53	Downs	4 - 4	00:56
BYU		ZONA36	01:53	Downs	ZONA34	01:32	Punt	3 - 2	00:21
ZONA		ZONA01	01:32	Punt	ZONA01	01:02	Interception	4 - 0	00:30
ZONA		ZONA25	01:02	Kickoff	BYU47	00:00	End of half	3 - 28	01:02





1st Quarter

							1st Qı	Jarter					
Ariz	cona wins to	<i>ss and defers</i> (15:00) #33											
BY	U drive star		т.соор кі	скоп бр у	arus to tr			ndack.					
	0 BYU25 0 BYU25	(14:55) Sho	tgun #12 .	J.Retzlaff	pass com					own to BYU45. ght at BYU30, fo	r 12 yards to the I	BYU37 (#5	P1
1-1	0 BYU37	J.Manu; #2 (14:12) Sho O.Goss).				nplete	short left t	to #2 C.Re	oberts caugl	ht at BYU40, for	9 yards to the BY	U46 (#27	
2-1	BYU46										nds, 1ST DOWN,	PENALTY	RX3
1-1	0 ZONA34		tgun #12 .	J.Retzlaff							for 11 yards to the	e ZONA23	P4
2-1 3-3		(12:06) Sho (12:02) Sho (11:20) Sho	tgun #12 tgun #12 tgun #12	J.Retzlaff J.Retzlaff J.Retzlaff	rush mide rush right	dle for t for 5	7 yards g yards gaiı	ain to the n to the	ZONA16 (# ONA11 (#6	6 T.Brown). T.Brown; #3 T.S	B hurried by #42 mith), 1ST DOWN	I.	R5
2-1	2 ZONA13	ŻONA13 (# (09:53) Sho (09:13) Sho	11 C.Kenn tgun #12 . tgun #12 .	nedy; #18 J.Retzlaff	K.Ka'aihu rush mide	ue). dle for	1 yard los	ss to the Z	ONA14 (#4	2 D.Lolesio).	r 9 yards to the Z		
4-4	ZONA05	(#1 T.Davis (08:25) Sho		J.Retzlaff	pass inco			ht to #17 <i>yards, 06</i>		rown to ZONA00	, TURNOVER ON	I DOWNS.	
Ari	zona drive s	starts at 08:				. – ,	, - ,	, ,,					
1-1	0 ZONA05	(08:19) Tim (08:18) No #16 I.Glask	Huddle-Sh	otgun #1 ⁻	1 N.Fifita	pass ir	ncomplete	e short mi	ddle to #16	C.Hunter thrown	to ZONA20 QB h	urried by	
2-1	0 ZONA05		Huddle-Sh			pass c	omplete s	short left t	o #88 K.Bur	nett caught at Z	ONA09, for 15 yar	ds to the	P1
1-1	0 ZONA20					/ rush	middle for	r 13 yards	gain to the	ZONA33 (#2 M.)	Collins; #28 T.Wa	ll), 1ST	R2
1-1	0 ZONA33	(07:21) No #11 H.Tagg		otgun #1 ⁻	1 N.Fifita	pass ii	ncomplete	e short rig	ht to #2 J.Pa	atterson thrown t	o ZONA37 QB hu	rried by	
	0 ZONA33 0 ZONA44 ZONA50	(07:15) Sho (06:40) No	tgun #11 Huddle-Sh	otgun #30	0 K.Luke	rush m	niddle for	6 yards ga	ain to the ZC	DNA50 (#45 V.Po	A44, 1ST DOWN. o'uha). BYU44 QB hurried	d by #45	R3
3-4	ZONA50	(05:56) No									BYU47, for 3 yard ONA50 to ZONA4		
3-9	ZONA45					pass c	omplete o	deep mido	lle to #4 T.N	IcMillan caught a	at BYU15, for 39 y	ards to the	P4
	0 BYU16	(04:43) No	Huddle-Sh	otgun #7	Q.Conley						tty; #7 C.Wakley).		
2-7 3-8			Huddle-Sh	notgun #1 ⁻	1 N.Fifita	pass c	omplete s	short right		'U14 (#16 I.Glas monious-Craig c	aught at BYU05, f	or 14	P5
	BYU03	#33 T.Loop				.Salga	do-Medin	a, LS: #3 ⁻	1 J.Holloway	/).			
							Arizona 7	7, BYU 0. vards. 04	.50				
		(03:27) Tim				,		, ,	:52				
BY	U drive star		•	скот 65 у	ards to th	IE BYU	iuu, louc	NDACK.					
4 4	0 BYU25	(03:27) Tim		Ronati ru	ieh middle	a for P	varde goi	n ta tha P	VI 133 (#10 1	D.Johnson).			
	BYU33		tgun #27	L.Martin ri						liagalelei), 1ST [DOWN.		R6
1-1	0 BYU39		tgun #12	J.Retzlaff		omplete	e short mi	iddle to #5	5 D.Lassiter	thrown to ZONA	46 broken up by ‡	#2 3	
2-1	0 BYU39					nplete	short mide	dle to #27	L.Martin ca	ught at BYU44, f	or 7 yards to the	BYU46 (#6	
3-3		(01:06) Śho (#18 K.Ka'a	ihue), 1ST	DOWN.			0		·	. ,	r 12 yards to the 2	ZONA42	P7
1-1	0 ZONA42	(00:24) Sho			ish left for	r 1 yar	d gain to t	the ZONA	41 (#47 S.T	a'ufo'ou).			
			Time		1st Dov	wns		Conv	ersions				
-	nmary	Score	Poss	<u>R</u>	<u>Р</u>	<u>X</u>	<u> </u>	<u>3rd</u>	4td	Rushing	Passing	Penaltie	es
Ariz BYI	ona J	7 0	04:52 10:08	2 3	3 3	0 1	5 7	2-2 2-3	0-0 0-1	5-32 7-31	3-6-0-68 7-11-0-58	2-20 0-0	



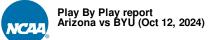


7-0

FIRST QUARTER								ZONA				BYU		
Score								7				0		
FIRST DOWNS								5				7		
RUSHES-YARDS (NET)							5-32				7-31		
PASSING YDS (NET)								68				58		
Passes Cmp-Att-Int								3-6-0				7-11-0		
TOTAL OFFENSE PLA	YS-YAR	DS						11-100				18-89		
Fumble Returns-Yards								0-0				0-0		
Punt Returns-Yards								0-0				0-0		
Kickoff Returns-Yards								0-0				0-0		
Interception Returns-Ya	irds							0-0				0-0		
Punts (Number-Avg)								0-0.0				0-0.0		
Fumbles-Lost								0-0				0-0		
Penalties-Yards								2-20				0-0		
Possession Time								04:52				10:08		
Third-Down Conversions	S							2 of 2				2 of 3		
Fourth-Down Conversion	ns							0 of 0				0 of 1		
Red-Zone Scores-Chan								1-1				1-2		
	A	RIZON	A						BY	υ				
Rushing	No. (Gain	Loss N	let TD	Lg	Avg	Rushing	No.	Gain	Loss	Net	TD	Lg	Avg
Quali Conley	3	16	1	15 0	13	5.0	Hinckley Ropati	3	14	0	14	0	8	4.7
Noah Fifita	1	11	0	11 0	11	11.0	Jake Retzlaff	3	12	1	11	0	7	3.7
Kayden Luke	1	6	0	6 0	6	6.0	LJ Martin	1	6	0	6	0	6	6.0
Passing	C-A-I	Yds	s TD	Lon	g	Sack	Passing	C-A-	1	Yds	TD	Long		Sack
Noah Fifita	3-6-0	68	1	39		0	Jake Retzlaff	7-11-	0	58	0	12		0
Receiving	TAR	R No.	Yards	YAC	TD	Long	Receiving	TAR	No.	Yards	YA	С Т	D	Long
Tetairoa McMillan	1	1	39	-1	0	39	Darius Lassiter	4	2	21	1:	3 (C	12
Keyan Burnett	1	1	15	11	0	15	Chase Roberts	2	2	21	1:	3 (C	12
Montana Lemonious-Cra	aig 1	1	14	5	1	14	Keelan Marion	2	1	11	2	2 (C	11
Chris Hunter	1	0	0	0	0	0	LJ Martin	1	1	7	2	2 ()	7
Punting	No.	Yds	Avg	Long	In20	ТВ	Punting	No.	Yds	Avg	Lon	ng l	n20	ТВ
Punt Returns	No.	Ya	ards	TD	L	.ong	Punt Returns	No.		Yards	٦	ΓD	L	ong
Kick Returns	No.	Y	ards	TD	L	.ong	Kick Returns	No.		Yards	1	ΓD	L	ong
Tackles	UA-A	. 1	Fotal	Sacks	6	TFL	Tackles	UA-/	4	Total	5	Sacks		TFL
Taye Brown	2-1		3	0.0		0.0	Crew Wakley	1-1		2		0.0		0.0
Jacob Manu	1-1		2	0.0		0.0	Marque Collins	1-1		2		0.0		0.0
Kamuela Ka'aihue	1-1		2	0.0		0.5	Isaiah Glasker	1-0		1		0.0		1.0
Owen Goss	1-1		2	0.0		0.0	Tanner Wall	0-1		1		0.0		0.0
Qtr Time Scoring Pl	lay													V-H

1st 03:27 ZONA - #5 M.Lemonious-Craig 14 yd pass from #11 N.Fifita (#33 T.Loop kick), 11-95, 04:52





2nd Quarter

2-9	ZONA41	 (03:27) Timeout. (01:59) Timeout by BYU. (14:59) Shotgun #12 J.Retzlaff pass complete short right to #27 L.Martin caught at ZONA43, for 6 yards to the ZONA35 (#1 T.Davis). 	
	ZONA35	(14:22) Shotgun #12 J.Retzlaff pass incomplete short right to #22 M.Fakahua thrown to ZONA30. (14:18) Shotgun #27 L.Martin rush right for 15 yards gain to the ZONA20 (#43 D.Johnson), out of bounds, 1ST DOWN. (13:35) Shotgun #12 J.Retzlaff pass complete deep left to #11 P.Kingston caught at ZONA00, for 20 yards to the ZONA00 TOUCHDOWN, clock 13:30, 1ST DOWN.	R8 P9
	ZONA03	#44 W.Ferrin kick attempt good (H: #35 S.Vander Haar, LS: #47 D.Riggs).	
		Arizona 7, BYU 7. 10 plays, 75 yards, 04:57	
		(13:30) Timeout.	
		(13:30) #44 W.Ferrin kickoff 65 yards to the ZONA00, Touchback. starts at 13:30 (13:29) No Huddle-Shotgun #11 N.Fifita pass complete short left to #7 Q.Conley caught at ZONA18, for 13 yards to the	P6
		ZONA38 (#7 C.Wakley), 1ST DOWN.	ΓŪ
		(12:48) Shotgun #3 K.Reescano rush left for 11 yards gain (4) to the ZONA49 (#28 T.Wall) PENALTY ZONA Holding (#59 R.Tapa'atoutai) 10 yards from ZONA42 to ZONA32.	_
		(12:26) Shotgun #11 N.Fifita pass complete deep left to #0 R.Murphy caught at BYU47, for 25 yards to the BYU43 (#28 T.Wall; #7 C.Wakley), 1ST DOWN.	P7
1-10	BYU43 BYU31	(11:41) Shotgun #11 N.Fifita rush middle for 12 yards gain to the BYU31 (#92 T.Batty), 1ST DOWN. (11:05) Shotgun #7 Q.Conley rush middle for 3 yards gain to the BYU28 (#16 I.Glasker).	R8
2-7 3-7	BYU28 BYU28	(10:24) Shotgun #11 N.Fifita pass incomplete short right to #7 Q.Conley thrown to BYU25 QB hurried by #59 L.Lutui. (10:18) Shotgun #11 N.Fifita pass intercepted by #28 T.Wall at BYU01 QB hurried by #45 V.Po'uha, End Of Play. 7 plays, 47 yards, 03:20	
BYU	drive star	ts at 10:10	
	BYU01	(10:10) Timeout. (10:10) #12 J.Retzlaff rush middle for 1 yard gain to the BYU02 (#47 S.Ta'ufo'ou; #27 O.Goss).	
	BYU02 BYU07	PENALTY ZONA Offside (#11 C.Kennedy) 5 yards from BYU02 to BYU07. NO PLAY. (09:16) Shotgun #12 J.Retzlaff pass complete short left to #5 D.Lassiter caught at BYU20, for 16 yards to the BYU23 (#20	P10
	BYU23 BYU39	M.Groves-Killebrew), 1ST DOWN. (08:52) Shotgun #12 J.Retzlaff rush middle for 16 yards gain to the BYU39 (#12 G.Smith), 1ST DOWN. (08:29) Shotgun #12 J.Retzlaff pass complete short middle to #1 K.Hill caught at BYU45, for 16 yards to the ZONA45, End	R11 P12
1-10	ZONA45	Of Play, 1ST DOWN. (07:55) Shotgun #7 H.Ropati rush middle for 0 yards to the ZONA45 (#47 S.Ta'ufo'ou).	
2-10 1-10	ZONA45 ZONA33	(07:22) Shotgun #7 H.Ropati rush left for 12 yards gain to the ZONA33 (#20 M.Groves-Killebrew), 1ST DOWN. (06:38) Shotgun #11 P.Kingston pass complete deep left to #27 L.Martin caught at ZONA03, for 33 yards to the ZONA00 TOUCHDOWN, clock 06:30, 1ST DOWN.	R13 P14
	ZONA03	#44 W.Ferrin kick attempt good (H: #35 S.Vander Haar, LS: #47 D.Riggs).	
		Arizona 7, BYU 14. 7 plays, 99 yards, 03:40	
		(06:30) Timeout. (06:30) #44 W.Ferrin kickoff 52 yards to the ZONA13 fair catch by #25 J.Mann at ZONA13.	
1-10		starts at 06:30	DO
	ZONA25	starts at 06:30 (06:29) Shotgun #11 N.Fifita pass complete short left to #5 M.Lemonious-Craig caught at ZONA26, for 16 yards to the ZONA41 (#1 M.Harper), 1ST DOWN.	P9
1-10	ZONA25 ZONA41	starts at 06:30 (06:29) Shotgun #11 N.Fifita pass complete short left to #5 M.Lemonious-Craig caught at ZONA26, for 16 yards to the ZONA41 (#1 M.Harper), 1ST DOWN. (05:55) Shotgun #11 N.Fifita pass complete short left to #4 T.McMillan caught at ZONA39, for 2 yards loss to the ZONA39 (#0 J.Robinson; #58 A.Moa).	P9
1-10 2-12	ZONA25 ZONA41 ZONA39	starts at 06:30 (06:29) Shotgun #11 N.Fifita pass complete short left to #5 M.Lemonious-Craig caught at ZONA26, for 16 yards to the ZONA41 (#1 M.Harper), 1ST DOWN. (05:55) Shotgun #11 N.Fifita pass complete short left to #4 T.McMillan caught at ZONA39, for 2 yards loss to the ZONA39 (#0 J.Robinson; #58 A.Moa). (05:11) Shotgun #11 N.Fifita pass incomplete short right to #16 C.Hunter thrown to ZONA45 broken up by #2 M.Collins. (05:06) Timeout by ARZ.	-
1-10 2-12 3-12	ZONA25 ZONA41 ZONA39 ZONA39	 starts at 06:30 (06:29) Shotgun #11 N.Fifita pass complete short left to #5 M.Lemonious-Craig caught at ZONA26, for 16 yards to the ZONA41 (#1 M.Harper), 1ST DOWN. (05:55) Shotgun #11 N.Fifita pass complete short left to #4 T.McMillan caught at ZONA39, for 2 yards loss to the ZONA39 (#0 J.Robinson; #58 A.Moa). (05:11) Shotgun #11 N.Fifita pass incomplete short right to #16 C.Hunter thrown to ZONA45 broken up by #2 M.Collins. (05:06) Timeout by ARZ. (05:05) Shotgun #11 N.Fifita pass complete short left to #4 T.McMillan caught at BYU43, for 18 yards to the BYU43, out of bounds at BYU43, 1ST DOWN. 	-
1-10 2-12 3-12 1-10	ZONA25 ZONA41 ZONA39	 starts at 06:30 (06:29) Shotgun #11 N.Fifita pass complete short left to #5 M.Lemonious-Craig caught at ZONA26, for 16 yards to the ZONA41 (#1 M.Harper), 1ST DOWN. (05:55) Shotgun #11 N.Fifita pass complete short left to #4 T.McMillan caught at ZONA39, for 2 yards loss to the ZONA39 (#0 J.Robinson; #58 A.Moa). (05:11) Shotgun #11 N.Fifita pass incomplete short right to #16 C.Hunter thrown to ZONA45 broken up by #2 M.Collins. (05:05) Shotgun #11 N.Fifita pass complete short left to #4 T.McMillan caught at BYU43, for 18 yards to the BYU43, out of 	-
1-10 2-12 3-12 1-10 2-7 3-3	ZONA25 ZONA41 ZONA39 ZONA39 BYU43 BYU40 BYU36	 starts at 06:30 (06:29) Shotgun #11 N.Fifita pass complete short left to #5 M.Lemonious-Craig caught at ZONA26, for 16 yards to the ZONA41 (#1 M.Harper), 1ST DOWN. (05:55) Shotgun #11 N.Fifita pass complete short left to #4 T.McMillan caught at ZONA39, for 2 yards loss to the ZONA39 (#0 J.Robinson; #58 A.Moa). (05:11) Shotgun #11 N.Fifita pass incomplete short right to #16 C.Hunter thrown to ZONA45 broken up by #2 M.Collins. (05:06) Timeout by ARZ. (05:05) Shotgun #11 N.Fifita pass complete short left to #4 T.McMillan caught at BYU43, for 18 yards to the BYU43, out of bounds at BYU43, 1ST DOWN. (04:32) Shotgun #1 N.Fifita pass complete short left to #3 K.Reescano caught at BYU40, for 4 yards to the BYU36 (#21 E.Johnson), out of bounds. (03:23) Shotgun #3 K.Reescano rush middle for 3 yards gain to the BYU33 (#11 H.Taggart), 1ST DOWN. 	-
1-10 2-12 3-12 1-10 2-7 3-3	ZONA25 ZONA41 ZONA39 ZONA39 BYU43 BYU40	 starts at 06:30 (06:29) Shotgun #11 N.Fifita pass complete short left to #5 M.Lemonious-Craig caught at ZONA26, for 16 yards to the ZONA41 (#1 M.Harper), 1ST DOWN. (05:55) Shotgun #11 N.Fifita pass complete short left to #4 T.McMillan caught at ZONA39, for 2 yards loss to the ZONA39 (#0 J.Robinson; #58 A.Moa). (05:11) Shotgun #11 N.Fifita pass incomplete short right to #16 C.Hunter thrown to ZONA45 broken up by #2 M.Collins. (05:06) Timeout by ARZ. (05:05) Shotgun #11 N.Fifita pass complete short left to #4 T.McMillan caught at BYU43, for 18 yards to the BYU43, out of bounds at BYU43, 1ST DOWN. (04:32) Shotgun #7 Q.Conley rush middle for 3 yards gain to the BYU40 (#1 M.Harper; #45 V.Po'uha). (04:00) Shotgun #11 N.Fifita pass complete short left to #3 K.Reescano caught at BYU40, for 4 yards to the BYU36 (#21 E.Johnson), out of bounds. (03:23) Shotgun #3 K.Reescano rush middle for 9 yards gain to the BYU24 (#21 E.Johnson). (02:04) Shotgun #3 K.Reescano rush middle for 0 yards to the BYU24 (#92 T.Batty). 	P10
1-10 2-12 3-12 1-10 2-7 3-3 1-10	ZONA25 ZONA41 ZONA39 ZONA39 BYU43 BYU40 BYU36 BYU36 BYU33	 starts at 06:30 (06:29) Shotgun #11 N.Fifita pass complete short left to #5 M.Lemonious-Craig caught at ZONA26, for 16 yards to the ZONA41 (#1 M.Harper), 1ST DOWN. (05:55) Shotgun #11 N.Fifita pass complete short left to #4 T.McMillan caught at ZONA39, for 2 yards loss to the ZONA39 (#0 J.Robinson; #58 A.Moa). (05:11) Shotgun #11 N.Fifita pass incomplete short right to #16 C.Hunter thrown to ZONA45 broken up by #2 M.Collins. (05:06) Timeout by ARZ. (05:05) Shotgun #11 N.Fifita pass complete short left to #4 T.McMillan caught at BYU43, for 18 yards to the BYU43, out of bounds at BYU43, 1ST DOWN. (04:32) Shotgun #7 Q.Conley rush middle for 3 yards gain to the BYU40 (#1 M.Harper; #45 V.Po'uha). (04:00) Shotgun #11 N.Fifita pass complete short left to #3 K.Reescano caught at BYU40, for 4 yards to the BYU36 (#21 E.Johnson), out of bounds. (03:23) Shotgun #3 K.Reescano rush middle for 3 yards gain to the BYU33 (#11 H.Taggart), 1ST DOWN. (02:46) Shotgun #3 K.Reescano rush middle for 9 yards gain to the BYU24 (#21 E.Johnson). (02:04) Shotgun #3 K.Reescano rush middle for 0 yards to the BYU24 (#92 T.Batty). (02:00) Timeout. (01:55) Shotgun #11 N.Fifita pass incomplete short right to #84 S.Olson thrown to BYU15 QB hurried by #16 I.Glasker. 	P10
1-10 2-12 3-12 1-10 2-7 3-3 1-10 2-1 3-1	ZONA25 ZONA41 ZONA39 ZONA39 BYU43 BYU40 BYU36 BYU33 BYU24 BYU24	 starts at 06:30 (06:29) Shotgun #11 N.Fifita pass complete short left to #5 M.Lemonious-Craig caught at ZONA26, for 16 yards to the ZONA41 (#1 M.Harper), 1ST DOWN. (05:55) Shotgun #11 N.Fifita pass complete short left to #4 T.McMillan caught at ZONA39, for 2 yards loss to the ZONA39 (#0 J.Robinson; #58 A.Moa). (05:11) Shotgun #11 N.Fifita pass incomplete short right to #16 C.Hunter thrown to ZONA45 broken up by #2 M.Collins. (05:05) Shotgun #11 N.Fifita pass complete short left to #4 T.McMillan caught at BYU43, for 18 yards to the BYU43, out of bounds at BYU43, 1ST DOWN. (04:32) Shotgun #7 Q.Conley rush middle for 3 yards gain to the BYU40 (#1 M.Harper; #45 V.Po'uha). (04:00) Shotgun #11 N.Fifita pass complete short left to #3 K.Reescano caught at BYU40, for 4 yards to the BYU36 (#21 E.Johnson), out of bounds. (03:23) Shotgun #3 K.Reescano rush middle for 9 yards gain to the BYU23 (#11 H.Taggart), 1ST DOWN. (02:46) Shotgun #3 K.Reescano rush middle for 9 yards gain to the BYU24 (#21 E.Johnson). (02:00) Timeout. 	P10
1-10 2-12 3-12 1-10 2-7 3-3 1-10 2-1 3-1 4-1 BYU	ZONA25 ZONA41 ZONA39 ZONA39 BYU43 BYU40 BYU36 BYU36 BYU33 BYU24 BYU24 BYU24 BYU24 BYU24	 starts at 06:30 (06:29) Shotgun #11 N.Fifita pass complete short left to #5 M.Lemonious-Craig caught at ZONA26, for 16 yards to the ZONA41 (#1 M.Harper), 1ST DOWN. (05:55) Shotgun #11 N.Fifita pass complete short left to #4 T.McMillan caught at ZONA39, for 2 yards loss to the ZONA39 (#0 J.Robinson; #58 A.Moa). (05:11) Shotgun #11 N.Fifita pass incomplete short right to #16 C.Hunter thrown to ZONA45 broken up by #2 M.Collins. (05:06) Timeout by ARZ. (05:05) Shotgun #11 N.Fifita pass complete short left to #4 T.McMillan caught at BYU43, for 18 yards to the BYU43, out of bounds at BYU43, 1ST DOWN. (04:32) Shotgun #7 Q.Conley rush middle for 3 yards gain to the BYU40 (#1 M.Harper; #45 V.Po'uha). (04:32) Shotgun #11 N.Fifita pass complete short left to #3 K.Reescano caught at BYU40, for 4 yards to the BYU36 (#21 E.Johnson), out of bounds. (03:23) Shotgun #3 K.Reescano rush middle for 3 yards gain to the BYU24 (#21 E.Johnson). (02:46) Shotgun #3 K.Reescano rush middle for 9 yards gain to the BYU24 (#21 E.Johnson). (02:04) Shotgun #11 N.Fifita pass incomplete short right to #84 S.Olson thrown to BYU15 QB hurried by #16 I.Glasker. (01:55) Shotgun #17 Q.Conley rush left for 0 yards to the BYU24 (#99 J.Singh; #93 B.Mangelson), TURNOVER ON DOWNS. The previous play is under automatic review - "Short of the line to gain". PLAY OVERTURNED. (Original Play: (01:54) Shotgun #7 Q.Conley rush left for 1 yard gain to the BYU23 (#93 B.Mangelson; #99 J.Singh), 1ST DOWN). 11 plays, 51 yards, 04:41 	P10
1-10 2-12 3-12 1-10 2-7 3-3 1-10 2-1 3-1 4-1 BYU 1-10	ZONA25 ZONA41 ZONA39 ZONA39 BYU43 BYU40 BYU36 BYU33 BYU24 BYU24 BYU24	 starts at 06:30 (06:29) Shotgun #11 N.Fifita pass complete short left to #5 M.Lemonious-Craig caught at ZONA26, for 16 yards to the ZONA41 (#1 M.Harper), 1ST DOWN. (05:55) Shotgun #11 N.Fifita pass complete short left to #4 T.McMillan caught at ZONA39, for 2 yards loss to the ZONA39 (#0 J.Robinson; #58 A.Moa). (05:11) Shotgun #11 N.Fifita pass incomplete short right to #16 C.Hunter thrown to ZONA45 broken up by #2 M.Collins. (05:05) Shotgun #11 N.Fifita pass complete short left to #4 T.McMillan caught at BYU43, for 18 yards to the BYU43, out of bounds at BYU43, 1ST DOWN. (04:32) Shotgun #11 N.Fifita pass complete short left to #3 K.Reescano caught at BYU40, for 4 yards to the BYU36 (#21 E.Johnson), out of bounds. (03:23) Shotgun #3 K.Reescano rush middle for 3 yards gain to the BYU33 (#11 H.Taggart), 1ST DOWN. (02:46) Shotgun #3 K.Reescano rush middle for 0 yards to the BYU24 (#92 T.Batty). (02:00) Timeout. (01:55) Shotgun #11 N.Fifita pass incomplete short right to #84 S.Olson thrown to BYU15 QB hurried by #16 I.Glasker. (01:54) Shotgun #7 Q.Conley rush left for 0 yards to the BYU24 (#99 J.Singh; #93 B.Mangelson), TURNOVER ON DOWNS. The previous play is under automatic review - "Short of the line to gain". PLAY OVERTURNED. (Original Play: 11 plays, 51 yards, 04:41 ta t01:49 (01:43) Shotgun #7 H.Ropati rush left for 9 yards gain to the BYU33 (#27 O.Goss). (01:18) Shotgun #7 H.Ropati rush left for 9 yards gain to the BYU33 (#27 O.Goss). 	P10
1-10 2-12 3-12 1-10 2-7 3-3 1-10 2-1 3-1 4-1 BYU 1-10 2-1	ZONA25 ZONA41 ZONA39 ZONA39 BYU43 BYU40 BYU36 BYU36 BYU33 BYU24 BYU24 BYU24 drive star BYU24	 (06:29) Shotgun #11 N.Fifita pass complete short left to #5 M.Lemonious-Craig caught at ZONA26, for 16 yards to the ZONA41 (#1 M.Harper), 1ST DOWN. (05:55) Shotgun #11 N.Fifita pass complete short left to #4 T.McMillan caught at ZONA39, for 2 yards loss to the ZONA39 (#0 J.Robinson; #58 A.Moa). (05:11) Shotgun #11 N.Fifita pass incomplete short right to #16 C.Hunter thrown to ZONA45 broken up by #2 M.Collins. (05:05) Shotgun #11 N.Fifita pass complete short left to #4 T.McMillan caught at BYU43, for 18 yards to the BYU43, out of bounds at BYU43, 1ST DOWN. (04:32) Shotgun #1 N.Fifita pass complete short left to #4 T.McMillan caught at BYU40, for 4 yards to the BYU43, out of bounds at BYU43, 1ST DOWN. (04:32) Shotgun #1 N.Fifita pass complete short left to #3 K.Reescano caught at BYU40, for 4 yards to the BYU36 (#21 E.Johnson), out of bounds. (03:23) Shotgun #3 K.Reescano rush middle for 3 yards gain to the BYU23 (#11 H.Taggart), 1ST DOWN. (02:46) Shotgun #3 K.Reescano rush middle for 9 yards gain to the BYU24 (#21 E.Johnson). (02:04) Shotgun #1 N.Fifita pass incomplete short right to #84 S.Olson thrown to BYU15 QB hurried by #16 I.Glasker. (01:55) Shotgun #11 N.Fifita pass incomplete short right to #84 S.Olson thrown to BYU15 QB hurried by #16 I.Glasker. (01:54) Shotgun #7 Q.Conley rush left for 0 yards to the BYU24 (#99 J.Singh; #93 B.Mangelson), TURNOVER ON DOWNS. The previous play is under automatic review - "Short of the line to gain". PLAY OVERTURNED. (Original Play: 11 plays, 51 yards, 04:41 (01:43) Shotgun #7 H.Ropati rush left for 9 yards gain to the BYU33 (#27 O.Goss). (01:43) Shotgun #12 J.Retzlaff pass complete short right to #1 K.Hill caught at BYU36, for 9 yards to the BYU42 (#43 D.Johnson; #18 K.Ka'aihue), 1ST DOWN. (00:55) Shotgun #12 J.Retzlaff rush right for 0 yards to the BYU42 (#11 C.Kennedy) PENALTY BYU Personal Foul (#7 	P10
1-10 2-12 3-12 1-10 2-7 3-3 1-10 2-1 3-1 4-1 BYU 1-10 2-1 1-10	ZONA25 ZONA41 ZONA39 ZONA39 BYU43 BYU40 BYU36 BYU33 BYU24 BYU24 BYU24 BYU24 BYU24 BYU24 BYU24 BYU24 BYU24 BYU24	 starts at 06:30 (06:29) Shotgun #11 N.Fifita pass complete short left to #5 M.Lemonious-Craig caught at ZONA26, for 16 yards to the ZONA41 (#1 M.Harper), 1ST DOWN. (05:55) Shotgun #11 N.Fifita pass complete short left to #4 T.McMillan caught at ZONA39, for 2 yards loss to the ZONA39 (#0 J.Robinson; #58 A.Moa). (05:11) Shotgun #11 N.Fifita pass incomplete short right to #16 C.Hunter thrown to ZONA45 broken up by #2 M.Collins. (05:06) Timeout by ARZ. (05:07) Shotgun #11 N.Fifita pass complete short left to #4 T.McMillan caught at BYU43, for 18 yards to the BYU43, out of bounds at BYU43, 1ST DOWN. (04:32) Shotgun #17 Q.Conley rush middle for 3 yards gain to the BYU40 (#1 M.Harper; #45 V.Po'uha). (04:32) Shotgun #11 N.Fifita pass complete short left to #3 K.Reescano caught at BYU40, for 4 yards to the BYU36 (#21 EJohnson), out of bounds. (03:23) Shotgun #3 K.Reescano rush middle for 9 yards gain to the BYU24 (#21 EJohnson). (02:04) Shotgun #3 K.Reescano rush middle for 9 yards gain to the BYU24 (#21 EJohnson). (02:04) Shotgun #11 N.Fifita pass incomplete short right to #84 S.Olson thrown to BYU15 QB hurried by #16 I.Glasker. (01:55) Shotgun #17 Q.Conley rush left for 0 yards to the BYU24 (#92 J.Singh; #33 B.Mangelson), TURNOVER ON DOWNS. The previous play is under automatic review - "Short of the line to gain". PLAY OVERTURNED. (Original Play: 11 Plays, 51 yards, 04:41 (01:54) Shotgun #7 H.Ropati rush left for 9 yards gain to the BYU23 (#38 B.Mangelson), TURNOVER ON DOWNS. (01:55) Shotgun #11 N.Fifta pass complete short right to #1 K.Hill caught at BYU36, for 9 yards to the BYU42 (#43 D.Johnson). (01:54) Shotgun #7 H.Ropati rush left for 9 yards gain to the BYU33 (#27 O.Goss). (01:54) Shotgun #12 J.Retzlaff pass complete short right to #1 K.Hill caught at BYU36, for 9 yards to the BYU42 (#43 D.Johnson; #18 K.Ka'aihue), 1ST DOWN. (00:55) Shotgun #12 J.Retzlaff rush	P10
1-10 2-12 3-12 1-10 2-7 3-3 1-10 2-1 3-1 4-1 BYU 1-10 2-1 1-10	ZONA25 ZONA41 ZONA39 ZONA39 BYU43 BYU40 BYU33 BYU24	 starts at 06:30 (06:29) Shotgun #11 N.Fifita pass complete short left to #5 M.Lemonious-Craig caught at ZONA26, for 16 yards to the ZONA41 (#1 M.Harper), 1ST DOWN. (05:55) Shotgun #11 N.Fifita pass complete short left to #4 T.McMillan caught at ZONA39, for 2 yards loss to the ZONA39 (#0 J.Robinson; #58 A.Moa). (05:11) Shotgun #11 N.Fifita pass incomplete short right to #16 C.Hunter thrown to ZONA45 broken up by #2 M.Collins. (05:06) Timeout by ARZ. (05:05) Shotgun #11 N.Fifita pass complete short left to #4 T.McMillan caught at BYU43, for 18 yards to the BYU43, out of bounds at BYU43, 1ST DOWN. (04:32) Shotgun #1 O.Conley rush middle for 3 yards gain to the BYU40 (#1 M.Harper; #45 V.Po'uha). (04:00) Shotgun #11 N.Fifita pass complete short left to #3 K.Reescano caught at BYU40, for 4 yards to the BYU36 (#21 E.Johnson), out of bounds. (03:23) Shotgun #3 K.Reescano rush middle for 3 yards gain to the BYU33 (#11 H.Taggart), 1ST DOWN. (02:46) Shotgun #3 K.Reescano rush middle for 9 yards gain to the BYU24 (#21 E.Johnson). (02:00) Timeout. (01:20) Timeout. (01:55) Shotgun #11 N.Fifita pass incomplete short right to #84 S.Olson thrown to BYU15 QB hurried by #16 I.Glasker. (01:54) Shotgun #17 Q.Conley rush left for 0 yards to the BYU24 (#99 J.Singh; #93 B.Mangelson), TURNOVER ON DOWNS. The previous play is under automatic review - "Short of the line to gain". PLAY OVERTURNED. (Original Play: (11:54) Shotgun #7 Q.Conley rush left for 1 yards gain to the BYU33 (#27 O.Goss). (01:43) Shotgun #1 H.Ropati rush left for 9 yards gain to the BYU33 (#27 O.Goss). (01:43) Shotgun #12 J.Retzlaff pass complete short right to #1 K.Hill caught at BYU36, for 9 yards to the BYU42 (#43 D.Johnson; #18 K.Ka'aihue), 1ST DOWN. (05:55) Shotgun #12 J.Retzlaff rush right for 0 yards to the BYU42 (#11 C.Kennedy) PENALTY BYU Personal Foul (#7 H.Ropati) 15 yards from BYU42 to BYU27. NO PLAY.	P10



		C.Kennedy.
3-8	BYU44	(00:23) Shotgun #12 J.Retzlaff pass incomplete deep left to #13 J.Phillips thrown to ZONA13.
4-8	BYU44	(00:11) #35 S. Vander Haar punt 44 yards to the ZONA12 fair catch by #2 J.Patterson at ZONA12.

BYU44 (00:11) #35 Š.Vander Haar punt 44 yards to the ZONA12 fair catch by #2 J.Patterson at ZONA12. 5 plays, 20 yards, 01:40

Arizona drive starts at 00:09 1-10 ZONA12 Kneel down by #11 N.Fifita at ZONA11 for loss of 1 yard. 1 plays, -1 yards, 00:09

		Time		1st D	owns		Conve	rsions			
Summary	Score	Poss	R	Р	Х	Т	3rd	4td	Rushing	Passing	Penalties
Arizona	0	08:10	2	4	0	6	2-4	0-1	9-33	6-10-1-74	2-15
BYU	14	06:50	3	5	0	8	0-2	1-1	6-53	7-10-0-117	1-15





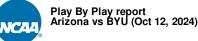
SECOND QUARTER									ZONA				ΒΥι	J	
Score									0				14		
FIRST DOWNS									6				8		
RUSHES-YARDS (NET))								9-33				6-53	3	
PASSING YDS (NET)									74				117		
Passes Cmp-Att-Int									6-10-1				7-10-	0	
TOTAL OFFENSE PLA	YS-YAI	RDS							19-107				16-17	70	
Fumble Returns-Yards									0-0				0-0		
Punt Returns-Yards									0-0				0-0		
Kickoff Returns-Yards									0-0				0-0		
Interception Returns-Ya	rds								0-0				1-0		
Punts (Number-Avg)									0-0.0				1-44.	0	
Fumbles-Lost									0-0				0-0		
Penalties-Yards									2-15				1-15	5	
Possession Time									08:10				06:5	0	
Third-Down Conversions	5								2 of 4				0 of	2	
Fourth-Down Conversion	าร								0 of 1				1 of	1	
Red-Zone Scores-Chanc	ces								0-0				0-0		
		ARIZO	ONA							BY	U				
Rushing	No.	Gain	Loss	Net	t TD	Lg	Avg	Rushing	No.	Gain	Loss	Net	TD	Lg	Av
Kedrick Reescano	4	16	0	16	0	9	4.0	Hinckley Ropati	3	21	0	21	0	12	7.0
Noah Fifita	1	12	0	12	0	12	12.0	Jake Retzlaff	2	17	0	17	0	16	8.5
Quali Conley	3	6	0	6	0	3	2.0	LJ Martin	1	15	0	15	0	15	15.
TEAM	1	0	1	-1	0	0	-1.0								
Passing	C-A-	1	Yds	TD	Lon	g	Sack	Passing	C-A-I	Y	ds	TD	Long	g	Sack
Noah Fifita	6-10-	1	74	0	25		0	Jake Retzlaff	6-9-0	8	34	1	20		0
								Parker Kingston	1-1-0	3	33	1	33		0
Receiving	TA	R No	o. Yar	ds	YAC	TD	Long	Receiving	TAR	No.	Yards	S Y	AC	TD	Long
Tetairoa McMillan	2	2	! 16	3	0	0	18	LJ Martin	2	2	39	1	1	1	33
Reymello Murphy	1	1	25	5	4	0	25	Keanu Hill	2	2	25	1	6	0	16
Montana Lemonious-Cra	aig 2	1	16	6	15	0	16	Parker Kingston	2	1	20		C	1	20
Quali Conley	2	1	13	3	20	0	13	Chase Roberts	1	1	17		4	0	17
Punting	No.	Yds	Avg	L	ong	In20	тв	Punting	No.	Yds	Avg	Lo	ng	In20	TE
			<u> </u>		•			Sam Vander Haar	1	44	44.0	4	•	1	0
Punt Returns	No.		Yards		TD	L	.ong	Punt Returns	No.		Yards		TD	L	.ong
Kick Returns	No.		Yards		TD		.ong	Kick Returns	No.		Yards		TD		.ong
Tackles	U	A-A	Tota		Sack	s	TFL	Tackles	UA-/	4	Total		Sacks	;	TFL
Dalton Johnson		1-1	2		0.0		0.0	Crew Wakley	1-1		2		0.0		0.0
Genesis Smith		2-0	2		0.0		0.0	Evan Johnson	2-0		2		0.0		0.0
Marquis Groves-Killebre		2-0	2		0.0		0.0	Micah Harper	1-1		2		0.0		0.0
Owen Goss					Tyler Batty	2-0		2		0.0		0.0			
Qtr Time Scoring PI								,,	-						V-H
-	-	ton 20	vd pace	from	#10 D	otaloff	(#44 W/ Eq	rrin kick), 10-75, 04:57							0-7
2nd 13:30 BYU - #11 I															





2rd O o rt

		3rd Quarter (15:00) #44 W.Ferrin kickoff 65 yards to the ZONA00, Touchback.	
-		starts at 15:00	
1-10	ZONA25	(14:55) Shotgun #11 N.Fifita pass intercepted by #0 J.Robinson at ZONA12 #0 J.Robinson return 3 yards to the ZONA09 (#11 N.Fifita).	
BYU	drive star	ts at 14:55	
		(14:50) Shotgun #12 J.Retzlaff pass complete short right to #2 C.Roberts caught at ZONA00, for 9 yards to the ZONA00 TOUCHDOWN, clock 14:50.	
	ZONA03	#44 W.Ferrin kick attempt good (H: #35 S.Vander Haar, LS: #47 D.Riggs).	
		Arizona 7, BYU 21. 1 plays, 9 yards, 00:05	
		(14:50) Timeout.	
Arizo	na drive s	(14:50) #44 W.Ferrin kickoff 65 yards to the ZONA00, Touchback. starts at 14:50	
		(14:49) Shotgun #7 Q.Conley rush left for 3 yards gain to the ZONA28 (#11 H.Taggart). (14:14) Shotgun #11 N.Fifita sacked for loss of 13 yards to the ZONA15 (#16 I.Glasker), fumble by #11 N.Fifita recovered by BYU #11 H.Taggart at ZONA15, End Of Play.	
BYU	drive star	2 plays, -10 yards, 00:42 ts at 14:08	
1-10	ZONA15	(14:08) Shotgun #12 J.Retzlaff rush middle for 0 yards to the ZONA15 (#6 T.Brown; #43 D.Johnson).	
2-10 3-10	ZONA15 ZONA15	(13:22) Shotgun #12 J.Retzlaff pass incomplete short left to #5 D.Lassiter thrown to ZONA10.(13:18) Shotgun #12 J.Retzlaff pass incomplete short middle to #5 D.Lassiter thrown to ZONA10.	
4-10	ZONA15	(13:10) #44 W.Ferrin field goal attempt from 33 yards GOOD (H: #35 S.Vander Haar, LS: #47 D.Riggs), clock 13:11.	t
		Arizona 7, BYU 24. 4 plays, 0 yards, 00:57	
		(13:11) Timeout.	
Arizo	na drive s	(13:11) #44 W.Ferrin kickoff 61 yards to the ZONA04, out of bounds at ZONA04.	
1-10	ZONA35	(13:11) Shotgun #7 Q.Conley rush middle for 2 yards loss to the ZONA33 (#93 B.Mangelson). (12:30) Shotgun #11 N.Fifita pass complete short right to #5 M.Lemonious-Craig caught at ZONA37, for 4 yards to the	
3-8	ZONA37	ZONA37, out of bounds at ZONA37. (11:53) Shotgun #11 N.Fifita pass complete short right to #2 J.Patterson caught at ZONA48, for 11 yards to the ZONA48, sub of bounds at ZONA48, for 11 yards to the ZONA48, sub of bounds at ZONA48.	P12
1-10	ZONA48	out of bounds at ZONA48, 1ST DOWN. (11:46) Shotgun #7 Q.Conley rush right for 2 yards gain to the ZONA50 (#11 H.Taggart).	
2-8	ZONA50	(11:11) Shotgun #11 N.Fifita pass incomplete short right to #84 S.Olson thrown to BYU48 QB hurried by #95 L.Toomalatai.	
		(11:07) Shotgun #11 N.Fifita pass incomplete short middle to #88 K.Burnett thrown to BYU36. (11:00) #19 M.Salgado-Medina punt 36 yards to the BYU14 fair catch by #11 P.Kingston at BYU14. 6 plays, 15 yards, 02:17	
BYU	drive star	ts at 10:54	
1-10	BYU14	(10:54) Timeout. (10:54) Shotgun #12 J.Retzlaff pass incomplete short middle to #80 R.Swanson thrown to BYU14.	
	BYU14	(10:50) Shotgun #12 J.Retzlaff pass incomplete short left to #88 M.Ta'ase thrown to BYU16.	
	BYU14 BYU14	(10:46) Shotgun #27 L.Martin rush right for 0 yards to the BYU14 (#90 L.Keneley; #91 I.Johnson). (10:04) #35 S.Vander Haar punt 49 yards to the ZONA37 #2 J.Patterson return 12 yards to the ZONA49 (#24 T.Alexander).	
		3 plays, 0 yards, 01:02	
		s tarts at 09:52 (09:51) Shotgun #11 N.Fifita pass incomplete short left to #0 R.Murphy thrown to BYU47.	
		(09:48) Shotgun #3 K.Reescano rush left for 3 yards gain to the BYU48 (#92 T.Batty; #55 J.Taumoepeau). (09:07) Shotgun #11 N.Fifita pass complete short left to #7 Q.Conley caught at BYU47, for 5 yards to the BYU43 (#41	
4-2	BYU43	S.Moa; #58 A.Moa). (08:19) Shotgun #11 N.Fifita pass complete short right to #4 T.McMillan caught at BYU40, for 12 yards to the BYU31 (#11 H.Taggart), 1ST DOWN.	P13
	BYU31 BYU29	(07:42) Shotgun #7 Q.Conley rush right for 2 yards gain to the BYU29 (#11 H.Taggart; #48 B.Schoonover). (07:05) Shotgun #11 N.Fifita pass incomplete short middle to #4 T.McMillan thrown to BYU15.	
	BYU29	(07:01) Shotgun #11 N.Fifita rush right for 0 yards to the BYU29 (#92 T.Batty). (06:16) #33 T.Loop field goal attempt from 47 yards GOOD (H: #19 M.Salgado-Medina, LS: #31 J.Holloway), clock 06:12.	
4-8	BYU29	(06:16) #33 1.Loop field goar allempt from 47 yards GOOD (H: #19 M.Saigado-Medina, LS: #31 J.Holloway), clock 06:12. Arizona 10, BYU 24.	
ļ		8 plays, 22 yards, 03:40	
BVII	drivo otori	(06:12) Timeout. (06:12) #33 T.Loop kickoff 65 yards to the BYU00, Touchback.	
1-10	BYU25	t s at 06:12 (06:12) Shotgun #7 H.Ropati rush middle for 15 yards gain to the BYU40 (#12 G.Smith; #27 O.Goss), 1ST DOWN.	R16
	BYU40	(05:29) Shotgun #27 L.Martin rush right for 2 yards gain to the BYU42 (#91 I.Johnson; #90 L.Keneley).	
	BYU42 BYU42	(04:47) Shotgun #12 J.Retzlaff pass incomplete short middle to #5 D.Lassiter thrown to BYU50. PENALTY ZONA Offside (#46 T.Uiagalelei) 5 yards from BYU42 to BYU47. NO PLAY.	
3-3	BYU47 BYU50	(04:42) Shotgun #27 L.Martin rush middle for 3 yards gain to the BYU50 (#3 T.Smith; #12 G.Smith), 1ST DOWN. (03:57) Shotgun #12 J.Retzlaff pass complete short right to #2 C.Roberts caught at ZONA47, for 14 yards to the ZONA36	R17 P18
		(#1 T.Davis; #3 T.Smith), 1ST DOWN. (03:17) Shotgun #12 J.Retzlaff pass complete short right to #5 D.Lassiter caught at ZONA25, for 11 yards to the ZONA25	P19
		(#7 D.Freeney), out of bounds, 1ST DOWN.	
1-10	ZUNA25	(02:45) Shotgun #12 J.Retzlaff pass complete short right to #1 K.Hill caught at ZONA25, for 4 yards to the ZONA21 (#43 D.Johnson; #7 D.Freeney).	
		POWERED BY genius sports	



2-6 ZONA21 (02:02) Shotgun #12 J.Retzlaff pass incomplete short right to #2 C.Roberts thrown to ZONA03. 3-6

3-6	ZONA21	(01:57) Shotgun #12 J.Retzlaff pass incomplete short middle to #5 D.Lassiter thrown to ZONA05.
4-6	ZONA21	(01:50) #44 W.Ferrin field goal attempt from 39 yards GOOD (H: #35 S.Vander Haar, LS: #47 D.Ri

ZONA21 (01:50) #44 W.Ferrin field goal attempt from 39 yards GOOD (H: #35 S.Vander Haar, LS: #47 D.Riggs), clock 01:47.

Arizona 10, BYL	J 27.
10 plays Edwards	01.05

(01:47) #44 W.Ferrin kickoff 65 yards to the ZONA00, Touchback.

Arizona drive starts at 01:47

1-10 ZONA25 (01:46) Shotgun #11 N.Fifita pass incomplete short right to #4 T.McMillan thrown to ZONA30.

2-10 ZONA25 (01:41) Shotgun #11 N.Fifita rush left for 6 yards gain to the ZONA31, out of bounds at ZONA31.

3-4 ZONA31 (01:02) Shotgun #11 N.Fifita pass complete short middle to #88 K.Burnett caught at ZONA41, for 14 yards to the ZONA45 P14 (#0 J.Robinson), 1ST DOWN.

1-10 ZONA45 (00:30) Shotgun #11 N.Fifita pass complete short right to #88 K.Burnett caught at ZONA50, for 5 yards to the ZONA50, End Of Play.

ZONA50 (00:00) Shotgun #30 K.Luke rush middle for 2 yards loss to the ZONA48 (#99 J.Singh). 2-5

		Time		1st D	owns		Conve	ersions			
Summary	Score	Poss	R	Р	Х	Т	3rd	4td	Rushing	Passing	Penalties
Arizona	3	08:31	0	3	0	3	2-5	1-1	91	6-12-1-51	1-5
BYU	13	06:29	2	2	0	4	1-4	0-0	5-20	4-11-0-38	0-0





In20

0

ΤВ

0

Long

Long

TFL

0.0

0.0

0.0

1.0

V-H

0-7

0-10

3-10

3-13

Long

49

TD

TD

1-1

0-1

1-0

2

1

1

Sacks

0.0

0.0

0.0

0.0

THIRD QUARTER									ZONA				BYU		
Score									3				13		
FIRST DOWNS									3				4		
RUSHES-YARDS (NE	T)								91				5-20		
PASSING YDS (NET)									51				38		
Passes Cmp-Att-Int									6-12-1				4-11-()	
TOTAL OFFENSE PL	AYS-YA	RDS							21-50				16-58	3	
Fumble Returns-Yards									0-0				0-0		
Punt Returns-Yards									1-12				0-0		
Kickoff Returns-Yards									0-0				0-0		
Interception Returns-Y	ards								0-0				1-3		
Punts (Number-Avg)									1-36.0				1-49.0	D	
Fumbles-Lost									1-1				0-0		
Penalties-Yards									1-5				0-0		
Possession Time									08:31				06:29)	
Third-Down Conversion	ns								2 of 5				1 of 4	ŀ	
Fourth-Down Conversi	ons								1 of 1				0 of C)	
Red-Zone Scores-Cha	nces								1-1				2-2		
		ARIZ	ONA						BYU						
Rushing	No.	Gain	Loss	Net	TD	Lg	Avg	Rushing	No.	Gain	Loss	Net	TD	Lg	Avg
Quali Conley	4	7	2	5	0	3	1.2	Hinckley Ropati	1	15	0	15	0	15	15.0
Kedrick Reescano	1	3	0	3	0	3	3.0	LJ Martin	3	5	0	5	0	3	1.7
Kayden Luke	1	0	2	-2	0	0	-2.0	Jake Retzlaff	1	0	0	0	0	0	0.0
Noah Fifita	3	6	13	-7	0	6	-2.3								
Passing	C-A	-1	Yds	TD	Long	l	Sack	Passing	C-/	4-I	Yds	TD	Long	9	Sack
Noah Fifita	6-12	-1	51	0	14		1	Jake Retzlaff	4-1	1-0	38	1	14		0
Receiving	TAR	No.	Yards	s YA	AC 1	D	Long	Receiving	TAR	No.	Yards	s Y	AC .	TD	Long
Keyan Burnett	3	2	19	2	1	0	14	Chase Roberts	3	2	23		1	1	14
Tetairoa McMillan	3	1	12	9	9	0	12	Darius Lassiter	5	1	11		0	0	11
Jeremiah Patterson	1	1	11	()	0	11	Keanu Hill	1	1	4		4	0	4
Quali Conley	1	1	5	2	1	0	5	Ryner Swanson	1	0	0		0	0	0

1	11	0	0	11	Keanu Hill	1	1	4	
1	5	4	0	5	Ryner Swanson	1	0	0	
Yds	Avg	Long	In20	тв	Punting	No.	Yds	Avg	
36	36.0	36	1	0	Sam Vander Haar	1	49	49.0	
Y	ards	TD	Lo	ong	Punt Returns	No.		Yards	
	12	0	1	2					
Y	ards	TD	Lo	ng	Kick Returns	No.		Yards	
	Total	Sack	s	TFL	Tackles	UA-A	ı	Total	
	2	0.0		0.0	Harrison Taggart	3-1		4	

Tyler Batty

Aisea Moa

Blake Mangelson

Qtr Time Scoring Play

Punting

Punt Returns

Kick Returns

Dalton Johnson

Genesis Smith

Isaiah Johnson

Demetrius Freeney

Tackles

Jeremiah Patterson

Michael Salgado-Medina

3rd 14:50 BYU - #2 C.Roberts 9 yd pass from #12 J.Retzlaff (#44 W.Ferrin kick), 1-9, 00:05

0.0

0.0

0.0

0.0

0.0

0.0

2

2

2

3rd 13:11 BYU - #44 W.Ferrin 33 yd FG, 4-0, 00:57

3rd 06:12 ZONA - #33 T.Loop 47 yd FG, 8-22, 03:40

No.

1

No.

1

No.

UA-A

0-2

1-1

0-2

0-2

3rd 01:47 BYU - #44 W.Ferrin 39 yd FG, 10-54, 04:25





		4th Quarter	
		(15:00) Shotgun #11 N.Fifita rush left for 8 yards gain to the BYU44 (#92 T.Batty), 1ST DOWN.	R15
	BYU44 BYU43	(14:19) Shotgun #7 Q.Conley rush middle for 1 yard gain to the BYU43 (#16 I.Glasker). (13:38) Shotgun #11 N.Fifita pass complete short right to #7 Q.Conley caught at BYU36, for 7 yards to the BYU36 (#11	
3-2	BYU36	H.Taggart). (13:02) Shotgun #11 N.Fifita pass complete short middle to #16 C.Hunter caught at BYU37, for 3 yards to the BYU33	P16
		(#99 J.Singh; #58 A.Moa), 1ST DOWN.	110
	BYU33 BYU33	(12:25) Shotgun #11 N.Fifita pass incomplete short right to #4 T.McMillan thrown to BYU33 broken up by #13 I.Bagnah. (12:22) Shotgun #11 N.Fifita pass complete short right to #4 T.McMillan caught at BYU21, for 11 yards to the BYU22 (#7 C.Wakley), 1ST DOWN.	P17
	BYU22 BYU21	(11:43) Shotgun #3 K.Reescano rush middle for 1 yard gain to the BYU21 (#94 J.Nelson). (11:08) Shotgun #11 N.Fifita pass complete short left to #3 K.Reescano caught at BYU19, for 7 yards to the BYU14 (#0 J.Robinson).	
3-2	BYU14	(10:35) Shotgun #11 N.Fifita pass complete short right to #84 S.Olson caught at BYU10, for 6 yards to the BYU08 (#17	P18
1-G	BYU08	J.Kelly), 1ST DOWN. (09:54) Shotgun #11 N.Fifita pass complete short left to #13 D.Hyatt caught at BYU05, for 5 yards to the BYU03 (#7 C.Wakley).	
	BYU03 BYU03	(09:19) Shotgun #11 N.Fifita pass incomplete short right to #13 D.Hyatt thrown to BYU00.	
	BYU03	(09:12) Shotgun #11 N.Fifita pass incomplete short left thrown to BYU00 QB hurried by #59 L.Lutui. (09:04) #33 T.Loop field goal attempt from 21 yards GOOD (H: #19 M.Salgado-Medina, LS: #31 J.Holloway), clock	
		09:02. Arizona 13, BYU 27.	
		18 plays, 72 yards, 07:45	I
		(09:02) Timeout.	
BYU	drive star	(09:02) #33 T.Loop kickoff 65 yards to the BYU00, Touchback. ts at 09:02	
		(09:02) Timeout.	Doo
	BYU25	(09:02) Shotgun #12 J.Retzlaff pass complete deep middle to #5 D.Lassiter caught at BYU48, for 38 yards to the ZONA37 (#42 D.Lolesio), 1ST DOWN.	P20
1-10	ZONA37	(08:16) Shotgun #7 H.Ropati rush right for 5 yards gain to the ZONA32 (#42 D.Lolesio).	
2-5 3-1	ZONA32 ZONA28	(07:33) Shotgun #27 L.Martin rush middle for 4 yards gain to the ZONA28 (#43 D.Johnson). (06:46) Shotgun #27 L.Martin rush middle for 16 yards gain to the ZONA12 (#23 E.Karnley), 1ST DOWN, PENALTY	RX22
1-G		ZONA Face Mask (#23 E.Karnley) 6 yards from ZONA12 to ZONA06, 1ST DOWN. (06:22) Shotgun #17 K.Marion rush right for 5 yards gain to the ZONA01 (#12 G.Smith).	
2-G		(05:43) Timeout by BYU. (05:40) Shotgun #27 L.Martin rush middle for 1 yard gain to the ZONA00 TOUCHDOWN, clock 05:38. #44 W.Ferrin kick attempt good (H: #35 S.Vander Haar, LS: #47 D.Riggs).	
	ZONAGO	Arizona 13, BYU 34.	
		6 plays, 75 yards, 03:24	
Arizo	ona drive s	(05:38) #44 W.Ferrin kickoff 65 yards to the ZONA00, Touchback. starts at 05:38	
1-10 2-10	ZONA25 ZONA25	(05:37) Shotgun #11 N.Fifita pass incomplete short right to #4 T.McMillan thrown to ZONA29. (05:33) Shotgun #11 N.Fifita pass complete short right to #5 M.Lemonious-Craig caught at ZONA30, for 7 yards to the ZONA32 (#11 H.Taggart; #4 M.Bamba).	
3-3 1-10	ZONA32 ZONA45	(05:14) Shotgun #3 K.Reescano rush middle for 13 yards gain to the ZONA45 (#11 H.Taggart), 1ST DOWN. (04:46) No Huddle-Shotgun #11 N.Fifita pass incomplete short left to #84 S.Olson thrown to BYU49 broken up by #16	R19
2-10	ZONA45	I.Glasker QB hurried by #17 J.Kelly. (04:39) No Huddle-Shotgun #11 N.Fifita pass incomplete short to #7 Q.Conley thrown to ZONA48 QB hurried by #58 A.Moa.	
3-10	ZONA45	(04:29) No Huddle-Shotgun #11 N.Fifita pass complete short middle to #2 J.Patterson caught at ZONA50, for 17 yards to the BYU38 (#16 I.Glasker), 1ST DOWN.	P20
1-10	BYU38	(04:03) No Huddle-Shotgun #11 N.Fifita pass incomplete short right to #16 C.Hunter thrown to BYU31 PENALTY BYU Pass Interference (#2 M.Collins) 12 yards from BYU38 to BYU26, 1ST DOWN. NO PLAY.	X21
1-10	BYU26	(03:56) No Huddle-Shotgun #11 N.Fifita pass complete short left to #5 M.Lemonious-Craig caught at BYU23, for 2 yards to the BYU24 (#11 H.Taggart; #19 A.Kaufusi) PENALTY BYU Face Mask (#19 A.Kaufusi) 12 yards from BYU24 to BYU12, 1ST DOWN.	X22
	BYU12 BYU12	(03:28) No Huddle-Shotgun #11 N.Fifita pass incomplete short right to #5 M.Lemonious-Craig thrown to BYU01. (03:21) No Huddle-Shotgun #7 Q.Conley rush right for 10 yards gain to the BYU02 (#4 M.Bamba; #28 T.Wall), 1ST DOWN.	R23
1-G	BYU02 BYU03	(02:58) No Huddle-Shotgun #7 Q.Conley rush right for 2 yards gain to the BYU00 TOUCHDOWN, clock 02:58. #11 N.Fifita pass attempt failed.	
		Arizona 19, BYU 34.	
		10 plays, 75 yards, 02:40 (02:58) #33 T.Loop onside kickoff 11 yards to the ZONA46, End Of Play PENALTY ZONA Offside (#4 T.McMillan) 5	
BYU	drive star	yards from ZONA47 to ZONA42. ts at 02:57	

BYU drive starts at 02:57

1-10 ZONA42 (02:56) Shotgun #7 H.Ropati rush middle for 10 yards gain to the ZONA32 fumbled by #7 H.Ropati at ZONA32 forced by #12 G.Smith recovered by ZONA #7 D.Freeney at ZONA32, End Of Play.

1 plays, 10 yards, 00:08

Arizona drive starts at 02:49

1-10 ZONA32 (02:48) No Huddle-Shotgun #11 N.Fifita pass complete short right to #7 Q.Conley caught at ZONA30, for 4 yards to the ZONA36, out of bounds at ZONA36.

2-6 ZONA36 (02:28) No Huddle-Shotgun #11 N.Fifita pass incomplete short right to #13 D.Hyatt thrown to ZONA38 QB hurried by #2 M.Collins.





Sum	marv	Time 1st Downs Conversions Score Poss R P X T 3rd 4td Rushing Passing Penalties
1-10	BYU48	(00:46) Shotgun #3 K.Reescano rush middle for 1 yard gain to the BYU47 (#55 J.Taumoepeau; #45 V.Po'uha). 3 plays, 28 yards, 01:02
1 10	DVIIAO	DOWN. (00:46) Shataun #2 K Baasaana ruch middle for 1 yard gain to the BYLM7 (#55, LTaumeanaau; #45.)/ Ba'uha)
1-10	ZONA38	(00:53) Shotgun #3 K.Reescano rush middle for 14 yards gain to the BYU48 (#15 C.Ebunoha), out of bounds, 1ST R25
1-10	ZONA25	(00:59) Shotgun #11 N.Fifita pass complete short left to #0 R.Murphy caught at ZONA23, for 13 yards to the ZONA38 P24 (#22 T.Prassas), 1ST DOWN.
-		starts at 01:02
		(01:02) #44 W.Ferrin kickoff 65 yards to the ZONA00, Touchback.
		4 plays, 0 yards, 00:30
	_0.00	Arizona 19, BYU 41.
	ZONA03	#44 W.Ferrin kick attempt good (H: #35 S.Vander Haar, LS: #47 D.Riggs).
4-10	ZONA01	(01:13) Shotgun #11 N.Fifita pass intercepted by #16 I.Glasker at ZONA21 QB hurried by #13 I.Bagnah #16 I.Glasker return 21 yards to the ZONA00 TOUCHDOWN, clock 01:02.
		PENALTY ZONA False Start (#60 A.Doost). NO PLAY.
		(01:20) Shotgun #11 N.Fifita pass incomplete deep left to #16 C.Hunter thrown to ZONA37 broken up by #21 E.Johnson.
		(01:26) Shotgun #11 N.Fifita pass incomplete short right to #88 K.Burnett thrown to ZONA14 QB hurried by #92 T.Batty.
-		(01:31) Shotgun #11 N.Fifita pass incomplete short right to #3 K.Reescano thrown to ZONA05.
Arizo	na drive	3 plays, 2 yards, 00:21 starts at 01:32
4-8	ZONA34	(01:37) #35 S. Vander Haar punt 33 yards to the ZONA01, TURNOVER ON DOWNS.
		(01:41) Shotgun #27 L.Martin rush middle for 1 yard gain to the ZONA34 (#27 O.Goss).
		(01:42) Timeout by ARZ. (01:42) Timeout by BYU.
2-6	ZONA32	(01:46) Shotgun #27 L.Martin rush middle for 3 yards loss to the ZONA35 (#46 T.Uiagalelei).
1-10	ZONA36	(01:53) Shotgun #27 L.Martin rush middle for 4 yards gain to the ZONA32 (#3 T.Smith; #42 D.Lolesio). (01:47) Timeout by ARZ.
		rts at 01:53
		4 plays, 4 yards, 00:56
4-6	ZONA36	(02:00) Shotgun #11 N.Fifita pass incomplete short left to #88 K.Burnett thrown to ZONA43 QB hurried by #54 S.Esera, TURNOVER ON DOWNS.
		(02:00) Timeout.
3-6	ZONA36	(02:24) No Huddle-Shotgun #11 N.Fifita rush right for 0 yards to the ZONA36, out of bounds at ZONA36.

	Time 1st I						Conve	ersions			
Summary	Score	Poss	R	Р	Х	Т	3rd	4td	Rushing	Passing	Penalties
Arizona	9	11:06	4	5	2	11	5-8	0-2	9-50	11-24-1-82	3-11
BYU	14	03:54	1	1	1	3	1-2	0-0	9-43	1-1-0-38	2-24





FOURTH QUARTER									ZONA				BYU		
Score									9				14		
FIRST DOWNS							11								
RUSHES-YARDS (NE	ET)								9-50				9-43		
PASSING YDS (NET)								82				38		
Passes Cmp-Att-Int									11-24-1				1-1-0		
TOTAL OFFENSE PI	LAYS-Y	ARDS							33-132				10-81		
Fumble Returns-Yards	S								0-0				0-0		
Punt Returns-Yards									0-0				0-0		
Kickoff Returns-Yards	6								0-0				0-0		
Interception Returns-	rards								0-0				1-21		
Punts (Number-Avg)									0-0.0				1-33.0)	
Fumbles-Lost									0-0				1-1		
Penalties-Yards									3-11				2-24		
Possession Time									11:06				03:54		
Third-Down Conversion	ons								5 of 8				1 of 2	2	
Fourth-Down Convers	ions								0 of 2				0 of 0)	
Red-Zone Scores-Cha	ances								1-1				1-1		
		ARIZO	ONA							BY	U				
Rushing	No.	Gain	Loss	Net	TD	Lg	Avg	Rushing	No.	Gain	Loss	Net	TD	Lg	Avg
Kedrick Reescano	4	29	0	29	0	14	7.2	LJ Martin	6	26	3	23	1	16	3.8
Quali Canlau	0	10	0	10	4	10	4.0	Linebley Deneti	0	45	•	4.5	0	10	7 5

Punting	No.	Yd	ls	Avg	Lo	ong	In20	ТВ
Reymello Murphy	1		1	13		15	0	13
Jeremiah Patterson	2	2	1	17		12	0	17
Montana Lemonious-Cra	ig 3	3	2	9		1	0	7
Quali Conley	3	}	2	11		6	0	7
Receiving	TA	R	No.	Yarc	ls	YAC	TD	Long
Noah Fifita	11-2	4-1	8	32	0	1	7	0
Passing	C-A	-I	Y	ds	TD	Lo	ng	Sack
Noah Fifita	2	8		0	8	0	8	4.0
Quali Conley	3	13		0	13	1	10	4.3
Redick neescand	4	23		0	23	0	14	1.2

	1-1				1-1		
Rushing	No.	Gain	Loss	Net	TD	Lg	Avg
LJ Martin	6	26	3	23	1	16	3.8
Hinckley Ropati	2	15	0	15	0	10	7.5
Keelan Marion	1	5	0	5	0	5	5.0
Passing	C-A-	I Y	′ds	TD	Long		Sack
Jake Retzlaff	1-1-0)	38	0	38		0
Receiving	TAR	No.	Yard	s Y	AC ⁻	TD	Long
Darius Lassiter	1	1	38	1	5	0	38

Punting	No. Y	Yds Avg	Long	In20	тв	Punting	No.	Yds	Avg	Long	In20	ΤВ	
						Sam Vander Haar	1	33	33.0	33	1	0	
Punt Returns	No.	Yards	TD	Loi	ng	Punt Returns	No.		Yards	TD	Lo	Long	
Kick Returns	No.	Yards	TD	Loi	ng	Kick Returns	No.		Yards	TD	Lo	ong	
Tackles	UA-A	Total	Sacks	. 7	TFL	Tackles	UA-A	1	Total	Sacks		TFL	
Dominic Lolesio	2-1	3	0.0		0.0	Harrison Taggart	2-2		4	0.0		0.0	
Genesis Smith	2-0	2	0.0		0.0	Crew Wakley	2-0		2	0.0		0.0	
Dalton Johnson	1-0	1	0.0		0.0	Isaiah Glasker	2-0		2	0.0		0.0	
Emmanuel Karnley	1-0	1	0.0		0.0	Mory Bamba	0-2		2	0.0		0.0	
Qtr Time Scoring I	Play											V-H	
4th 09:02 ZONA - #3	33 T.Loop 2	1 yd FG, 18-7	2, 07:45									3-0	
4th 05:38 BYU - #27	' L.Martin 1	yd rush (#44	W.Ferrin kick	a), 6-75, 0	03:24							3-7	
4th 02:58 ZONA - #	7 Q.Conley	2 yd rush (#5	M.Lemonious	s-Craig p	ass fro	om #11 N.Fifita failed), 10-75, (02:40					9-7	
4th 01:02 BYU - #16	I.Glasker 2	21 yd intercep	tion return (#4	44 W.Fe	rrin kic	ck), 00:30						9-14	

